

### DESIGNED TO PERFORM

### • BUILT TO LAST

### • PRICED TO SELL

### THE ADM RM1083 COMPACT AUDIO MIXER

The ADM RM1083 is a self-contained, rack-mountable mixer designed for both mobile and fixed installations. It offers the most needed audio console features not generally found in a portable audio mixer, such as eight inputs that are switchable between microphone and line source, transformer coupling, phase reversal, 30 db of gain adjustment and a high pass filter. A three band equalizer with carefully chosen frequencies optimizes your audio performance for either a mobile or fixed application.

Designed with stereo in mind, the RM1083 provides panning on each input with in/out switching, a line up oscillator bus assignment, eight direct outputs, transformer coupled main and auxiliary outputs and a host of other features make the RM1038 the most versatile rackmounted mixer available today.

Built with traditional ADM quality, the RM1083 will handle the roughest mobile or fixed use and still deliver the top performance the commercial broadcaster has learned to expect from ADM. The RM1083 is backed by our exclusive five year warranty, as are all ADM products.



Contact ADM, your regional manager or audio distributor.





### Performance and Portability



### The S-1 Flyaway – Another Midwest Innovation

It's the world's first hi-performance, truly portable Ku-band satellite uplink. Each of the 13 A.T.A. approved cases weighs less than 100 pounds, and the complete system conforms to international baggage regulations. Checked as excess baggage, the S-1 arrives when you arrive. Economically.

The system utilizes a Vertex 1.8M offset-fed antenna with a transmit gain of 46.6 dbi. This precision, aluminum surfaced reflector antenna meets the 29-25  $\log \theta$  FCC 2° spacing curves.

Two STS phase combined power amplifiers provide fail-safe redundancy and plenty of reserve power. And an Intelsat-approved exciter with half and full transponder transmit capabilities allows you to operate on any available satellite system. The S-1 can be set up fast, on-line in less than 30 minutes. And the S-1's modular electronics make system repair or replacement in the field easy.

Video and audio control and monitoring equipment are included in the standard S-1 package. Options include a 2-way communications channel, and an international receive configuration is available. The S-1 is also easily adaptable for data transmission. Contact Midwest for complete information.

The S-1 Flyaway from Midwest. Built to perform. Packaged to go . . . anywhere.



### MIDWEST

Communications Corp.

One Sperti Drive Edgewood, KY 41017 606-331-8990

### Contents

June 1987

Volume 29

Number 6

•



Page 22



Page 36



Page 60

### ON THE COVER

Many different elements must come together to make the magic of radio and television work. The pieces of this technological puzzle were brought together at the NAB convention in Dallas. Our NAB show replay issue puts the convention into perspective and highlights the new products introduced. (Cover concept by Kristi Sherman. Circuit board photograph, showing the main PC board of the Eventide SP2016 digital reverb/ processor, by David Emberling.)

### **DEPARTMENTS**

- 4 News
- 6 Editorial
- 8 FCC Update
- 12 re: Radio

### **BROADCA**

#### NAB CONVENTION REPLAY:

The annual NAB convention is the clock that drives the broadcast industry. It is the place to see major equipment introductions and to hear important company announcements. This year's show in Dallas offered even more surprises than usual, with significant moves by manufacturers and users into new technologies. Our NAB convention replay special report includes the following elements:

### f 22 NAB '87: Assembling the Technology Puzzle

By Jerry Whitaker, editorial director The broadcast industry's main event showered attendees with new products, raised some new questions and answered others.

### 36 Keeping Up With Technology

By Brad Dick, radio technical editor At this year's NAB Engineering Conference, quality was the big issue for broadcasters.

### 60 Pick Hits of NAB '87

By Ned Soseman, TV technical editor A look at 20 hot new products on display at the show.

### 76 Show of Shows

Coordinated by Carl Bentz, special projects editor The 1987 NAB convention brought together nearly 700 exhibitors, more than 40,000 attendees and hundreds of new products.

### **OTHER FEATURES:**

### 162 Inside Monitor Loudspeakers

By Brad Dick, radio technical editor Today's listener won't tolerate poor audio quality. Be sure you can hear the difference.

### 176 Return of the Synchronous Amplifier

By Chip Behal, broadcast engineer, Manhasset, NY Many broadcasters are looking to the synchronous amplifier as an effective way to improve signal coverage and to reach new markets.

- 14 Satellite Technology
- 16 Circuits
- 18 Troubleshooting
- 20 Management for Engineers
- 186 Applied Technology: NEC Electronic Shutter



With the SK-110D, Hitach has created a studio broadcast camera with microprocessor technology so accurate that registration errors and time-consuming setup are things of the past.

Using a single button, now you can automatically set up RGB, color balance, and analog and digital registration—along with complete fault diagnosis—for up to 42 cameras simultaneously n just two minutes. And whi e you're shooting, the SK-110D keeps correcting realtime zoom and focusing errors, as well as registration changes caused by fluctuating prism temperatures.

Callon Plant.58 IE

The SK-110D performs magnificently.

Here's why:
The 30-mm LOC
diode gun Plumbicons and electronics yield 750 lines
horizontal resolution, and greater than
–56dB S/N. Dynamic
focus provides for superb corner

resolution. And detail signals are generated from both rec and green.
The SK-110D is a so today's most

technologically advanced and versatile camera system. It offers iris and auto-setup by external chart. It has a high-resolution viewfinder with electronic markers.

The battery-backed head and CCU store up to four full-function fles, eight lens files and 64 scene files. And add a smart RCU that controls those files, and you've got a camera that can precisely remember the "look" of every production shot you'l take.

Put an and to the reign of error in your studio today.

And usher in a new era of image quality with the Hitachi
SK-110D. For a demonstration in your studio contact
Hitachi Denshi America Ltd., Broadcast and Professional

Division, 175 Crossways
Park West, Woodbury,
NY 11797; (516) 921-7200
or (800) 645-7510. Canada:
H tachi Denshi, Ltd.
(Canada), 65 Melford Drive,
Scarborough, Ontario M1B 2G6;
(416) 259-5900.



SK-1100



### ABC selects Betacam

After two years of intensive technical evaluation of competing formats, Capital Cities/ABC has announced plans to adopt Betacam and Betacam SP as its 1/2-inch format of choice. Announcement of ABC's equipment upgrade includes a decision to purchase products from both Ampex and Sony. The choice was based, in part, on the format's availability from a second-source manufacturer.

The network's decision lays the foundation for a 5-year plan to gradually complement existing 1-inch VTRs and replace 34-inch ENG systems with Betacam equipment. The plan involves network news operations, worldwide news bureaus, owned-and-operated stations, and other selected broadcast activities including ENG, EFP and sports. Delivery will start this summer, with the majority of deliveries expected in 1988.

A major factor in the timing of the decision involves the need for lighter and more versatile field equipment for coverage of the upcoming 1988 conventions and elections. Conversion of fieldrecording equipment to Betacam is scheduled to begin with the first deliveries of equipment.

For a more in-depth look at ABC's decision, see "Strictly TV" on page 10.

### ATSC plans HDTV broadcast tests

The Advanced Television Systems Committee (ATSC) has announced plans for a series of tests in the UHF and SHF bands of terrestrial systems capable of delivering high-definition television to the consumer. ATSC has established a technical specialist group to study spectrum availability, conduct field tests and recommend suitable systems for delivering HDTV signals to the consumer via terrestrial broadcast, cable and satellite.

The tests, scheduled to begin this fall, will study propagation characteristics such as reflection, shadowing and rain attenuation in the selected bands and

how they affect signals carrying wideband video and audio information. Test sites will include a variety of urban, suburban and rural environments. The group is asking HDTV researchers to provide information about the signal characteristics of their proposed systems as an aid in designing these tests.

With predictions that HDTV products will reach the U.S. consumer market in three to five years, the TV industry is concerned that standards must be developed that will serve the needs of all media and, ultimately, the public.

Terrestrial broadcasting has been given high priority because the FCC is considering a proposal that would allow 2-way business radio users to share parts of the UHF TV spectrum. The proposal, if accepted as is, would preclude HDTV broadcasts in that band because this spectrum will be needed to carry the wider bandwidth of HDTV signals. Even so, bandwidth compression techniques will be required because HDTV produc-

Continued on page 203

### BROADCA

### EDITORIAL

Jerry Whitaker, Editorial Director Brad Dick, Radio Technical Editor Ned Soseman, TV Technical Editor Carl Bentz, Special Projects Editor Paula Janicke, Associate Editor Dawn Hightower, Associate Editor Dan Torchia, Group Managing Editor Alisa Carter, Editorial Assistant Ramona Vassar, Group Editorial Assistant Pat Blanton, Directory Editor

Kristi Sherman, Graphic Designer

### **EDITORIAL CONSULTANTS**

Fred Ampel, Audio Nils Conrad Persson, Electronics Tom Cook, Video Mel Lambert, Professional Audio

#### BUSINESS

Cameron Bishop, Group Vice President Duane N. Hefner, Publisher Stephanie Fagan, Promotions Manager Cynthia Sedler, Promotions Coordinator Dee Unger, Advertising Supervisor Mary Birnbaum, Advertising Coordinator

### **ADMINISTRATION**

R. J. Hancock, President Doug Riemer, Circulation Director JoAnn DeSmet, Circulation Manager Dee Manies, Reader Correspondent Kevin Callahan, Art Director

Editorial and advertising correspondence should be addressed to: P.O. Box 12901, Overland Park, KS 66212-9981 (a suburb of Kansas City, MO); (913) 888-4664. Telex: 42-4156 Intertec OLPK. Circulation correspondence should be sent to the above address, under P.O. Box 12937.

### **TECHNICAL CONSULTANTS**

Eric Neil Angevine, Broadcast Acoustics John H. Battison, Antennas/Radiation Blair Benson, TV Technology Dennis Ciapura, Radio Technology Dane E. Ericksen, Systems Design Howard T. Head, European Correspondent Wallace Johnson, FCC/Bdct. Engineering John Kean, Subcarrier Technology Donald L. Markley, Transmission Facilities Harry C. Martin, Legal Robert J. Nissen, Studio/Communications Hugh R. Paul, International Engineering Art Schneider, A.C.E., Post-production Elmer Smalling III, Cable/Satellite Systems Vincent Wasilewski, Communications Law

### **MEMBER ORGANIZATIONS**

**Acoustical Society of America** Society of Broadcast Engineers

Member, Association of Business Publishers Member. Business Publications Audit of Circulation

BROADCAST ENGINEERING is edited for corporate management, engineers/technicians and other station management personnel at commercial and educational radio and IT stations, teleproduction studios, recording studios, CATV and CCTV facilities and government agencies. Qualified persons include consulting engineers and dealer/distributors of broadcast equipment.

SUBSCRIPTIONS: BROADCAST ENGINEERING is mailed free to qualified persons within the United States and Canada in occupations described above. Non-qualified persons may subscribe at the following rates: United States and Canada; one year, \$25.00. Qualified and non-qualified persons in all other countries; one-year, \$30.00 (surface mail); \$108.00 (air mail). Back issue rates, \$5, except for the Buyers' Guide/Spec Book, which is \$20. Rates include postage. Adjustments necessitated by subscription termination at single copy rate. Allow 6-8 weeks for new subscriptions or for change of address. Second class postage paid at Shawnee Mission, KS.


BROADCAST ENGINEERING Volume 29, No. 6 BROAIX-AST ENGINEERING Volume 23, No. o (USPS 338-130) is published monthly (except in the fall, when two issues are published) by Intertec Publishing Corporation, 9221 Quivira Road, P.O. Box 12901, Overland Park, KS 66212. Second Class Postage paid at Shawnee Mission, KS and additional mailing offices. POSTMASTER: Send address changes to BROADCAST ENGINEERING, P.O. Box 12983. Overland Park, KS

Photocopy rights: Permission to photocopy for internal or personal use is granted by Intertec Publishing Corporation for libraries and others registered with Copyright Clearance Center (CCC), provided the base fee of \$2.00 per copy of article is paid directly to CCC, 21 Congress St., Salem, MA 01970. Special requests should be addressed to Cameron Bishop, group vice president. ISSN 0007-1794 \$2.00 + \$0.00.

©1987. All rights reserved

Advertising offices listed on page 207.





don't happen twice!

This 8-lb EFP/ENG Monitor confirms your field productions are perfect, first time, every time!

The LVM-5863A Color/ Audio/Waveform Monitor confidence tests camera and VCR performance anywhere. Shows you the overall production quality immediately ... with full color (NTSC) and sound. LVM-5863A lets you be sure all your productions

are technically and artistically correct before you leave the location. The LVM-5863A confirms white balance sync and burst levels. Its 2H and 2V waveforms show both line and field rate signals. A switchable IRE filter makes it easy to check peak video. And for

accurate verification of setup and black balance, switch on the 4x magnifier. With all this, the LVM-5863A is easy to use since controls are kept to a minimum.

It goes anywhere.

Lightweight and small, the LVM-5863A is easy to hand carry or to mount in trucks, vans or helicopters. Requiring only 12 Vdc, it can use a readily available, selfcontained battery (Sony NP-1 or equivalent) or

external power sources such as vehicles and EFP battery belts.

### Quickly pays for itself.

The LVM-5863A eliminates the risk of time-wasting, cost-increasing, missed or poor-quality shots.

(800) 645-5104 (516) 231-6900

Request an evaluation sample, our latest Test Instrument Catalog with over 100 outstanding products, the name and address of your nearest "Select" Leader Distributor, or additional information.

> For professionals Instruments Cor difference.

380 Oser Avenue, Hauppauge, New York 11788 Regional Offices:

Chicago, Dallas, Los Angeles, Boston, Atlanta In Canada call Omnitronix Ltd. (514) 337-9500

For product demonstration Circle 5 on Reply Card

LVM-5863A

For product information Circle 6 on Reply Card

### Editorial

## Under new management

F or the past 30 years, Ed Gayou has been synonymous with the exhibition portion of the NAB's annual convention. Gayou, as head of the Gayou Management Company, managed the difficult and sensitive questions of booth size and assignment, and hundreds of minor details. That company, under contract to NAB, organized the convention. The 1987 Dallas convention, however, was Gayou's last as head of the effort.

Gayou announced his retirement from active participation in the convention, which became effective following this year's show. He was succeeded by Richard Dobson Jr., who has joined NAB to start up an in-house exhibit office.

Gayou's tenure at NAB has not been without controversy. The greatest one in recent memory followed the 1985 NAB convention in Las Vegas. Problems centered on low booth traffic in the Hilton exhibit center and concern over booth assignments when the show moved to Dallas in 1986.

Dobson, in his newly created position of director of exhibits, will oversee the planning and staging of the equipment portion of the association's annual spring convention and the fall radio convention. Dobson's first show will be the 1988 NAB convention, April 9-12 in Las Vegas.

Dobson served as associate director of conferences for the American Federation of Information Processing Societies for the past four years. He was responsible for exhibit/conference operations and exhibit sales.

Following the problems at the 1985 show and the subsequent outcry from exhibitors, an Exhibitors Advisory Committee was formed to iron out problems between the manufacturers who exhibit at the show (and pay for most of the NAB's activities through rather substantial booth space charges) and the association. Committee members reported cooperation from NAB and Gayou on this year's convention. Several members also expressed confidence that the new arrangement with Dobson at the helm will promote direct communication with the association. Dobson has been given high marks by several committee members for his organizational abilities.

The move next year to Las Vegas brings with it a number of potential problems for exhibitors. The change involves a reshuffling of the deck insofar as exhibit space and booth size are concerned. These types of changes should be of more than passing interest to attendees, because the exhibitors, by and large, pick up the tab for the convention. And if manufacturers do not get a fair shake at one show, they tend to gravitate to another.

Late in April, about a month after the close of this year's convention, the Exhibitors Advisory Committee met in Washington with Dobson and other NAB leaders to iron out a new booth assignment scheme. Primary criteria included:


1) the number of years of exhibitor participation at NAB conventions; and 2) the number of square feet used each year.

The committee chairman described the arrangement as a fair balance.

Dobson hopes to arrange the exhibit hall so that large exhibits are spread throughout the hall, thereby eliminating the "fortress" effect that has been a problem at previous Las Vegas conventions. The hope is to have major exhibitor booths located in areas that draw attendees through the halls and provide for a more even flow of traffic.

So, it's back to Las Vegas next year for a 2-year stint. (In 1990 the convention will take place in Atlanta.) Any change of venue for a convention the size of NAB brings with it a new set of problems and opportunities. Given the track record of the past two shows, NAB is well on its way to another record convention in 1988.

### THE BLUE CHIPS.



Orban's "Blue Chips" are proven, consistent performers that fulfill a wide variety of essential production and system requirements in top facilities worldwide.

**622B Parametric Equalizer:** The standard by which all others are judged. Sonically and musically pleasing. Can be used as combination 4-band EQ and notch filter. A real job saver.

672A/674A Graphic Parametric Equalizers "The Paracrossalizer": Combines eight bands of parametric EQ with tunable high and lowpass filters. A uniquely versatile production tool. Also quickly becoming the smart choice for room and system tuning because it eliminates ringing and phase shift problems. Can be used as full electronic crossover plus EQ in one cost-effective package.

536A Dynamic Sibilance Controller: Around the world, Orban de-essers are the salvation of vocal sessions. Quick set up and easy operation.

422A/424A Gated Compressor/Limiter/De-Esser "The Studio Optimod": The most flexible, cost-effective level control system available. Orban compressors are known and appreciated for their smoothness. No pumping, no breathing; they work for you, not against you in tough applications.

412A/414A Compressor/Limiter: Transparent level control delivers the punch without the bruise. Very cost-effective. Ideal for installations and reinforcement work.

245F Stereo Synthesizer: Magical stereo effects from mono synths, drum

machines, or any mono source. Perfect for extending capability of smaller format multi-track systems—the 5th, 9th, 17th, or 25th track. Inexpensive.

Orban also manufactures the reliable 111B Dual Spring Reverb as well as attractive acrylic security covers which fit all standard 19" rack mount products.

Orban Associates Inc. 645 Bryant St. San Francisco, CA 94107 (415) 957-1067 Telex: 17-1480



### FCC update

### FCC rules on indecency and obscenity

### By Harry C. Martin

On April 16, the FCC issued warnings to three radio stations for broadcasting indecent or obscene material. It also issued new standards to clarify its enforcement authority over such broadcasts in the future.

In response to a recent proliferation of "X-rated" radio, the commission will no longer limit its definition of indecent language to the "seven dirty words." Rather, the agency has decided to apply the following generic definition of indecency, which was approved by the Supreme Court in an FCC case in 1978:

Language or material that depicts or describes, in terms patently offensive as measured by contemporary community standards for the broadcast medium, sexual or excretory activities or organs.

This definition will be applied in the commission's future enforcement of section 1464 of the criminal code. The Communications Act empowers the commission to impose a range of civil sanctions, including fines and license revocations, when violations of this section occur.

In connection with its rulings, the commission has determined that airing indecent material after 10 p.m. does not necessarily render a broadcast permissible. The operative test is whether there is a substantial risk that children will be in the audience, a benchmark the agency said is not susceptible to a uniform standard. The commission also affirmed and emphasized its prior statements that even if indecent material is broadcast at a time of day when there is less chance of children being in the audience, the broadcast still must be preceded by an adequate warning.

In related actions, the commission extended its policies regarding indecent and obscene broadcasts to the amateur radio service and established new indecency/obscenity guidelines for the multipoint distribution (MDS) service.

### Main studio rule relaxed

The commission has amended its rules to allow radio and TV stations to locate their main studios anywhere within their

Martin is a partner with the legal firm of Reddy, Begley & Martin, Washington, DC.



principal community contours (5mV/m for AM, 3.16mV/m for FM and city grade for television) rather than only within the community of license. Moreover, the commission will no longer require broadcast stations to originate a majority of non-network programming from within the community of license.

Stations will, however, be required to have a local or toll-free telephone number and to maintain a public inspection file within the community of license. The new rules became effective in May.

In adopting these changes, the commission noted that advances in broadcast technology and production methods, as well as forces in the broadcast market-place, have eroded the main studio's role in the origination of programming. Furthermore, the commission stated that coverage of local issues does not necessarily require locally produced programming, and that a studio in the community of license is not required to ensure that a station is accessible to local citizens.

### Must-carry becomes effective

In late March, the commission revised its interim cable TV must-carry rules, adopted last August, to allow cable systems to charge for the (A/B) switch they must make available to new and existing cable subscribers. For the most part, the remaining portions of the interim rules were affirmed. The rules require systems with more than 20 channels to carry certain qualified TV broadcast signals, including local start-ups, for at least one year regardless of viewership. All systems have minimum non-commercial station carriage requirements.

The rules became effective in May, and will expire in May 1992, at which time cable systems presumably would be freed from carriage requirements.

### Commission moves on HDTV

Also in late March, the commission pulled from its agenda an item dealing with standards for the sharing of TV's UHF spectrum with land mobile operators. This item was pulled to accommodate concerns by the broadcast industry that such sharing might have an adverse effect on the development of high-defini-

tion TV systems.

The commission's action was in response to a petition for special relief filed in February by the Association of Maximum Service Telecasters, the National Association of Broadcasters, the Association of Independent Television Stations and others, all of whom are asking the commission to defer action on UHF spectrum sharing until an inquiry into the future of HDTV can be completed.

At this juncture, it appears the commission will respond favorably to the industry's concerns and initiate a formal inquiry proceeding on the technical compatibility of various HDTV systems with land mobile operations. No further action is expected to be taken on the sharing plan until the inquiry is concluded.

### UHF impact policy and Carroll doctrine to be eliminated

The commission is planning to scrap its Carroll doctrine and UHF impact policy, under which existing broadcast stations have been allowed to complain of economic injury in broadcast licensing and channel allotment proceedings.

The Carroll doctrine allows an existing licensee to allege detrimental economic effects from a proposed new broadcasting station if it can show that its projected loss of revenue will affect its service to the public. Similarly, the UHF impact policy was designed to protect fledgling UHF TV stations from economic injury by new or improved VHF facilities.

In voting to consider elimination of these policies, the commission noted that the underlying premise (that is, that increased competition can be destructive to the public interest) no longer is operative in an economic and regulatory environment that promotes competition. The commission believes it is inappropriate for the government to protect private businesses from marketplace forces.



A powerful production switcher that won't wipe you out.



The new Model 200 Production Switcher.

Two mix-effects, 20 inputs, five powerful keyers, an incredibly innovative wipe system, nine color matre generators and an E-MEM® Effects Memory System.

More power than you even thought possible for less than \$40,000.

### Grass Valley Group

Circle (8) on Reph. Card

### Strictly TV

### Format war ends, marketing war begins

### By Jerry Whitaker, editorial director

**W**hat if Sony and Panasonic started a war and both sides won? That's the conclusion of the BE editorial staff over the outcome of the year-long Betacam-vs.-M-II format fight for marketplace endorsement as the de facto small-format standard.


Without a doubt, one of the big topics of conversation and speculation at the NAB convention involved the likely outcome of the great format debate raging in the TV industry. The question of which format, Sony's Betacam (and more recently, Beta SP) or Panasonic's M-II, would emerge as the format of choice to replace the huge, aging installed base of 34-inch U-matic tape systems is—as you might suspect-not a trivial one. The stakes are high and the rewards can be great. Both companies have invested heavily in all types of field, editing and studio hardware married to their own formats. Plus, enter three additional players in the battle-Ampex, BTS (Broadcast Television Systems) and Thomson, each marketing Betacam products and tooling up to produce their own versions of Beta hardware.

Such second-sourcing of Betacam products is a tremendous boost for the format's viability in the marketplace. Recognizing the need to have more than a single supplier for its M-II systems. Panasonic has arranged with JVC to supply M-II hardware, through the companies' common parent, Matsushita.

This year's NAB convention saw all six players in the format war showing products keyed to their own customer bases and marketed in their own individual styles.

### What about ABC?

Perhaps the big unanswered question to come out of the convention was which way ABC-TV would go, Betacam or M-II? The suspense lifted early in May when ABC committed to a gradual move toward Betacam and Beta SP products. Suppliers for the ABC conversion will be Sony and Ampex. The upgrade program will involve news operations for the network, its owned stations and worldwide news bureaus. No specific dollar amount was disclosed.



According to officials at Ampex and Sony, ABC will purchase Betacam and Betacam SP equipment during the next five years to complement its existing 1-inch type C production capabilities, and will replace its \(^34\)-inch equipment. Quantities have yet to be determined, but the network has indicated the value of the purchase to be in the tens of millions of dollars. Included will be video cameras and portable and studio recorders/players. Although some shipments will start this summer, the majority of the deliveries will begin in 1988.

According to Julius Barnathan, president of broadcast operations and engineering, Capital Cities/ABC, the transition will be gradual. Field camera and recording gear will be replaced at ABC News and several Capital Cities owned stations. Conversion of individual edit suites and Capital Cities/ABC technical operating centers will take place on a longer-term, evolutionary basis. Barnathan reported that ABC also is considering the use of Betacam SP for production of documentaries, network delay and other selected applications.

Barnathan said the technical evaluation of Betacam and M-II formats had been extensive, lasting about two years. The large installed base of Betacam products (reported to be about 35,000) and second-sourcing capability were major considerations in the decision, according to Barnathan.

A major factor in the move this year and early in 1988 to new, lighter and more versatile field cameras and recorders involves the upcoming presidential elections and conventions. Barnathan said the existing installed base of 34-inch U-matic hardware is operating without significant problems, and so there are no plans to make wholesale changes in the equipment complement at network news centers and owned stations.

Barnathan said that ABC does not plan to encourage its affiliate stations to purchase Betacam systems. He said stations' engineering management should decide for themselves the best route to take. The availability of field-editing capabilities for news crews using Betacam

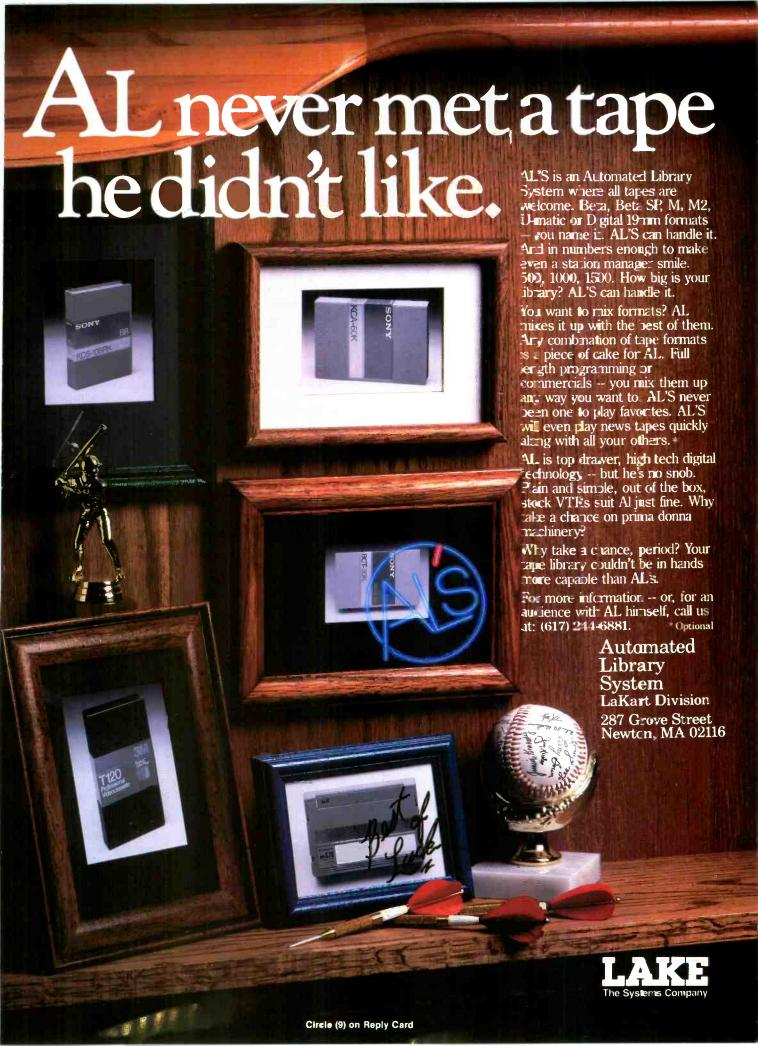
recorders was not seen as a problem. Barnathan said the news crews could bump up to \( \frac{3}{2} \)-inch or 1-inch if necessary. For remote locations where the necessary editing and recording hardware might not be available, Barnathan said the news division simply would send out field-editing machines with their news crew.

### **NBC's M-II conversion**

NBC's unbridled enthusiasm with the M-II format was in evidence again at this year's NAB convention. It was just one year ago that the network announced it was adopting the Panasonic format as an eventual replacement for all tape-recording equipment, from field units to studio production to spot playback. Michael Sherlock, NBC president of operations and technical services, told a press conference at the convention that his company's move to M-II will result in a savings of more than \$26 million on equipment and tape purchases during the length of the 5-year contract with Panasonic Broadcast. Sherlock said the projection does not include operational savings resulting from the simpler-to-use and lightweight portable gear.

Sherlock said that NBC now has M-II hardware in the field and is happy with its performance. He reported that the network is processing orders for 245 pieces of M-II equipment for the second quarter of this year, bringing to 650 the number of pieces ordered to date. It is expected that 900 pieces will have been ordered by the end of 1987, raising NBC's M-II commitment to more than \$23 million.

What about CBS and the other formats? (You remember, 1-inch and 34-inch?) That story next month.



### Radio wave propagation

### By John Battison, P.E.

 ${f T}$  his is the first in a series of columns on propagation, or in layman's terms, getting the signal away from the transmitter. Some of this material may be familiar to seasoned engineers. To other, less-experienced engineers, the information may provide useful background for later work in this area. I'll also review some of the changes that have taken place in the FCC rules because of the U.S. participation in international radio rules as an active member of Region II.

#### WARC

In 1981 and 1982, the Region II World Administrative Radio Conference (WARC) took place in South America. These meetings were held to incorporate the broadcasting standards of the Region Il nations into the world broadcasting standards.

This action became necessary because of the increasingly rapid advances in communications technology. The technology made it necessary for close neighbors, and distant ones too, to adhere to common standards in order to prevent chaos on the broadcast bands.

Battison, BE's consultant on antennas and radiation. owns John H. Battison & Associates, a consulting en gineering company in Columbus, OH,

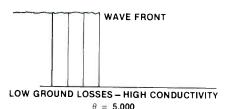


Figure 1. With low ground losses the angle formed by the earth and wavefront is about

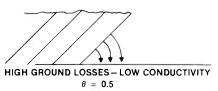


Figure 2. As the ground loss increases flow conductivity) the angle between the earth and the wavefront decreases, resulting in signal dissipation into the ground.

### re:Radio



The U.S. participation in the WARC also sped up the adoption of the metric system. So the inverse field is now referred at 1km and quantities are expressed in meters and kilometers. Recently, the groundwave conductivity curves were reissued with kilometer delineations instead of miles. In fact, the commission won't consider measurements made in miles.

### Radiating systems

If you mention the phrase radiating system to many broadcast engineers. antenna is their first thought; unfortunately, it is often their only thought. The antenna is the first thing that is noticed because normally it is sticking straight up in the air, which makes it rather hard to miss. If the antenna is not sticking straight up in the air, it is quite possible that it has been neglected and needs maintenance.

There is another part of the antenna system that is often even more neglected-the ground system. This major part of the antenna system frequently suffers damage. The damage can be either mechanical or gradual deterioration. Unfortunately, what sometimes happens is that the station engineer discovers the deterioration only when the station manager complains about not being able to hear the station at home.

#### **Ground systems**

Whenever you consider ground systems and operating efficiency, the assumption is made that the antenna is operating over a smooth, perfectly conducting flat surface. The engineer obtains a fair approximation of this by using a buried system of copper straps, wires and rods. This conglomeration is generally buried about 12 inches below ground. The reason for burying the ground system is purely mechanical and for protection.

The same effect can be obtained by using a counterpoise. This is a ground system mounted above ground and extended over a similar amount of area. This type of system is more expensive and the risk of damage is much higher. These systems are still found in the few rooftop-mounted antennas still in use.

The assumption of perfectly conducting, smooth earth formed part of the original CCIR rules. An accompanying table was used to rate the antenna efficiency based on the ground system. The use of the table seemed, at first, to be a reasonable factor. However, the addition of another variable in the determination of antenna efficiency merely complicated matters. And, because the overall effect of the table was slight, it was deleted from the rules.

A vertical radiator mounted above ground without any kind of ground system requires that the current returning from the radiator pass through the ground. Unfortunately, the earth is generally a poor conductor. To overcome this loss, a system of ground radials and a ground screen at the radiator base is used.

The power that is radiated leaves the antenna and passes through space and back to earth. Thus, the lines of force from the antenna form the continuation current in a closed circuit via space. This current, when entering a perfectly conducting earth, returns to the base of the tower and becomes part of the antenna current. If the antenna has a good ground system, the wavefront leaving the antenna will be at right angles to the earth's surface as shown in Figure 1.

If the ground is not a perfect conductor, the wavefront will be tilted forward. with the front edge forming a less-than-90° angle to the earth. See Figure 2. Therefore, part of the signal enters the ground and is dissipated in the form of I<sup>2</sup>R loss. This means that the higher the conductivity, the less wavefront tilt and the lower the signal loss.

In actual practice, ground current returns to the antenna base along the radial wires, which form the ground system. The current also returns directly through the ground between the radials. If the ground system has few radials or broken radials, the chance for high earth return losses is great. This is why ground systems use sheets of expanded copper screen and/or additional short radials spaced at 1.5° intervals between the long radials. The technique helps minimize the return resistance where the current is highest. 1:(:-)))]

# HERE'S WHY Professionals Choose CRL for AM Audio Processing

Recognized world wide as the leading manufacturer of AM audio processing systems CRL has introduced a standard of performance and flexibility that has yet to be matched. Our contribution to the establishment and definition of the recently adopted NRSC Voluntary Transmission Standard demonstrates our strong commitment to AM broadcasting.

Now that industry wide acceptance of this standard is rapidly spreading, the AM listening audience will enjoy fuller fidelity receivers and reception. As this occurs, the demands put on the audio processing equipment to deliver accurately controlled audio program material become much more stringent.

CRL's combination of intelligent Multiband AGCs, Four Band Compressors and Multiband Limiters/Clippers allow for maximum modulation while maintaining full bandwidth tonal balance and program integrity.

The new CRL AM audio processing systems have been upgraded to reflect the latest advances in technology and incorporate many additional desirable features.

Spectral Energy Compressor

Spectral Energy Compressor

Spectral Energy Compressor

AM Stereo Matrix Processor

AM Stereo Matrix Processor

The new CRL Audio Processing Systems Include:

- Wide Range Linearized Input AGC capability
- Selectable Audio Input Asymmetry Removal
- Programmable 3 dB Gain Reduction Steps
- Programmable Attack/Release Time Controls
- Switchable Processing Operation, Wide, Multi, or Combined
- Exclusive, Patented Dynafex® Noise reduction
- Pulsed (NRSC) or Static USASI Noise Calibration Generator
- Selectable AGC Gating Threshold
- Adjustable Four Channel Output Equalization
- Selectable NRSC Pre-Emphasis
- Selectable NRSC (9.5 kHz) or Optional 11 kHz Patented Overshoot Compensated Output Bandwidth Filtering
- Adjustable Low Frequency
  Transmitter Tilt Correction
  - Programmable 1 dB step Peak Limiting/Clipping Control
  - Adjustable Stereo Enhancement (Stereo Systems only)
  - Patented AM Stereo Single Channel Limiting (Stereo Systems only)
  - Auxiliary Monaural Output (Stereo Systems only)
  - 20 dB Range, 10 Segment Input Peak Indicators
  - Rack Slide Mounts are available for all broadcast products

These features and more are housed in versatile modular packages. This allows specific systems to be configured to satisfy any program or budgetary requirements of the station and provides for easy interfacing into any transmission system.

See for yourself why more professionals choose CRL AM Audio processing systems. Call us now for more information or to arrange for a free trial.

THE PROFESSIONAL'S CHOICE



CRL Systems

2522 West Geneva Drive Tempe, Arizona 85282 (800) 535-7648 (602) 438-0888 TELEX: 350464 CRL TMPE. UD.

### Satellite technology

### Low-noise amplifiers

### By Elmer Smalling III

The most critical receiver element in any earth station is the low-noise amplifier (LNA). This device does more to establish the station G/T (figure of merit that takes into consideration the system gain and temperature) than the antenna or satellite receiver.

In the early days of satellite communications, the LNA usually consisted of a bulky parametric amplifier that had to be cryogenically cooled to meet noise specifications. Parametric amplifiers were employed for receiving the first orbiting and reflecting balloon satellites in the 1960s. In many cases, keeping parametric amplifiers cool and operating dependably was expensive and required patience and skill.

The development of the gallium-arsenide field-effect transistor (GaAsFET) paved the way for today's wide variety of LNAs. Microwave GaAsFET devices have the property to provide high gain at

Smalling, **BE**'s consultant on cable/satellite systems, is president of Jenel Systems and Design, Dallas.



low-noise temperatures. In 1980, microwave GaAsFET LNAs with an operating noise temperature of 120°K were available for thousands of dollars. Today, LNAs with noise temperatures of 65°K can be purchased for one-tenth of the 1979 cost.

LNAs are available in three basic operational configurations:

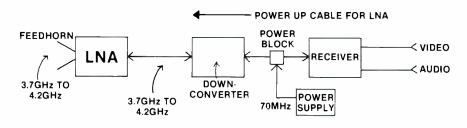
- As a pure LNA, which receives and amplifies the complete frequency band desired (3.7GHz to 4.2GHz for C-band or 11.7GHz to 12.2GHz for Ku-band;
- As an LNB (or low-noise block converter), which receives the desired frequency band and converts the original band to a lower frequency (800MHz to 1,300MHz for example); or
- 3) As an LNC (or low-noise converter), which receives and amplifies the desired frequency band and converts it channel-by-channel to a 70MHz IF frequency tuned by a satellite receiver. The satellite receiver must send the LNC a small dc voltage (tuning voltage)

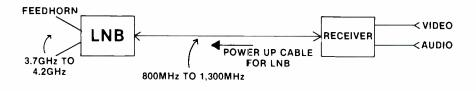
to select transponders. This voltage is carried by a separate cable between the receiver and the LNC.

Unlike earlier parametric amplifiers, LNAs are built within a short piece of waveguide section that attaches directly to the antenna system. The output from the LNA is usually a type N connector feeding low-loss foam or air-filled cable.

Systems that employ true LNAs usually include a downconverter (to 70MHz IF) close to the LNA to avoid line losses at microwave frequency. Both the LNA and the downconverter are powered by a dc voltage delivered on the center conducter of the coaxial cable. This voltage is added after the transmitter/receiver using a voltage block, which passes the microwave signal but not the dc. It is possible to convert the desired microwave frequency band to a lower UHF frequency for distribution (in SMATV systems) using a block downconverter.

Regardless of the type of LNA used, it requires care to remain reliable. LNAs should be kept as weatherproof as possible. All connections should be tight and grommeted. Two of the greatest causes of LNA failure are physical abuse and moisture.





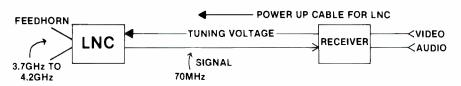


Figure 1. Receiving and amplifying a microwave signal is accomplished by using one of three typical operating configurations.

### MULTI-TRACK PRODUCTION FOR MERE MORTALS

Otari's Mark III-8 and Mark III-4 audio machines are helping today's radio broad-

casters meet the challenge from music video and stereo TV by allowing a

Producer's creativity to soar to new realms. And, they keep costs down to earth.

The Mark III-8 eight channel, and Mark III-4 four channel recorders give you exciting and affordable aids to creativity that can quickly be mastered, even if

you, until now, followed the two-track path. With eight channels, you can lay down stereo music tracks, cross fade from one stereo program to another, layer effects, or multiply voice overs—on one tape, on one machine. Spots are created more efficiently, and are more effective.

So don't wait for divine intervention to determine the fate of radio. Make it happen today with *the stereo production machines*, from Otari: The Technology You Can Trust.

Contact your nearest Otari Dealer for a demonstration, or call Otari Corporation, 2 Davis Drivé, Belmont, CA 94002 (415) 592-8311 Telex: 9103764890

Circle (11) on Reply Card



### ircuits

### Inside digital technology


### By Gerry Kaufhold II

In order to cause a reaction in a circuit, a digital signal must rise to the correct voltage level and must maintain that voltage level for the minimum setupand-hold time of the circuit. Sometimes, erroneous signals occur that satisfy the electrical conditions of the receiving circuit. These erroneous signals are called glitches, and they can cause unpredictable results.

For example, Figure 1 illustrates a counting circuit similar to the one shown in last month's column. When a transition between 01 and 10 takes place, the INPUT to the NOR gate could actually be 00 for a brief time. Because the NOR gate changes state when its inputs are all zero, an erroneous glitch could be sent out to the next circuit in the chain.

Because the NOR gate is a valid logic circuit, its output will have sufficient electrical drive to cause the glitch to be received as a correct signal, even though the intent of the circuit is to provide an output when the counter is reset to 00.

Notice in the timing diagram that the



glitch is short, but it might sometimes be long enough to cause an error. This sort of intermittent timing glitch is the most typical glitch, and is also the most difficult kind to discover.

### Circuit design

During the design phase of a new digital circuit, engineers will use computer programs that simulate the operation of the circuit. Possible causes of timing glitches will be discovered, and additional circuits will have to be added to the counter to prevent glitches from happening.

Even commercially available equipment cannot be completely tested for all possible timing states.

Figure 2 shows one method that might be used by a digital design engineer to prevent the glitch caused by the circuit in Figure 1. An extra input has been provided to the NOR gate.

This extra input is the master system clock signal. During the time that the flip-flops of the counter are changing states, the NOR gate is effectively locked in a known-correct state. The output of the NOR gate will go Hl only when the counter is reset to 00. The circuit at the receiving end of this signal might also be synchronized to the master clock to provide added protection against glitches.

This illustrates the importance of the master system clock signal, and demonstrates one way that the master clock is used for synchronizing signals in a digital circuit.

The master system clock signal is used so often for synchronizing the outputs of digital gates that many textbooks define a glitch as any signal that occurs more than once during one complete cycle of the master system clock signal.

The hardware glitch-catcher decoding circuits used in logic analyzers operate using this definition. The glitch function is simply a counter that resets at the end of each master clock cycle. If a signal occurs twice during one complete master clock cycle, it is captured and displayed as a glitch.

Kaufhold is an independent consultant located in Tempe, AZ

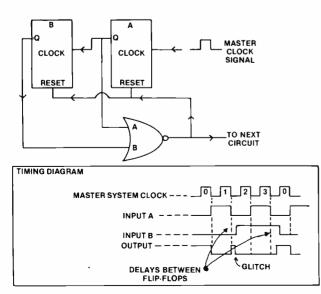
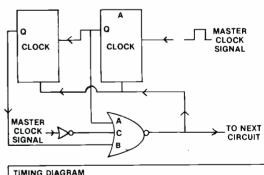


Figure 1. When the NOR gate changes its state, the delay in its transition could cause a glitch that would be misinterpreted by the counter.



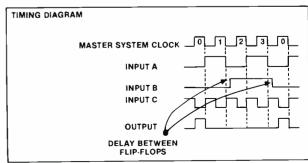


Figure 2. The counter circuit uses a master clock to synchronize the output and prevent glitches.

## Our first TV Stereo Generator was very good. Our second is great.



The Orban 8182A/SG TV Stereo Generator.
Our first TV Stereo Generator.



The Orban 8185A TV Stereo Generator. Our second-generation stereo generator.

Our first-generation stereo generator is used by more stereo television stations than all other makes combined.

Now, Orban introduces a new *second-generation* generator, with significantly improved versatility, setup ease, and measured performance.

Our *new* second-generation stereo generator is designed to supply the best possible results regardless of your choice of audio processors. For non-Orban processors, it includes separate balanced left and right inputs, flat or pre-emphasized. For Orban's OPTIMOD-TV Audio Processor, a multi-pin interconnect permits interleaving the stereo generator's low-pass filters with the audio processor's circuitry, yielding the brightest sound and lowest distortion.

Our *new* second-generation stereo generator includes a built-in Bessel null calibration tone that's not dependent upon the accuracy of a local crystal—it locks to station sync. Just switch on the tone, adjust the BASEBAND OUTPUT control for carrier null, and maximum separation is ensured!

Our *new* second-generation stereo generator uses our new Hadamard Transform Baseband Encoder H. It's a switching encoder using digital techniques to approximate a sine-wave multiplier. Most performance specs are so good that they can't be reliably measured. And the new Hadamard Transform Baseband Encoder has even better stability than our already excellent analog encoder.

In our *new* second-generation stereo generator, the steep low-pass filters, which guarantee excellent high-frequency response coupled with the industry's best rejection of non-linear crosstalk, have been phase-corrected for constant group delay from 30 to 12.5kHz.

Subjectively, this should make the most ardent audiophiles happy. Objectively, the 8185A has far fewer overshoots to light the peak flashers and possibly overload your exciter.

Improved noise reduction circuitry results in even better separation measurements with both swept-sinewave and dynamic program.

There's also true peak-reading metering of input, circuit, and composite output levels for easy setup and verification of proper operation, and an easy-to-follow Installation and Operation Guide is included.

Our *new* second-generation stereo generator still comes with the best manual in the business, and with the experience and expert assistance of Orban Customer Service, just like our first-generation stereo generator did.

For a brochure on the *new* 8185A TV Stereo Generator, to arrange a demo through an Orban Television Products Dealer, or if you have any questions, please call:

### Orban Associates Inc.

645 Bryant Street, San Francisco, CA 94107 USA Telephone (415) 957-1067 or (800) 227-4498 Telex 17-1480



Circle (12) on Reply Card

### **Troubleshooting**

### Maintaining a reel-to-reel VTR

### By Mark A. Bunker

Consider the fact that a full complement of video heads for a typical 1-inch VTR can cost more than \$2,000. Also add lost revenue, air freight, phone calls (or inventory costs) and the engineer's time. Clearly, any means that will reduce head damage and extend head life will pay you back handsomely.

The most productive, machine life-preserving, cost-effective practice that will increase VTR head life and reliability is to thoroughly educate those people who regularly work with VTRs. As the prime cleaners and performance evaluators, tape-handling practitioners are the best problem spotters, and hold the key to extended head life.

All hand-threaded VTRs can benefit from the four basic rules for saving video heads: operator awareness, cleanliness, tape handling and regimented routine maintenance.

#### Operator awareness

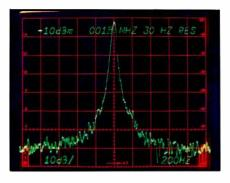
Operators should be fully trained in the basics of tape handling. Hands-on instruction will familiarize operators with the appropriate solvents, materials, frequency and methods to clean each surface, and to note the difference between metal, plastics, heads and rubber.

A quick review of the physics of helical-scan video heads and tape guides will help the operator understand why gentle tape handling and frequent cleaning is so important.

The video and sync heads project about 3.4mils from the scanner drum, which spins at a rate of 3,600rpm. This results in a tip speed of about 57mph. As an example, a typical 3.4mil ferrite tip scanning a 1mil tape has only 5.6mils to clear the 10mil drum-to-guide clearance. As the irresistible force of a ferrite head tip, traveling at 57mph, strikes an object, less than seven ounces of resistance will chip or destroy a head.

Some common material that finds its way into this 5.6mil trap includes printed masking tape or hold-down tape (5mils to 10mils), creased and crumpled videotape (3.5 mils to 25 mils), human hair (3 mils),

Bunker is an engineering supervisor at KSHB-TV, Kansas City, MO.



cotton fiber (6mils) and dust (1.5mils).

The ends of videotape present an opportunity for trouble unique to handthreaded machines. One of the most  $common\,problems\,is\,tape\,that\,was\,creased$ or folded on the end when it was wrapped around the reel hub. Any creased, crinkled and/or sticky ends of tape reels should be trimmed.

If a short leader makes cutting impossible, then the tape must be carefully threaded and unthreaded by hand so that rough ends do not come in contact with the video head tips. When recording or dubbing new tapes, make it a practice to leave about 15 seconds of blank tape before color bars and after the final fade to black, for future clipping.

Magnetic tape of any kind should never be stored on its side or close to a bulk tape eraser. Never throw or drop reels, including reels in shipping cartons. Even the way your local delivery person handles shipping cartons plays an important role in extending the head life of the machines on which the tapes are loaded.

Always use the appropriate take-up reel. If your VTRs have switches that must be set for different reel sizes, operators should know where the switches are and when to use them.

#### Cleanliness

Dirt and contaminants can be compared to sandpaper grit. Uncleaned deposits cause heads and the tape path to wear at an abnormal rate, and can irrevocably scratch tape.

Tape itself is dirty. New tape always loses some oxide on its first few passes. Because of this loss, heads and guides should be cleaned every 30 to 60 minutes when you're using new tape stock.

Retension all new reels by fast forwarding to the end of the reel and rewinding back again. The tightness of the pack in new tape and irregularities created during shipping and handling can cause variations from the tensions with which most machines like to operate.

Check older stock and archive stock for contamination and eliminate the tapes when necessary. On the inside of some tape reels, the foam or its binder will deteriorate over time and dry to a crumbling powder or a sticky goo, ruining the absorbent stock beside it.

Moisture is the cause of stiction and can be controlled by lowering the humidity in the tape environment.

### Tape handling

Tape handling refers not only to how people handle the tape as it is shipped. boxed and loaded, but also to how the machine handles tape as its various modes are invoked.

VTRs must handle tape gingerly to avoid stretching, creasing or otherwise damaging the tape. Guides and sapphires must be clean and free from wear that will tend to roll the edge or scratch oxide from tape. Tensions must be within specs to prevent abnormal wear and optimize tape-handling characteristics.

Most importantly, a VTR must never change tape motions abruptly, jerk or pop tape or engage the capstan pinch roller while tape is in motion. A transition from one mode to another, such as from fast forward to play or stop, must never exert undue stress on the tape.

### Regimented routine maintenance

A properly maintained VTR runs smoothly, has fewer interim problems, and costs less to operate-period.

Many VTRs cannot be thoroughly cleaned without removing some trim, guides or perhaps the entire front panel. Scheduled routine maintenance periods are for just such problems.

VTRs have a nasty habit of failing during the worst possible times, such as while on the air or during an expensive production session. Time spent following a regular routine maintenance schedule can be done during non-essential hours and will usually reveal potential outage before it happens.

Most VTRs that are casually operated and maintained can expect from 400 to 1,000 hours of head life. Gentle tape handling, religious trimming of tape ends when required and good cleaning practices can extend head life beyond 4,000 hours. Under optimum conditions, more than 10,000 hours of head life is not unusual.

1:(:-))))

# Compatibility





Prove it yourself. Choose the editing controller that's best for your needs. Then complete the editing system with JVC's CR-850U... compatible with virtually every editing controller on the market.

A/B roll editing. Single frame edits for animation. Dutsonly editing for news or post-production. All with proven

reliability, speed, accuracy, and picture quality you've come to expect.

So when it comes to state of the art editing, see what the CR-850U can do for you. Ask your JVC Professional Video Dealer to demonstrate it. For a catalog, call toll-free

1-800-JVC-5825.

JVC COMPANY OF AMERICA, PROFESSIONAL VIDEO COMMUNICATIONS DIVISION. 41 SLATER DRIVE, ELMWOOD PARK, NJ 07407 JVC CANADA, SCARBOROUGH, ONTARIO



## Management for engineers

### Workers are ultimate enforcers of change

### By Brad Dick, radio technical editor

Last month, we looked at how change can be difficult to implement within the workplace. Although management holds the ultimate authority, the implementation of any changes must be carried out by the workers. Without the willing acceptance of the workers, any changes stand little chance of success.

### Solution quality

In May's column, we looked at the example of a TV station implementing an automation system. The station's director of engineering faced the task of convincing the staff of the advantages of the new system. Without the staff's total support, the new equipment and operational system could not function optimally.

Management generally can protect the solution quality (system selected) because it retains the ultimate power. The power to do so, however, raises several questions regarding the relative importance of solution quality vs. acceptance by the staff. Is solution quality (in this case, the implementation of an automation system) always the prime consideration? Or, are there circumstances in which a high-quality solution that fails to gain acceptance is less efficient than a solution of lesser quality (manual operation) that has the support of the employees concerned?

### Unpredictable reactions

There is no single formula that will be effective for all instances of resistance to change. The mere suggestion of changes in the workplace sets in motion a series of reactions. Unless the supervisor knows in advance what these reactions are, the way the matter is handled may be inappropriate.

The people involved in a new plan wonder what effect it will have on their incomes, futures and group status. They know how they are doing under the present conditions. But a change means new and consequently strange conditions. How will change affect people's work? Will it be easier, more pleasant? Will it require the learning of new and difficult skills?

There is another important factor in implementing change within the work-

place. When changes are suggested, someone initiates the program. If this person is on the side of the people who must implement the plan, one set of conditions becomes active. If this person is not a part of the affected staff, then a completely different set of conditions arises. The reaction to change cannot be separated from the reaction to the person or group that initiates the change.

### Identify the resistance

The first step in dealing with negative responses is to identify the nature of the resistance. Typically, some of the staff will support the change and others will

The supervisor will want to use the constructive forces to improve the acceptance conditions as much as possible. Even the kind of discussion used by this person may introduce new negative or new positive forces.

#### **Develop cooperative solutions**

It is often desirable to develop a dialogue with the staff when changes are being considered. Suppose instead of simply telling the staff that a new automation system is being installed, that a study of the current system first be undertaken? An outside expert in such studies might be able to identify problems inherent in the current method of operation. Armed with this information, the supervisor is in a position to work with the staff toward improvements.

In this example, it might be preferable for the director of engineering not to suggest any specific methods of operation. Rather, facts obtained from the study could be presented to the staff for them to use as they see fit. With this method, no specific solution is favored by management. As a result, a variety of solutions is possible, each of which takes the study into account. And just as important, this approach also takes into account the feelings of the staff toward their jobs.

When evaluating the staff's responses to change, it's important not to immediately reject any of them. Responses are often divided into emotional, factual or situational categories. The supervisor

should realize that some responses will be based on people's feelings. To a great extent these concerns may be imagined or unfounded. Regardless of how unreal the causes may be, they are a source of feelings. This means that they are not subject to change through reason or logical arguments.

Emotional responses must be expressed by the group and accepted by the leader. The leader can use such phrases as, "I can see that the time study expert bothered you." "Do the rest of you feel the same way?" "I'm sorry if I didn't explain the expert's function to you."

The leader can provide the group with confidence and assurance by such statements as, "You understand we don't have to use the time study data," or, "An expert's job is to supply information, but we will decide what to do with it.'

The release of emotional expression, acceptance of feelings and assurance of status reduces emotional responses. Arguments and facts merely increase emotional responses because the arguments threaten the individual and the group. The leader must be willing to provide the proper attitude, understanding and tolerance to listen to even unreasonable statements.

Once the various hostilities and fears have been expressed, the group will become interested in facts. They will ask questions and may supply facts of their own. This is the beginning of problem solving.

When groups participate in change, resistance is greatly reduced because people do not have to fear decisions they make themselves. This means that consultative management does not go far enough toward participation. Involvement that merely allows the voicing of objections falls short of involvement in the solution. However, the consultative approach is better than the selling approach because too skillful a selling technique may actually increase fear. The direct approach of enforcing a change because it is management's prerogative engenders the most fear and hostility and should be avoided whenever possible.

1:(-)))]

# NEW FROM ARRAKIS SYSTEMS 5000 SERIES

The First No-Compromise Modular Radio Console...



...At A Down-To-Earth Price: 16 Channels, Under \$10,000.

### THE FEATURES YOU WANT-

- 16 Modular Stereo Channels.
- Program, Audition and Mono Mixdown Balanced Outputs.
- Telephone Mix-Minus Buss.
- Full Monitoring Facilities.
- Remote Equipment Start/Stop.
- Remote Module Control.
- Standard Digital Clock and Timer.
- Optional EQ and Effects Modules.

### THE DEPENDABILITY YOU NEED-

- DC Controlled No Audio On Pots.
- Rugged Modular Construction.
- Penny & Giles Slide Faders.
- ITT Schadow Switches.
- NE5532 IC Module Design.
- External Regulated Power Supply.
- Superb Audio Performance Specs.
- Most Important, Arrakis Systems Designed-in Ultra Reliability!

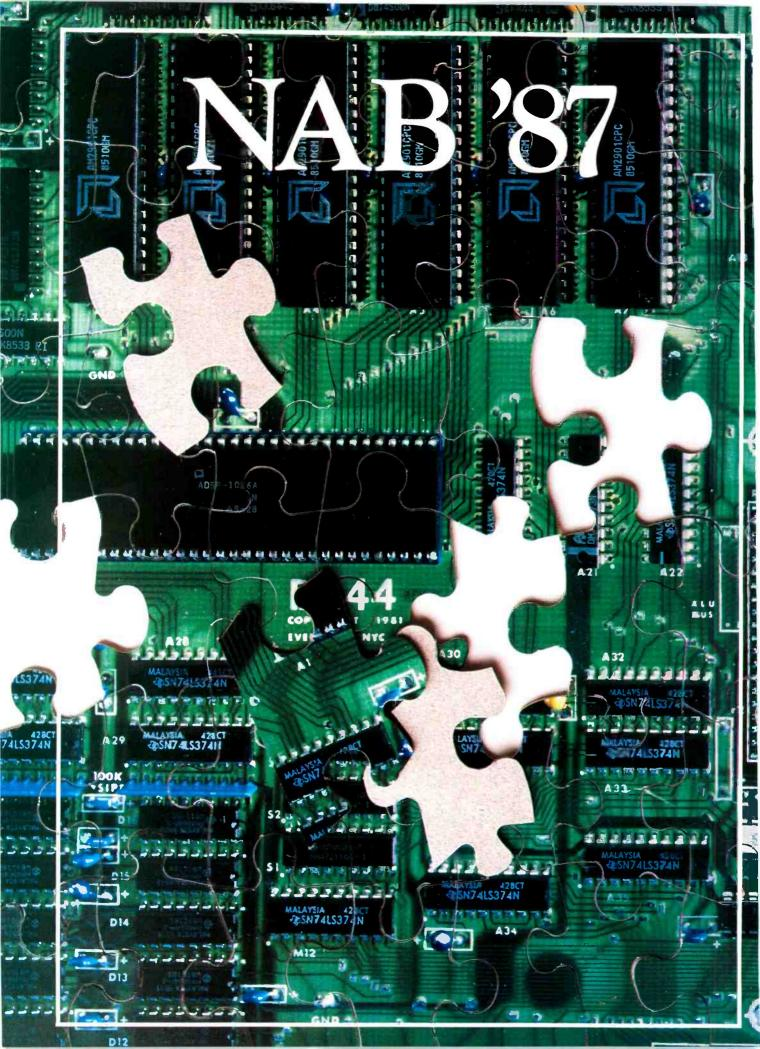
For features, performance, price and reliability,

NOBODY BUILDS CONSOLES LIKE ARRAKIS.

Call (303) 224-2248

Circle (14) on Reply Card





# Assembling the technology puzzle

By Jerry Whitaker, editorial director

The broadcast industry's main event showered attendees with new products, raised some new questions and answered others.

Here's one observer's view of what happened in Dallas.

What did I think of the show? I thought it was great. The best in years. The technical sessions were superb. Lots of new products on display. No shortage of controversy.

The NAB's 1987 convention and engineering conference received high marks from attendees and exhibitors alike. The show was not without its problems, such as unexpectedly cold temperatures and, yes, even snow. In Dallas? In April? Strange, but true. The weather aside, however, the broadcast industry couldn't have asked for a better convention. High booth traffic and interested buyers were a welcome site to manufacturers, who have seen a generally soft equipment market for the past year and a half.

Attendees were treated to an impressive list of technical sessions and speakers, and all the new products they could absorb.

### Buy now or buy later

The convention opened against the backdrop of a gloomy equipment sales market for both radio and television, large markets and small. The broadcast industry has been going through some lean times, and the effects have been felt at almost every level. Theories to explain the tight equipment budgets vary, but all center on two main themes: debt service and more competition in the marketplace.

It is no secret that stations, groups and even networks have been bought and sold in record numbers during the past couple of years. And many of these sales have involved enormous sums. The new owners, however, may come into possession of the property with a large debt that must be serviced. Management immediately looks for areas in which economies can be made. Personnel and

new equipment purchases often are high on the list.

Then there's competition-fierce competition-in the marketplace. Record numbers of radio and TV stations are now on the air, and the FCC receives applications for more every day. The hammerlock that television-and, to a lesser extent, radio-used to have on the delivery of entertainment and information to consumers in their homes has been eroded Cable penetration continues to climb, along with VCR usage and home video rental. Radio is facing increased competition from closed-loop delivery systems, such as cassettes and compact discs, that can deliver outstanding quality in the home, in the car or clipped to your belt.

All of these factors have combined to produce a market in which the advertising pie is being divided into smaller pieces. Make no mistake about it: The TV and radio industries overall are doing quite well, thank you. But the costs of operation (including debt service) generally have not kept up with income.

So, why the heightened interest and increased sales at NAB this year? Well, competition. Stations are finding that, in these times of greater choices, delivering the best possible product is more important than ever before. Stations have reported that although budgets are tight, they cannot afford to wait any longer to upgrade equipment or replace aging, unreliable hardware.

Several of the larger companies at the convention reported record sales for an NAB show. There was a general feeling that the pent-up demand for broadcast hardware finally was beginning to translate into product sales.

### On the floor

Plenty of new products were available

for eager buyers. Pick a product area, and you could find something new to see. Standout introductions included:

- New hardware for the Betacam tape format:
- New products for the M-II format;
- Product introductions and enhancements for 1-inch and U-matic systems, graphics and imaging systems, and portable and studio cameras;
- Developments and demonstrations of digital (D-1 and composite) tape systems;
- New audio console designs;
- New developments and introductions in audio recording/playback and switching systems;
- Accelerated movement in CCD camera technology;
- More efficient and higher-power radio and TV transmitters;
- Versatile new test equipment for analog and digital hardware;
- New SNV trucks—some bigger, some smaller; and
- Automation systems with greater power and simplified operation.

### Hit of the show

A favorite question for any convention attendee is, "What do you think was the hit of the show?" Well, here's my vote.

My nomination for the hit of the 1987 NAB convention is not a single product or line of products but, rather, it is a *concept*. That concept is *expandability*. After two days on the convention floor and 13 press conferences, a recurring theme emerged. That theme was to expand and enhance an existing product, rather than throw it out and start over.

Sure, you'll tell me that the upgrade concept is nothing new. Agreed. However, the number of companies that were practicing it in Dallas was amazing.

Continued on page 26



Nobody expected snow in Dallas, but it came anyway. Attendee traffic through the outdoor exhibits was down, but the hardy managed to brave the 30° to 40° temperatures and high winds on the second day of the convention.

Continued from page 23

More companies than perhaps at any time in the past were talking upgrade.

We saw graphics systems, character generators, audio and video switchers, editing systems, videotape recorders, remote-control gear, audio consoles, audio- and video-processing equipment and even transmitters that were designed with upgrading in mind. The buyer can add new features as improvements in technology take place.

In this era of tight budgets, most stations cannot afford to buy equipment that may have a limited lifetime. Let's say you're a technical manager looking for a graphics system or character generator. Should you buy this year or wait until the next convention to see what the design engineers have cooked up? The dedicated technology syndrome makes your buying decision a tough one.

Contrast the *one-box-one-menu* approach with an expandable system that can grow with your station's financial resources and the ingenuity of the manufacturer. Your decision becomes much easier. True, the expandable approach may cost you more at first, but you won't look like a fool at the next convention because you bought "at the wrong time."

The concept of expandable systems, obviously, does not apply to all products, or even most products. But, for high-ticket items that are seeing rapid technological growth, it appears to be an idea that is gaining acceptance.

#### Call to arms

Eddie Fritz, NAB president, set the overall theme for the convention in an

opening ceremony speech that challenged the broadcast industry to plan for the future, to fashion itself collectively as "a force, not a fortress."

"Broadcasting may be at a crossroads today that will determine our direction for a long time to come," he said. "We will meet this challenge best by anticipating and planning, not by merely defending, and by plowing ground and planting seeds for an industry we want."

Fritz singled out the association's recent move to establish a for-profit subsidiary, NAB Technologies Inc., to carry on existing developmental work in technologies such as terrestrial delivery of HDTV and refinement and implementation of FMX. A secondary step, he said, will be the formation of an internal working group to develop a plan that, ultimately, will lead to the creation of an NAB Technology Center designed to "assure that broadcasters will have access to the technological advancements that will keep us competitive."

Fritz characterized technological development as the "wild card" in broadcasting's future.

"Broadcasting's ability to be competitive over the long term is directly linked to our ability to develop and apply new technology. Without technological innovation and refinement, this industry cannot discover new ways to serve the public and cultivate new market opportunities," he said.

The call to arms for the broadcast industry was echoed by Congressman Don Ritter (R-PA) at the NAB Engineering Conference luncheon.

"Innovations must not be stopped in their tracks because broadcasting needs to cut costs to meet competition," he said. Ritter warned such a policy was self-defeating in the long run. "Competitors have invested massively," he said. "You must do the same."

James McKinney, FCC mass media bureau chief, hammered home the need for technical excellence in the broadcast industry as a whole, and AM radio in particular.

"People want quality in all things, and radio station operators cannot ignore this trend," he said.

Reciting a familiar theme, McKinney told the engineers and technical managers that the responsibility for improving the performance of their stations lies with them, not with the FCC.

"The government has historically done a very poor job of establishing quality standards for broadcasting," he said. "For our part, we want to get out of your way. You know more than we do. Your incentives to provide quality in the marketplace are strong and perpetual."

McKinney wholeheartedly endorsed the recommendations of the NRSC regarding AM pre-emphasis and audio band-limiting. He urged the audience to implement the NRSC standard and AM stereo right now.

"If we do not, we will continue to lose listeners, (market) share and revenue," he said.

The best way to deal with the marketplace battle over which AM stereo system may ultimately emerge as a de facto standard, according to McKinney, is simply to ignore it. Each station should make its own decision and move quickly to upgrade to stereo operation, he advised.

"Every month that you postpone the installation of the system you believe has won the marketplace battle, you suffer,' McKinney said. "Those who counsel falsely that you should wait a little while longer...are doomed."

### Fowler's farewell

This was Mark Fowler's last NAB convention as chairman of the FCC. The always-controversial champion of deregulation and marketplace solutions to what ails broadcasting went out with a characteristic bang. Fowler reviewed the deregulatory accomplishments during his 6-year tenure at the commission during an opening session speech, and urged the audience to use "backbone" to resist any move to roll back the deregulatory clock.

"If I have sought anything for this great industry, it is to remind us of how people, and not governments, make the magic (of radio and television) occur," he said. In reviewing his chairmanship of the commission, Fowler said he has "loved every minute of it."

Under Fowler's leadership, the commission deleted hundreds of pages of technical and licensing requirements for radio and TV broadcasting, eliminated the 3-year rule regarding the sale of broadcast properties, sliced station logging requirements to a bare minimum and threw out the first-class license. Fowler has been described as "visionary" by some, and as a "1-man wrecking crew" by others. His successor, Dennis Patrick, is expected to continue the zealous drive for deregulation.

### NAB engineering award


The crown jewel of the annual NAB Engineering Conference is the presentation of the achievement award at the engineering luncheon. This year's award was presented to Renville McMann Jr., former vice president of advanced TV research at the CBS Technology Center. Presentation of the award was particularly appropriate for McMann, who had been associated with the CBS Technology Center for more than 30 years, until it was closed by the network last year in a cost-cutting move.

Health concerns prevented McMann

### WHEN LOOKING FOR THE LATEST TECHNOLOGY IN UHF AND VHF TRANSMITTERS...

Comark's recent track record of technological innovations is unmatched by any other US manufacturer. This impressive history of recognized advancements demonstrates our commitment to the future. A commitment backed by continuing substantial investments in research and product development activities.

Incorporating new technology into today's products is your assurance that the Comark transmitter purchased now will still be current in the year 2000.



COMARK COMMUNICATIONS, INC. A National Thomson-CSF Company

Route 309 & Advance Lane • Colmar, PA 18915 (215) 822-0777 • Telex: 846075

Circle (16) on Reply Card

from attending the convention in Dallas, so the award was presented to him via a satellite teleconference link. He told the luncheon audience that continued development of broadcast technology is vital to the long-term viability of overthe-air television. He said he was concerned and saddened at the closing of the CBS Technology Center last year and, more recently, at the divestiture of the RCA Sarnoff research facility to the Standard Research Institute in California.

"There's something wrong when labs with a 50-year thread of history are closed within two weeks of new management taking over," McMann said.

Presentation of the plaque was made to William Connolly, president of Sony Communications Products, on his behalf.

#### Saturday exhibits a hit

In a daring break with tradition, the exhibit doors for this year's NAB convention opened on Saturday morning, rather than Sunday, as in the past. The change, in response to recommendations of exhibitors, was designed to eliminate Saturday setup overtime charges and increase the amount of time for attendees to view the exhibits. The show ended on Tuesday at 6 p.m. instead of the usual Wednesday afternoon closing. The changes gave attendees a full four days

to tour the exhibit halls, rather than the three and a half days normally allowed. The concept worked, more or less.

The Saturday opening was an unqualified success. Traffic was heavier than anyone could remember from past shows. It was easily the busiest day of the 1987 convention. People were lined up at booths four and five layers deep trying to view new product demonstrations. Some areas of the upper (main) floor were so crowded that attendees could hardly move. Hallways became impassable in some spots.

After the first wave of eager convention-goers hit the top floor, they marched in large numbers downstairs to see the rest of the exhibits. In contrast to past years, every exhibitor who spoke with our staff was pleased with the overall booth traffic during the show.

If there was any bad news, it came Tuesday afternoon. According to the new convention schedule, the exhibit halls were to remain open until 6 p.m., instead of closing at 2 p.m., as in previous years. Although the concept was a good one, it didn't wash with attendees. By 4 p.m. on Tuesday, exhibitors far outnumbered attendees on both the upper and lower floors. By 4:30 p.m., booth traffic on both floors had almost disappeared. By 5 p.m., some ex-

hibitors began boxing up their wares.

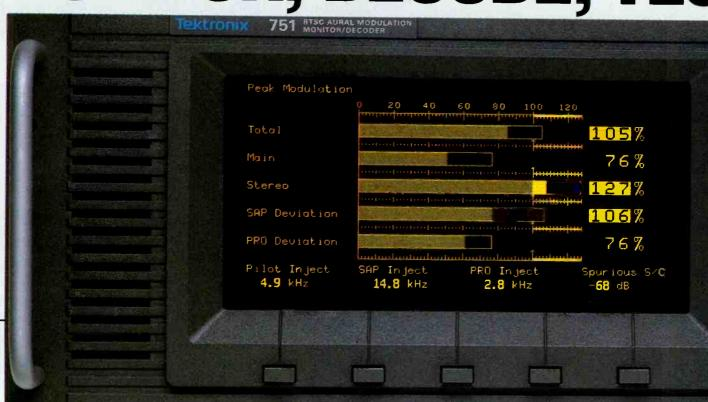
Although Tuesday afternoon left much to be desired on the part of exhibitors, the show had been so good overall that nobody was complaining. A number of explanations were offered as to why Tuesday afternoon didn't work. Suffice it to say that attendees (and probably exhibitors, too) can stand only three and a half days of NAB.

#### NAB convention trivia

No convention wrap-up story would be complete without a rundown of the attendance figures and other bits of information that make covering shows so much fun.

- Attendance: More than 40,000 showed up (estimates by NAB run as high as 50,000 when single-day exhibit passes, exhibitor guests and visitors are counted). The NAB's attendance figures include both exhibitors and the people you would commonly call attendees. At least one estimate put exhibitor attendance at the show (including support staffs and guests) at half of the official NAB attendance total.
- Big names: Without a doubt, the who's who of broadcasting was in Dallas for the convention. All FCC commissioners showed up, as well as outgoing chairman, Mark Fowler, and mass media

MONITOR, DECODE, TES



bureau chief, James McKinney.

Other big names in attendance included CBS President, Laurence Tisch, President Reagan (via videotape), and 42 congressmen and senior administration officials. And, of course, there were hundreds of industry leaders from NAB and a dozen other trade associations.

The most important attendees were, of course, the NAB members, engineers and technical managers who came to see the new technology on display (and, perhaps, to buy some of it) and listen to technical papers. Attendees were registered from no fewer than 50 foreign countries, making NAB truly the world's premier broadcast trade show.

- Exhibit data: A total of 696 exhibitors were present, consuming more than 313,000 square feet of convention floor space.
- \*\*Convention theme: NAB said the theme, "Broadcasters...Serving Local America," was designed "to highlight the vast array of community service projects and other efforts undertaken every day by local broadcasters, from the neighborhood to the national level." (Personally, this observer was rather uninspired by the theme, but then, it was better than the 1984 "VOTE" idea. And, no, I don't have a better suggestion for a convention theme.)

#### Surveys galore

This year's NAB could be described as the year of the survey. The NAB research department brought out a treasure-trove of tables, charts and processed data to explain in statistics who we are and what is going on in our industry. The results identified some interesting trends.

### SNVs hot, getting hotter

Satellite news-gathering has been an important topic of discussion for several years, and a survey released by NAB at the convention underscored the growing impact of this technology. Television stations currently using satellite newsgathering vehicles (SNVs) overwhelmingly see them as valuable additions to their station operations. And more than one-fifth of the stations not currently using SNVs report plans to have them in operation within the next three years.

The NAB telephone survey, conducted in early March, questioned 71 stations that own SNVs (all network affiliates), and a random sampling of 253 commercial stations that do not.

Stations with SNVs report using their trucks an average of 12 days per month. Most stations (85%) say they own the vehicles. The price tags for vehicles currently in use range from \$240,000 to \$1.5


million. The average cost is \$440,000 per vehicle, according to the NAB study.

You may find this *average* number to be a bit high. Perhaps the key phrase here is "average." The *median* value, generally preferred in statistical research, may be a lower number. We hope so, because according to the same NAB survey, more than half of the stations planning to acquire an SNV truck said they expected it to cost from \$75,000 to \$300,000.

Respondents to the survey also stated that most SNVs are equipped with videotape-editing equipment, cellular telephones and microwave relay capabilities. Obviously, the amount of production and auxiliary equipment packed onto a truck will have a significant impact on its final cost.

This survey was welcome news to SNV truck manufacturers at the convention. Some company executives—and indeed, users—have wondered more than once how long the growth curve for SNV systems might last. Apparently, the build-up for satellite news-gathering has just begun. Certainly, the operation of SNV systems now has graduated from a largely experimental effort just a couple of years ago to a mature application of proven technology. This year's NAB convention made it clear that SNVs are here

T, MEASURE:




### SEE YOUR STEREO SOUND.

Now, your top choice in a precision modulation monitor for stereo audio couldn't be more clear...cr readily available. Look at the Tek 751 and see it all at the touch of a button. Call your Tek Television Sales Manager for full details and a demonstration.



Circle (17) on Reply Card



Booth traffic was heavy throughout the convention, particularly on Saturday, the opening day. Some areas of the convention hall were, at times, impassable.



The NAB engineering achievement award was presented to Renville McMann Jr., formerly of the CBS Technology Center. Because of health reasons that precluded the trip to Dallas. McMann accepted the award via a satellite interconnection from Stamford, CT.



No convention would be complete without some strange people wandering around. This one was the strangest we could find.

to stay in the marketplace.

By and large, the SNVs shown in Dallas incorporated larger size Ku-band dishes to ensure compliance with the new FCC requirements. Improved mounting and pointing systems also were displayed, with a continued move toward automation of antenna siting.

#### TV's blue skies

The phrase "blue sky" often is used to describe a technology that is far off in the future. It exists in a research lab somewhere, but is far too expensive and untried to merit any serious consideration in the marketplace. At this year's convention, however, technologies that once were considered "blue sky" dreams came face to face with bottom-line realities.

High-definition television-once considered little more than a technology looking for an application-was a hot topic. A study released by NAB at the convention indicated that 77% of the TV broadcasters it surveyed rated HDTV as "important" or "very important" to the future of terrestrial television.

The national telephone survey was conducted just before the convention on a randomly selected sampling of managers at 200 commercial TV stations.

The NAB, in association with the Maximum Service Telecasters, conducted the first North American terrestrial broadcast of HDTV signals in January in Washington, DC. The FCC subsequently chose to delay a decision on whether to increase sharing of allocated UHF TV frequencies with land-mobile users. Broadcasters asserted that the success of HDTV as a new TV medium in the 1990s depends on the availability of channels within the UHF TV spectrum.

Many attendees expressed the opinion that HDTV actually represents a serious long-term threat to conventional overthe-air broadcasting, and that TV stations and networks had better plan for eventual implementation of the technology, one way or another. The general feeling was that unless broadcasters get into HDTV, somebody else will. The attendees said they worry that conventional television could become the AM radio of tomorrow, beset with declining market share because of increased competition from its sister service (in this case, new HDTV transmissions).

As for more familiar new technologies, the NAB survey reported the following:

- · 39% of TV stations now broadcast stereo sound:
- 97% have access to a satellite dish;
- 29% use cellular telephones; and
- 79% use microcomputers.

### Radio's future

The radio equivalent of the TV "blue sky" survey also was unveiled at the big show in Dallas. John Abel, NAB executive VP for operations, released a profile of current radio operations that included the following statistics:

- Nearly 25% of all radio stations are using compact disc players on the air;
- 52% of stations use microcomputers in daily operations;
- 21% of stations use cellular telephones in one way or another;
- 48% of FM stations report they are planning to implement FMX within the near future;
- 31% of FM stations currently are using one or more subcarriers;
- AM listening audience shares have declined to 28%, but appear to be stabilizing; and
- 13% of all AM radio stations are broadcasting in stereo.

#### Who we are

The final major survey released by NAB at the convention was really more of a census of the broadcast industry than anything else. The statistics contained in the NAB's report should make you feel pretty good about our industry. At least, they'll give you some great "did you know" openers for family gatherings or other trying occasions.

- The broadcasting industry employs 215,000 people. That's a little less than 1% of the nation's civilian work force.
- More than 1,200 TV stations and more than 10,000 radio stations exist in the United States.
- Broadcast revenues for 1986 are estimated at \$29.1 billion. Television captured about \$21.6 billion, and radio got \$7.5 billion last year.
- Of the 89.6 million U.S. households, 98% have televisions, and the average TV household views an estimated seven hours and 10 minutes a day.
- · Sunday night is the most popular viewing time, with the 8:30 p.m. to 9 p.m. period (Eastern time zone) being the most highly viewed half-hour of prime
- Of the more than 89 million households in the United States, fully 99% have radios. And not just one or two. The NAB survey says the average household has 5.4 radios!
- People 12 and older spend more than three hours listening to radio each day. Now you know.

#### ITS convention planned

The professional audio-video industry seems to have more than its share of trade shows, but get ready for one more. The International Teleproduction Society (ITS) announced plans at NAB to establish its own industry exhibition, produced in cooperation with the National Association of Television Program Executives (NAPTE). The exhibition will be in June 1988. ITS is a trade association of

### Today's Graphics and Text Generators for the Next Generation!

In our fast-paced technology, helping professionals project the ultimate video image is CHYRON's constant goal...and CHYRON's repeated achievement. This requires the advanced expertise to innovate in systems and products—plus the resources to innovate continuously, to deliver the best in equipment today, and to enhance it with the breakthroughs of tomorrow, next year, and the next generation. That's why, in a world of studios, the name CHYRON is a "household" word.





The photographs shown are unretouched.

CHYRON IV. The First Graphics Generator with Motion. Electronic magic enhances CHYRON IV again! Now, with this industry pacesetter, you can create and screen sparkling animation, multi-color characters, independent background graphics, special effects and more—all with ultra-high resolution. First from CHYRON of course.

"first!" CHYRON's SCRIBE unites the operating/chromatic capabilities of the character generator with the high resolution of a virtually unlimited range of typographic images and styles formerly confined to print media. SCRIBE text generates new potentials in creativity and performance.

For all the facts on CHYRON IV, CHYRON's SCRIBE, or both—call CHYRON today.

The Breakthroughs of Tomorrow...Today.



Circle (18) on Reply Card

265 Spagnoli Road, Melville, NY 11747 • 516-249-3296 • Telex: 144522 CHYRON MELV
West Coast: 20469 E. Valley Blvd., City of Walnut, CA 91789 • 714-598-4111
St. Louis: 13009 Twin Meadows, St. Louis, MO 63146 • 314-469-3455
Chyron (U.K.) Limited, Dancon House North Circular Road, Stonebridge Park, London NW10 7SS • Tel: (44-1) 965-6599

Can I get to Stemmons Freeway from here?

video, audio, production/post-production, videotape duplication and standards conversion companies. It was established just one year ago.

The announcement emphasizes the growth of the teleproduction industry and the desire of that segment of the business for a trade show specifically designed to suit its needs and interests. ITS members do not think they receive adequate attention from NAB convention organizers. NAB has, in fact, made it no secret that its convention is designed primarily for its members, broadcasters. The general feeling has been that if the show works for other groups, that's nice, but incidental.

The ITS move signals another area of concern to many NAB attendees and exhibitors-namely, that the NAB convention has become too large and unwieldy to be fully effective. Exhibitors cover a wide range of products, but the size of the crowds makes it difficult to carefully evaluate the new products on display.

Tom Angell, ITS president, officially announced plans for the new convention at a Dallas press conference on the opening day of the NAB show.

Although the annual trek to the NAB has become almost a religious ritual with most of us," he said, "it has grown so large and diversified that it is becoming increasingly difficult to carefully appraise the equipment that is of critical interest to our facilities." That summed up the feelings of many ITS members.

BE's NAB coverage

Our coverage of the 1987 NAB convention attempts to put together the pieces of the technological puzzle, highlighting those events that attendees said were most important. The cornerstone of our coverage is a comprehensive report of the NAB Engineering Conference. With input from an experienced group of broadcast engineers, we look at present needs and future trends.

Continuing a tradition we began in 1985, we have compiled the BE "Pick Hits of NAB '87" for radio and television. A panel of independent industry experts toured the show floor to decide on a list of 10 hot radio and 10 hot TV products.

And, finally, our "Show of Shows" listing provides a comprehensive summary of the new products introduced at the convention, organized by product categories. This guide is designed to tell you what you need to know in a straightforward, easy-to-use presentation.

- "Keeping Up With Technology" A review of the engineering sessions.
- "Pick Hits of NAB '87" . . . . . . . . . . 60 A selection of 10 hot TV products and 10 hot radio products at the show.
- A complete listing of new products, organized by product categories.

Be honest. How many times did you get lost in Dallas during the NAB convention?

An informal survey of attendees conducted at the cab stand outside of the convention center yielded a median of six times during the 4-day event. This compares favorably with the 13 times reported in a similar survey last year. Attendees from out of town reported a higher number of problems.

You know you're in trouble when cab drivers get lost in their own city.

Well, Dallas may not be the worst American city to drive in, but it must rank in the top 10. It's not that the city is so large and spread out. It's just that the freeway signs are camouflaged to prevent drivers from reading them. Getting on and off the freeway system in Dallas involves as much faith as it does logic.

The rental car companies do their part to assist the helpless out-oftowner by printing up the most worthless road maps ever designed. You need a magnifying glass to read them. (I think NAB sells magnifying glasses in its convention center store for that specific purpose.)

But, we shouldn't complain. The poorly marked freeways, lousy maps and bizarre arrangement of 1-way streets are all a part of the city's efforts to help out the ailing Texas oil industry. Think about all that extra gas you burned up trying to find your way around town.

In fairness to Dallas and the city's convention center, the 1986 and '87 shows went quite well, all things considered. Any town has a tough act to follow when compared with Las Vegas, a city designed for just two things: gambling and conventions.

There were many fears in 1985 when the NAB announced plans to leave the predictability of Las Vegas for a return engagement in Dallas. Most of those fears were put aside through thoughtful planning on the part of the NAB and the Exhibitors Advisory Committee.



Isn't driving in Dallas fun? And now that we've sort of figured out the freeway system, the NAB is leaving the city.



That describes Utah Scientific's new SMC-1 Machine Control System. Using our DYNABUS™ High Speed Data Network, it operates at over 50 times the speed of "ES BUS" systems and interfaces to a wide variety of machines—parallel, "Sony Serial," ES BUS, etc.

SMC-1 control panels are modular, allowing you to mix fifteen-function, ten-function, and dual five-function modules. They are also selfassigning so that modules can select any machine by entering the machine name in the display window.

Machine delegation is also provided. It allows the operator to restrict control of a machine to a single control area or to multiple areas.

Perhaps the most important feature is the intrinsic system reliability provided by the DYNABUS network. With fail-safe bus connections and extensive self-diagnostics, and with no central processor as a potential failure point, it is unmatched for safe, dependable control.

Call or write today for more information on the new SMC-1 Machine Control System.





USER INTERFACE AND SYSTEM DIAGNOSTIC

### SCIENTIFIC, INC. DYNATECH Broadcast Group

1685 West 2200 South, Salt Lak∋ City, Utah 84119 (801) 973-6840 · Toll Free 1-800-453-8782 TLX: 269-916 · FAX: 8019730255 Studer A820, A812 and A810 recorders are at the leading edge of microprocessor control technology. The common design goal: unprecedented transport quickness, sonic accuracy, and production flexibility.

A New Concept – It began with the A810. Utilizing innovative microprocessor control networks, Studer engineers developed the first "computer age" recorder based on a total systems integration concept.

Extended further in the A812 and A820, this concept is now revolutionizing production and maintenance procedures in studios all around the world.

Programmable for Your Production – The old approach to recorder design had one button for one fixed operating feature. Then Studer opened a whole new realm of flexibility by making a variety of features user programmable. Greater operating flexibility was easily achieved without extra options or costly custom modifications.

Studer pioneered this concept, and today no other recorder line comes close. On the A820 and A812, for example, over forty different features can be programmed and assigned to any panel button. Even highly specialized production demands are easily accommodated. For example, three different sequences for start locate and rollback are available.

Essentially, every button on a Studer does something you want it to do.

Faster Set-Up – Studer was also the first to offer digital setting and storage of audio alignment parameters. Alignment parameters are keyed directly into the ma-

# Studer: Leading Edge



chine or transferred via serial interface from an outboard computer. Non-volatile memory holds data for two tape formulations at all four speeds.

<u>Interchangeable Cards</u> – All three recorders share the same new generation of plug-in audio circuit boards. Noise and distortion specifications are significantly better than designs from just a few years back. Advanced phase compensation improves high frequency dynamics. And both transformer and transformerless inputs and outputs are available.

<u>Systems Smart</u> – For complex audio/video/film production systems, available options include center track time code, serial data bus, and special FM pilot and Neopilot versions.

<u>A820: Ultimate Mastering</u> – The fastest, smoothest, most "intelligent" tape transport ever made. Period. Available in  $\frac{1}{4}$ " or  $\frac{1}{2}$ " two-track versions.

A812: Mid-Sized and Sophisticated – An all-new transport with 12½" reel capacity, the A812 offers the same operating system software as the A820.

A810: The Compact Pioneer – Though the smallest and lowest-priced of the three, the A810 offers the same uncompromising audio performance. Available in console, rack mount, or portable versions.

Bring Your Production to the Leading Edge – For more information on the new generation of Studer recorders, please call your nearest Studer office.

### STUDERREVOX

STUDER REVOX AMERICA, INC. 1425 Elm Hill Pike, Nashville, TN 37210, (615) 254-5651

Offices: Los Angeles (818) 780-4234/New York (212) 244-4462/ Chicago (312) 526-1660/Dallas (214) 943-2239 San Francisco (415) 930-9866


# Technology.



# Keeping up with technology

By Brad Dick, radio technical editor

At this year's NAB Engineering Conference, quality was the big issue for broadcasters.



The NAB Engineering Conference brought some of the industry's top technical experts to Dallas for five days of user-oriented sessions. The primary message was the need for technical excellence in radio and TV broadcasting.

What a difference a year makes. Because of the general low-key flavor of last year's NAB convention, many attendees were wondering whether the 1987 convention might be a ho-hum repeat. They were pleasantly surprised.

This year's convention was more exciting than the industry has seen in a long time. Exhibitors and attendees seemed pleased with the show. Exhibitors talked of improved sales, and attendees found plenty of new and interesting products.

Although the industry has been driven by technology for years, the 1987 convention approached the issue somewhat differently. In the past, the convention was merely a collage of black boxes, each performing new tasks. This year, the products addressed specific needs of broadcasters. The industry seems to have come to an understanding that technology for technology's sake does not sell products. Today, products must provide specific benefits to the user.

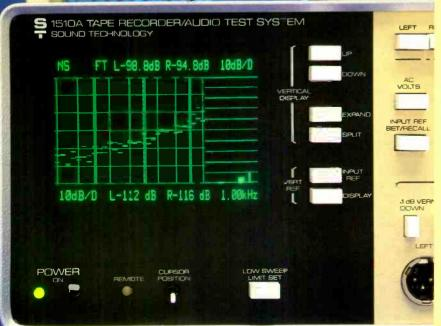
The benefit sought by many broadcasters was enhanced quality. Higherquality video and audio storage and delivery systems were visible throughout the show.

The issue of quality was again at the forefront as engineers from around the world gathered at the 1987 NAB Engineering Conference. Although broadcasters always have been concerned about quality, today's marketplace demands close attention to the desires of the critical viewer and listener.

This technical theme was voiced strongly by James McKinney, FCC mass media bureau chief. In his opening remarks, McKinney said that broadcasting in the United States has entered an era of quality. He suggested that broadcasters who recognize this fact and react appro-

# The best of both worlds:





# THE SOUND TECH 1510A AUDIO TEST SYSTEM

Until recently, most Audio Test Systems have been either manual stand-alone systems or external-computer driven automated systems.

Engineers have long enjoyed the portability, ease of operation and cost effectiveness associated with manual stand-alone systems. Unfortunately, these systems have always lacked speed and documentation capabilities.

On the other hand, the ideally configured external-computer driven test system can provide speed, data analysis, documentation, graphics and integration with other GPIB test systems. Unfortunately external-computer driven systems are designed for production testing and are not suitable for troubleshooting or field work.

However, Sound Technology has combined the Best of Both Worlds into a portable, intelligent stand-alone system with complete PC compatibility: the Model 1510A! The Model 1510A can be used as an intelligent stand-alone system, and when connected to an external computer it becomes the ideal Automated Test System.

# The ST1510A as a Stand - alone System

- Built-in Intelligence
- Portable
- Semi-automatic and Manual Test modes for fast troubleshooting
- Built-in CRT/Graphics

# The ST1510A as an Automated Test System

- Graphics
- Test Chaining/limit testing
- Industry-standard Computer Interface (GPIB)
- User Choice of PC
- Bundled software for IBM, HP
- Compatible with Automated Switchers
- Production Testing

Contact us now for full technical and applications information. Learn firsthand why the ST1510A is the only test system that combines the best of both worlds!

# S SOUND T TECHNOLOGY

1400 Dell Avenue Campbell, California 95008 (408) 378-6540 Telex: 357445



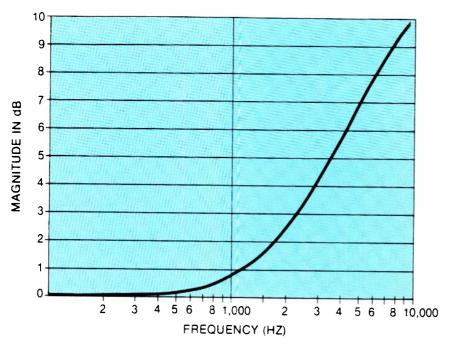


Figure 1. The voluntary NRSC standard relies on a modified 75µS pre-emphasis curve. A complementary curve is used in receivers.

priately will reap the rewards.

## **Technical issues**

The engineering sessions addressed a couple of major issues: AM improvement and improved TV transmission systems. The recent National Telecommunications and Information Administration (NTIA) report on AM stereo did little to resolve the issue of an AM stereo standard. Rather, according to some, the report confirmed what many broadcasters fear—that AM stereo is going nowhere.

One AM issue that did receive widespread support was the NRSC proposed AM standard. Speakers at several engineering sessions expressed approval, and manufacturers of AM broadcast equipment exhibited NRSC-compatible gear.

The voluntary standard relies on specified pre-emphasis (see Figure 1) and de-emphasis curves to help reduce the effect of adjacent-channel interference. At management as well as engineering sessions, broadcasters were urged to adopt the standard by installing the required equipment.

With NAB continuing to beat the drum for AM improvement, it was no surprise that a number of sessions were devoted to the subject. The sessions were well attended, which attests to the fact that at least engineers see hope for improvement.

Harrison Klein, of Hammett and Edison Consulting Engineers, San Francisco, reviewed his study on overmodulation, which was presented to the NRSC committee last summer. His paper, which has been well received by the engineering community, suggested that the main reason for splatter is not that the carrier disappears during modulation exceeding 100%. Rather, Klein said, this problem is caused by excessive high frequencies in the modulating signal. To further compound the issue, he stated, meeting the FCC bandwidth requirements is no guarantee of a clean transmitted signal.

Klein recommended that AM stations minimize excessive occupied bandwidth by using properly designed audio-processing equipment. The audio processors should contain or be followed by an appropriate overshoot-corrected low-pass filter. He also suggested that a protective clipper be used as the last device, just before the transmitter.

Another important factor is dc-level shift. Klein suggested improving a transmitter's low-frequency response down to at least 0.1Hz. Other suggestions are contained within his paper, which is available from the NAB.

Not all of the engineers agreed with Klein's theories. Another well-respected engineer, Leonard Kahn, of Kahn Communications, Westbury, NY, presented a paper on various AM modulation schemes and theories. His paper led to a discussion of splatter measurement and the best test methods.

Kahn is a strong proponent of singletone splatter measurements, as opposed to the multiple-tone techniques advocated by some engineers. He suggested that single-tone measurements were especially important for measuring



Jim McKinney challenged broadcast engineers to meet the needs of an increasingly demanding audience. He said that quality is expected from both television and radio.

the bandwidth for stereo AM signals. Kahn noted that, under normal conditions, overmodulation may well be the main cause of adjacent-channel splatter.

### New antenna designs

Grant Bingeman, of Continental Electronics, Dallas, resurrected an old idea for directional antenna systems. He suggested using a guy wire as a parasitic element. With this technique, an existing non-directional broadcast site can be modified to produce a directional gain of 3dB—equivalent to doubling the transmitter power. All except the top and bottom insulators are shorted on the selected top-level guy. This guy wire can then be tuned at its base.

Bingeman noted the design's effect on skywave and groundwave with various guy connections and configurations. He pointed out that the excessively high angle of radiation may not be a problem, simply because the signal is not likely to be reflected back to earth.

Apparently, no AM stations in the United States currently use parasitic elements in their antenna systems. Historically, one station (WKYC-AM, Cleveland) used a vertical wire dropped from a guy as an element in the antenna system. The wire was originally intended to be used as a driven element. However, tests showed that it actually dissipated power in the resistor located in the base.

Bingeman's idea is an interesting concept, and one that could be developed in the next few years. The technique may be especially useful for nighttime operation of daytime stations. These stations may require additional radiation control, which might be provided via Bingeman's technique.

Another relatively new antenna design Continued on page 42 At last! The fastest, gentlest, most accurate VTR in the world has a new video processor to harness its magic.

Zeus™ allows the VPR-3 to be used to the very limits of its superior capabilities to provide you with solutions to your most pressing video production problems. The VPR-3/Zeus combination provides slow motion and program compression sequences with no blur, hop or interfield vertical motion. And for the first time with any VTR, full bandwidth pictures are produced at *any* play speed.

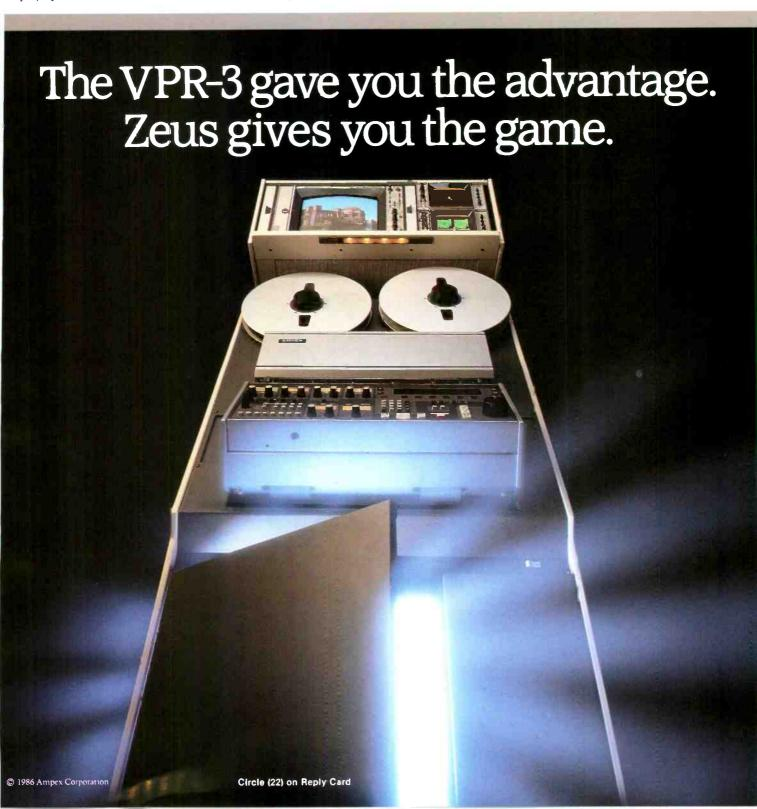
The VPR-3's Z-Freeze<sup>TM</sup> allows you to freeze a video frame and release it on a programmable basis, with *field* accuracy. Because you said you needed better multi-generation performance, the VPR-3/Zeus now has a more accurate velocity compensator that handles the full band of velocity errors, instead of just a narrow spectrum as with conventional units.

If the absolute ultimate is what you need in your animation business, call your nearest Ampex sales engineer for a demo. You'll find you can do things with the VPR-3/Zeus that are

totally beyond the reach of any other system. And for the fastest editing combination you can buy, try the VPR-3 with an ACE editor—from Ampex, with product support and service, worldwide.

Atlanta (404) 491-7112 Chicago (312) 593-6000 Dallas (214) 960-1162 Los Angeles (818) 365-8627 New Jersey (201) 825-9600 [In New York (212) 947-8633] San Francisco (415) 367-2202 Washington, D.C. (301) 530-8800 Canada (416) 821-8840

**AMPEX** 



# Fasterthan

Try not to lose your head when you sit down at a Sony BVE-9000. Full look-ahead auto assembly, full record assignability and 2-way interactive switcher capability can be very tempting. But there's more to this editor than sheer speed.

For starters, it will control up to 27 devices plus a switcher and mixer. Four channel audio select is standard. And it comes with the most sophisticated dynamic motion control system in the industry.

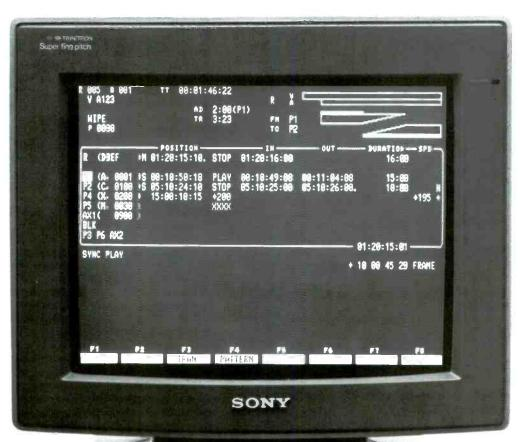


# You think

And since the BVE-9000 has a very open hardware architecture, there's plenty of room for new software and new devices. Both from Sony and not from Sony.

Could you ask for more?

Sure. You can ask for a complete hands-on demonstration and a detailed brochure. Just contact your Sony Broadcast representative or call Sony at (201) 833-5231.



# SONY

Broadcast Products
Circle (23) on Reply Card



Continued from page 38

technique was presented by Ben Dawson, of Hatfield and Dawson Consulting Engineers, Seattle. Although many FM stations diplex more than one transmitter into a single antenna, the technique is not as common among AM stations in this country. AM stations have been diplexed into single arrays in Europe for many years.

Dawson discussed the circuitry required to prevent cross-modulation and to provide the filtering needed for the two signals. As FAA site restrictions and

local zoning regulations become more stringent, the use of one site for several AM stations may become common. According to Dawson, with today's technology, even 3-frequency DA installations are possible.

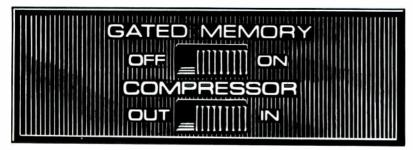
# **Synchronous operation**

New antenna systems were not the only methods proposed to improve AM station coverage. Robert Weirather, of Harris Corporation, Quincy, IL, explained the difference between the European and American versions of synchronous



Robert Weirather outlined the use of synchronous transmitters to improve AM coverage.

# Eliminate gain riding problems with the flick of a switch.



The new FP51 gated compressor/mixer rides gain automatically. Once you set the compression level, the FP51 adjusts automatically to changing signal levels in critical remote-to-studio feeds to maximize signal output. As a result, your broadcast is quieter, smoother, better balanced and more natural sounding.

Eliminates background noise problems and "pumping." A gated memory "remembers" the compression level during pauses. This eliminates disruptive background noise build-up and the annoying "pumping" effect common to many compressors.

In addition to better sound, the FP51's automatic operation eliminates the need for constant readjustment by the audio engineer thereby freeing him to attend to other problems.

Loaded with features you've come to expect from Shure. The FP51 features switchable mic/line inputs and outputs, headphone jacks, tone oscillator, headphone cuing and low noise, distortion and RF susceptibility. It supplies phantom power and is AC or battery operable. And it's built with Shure's legendary emphasis on ruggedness and reliability. Shure Brothers Inc., 222 Hartrey Avenue, Evanston, IL 60202-3696. (312) 866-2553. Call for G.S.A. pricing.



BreakingSoundBarriers for over 60 years

operation. In Europe, high-power synchronous transmitters with relatively little coverage overlap are used. The United States, however, proposes the use of low-power transmitters, serving specific areas, for synchronous operation.

Synchronous operation may be appropriate for stations whose coverage is blocked by terrain or other obstructions or affected by poor ground conductivity or antenna-pattern constraints. However, synchronous transmission cannot be used to extend coverage beyond that specified in a station's license.

The important question centered on what happens when the signal-strength contour from the main transmitter and that from the secondary transmitter are equal in strength. Weirather presented the results of his study of this problem. He explained that the audible result depends upon the various signal-strength ratios between the primary and secondary signals. As long as the difference exceeds 16dB, the resulting degradation is acceptable, according to Weirather. When it exeeeds 20dB, there is no perceptible interference.

In order to keep costs low, he suggested, use short, top-loaded towers or diplex with another station for the secondary site. Small, low-powered transmitters can be used at the secondary site.

Not all of the engineers agreed there is a need to carefully synchronize the transmitters, because of the tendency it would have to localize the zones of interference. One engineer suggested that the transmitters be left unsynchronized so that the zones of interference would move about. This would, presumably, prevent a single area from being unserved due to interference. For more information on synchronous AM operation, see "Return of the Synchronous Amplifier," page 176.





The Tapeless Studio <sup>™</sup> Featuring the Synclavier® Digital Audio System and Direct-to-Disk <sup>™</sup> Multi-Track Recorder

The single workstation solution for today's demanding stereo post-production audio requirements.

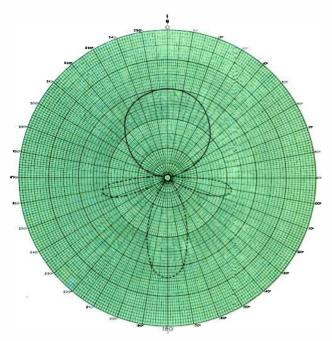


Figure 2. Pattern designed for a 4-tower in-line array. The lower portion represents a 20:1 expanded pattern scale.

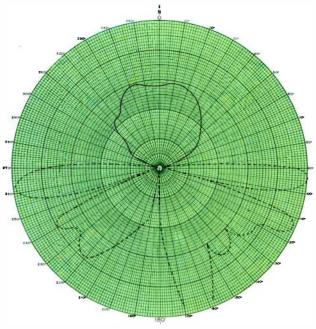


Figure 3. The distorted pattern resulting from a reradiating object located approximately one-half mile from the tower array. Note the highly distorted null structure.

### Reradiation problems

One of the problems often encountered by today's AM broadcasters is antenna-pattern distortion. A reradiator isn't necessarily another tower; the distortion can be caused by newly constructed objects within the primary coverage area. Jeffrey Bixby, of Moffett, Larson & Johnson, Arlington, VA, pointed out that buildings, cranes, stadiums, bridges and even smokestacks can reradiate a station's signal. Resolving a reradiation problem can be a timeconsuming and expensive task.

Bixby's calculations show that as much as 10% of the incident signal on a reradiating structure can be radiated subsequently, creating severe pattern distortion. A reradiator one mile from a 50kW AM station can radiate as much as 1kW of signal.

Figure 2 shows the theoretical pattern for a 4-tower in-line array. Also shown is a 20:1 expanded scale plot of the null structure. Note that the array offers high gain to the north and deep suppressions to the south. Figure 3 shows the distortion produced by the addition of a reradiating object located 1,000° (approximately one-half mile) from the array, reradiating less than 5% of the incident field.

Notice that the null structure has been completely destroyed, and there is considerable null fill. Also, there is considerable major lobe distortion, resulting in a scalloped and reoriented pattern.

Identifying the reradiator is often difficult. Also, because the required detuning system may be complicated to install and adjust, the reradiator must be positively identified before detuning is started. Traditional identification methods using ground-level fieldstrength measurements are tedious, and frequently do not show sufficient detail to accurately identify the reradiator. Bixby suggested using a helicopter as an effective way to perform the necessary measurements.

Figure 4 illustrates the classic indication of reradiation-the presence of a standing-wave pattern in the measurements taken along a line connecting the source and reradiating object. Other measurement suggestions and techniques are contained in Bixby's paper, which is in the "Proceedings."

### Digital transmitter

Hilmer Swanson, of Harris Corporation, outlined a radically new design for AM transmitters. The digital AM system consists of a 12-bit analog-to-digital converter, a digital modulation encoder and a power-multiplying digital-to-analog converter (DAC). A simplified block diagram is shown in Figure 5.

The heart of the transmitter is composed of an array of controllable amplifiers; their sum comprises the final output signal. Depending on the encoder output during each sampling cycle, a varying number of class D amplifiers are turned on. The outputs from all of these amplifiers are added together, producing the desired output power. See Figure 6.

One key advantage of the digital modulation scheme is the high efficiency. In the 10kW version, the transmitter's overall efficiency is 80% (ac to RF output).

# FM antennas

Robert Surette, of Shively Labs, Bridgton, ME, described how an antenna's mounting structure can affect the radiation pattern for FM antennas. Using various measured antenna patterns, he demonstrated that different towermounting techniques can cause serious distortion of the theoretical circular radiation pattern.

The contribution of each type of tower member (horizontal, vertical, diagonal or pole) can be measured, according to Surette. With multistation antennas, the pattern distortion also can vary with frequency. The patterns for each of the stations, therefore, may be different.

Several audience members disagreed with some of Surette's assumptions, and a lively debate followed. One engineer insisted that side-mounting circularly polarized FM antennas causes phase shifts that destroy circular polarization.

Speaker Marvin Crouch, of Tennaplex Systems, Nepean, Ontario, Canada, also took exception to Surette's presentation. Crouch's paper discussed the importanceof the vertical pattern on the rms gain of the antenna. He seemed to prefer highgain, multibay antennas, which concentrate the signal on the horizon to maximize coverage.

He also advocated parallel feed systems for multibay antennas. According to Crouch, this method is superior to the more common series- (end) fed technique. With the parallel design, even a 20% frequency change represents only a

# BUILT FOR THE DEMANDS OF PRODUCTION.



n the production business, qual ty plus speed equals success.

That's why the TASCAM ATR-60 Series is engineered for those who make their living with recorders. All five share a design philosophy stressing function over flash; an overriding concern for performance without complication; a thoughtful integration of features which respond to the needs of the professional.

- —On every ATR-60, the deck plate won't flex. Ever. So you won't be compensating for flex-induced phase or wow and flutter in post production.
- —The unique Omega Drive puts less stress on your tape, so the cumulative tension of a thousand start/stop passes won't reach your tape.
  - Heads designed and man-

ufactured by TASCAM means Sync frequency response equals Repro, so you don't have to rewind and change modes to make critical audio decisions.

— Sync Lock and the most responsive servo control in the business will keep you working instead of waiting for a machine to lock up.

— Time Code Lock keeps code coming from the Sync head, regardless of the audio monitor mode, so your synchronizer won't get confusing double messages when modes are switched.

— Input Enable/Disable allows you to monitor any source without repatching or changing mixer settings, avoiding a common cause of aborts.

Long cable runs don't bother
 a TASCAM ATR-60, since +4 dBm,
 +8 dBm and even +10 dBm levels
 are available.

There are five ATR-60 recorders: the ATR-60-2T (IEC Standard) Center Track Time Code; ATR-60-2N/2D Quarter-inch Mastering; ATR-60-2HS Half-inch High Speed Mastering; ATR-60-4HS Half-inch 4-Track High Speed Mastering or Multitrack; and the ATR-60-8 Half-inch Production Quality 8-Track.

To see, hear and feel them, visit your nearby TASCAM dealer, or call TASCAM for the name of the dealer nearest you.

Production is a demanding business. And the ATR-60's are built to meet the demand.

**Pure Performance** 

# **TASCAM**

TEAC Professional Division

7733 Telegraph Rd. • Montebello, CA 90640 Telephone: (213) 726-0303 20% change in the differential phase (for example,  $\overline{20}\%$  of  $40^\circ = 8^\circ$ ).

### Improved FMX

FMX was alive and well in the engineering sessions. Emil Torick, of the CBS Technology Center, Greenwich, CT, announced the formation of Broadcast Technology Partners, which will continue the work on FMX. The work had stopped with the closing of the CBS Technology Center earlier this year.

Through graphs, Torick explained that monaural FM stations have a predicted range of approximately 128 miles, and stereo FM signals on a monaural receiver cover a range of 100 miles. Stereo signals on a stereo receiver have a limited range of approximately 60 miles.

FMX relies on a technique that compands the L-R channel to extend the stereo range considerably beyond the current range of 60 miles. In order to maintain compatibility, the normal amplitude-modulated L-R subcarrier is retained, while the amplitudecompressed FMX L-R channel is added to the 38kHz subcarrier using quadrature modulation. In addition, a 10Hz pilot is inserted to activate the decoder in the FMX receiver.

In order to minimize noise, most car radios automatically reduce the stereo separation as signal strength decreases. Torick's studies show that, as a result, car radios are virtually reproducing monaural audio as much as 50% of the time.

The major criticism of FMX has been the increased susceptibility of non-FMX radios to crosstalk between the standard L-R and the FMX subchannel when multipath is present. The problem manifests itself as a burst of increased noise during the multipath event. By reversing the phase of the FMX quadrature L-R modulation, the multipath event simply produces a momentary decrease in the audio.

Fine-tuning the compression and expansion characteristics also has improved FMX performance. Torick said that several manufacturers are now tooling up for FMX decoder IC production, so FMX receivers should be close at hand.

NAB continues to work in other areas for FM improvement. John Marino, NewCity Communications, Bridgeport, CT, summarized the goals of the FM transmission subcommittee. In addition to FMX, the group will study interference, Class A FM rule changes, the proposed FM2 band to be located at 200MHz, FM directional antennas, FM boosters and translators. Broadcasters should contact the NAB to request or contribute information.

# TV trends

Randy Hoffner, of NBC-TV, New York,

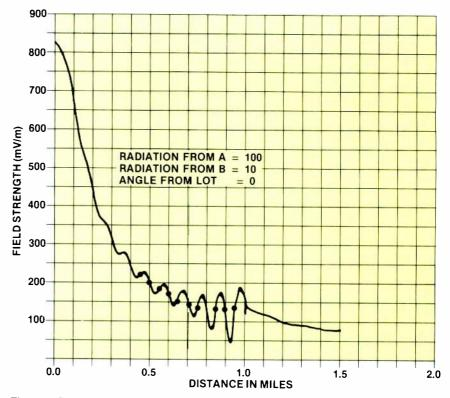


Figure 4. The classic indication of reradiation is the standing wave.

reported that his company expects 137 of the 210 affiliates to be operating in stereo by year's end. Although this rate of growth seems higher than for the industry as a whole, the trend is clear: stereo TV audio is here to stay.

Just when TV broadcasters are becoming familiar with stereo, another audio scheme looms on the horizon. According to Robert Schulein, of Shure Brothers. Evanston, IL, stereo TV audio is not the final solution for broadcasters. He criticized the current BTSC stereo scheme for its inability to reproduce a hard or discrete center channel. According to Schulein, the Dolby Stereo system, originally developed for optical motion picture stereo soundtracks, solves the problem.

In addition to producing a seemingly discrete center-channel output, the system also provides a surround or backchannel output. This allows for a variety of left-to-right, front-to-back and surround audio effects. Surround sound is intended to improve the perceived dialogue location on the screen, and to restore location for listeners seated throughout the room.

An example of Dolby Surround Sound-a segment of "Amazing Stories"—was presented for the capacity crowd. The hall sound system consisted of eight surround speakers, clustered at the left and right in the front, and one speaker in the center front under a wide viewing screen. The surround sound system seemed to restore location of onscreen characters for listeners throughout the room. There were many favorable comments from the audience.

Surround sound is available today for broadcast use. Schulein predicts that, when implemented, it will have as much impact on the industry as color television did in the early '60s. The system is BTSCand mono-compatible, and has been used in experimental network broadcasts.

### **HDTV**

Many of the engineers were not prepared for some of what they heard in the HDTV sessions.

Ben Crutchfield, of NAB, Washington, DC, presented the opening paper and reviewed the HDTV demonstration broadcast, which took place in January in Washington. The HDTV test not only proved that the idea will work, but may have played a part in an FCC decision. Shortly after the demonstration, the commission backed off from a plan to allow land-mobile users access to the UHF TV spectrum. According to some experts, if this country ever is to see terrestrial HDTV broadcast, the UHF spectrum is crucial.

Some broadcasters have come to consider HDTV as a threat to their operations. Fiber-optic cable, satellites, cable systems, videodisc and cable systems all are capable of delivering HDTV signals into the home. Broadcast is currently the only medium that cannot handle HDTV.

# The Abekas A53-D Digital Special Effects System adds WARP option.

The hottest digital 3-D effects system in the video universe is now even hotter with its new WARP option.

WARP lets you turn the page all-theway-over picture borders, cleanly and smoothly. Bend and warp the picture to make a circle, cylinder, wave, roll, twist, zigzag, split, slide and much more.

Add perspective, rotation, multi-pictures and other standard effects to WARP shapes to create the most dazzling transitions.

The A53-D comes in composite or component digital versions. The A53-D can be configured as a single- or dual-channel system with up to four control panels. The dual-channel version with WARP gives you live page-turn with a different picture on each side.

Throttle on up to WARP speed. And leave the competition in your wake. For details, contact Abekas Video Systems, Inc., 101 Galveston Drive, Redwood City, CA 94063 (415) 369-5111.



So that the issue can be addressed, the panel requested a quick response from broadcasters. If you're interested, write the Secretary of the FCC.

Although HDTV is still a dream for U.S. broadcasters, Japan appears to have definite plans in place. Dr. Masao Sugimoto, of NHK, Tokyo, delivered a paper on Japan's plan to begin HDTV broadcasts in 1990. He said that mass production of HDTV receivers will begin in 1989.

Sugimoto stressed that these dates were not a scenario but, rather, a timeline his country will follow. According to Sugimoto, other HDTV equipment soon to be available includes cameras. telecines, digital VTRs, CATV transmitters, rear projection systems for the home and an NTSC converter.

### **HDTV** cameras

Camera design is integral to HDTV production. Lawrence Thorpe, of Sony Broadcast Products, Teaneck, NJ, reported that the 1,125-line system will require cameras to have a luminancechannel bandwidth of 25MHz. Horizontal and vertical resolution capability will more than double, also increasing the demands upon the HDTV camera circuitry.

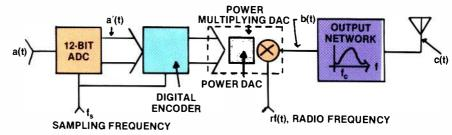
Thorpe discussed the challenges of HDTV camera design, including tube development and broadband video circuits. The lens requirements will increase dramatically because of the 25 or more elements that are needed. The next generation of cameras will have a widened aspect ratio of 16:9, lower lag and will use CCD pickup devices.

An impressive demonstration tape, "Chasing Rainbows," was shown to the audience. The tape was a portion of a 14-hour program produced for the Canadian Broadcasting Network Corporation. According to the show producers, the cost to produce the HDTV program will be equal to or less than if it had been produced on 35mm film. The demonstration tape alone was almost worth the trip to Dallas.

Attendance of the HDTV Production I session was light-perhaps half the hall capacity—and few of the presenters were asked questions. Perhaps the low turnout was an indication of a lack of interest in HDTV on the part of broadcasters.

# **Improved NTSC**

Not everyone was beating the drum for new broadcast standards. Yves Faroudja and Joseph Roizen, of Faroudja Laboratories/Telegen, Sunnyvale, CA, presented a paper calling for improved NTSC standards. The paper discussed the difficulty in meeting the original NTSC standards in the early '50s and '60s. With vacuum tube technology, broadcasters were forced to spend most of their time



PA

Figure 5. System block diagram for the digital AM modulator.

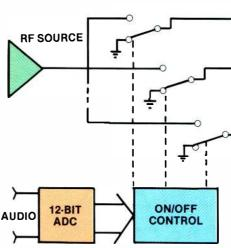


Figure 6. Simplified block diagram of the DAC, an array of controllable amplifiers.

just keeping the systems properly aligned.

Over the past three decades, the quality of equipment used in broadcast stations has improved dramatically. Compact, solid-state circuitry has practically eliminated the problems of meeting minimum signal tolerances. According to Faroudja, little work has been undertaken to determine whether more stringent definitions could be imposed on NTSC standards, which would improve overall operations and, therefore, the user's picture quality.

The authors proposed a 3-way approach to improve the characteristics of the NTSC color system. The key, they said, is to improve the signal while still maintaining full compatibility with the current RS-170A specifications.

The 3-part proposal suggests: a) that the existing NTSC rules be more closely observed in all phases of signal processing; b) that broadcasters adhere to certain rules that are only implied by the nature of NTSC; and c) that some compatible, beneficial changes be made to the rules to improve the picture quality.

# Observe specified rules

A major cause of signal degradation within the broadcast studio. Although the transmitter path is relatively clean and straightforward, signals within the studio are routed, switched, recorded and processed through successive devices in both analog and digital forms. If it were possible to standardize common practices, perhaps the NTSC baseband video could be maintained at its optimum.

RF POWER AMPLIFIERS

OUTPUT

An example of the type of device that can contribute to signal degradation is one that generates signals with fast risetime video signals. Character generators, computer graphics systems, color keyers and digital effects systems generate such signals. The result is that illegal sidebands often are generated when the signals are applied to the chroma channels of an encoder. The I & Q or R-Y and B-Y chroma bandwidth bounds are, therefore, exceeded. The resulting signals are full of intermodulation overlap, and cannot be properly decoded by even the best comb filter decoder in a monitor or receiver.

A second problem exists with new cameras. When NTSC was developed, the cameras were incapable of producing detail at luminance frequencies above 4MHz. Therefore, the notch filter used in the home receiver to filter out the color subcarrier did little harm to the overall image resolution. That is no longer the case. Modern cameras do have useful high-frequency output above 6MHz. This design requires that the luminance frequencies be recovered after comb filtering of the chroma signals.

## Compatible rule changes

Even more can be done to improve performance. One technique relies on 2H comb filters in encoders and decoders

# Alden Color Radar: All The Extras At No Extra Cost.

A color radar system should include certain features as standard. Because while the base price may look OK, it can be a shock when you put together the options that make it perform the way you want.

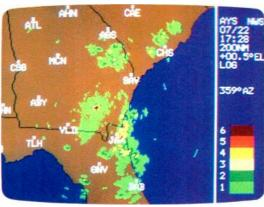
That's why you should look at the Alden C2000R. We've just redesigned it to include more features than ever—and kept the price the most competitive around.

Our radar network has expanded. You can access any NWS radar in the country, over 120 of them nationwide. And each has its own customized 4-color background—you don't pay extra for it.

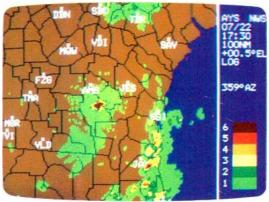
We've also added four built-in range displays, from 25 to 200 miles, so you can focus on your local weather, or display the entire region—at the push of a button.

Our image memory has been expanded so you can store up to 16 images with the standard system, or add another 48 frames if you want. You can loop combinations in time-lapse sequences to emphasize the drama of storm movement.

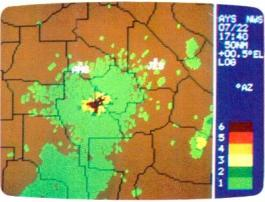
And now you can collect your time-lapse sequences more easily than ever. Our new auto-dialer can be programmed to automatically




Waycross, GA: 200-nautical mile range.



Same storm, 100-NM range (with county lines).



Close-in, 50-NM range (same storm).



Our C2000R/S System adds weather graphics such as these from major private databases.

call the radar at preselected intervals—freeing you up for other important tasks.

We still include the wide variety of standard features that make Alden the most flexible system you can buy. Zoom, pan and scroll, range rings and sweep line. And NTSC and RGB compatibility that make it usable for broadcast.

In addition to the C2000R radar system, Alden offers the C2000S weather graphics system, which lets you access a variety of private databases. Our "building-block" design lets you add either system to an existing C2000 model at any time in the future, with minimal additional cost.

For more information on Alden's weather radar and weather graphics systems, call or write Alden Electronics, 135A Washington Street, Westborough, MA 01581. (617) 366-8851.

Please send information on:  C2000R Color Radar System C2000R/S Radar and Color Weather Graphics System C2000M Single Picture (radio version)
Name
Company
Address
CityStateZip
Phone

# **ALDEN**ELECTRONICS

# Consistency

Delivering beau ful p dures s only half of what you need from your video tape. The other half is doing it consistently time after time. That's why Ampex 196 stands alone.

The reason is Arpex Process Management. APM is an innovative manufacturing concept, using advanced proprierary tools to enable us to control the consistency of the entire production process. From raw materials to finished products. No other video tape delivers such consistent performance, reel after reel.


APM combines a maragement commitment with statistical process control techniques to monitor every step in the manufacturing process. As a result, Ampex is able to produce a video tape of unmatched consistency. Which means you get the cleanest, sharpest pictures production after production.

If you'd like to know more about how APM contributes to the consistency of Ampe> 196, call or write today for a free brochure. Ampex Corporation, Magnetic Tape Division, 401 Broadway, Redwood Cty, CA 94063. 415-367-3509.

# AMPEX Circle (31) on Reply Card

















Continued from page 48

with adaptive logic circuitry. The result is a near RGB-quality picture. Faroudia said that this approach can produce considerable improvement in NTSC images without greatly increasing system complexity and cost.

Another technique is to replace the currently differing I and Q bandwidths with equal 1MHz broadband channels with sharp rolloff characteristics. This would help eliminate the effect of crossluminance in the decoder.

The authors said that these techniques

can create a fully compatible NTSC signal that can be reproduced as a 525-line, 60Hz progressive scan image. This image will be free of ringing, cross-color and cross-luminance, and have all the appearance of a 7MHz RGB signal. Following such practices may, according to the authors, allow the industry sufficient time to design the proper high-definition TV system of the future.

# Hot graphics

It was data-driven displays, not glitzy graphics, that took center stage at the TV



Emil Torick updated the audience on FMX improvements. In response to early concerns, several changes have been made to the original FMX design.

graphics sessions. The introduction was a dazzling demo reel of show opens and graphic effects produced by the Post Group

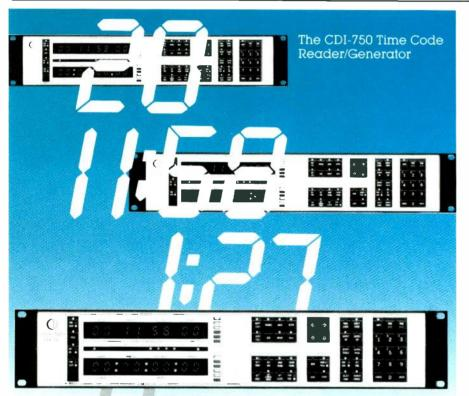
After the spectacular opening, Mark Harris, of CBS, New York, provided a historical perspective on graphics systems. He noted that, in the '60s, remotecontrolled electromechanical toteboards replaced manually operated ones. In the '70s, these units were replaced with modified CRTs, which displayed large letters. Both of the later devices were shot with studio cameras and wiped onto the program at the switcher.

The advent of electronic character generators in the late '70s allowed election data to be inserted into a program electronically. The studio cameras were aimed at art cards, providing the backgrounds for the electronic letters. In time, still-stores replaced art cards, further simplifying studio operations.

By 1982, animation had become popular. Attempts to animate with existing hardware in 1982 and 1984 produced mixed results. The high-quality graphics desired for the 1986 election coverage precluded the use of any one system because nothing could generate the sophisticated graphics required in real time. The system CBS eventually chose for "almost real time" graphics had to meet the following criteria:

- Be fully automated, relying on computer-supplied data;
- Use random-access, producing charts of vote totals and maps of key states without requiring advance knowledge of election winners or presentation order; and
- Employ broadcast-quality, lockable, industry-standard video.

The key equipment selected included



More than just a matter of time

The CDI-750 is a full function reader, generator, character inserter and programmable 16-event controller all rolled into one. In addition to simultaneously generating and reading time code, this intelligent microprocessor-based instrument offers a programmable jam sync mode, built-in time of day clock, and an RS-232/422 computer interface. And with front panel controls, the CDI-750 is an easy unit to operate, affording the user greater flexibility.

Fully compatible with the Shadow II™ and Softouch,™ this system's state-of-the-art software controls make it readily adaptable to future needs.

Each unit carries a 3 year warranty.


For more details contact Cipher Digital today. Call (800) 331-9066.



limely today, consistent with tomorrow.

Circle (32) on Reply Card

# New CD400LE Production Switcher by Central Dynamics.



# A LOT MORE SWITCHER FOR A WHOLE LOT LESS: ONLY \$29,900\*!

Tell whoever's in charge that the CD400LE Studio Production Switcher can control 5 levels of video with its 3-key level system over 2 backgrounds. That the 3rd key level can be simultaneously keyed with up to 4 non-additive "key and fill" signals. That it can do more operations in one pass — 6 keys over 2 backgrounds — and they may, or may not, be impressed.

Tell them it has 4 busses, 16 inputs, including colour background and black, and can be expanded with up to 4 additional busses. That it has enormous power and does not lockout, and they may be impressed.

But. Tell them that, at \$29,900, it's at least \$10,000 less than any comparable quality switcher available today. That because it's modular it can be expanded with a wide range of options and may be the *only* switcher you'll ever need to purchase. And it's by Central Dynamics. *That* they'll understand... and be impressed!

\* Price applies to U.S. only

More information? Call TOLL FREE 1-800-361-2354



Toronto 416-446-1543 Gainesville 904-373-0523

Chicago 312-864-6045 Los Angeles 1-818-880-6444

New York 1-800-361-2354 Texas 214-785-5764 Washington D.C. 301-258-7676

Or write: Head office: 147 Hymus Boulevard, Pointe Claire, Quebec Canada H9R 1G1 514-697-0810

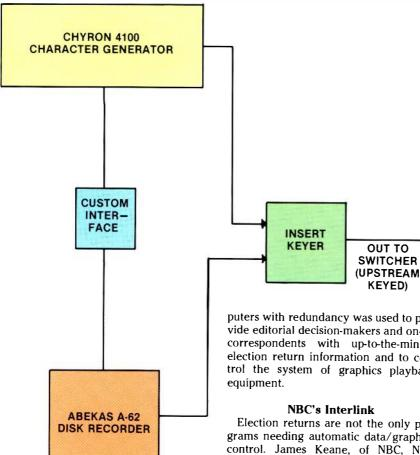


Figure 7. Video insert keyers were used by CBS to key the text from the CG over the animation background played from the disk recorder

an Abekas A-62 digital disk record, capable of storing and recalling randomly up to 100 seconds of video, and the Chyron 4100 character generator.

For the network's election production, a tape containing all possible video elements was prepared at a production facility using a high-end computer graphics system. At CBS, the tapes were played on VTRs and dubbed to the disk recorders. Next, the loaded disk recorders were paired with character generators, and the output from each disk recorder combination was fed to a dedicated, stand-alone insert keyer.

The keyer output was fed to the switcher as an upstream source, already keyed, thereby minimizing the required inputs to the switcher and reducing the number of controls needed at the switcher control panel. Custom interfaces between the disk recorders and the character generators kept the letters and video in sync with each other. See Figure 7.

Finally, a separate network of com-

puters with redundancy was used to provide editorial decision-makers and on-air correspondents with up-to-the-minute election return information and to control the system of graphics playback

Election returns are not the only programs needing automatic data/graphics control. James Keane, of NBC, New York, outlined the company's Interlink system, which is used for sports. Evolved from a group of spotters with telephones, Interlink is now a PC-based network that can automatically detect new scores at a game, and make that information available at any NBC remote truck within 20 seconds.

In its early days, the Interlink system consisted of a person at each NBC remote site. This person would receive telephone calls from New York about games around the country, and pass the information on to a production assistant who, in turn, passed them on to the character generator (CG) operator. The process was unwieldy, time-consuming and, because it was labor-intensive, subiect to errors.

The new NBC system relies on personal computers to recognize when a CG operator enters a new score. The computer then sends the new score to a central computer, which passes the change to all other Interlink computers in the field.

When the sporting event generates too much data for an operator to handle, the local Interlink computer can be driven directly from the site's scoreboard. A file of the decoded data is then available to the character generator.

According to Keane, the system works well, but is only a temporary "patch." The real cure to handling all of this data

will come when the industry addresses, head-on, the problems of data-driven devices and system incompatibilities.

### **Graphics overview**

Steve Davis, of WPRI-TV, Providence, RI, provided an interesting overview of today's graphics equipment. He divided electronic graphics into five separate categories: character generators, stillstores, paint systems, 3-dimensional renderers and weather graphics systems. After describing each of the systems, he offered suggestions on their selection and maintenance.

Davis cautioned that the first step in purchasing a graphics system is to identify management's goals. Graphics equipment is expensive, and if it is purchased solely to support news and promotion, cost justification might be difficult.

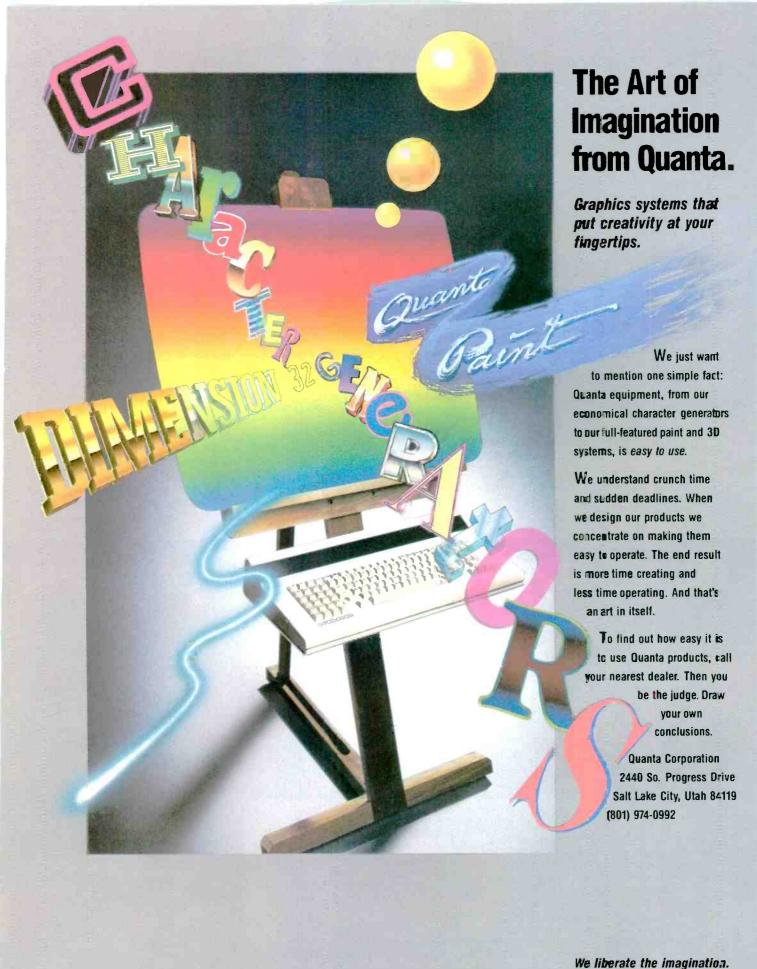
He urged the audience to be realistic about the proposed applications. The paint capabilities of some new weather systems make them attractive as production tools, but you may have to fight the weather staff to use them. Some CGs include paint systems, but operation of the paint system could preclude using the device as a character generator, thereby shutting down a studio. For these reasons, he suggested, it might be wise to look into a stand-alone system. Such redundancy can be beneficial because it provides flexibility in scheduling. And, more important, if the equipment ever breaks down, your entire production process won't grind to a halt.

Davis warned about possible union iurisdiction problems. He suggested that the operators be involved in the equipment's evaluation and selection. It doesn't cost much to send them to trade shows or to the manufacturing plants so they can learn as much as possible before the purchase. In fact, he said, the expenses incurred on informationgathering trips would be small compared with the penalties you'd pay for selecting inadequate equipment.

## Company support

Because electronic graphics systems are actually computers operating under software control, Davis advised, the attendees should understand the manufacturer's policy on software updates, upgrades and bug-fixes. Check with other users about customer support after the sale. Davis said that a manufacturer who isolates its programming staff from the clients usually responds more slowly to customer input.

Before you make a purchase, he said, ask yourself if the proposed system will fit within the bounds of your current plant. Will additional routing switcher equipment be needed? Will your system interface effectively with other com-



EUANTA

DYNATECH Broadcast Group

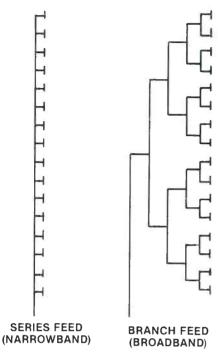


Figure 8. Series-fed antennas result in narrowband performance, while branch-fed systems provide broadband operation.

puters? How does it send its signals throughout the plant? The preferred method is digital, but the format is not universal. One method to ensure connectivity is to pick one manufacturer from which to purchase the entire system.

Finally, don't expect your engineering staff to be completely familiar with the unit's circuits. The best policy is to make sure the manufacturer has a good technical support program and that its representatives will provide information and card-exchange programs.

### **Switching without switches**

Several papers were presented on TV RF topics. One, by Greg Best, Harris Corporation, discussed the general advantages and performance of switchless combiners. The primary advantage of a switchless combiner is that a TV station can remain on the air at reduced power during the switching process. He said the key is to develop a switch design that provides the required isolation without affecting signal quality.

Best's tests show that the maximum achievable isolation in a typical hybrid is not sufficient to prevent visible crosstalk in a demodulated signal. The type of crosstalk depends on several factors, including isolation, frequency coherence,

matched carrier quadrature relationship and locked video signals. According to Best, proper maintenance of these four factors can produce 50dB of isolation, with no observable crosstalk.

# **UHF** multichannel antennas

Another topic that could help TV broadcasters centered on the sharing of antennas by UHF stations. Regulations are forcing broadcasters to re-examine the practice of the one-tower, one-antenna-per-station philosophy. James Stenberg, Micro Communications, Manchester, NH, outlined the advantages of a single antenna and transmission line serving several high-power UHF stations.

The advantages of common sites are obvious. Real estate and tower costs are lower, and FAA and local governments may be more likely to approve cooperative arrangements. Given today's regulatory climate, these factors are almost as important as the RF considerations.

Multiple-channel antennas require wide bandwidth and impedance (VSWR) characteristics. This design is a significant departure from the more common narrowband, single-channel antennas. Typical single-channel UHF antennas rely on series-feed arrangements. Broadband antennas often rely on a branch-





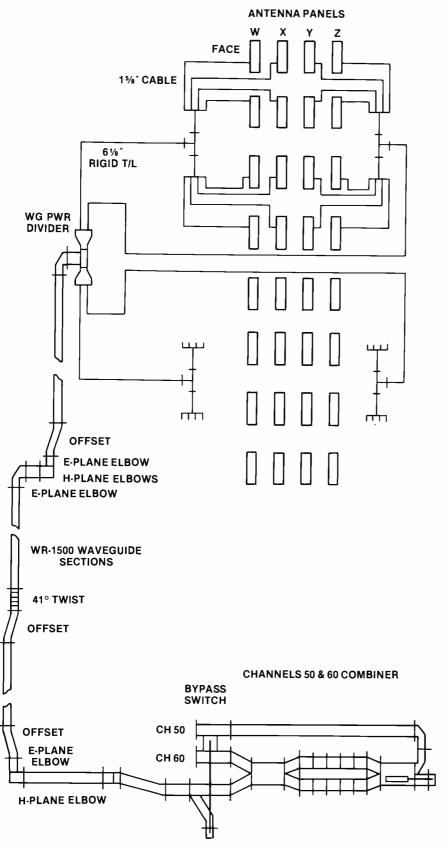


Figure 9. A simplified drawing of the Sears Tower channel 50/60 installation.

feed arrangement (see Figure 8).

At the design frequency, the series feed provides co-phased currents to its

radiating elements. As the frequency varies, the electrical length of the series line feed changes, causing the radiating elements to no longer be in phase outside of the design channel. This electrical length change causes significant beam tilt out of band, and the input VSWR varies rapidly with frequency.

In contrast, the branch-feed configuration employs feedlines that are nominally equal in length. The phase relationships of the radiating elements are, therefore, maintained over large frequency spans, providing vertical patterns with stable beam tilts, as required for multichannel operation. Broadband VSWR performance also is possible because the input impedance is, essentially, the average of all the radiating element impedances.

Multichannel systems have been common for FM and VHF stations for many years. The advantages are only now being applied to UHF installations. A simplified drawing of the Sears Tower channel 50/60 installation is shown in Figure 9.

## The future


This year's papers were better than ever. To attest to the number of papers presented, this year's "Proceedings" is almost 600 pages. The convention's mood was definitely upbeat. Those who attended learned not only how to make their systems better, but also received a glimpse of what broadcasting might have to offer in the not-too-distant future.

The engineering sessions spanned more days than at any previous NAB convention. It must have been a challenge for the NAB to plan such an ambitious forum. Attendees found the sessions to be topnotch. Other than the SBE national convention and SMPTE, the yearly NAB convention is about the only occasion for engineers to receive timely and up-to-date information presented by such knowledgeable authorities.

Where to from here? Well, for one thing, the convention returns to Las Vegas. That alone will make many people happy. From a technology standpoint, however, the 1987 convention will be hard to top. Based on the rumors heard on the exhibit floor, you should look for even more exciting products next year.

Bibliography: "Proceedings," 41st Annual Broadcast Engineering Conference, NAB, Washington, DC.

Acknowledgments: The following persons contributed information for this report: John Battison, Battison & Associates, Columbus, OH; Elmer Smalling III, Jenel Systems and Design, Dallas; Karl Renwanz, WNEV-TV, Boston; Rick Lehtinen, KSL-TV, Salt Lake City: Douglas W. Fearn, WKSZ-FM, Media, PA; and Garg Krohe, KLDH-TV, Topeka, KS.



# **BTS Forges A New Link**

# to its chain of switcher products

BTS forges a new link to its chain of distribution switching equipment by introducing the most advanced television automation system available today.

This BTS system gives you total automated control combined with ease of operation by using state of the art computer technology.

The new BTA-2300 automation system, the TAS/TVS-2000 Distribution Switcher, the MCS-2000 Master Control Switcher and TCS-1 Machine



Control link directly to your existing equipment, eliminating the need for non-standard control systems, special interfaces or custom black boxes.

WGBH-TV, PBS, the Armed Forces Radio & Television Service (AFRTS) and over 2,000 other Circle (37) on Reply Card

users have linked up with BTS distribution switching equipment. Let us send you our free booklet, "The Switcher Network." Write or call today. BTS Broadcast Television Systems, PO Box 30816, Salt Lake City, UT 84130-0816, (801) 972-8000.

"Customer satisfaction is our satisfaction"




**Broadcast Television Systems** 

A joint company of Bosch and Philips

# Pick hits of NAB '87

By Ned Soseman, TV technical editor

The weather was cold, and the products were hot.



Products, products and more products. The NAB convention featured a bewildering selection of new ways to do old things, and new ways to do new things.

Everybody loves a good trade show, and this year's NAB convention was the center of obiter dictum accolades from the moment the doors first opened. While the Vegas-bound granddaddy of all broadcast equipment shows was saying good-bye to Dallas, many visitors were finding their own good buys in the booths on the exhibition hall floor.

The **BE** editorial staff responded to the challenge of learning all we could about new products and industry trends. With our crowd of 30 associates, we combed the convention center in a quest for new information; we attended press conferences, demonstrations, formal booth tours and hospitality suites; we met with industry leaders; and we interviewed and queried engineers and exhibitors. Detailed discussions of what we learned about each new and improved product would fill several volumes of **BE**.

To help us get past the sensory overload and focus on what really happened under all the glitter imposed by the industry's largest trade gathering, **BE** organized an independent panel of industry experts to inspect the new products introduced on the floor of NAB. For the third consecutive year, our panel of 10 judges (five for radio products only, five for TV products only) was specifically charged with touring the exhibitions to develop a list of new and exciting products. The judges looked for products that were designed to offer useful solutions to common broadcast problems.

The judges followed these basic guidelines:

1. **Items must be new products** (not shown at a previous NAB). In some cases, distinguishing a "new product" from a modified old product was difficult. For our purposes, a new product was one with a new model number or new designation.



Until they installed the Odetics Cart Machine, errors, both human and mechanical, were a costly problem for KWHY.

According to Dave:

"We're a very busy operation. Although much of our programming is live, we air over 200 carts in a nine hour period -- that's programming, promos and station IDs as well as spots. Therefore, we need a cart machine that will consistantly air the right tape. With the Odetics Cart Machine, discrepancies and makegoods are extremely rare. Now we're airing a high quality product every day."

The Odetics Cart Machine can automatically manage, record and play-to-air all forms of spots and programs -- including events as short as one second.

The Cart Machine has improved efficiency at KWHY in another way.

"I like the fact that The Cart Machine is quiet and contained because we're in extremely cramped quarters. Our old equipment was cumbersome and noisy, creating a hectic atmosphere," says Dave. Daily program schedules are smoothly transferred from the traffic department because the Cart Machine interfaces with the traffic computer and automatically downloads the schedules. Armed with a 65,000 cart database and 1,600 event look-ahead feature, The Cart Machine can automatically preplan spot play lists hours, or even days, in advance of airing.

The Cart Machine is available in your choice of small formats.

Call us now so you too can stop worrying about makegoods.



# The Cart Machine from **Odetics**

1515 S. Manchester Ave. Anaheim, CA 92802-2907

Call toll free 800-243-2001 In California call 800-238-4422 or 714-774-2200

Circle (38) on Reply Card

- 2. Items must have some positive impact on the everyday work of the user. We were looking for equipment that would be used on a regular basis at a station. The equipment should provide a new solution to a common problem.
- 3. The products must offer a substantial improvement in current technology. The equipment did not have to include unique circuit architecture, but it should include some new ideas on applying current technology.
- 4. The prices of the products must be within reach of their intended users. We were looking for products marketed to a wide spectrum of broadcasters.
- 5. The products must be available for purchase. Equipment must have been displayed on the convention floor (not in suites), and must be in production, or soon to be in production. Products that were demonstrated privately did not qualify.

The judges unanimously agreed that the upgradability and expandability features found in many new products introduced at this year's NAB were a welcome sign of manufacturers' concern for broadcasters' problems.

During the final hours of the show, the judges gathered inside **BE**'s convention

center newsroom. They broke into panels (radio and television), and each judge presented a list of favorite products.

Our deliberative panel examined and discussed all of the products nominated by each judge. Rounds of voting and further discussion narrowed the individual lists to the target of two groups, containing 10 products each.

Although **BE**'s list may omit your favorite product, it represents what each panel agreed are 10 unique, interesting and useful products for their category. The products selected by our panels follow in alphabetical order.

# Radio pick hits

# • Broadcast Electronics: phase-tracking cart player

The *Phase Trak 90* is a new audio cartridge player that continuously monitors and corrects the phase relationship between the left and right outputs. A frontpanel LED display indicates the amount of relative phase correction taking place.

The deck also uses a single-ended



noise-reduction system to provide an S/N of more than 80dB with no encoding scheme required. It accepts both A and AA cartridges. Its floating, transformer-less output is balanced  $600\Omega$ .

The device also offers a non-repeat lockout, automatic and fast recue and automatic high/low level switching for cartridges recorded at higher levels (typically, 250nW/m).

A recorder version will be available in the future.

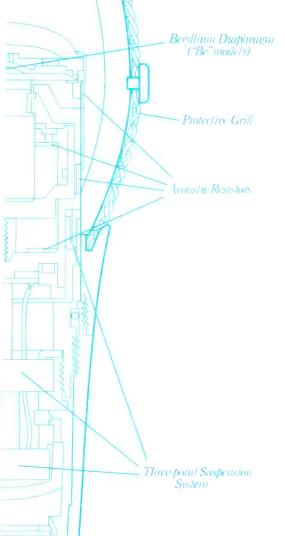
# • Continental Electronics (Varian): 1kW solid-state AM transmitter

The type 314F solid-state AM transmitter provides 1kW RF output. In a



Circle (39) on Reply Card

# Yamaha's newest musical instruments.



For years, Yamaha has been making musical instruments that allow performers to express what they feel. Our new line of MZ Series professional dynamic microphones continues this tradition.

The three-layer laminated beryllium film used in the diaphragms of the MZ102Be, MZ103Be and MZ105Be offers greater control over piston movement for heightened presence and accuracy throughout the entire frequency range.

Throughout the entire line, a superior acoustic damping system makes use of a mesh screen and photo-silkscreen technology. The benefits are extraordinary long-term stability and absolute uniformity. This uniformity can be especially important when matching pairs of mics for stereo.

A tight cardioid pattern provides excellent offaxis rejection for superior feedback suppression.

To reduce handling noise, all MZ mics have a unique three-point floating suspension system. And a special windscreen with three times the impact resistance of conventional types. So you know it can take a pounding.

We even use gold-plated audio connectors. But when you listen to Yamaha MZ mics, you hear more than the result of advanced technology. You hear a one-hundred-year tradition of making music.


For complete information, write Yamaha International Corporation, Professional Audio Division, P.O. Box 6600, Buena Purk, CA 90622.





Gold-blated Connectors

modular design, the major components are mounted on plug-in cards, providing ease in handling and maintenance. Each MOSFET module employs on-board protection to prevent device failure due to high temperature, overvoltage or overcurrent conditions.




On-board VSWR-sensing circuits protect individual amplifiers and external circuits such as phasers and ATUs. The PA will withstand short circuits at any point in the output or antenna circuits.

The RF and audio circuits use broadband techniques combined with IC technology capable of handling sophisticated audio processing.

### • CRL Systems: pre-emphasis/filter for AM, de-emphasis/filter for AM

The SPF-300 pre-emphasis/filter allows AM broadcasters to meet NRSC (National Radio Systems Committee) voluntary transmission standards. The filter limits the frequency response to 10kHz. The pre-emphasis circuitry is complementary to the de-emphasis curve recommended for receiver manufacturers.

The SPF-300 adapts virtually any monaural audio-processing system to NRSC standards. It will correct overshoots and



remove out-of-band components. It allows asymmetrical modulation, and has selectable low-frequency tilt correction to improve plate-modulated transmitter performance. Front-panel LED indicators aid the user in initial adjustments.

The MDF-400 (mono)/MDF-800 (stereo) provides all functions to update any AM modulation monitor or receiver to the new NRSC standards.

# • Denon America: CD cart player

The Denon DN-950F CD cart player alleviates many of the drawbacks of using CDs for on-air playback. The player provides rapid cuing to audio and contains only two major illuminated buttons: start and stop. Front-panel LEDs indicate track number and remaining time on the selected cut. End-of-message contacts are provided for periods of five to 30 seconds in 0.5-second increments.

Technology was borrowed from CD-ROM design to incorporate CD cart-



ridges. The cartridge replaces the "jewel box dilemma" common to CDs at radio stations. It allows the discs to be stored and used similar to audio cartridges. A shutter, which opens and closes upon loading and unloading, protects CDs from scratches, fingerprints and dust.

The output is active-balanced, suitable for  $600\Omega$  systems. The cartridges are available separately.

# Harris Corporation: I0kW solidstate AM transmitter

The 100% solid-state Harris model DX-10 transmitter marks a revolution in the digital design of AM transmitters. A total of 213 MOSFET transistors are used to generate high-level audio and transmitter modulation.

The major components of this new system are the A/D converter, the digital modulation encoder and the power-multiplying digital-to-analog converter. Input audio is converted to 12-bit digital, summed with a carrier-level control and



applied to the modulation encoder. This provides dc control to 48 RF amplifiers. which are turned on and off at an audio rate with modulation. The output of each of the amplifiers is summed at proportionate power levels in a master RF combiner.

With digital switching technology, overall ac to RF efficiency is typically 80%. PA efficiency is rated at 85% or higher. RF and audio performance appear to be outstanding.

## International Tapetronics/3M: **Audio Switcher**

ITC's new Audio Switcher provides programmable switching functions that can replace patchbays, distribution amplifiers and mults. The Audio Switcher is a single-matrix routing device that can route virtually any source to one or more destinations, such as studios or other devices. It is expandable from 16 x 16 mono channels (8 x 8 stereo) to 256 x 256 mono (128 x 128 stereo).

In addition to switching, the Audio Switcher provides self-documentation



with a keyboard and a printer, which produces a hard copy of the system status and a log. Stored data is automatically protected through a redundant memory. A secondary memory is contained within

Continued on page 68

# Overcome Capital Budget Restrictions

# Moseley now provides financing for qualified customers throughout the world.

The Moseley Corporate Finance Lease Program provides 100% financing of their equipment and systems, with flexible terms up to 60 months. This program permits customers to make purchases and, at the same time, conserve their working capital thereby leaving existing credit undisturbed. In addition, quick approval and an extended maintenance contract makes this program one of the most desirable financing plans available.

Contact Moseley's Finance Department for Details

Moseley and Sanwa.

Partners in Financing/Leasing



The triested came in transmission loss

Mostley Associates Incorporated 111 Castilian Drive Santa Barbara, CA 93117-3093

Flow General Company Phone 805 968 9621 Telex USB448 Cable: MOSELEY

# ONE FOR ALL

# **BROADCASTING CONTRACTING**

"This industry needs companies like Crown, that pay attention and design products to help solve our problems."

The broadcast industry shares many common needs with others in the

audio business, but the special needs outweigh the commonalities. For ENG, studio news, broadcast variety and entertainment, broadcasters have special problems, special needs.

Crown spends a great deal of time working with professional broadcasters at both network and local levels to develop specific products that solve the problems, meet the needs, make sense. That's why top audio pros like Ron Estes of NBC's Tonight Show enjoys his relationship with Crown for developing and testing new products that are specifically aimed at



Ron Estes, NBC Burbank, California

helping him get the job done.

"We tested the very first of the new Crown Hand Held mics on the show, and quite frankly they were astounding.

"All the sonic excellence you expect from Crown is there, the new **CM**™ Series will definitely put Crown at the forefront of the hand held market."

"If I can pick only one mike supplier it will be Crown — they just always work."

Over the last 38 years, Crown has become known for high-technology, high quality, reliable products. Crown microphones have been used all over the world by demanding professionals in the kinds of conditions that really test a product's ability to perform, Crown continues to pass the test with flying colors. That's why a professional like Tom Durell, with the experience of 14 years in the Disney organization, independent credits such as the audio for the opening and closing ceremonies of the 1984 Olympic Games and full audio project coordination. 1986 Liberty Weekend,

"When you live by the motto 'no go, no show', you have to depend on reliability as well as quality. Crown puts those two attributes together better than any manufacturer I have seen. I can depend on consistent,

chooses Crown.

reliable, quality performance from Crown every time."





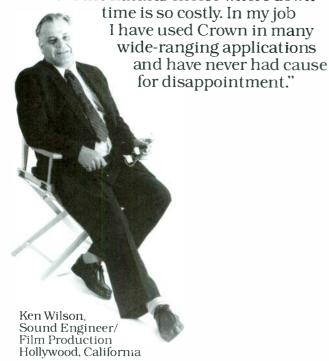
# ALL FOR ONE.

# **FILM SOUND**

"I've always enjoyed using Crown products because of their reliability. In the motion picture industry, down-time is very expensive and Crown helps us keep that to a minimum."

In the motion picture industry Crown has been a fixture ever since the introduction of the legendary **DC-300**. From powering the speakers behind the screen to providing **GLMs®**, **PZMs®** and other mics, Crown has been involved in this field for years. As in many other businesses, there is a direct correlation between a company's success and its ability to listen to the pros for designing products that meet their needs.

"Crown's accuracy and reliability make it the natural choice where down-



# **LIVE SOUND**

"Crown's commitment to putting new technology to practical use has given me products that make a real difference."

At Crown the philosophy is the product must be specifically designed to meet the rigorous demands of the end user.

Achieving this design philosophy is a matter of being innovative in putting new technologies to work. Always searching for new ways to gain efficiency of performance results in products such as PZM®, PCC® and GLM®. Unique and well developed to satisfy discriminating professionals like David Andrews.

David's success and reputation in the audio business is widely known, his live sound productions are a standard that others look to and his choice of mic is Crown.



David Andrews, Andrews Audio Consultants New York, New York.

"Live sound has to be intimate and real yet deal with the realities of gain before feedback, temporary set-ups, less than optimum placement, etc.

"If a microphone cannot perform correctly I don't need it — I can't use it. I have tested and utilized every mic in the Crown line and have always been extremely satisfied with the consistency and accuracy of reproduction."

### Continued from page 64


a removable cartridge containing lowpower RAM and internal batteries. Builtin intelligence automatically reconfigures the source audio (mono or stereo) to match the selected destination (mono or stereo), by combining stereo sources or converting mono sources to dual feeds. Remote controls may be used in addition to the master control keyboard.

# • Kahn Communications: antenna broadbanding system

Many old antenna systems must be broadbanded to obtain maximum performance from the transmitter. Typically, a station's antenna is the weak link that limits overall fidelity by attenuating highfrequency components of the sidebands.

The Flattener allows an antenna system to be broadbanded without costly and time-consuming work. The Flattener's six network sections are adjusted to produce a mirror image of the antenna's asymmetrical frequency characteristics, which corrects both phase modulation and envelope modulation components.

Because an antenna's bandwidth may be affected by weather and other environmental conditions, the Flattener allows the user to compensate for these factors with touch-up adjustments in as



fast as 15 minutes.

The Flattener is available for both mono and stereo applications.

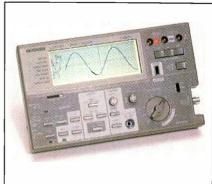
# · Leader Instruments: digital multimeter/storage oscilloscope

The LCD-100 storage oscilloscope is a combination autoranging digital multimeter and 200kHz storage oscilloscope with the advantages of being lightweight and battery-powered. It measures only  $8\frac{1}{2}$  x1½ x5¼". It provides a recessed, BNC connector for scope input and standard banana jacks for DMM leads.

The instrument performs the functions of a 31/2-digit DMM and a DSO, with imaging capabilities of 160 horizontal points by 64 vertical points. It features on-screen readout of range-setting conditions. The pretrigger mode of the DSO allows storage of up to eight screens before trigger. The LCD-100 also has the capability to store up to three waveforms for one month.

Four nicad batteries provide approximately three hours of scope operation. Two AA cells power the DMM section.

Judges on both the radio and TV pan-



els thought this product should qualify as a pick hit for either classification.

 SECK mixing console (distributed) in the United States by Connectronics Corporation)

The model SECK 1282 8-track audio-

# New "CHARGER" from PAI

Simplifies recharging of Ni-Cad Batteries with Built-in Discharger, that eliminates memory.

INTRODUCING the PACO KD 120 A "DEMEMORIZER" **EASY, FAST and EFFICIENT!** 

PACO DP-11, (Sony NP-1) PACO DP-1240, (Sony BP-90)

4 Batteries at a time





Tel: 213-617-9323 FAX: 213-687-3524 TLX: 756923

**ELECTRONICS U.S.A., INC.** 

World Trade Center 350 So. FIGUEROA St. (Suite 364) LOS ANGELES, CA 90071 Circle (43) on Reply Card

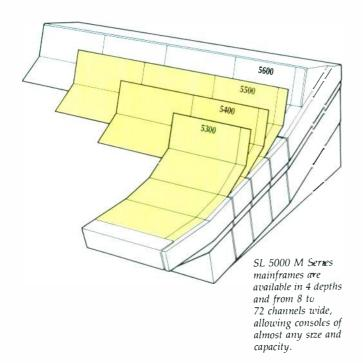
# The SL 5000 M Series

# The World's Most Advanced Stereo Broadcast Consoles

he SL 5000 M Series is designed to meet the demands of today's broadcasters – offering a new level of operational and creative flexibility in a practical format.

Built from a wide range of audio and control cassettes housed in a variety of mainframe sizes, the SL 5000 M Series offers all the advantages of customised functions and layouts, even for the smallest consoles. Larger organisations will also benefit from common operating procedures, parts stock and maintenance routines.

The SL 5000 M Series is designed for a wide diversity of applications – live radio, continuity, outside broadcasts, film and video post. It will satisfy your requirements for many years to come.





 $HTV - Bristol \Delta$ 

Film Australia - New South Wales ▽




Whether you are looking for an eight input on-air console, or a 72 input multitrack desk, call us now and join the growing number of broadcasters equipped for the 1990s.

# Solid State Logic Oxford • Paris • New York • Los Angeles

Begbroke, Oxford, England OX5 1RU ● (08675) 4353 1 rue Michael Faraday, 78180 Montigny le Bretonneux, France ● (1) 34 60 46 66 101 Park Avenue, Suite 2506 ● New York, NY 10178 ● (212) 315–1111 6255 Sunset Boulevard ● Los Angeles, California 90028 ● (213) 463–¥144 mixing console is manufactured in England by Bandive. It is designed for use in the recording studio, and in the field for remotes and production.


The SECK 1282 weighs a little more than six pounds, and stands less than 2 inches high. Metering is solid-state. All input and output connectors are an integral part of the control-panel layout, and are mounted at the top of the horizontal



control surface. Judges agreed that this concept is attractive for work in tight quarters, such as small studios and at remotes. Its electronic design allows for all control and switching of signals to occur at the mixer.

# • Shure Brothers: broadcast phonograph cartridges

The constant rigors of backcuing have been addressed by Shure Brothers professional products with the new series of "BC" phonograph cartridges. These new cartridges were designed specifically for radio station use. They employ a unique internal cue guard that stabilizes the stylus shank and prevents the shank from bending or snapping when backcuing. Lateral stylus movement is limited by a wraparound stylus grip. This device prevents accidental damage if the tone arm is dropped or slides across a record.



Cartridges are available in several choices of tracking forces, stylus geometries and mounting styles to match most tone arms. Each cartridge is shipped with two replacement styli.

# TV pick hits

# AKG Acoustics: stereo ENG microphone

The model C 522 ENG 1-piece stereophonic ENG microphone was seen by the iudges as a solution to the problem of recording stereo in the field. A single handheld microphone housing contains two cardioid condenser capsules oriented toward the front at an off-axis angle of ±45°, resulting in a 90° opening angle. Its outputs are flat within 1dB to 5kHz,



with a smooth 5dB peak centered at 8kHz. Response extends beyond 15kHz before rolloff.

The microphone operates on phantom power of 9Vdc to 52Vdc, or it may be powered by a built-in rechargeable battery. An LED is provided for battery check, which is activated during insertion of the cable connector. The microphone is powered only when the connector is installed. A single cable connects to the mic, and splits to a pair at the output

### Ampex Corporation: video production switcher

A new product from Ampex was the



AVC-Vista switcher. BE's judges thought the electroluminescent display, on-board diagnostics and switcher ergonomics simplified the sometimes-intimidating operation of switchers with similar power. The 19-inch-rackwidth control panel, 4-wire serial communications, and the small space required for the electronics and power supply make the Vista suitable for installation in tight spaces, such as mobile vans, control rooms and edit suites.

The power of the AVC-Vista concentrates on multilayering capabilities for editing and live switching. The M/E system is capable of any combination of transitions involving two keys and two backgrounds, and two more levels of downstream keys. Luminance, ISO (external), composite chroma and RGB chroma-keys are standard. Digital up/down control of effects parameters allows accurate recall of setups.

A complete ADO interface allows control of an ADO system from the switcher's control panel.

The AVC-Vista may be ordered in 10-and 18-input versions, with most features included as standard equipment. The basic 10-input Vista is upgradable to 18 inputs.

## · Grass Valley Group: video production switcher

Grass Valley Group's introduction of the model GVG-200, a 20-input, full-featured switcher, fills the void between the low-priced model 100, and the high-end model 1680 and 300 switchers. BE's judges were impressed by a product that took the best of both worlds (the simplicity of the model 100 and the power of the model 300), and made their features affordable to users on tight budgets.

The model 200 follows model 100 ar-



# Why discriminating customers specify Leddicons when buying their new cameras.

EEV Leddicons are respected by broadcasters the world over for superb color image performance. Many even insist on Leddicons when specifying their cameras – with good reason too!

No other company takes



greater care to ensure camera tube quality and consistency. Meticulous control is taken at every stage of Leddicon production, from raw materials inspection right through to final assembly. Every Leddicon, without exception, undergoes at least 28 separate checks

during manufacture.

And final testing is very thorough indeed, with a further eight stringent quality control stages to be passed. These include sensitivity, resolution, signal uniformity, geometry, lag, beam characteristics,

Acros That's bassues we

cerned. That's because we believe in offering our customers a delivery and after-sales service which is the finest in the industry.

Regardless of what your color camera tube requirements may be – for new equipment or fully-interchangeable replacement – talk to the one company that really knows how to meet all your needs.

blemishes and highlight overload protection. In short, nothing is left to chance.

Even then, the job is not finished as far as EEV is con-

**LEDDICONS** 

The definition of the best color camera tubes in the world

 ${}^{\circledR}$  Leddicon is the Registered Trademark of EEV Lead Oxide Camera Tubes

**EEV**Camera Tubes

chitecture, and uses the same RS-232/422 remote-control editor protocol as model 100/300 switchers.

Five keyers are provided on this mix/effects switcher-two in each M/E and one downstream.

A total of nine matte generators (in addition to color black) are standard. One matte generator is dedicated for each keyer-one for each wipe system, and two for background generators. A basic memory system and linear, luminance and chroma-keys also are standard.


The model 200 has 20 standard wipe patterns, which can be modified by the user. A variety of options allow the switcher to be upgraded to perform many functions usually found only in more expensive switchers.

# Gentner Engineering: Digital Hybrid

The digital signal-processing technology used in the Digital Hybrid, and its simplicity of operation, were praised by both radio and TV panels.

This new unit automatically nulls to a telephone line on connection and continuously fine-tunes the hybrid null during the call. Digital and analog filters are used to remove line hiss and hum. Advanced send-and-receive processors maintain consistent levels from call to call without AGC "pumping."

The product uses standard modular



jacks for telephone interface, and XLR connectors for audio in and out. A DB-37 connector brings out all audio, control and telephone connections. One-time level adjustments and dip switches for option setups are located behind a removable front panel.

# Imageering Laser Disk Systems: **PaintStore**

Imageering has developed software and black boxes that interface with several highly respected individual products from Apple, Dubner, Sony Computer Products and Tektronix to form new products.

The ICMS (image composition and management system) PaintStore was chosen as a pick hit because of its ability to fulfill a number of requirements. Judges thought broadcasters were ready for a single, affordable system that could capture, paint, compose, database and reproduce thousands of high-resolution (up to 6MHz) color images on permanent, non-volatile, digital optical discs. Up to 8,000 images may be stored on one single-sided 12-inch optical disc.

NTSC component or composite images



are captured, manipulated and restored using real-time dual-frame buffers. Access time is less than 1.9 seconds for online discs, or nine seconds to change discs. The system can be expanded to up to five on-line disc changers for on-line recall of up to two million images.

### • NEC America: Digital Video Recorder

NEC opened the doors to the future with the model SR-10, the first all-solidstate digital video recorder. The virtual elimination of "go-rounds" (spinning disks, heads or other moving parts) captured the attention of each judge.

Using 1,000 1Mb chips in its memory, the NEC model SR-10 stores 34 seconds (1,020 frames) of video for instant frameby-frame random access and real-time slow-motion recording and playback. Up to 136 seconds of storage expansion is optional. Audio signal-processing for "scratch track" editing also is optional.

The SR-10 lends itself to a variety of teleproduction applications. It is a digital production tool with real-time random access, virtually unlimited layering and a built-in digital mix-keyer. For live programming, the elimination of mechanical systems could redefine the limitations of live instant replays and slo-mo. Its allsolid-state design enables transportability without the risk of disk crash.

Up to four channels of inputs and outputs may be controlled simultaneously in any desired sequence. An optional hard disk or tape may be used for external data storage.

# • Panasonic Broadcast Systems: automated cassette system

The mechanical and robotic design of the M.A.R.C. II automated cassette system provided what our judges were looking for in a cassette/library automation system. Although judges didn't think endorsement of any particular 1/2-inch format was in order, they observed that the overall design of the system addressed many of the unique requirements of broadcast automation. Upgradability, efficiency, flexibility, simple robotics and mechanics, and convenient interface to the outside world were seen as major steps forward in system design.

The capability to play programming from four seconds to 90 minutes, integrating either size cassettes without adapters, adds to the versatility of the system. The support of multi-event/1cassette operation, combined with a 1,000-cassette library, promises a selfcontained, automated on-air playback

The M.A.R.C. II can be connected to a station's automation system for uploading and downloading and can be integrated into an automatic billing system.

The system also can be used as the recorder for component editing, using external inputs for sources, with the finished cassette included in the database.




## • Pinnacle Systems: Video Workstation

A major departure from traditional broadcast digital hardware design made its NAB debut in the Pinnacle Systems booth. Judges agreed that Pinnacle's Video Workstation offered an affordable and upgradable high-quality effects and/or graphics system. Clever hardware design holds power requirements under 175W, while software and expansion modules offer features ranging from simple X-Y digital effects to sophisticated color 3-D capture, paint and animation functions.

The Video Workstation provides composite and component inputs and outputs. Internally, the device uses a digital 4:2:2 real-time video bus that operates in





Introducing the tougher U-matic tapes from the inventors of tough tape.

Now U-matic® users have an even tougher new class of videocassette: Sony BRS and the extraordinary Sony XBR.

Both are produced in the U.S. with a dramatically improved Vivax™ formulation. And both have the new Sony anti-static shell and Carbonmirror™ back coating for a new level

of durability, runability and especially, fewer dropouts.

Thanks to Sonv's latest advances in manufacturing and quality control, the new Sony XBR U-matic videotape promises the finest performance achievable. You can count on "strong as steel" performance with both new Sony XBR & BRS...edit after edit after edit. And that's why they're the only U-matic videotapes you can treat like a Sony.

SONY®
THE ONE AND ONLY®

© 1987 Sony Corporation of America. Sony, Vivax, U-matic, Carbonmirror and The One and Only are trademarks of Sony,

KCA-60BRS

parallel with a general-purpose computer bus. This allows multiple, simultaneous software-based functions to coexist in a single serial system.

Pinnacle Systems' Video Workstations are available in a variety of configurations, all of which are upgradable to the fully loaded system. The model 2010 is a basic digital effects system. It can be upgraded to include still storage (model 2020), graphics (model 2020-2), 3-D (model 2030) and animation (model 2040)

#### • Townsend Broadcast Systems: 10kW UHF transmitter

An internally air-cooled Amperex YK1270 klystron is the heart of Townsend's model TB-10TM 10kW TV transmitter. Judges thought the self-contained cooling system, compact packaging and affordable price made it attractive for use as a primary, standby or remote transmitter.

A 47kW unitized beam power supply provides the beam voltage to operate the klystron. Vacuum contactors are used to switch the 220Vac required to operate the beam supply. Two high-voltage drawers in the klystron cabinet hold high-voltage resistors, heater supply, ion pump supply and the HEP pulser. All high-voltage components except the vacuum contactor and the beam supply are mounted inside the klystron cabinet.


Control and monitoring is all digital. Status of each amplifier and other components are shown in a pictorial system block diagram with LED fault lights.



#### Videotek: adjustable blackburst generators

Judges agreed Videotek's new genlockable, adjustable blackburst generator, model Times Six, is a product that has been needed by studios and remote trucks for years. The Times Six replaces the delay lines and precision lengths of coaxial cables typically necessary for video system timing. With the Times Six. six video sources can be timed from a central location to a system using only a screwdriver and a waveform monitor.

The Times Six contains six RS-170Atype blackburst generators, internally or externally referenced, each with individual horizontal and subcarrier phase correction. Controls provide for H-phase ad-



justment from  $1\mu s$  advanced,  $2\mu s$  delay.

Subcarrier is adjustable throughout the entire 360° range. Each blackburst output can be used as reference input to cameras, switchers, effects units, character generators, remote sync generators or other gen-lockable sources that must be timed with the system.

The Times Six occupies only 134" of rack space and draws less than 25W.

#### The Judges

We selected a panel of 10 wellknown and respected independent industry experts to comprise our panel of judges. Five judges participated in

the selection of radio products, and five participated in the selection of TV products. Our panel was composed of the following individuals:

#### For Radio:

#### John Battison

BE's consultant on antennas/radiation Owner, Battison and Associates Columbus, OH

#### Sam Caputa

Chief engineer, KEZK-FM/WRTH-AM St. Louis

#### **Andy Laird**

Chief engineer, KDAY-AM Los Angeles

#### David Obergoenner

Chief engineer, KUSA-AM/KSD-FM St. Louis

#### **Ed Treese**

Contract radio engineer Merriam, KS

#### For Television:

#### **Robert Hess**

Chief engineer, KVOR-TV Sacramento, CA

#### Rich Lehtinen

Video engineer, KSL-TV Salt Lake City

#### Karl Renwanz

Vice president of engineering and operations, WNEV-TV Boston

#### **Elmer Smalling**

BE's consultant on cable/satellite systems Jenel Systems and Design Dallas

#### Steven A. Smith

President of Broadcast **Technology Consultants** Mission, KS

#### **New products**

Hundreds of new products were introduced at the NAB convention in Dallas. The BE "Show of Shows" feature (see page 76) provides a comprehensive summary of all the new products unveiled at the convention. Reader service numbers are provided so that you may receive additional information on the products of a particular company

Because the NAB convention is the major new product showcase for the

broadcast industry, keep this reference issue on hand as a guide to the latest information on new equipment and engineering trends. Whether or not you attended the convention, the BE "Show of Shows" summary should be an important element in any new product purchase decision.

With a show as large as the NAB, you can't tell the players without a scorecard. Use ours.

1:(-))))]

# Technology to Advanced



# We Created A Dynasty

of 30, 40, 60, and 100 MHz. Switches

**DYNASTY.** The only switches that make obsolescence a thing of the past. Now, ask yourself, "Why"?

- Why can DYNASTY offer 30 MHz performance at 10 MHz
- Why does DYNASTY offer backward compatibility?
- Why does DYNASTY have unique "Adjustment Free" modules?
- Why can DYNASTY upgrade my existing system to 100 MHz?
- Why can you field upgrade DYNASTY without special
- Why does DYNASTY use custom PCB Baluns?
- Why can DYNASTY expand to  $1000 \times 1000$ ?

- Why does DYNASTY use proprietary Laser Trimmed Hybrids?
- Why does DYNASTY require no special ventilation?
- Why can DYNASTY switch Computer Graphics signals?
- Why does DYNASTY reduce maintenance costs and system down-time?
- Why does DYNASTY grow with my future switching needs?
- Why can DYNASTY offer 100 MHz performance at about only twice the price of 10 MHz switches?
- Why is DYNASTY the only switch for you?

**DYNAIR** challenges you to get the answers to the questions that

will decide your switching future. DYNASTY meets your switching needs, for today AND tomorrow. Take the DYNAIA challenge and get the answers that you need to hear. Only from DYNAIR.

**DYNAIR.** Celebrating 30 years of "Value-Innovation" in switching technology.

**NATIONALLY CALL** 1-800-854-2831 IN CALIFORNIA CALL 1-619-263-7711

Signals The Start of an Era DYNAIR Electronics, Inc.

5275 Market Street San Diego, CA 92114


Circle (47) on Reply Card



# Show of shows

By Carl Bentz, special projects editor

The 1987 NAB convention brought together nearly 700 exhibitors, more than 40,000 attendees and thousands of new products.



With the number of new products introduced at this year's NAB convention, you can't tell the players without a scorecard. Use ours,

If you went to the NAB convention in Dallas this year hoping to see everything that was new, you no doubt found it a difficult—if not impossible—project. The **BE** "Show of Shows" feature provides coverage of new product introductions that were announced at the convention.

Our summary is divided into four basic categories: audio products, video products, RF/tower products and support products. Within each major grouping, information is listed alphabetically by company, with a short description of the new product. At the beginning of each entry is a reader service number. To receive more information from a particular company, circle the appropriate number on the reader service card that is bound into the back of this issue.

If an exhibitor is advertising in this issue of BE, the page number of the advertisement is indicated by a blue "See ad on page \_\_\_\_." You may get more information about the company and its products by referring to the ads.

In the interest of space, some commonly used phrases have been abbreviated in the listings. The following are a few of the short forms in use.

NRS - noise reduction system

SNR - signal-to-noise ratio

μP - microprocessor

μC - microcontroller

EDL - edit decision list

LTC - longitudinal time code

VITC - vertical interval time code

OS - (computer) operating system

EQ - equalization

In case you didn't get to Dallas this year, this issue is for you. And if you did attend the convention, perhaps BE found some of the products you missed.

NOW A VERSION



# UNWANTED FRAME GRABBING STOPS HERE



DFS-3000N Digital Frame Synchronizer

f your video synchronizer lets you down on a noisy feed, you need the new Leitch DFS-3000N. This digital frame synchronizer incorporates input processing circuitry that uses the latest in digital auto-correlation techniques to prevent intermittent frame grabbing or switching to black. Only Leitch offers this capability.

Now you know one of the features of the Leitch DFS-3000N. But the advantages don't stop there. Neither should you. Write or call (toll free) for further information.

In U.S.A. 1-800-231-9673 In Canada 1-800-387-0233



Leitch Video of America, Inc. 825k Greenbrier Circle Chesapeake, VA 23320 (804) 424-7920 Leitch Video International Inc. 10 Dyas Road, Don Mills Ontario, Canada M3B 1V5 (416) 445-9640

#### **Product Directory**

#### Audio Products . . . . . . . . . . 78

- Audio amplifiers/processors: compressors, limiters, noise reduction, delays, effects, telephone hybrids.
- · Audio mixer systems.
- · Audio recorders: analog, digital, synchronizers, recording accessories.
- · Audio sources, monitoring: microphones, wireless mics, audio remote pickup equipment, phono players, CD players, intercoms, headphones and headsets.

#### Video Products . . . . . . . . . 94

• Batteries, chargers, lighting, grip

equipment.

- Cameras.
- Camera support products.
- Digital video equipment.
- · Editing equipment: controllers, machine synchronizers, animation.
- Monitors, TV receivers, projectors.
- Processing equipment.
- · Production, master control switchers.
- Prompting systems.
- Telecine, film products.
- Time code, timers, counters.
- · Videotape recorders.
- Weather graphics, data systems.

#### **RF/Tower Products . . . . . 138**

- · AM, FM radio transmitters.
- ITFS, MDS/MMDS, STL, microwave

#### equipment.

- Power amplifier tubes, klystrons.
- Receivers/demodulators.
- RF amplifiers.
- RF generators (SCA, stereo, MTS).
- Satellite antennas, electronics.
- Towers
- Hazard lighting.

#### Support Products . . . . . . . 152

- Automation equipment: program, newsroom, business.
- Cable, connectors, fiber optics, power equipment wire.
- · Cases, racks, carts, studio furnishings, machinery.
- · Recording tape, degaussers, reconditioners.
- · Signal distribution: routing switchers, distribution amplifiers.
- Test/monitoring equipment, tools; filters, delay lines.
- · Vehicles.

Because of the size of the convention and the large number of new products introduced, it is possible that information on some product introductions was not available at the time of the convention, or was not delivered to BE. For any products that may not be included in our summary, stay tuned to the New Products section of BE in coming issues.

# **SLIM** POWERFUL.

#### A FULL FEATURE BROADCAST PERFORMANCE TBC

#### **FEATURES**

- Time base correction for Heterodyne VTRs.
- Constant H phase for matched
- 4 times sub-carrier sampling, 8 bit resolution.
- 16 line window.
- Absolutely transparent.
- Operates with or without VTR 3.58 MHz sub-carrier feedback.
- Adjustable horizontal and vertical
- Handle high speed search.
- Full processing amplifier control.
- 1¾ inches height, less than 15 lb.

#### **OPTIONS**

- Noise reducer.
- Digital SMPTE Color Bar
- Station Identification.
- Digital pixel by pixel Drop out compensator.

The HOTRONIC AE61 upholds the standards of performance and easy operation that so many TBC users demand. While paring size and weight to the barest possible minimum, it does not sacrifice the rigid Hotronic standards of reliability and longevity. This product is not merely transparently respectable. It is transparently superb! The AE61 is custom-designed for the increasingly quality-conscious world of the 80s. The demand for quality in the 80s has sharpened the character of the AE61 — the standards of Hotronic have formed it!

#### THE HOTRONIC AE61.





## Audio Products

Audio amplifiers, processors, compressors, limiters, noise reduction, delays, effects, telephone hybrids

AKG Acoustics Circle (515)

ADR68K reverb: combined effects, reverb; digital 16-bit sampling; 15kHz bandwidth; configures as 8s delay or four 2s segments; various programs for spatial volumes.

Version 3.0: software for ADR-68K; dual digital delay line; multitape stereo processing; multi-effects; poly-chorus; stereo sampling.

See ad on page 165

Aphex Systems Circle (545) 70S processor: multiband peak limiter, conforms to NRSC AM stereo; Transient Enhancement Circuit (TEC) restores psychoacoustic effects lost in processing; auto limit threshold manages output summing without distortion.

**Audio Broadcast Group** Circle (562) MTR-4.5 monitor: for audio/video production facility; stereo inputs; magnetic

# Anything less than a Neve is just a lot of...

Bells and whistles may be all you need for New Year's Eve...or a birthday celebration. But is a desk full of bells and whistles enough for the demanding art and science of broadcast production? You need the Neve difference.

At Neve, the first name in audio mixing control and distribution systems, we offer you all the bells and whistles your creativity demands...as well as the sonic quality, reliability, and ease of operation that sets Neve apart from the rest.

Neve's versatile 51 Series, for example, gives you the full range of advanced facilities you want, plus the virtually unlimited versatility you require...to let your creativity soar. With features that include:

■ 16-to-60 inputs ■ Custom configurations

Stereo or mono modules

- A choice of 4 standard consoles
- Up to 8 auxiliary outputs
- Multitrack recording capability
- 4-band Neve Formant Spectrum Equalization

Hear the Neve quality difference for yourself. Find out firsthand how Neve advanced engineering gives you "a touch of the future."

Circle the bingo card for a literature pack. Or call (203) 744-6230 for a demonstration of Neve sound at your location.



 Nothing sounds as good as a Neve... because nothing else is.

#### Rupert Neve Incorporated

Berkshire Industrial Park Bethel, Connecticut 06801 Telex 969638 Facsimile (203) 792-7863 (203) 744-6230

Neve Electronics Int'l Ltd.
Cambridge House, Melbourn, Royston
Hertfordshire SG8 6AU, England
ph (0763) 60776 fax (0763) 61886

Circle (50) on Reply Card

telex 81381

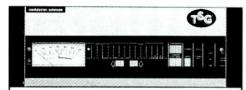
7533 Sunset Blvd. Hollywood, California 90046 (213) 874-8124 Facsimile (213) 874-1406

P.O. Box 40 Rose Nashville, Tennessee 37204 Telex 786569 (615) 385-2727





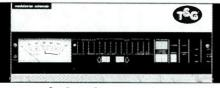
# Get The Proven "Second Generation" TV Stereo Generator... Modulation Sciences TSG.



What makes a great "Second Generation" TV stereo generator? Everyone (even our competitors) seems to agree:

- Digital Stereo Encoding- Like Modulation Sciences TSG. Only TSG's digital generator design has a 2+ year proven record of rock-solid stability & trouble-free dependability.
- Exceptional Specifications- Like Modulation Sciences TSG. Our TSG has always been the choice of those who test and measure. Only TSG's performance specs are independently certified by a licensed PE.
- Superb Separation- Like Modulation Sciences TSG. We're the one company that recognized the need for maximum separation, right from the start.
- Outstanding Audio- Like Modulation Sciences TSG. TSG delivers the best stereo sound on television.
- Comprehensive Metering & Full Remote Capability- You guessed it.
- Easy, Hassle-Free Installation & Setup, Plus The Best Manual-Just call (800) 826-2603. We'll be glad to lend you a copy, so you can see for yourself.

And TSG comes with one thing more: A track record. Because Modulation Sciences' one and only TSG-with all the "Second Generation" features and performance you need-is already performing flawlessly at station-after-station. And that's important. Because you want more than promises; you want proven performance.



#### modulation sciences

115 Myrtle Avenue • Brooklyn, New York 11201 (718) 625-7333 • Toll Free (800) 826-2603 shielded, ½-rack cabinet; 55Wrms amp; 50Hz-17kHz; +22dB without distortion; by Acoustech.

Benchmark Media Systems Circle (587) MlA-4x4: quad microphone preamplifier system.

SPM-2/3: stereo metering system.

RGC-02: remote gain control daughter board for System-1000.

MTX-02: remote matrix switch board for System-1000.

*OSC-1:* precision oscillator daughter board for System-1000.

See ad on page 204

**Bradley Broadcast Sales** Circle (596) *Telos-10:* digital telephone hybrid for talk show use.

**Broadcast Audio** Circle (598) *Headphone EQ:* circuit option for Series II, IV mixers; 3-band EQ functions. *Advanced audio processor.* 

#### **Broadcast Automation/BAI**

Circle (599)

CRL AM-4 processor: combines audio signal preparation, spectral energy processing and peak modulation control.

Comrex Circle (662) PLXmicro: 1-line encoder for frequency extender; battery operated; for news applications; fits in briefcase or attaches to portable cellular phone; integral coupler; monitor jack; mic, tape inputs.

TH-2 extender, hybrid: complete 1-line phone interface; integral encoder, decoder; auto level, diverts coupling, auto answer, counts rings, provides remote start.

*TH-1 hybrid:* multifrequency hybrid balance; manual, auto answering, remote relay for cart start, selectable ring count, declicking; remotable.

LX-Rplus/LX-Tplus: frequency extender decoder and encoder units; integral Telco coupler; balanced input, output; half-rack cases.

See ad on page 62

CRL Systems Circle (676)

FM processor: upgraded; includes SGC-800 stereo gain controller; SEC-800 spectral energy compressor; SMP-850 stereo modulation processor; SG-800A FM stereo generator; maintains maximum stereo modulation, retains tonal characteristics of program source.

AM processor: upgraded; includes AGC-400/SGC-800 audio gain controllers, SEC-400/SEC-800 spectral energy processors; PMC-400A peak modulation limiter; SMP-900A AM stereo matrix processor; selectable NRSC pre-emphasis and bandwidth filtering standards.

*SPF-300:* pre-emphasis/filter; converts mono processing chain to meet NRSC transmission standards; overshoot corrected; asymmetrical modulation possible; improved modulation on plate-modulated transmitters.

MDF-400/800: de-emphasis/filter; NRSC characteristics; high-Q notch filter; 9.5kHz or 11kHz steep low-pass filter; interfaces to AM modulation monitor, monitor receiver.

See ad on page 13

**Delta Electronics Circle (698)** *AMP-1 processor:* 3-band AM stereo processor; complements stereo exciter ASE-1,

C-Quam transmission systems; processes in L+R/L-R matrix mode; digital AGC without pumping; pre-emphasis per NRSC; no in/out transformers; adjustable attack/release times.

**Dolby Laboratories** Circle (709) *XP24SR*: production package; 24-channel

Spectral Recording technology. *365SR*: 2-channel Spectral Recording production package.

Model-390: 2-channel noise reduction device, type C; for STL and VCR applications.

Electronic Systems Lab Circle (729) PE1A Tube-Tech: audio equalizer unit; 84dB SNR, 0.054% IMD; designed with vacuum tube for richer sound; adds warmth to drum, other musical synthesizer devices; from Lydkraft, Sweden.

Eventide Circle (739)

PD860 delay: multipurpose audio delay; 2-channel; delay increments of 1s to 0.52s; for use with AM synchronous stereo transmission; 80dB separation at 1kHz; 5Hz-20kHz; <0.02% THD 1kHz.

Fostex of America Circle (754) *Model 3180*: 2-channel reverb; multiple spring design.

Model 3070: gated compressor/limiter; VCA circuitry with pulse width modulation control.

Gentner Engineering Circle (764) Digital Hybrid: telephone interface; auto null to telephone line on connection; continuous tuning of hybrid null during call; modular phone jacks; XLR audio connections; DB-37 remote control facility.

Telemix X: multiple line on-air hybrid; modular; includes operator controls; Call Director for direction, control of Telco lines from 1A2 key service unit.

See ad on page 56, 196

Gotham Audio Circle (770)

*EMT-258 noise filter:* EMT-Franz dynamic noise reduction system; cleans up audio recordings and sound tracks.

Inovonics Circle (805)

Model 222: AM pre-emphasis/low-pass audio processor for NRSC; connects between existing processors and AM transmitter without modifications; pre-emphasis protection limiting; integral AM peak limiting; 5kHz version available for shortwave.

Model 255: 3-band stereo processor; pulse width modulation (PWM) feed-forward soft-knee circuit; compression, limiting, slow AGC, gated; 50µs, 75µs pre-emphasis. Model 390: magnetic film recording electronics package.


Kahn Communications Circle (823) *GNL-86 processor:* allows +125% modulation without clipping distortion; no introduction of odd harmonics; increased effective dynamic range; stereo available.

Kintek Circle (833)

KT-904PP: dedicated mono to stereo converter; targeted for post production studiouse

KT-9045: mono to stereo converter for TV.

Miwltronics Circle (1192)
API, API/C: multi-line coordinating autoContinued on page 84




STARRING A FULL LINE OF PROFESSIONAL AUDIO AND VIDEO TAPE FORMATS TO ENTERTAIN YOUR EVERY NEED. INTRODUCING THE NEWEST STARS IN TAPE TECHNOLOGY, INCLUDING DAT, PCM AUDIO TAPE, S-VHS VIDEO TAPE, 8MM VIDEO TAPE, AND BETACAM TAPES!

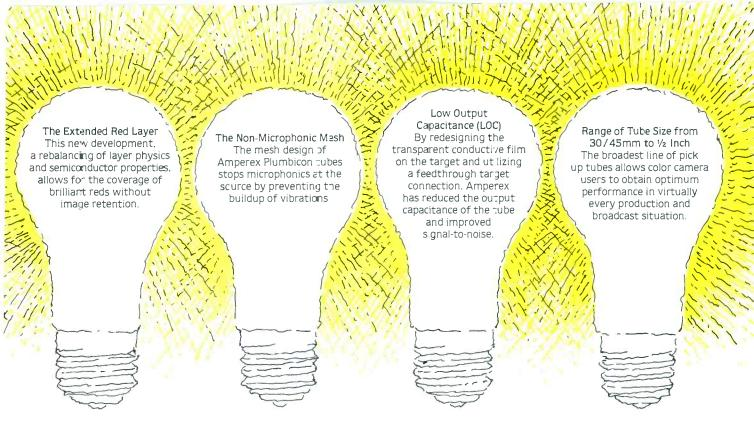
FOR SIZES AND FORMATS. CALL A MAXELL DISTRIBUTOR NEAR YOU

ANOTHER MAJOR STUDIO RELEASE FROM

PROFESSIONAL/INDUSTRIAL DIVISION



# Eight brilliant ideas in TV



## technology and what they mean to you.



Circle (51) on Reply Card

The current high state-of-the-art of TV color cameras owes a great deal to the ideas and insights generated by Amperex and Philips. In fact, our corporate family has developed more innovations and refinements in pick up tube technology than anyone else.

Behind each flash of brilliance is a deep understanding of the broadcasting industry. We know, for example, how competitive pressures have created a need for cameras that deliver increasingly better performance in a variety of difficult situations.

We've responded...with one innovation after another until today, we offer the broadest line of extended performance Plumbicon® TV Camera Tubes. No matter what cameras you use—domestic or imported—we have the tube that can optimize their performance. Which makes the specifying of Amperex Plumbicon tubes a pretty bright idea in itself.

Made in Rhode Island, U.S.A. Delivered to you in twenty-four hours or less.

For more information call or write Imaging Products Group, Amperex Electronic Corporation, Slatersville, Rhode Island 02876. (401) 762-3800. A North American Philips Company. Outside the U.S.A. contact: Philips Electronic Components and Materials Division, 5600 MD Eindhoven, The Netherlands.

#### **Amperex**®

Amperex Imaging Products ... we see things your way.

Continued from page 80

answer phone interfaces; powered by Telco line; compatible with most studio and record/play equipment. /C version includes LCD call counter.

**Orban Associates** Circle (936) Model 787A mic processor: multifunctional, programmable 32-memory setup; 3band parametric EQ, compressor, noise gate, effects send/return; mic preamp, auto-ducker optional.

464A Co-Operator: 4-stage level control; gated AGC, fast attack compressor; high frequency limiter, selectable pre-emphasis; peak clipper.

See ad on page 7, 17

ROH/Anchor Audio Circle (990) 191X-16: expansion panel for existing or new ROH line monitors; 16-input; selectable input 1-5 powered monitor; full width or half-width rack-mountable.

See ad on page 190

Russco Electronics Circle (1179) T212: telephone equalizer-coupler; interface standard dial Telco line to studio console; two separately adjustable 6000 bal-

anced outputs; 2W headphone amp; 3-band T1000: telephone interface; lets talk show

announcer converse with caller while on air; mute caller function activated by raising voice level.

MA325: stereo power amplifier; 25W/channel rms; peak indicators on panel; accessory to Russco 505-S mixer,  $9k\Omega$  unbalanced input;  $8\Omega$  output; >80 dB SNR, >60dB separation 20Hz-20kHz.

SESCOM

Circle (1008)

SAT-2: audio leveler, rack-mounted, for satellite programming.

MDL-6: dual mic/line driver, rackmounted.

TR-IL series: hi-Z to lo-Z interconnection equipment; transformers; pads; mini-compressor.

Straight Wire Audio Circle (1042) EZ-Wider expanders: stereo, stereo spatial expansion processors.

Distributor: Audio Design/Recording Scamp audio processor.

Studio Technologies Circle (1046) ISS Integrated Simulator System: converts mono to simulated stereo; manual or auto conversion; phase reversal correction.

Symetrix Circle (1053) Symetrix-108 telephone interface: µP-controlled 8-incoming call system; optional second controller for second person to act as call director; profanity button; JH-11 modular Telco phone connections; seize, release, transfer to hold, cue, air modes,

Circle (1076)

Phoenix: all-in-one audio processing system for monophonic AM broadcast; meets the NRSC specification; includes phase ro-

AMC-2: clipper card for existing Texar Audio Prism units; replaces AMC-1 card to upgrade unit to NRSC spec.

Super Eagle: clipper module from Phoenix system; operates separately to allow clipper, tilt correction, asymmetry functions at transmitter with other parts of processor at the studio; allows second set of parameters for backup transmitter.

Titus Technological Labs Circle (1089) MLW-1: multichannel audio controller; µPcontrolled.

TOA America Circle (1091) Digital signal processing: demonstrations with mixer, EQ, effects.

Valley People Circle (1115) Model-816: 800 series leveler module; single channel control device.

Model-817: 800 series single channel level compressor, expander.

Autogate: 2-channel frequency selective noise gate and expander device.

Video Associates Labs Circle (1124) Streamline music scoring: software by Offbeat Systems; for PC and compatibles; synchronizes music with film, video.

#### Audio mixers


ADM Technology Circle (509) RM-1168 matrix: mix-minus system; each output a mix of inputs minus undesired inputs; push-button input selections; for news, field production, teleconferencing; 8out from 16, 24, 32, 48 in.

RM-1083 mixer: rack-mount; for mobile or fixed installations; 8-input mic/line each with phase reversal, 3-band EQ, aux send, pan, high pass filter; left/right, aux, monitor, headphone output.

Model-1602: editor interface for STV-series production consoles.

See ad on inside front cover





## "And now, live from the scene..."

It's happening now, and it's news. Though it may not be a catastrophe to some, for you it's a disaster of unbelievable proportions. While your tape is trapped in traffic, in a helicopter on its way in, or

racing to get into microwave range, your competition is on the air live. And, it hurts.

There's a simple solution and it's not as expensive as you think it is. The NET-WORKER from Centro, or its 4x4 cousin the NEWSBREAKER, may just be the piece of

production equipment you need to get the job done. And, to take back a few critical rating points.

Ku-band satellites, like electronic news gathering and microwave transmission, is helping redefine "local news." Whether you're looking for no-frills basic uplinking, a middle of the road truck with a little production gear or a full blown SNV, Centro has just the truck you're looking for.

You know Centro, the systems people

who've been building top-notch mobile broadcast and production vehicles since the industry first discovered wheels. Everything from compact ENG vans to the big 48 footers.

So it should come as no surprise to find out that the most



The new 4x4 Newsbreaker

rugged, most versatile, most valued SNV on the market comes from Centro. Why not take a minute right now, while you're thinking about it, and give us a call. Before the next big story breaks and they're on the air again, first.



# For Excellence In Antennas

 A complete line of TV and FM Broadcast Antennas

 Modern 7,000 ft. test range facilities

 Innovative Engineering Careful construction

•Two Year Warranty on Product and Workmanship



FCC Directionals
Pattern Studies
Multi-Station Arrays
Full Scale Measurement

JAMPRO ANTENNAS, Inc. 6939 Power Inn Road Sacramento, CA 95828

(916) 383-1177

**TELEX 377321** 

Circle (29) on Reply Card

AEG Circle (512)

Tore Seem PLUTO mixer: 3-mic or 2-mic/1-line ENG, switchable low cut filter, low-Z balanced output, aux return input, commentator feed, stereo headphone output; weight 4.5 lbs with batteries.

See ad on page 143

AF Associates Circle (513) *Audix AAT-3000:* assignable audio production mixing desk.

AKG Acoustics Circle (515) Soundtracs FME: modular stereo mixer for on-air; production; reinforcement; multitrack recording.

See ad on page 165

AMEK Consoles Circle (529)

BCII mixer: drop-through audio console; to 29 mono/stereo inputs; 32-position system fits into OB vans, mobile production vehicles.

G2520 mixer: multi-track console; 24-/48-track formats from 40- to 56-input; balanced buses; on-board or external jackfields.

Classic mixer: extends BCII design for stereo TV; eight stereo subgroups; multi-track monitor; 4-band parametric EQ; 4-, 8-track aux sends; balanced buses; 32-, 48-, 64input frame sizes.

TAC-Scorpion enhancement: \$1200 stereo line, \$1100 mono mic/line inputs; \$FB2100 foldback output module; enlarged chassis to 53 positions; output VU metering; XLF configures for 40-8-2, 32-16-2 formats; XPB uses eight positions for on-board jackfield.

See ad on page 179

AMS/Advanced Music Systems

Circle (535)

Assignable Calrec console: mixer with computer control and Total Instant Reset of channel controls, routing, faders for 128 channels, 12 stereo groups; floppy disk memory backup.

**Arrakis Systems** Circle (549) *10,000 series:* console for on-air or production applications.

250SC console: 6-channel, rack-mount mixer; for studio, mobile.

See ad on page 21

ATI Audio Technologies Circle (557) BC12DSL mixer: Vanguard audio console; 12-mixer, 24-input dual stereo; VCA level control; digitally scanned switching matrix controls all functions.

Audio Developments Circle (563) ADO62-M console: studio version of portable mixer; 5-meter monitor bridge with speaker adjusts for convenient viewing; 10 monitor select switches call up eight sources; 3-band EQ, high pass filter;  $+24dB\ 600\Omega$  output.

Audio Kinetics Circle (565)

MasterMix: audio console automation.

Audio-Technica US Circle (567) AT4462 field mixer: stereo production system includes two mono and two stereo inputs; line/mic switching; stereo limiting, Lev-Alert alarm; Modu-Comm feedback system sends program audio on mic line to talent using AT4452 decoder; phantom power; uses two 9V batteries.

See ad on page 120, 121

Auditronics Circle (569)

Series-400 mixer: desktop or drop-in production audio console; 12-, 18, 24-input configurations with 4- or 8-output models; EQ available; 2 aux buses, VCA control, 16-track monitor, patch-point switching; optional 2-line Telco hybrid interface.

Audix Circle (570)

AAT-3000: production mixing desk; assignable through digital control; memory recall of settings.

Autogram Circle (572) R/TV-12 console: on-air mixer; eight dedicated pots, four 4-inputs each; VCA control with P&G faders; all channels remotely

controllable; eight patchable mic preamps;

stereo program, audition outputs, dual mixminus, one mono.

Broadcast Audio Circle (598)

Rack-mount: 6-mixer audio console; front panel cue speaker; metered level preselections.

Series-V: broadcast console; integral digital timer; headphone EQ in control room monitor panel.

Connectronics Circle (667) SECK-63B mixer: broadcast configuration of the Bandive SECK-62 recording and PA portable audio system.

Dorrough Electronics Circle (710) Model 700 console: dual channel, mono mixer; three external monitor inputs; three mic inputs, 15 line inputs; 7-position mixing with Shallco attenuators; two VU me-

Harrison Systems Circle (782)

ters; cue speaker; 10W amp.

Air-7 prototype: on-air broadcast audio console; error-free audition switching logic; remote start/stop controls; auto monitor muting; mainframe configurations from 8-28 channels; modular construction.

Ikegami Electronics Circle (798) AXB-160A audio mixer: 16-channel portable; four stereo line inputs; five AUX channels for input/group modules; FET switching; master, aux, group metering.

See ad on page 146-147, 169

**International Music** 

time; 99-event.

Company/IMC Circle (810)

AKAI MPX820: 8-channel audio mixer; programmable, full MIDI control of faders, pans, effects sends/returns, EQ, monitor, aux input levels, master fader, event fade

Logitek Circle (859) Stereorack: rack-mounted, 6-mixer, stereo audio console; 11 inputs; L/R VU meters; VCA control; 1-in/4-out DA on each output channel; separate headphone feeds for

channel; separate headphone feeds for operator, three guest/crew positions; Hall-effect switching.

See ad on page 153

LPB Circle (861)

Signature-III series: audio consoles in 6-, 8-, 10-mixer dual mono, stereo configurations; three inputs per mixer; integral cue, headphone amps; VU meters; rotary faders.

McCurdy Radio Industries Circle (878) S-console: audio mixer; desktop, drop-in; redundant power supplies; largest main-

frame to 26 input mixing modules; telephone bus; VCA controlled monitor.

See ad on page 84

Mitsubishi International Circle (894) Westar 8300: film re-recording console; 8-, 16-, 24-mix bus, 10 aux send bus; plug-in EQ, dynamics control, mic preamps; fader options for audio VCAs with subgroup, tape, computer automation.

Circle (920)

MIDI Direct: console automation on MIDI bus; works only with Neotek elite, elan, esprit consoles.

elan series: 28-, 36-input recording consoles; second input of each module doubles capacity; 30 aux buses; mic/line levels, 4band EO, six aux sends, 24-track assignments; bargraph meters.

Production console: modular: transformerless audio path; instrumentation preamps; 4-band parametric EQ; 4-8 subgroups, four aux sends; patched, direct outputs.

elite consoles: recording mixer; frame for 28-, 32-, 36-, 40-, 48-, 56-, 64-input modules; metered stereo input module replaces mic/ line input modules; automation available; 10Hz-25kHz bandwidth at full level is 0.2dB.

Orion Research Circle (937)

AMY consoles: production models, software-based audio mixer; 32-input, full stereo processing; reMem system recalls complete mixer setup.

Pacific Recorders/Engineering Circle (940)

STEREOMIXER: modular audio control; 19" 8-module mainframe; input module types for mic, stereo line, tape in/out, Telco in/ out; EQ, voice processor options; self-powered; headphone monitor.

Panasonic Industrial Company

Circle (945)

RAMSA WR-8428: 28-input post-production console; simultaneously mixes and monitors two 24-track tape machines, plus mic and stereo sound sources; 10-bus system -4 group, 2 master, 2 send and 2 echo buses; 100mm-stroke faders, 3-band EQ with high, mid and low ranges.

ee ad on page 91, 93, 95

PKE International Circle (958) CSC-1 audio console: stereo on-air mixer; modular design in custom configurations; available features include auto delay catchup; cart-fill delay control logic; telephone connector hybrid; tone generator module.

Quantum Audio Labs Circle (970) OS-22 series: audio production, broadcast consoles; 8-28 input, modular designs; mono, stereo configurations.

Sennheiser Electric Circle (1007) M-8 ENG/EFP mixer: 8-input modules (6, 12 available); talkback, pan, PFL, EQ, low-pass filter; switchable aux output; P&G faders; phantom mic power; operates from 110Vac, 12-24Vdc, D-cells.

**Shure Brothers** Circle (1015) FP51 mixer: gated compressor, mixer com-

bination; 120/240Vac or three 9V cells; 8:1 minimum ratio from 10-20dB compression; gated; adjustable attack, recovery.

See ad on page 42

## "No more halftime headaches..."

"This new Telex headset is so light and comfortable I can finally leave my aspirin home. And, my engineer says I sound great!"

**NEW** 

**SPORTSCASTER** 


PH-24

The newest Telex "Sportscaster" boom mic headset has the pros in the broadcast booth talking. Good news about the model PH-24 is spreading quickly among veteran sports announcers like network television sports announcer Charlie Jones. Imagine, a professional broadcast headset with full studioquality, electret condenser

microphone and optimum

Includes effective windscreen and push-to-cough switch. For complete information about this and other professional headsets from Telex, write to Telex Communications. Inc., 9600 Aldrich Avenue South, Minneapolis, MN 55420. For quick information, call toll free

800-328-3771 or in Minnesota



Circle (54) on Reply Card



# battery packs-belts-chargers ac adapters-camera lights & kits



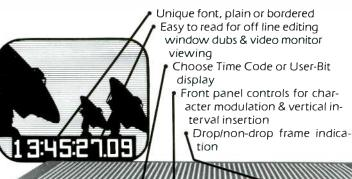
For information and catalogs CALL (201) 427-1160 TWX: 710-988-4142

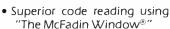
Frezzolini Electronics Inc. 5 Valley St. Hawthorne, N.J. 07506

Circle (55) on Reply Card

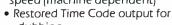
#### SMPTE/EBU Time Code Reader & Character Generator

#### Model DR-107B





- Reads 1/100 to 100 times play speed (machine dependent)
  - dubbing
  - Parallel BCD output
  - parts and labor



- 13/4" Rack mounting
- 5-Year warranty including

**Solid State Logic** Circle (1020)

G-series computer: console automation device; fast processors, expanded on-board memory; 20MByte data cartridges; compatible with previous E-series console computer system.

See ad on page 69

Sony Professional Audio Circle (1151) MXP-2036 console: 32-channel audio board; for stereo TV, radio, audio-for-video; modular; four audio groups, four VCA groups; 3-band EQ; optional dynamics processor, editor interface.

See ad on page 24-25, 98-99

Soundcraft Electronics Circle (1027) TS12 mixer: 102-input, 36-channel mainframe audio control desk; dual mix/channel signal paths, six stereo FX returns, 4band EQ, aux sends, main reverb return, 16 optional FX returns; routing matrix for 12 subgroups or aux sends; two mute groups; disc-based automation option.

Series-600 patchbay: 336-point patch access to line signal connections; 56-way Varelco connectors for tape interface.

SAC-2000 console: integral sequencer; remote from-the-field music/commercial start control; Air-Control module with profanity delay; universal interfaces for CD, turntable, ATR, cart decks; three program buses with RF immunity, phase meter, dual

Soundtracs PLC Circle (1030)

Model FMX: stereo recording, production desk; 8-4-2 configuration.

Model FME: modular 22-, 30-position main frame, broadcast version of FMX mixer; remote starts, subgroups, master modules; options for transformer balancing.

PC-MIDI: 16-, 24-input mixing console for MIDI intelligent in-line audio; various configurations through MIDI control keyboard.

Model MRX: modular 24-, 32-input audio production.

CP6800-series: stereo console with automation; split design; digital routing system; optional MIDI/SMPTE/EBU time code to synchronize keyboards and other music devices for mixdown.

#### Southern Broadcasting Systems Ltd Circle (1182)

Alldesign on-air mixer: standard 16-input mainframe; program, audition, cue stereo buses; mono, mix-minus, mono audition outputs; sequencing for carts; CMOS switching, VCA, conductive plastic controls; dual timer clock; full metering.

Studer Revox America Circle (1045) C279 compact mixer: 6-input; for balanced mic, mono, unbalanced stereo line; 48V phantom power, lo-cut filter, shelving, mono pan/stereo balance, PFL aux level, VCAs, long-throw faders.

See ad on page 34-35

**Studio Master Systems** Circle (1183) Studio Master Plus w/CCL: Macintosh Plus software logs position of mixing console controls; 16-channel spectrum/level analyzer.

**TASCAM** Circle (1058)

M-600 series: 16-bus mixer; stereo, mono input strips; 16-/32-channel monitoring; eight aux mixes; balanced connections, EQ;

GRAY ENGINEERING LABORATORIES

Orange, CA 92668

714-997-4151

504-P West Chapman Avenue

# WHERE GODDING WHILE I 5FE FUJINON TV LENS FUJINON NON TO LENS A18 8.5BERM-28 A18 8.58 4×9BER **NEW** A14x9ERM NEW A13xE.5ERM

Offering you higher performance, reliability and value, Fujinon's newest and finest ENG lenses are available now.

The new A18x8.5ERM gets you in closer and takes you out farther. It gives you two focal ranges - 8.5mm to 153mm and 17mm to 306mm — by flipping the built-in 2X extender lever. The F1.7 maximum aperture is flat to 116mm and only drops to F2.3 at the full 153mm tele position. About half an inch longer than ordinary ENG lenses, the new A18x8.5ERM's combination of range, features, and performance are making it the new world standard for electronic news gathering.

The new A14x9ERM, lighter and more compact, outperforms its prececessors and the competition. It's less than 1.4kg with the flexibility of a built-in 2X extender. MOD is 0.8m. And it provides an F1.7 maximum aperture from 9mm to 103mm (F2.0 at 126mm).


Both new lenses offer performance improvements including higher MTF with significant reductions in distortion and longitudinal chromatic aberration. Images are sharper and brighter throughout the zoom ranges. Color and focus tracking are right on. Both lenses also offer macro focusing, weatherized construction, and such Fujinon options as miniaturzed, built-in pattern projectors, front-mounted wide and tele adapters, manual and servo hand controls for studio use, and push-button shot boxes for programming multiple focal positions and zoom speed.

They're new. They're here. And they're available now. To learn more about Fujinon's new ENG lenses, you'll get more information or a demonstration by calling the Fujinon location nearest you.

Circle (57) on Reply Card

FUJINON INC. 10 H gh Point Drive, Wayne, N.J. 07470
SOUTH 2101 Midway, Suite 350, Carrollton, Texas 75006
MIDWEST 3 N. 125 Springvale, West Chicago, Ill. 60185
WEST 118 Savarona Way, Carson, Calif. 90746

(201) 633-5600 Telex 6818115 (214) 385-8902 (312) 231-7888 (213) 532-2861 Telex 194978



monitor channels double for inputs, effects returns

See ad on page 45

VCL Audio Circle (1178) S.D.S.V. Sorcerer: audio mixer and command console: SDSV electromagnetic beam detection finds position of operator's finger in guide slots to set levels; 4-channel modules, each with CRT display of settings.

Ward Beck Systems Circle (1134) Series-ST(M500) consoles: 24-/36-channel stereo consoles; 12 channels for mono mic/ line, 12 for stereo line (if 36-channel model, additional 12 mono); four stereo submaster outputs; two stereo master outputs; two independent mono master outputs.

See ad on back cover

#### Wheatstone Broadcast Group

Circle (1137)

SP-6 console: radio production board: mono, stereo inputs; machine control; remote on/off; control room, studio speaker muting, tally.

A-500a: on-air console; two stereo program active combining buses for music, speech; TTL logic.

#### Audio recorders: analog, digital, synchronizers, recording accessories

#### AMS/Advanced Music Systems

Circle (535)

AudioFile: hard disk digital audio recorder; software updates allow sync recording, punch in/out; remote machine control; digital interface to other PCM audio equipment.

ASACA ShibaSoku Circle (553) ADS-5000 still/audio file: magneto-optical recorder for still picture and sound; 2,250 events/disc include two fields of video with 15s of sound; multiple drives give maximum 18,000 events.

Audio Broadcast Group Circle (562) PhaseTrak-90: audio cart recorder/player from Broadcast Electronics; dc servo; Phase Lok V head block; auto phase correction; Dynafex NRS.

**Audio Kinetics Circle (565)** Pacer: 2-deck chase synchronizer. Eclipse/Q-Lock: A/V synchronizer, off-line storage for loop, event, Q-key, offset.

Broadcast Automation/BAl Circle (599) Studer PR99: stereo reel playback decks. Otari ARS-100: stereo reel playback decks.

**Broadcast Electronics** Circle (602) DV-2 digital voice system: solid-state voice recorder, reproducer; storage of 99 individual messages in 6:29 memory; 20Hz-6.5kHz; message repeat, sequence; internal battery backup; 256k dynamic RAM; Dynafex NRS. Phase Trak 90: audio cartridge deck; integral, non-encoding phase correction; continuous phase check during play; FSK data decoder; noise reduction; digital cue detection; auto 'hot tape' sensor; dc servo; optional timer.

5000-series enhancements: Phase Lok V head assembly; cartridge guidance system; improved air-damped solenoid; torodial power transformer; applies to 5300C, 5400C, 5500C.

2100C enhancement: improved air-damped solenoid; improved cartridge guidance design; Phase Lok V head.

3000A enhancement: improved head alignment with Phase Lok V head; more powerful air-damped solenoid; improved cart lo-

CompuSonics Circle (659) DSP-1500 recorder: digital audio cart system; enhanced with 30MByte hard disk for 7.5 minutes hi-fi stereo, 38 minutes mono; RS-232 remote control; 32kHz sampling with 16-bit resolution; balanced stereo line levels

DSP-1200 playonly: digital playback unit; warranted 5,000 plays.

DSP-1000 computer: edits on 5" optical disk media; CSX digital processing records 72 minutes of stereo per disk; 512 minutes mono; 44.1kHz, 16-bit standard sampling; full-screen editing support software for IBM, Macintosh.

**Evertz Microsystems** Circle (740) Model 7000RCT: audio for video chase synchronizer; time code driven; reads time code from two transports, maintains a predetermined time relationship between them.

7100 emulator: audio transport interface; integrates audio deck into video suite without extra VTRs and external synchronizers; same transport interface, control as 7000RCT.

**Fidelipac** Circle (746) CTR-30 series: production models of 3deck audio cart player; bottom deck records; dual LED bar graph VU level indicators; decks individually removable; head bridge assembly with precision reference surfaces; repeatable 4-point cartridge holddown.

For-A of America Circle (751) Sirius-100 enhancements: digital audio memory; 16-bit sampling; auto sequencer for playback; editor; capacity for 1,000 minutes of eight simultaneous audio channels, eight hard disk drives and eight simultaneous operating remotes.

See ad on page 111

Image Video Circle (800) AES-1000: digital audio editing system; 48kHz sampling to 16-bit accuracy; stores image of digitized analog input; real time edit and output; storage capacity of hard disk is 30 minutes.

#### International Tapetronics/3M

Circle (811)

Omega upgrade: high-speed cue version of cartridge machine.

HCDA-3000: digital audio recorder: tapebased cartridge; 44.1kHz, 48kHz sampling to 16-bit; 20 minutes per cartridge without companding; auto sample rate detection at playback.

Lexicon Circle (855)

Opus audio: complete digital production system; random access to material on hard disk memory; recording, overdubs, nondestructive edits, time alignment, mix, pan, signal processing, all in digital domain.

Merlin Engineering Circle (883) ME-358: audio editor kit, fits space on AU-21 board frame; upgrades VO-5850 to BVU-800 audio system.

Microprobe Electronics/MEI Circle (887) Digisound: random access audio storage; for automation, live assist, recording studios; CRT shows current library on command; hard disk memory for 65 minute mono; expandable with additional Winchester drives; aux keyboard and CRT monitors optional.

Mitsubishi International Circle (894) Series X-86: 2-channel digital audio recorder; fixed head PD format; 44.1kHz, 48kHz sampling to 16-bits, 20-bit possible; SMPTE/EBU time code available for compatibility with video equipment; 4-memory autolocator; variable pitch  $\pm 10\%$ .

X-400 recorder: 1/2" 16-channel digital audio deck; PD format; RS-422, RS-232C control; BCD code output; locks to 59.94Hz for use with video; time code generator; auto punch-in/out; 44.1kHz, 48kHz sampling to

XE-2 editor: digital-digital editing; selective crossfade times; autolocation with SMPTE time code; full screen edit data display.

New England Digital Circle (923) Synclavier Direct-to-Disk: hard disk recording system; 4-16 digital audio tracks sampled at rates to 100kHz; SMPTE-based editing syncs to pictures in post produc-

See ad on page 43

Otari Circle (939) AF-200: digital audio recorder; 33kHz or 44.1kHz sampling to 16-bit PCM; 33M/disk, expandable; ramdom access to 999 files; 98

program sequence capability; simultaneous on-air output; RS-232C, optional remote control.

TC-50 processor: center-track time code accessory; records, reproduces time code, demodulates FM pilot signal; for 5050-BII, 5050 MkIII-2 or other 4-head position recorders with TC head in 3rd position.

Software editing system. See ad on page 15

#### Pacific Recorders/Engineering

Circle (940)

MICROMAX: stereo cart recorder with MAXTRAX 1/2-track format; higher tape output with less tape noise; optional ¼-track head; dc servo capstan; phase compensation; CMOS logic; replay lockout.

Sony Pro Audio Circle (1151) PCM-3402 recorder: 2-channel, ¼" digital; DASH-S, 7.5ips or DASH-M, 15ips; electronic editing within 1ms aided with 12s RAM storage; time code, control, reference tracks; 44.1kHz, 48kHz sampling to 16-bit; ±12.5% speed variation.

See ad on page 24-25, 98-99

Soundcraft Electronics Circle (1027) Saturn multitrack: digital-controlled analog recorder; µP total remote console commands audio alignments, record functions, tape motion, autolocator; store, recall 32keystroke complex sequences; bi-directional high-torque motors; dc-capstan servo, auto tension error sensing.

#### Soundmaster International Circle (1028)

SMART Sync: varispeed machine synchronizer; interlocks transports at non-standard speeds.

SYNCHRO: programmable machine synchronizer; edit system component with IBM PC/compatible software; machine-mounted interfaces for universal cabling; multi-tasking, expands to 16 plus transports.

#### Southern Broadcasting

Systems Ltd Circle (1182)

DAMS system: digital audio mass storage emulates four stereo cart decks; two users may access the system simultaneously; four selections can be preloaded for sequential auto playback; RS-422 communications; storage to 388 minutes, full bandwidth stereo.

ADM-1065: meter/monitor facility with 13line selector, precision PPM meters, 60W/ channel power amp.

#### Studer Revox America Circle (1045)

D820X recorder: PDM digital audio format; integral A/D, D/A converters; bargraph meters; compatible with DASH.

A807 audio recorder: reel-type on die-cast chassis; 2 ac 3-switching spooling, brushless de capstan motors; tape locator, loop play, backspace, thumbwheel shuttle control: Dolby HX Pro; three VU meters with peak LED.

. A820 audio recorder: 24-track transport converts for 14" diameter 1" or 2" tape; 50ft/s spooling speeds; Dolby SR; 3-speed with reverse; digital control with auto alignment; two tape format memories; 8-, 16- or 24-track headblocks.

See ad on page 34-35

#### Circle (1058) **TASCAM**

122mkII cassette deck: 3-head audio system; TEAC cobalt amorphous heads; integral Dolby HX Pro, B, C; FG servo 3-motor drive, hysteresis tension servo; pitch control  $\pm 12\%$ ; balanced XLR and unbalanced RCA jacks in and out.

ES-50 synchronizer: flexible, fast lockup for audio, video tape transports; SMPTE time code with subframe accuracy, offset of 0.01 frame steps based on time code or vertical sync; digital servo accuracy ±50 μs.

ATR-80/24 recorder: 24-track, 2" format; seamless, noiseless punch in/out, contourless sync, repro heads; 14" reel, fast wind to 380ips; samarium cobalt reel and PLL capstan motors.

See ad on page 45

#### Circle (1073) **Telex Communications** 6120-XLP: audio tape duplicator; operates at 8:1 speed ratio; 50Hz-13kHz response; low distortion, crosstalk; XL-Life head for longer life, high efficiency, reduced oxide

build-up, maintenance.

See ad on page 87, 96

#### Audio sources, monitoring:

# **UPGRADE YOUR** ENG SYSTEM WITH MII



#### If you use 1/2", 3/4" or any combination, switch to MII and get high performance and overall cost reductions.

The MII Broadcast System is designed to enhance your ENG operations. With product like the AU-400 Camera Recorder that offers a combination of performance and capabilities never before available on 1/2

Like multi-generation capability, playback through the view-finder, 4-channel audio, on-board time code generator/reader with selectable user bits and over 20 minutes of recording time on a compatible compact cassette. Even 90 minutes of operation with the MII Field Recorder, Field Editing and Studio VTR's. Plus performance of such high quality it can be used as an alternative to 1" C.

And with MII you have low maintenance and training costs. Tape consumption is dramatically reduced. Units are small and lightweight. Cassettes and parts inventory are interchangeable. And MII equipment is 100 percent compatible, so you can interface MII with your present system.

What's more, product is available now.

Find out how you can improve your production quality and cut your overall

costs with the Panasonic MII Broadcast System.

For more information call (201) 348-7671.



Circle (58) on Reply Card



One, two, three o'clock, four o'clock log. The Dictaphone 5600 Veritrac® logger lets you log . . . log . . . log around the clock.

It's a complete broadcast recording retrieval system that lets your radio station keep its entire broadcast day on the record. In one dependable unit you get around-the-clock verification that you're running your advertisers' spots on schedule and meeting all your FCC requirements. Should you require proof, just play back your log around the clock. And it's all there on tape.

The 5600 Veritrac logger. A classic from Dictaphone.

For more information, fill in the coupon, or call toll-free: QBE-67 1-800-342-8439 Mail to: Dictaphone Corporation, 120 Old Post Road, Rye, NY 10580-0648	
Name	
Title	Phone
Company_	
Address	
City	State Zip
DICTAPHONE® and Veritrac® are registered trade- marks of Dictaphone Corporation, Rye, N.Y. ©1987 Dictaphone Corporation	



A Pitney Bowes Company Circle (59) on Reply Card

- microphones, wireless
- remote pickup equipment
- phono, CD equipment
- intercoms, headphones, headsets

#### **AEA/Audio Engineering Associates** Circle (1177)

MS-38 matrix: dual mode MS and LR line level active matrix.

MS-380 preamp/matrix: dual channel; provides both MS and LR modes for stereo.

AKG Acoustics Circle (515)

C-522 ENG mic: dual cardioid condenser capsules oriented with off-axis angle of  $\pm 45^{\circ}$  for 1-hand XY stereo;  $600\Omega$  balanced, unbalanced per channel; integral battery or phantom power; 2dB max. sensitivity variation between channels.

Model D-112: large diaphragm broadcast microphone.

Model Q-15: communications headset with monitor.

Model C-410: vocal headset, no monitor.

See ad on page 165

Allied Broadcast Equipment Circle (521) Finial Technology phono: laser pickup for standard LP playback.

Media Touch 2000: CD multiplay system; touch-sensitive color CRT, Audio-Metrics 100 CD units; IBM PC/compatible RS-232 interface.

Audio-Technica US Circle (567) AT857AML/AT857QML: unidirectional condenser mics; 19" gooseneck assembly for podium use; -QML quick-mounts to surface-mount XLRF connector; -AML plugs to accompanying power module; both accept 9-52Vdc phantom power.

See ad on page 120-121

Beyer Dynamic Circle (589) DT-770/-990: studio, EFP monitoring headphones.

MC736-PV/737-PV: short, long shotgun microphones, condenser designs; 12-48V phantom power.

MCE-10: miniature cardioid condenser microphone.

MCE-80: cardioid condenser microphone. M-700: cardioid dynamic microphone.

MPC-40: acoustical boundary layer electret condenser mic; 2¾" diameter; phase balancing of direct and reflected sound waves.

MC-740: double membrane condenser element; switch selected polar patterns; withstands SPLs to 144dB without distortion.

DT-108/109: single and double sided headphones in gray or black with high output;

noise cancelling element.

CV-720PV: condenser mic capsule, power supply; 12-48V phantom power supply; 10dB attenuator; 12dB/octave LF filter eliminates boom noise, interference,

MSB48 N(C): belt-pack condenser power supply; provides 12-48Vdc power for phantom-powered microphones.

See ad on page 150

Broadcast Automation/BAI Circle (599) Audio-Technica AT-802/-813: microphones.

BAI-EC monitor: speaker, cue amplifier.

Broadcast Supply West Circle (606) TP500: Radix phono preamplifier.

ProBase-III: isolation unit for Technics turntables.

See ad on page 152

Bryston Limited Circle (609)

2B-LP-DAC amplifier: audio power amplifiers with digital gain control; XLR and ½" TPS balanced inputs; by Studio Consultants

Model 6B: audio power amplifier; operates at 500W/2Ω or 800W/1Ω; from Studio Consultants; XLR balanced inputs.

Cetec Vega Circle (634)

R-33 Pro Plus: wireless mic receiver; miniature, portable.

T-86 Pro Plus: hand-held wireless mic transmitter; omnidirectional characteristics, for interview work.

Q-Plus: wireless intercom; single-package wireless remote units.

XRS-15: miniature lavalier mic: electret type.

Reporter system: portable wireless mic; for budget-minded users.

M-117B: antenna multicoupler; improves IMD performance of wireless mic systems.

Clear Com Intercoms Circle (645) 500-series belt packs: intercom systems using digital logic control of all audio and signaling switching; 501, single channel; 502, 2-channel, selectable listen; 522, 2channel, dual listen.

Station-ISO system: establishes private communications between selected stations with push-button control; ISO-4000 central control unit; ICP-4 rack-mount 4-button control panel; ISO-4 plug-in module for MS-808 mainframe.

WTR-1/WBS-6 intercom: for six beltpack remotes; communicate in full duplex with one another and wired system; modular base unit is field expandable; beltpacks include transmitter, receiver.

**Crown International** Circle (678) GLM 100-D: lavalier omnidirectional con-

denser microphone. GLM 200-D: lavalier omnidirectional condenser microphone.

GLM 100ENG: miniature, omnidirectinal electret condenser microphone; phantom or battery powered.

See ad on page 66-67

Denon America Circle (1187) DN-950F system: CD Cart Player, emulates the audio cart system; CD housed in plastic cart for protection; shutter opens when placed in player; deck includes track set knob, search, standby-cue, play buttons;

Gotham Audio Circle (770) Neumann RSM-190: mic, for sports, ENG; stereo condenser shotgun type.

remote control.

**HM Electronics** Circle (788)

FR200: field pack receiver case; houses four HME RX752 wireless mic flatpac receivers; contains electronics for AD-10A diversity antenna, requires only three AN-10 dipoles; internal battery for 12 hour operation or ac adapter.

TX-555: hand-held wireless mic.

HM58: unidirectional dynamic mic, with mic mute switch.

RM77: unidirectional reverb electret mic; switch selects mute to echo modes.

See ad on page 157

#### HoweTech Circle (793)

HDP-1000: stereo headphone amp; two  $200\Omega$  headphone outputs; two separate headphone amps; separate volume controls; switched 6-signal matrix.

See ad on page 175

#### Lectrosonics Circle (850)

Pro-185: M-185 wireless microphone; R-185D diversity receiver; single, multichannel systems available.

Wireless PA: portable systems; audio monitors; for set-directors, lip-sync playback.

#### McCurdy Radio Industries Circle (878) CS-9400 Plus: digital intercom; maximum

matrix 640x640; configurations saved to disk; instant retrieval.

CS-9500: digital intercom; single-frame 50x50 matrix.

See ad on page 84

#### Media General Broadcast Circle (882) RAD formats: Digital Director production tracks on CD, 8mm cassette, compatible with Systemation automation systems.

#### Merlin Engineering Circle (883) ME-158S: stereo audio monitor; 3-input, balanced XLR connectors; 4" woofer, acoustic-suspension soft dome tweeter; inputs 1, 2 summed for stereo phase check; 1/2-rack package.

#### **Nady Systems** Circle (911) 501-VR wireless: VHF mic system; for ENG, EFP; 120dB dynamic range; dual conversion receiver; 100dB image, spurious rejection; -VR, receiver; -HT, hand-held mic, transmitter; -LT, transmitter for lavalier mic, includes phantom power; 170-216MHz service.

#### **PESA Electronica** Circle (953) SIM-4000 intercom: µP-based system, constructed of smart terminals with matrix

See ad on page 198

#### **R-Columbia Products** Circle (972) Model-52/700: ultra-light replacement for carbon mic headphones for TV camera;

phantom-power amp, noise-cancelling condenser mic; standard PJ-051 plug.

Series-900: special purpose headsets; can be worn with various helmet types; 8 oz with attached mic boom; flat response from 100Hz-16kHz;  $8\Omega$  or  $600\Omega$ .

TR-50/B: wireless-to-wired base station interface; full or partial duplex between producer, director, camera, lighting, sound operators on hard-wired system.

Model 6058P/T: pulse and tone type dialing telephone; hands-free for ENG/IFB applications; operates with modular telephone jack; clips to belt; uses UL-85/M, ULH-85/ M, ULH-700/M headphone/mics.

#### **RTS Systems** Circle (998)

MSA325: modular loudspeaker; fits 19' rack, 1RU high, 1/2-rack width; rated 10W; for RTS 810 master station or other monitor

Model 927: reference tone generator;

# STANDARDIZE YOUR EFP SYSTEM WITH MII



#### If you use 1/2", 1" or any combination, switch to MII and get high performance and overall cost reductions.

The MII Broadcast System was designed to enhance your EFP operations. With product like the AU-500 Field Recorder that offers a combination of performance and capabilities never before available on 1/2".

Like over 90 minutes of recording time even in the field, multi-generation capability, field color playback, 4-channel audio, on-board time code generator/reader with selectable user bits and TBC connection. The Field Recorder also accepts compact cassettes from the MII Camera Recorder. Plus MII's performance is of such high quality it can be used as an alternative

And with MII you have low maintenance and training costs. Tape consumption is dramatically reduced. Units are small and lightweight. Cassettes and parts inventory are interchangeable. And MII equipment is 100 percent compatible, so you can interface MII with your present system.

What's more, product is available now.

Find out how you can improve your production quality and cut your overall costs with the Panasonic MII

Broadcast System.

For more information call (201) 348-7671.



# The Two Sides Of The Jem-Fab Group:

#### **ENGINEERING**



The Franklyn R. Beemish & Co.'s staff is experienced in consultation,

design and engineering for the foremost companies in the video post & production, broadcasting and motion picture and recording industries. Our staff is uniquely qualified to create a facility that will meet your demanding requirements. We analyze all phases of your business-budget, client needs, operational requirements, space considerations, growth potential—and design a suite or entire facility for you.

#### CONSTRUCTION



The Jem-Fab Corporation has the necessary in-house facilities and personnel to build,

install and test your turn-key facility. Our custom manufactured equipment enables your company to operate to its maximum potential and realize its greatest profits

Whether the Jem-Fab Group designs, constructs or retrofits your studio, there are two things you can count on: A) our uncompromising commitment to quality, and B) our dedication to service for our clients in every aspect of our business.

Jem-Fab Group

Franklyn R. Beemish & Co.

Engineering for the Video, Motion Picture and Recording Industries

Jem-Fab Corporation

"The Electronics Construction Company

574 Sunrise Hwy. • Baldwin, N.Y. 11510 (516) 867-8510 • (516) 867-8511

source for discrete tones on master or duplication tapes; white/pink noise colorations; noise reduction tones; stereo mode, channel ID available; for testing any audio

Model 2524: 8x1 summing amplifier; 16input/2-output, active, balanced; subsystem component for series 2500 amplifier system.

See ad on page 166

Circle (1179) **Russco Electronics** CD100: CD adapter, amplifier; 2-channel impedance converter; RCA inputs;  $600\Omega$ balanced outputs to +20dBm.

**Samson Products** Circle (1000) Broadcast STD: wireless microphone; 10channel PLL tuning of transmitters and receivers; integral dbx Type I or II NRS; 115dB dynamic range; true diversity receivers; BR-3 receivers; BH-3 handheld, BT-3 beltpack transmitters.

Sanken Microphone Circle (1180) CMS-7 microphone: portable stereo condenser type; controllable stereo image width; push-pull capsule design; 108dB dynamic range; 50Hz-20kHz; titanium membrane diaphragm; for  $600\Omega$  load: CU-41 microphone: unidirectional double condenser; for digital recording.

CU-31/CU-32: unidirectional condenser mics for high pressure sound sources.

Circle (1007) Sennheiser Electric RS-2012 Six Pack: portable wireless system; case contains six SK2012 VHF body-pac transmitters, houses six EK2012 receivers with common power supply, antenna diplexer; operate as multichannel receiver for complex wireless productions.

Circle (1015) Shure Brothers BC-series: phono cartridges; BC-70 spherical, -80/-90 elliptical styli; rugged design for broadcast; 1-1.5g tracking force on ellip-

tical, 2.5-3.5g for spherical; 20dB separa-

tion at 1kHz.

SM-89 shotgun: condenser mic; Accu-Port interference tube reduces coloration from off-axis sources; phantom voltage range 11-52V; foam windscreen; carrying case.

Smart Mic: automatic mic system; AMS22 low-profile; AMS24 gooseneck mount, AMS26 probe/stand, AMS28 lavalier mic; AMS8000 mixer with control circuitry.

W10BT/W20R/W25DR: 150-216MHz wireless mic/receiver systems; 50mW RF power; 54F3 ± 12kHz modulation, internal compressor; simple and Diversiphase diversity receivers; dc operation.

See ad on page 42

Sony Pro Audio Circle (1151) ECM-672 mic: electret shotgun camera type; super-cardioid, uni-directional; lowcut filter reduces ambient, wind, vibration noise; 50Hz-16kHz; 72dB SNR; maximum 114dB sound pressure input.

See ad on page 24-25, 98-99

**Stanton Magnetics** Circle (1035) Dynaphase 30M/SR: disco headphones; 20Hz-22kHz; 3.8oz less cord, plug; 0.25W RMS power; 110dB SPL at 0.2V input with 1/4% distortion.

SlipMat: turntable cover for disco applica-

35m/HB: headphones.

Studer Revox America Circle (1045) A727 pro CD player: 16-bit resolution, oversampling, digital filtering, dual D/A conversion, adaptive error correction; cue-tomusic feature; display of elapsed, remaining times for track or entire disc.

See ad on page 34-35

Studio Technologies Circle (1046) Mic-PreEminence: dedicated 2-channel mic preamp; minimize signal flow through a console during original recording and over-dubbing; transformerless; switchable phantom power.

**Swintek Enterprises** Circle (1048) SL-170 SoundLink: VHF wireless communications; receiver provides variable audio output for camcorder, mounts on portable

camera or worn on body; db-S audio processing; operates above 170MHz. MK-20-OD/CC-s: radio intercom; compati-

ble with RTS, Clear-Com hardwired intercom systems.

MKQDC-A: low cost video camera radio

MK21HiFi: switching diversity receiver

**TASCAM** Circle (1058) CD-501 player: broadcast CD system; balanced XLR connectors; remote fader start; fast search; direct access to 99 tracks; track skip to next selection up or down disc; repeat; ZD zero distortion circuit; 3-beam

laser; 88.2kHz double oversampling.

See ad on page 45

Circle (1073) Telex Communications PH-24 headset: for studio announcing, sportscasting; electret mic; custom polar patterns; balanced audio output; mic switches from battery to phantom power.

PH-91/PH-92 headphones: binaural,  $600\Omega$ and  $2000\Omega$  impedance.

PH-81/PH-85 headsets: camera operator units; carbon mic, dual-sided binaural configurations.

LM-300 mic: unidirectional lapel-pin mic; cardioid pattern (WLM-60), PS-10 in-line phantom power supply; full natural sound with control of background noise, feedback.

FMR-4 receiver: 4-channel, diversity system for 165-216MHz; operates on any one of four fixed frequencies; two 5%-wave antennas with Pos-i-Phase for minimum SNR, phase related problems.

WT-400 mic transmitter: 2-channel, selectable transmitter; used with WLM-200 or equivalent.

See ad on page 87, 96

#### Video Products Batteries, chargers, lighting, grip equipment

Alexander Mfg Circle (518) Double Buckle belt: polypropylene battery containers with leather exterior; adjustable for fit; shoulder strap.

Anton/Bauer Circle (542)

Battery Mount: compatible with existing cameras, batteries, chargers; 10A output for portable camera lights; 6-pin connector with gold-plated low-Z power pins; hardened cam action latch.

Lifesaver MP-8: 8-channel charger, µP control for 12-14V Anton/Bauer, ProPac90 and BP-90 VTR batteries; three independent charge systems; equalizing; red, green LED status indicators; 24-LCD data display about batteries.

Mobile Fast Charger: powered from vehicle with 12V negative ground; charges 12-14.4V 4AH batteries in one hour; system disabled if vehicle battery drops below 10.5Vdc.

#### Circle (550)

Arri Fresnels: rugged design lighting instruments; 300W, 650W, 1kW, 2kW and 5kW; optimized optics for greatest light output; improved cooling; all manual operation; 1kW, 2kW and 5kW also available as pole-operated.

#### Bardwell-McAlister Circle (898)

Heavy-duty stage plugs

KEG retrofit: for 1kW Baby KEG light; new lamp carrier and lens; wider flood-to-spot

Barndoor: 8-leaf unit for 1kW Baby light. Hydralift stand: for heavy lighting instru-

C-type stand: grip heads.

#### **Belden Communications Circle (584)** Lee filter materials:

- · Tough Spun flame resistant light diffusors, five grades.
- · White diffusion, two grades.
- · Hampshire Frost, light frost effect.
- · Lee Scrim perforated filter.
- · Silver reflector, two grades.
- · Soft gold reflector.
- · Additional colors for standard line of light coloring, effects filters.

#### Cine 60 **Circle (641)**

Hitch-Hiker charger: master, overnight system; for 4AH, 6-30V Nicad batteries; includes dememorizing, reconditioning,

Hitch-Hiking dememorizer: three switchselected preset discharge cut-off points; 3digit run time display, LED status

Power-Miser belt: battery power belt; simultaneously delivers 13.2V and 14.4V 14AH for operation of light and Betacam camera or recorder.

Wun cable: single cable interconnects a camera and low voltage light to one battery; in-line switch selector for one of three voltage combinations.

#### Cinemills **Circle (643)**

DAYMAX lamps: 12kW rugged rental house HMI lamp; from ILC Technology


#### Comprehensive Video Supply

Circle (656)

Softouch lighting: softlight fixtures; indirect light for broad illumination without harsh shadows or hot spots; easily relamped; one to four lamps for 500W to 8kW.

Dedo Weigert Film GmbH Circle (694) Dedolight: small lighting instrument; 12V halogen lamp in 20W, 50W, 100W ratings: lens optical system replaces Fresnel for more efficient, smooth field of light

# SUBSTITUTE YOUR STUDIO VTR'S WITH MII



#### If you use 1", switch to MII and get high performance and overall cost reductions.

The MII Broadcast System was designed to enhance your studio production. With product like the MII AU-650 Studio VTR that offers a combination of performance and capabilities never before available on 1/2".

Like over 90 minutes of recording time, multi-generation capability, onboard TBC and time code generator/reader with selectable user bits, editing functions, variable speed playback including slow and still, Dolby\*-C noise reduction, and 4-channel audio. The Studio VTR also accepts compact cassettes from the MII Camera Recorder. Plus MII's performance is of such high quality it can be used as an alternative to 1" C.

And with MII you have low maintenance and training costs. Tape consumption is dramatically reduced. Units are small and lightweight. Cassettes and parts inventory are interchangeable. And MII equipment is 100 percent compatible, so you can interface MII with your present system.


What's more, product is available now.

Find out how you can improve your production quality and cut your overall costs with the Panasonic MII Broadcast System.

For more information call (201) 348-7671.

Panasonic **Broadcast Systems** 

\*Dolby is a trademark of Dolby Laboratories, Inc.





Rock and Roll or Rock of Ages—the pulpit or the Palladium... Whether you need a dynamic handheld for the stage or a miniature lapel mike for your church, Telex has an affordable single antenna wireless mike system that will fit your needs. Telex FMR-50 systems have most of the high performance features of the more expensive top-of-the-line wireless microphones and provide a much clearer, stronger and better-sounding signal than competitive units. All-important dynamic range is greatly enhanced because of the system's unique COMPANDER circuit. A special circuit

at the transmitter takes the full dynamic range of the audio, compresses it to RF transmission limits, then restores it to its full strength at the receiver. The result is a full dynamic range with greatly improved signal-to-noise ratio.

Because it operates on high band VHF frequencies there is no danger of picking up interference from low band channels such as CB, cordless telephones, garage door openers and electric toys. And, Telex offers a FREE computerized service to assure the selection of an interference-free frequency based on known channel allocations in each operating area.

To read more about why this improved technology transmits a high quality signal over longer distances, write to: Telex Communications, Inc., 9600 Aldrich Ave. So., Minneapolis, MN 55420.



TELEX COMMUNICATIONS, INC.

9600 Aldrich Ave. So., Minneapolis, MN 55420 U.S.A., Telephone: 612-887-5550

Desisti Lighting/Desmar **Circle (699)** 

Piccolo 370-series: lightweight Fresnel instruments; 2kW, 5kW, 10kW ratings; pole, manual operation; for studio, location.

Giotto cyclorama lighting system.

Telestage studio rigging system.

Mini-Pantograph: 30-lb maximum, for studio rigging.

Monitor hangers: motorized, for video monitors in studio.

HMI electronic ballast fixtures. Venture stage, studio lamps.

#### Frezzolini Electronics Circle (755) PowerUPS series:

- UP-14R: slim-line camera uninterruptible power system for mounting on the camera with remote cable activation.
- · UP-14P: like UP-14R, but with an on-unit activation control.

Frezzi-Max: FNP-1HC NiCad batteries for Betacam; 12V, 1.8AH.

Frezzi-Max FTC-1NP: µP-controlled chargers; lightweight design.

FMP-C2A: dual, simultaneous 2-channel fast charger system.

FBP-90P: premium-grade direct replacement battery for BP-90; fully protected, unfused.

Mini-Fill light: 2"x41/2" size; multimirror design; for 12-14.4Vdc, 30Vdc; mounts on camera, pistol grip, lightstand.

See ad on page 88

General Electric/Lighting Circle (762) GEMI-series: multivapor TV, stage lamps; from 200W to 2.5kW; 5600°K color temperature; compact arc length; cool seal design; fit standard fixtures.

**G&M Power Products** Circle (759) GM140B: on-board battery pack; furnished with Anton-Bauer mounting plates, solid metal case; pack charger optional

GM12BP: replacement battery; BP-90, 4AH; hard case with Sony connector, pull strap; BP holder available for on-board use with 12V cameras.

**Great American Market Circle (775)** LineLite: flexible, self-extinguishing, fireretardant colored PVC tubing; glows in color when exposed to UV-light source; easily shaped into patterns.

ColorWiz color changer: self-contained, fits gel frame holder; gel-string of desired materials taped together may have 11 sections for 6"-8" fixtures; 0-10Vdc control for speed.

**Hoffend & Sons** Circle (789) OMNI winch: motorized batten for ceiling mounting; no grid counterweight or loading

galleries.

Circle (830) **Keylite PSI** Crossovers: modular, 3-ft section cable protectors; 4- or 5-slot versions fit over cables, avoiding foot or vehicular traffic wear on cable jackets, wiring,

Circle (851) Lee Colortran MICROPRO: ENG, location and lighting equipment with 6 and 8-lamp instruments. ReporterLight: hand-held, stand-mounted light instrument; interchangeable optical systems for beam angle, light output con-

Baby Fresnel: 2kW (6"), 5kW (12") ratings; steel-spun lens door, hinged access; acces-Continued on page 100





# THE FURTHER WE GO, THE FURTHER YOU GO.

At Thomson-CSF we've been pioneers in developing the use of high-power tetrodes in transmitters for more than 70 years.

Over the years we've stayed ahead with such developments as Pyrobloc® grids and the Hypervapotron® cooling system.

We offer: A complete line of tubes for radio broadcasting applications from FM to

the most powerful SW and LW transmitters – the quality of our 500-600 kW tubes has been amply demonstrated in 15 years of service in over forty transmitters worldwide.



A complete line of power grid tubes and their associated cavities for UHF/VHF TV transmitters. Thanks to their efficiency, reliability and tight tolerances, systems makers can offer their customers substantially more cost-effective products.









A complete line of klystrons and TWTs for ground stations and space TWTs for direct broadcasting satellites (DBS) designed to last for at least a decade.

And we also produce high-resolution image pick-up tubes and devices (CCDs), and high-luminosity CRTs for top range professional applications.

In radio and television, telecommunications, military and civil aviation, as well as in a wide range of scientific and medical applications, Thomson-CSF know-how gets your systems moving. Fast.

The world's most powerful tubes for radio and TV broadcasting.

Circle (64) on Reply Card



THOMSON ELECTRON TUBES AND DEVICES CORPORATION 550 Mount Pleasant Avenue P.O. Box 6500 DOVER, NEW JERSEY 07801. Tel.: (201) 328-1400. TWX: 710987 7901.

Belgique : BRUXELLES Tel (32-2) 648 64 85 Tx 23 113 THBXL B

Italia : ROMA Tel (39 6) 639 02 48 Brazil: SAO PAULO Tel (55 11) 542 47 22 Tx (011) 24 226 TCSF BR

Japan: TOKYO Tel (813) 264 63 46 Tx 2 324 241 THCSF J Canada: MONTREAL QUEBEC Tel (1514) 288 4148 Tx 5560 248 TESAFI MTL

Sverige: TYRESÖ Tel. (46-8) 742 0210 Deutschland: MUNCHEN Tel: (49.89) 78.79.0 Tel: 522.036.035.0

Tel (44 256) 29 155 Tx 858 865 TESAFI G

United-Kingdom: BASINGSTOKE

España: MADIRIO Tel (341) 405 1615 Tx 46 033 TCCE E

Fel (1 201) 329 1400 TWX 710987 7901 France: 80ULOGNE BILLANCOURT Tel: (33.1): 46.04.81.75


# Gotcha.

If the price doesn't grab you the features will. But first, let's talk price.

The new Sony BVH-3000 costs about a third less than its predecessor, the BVH-2000. So now you can get true one-inch quality

without breaking the bank.

One of the ways we did it was by using Sony-developed LSIs. A breakthrough that not only cuts the number of parts but helps make




Like a revolutionary air threading system that automatically takes the @#!\$#!! out of tape handling. An easy to use color framer. And a built-in TBC with a choice of two low-cost, high-performance processor boards.



Of course there's more, but the big news is that you pay less. For the full story, get a hold of your Sony Broadcast representative. Or call Sony at (201) 833-5231. **SONY** 111011011151 A

Circle (65) on Reply Card



Continued from page 96

sory mounting clips; T-handle focus adjustment requires one turn for full travel from spot to flood.

12kW flicker-free: ballast and 12kW HMI light without flicker, regardless of film camera speed and shutter angle.

IDS: intelligent modular dimming system; may control 54-module dimmer rack of 108 2.5kW, 5kW or 10kW dimmers; diagnostic and mimic information displayed on optional VDU.

Scene Master 60: array of 60 controllers may handle channels or submasters; crossfaders, effects fader, grand master fader adjust intensity levels; control keypad enters commands and data for memory operation; system status shown on amber or color CRT.

**Lighting Methods** Circle (856) Series L-86: dimmer racks for fixed, portable applications; portable units on wheels with LMI digital protocol; 1.2kW, 2.4kW, 6kW, 12kW rated dimmers.

Lowel Light Circle (860) ViP system: 3-instrument kit; V-light, 55W halogen; i-light, 12V, 55W-100W halogen lamp, hand-held for fill, highlight; Prolight, 100-250W, 12V-120V; interchangeable reflectors, barndoors, parts. LightArray: 6-lamp fluorescent fixture; 4foot tubes, boom, ballast, barndoors. stand; with fluorescents for fill, modeling illumination.

LTM of America Circle (862)

Mark-III SoftLights: 575W, 1.2kW HMI type; operate horizontally or vertically; more efficient than Mark II line.

SunGun: 270W HMI light; battery powered. Multipar lights: 4-, 6-, 8-lamp instruments; 200W HMI BriteBeam lamps; operate from household outlet; lamps can be used in pairs; individually rotatable lens for focus, variable beam patterns.

Mic Poles: carbon fiber construction; five sizes range from 15"-3'7" to 5'2"-16'7"; 4'8" extender makes largest 21' long. HMI Ballast: 19" 6kW.

Ballast: 12kW.

Matthews Studio Equipment Circle (874) Griptruk: grip department on wheels; telescoping side mounts for flags, reflectors, ladders, C-stands; 14" pneumatic tires. Kit Stands: additions to equipment, lighting stand series

Floppy Flag: 48"x48" conventional flag material with second layer of duvetyne attached, held on with Velcro.

See ad on page 127

Maxell of America Circle (876) NiCad batteries: replacement batteries for camera, VCR, other dc-operated products.

See ad on page 81

Mole-Richardson Circle (899) Type-5281: 8" junior mirrorless Redhead Solarspot; 2kW lamp; more airflow for cooler operation, increased lamp life. Mole Solar-ARC: 12kW Fresnel HMI light. Molelectronic: flicker-free, solid-state bal-

L.E. Nelson/Thorn EM1 Lighting Circle (919)

Type-DSF: 1.5kW scoop lamp. FGM/FGN/FGP lamps: 1kW PAR64 type; dichroic coated; 5200°K, 800-hour rated; spot, medium, wide flood designs.

Osram/Siemens Circle (938) HMI-270: studio light for video, film, still photography; modular and portable for ENG or location work; HMI-250W/SE lamp, daylight spectral distribution; 5600°K.

Paco Electronics USA Circle (941) KD120A dememorizer. NiCad charger with integral discharger; auto sense of 110-240Vac; 4-channel unit; dememorizer may be disabled.

KD240 charger: portable for four batteries; auto ac sensing 110-240Vac; trickle charge after complete quick charge; typical time for DP1240 battery, 21/2 hours.

KD11: portable quick charger; consecutively charges two or four batteries, switch selectable; 50mA trickle charge after 1.6A fast charge.

See ad on page 68

**PAG America** Circle (942) PAG-Lock series: expanded line of batteries, chargers, brackets, clips, cameramounted lights.

Circle (950)

DT1/DCR1: displays length of discharge time by battery discharge system; determines the charge and run-time capability of batteries; by Electronic Applications.

Perrott Engineering Labs Circle (952) PE-383 minicharger: overnight NiCad charging system; accepts all major 4AH, 12V, 13.2V, 14.4V on-board and BP-90 VTR batteries; 115/230Vac, 50/60Hz power; weighs 11/2 lbs.

Perrott 441: discharger/charger for 1-4 mix of NP-1, NP-1A batteries; precision discharge/charge process eliminates memory characteristic; <2hr discharge cycle, followed by overnight saturation charge.

Strand Lighting LiteScan: auto follow spot; pan/tilt 340°; µP control; iris, douser, focus control; interchangeable 32-color changers.

Task Master: 99-channel control for any number of fixtures; module for LiteScan functions; use alone or with Lightboard M series consoles; for pan, tilt, color, speed, iris, douser, gobo functions; 32 groups, 12 chases

PanScan ShowChangers: 340° pan, 220° tilt: remote color and movement control; 3-16 scrolling color changer; variable speed. DC-90: modular dimming system.

Teatronics Circle (1059) DPI-1212 dimmer: 12-channel, 1.2kW/channel; SCR-pair lighting circuit control. DPI-624 dimmer: 6-channel, 2.4kW/channel; SCR devices.

Genesis-660 dimmer: 6-channel system; 50A (6kW) channel capacity; SCR-pair modules withstand hot-patching. overloads, miswiring without functional damage; single- or 3-phase 120/240Vac.

Genesis-1224: 12-channel, 2.4kW/channel dimmer system; SCR-pair modules; 0-10Vdc control through AMX-192 analog multiplex control or standard 12-channel cable.

Producer II console: computer-aided lighting desk; 24-crossfade submasters; LEDs show bar graph X-, Y-, Grand Master-scene settings; 24, 36, 48 channel 2-scene configurations; 192-dimmer proportional patch; timed crossfades.

**TEKNO** Circle (1061) VU-1000: video head lighting instrument; locking accessories clamps for reflectors, barn-door systems; Galaxy-Box light boxes; by Balcar SA, France.

Telepak San Diego Circle (1066) Modular Power Pak: 12V, 5AH modular pack, gangable for multiple amp/hour capacity; lead-acid; dc coil extension; 800mA charger.

**Union Connector** Circle (1103) Power system: 400A at 120V/240V; electrical distribution service; rainproofed; for 48kW of incandescent, HMI lighting.

#### TV Cameras

Ampex AVSD Circle (533) CVC-5 camera: 3-chip CCD Betacam camera with dynamic contrast control.

See ad on page 39

BTS Broadcast TV Systems Circle (611) LDK-90 CCD camera: frame-transfer sensor; ENG design; mechanical shutter for high sensitivity, no lag, no burn, no comet-tail, no smear; EFP, ENG VTR interfaces.

KCB-590: 3-CCD camera for film-style shooting; spot measurement sets iris; Betacam-SP outputs for BCB-5 VCR.

KCM-125 camera: studio unit; computer control with auto functions to simplify lineup; RGB, CCVS, component signals; close tolerance picture geometry, convergence; dynamic lens error correction.

KCF-1 camera: ENG/EFP unit, weighs approximately 15 lbs; switchable knee for film-style picture contrasts to 250%; operates with BCN-21 VTR; remote control to 160 ft; base station, KA64 multicore cable extends distance to more than 1,800 ft for OB vehicle use.

See ad on page 59

Hitachi Denshi America Circle (787) SK-1200 HDTV camera: shading-free digital registration, < 0.025% error; dynamic registration compensation ROM for lens data; 1" DIS (diode-operation impregnated Saticon), 1,400TVL resolution; 5:3 aspect ratio, 2:1 interlace; 30MHz bandwidth.

SK-97D camera: ENG/EFP Computacam auto setup; 3/9 DG Plumbicon; μP control; auto or manual setup from camera head or remote base station; data files for auto, normal, lens, temperature, scene.

SK-970D camera: studio/OB chain; f/1.2 prism, 3-tube 3/3" LOC DG Plumbicon; 60dB SNR; auto setup as SK-97D, SK-110D, SK-120D; auto iris NAM circuit senses highest video among RGB channels; multicore or 10,000ft triax cable.

FP-C1 camera: 3-chip CCD, 280,000 pixel capability; auto, self-diagnostic functions, μP control; dual white balance memory; 56dB SNR NTSC; available in NTSC, PAL; RGB and encoded outputs.

FP-Z31A camera: auto set-up ENG system; 3" twist field, LOC, MS Saticon; 60dB SNR, 800TVL resolution; µP-control registration error correction; studio accessory kit; 15:1 zoom lens.

See ad on page 3



# WHY ARE MORE STATIONS BUYING TFT STL'S?

#### *HIGHER RELIABILITY*

We love to see the surprised expression on a seasoned ngineer's face when he looks inside our STL's:

"Where's all the complicated daisy-chained modules like ther STL's?"

Because TFT's patent pending STL design achieves high erformance with much fewer components (doing lots of very lever things), it also provides higher reliability too. Our low omponent count means a higher MTBE. Our extensive 9-Step Quality Control and lengthy, 144 hour burn-in is an addiional guarantee you're getting the most reliable STL's made.

We back this claim with a two year warranty.

#### *COMPREHENSIVE* SELECTION

We have the largest selection of highperformance aural STL systems. . ncluding the Model 8300 & 7700B Composites, discrete versions, the economical new 8600, exclusive IF repeaters and On-Channel boosters, and all the accessory gear you need for a complete, stateof-the-art, aural microwave system.

If we don't have it, you don't need it!

#### ON-CALL SUPPORT. 24 HOURS-A-DAY.

Behind all our STL's is a responsive support and service team you may never need—but it's nice to know the factory has technically knowledgable people to help you—24 hours a day, 7 days a week.

#### PERFORMANCE & FEATURES.

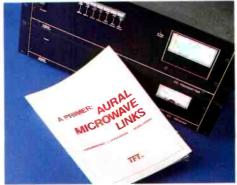
Our higher reliability, comprehensive selection and responsive support system is meaningless if our STL's didn't give you the performance you demand. Compare our spec's and features with our competitors'.

A TFT STL is equal or better—in every critical parameter,

at a very competitive price!

Contact us or your favorite TFT dealer now for full technical information including our free STL Engineering Guide,

A Primer: Aural Microwave Links



To make your own STL Path Analysis, ask for our free, 30 page Engineering Guide.



P.O. Box 58088 Santa Clara, California 95052-8088 **3** (408) 727-7272 TWX: 910-338-0584 © 1987 TFT, Inc. FAX: (408) 727-5942

Ikegami Electronics Circle (798) HL-379 CCD: ENG Unicam camera; compat-

ible with HL-95 accessories; auto iris for backlit scenes; external remote control with digital commands; 13W consumption; 650TVL H-/380TVL V-resolution; VBS, RGB, component outputs.

HL-479PC: EFP camera, suited for docking VCR, fiber, triax, multicore cable adapters; 3/4" tubes; 61dB SNR; improved corner resolution; full white shading; auto highlight compression, knee aperture correction.

HL-79IS low light camera: 1" SIT (silicon intensifier target) tubes; operates with HL-79 equipment; 58dB SNR; minimum sensitivity 2 lux, f/2.8, 0dB gain; registration 0.1%, 0.3%, 0.5%.

CCD-770 ENG camera: 3-chip design; 600% contrast range; shutter timing at 1/100s, 1/125s,  $\frac{1}{250}$ s,  $\frac{1}{500}$ s; registration 0.05% over entire picture; auto white/black balance, memory and level, iris, highlight compression. See ad on page 146-147, 169

JVC of America Circle (821) KY-20U: 3-CCD camera for ENG, M-II docking VCR or remote camera control; IQ encoding; RS-170A sync; 2H vertical contours; 56dB SNR; 2fc minimum lighting with +18dB gain; provision for stereo audio channels to associated VCR.

KY-80U camera: 3-tube PROCAM with LOC diode-gun M-S Plumbicons; 59dB SNR; adapters for docking M-II VCR, CCU or triaxial cable; auto-iris, -shift registration, -black, -white; viewfinder diagnostics.

KA-3 adapter: converts output of KY-950U and KY-320B cameras to Y/R-Y/B-Y or YIQ signals.

TK-S130U: TSL device camera; 460TVL CCTV applications.

TK-850/-860: CCD color cameras for CCTV:

operates from 24Vac, 12Vdc; -850 with Tl-U850U CCU, 12Vdc only.

RS-T900: triax adapter; extends reach of lightweight cameras to 4,920 feet from base station; separate producer, engineer intercoms; auto phase control.

KY-950B camera: PRO-CAM upgrade with three 3/3" LOC DG Plumbicons; 700TVL resolution; 59dB SNR; electronic rotation of R/B channels; improved registration; SMD technology circuitry; longer yokes for more accurate sweep.

TK-870 camera: color CCD system; applications include computer graphic scanning; picture databases; medical applications; separate RGB outputs.

See ad on page 19

**Landy Associates** Circle (840) Ikegami CCD camera.

NEC America/Broadcast Circle (918) SP-3A CCD: ENG camera; interline-frame transfer CCD devices with electronic shutter from  $\frac{1}{160}$  to  $\frac{1}{12000}$  speeds; NTSC, component, direct RGB compatible with all VTR/ VCR systems.

See ad on page 107

**PAG America** Circle (942) Nitecam: production models of low-light camera; IR laser source and image intensifier tube; sensitivity to 10-5 foot candles; looks like normal ENG unit; compatible

Panasonic Industrial Company

with standard VTRs.

Circle (945)

WV-D5000 camera: for studio or location; easy attachment to various optical instruments for scientific, technical, medical use; accessory kits for standard TV.

N3 NiteHawk: 3-Newvicon color camera for low-light applications; nearly burn-free tubes allow high contrast, 57dB SNR, 600TVL resolution in green; RF protective construction.

See ad on page 91, 93, 95

#### Sharp Electronics/Broadcast

Circle (1010)

XC-B20P camera: mixed-field Plumbicons: eliminates adapters for Betacam, M-II, other camera-to-VTR interfaces; viewfinder graphics show camera, lens, recorder status; auto white knee highlight compression.

XC-B10 camera: Saticon version of XC-B20P

XC-B10TRX: triax adapter for XC-B20P/-B10 cameras; transmits dc power, video, audio, control signals between camera, base station; over 1-mile separation with Belden 9232 triax or equivalent.

See ad on page 130-131

(Note: Sharp did not appear at NAB due to technicalities in space arrangements; BE feels they should be included in this listing for the sake of completeness.)

Sony Broadcast Products Circle (1023) BVP-350 camera. 3/3" MS Plumbicon; portable version of BVP-360 studio unit; f/1.2 optics; 2000 lux sensitivity at f/4.5; 60dB SNR; weight <13 lbs.

See ad on page 24-25, 98-99

Sony Professional Video Circle (1152) DCX-M3A camera: 3-tube 2/3" LOC DG MF Saticons; 58.5dB SNR; FET preamps; Continued on page 106



increase intelligibility, and give the total sound image a fresh, sparkling clarity. The BBE 402 and 802 Processors are ready to perform their aural "sleight of hand" the moment you insert them into your recording studio, live sound, or broadcast audio chain. Both units will dramatically improve the overall reproduction of program transients in any audio system.


The BBE processors achieve time-alignment of harmonic and fundamental frequencies that were present in the live performance but became re-shuffled in the often convoluted paths of recording, playback, and broadcast of audio.

To hear how BBE can work its magic for you, call us toll free at: 1-800-233-8346. (In California call 1-800-558-3963) or 1-714-897-6766. Or write us at:

**BBE** Barcus·Berry Electronics, Inc.

5500 Bolsa Ave., Suite 245, Huntington Beach, California 92649

Circle (67) on Reply Card



Hector Munoz,
Distribution Services
Manager

# "Our purpose is to keep you on the air.

Our extensive inventory of broadcast tubes, RF transistors and related components ensures delivery of the product to you on time—even if I have to run the package to the airport myself. Last year our company made over 7500 overnight deliveries, so we take emergencies seriously!"



\$30 Million Inventory—Over 90% Same Day Shipment



Technical knowledge to help you save time and money by choosing the right component.




PRODUCTS: Cathode Ray Tubes = Diodes = Klystrons = Monitor Tubes = Plumbicon® Tubes = Receiving Tubes = RF Ceramic Capacitors = RF Transistors = Saticons = Solid State Replacements = Transmitter/Power Tubes = Tube Sockets = Accessories = TV Linear Devices = Vacuum Capacitors = Vidicons = Vistacons MANUFACTURERS: Acrian = Amperex = Cetron = EEV = Eimac = GE = Hitachi = ITT = Jennings = Machlett = National = Philips = RCA = Raytheon = Thomson CSF = Varian = Westinghouse



*800-323-1770* 

# Richardson Electronics, Ltd.

Convenient Sales Offices: La Fox, IL = Woodland Hills, CA = Belmont, CA = Dallas, TX = Norwell, MA = Rockville Centre, NY = Brooklyn, NY = Winter Park, FL = Brampton, Ontario, Canada = Lincoln, England = Gennevilliers, France





- 15 MHz Bandwidth
  AC or DC (optional) operation
  Flat, Low Pass, Chroma, R-Y
- display modes

   Multiple display combinations for
- signal comparisons
- · Storage/recall of 4 user-programmed set-ups

#### VPH-360

- Generates SCH phase markers on any
- vectorscope Absolute SCH phase monitoring
- Normal/bypass modes
- Rack-mountable in optional DAT-1 or DAT-3 tray

- 140-channels (UHF/VHF/Cable)
   Frequency-synthesized varactor
- tuning

  MTS stereo or SAP audio outputs
- Stereo amplifier w/ext. speakers
- Unlimited favored channel programming
   Int. 3" speaker on front panel

#### TIMES SIX AND TIMES SIX PLUS

- Centralized control of system timing
- 6 adjustable black burst outputs
  6 horiz./subcarrier timing adjustments
- Stand-alone or gen lock operation
   Automatically compensates for cable length/equip. drift (TIMES SIX PLUS)



Continued from page 102

750TVL resolution; lens has macro focus; diagnostics; auto center, black/white balance, iris; integral character generator.

See ad on page 40-41

#### Thomson-CSF Video Equipment Circle (1083)

TTV-1630 camera: production model of compact camera; full auto setup; 3/3" optical format; light-weight for ENG, EFP.

TTV-1640 CCD: 3-chip camera design; large contrast range with white compression and knee optimized for CCD characteristics; µP control, status; optically compatible with existing lenses and with TTV1623/1624 cameras, accessories; 7.7 lbs with viewfinder; CA-83 module interface to TTV1530 CCU through RGB triax.

See ad on page 177

Toshiba America/OEM Div Circle (1093) CCD-ENG camera: prototype shown.

IK-M10B/IK-C20A cameras: microminiature 1/2"-CCD color systems; 200,000-pixel interline CCD chip; 4.2mm cable, control unit 1.5"x4"x6"; camera 3/3" diameter, 2" long.

#### Camera support products

- Camera control systems
- Pickup tubes, CCDs
- Pan/tilt heads
- Pedestals, tripods
- Zoom lenses

AF Associates Circle (513) Radamac-EPO: remote camera control systems.

**Amperex Electronic** Circle (532) Frame-transfer CCD image sensors:

 for CCIR/PAL 610x576-pixel structure; NXA1011 for 1-chip b/w or 3-chip color cameras; NXA1012 for 1-chip color cameras with stripe filter separation.

 for EIA/NTSC 610x492-pixel structure; NXA1013 for 1-chip b/w or 3-chip color cameras; NXA1014 for 1-chip color cameras with stripe filter separation.

See ad on page 82-83, 113

Angenieux Circle (540) 40x9.5 lens: μP-controlled 40x OB; <sup>2</sup>/<sub>3</sub>" tube, CCD format; 2.1x, optional 1.4x extenders; MOD, 0m; f/1.3 to 195mm, f/1.4 to 255mm, f/2.1 to 380mm;  $1.3^{\circ}$  angle at tele position; weight 43 lbs.

14x7 lens: 3/3" format ENG; 7-98mm range with f/1.6 to 80mm, f/2 beyond; MOD, 0m; 5.5 lbs; 5° minimum horizontal angle; 2x extender

14x7 CCD: for ½" format optics; MOD 0.8m; f/1.4 to 85mm, f/1.6 at 98mm; 3.3-lb lens with 2x extender; optional super wide angle, f/3.2 tele attachments, retro zoom and tripod kit.

14x6 CCD: f/1.4 to 73mm, f/1.6 at 84mm; 2¼° horizontal angle at tele position; 2x extender; non-rotating front element for polarizers and effects filters; 4.2 lbs; tripod kit, 0.64x wide angle attachment option.

Circle (586)

M2 Illuma: camera stand; counterbalanced for 35mm equipment to 15 lbs; 14"x17" illuminator area in base color-matched to Kelvin temperature of side lights.

Copymate camera stand: smaller version of M2 for roll and lightweight video cameras. M3 Illuma: bench model for view cameras; 4.5ft column; 14"x17" illuminator in baseboard for backlighting uses quartz lamps, 3200°K.

**Bogen Photo** Circle (1185) Bogen-XL: fluid head for cameras to 9 lbs; quick release plate.

BTS Broadcast TV Systems Circle (611) COACH controller: remote control unit for multiple LDK-6 camera systems; interface to IBM, compatible PCs with RS-232 asynchronous data; window/menu operation with keyboard/mouse.

See ad on page 59

Canon USA Circle (621) Tele-Com lenses: J12x10BKTS, J15x9.5KTS;

teleconferencing applications; will meet broadcast requirements; servo focus, zoom; auto, remote iris.

Controllers: TCR-10, push-button control of zoom, focus, iris; speed control; remote, auto iris selector; TCR-20; positional servos for zoom, focus and iris control.

Ci-10 CCD camera: I-chip camera design; 780x490-pixel presentation; RGB stripe filter spatial sampling; NTSC signal; 200 lux sensitivity at f/2.8 for >43dB  $\bar{S}NR$ .

Davis & Sanford Circle (692) Airlift tripods: automatic elevator action

places camera at shooting height; for cameras from 1-50 lbs.

Dedo Weigert Film GmbH Circle (694) Special purpose lens: extreme close-up with special optical design; for medical, industrial and high magnification.

Circle (723)

XQ1410/P8520: 30mm Leddicon; replaces XQ1410/1430 if P8400 coaxial structure is not essential; triode-gun design

XQ3457/P8474: 3/3" mixed-field Leddicon, for ENG applications.

XQ3427/P8462: 2/3" Leddicon; LOC diodegun structure.

CQ2170/P8496: 1" Leddicon; long-life barium aluminate cathode.

See ad on page 71

Fujinon Circle (757)

A8.5x5.5ERM lens: f/1.7 TV zoom; 1.7x extender adds 9.3-80mm range; 55° wide angle; aperture drops to f/1.9 at 47mm; MOD

0.3m; weight 3.8 lbs.

A20x7ESM lens: 3/3" zoom covers 7-140mm or 14-280mm with 2x extender; f/1.4 maximum flat to 122mm, then drops to f/1.6 at 140mm; back focus adjustment; manual or servo extender; pattern projector color level and chart position controls.

14x8ERM lens: 3/3" zoom for EFP/studio; integral 2x extender allows 8-112mm and 16-224mm ranges; f/1.7 constant to 91mm; MOD is 0.7m; macro focus feature; available with pattern projector.

See ad on page 89

Karl Heitz Circle (785)

GITZO-480: 100% fluid, counterbalanced head for loads to 30 lbs; pan 360°, tilt 60°; adjustable counterbalance, spirit level; quick release plate; extension handles.

GITZO-6F: levelling ball; 41/4" diameter flat base; mounts on GITZO 600/800 tripod to support cameras to 250 lbs.

GITZO-390 dolly: collapsible, lightweight; supports up to 10 lbs.

Alpha 11si: Pin Registration for 35mm SLR cameras with Macro Switar 50mm f/1.9

KIWI Paparazzi bags: for photo, cine, video cameras; tripods, other equipment.

Innovative TV Eqpt/ITE Circle (803) T55C tripods: lightweight, heavy-wall, tubular leg construction; virtually no radial motion; targeted for ENG; with ball levelling

for ITE H-60 fluid head.

T45 tripod: EFP, studio support system; pneumatic column from 241/2" to 78" elevations; A-frame design.

T554 tripod: heavy-duty design, lightweight for ENG; integral claw-ball assembly, 4-section legs; supports loads to 60 lbs.

T553 tripod: like T554, with 3-section legs. D670 dolly: load capacity of 100 lbs; folds to 22"; 41" diameter when extended; 4" wheels.

H80 fluid head: clutch type mechanism, 8position; for ENG, EFP, studio applications and loads to 40 lbs.

Interactive Motion Control Circle (807) Camera Mover: 8-axis control, 2 for lens zoom, focus; 3 on cart for E/W, N/S, track; 3 on camera head for pan, tilt, roll; 16-foot track, cart with 10-foot column; N/S rails with E/W movement on column; nodalpoint camera head.

2-D animation: 8-channel motion controller; animation stand with continuous rotation, 2-foot X-Y travel; video slide compound, A-frame camera mount; Canon J13x9 lens with zoom, focus.

Nodal-point mover: with gimballed light box; 16-foot track or on fixed cart; allows perspective work in flat art.

Matthews Studio Equipment Circle (874) LowBoy Crank: crank and chain-operated elevator; from 37" to 51/2'.

Computer-controlled remote pan/tilt head, dolly drives.

See ad on page 127

Miller Fluid Heads Circle (892) Fluid Heads

- #20 for CCD cameras to 20 lbs, sliding counterbalance plate, variable fluid tension; 75mm claw-ball levelling; pan/tilt
- #30, #50 for camera/load to 30 lbs, 50 lbs; variable counterbalance, quick release plate; 100mm claw-ball levelling; preset fluid tension pan/tilt; ENG, EFP, industrial, aducation.
- #80 for cameras to 80 lbs; adjustable counterbalance; sliding camera platform; quick release plate; preset pan/tilt fluid tension; positive locking system; 150mm claw-ball levelling; flat-base option; for EFP, 40x zoom lenses, prompters, 35mm

Compact tripod: to 30-lb load; black anodized tubular; locks prevent overtightening; raised spreader.

Midi tripod: to 50-lb load; 4-element tubu-



The PCN-1400 Series transmitters feature high performance exciters, high power transmitter amplifiers, superior reliability, excellent stability with power ranges of 1 to 35kW, in band I to band III. 100% solid state to 10kW; only one tube to 35kW. A 30% reduction in exciter parts means you get a 50% increase in MTBF—30,000 hours. It's ready for stereo without modification. NEC is a leader in today's transmitter industry, with over 1400 installations worldwide. Each one carries NEC's commitment to excellence. For today, and tomorrow.

#### IMAGINE WHAT WE'LL DO FOR YOU

NEC AMERICA, INC., Broadcast Equipment Division 1255 Michael Drive, Wood Dale, IL 60191 Phone 312-860-7600

Circle (70) on Reply Card



lar; black anodized; raised spreader; locks prevent overtightening.

Maxi tripod: to 100-lb loads; 4-element, heavy-duty tubular; raised spreader, black anodized; safety locks.

O'Connor Engineering Lab Circle (930) Aeropod: floating column pedestal; supports 120 lbs with 22" travel; 3-way valve adjusts column pressure; self-contained air reservoir; 40" aluminum base diameter.

61A: Lift-Lok Column add-on to any tripod with O'Connor top casting; 16" column with easy adjustment, gravity lock.

Model 35: Top-Lok tripod; top casting interfaces to fluid heads with 100mm, 150mm ball, O'Connor Claw-Ball; 60-lb capacity.

Quickset Circle (971)

Rainbow Pro: lightweight tripods; aluminum alloys and other composites; 100-lb capacity; adaptable to most heads of 75mm, 100mm, 120mm size; colors in matte finish; for ENG, EFP, film.

Rainbow: QLH-3, QMH-15, QHH-23 fluid heads; geared elevator column; dolly.

Combi-Pedestal: portable camera support;

OB-system: 2-stage tripod, dolly, elevator;

See ad on page 171

Schneider Optics Circle (1003)

TV-80: Variogon 1.4/8.5-150 lens; <sup>2</sup>/<sub>3</sub>" format; studio/OB use; 2x extender, diascope. APO-Varon HM 14x: Type TV-56 ENG/EFP lens; apochromatic design for CCD cameras; 2/3" format; low chromatic aberration: independent servo iris in zoom grip; aspherical attachment for superwide fixed focal length.

TV-85: 35x tele/OB zoom lens; no mechanical cams, cam followers; 16-bit μP controls movement of optical elements for zoom, focus; image plane constant within <0.01mm; diascope optional.

See ad on page 193

Schwem Technology Circle (1004) FP-1 Gyrozoom: image stabilizer lens; pan/ tilt rate of 30°/s; eliminates most image vibration; 60-300mm focal length; for 3/3" cameras.

See ad on page 189

**Tamron Industries** Circle (1057) H14x9BI lens: 14x zoom covers 9-126mm range; F/1.6-1.9 aperture range; back-focus distance 48mm; MOD 3.28ft; servo or manual zoom, focus control accessories; 3".

**Telemetrics** Circle (1065)

TM-8505/-8640: remote control for Ikegami HL-series and Sony BVP-series to 2,500 feet on standard coax; camera video, external video to viewfinder; interphone, mic from camera; genlock to camera.

TM-8600 series: miniature pan/tilt systems; 12Vdc, 200mA power, lens zoom, focus controls; 360° pan, ±20° tilt; pedestal, tripod, ceiling mounts.

See ad on page 118

#### **Total Spectrum Mfg** Circle (1094)

HS-110P head: automated pan/tilt head for ENG, studio use; for loads to 250 lbs; repeatability within 18" of arc; control from newsroom computer via multi-controller on serial port; 90°/s velocity, 180°/s2 accel-

SportsFocuser: auto focus device, tracks within one foot in 100 yards within 0.1s; for all types lenses.

See ad on page 57

#### Video Services Unlimited

Circle (1126)

Jimmy Jim: Stanton camera boom; fits in small vans, wagons, pickups; 3-minute setup; remote pan/tilt, zoom/focus; integrated battery charger.

Vinten Equipment Circle (1132) 3286-3/Midiped: ENG/EFP pedestal, lightweight; 28.5-58" height range; demounts. 3322-3/3312-3: Vision 20 system; continuously adjustable EFP pan/tilt head; 2stage tripod; height range from 18" to 61".

See ad on page 201

#### Digital video equipment

- Special effects
- Electronic graphics
- **Titlers**

Sachtler of America Circle (999) with Video 25/30 heads, 88 lbs maximum

for camera, lens combinations to 200 lbs; height range 1.6-4.4ft; fixed foot, 2" elevation unit optional.



MF Radio




#### **AM BROADCASTERS CHOOSE** FIELD PROVEN

**TOTALLY SOLID STATE** 



**MODULAR** 



MODULAR RESERVE & REDUNDANCY

#### totally solid state AM

SUPERIOR PERFORMANCE MONO-STEREO

(Nautical Electronic Laboratories Limited) R.R. #1, Tantallon, Halifax County, Nova Scotia, Canada BOJ 3JO

Nautel Maine Inc. 201 Target Industrial Circle Bangor, Maine 04401 U.S.A.

Phone (207) 947-8200 Telex: 944466





**WATTS** 

Phone (902) 823-2233 Telex: 019-22552

Circle (71) on Reply Card

NOW! US

# 25 x 1 Video/Stereo Audio Switcher



# MATER

# Datatek's new D-4325 Video/Stereo Audio Switcher Features:

- Program line quality video and audio performance
- Two Video and two full performance audio outputs per channel
- Wide Video bandwidth; high audio output level capability
- Video cable equalizing and vertical interval video switching
- · Only two rack units utilize optimum space
- Local or remote control panels provide unsurpassed flexibility—remote control over coax line
- RS-232/422 control standard

- Wire per crosspoint and binary parallel port control available
- All control arrangements are fully operable in parallel
- Expansion provisions are included

For a descriptive brochure and further information call or write:



1121 Bristol Road, Mountainside, NJ 07092 1-800-882-9100 • 201-654-8100 • TELEX 833-541 Abekas Video Circle (502)

A53-D effects: compatible component system; all features of A53 composite system; dual channel; CCIR-601 in/out ports.

WARPS/A53-D option: 3-D digital special effects, bends, curves, page turns, rolls, waves; serial interface for CMX-I2, SMPTE protocol; compatible with GVG E-MEN, Abekas T8 switcher; dual-channel or two separate channels.

See ad on page 47, 195

Alias Research Circle (519) ALIAS/1 graphics: second generation video animation software; improved 3-D modeling, rendering speeds; multiple lights, choreography, multi-camera positions; PIXAR rendering engine; Silicon Graphics

IRIS computer, UNIX OS. Digital interfaces: 4:2:2 link to Quantel Harry and Abekas A62 frame store for digital matte, compositing/keying of 3-D animation on 2-D backgrounds.

Video-in frame grab: from camera, videotape, off-air.

Ameritext Circle (1176) TDG4 data generator: VG Electronics fourth generation teletext unit; for large computer systems; high transmission reliability, reduced cost; local, remote operation. VGE-1066: VG Electronics editing terminal.

#### Ampex AVSD **Circle (533)**

PictureMaker enhancements:

- · SpeedTrace: software for digitizing of fonts and symbols.
- 3100 System: graphics based on Intel 80386  $\mu P$  for approximately 100% increase in speed.
- · Rendering station: off-line system for time consuming tasks.
- · Memory upgrade: 120Mbyte hard disk system.
- · PictureGraph: advanced business graphics software; integrates 3D modeling, animation to popular PC spreadsheets, word processors.

ADO enhancements:

- · Digital interface: for ADO systems; intermachine communication in the CCIR-601 digital domain.
- Digi-Trail software: enhances ADO-1000/ -2000; trails, sparkles follow moving images; motion smear in live video.
- · Combiner: provides multichannel capability for single channel ADO-1000/-2000 systems.

ESS-5 system: graphic composition, image store, production center; CCIR-601 coding; library cataloguing, management; -5Gmodel includes compose mode and design tools to create composite graphics.

See ad on page 39

Artronics Circle (552) Paint24 graphics: 24-bitplane twin frame buffers; anti-aliased brushes; 16-level frisket, paint wash; compatible with 3-D Model Shop, 3-D Animator, Paint8/AniMagic, chART software for PGP, VGS graphics.

**Aston Electronics** Circle (556) LogoMaster: A4 character generator enhancement; create logos, freeze input pictures; includes line draw, fills features. A4 enhancement: hard disk memory.

AT&T Electronic Photography **Circle (558)** and Imaging VISTA PC graphics: 32-bit Truevision frame grab, buffer; 768x485-pixel, NTSC; 768x575pixel, PAL, SECAM; 4MByte video RAM; custom 32-bit video crosspoint chip adapts memory organization.

DGIS•34010 tools: Direct Graphics Interface Specification for programming of TI-34020, 32-bit graphics processor; drivers communicate between programmer and graphics devices.

TIPS: Truevision image processing software for TARGA M8 graphics board; drawing tools, manipulation, color, anti-aliasing, text handling.

VersaCAD: TARGA 16 computer-aided design/drafting; VersaCAD Design, VersaCAD Advanced; 2-D drafting, 3-D modeling with user-defined light, bill of materials.

Aurora Systems Circle (571) System-AU/280: video graphics system; Sun 68020 µP-based CPU, 4MByte RAM, 160MByte fixed Winchester drive; 32-bit image processing unit; multiplane animation; extensive brush options; image manipulations; optional 3-D modeling, frame animation, weather, networking.

#### **Broadcast Video Systems/BVS**

**Circle (608)** 

Courtyard VT Clock: electronic clapperboard; antialiased clock face; remote start, compatible RS-422 or 75Ω serial; integral text editor.

See ad on page 196

BTS Broadcast TV Systems Circle (611) FGS-4500 Illustrator: 3-D system integrates paint with modeling; upgrades to FGS-4500 Elite, for animation functions; simultaneous user work stations communicate through Ethernet.

Satellite Renderer: Sun computer work station; off-line rendering and variable resolution (64-4000TVL) of video from FGS system; storage on magnetic tape.

FGS-4000 updates: improved resolution to 4000TVL for film, slide and print; off-line feature interface through Ethernet; 9-track mag tape storage for use with slide/print. Vidifont/Viditext enhancements:

- · Font/logo compose: create graphic elements from captured artwork, existing bitmaps or foundry font outlines; manipulate, anti-alias final design, colorize; compatible with Vidifont Graphics V with 20MByte Winchester and 51/4" floppy disks.
- Integral disk drives: 54" floppy drives standard; space available for 20MByte Winchester drive.

Vidifont Graphics V enhancements:

- Optional 5¼" floppy drives for compatibility with Viditext II fonts, messages.
- · 3rd channel interface: RS-232 link increases number of keyboards to access offline channels for message updating.

Vidicast/Vidisports: dial-up access to Weather Channel, WSI, Accu-Weather and ESD graphics.

Background Graphics: package includes NFL helmets, AL/NL baseball, NBA, NHL logos; maps, grids, geometrics; textures, metallics, graduated, embossed, colorramp shaded backgrounds.

Linear DSK: anti-aliased, foundry fonts; 16level interplane keying between internal text and background planes.

See ad on page 59

Chisan Unitec/Photron **Circle (637)** FSC-64000: frame scan converter; NTSC video from 64kHz horizontal scan 1280x1024-pixel RGB computer graphics; composite, separate H/V or on-green sync; 6-bit memory depth; can provide Beta Y/ R-Y/B-Y components.

**Chyron Telesystems** Circle (639) Scribe options: Logo Compose with digitizing tablet; create antialiased graphics; preview channel; mass storage; networking; software for 3-D rotation, texture, shading, banners, dynamic effects optional.

RGU-2 options: video effects with motion; digital spins, tumbles, zooms, linear splits; multiple wipes; called from keyboard, instant display.

Chyron-IV software: additional 100 fonts: interface to election reporting systems; becomes 2-channel system with simultaneous election, titling functions.

Shimatronic Graphic Image: paint, cut/ paste, zoom, ray-tracing for 3-D rendering.

See ad on page 31

Chyron Video Products **Circle (640)** VP-2 enhancements: multifont option, six typestyles in six sizes on-line; font PROM contains six US or five international fonts. Chameleon enhancements: composite, RGB displays in NTSC, PAL standards. TextGrab: for VP-2 and Chameleon; grab

text or logos on VP-2, paste on top of Chameleon image; for Chameleon, interface allows camera capture, keying, genlock.

See ad on page 31

Colorado Video **Circle (650)** 286 transceiver: freeze, send, receive digital still video images on narrowband communication channels; NTSC color frame transmitted in 10.5s (200kbit/s), monochrome in 2s (500kbit/s); RS-232, V.24, V.25 interface; compatible with 285/285C systems; internal modem; select resolution, gray scale levels.

ColorGraphics Systems Circle (651) ArtStar 3D enhancements: improved user interface; wider animation capabilities; 16 light sources in 3-D rendering; fonts with chromes, reflections, rainbow coloring. ArtStar work station LAN: multiple graphic generation terminals on-line through

Comprehensive Video Circle (656) PC-2 titler upgrade: add-on circuit board for IBM-PC, compatible; CG/titler output; enhanced to include graphics font for standard symbols used in weather and sports.

Ethernet.

Cubicomp Circle (680) PictureMaker/30: Model 332, -20 Model 322: based on 80386  $\mu$ P for rendering times reduced to 3x over previous models; -20 does not include 3-D animation, True Color Paint or genlock; both have 3-D modeling, advanced imaging, typography software. SpeedTrace: productivity software; grabs, digitizes artwork, fonts; eliminates manual entry of points for 2-D contour; Video Image Capture for scanning artwork with video camera. PictureGraph software: advanced business

graphics for PictureMaker 3-D systems; expands use of base computer with link to Lotus DIF, Multiplan SYLK, ASCII files.

Del Compu-Cable Systems Circle (695) CG-Plus titler: modified Commodore Amiga; 640x400 resolution, 16 colors/page from 4,096 color palette; shadowing, outline,

# **Digital Recording Star**

The new SIRIUS-100 Digital Audio Memory System puts radio, TV, sound studio and audio postproduction studios light years ahead. Instantaneously.

Its 16-bit CD quality digital recording and hard disk technology allow instantaneous access to any recorded segmentover 16 hours of programming. In fact, segments can be replayed and edited, cut, spliced, looped or rearranged a virtually unlimited number of times with no effect on audio quality. Start/stop accuracy to 1/1000 of a second. Compare these capabilities with tape cartridge systems!

FOR. A STRIUS 188

CUE to Play

EMORY SÍRIUS-100

Consider also: • Availability of as many as 8 channels simultaneously with up to 8 hours of stereo • DJ mode allows short cuts to be looped and played by the number—superb for background / sound effects • Long-play mode trades bandwidth for up to 4 times greater record / play time.

SIRIUS-100 is configured with two distinct remotes—one for record / playback and the other for playback only—preventing

accidental erasures. And each remote has an RS-232C port to interface with station software packages for scheduling, playlist verification, automated insertion of commercials and more.

<u>Sirius 100</u> DIGITAL AUDIO MEMORY

> To see and hear a SIPIUS-100 demo, call your FOR-A Regional Office.

INNOVATIONS IN VIDEO and AUDIO TECHNOLOGY

FOR-A CORPORATION OF AMERICA Nonantum Office Park, 320 Nevada Street, Newton, MA 02160 Boston (617) 244-3223 / Chicago (312) 250-8833 / Los Angeles (213) 402-5391

Circle (73) on Reply Card

italic, bold, underline; multiple fonts; RGB monitor.

**Digital Arts** Circle (704) DGS-1.0: PC/AT-based graphic 3-D animation system; shadow, reflection, texture mapping; six light sources of varying color. intensity; multiple simultaneous object movement; animate color, transparency;

DGS-Effects software: for post-processing of DGS-1.0 images; starfield, mosaic, glow, blur, contrast enhancement.

renders with >20,000 polygons.

DGS-Render: software: allows users to setup additional work station for rendering to videotape, film or disc; Definicon DSI-780/4 card, work station performs rendering functions of standard DGS-1.0 station.

Digital Services/DSC Circle (705) Eclipse: production model effects with enhancements; twist, curved effects; pageturns; programmable; cube builder; A/B switch emulates dual channel.

Dubner Computer Circle (712) Model 5K titler: low-cost production unit; full resolution font; eight regular, four antialiased fonts in four sizes; 256 colors; floppy disk storage; playback of TEXTA, CBG-2 and Backgrounder program frames

TB-20 Turbo Paint: features of DPS-1 with 4x processing speed; real-time manipulation on x/y/z axes; expanded memory; key frame animation; VTR interface; laserdisc storage option; input/output in NTSC, storage is digital.

Super TEXTA-500: titling, graphics station, 3-D animation, NTSC paint, full color 4-field picture grab, store; with Turbo Paint, NTSC encoders, sync generator, bit pad, curvedraw.

Grass Valley Group Circle (772) Dubner Model 5K: production titler; full resolution font; playback of TEXTA, CBG-2 and Backgrounder material; (See Dubner). TB-20 Turbo Paint: features of DPS-1; faster processor; x/y/z axes manipulation; key frame animation; (See Dubner).

Super TEXTA-500: titling, graphics station, 3-D animation, paint; (see Dubner).

See ad on page 9, 181, 183, 185, 187

James L. Grunder

framestore; from CEL, UK.

**Associates** Circle (777) P135 Maurice Minor: zoom effects controller; entry level to expanded Maurice effects systems; internal  $\mu P$  interface to P147-30

Harris Broadcast Group Circle (781) IRIS networking: six 6-user IRIS systems link for simultaneous access to on-line library management of 86,000 stills; for IRIS-C and -II models.

**Imageering Laser Disk Systems** 

Circle (801)

ICMS Paintstore: full color still image system; high resolution paint, capture, compose, store; 8,000 images on 12" optical disk; 6MHz bandwidth digitized NTSC composite or component; 1.9s access time to on-line image, 9s if disk change required.

Integrated Technologies Circle (806) Image-Maker: 24-bit paint system; real-time frame grab, 3-D animation, texture mapping, metamorphosis; transparency control; with -386  $\mu$ P for 5x faster rendering. News-Maker: PC-based still store; frame grab facility, 24-bit paint system.

JVC of America Circle (821) M-3000 titler: titling, animation from Mindset; character generator; logo creation; real-time, cel animation; effects; integral keys with composite, component inputs.

See ad on page 19

Knox Video Products **Circle (836)** K40 Microfont: 16-page, 32-color titler; housed keyboard, external power; expandable memory; upper, lower case Helvetica; auto keyer/mixer, genlock; roll, crawl, title,

K200 Chromafont-II: 8-intermixed fonts; 512-color selection; adjustable character position, line spacing; adjustable horizontal, vertical edging; 64-page memory.

italics by line.

Laird Telemedia Circle (838) Model 1540: high resolution paint option

for 1500-series; create images from scratch or from 1500 screen; zoom, touch-up; 65,000 colors; match color to input video; 1500x483 resolution.

1450 CeeGee: 35ns resolution titler; 65,000 colors; italics, edging, flash, underline, H/V flips; RGB output; with 1034 fader/keyer.

Landy Associates Circle (840) Black's VidCAD: computer-aided-design Ampex/Cubicomp: PictureMaker.

Continued on page 116



Inside Calif.: (800) 422-6662 • Outside Calif.: (800) 547-2489 • TWX 910-333-6065

Operates like a video switcher with preset, program & preview busses

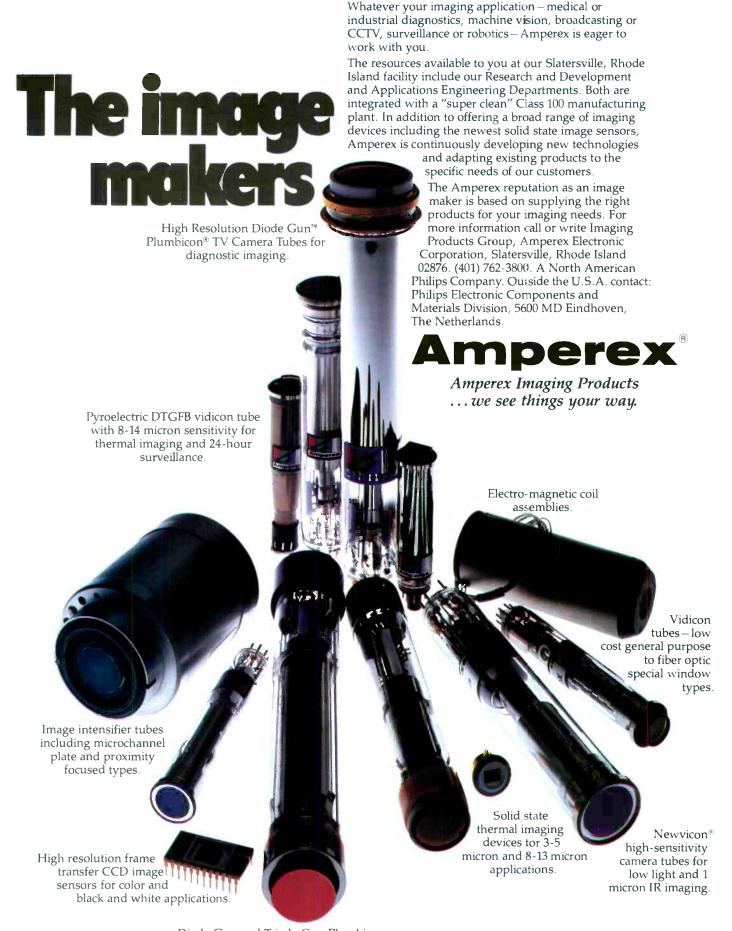
Yet there's more! For a complete brochure, call us toll free:

**GRAHAM-PATTEN SYSTEMS, INC.** P.O. Box 1960, Grass Valley, CA 95945

Manual & full edit system control of source selection, transitions, & previews

Separate electronics & control panels for maximum flexibility & compact size

Delivers high quality demanded by recording & post production professionals



Diode Gun and Triode Gun Plumbicon camera tubes for color or general purpose imaging.

# THE HARRIS CONNECTION WILL KEEP YOU ...



# Here's What Broadcasters Say About THE HARRIS CONNECTION:

# VHF-TV

Joseph A. Carriere, President Caprock Telecasting, Roswell, NM/Lubbock, TX:

66When a studio fire wiped us out, our Harris sales manager was on the scene in six hours and we were back on the air in 10 days!

Our VHF equipment from Harris gives us the best quality money can buy. And Harris really stands

behind its products.

Over the years, Harris has treated us very well. Other manufacturers may make good equipment, but not all can give the kind of support we get from Harris. "

# KNOB, FM-RADIO

John R. Banoczi, General Manager Anaheim, CA:

66When it came time to buy a 35 kW transmitter, we found that Harris had the right product with the right features at the right price — so we went with the Harris FM-35K.

Besides — Harris has an excellent reputation for backing and servicing the products it sells. ??

# KCOB, AM-RADIO John Carl, General Manager

Newton, IA:

6 Our SX-1A, 1 kW AM transmitter performs as advertised. It gives us a stand-out presence on the dial especially in our fringe areas.

And Harris's Sun Watch has completely solved our PSA/PSSA power scheduling problems. I don't know

how a station could do it otherwise.

When we've needed service, Harris has always come through. ""

# **WEAT**, AM-RADIO

Bert Brown, Chief Engineer West Palm Beach, FL:

66Most AM broadcasters who have upgraded their facilities in this part of the state have gone with Harris SX transmitters. As you are well aware, this is a lightning prone area of the country, and our SX-5A has performed well above our expectations in the area of maintenance and downtime.

We chose Harris for its professional service and support. I have a good rapport with Harris people. "

KHBS, UHF-TV
Don Vest, Director of Engineering Sigma Broadcasting, Fort Smith, AR:

66KHBS is our first Harris installation, and I'm very glad I did it.

What impresses me most about Harris is the service and parts support. In 19 years of broadcasting, it's the most cooperative and helpful in the industry.

Harris knows how to treat its customers. Harris is going to win! ??

# **WOMA**, FM-RADIO

Dale Eggert, General Manager Algoma, WI:

66Our FM-3.5K, 3.5 kW transmitter has operated flawlessly since our sign-on last November.

And our Harris representative not only helped us put our equipment package together, but stayed on duty after the sale to see that we met our critical air date! "

# **WKNO**, VHF-TV

Pat Lane, Chief Engineer Memphis, TN:

6 Before I ordered our two new transmitters, I tested three service departments. Harris was the only one with an engineer on duty at 10:30 p.m., the Fourth of July. With the others I got a recording and an answering service.

What impresses me most about Harris is the attitude and the people. ""

Find out today how The Harris Connection can keep your station ON THE AIR . .

. . . and we'll send you your free, full-color ON THE AIR poster. An up-to-the-minute symbol of our industry's rich tradition.

Just call us TOLL FREE at 1-800-4-HARRIS, ext. 3002. Or write: Harris Corporation, Broadcast Division, Marketing Department, P.O. Box 4290, Quincy, IL 62305. Our poster supply is limited, so act today.

# **WSTQ**, FM-RADIO

Al Moll, General Manager Streator, IL:

66Before we switched to Harris, we were barely on the air with a poor signal. Our FM-3.5K, 3.5 kW transmitter makes us a stand-out on the dial. "



Continued from page 112

Leitch Video

Circle (852) VCD-5600: video character display; key SMPTE/EBU time code derived time into program video; time/user defined alpha/ numeric text from RS-232/-422 input may be displayed.

DSF-1300N still: NTSC digital still filing system; accepts non-synchronous input for storage; 650 fields per disk; expandable to 10,000; retrieval 0.6s; database handles library management; ten sequences of 99 stills each is available.

See ad on page 77

**Media Computing** Circle (881) TCS-1000: control unit for Aston IV titler; IBM PC, compatible software, controls 50 sequences of 20 displays per sequence; controllable time lapse between displays from 0.1s to 99.9s.

Microtime Circle (889) RP-1 effects: 3-D with antialiasing; open architecture allows upgrades, features, options; get 2-D system to start, build to 3-D in future.

**MycroTek** Circle (908) SupraStar I/II: character generator/production titlers; 64kByte memories; digital tape storage; communications board; gen-lock; 5-font Font Pak; -II dual channel.

SupraEdit: off-line text editor; 3½" disk with 720kByte memory for 12,000 screen pages; remote capability through modem.

**PESA Electronica Circle (953)** CG-4722 titler: NTSC or PAL encoder with DSK; keyboard adapts for international users; auto subtitles with optional time code reader; eight resident fonts; 15-page memory; camera input for font, logo composition; 121 different colors.

See ad on page 198

**Pinnacle Systems** Circle (956) Video Workstation: 4:2:2 component digital video graphics, effects, animation system;

includes still store, paint, 3-D functions in a building block structure:

· Model 2030 - Painter, FreezeFile paint, effects, still store.

- Model 2033 paint, 3-D Sculpture, still store, effects.
- · Model 2040 3-D and animation with effects, still store, paint.
- Model 3000 paint, 3-D (animation, still store, effects optional).

Quanta **Circle (968)** 

Dimension 32: 32-bit graphic computer; modular software concept; 3-D, paint, graphics through software add-on; 6-axis joystick control of 3-D software; fly mode to create animation; network capability.

QCG-34/-38 titlers: four/eight proportionally spaced type fonts, respectively; 18ns resolution at 16 scanlines, instant sizing; 512 colors; RS-170 sync, gen-lock; PAL or

Microgen Plus: 50ns resolution titler; four resident type faces in upper, lower case; 512 colors for characters, backgrounds; auto page sequencing.

See ad on page 55

Quantel Circle (969)

Harry Enhancements:

· Rainbow: color grade control of gain, offset, gamma for segment matching; color change for fundamental alteration of color assignment; track/trail vapor trail, movement tracking effects; difference/average for removal of static picture elements, summation of moving elements.

- Dynamic rounding: combines digital images without interference artifacts.
- Scratch track: 60s (or optional 120s) audio scratch track for timed cuts against audio.
- · Non-additive mix.
- Clip management: enhanced for simpler, faster access to images.
- Keyer setup library.

Digital production center: links Paintbox. Harry, Encore, Mirage, Sony DVR-1000 into integrated component 601/4:2:2 production system; RGB, YUV and NTSC inputs; processing in component digital domain. Pro4 Paintbox enhancements:

- · Restore brush, selective reveal under current picture restores original artwork.
- · Smear brush, smears background as cutout moves across picture.
- · Smudge brush, for outlines of cutouts.
- · Airbrush, rate of paint flow percentage selectable from menu; . Stamp, for multiple placements of a single cutout.
- · Cypher, Paintbox cutouts transferred to Cypher via C-Link microfloppy system for manipulation against Cypher backgrounds. Encore enhancements:
- Corner pinning: put 2-D image into 3-D space by pinning corners into position.
- · Starlight: real-time dual lighting sources with variable luminance and color control. Cypher enhancements:
- · Total dynamics graphics: background picture library facility for setup and presentation of dynamic, captioned graphics.
- C-Link interface: accepts and manipulates 3-D cutouts from Paintbox, for multichannel effects with words and pictures keyed over backgrounds.
- · Keyer: internal digital keyer; keys over 601 external component digital source. Mirage Enhancements:
- Turbo: enhanced effects, smoother control of posterization, mosaics, curves, multi-user management
- · Network: interface to other Encore, Mirage units.
- · Digital combiner: links Mirage effects from Harry.
- · Contour: shape generation without programming skills.
- · Starlight: for six real-time variable light sources, lights adopt any selected color, while ambient light can be different.

Rank Cintel Circle (977)

Presentation File 4:2:2: network management for multiple Slide File work stations, Art File graphics tablets and Gallery 2000 optical disk storage libraries; conforms to CCIR 601/SMPTE RP 125-1984; production effects; NTSC artifact removal; image retouch; linear keying; up to 16 Slide File/Art File stations on line.

See ad on page 159

Shima Seiki USA Circle (1011) Shimatronic image system: paint with 16 million colors; cut/paste; color match; multiple paint brushes; water color mix; 16:1 zoom; 4096x4096x24-bit frame buffer; raytracing dimensional rendering; video input interface.

See ad on page 31

Symbolics/Graphics Div Circle (1052)

SCOPE: high speed image processing, synthesis work station; Symbolics 3675, Pixar Image computers; Genera software environment; Flavors object-oriented programming system; S-Paint, S-Render, S-Geometry and S-Dynamics software packages.

3M Broadcast and

**Related Products** Circle (1085) D-6000 Panther: graphics generator with

titling features; paint, frame grab, logo animation; flips, spins, zooms.

Silver: videographic work station; cartridge software-based system for real-time video digitizing; for post production, corporate communication needs; with layout, effects, text, paint, still store, VCR controller.

D-2200 titler: software-driven; font library from diskette; 2-channel for production or unattended message services; 2,000 page extended memory; keyer locks to composite Beta, VHS, U-matic video.

Specter 3-D: animation work station; menudriven, high-level command language; boosts graphic productivity with Silicon Graphics Iris 3130 or comparable host; easy manipulation, rendering, animation; project with Neo-Visuals, Toronto.

See ad on page 136-137

# **Torpey Controls & Engineering**

Circle (1092)

VCLK-20: video display system for time and Celsius or Fahrenheit temperature; option includes station logo.

VCLK-10: video display using 16x16 dot matrix for characters.

**Transformations** Circle (1096) EFX graphics: flexible, open-ended 3-D graphic, rendering equipment; render routines microcoded for speed; live video from camera, VCR; uses MicroVax hard disk and tape equipment; ADAGE frame buffer.

Vertigo Systems Int'l Circle (1121) Modeling work station: networked modeling separates time-consuming modeling projects from on-line use; shares animation database.

Interfaces: digital video to Sony DVR-1000 recorder or Abekas A-62 disk recorder. V-2000: computer animation system; 2D, 3D high speed scene rendering; supports NTSC/PAL, accepts RGB, YUV inputs.

# **Editing** equipment

- Controllers
- Machine synchronizers
- Animation controllers

Circle (638) Centaurus production system: still store, retrieval with effects, A/B roll switching, stereo audio mixer, two TBC/synchronizers, dual infinite window, independent frame/field freeze; 50-picture storage on removable Winchester disk, more on external disks; DSK.

### **Amherst Electronic**

Instruments Circle (531)

AM-2100 controller: video processor, machine control; open bus via software; 32-





# Freeze.

System includes Video Image Recorder. control console, and print film camera adapter.

35mm camera adapter optional.

# Frame.

# Introducing the fastest, easiest way to get quality prints and slides from video.

Now you can capture the moment.

freeze it, and frame it. All with the touch of a button. With the new Freeze-Frame Video Image Recorder from Polaroid

FreezeFrame produces sharp, instant color prints and color or black and white 35mm slides from virtually any

video source. And it delivers a finished picture that is far superior in quality and resolution to direct screen photography or thermal video image recorders.

FreezeFrame can be used in broadcast, production and advertising to proof, edit, storyboard, or reference.

It can also be used to pull a print off a just-breaking news story.

> The FreezeFrame system includes a Video Image Recorder, control console, and print film camera/ adapter. And the system connects easily to video cameras, profes-

sional VCR's, laser disc players and computer graphics systems.

New FreezeFrame from Polaroid, It's fast, easy and at \$1.899\* very affordable.

To find out how Freeze-Frame can help you, call

toll-free 800-343-5000 8 a.m. to 8 p.m. Eastern Time.

Or fill out and return the coupon. We'll give you the full picture and show

you just how easy it can be to capture the moment on FreezeFrame.

For more information, mail this could be polaroid Corporation, Dept. 678 P.O. Box 5011, Clifton, NJ 07015.  Please send more information. I'd like a demonstration.	
Name	
Title	
L Company Institution	
1	
Address	
CityStateZip _	
Telephone	
Video Source	
Application	
<b>Polaro</b>	id

Image courtesy: The Photo Store

c 1987 Polaroid Corporation "Polaroid" a "Freeze Frame " " Suggested list price

line TBC, RS-170A, video proc amp; SMPTE/EBU time code, control track reader; modem; IBM compatible

CTX1000 machine control: SMPTE/EBU time code, control track reader; modem for control via Telco, keyboard override; interlink units via RS-232; help menus; diagnostics accessible by phone; IBM compatible  $8088 \mu P.$ 

Ampex AVSD Circle (533)

ACE-200 edit control: 6,000 line EDL storage on 20Mbyte hard disk; LSI-11/73 CPU with 2Mbyte on-board memory; 16-device system for VTRs, Zeus, AVC/Vista switchers, ADO systems, and 20 GPl pulse controlled interfaces for other peripherals.

Frame accurate edit: enhanced VRC-2 remote controller for four serial VTRs

Serial slow motion edit: for VTR-80 type C video recorder; source machine playback speed control from edit controller.

See ad on page 39

**Amtel Systems** Circle (536)

Transform-1 system: managing post production activities; allows material produced on film to be edited on videotape; film conformation, story board feature and list management.

**AMX Corporation** Circle (537) SX16+: programmable 16-channel remote controller.

SX-DCU: programmable 2-way date untrol

SoftWire Control Panel: 3-wire multiplexed control panel.

**Apert-Herzog** 

Circle (544)

StepFast device: 1s (32-image) video memory; 16-image display in 4x4 matrix; 525line mono/NTSC, 625-mono standards; telecine enhancement for fast location of scene changes

SatSync: stores 20 4-field frames; random, sequenced access from keyboard control: 768x512x8bit per frame; operates as 40frame still store, animation assembler or fixed/variable display; audio delay option.

Audio Kinetics Circle (565) Pacer: 2-deck chase synchronizer.

Eclipse/Q-lock: A-V synchronizer, off-line storage for loop, event, Q-key, offset.

Circle (590)

TouchVision editor: non-linear, film style system; touchscreen control for 24 VCRs; speed control knob similar to flatbed systems; frame-by-frame, jog; trial, picture edits, multiple sound tracks; VITC and proprietary tape synchronizers.

BTS Broadcast TV Systems Circle (611) BBE-990 edit controller: expandable postproduction system for four 1/2", 3/4" or 1" VTRs in A/B roll editing; any VTR controllable while other auto events occur; controls video, audio mixers; inputs for live camera, color bars.

See ad on page 59

Calaway Engineering **Circle (614)** CED+ edit control: see Quanta.

See ad on page 55

Camera Mart Circle (619)

Ediflex-12: computer-aided editing system by Cinedco.

Cipher Digital **Circle (644)** 

Phantom: video transport emulator, adds audio, film transport control.

4800 Shadow II: synchronizer control: RS-232/-422; learns control characteristics of transport, adjusts capstan speed to keep it synchronized within 0.01 frame (0.003s); typical deck lockup time from stop is 2-5s. Softouch Softpac: data storage system for audio editor; allows unit soft key control and loop memory to be altered, preserved, reviewed; 500 instructions/data cartridge: supports Shadow II event controller; interface to CDI-750, event controller, Cypher. Shadow Pad: controller for Shadow transport synchronizer.

See ad on page 52


**Circle (647)** 

CMX-3600: on-line edit control; large scale; DEC LSI-11/73; 3,000-line EDL, expandable; 16 ports for 8 controlled devices; frame accurate; SMPTE/EBU drop/non-drop, tape timer counting; rotary motion control; dynamic motion memory; RS-232, 9600-baud, CMX 8-bit binary communication.

CMX-6000: random-access edit control; makes video editing emulate film flat-bed; extensive help files; standard system has two picture modules, two sound modules, four videodisc players; 3.5" floppy, 20Mbyte hard disk; video, audio switching.

CMX-100: 3-VTR edit system for short segment program production; A/B rolls; A, B, two aux, black sources; four GPI keyer triggers; 5-input video switcher; 6-input audio mixer; cuts, fades, 3-VTR control.

CASS-1: computer-aided sound system; control from Adams-Smith synchronizer;



Circle (78) on Reply Card

Telemetrics Inc. 7 Valley St. Hawthorne, N.J. 07506 \* For Information Call (201) 423-0347

"Telemetrics — over 20 years the innovators in camera control signal multiplexing"

\* Ask for details on Telemetrics Remote Pan/Tilt Systems.

interfaces to six video or audio machines, 14 code devices via GPI rellays; SMPTE/ EBU time code; edit, mix automation modes; CASS-1E for editing only.

Comprehensive Video Circle (656) Video software: Moviemaster, film-style scripting, auto format pagination of screenplays; Promptmaster, prompting program for IBM-PC or compatibles; Librarymaster, tape management; Handshake, aids system configuration between RS-232C devices with other hardware, software protocol.

**Evertz Microsystems Circle (740)** Model 7000RCT: audio-for-video chase synchronizer; time code driven; reads code from two transports, maintains predetermined time relationship between them. 7100 emulator: audio transport interface: integrates audio deck into video suite without extra VTRs and external synchronizer; same transport interface and control as 7000RCT.

**Future Productions** Circle (758) Quality control: for tape duplication systems; full function; monitor picture, video RF and audio RF, four audio channels (linear and HiFi stereo); random access to all VCRs; auto sequencing; QCMC-1 main; RMC-50QC remote, MMC-series monitoring main, MMC-8EX expansion control units. FP-80/-200 duplicators: full function videocassette duplication for 80 and 1000 VCRs. AVD-10/AVD-25: stereo A/V DA systems with 10, 25 outputs; audio SNR 90dB.

Circle (771) **Graham Patten Systems** UTECS: unified TV equipment control system from single, multiple control panels; eight analog controls, eight 2-state controls, keypad device selection, 4-character functions display; capacity of 256 devices.

See ad on page 112

**Generic Designs** Circle (1189) SCA communications adapter: µP-based

unit; interfaces parallel machines to serialonly controller; VCR powered, connect to VCR remote-control port allowing them as source or record side of RS-422 serial editing system.

DeskTop Editor: expandable on-line edit control; auto assemble, trim, clean; match, calculate, macro functions; RS-422 machine control

DeskTop Utilities: DU-1 EDL cleaner, scene manager; DU-2 BackTracer list trace utility; DU-3 film, production manager.

James L. Grunder

Associates Circle (777) P158 Eric: edit system; A/B roll, expands from 2-machine system to 12 plus; help screens, prompts; use with most VTRs/ VCRs in any mix; split audio edits; frame accurate; EDL management; integrates to CEL Maurice effects; by CEL of England.

J&R Film Circle (814) LOK-BOX: hard-lock synchronizer moviola, film editing equipment; synchronizes video deck to film equipment; µP control, VITC, tachometer provides sync, even in still mode.

JVC of America Circle (821) Paltex edit controllers: EXCEL, EDITSTAR multi-source system; µP-based, insert/as-

semble, split video/audio; SMPTE time code or control track timing; A/B roll; edit list management.

See ad on page 19

**Landy Associates Circle (840)** Paltex EDDI: editing controller.

Lyon Lamb VAS **Circle (864)** MINIVAS: animation controller; enables single frame recording, with frame grabbing from PC-based graphic computer screens to standard VTRs.

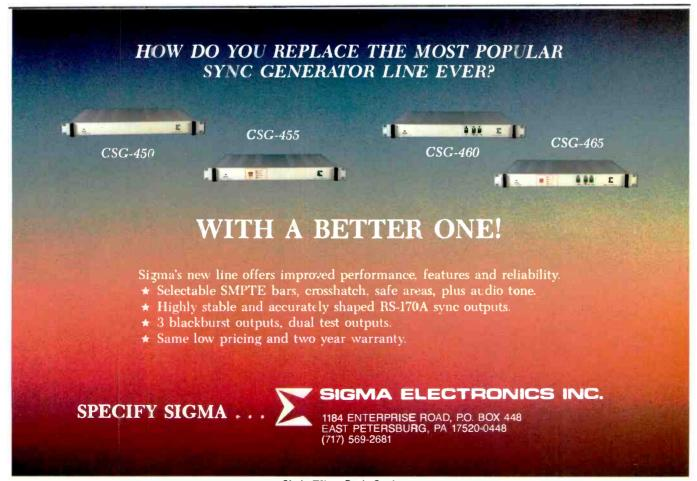
Circle (943) EDDi: non-linear virtual recording system for video/film scene composition; laserdisc, VHS sources allow immediate playback of changes to Scene Log; system VHS producer copy recorder becomes a source for complex real-time playback situations. Elite: expandable edit control system, compatible with Excel, ES/D-P, Esprit Plus; budget-conscious entry system includes EDL memory, slow play with speed set; user key text, editing.

E-series enhancements: user key text, edit a chain of user key functions without complete sequence reentry; non-volatile EDL memory; auto phase monitors off-tape video phase relative to reference black, auto compensation for errors in sync.

#### **Panasonic Broadcast Systems**

Circle (944)

Field-Edit system: for OB use, combines two AU-550 field edit recorders, AU-A50 edit controller and AU-MX-50 audio mixer; optional AU-TB50 TBC for on-air from field; ac/dc power.



AU-A65 edit control: combines with three AU-650 VCRs, auxiliary video audio circuits, optional AU-SW65 remote switcher; phase modification function for frameaccurate time code editing; 128-event in/ out point memory; RS-232; selectable preroll for 3, 5, 7 or 10s.

See ad on page 91,93,95

Quanta **Circle (968)** CED MK II editor: integral computer with 80286 μP; rack-mount chassis, keyboard, monitor, motion controller; direct control of six RS-422 controlled 1" C, 34" U, or 1/2" VTRs; CMX, GVG-ISC type EDL format; other interfaces through Calaway upMc, upLt

TCPC Comparator: time code phase comparison determines if code has been recorded correctly; bargraph displays result; both bars indicate correct phase.

See ad on page 55

Sony Broadcast Products Circle (1023) BVE-9000 edit control: modular, customized control for 14 VTRs; 4-channel audio select, record assign; full look-ahead auto assembly; dynamic motion control, color frame, status display; control for switchers, mixers, GPIs; LTC, VITC, CTL timing.

See ad on page 24-25, 98-99

Soundmaster International Circle (1028) SMART Sync: varispeed machine synchronizer; interlocks transports at non-standard speeds.

SYNCHRO: programmable synchronizer: edit system component with IBM PC, compatible software; machine-mounted interface for universal cabling; multi-tasking, expands to 16+ transports.

Circle (1058)

ES-50 synchronizer: flexible, fast-lockup: for audio, videotape transports; SMPTE time code with subframe accuracy; offset of 0.01 frame steps based on time code or vertical interval sync; digital servo accuracy to  $\pm 50 \mu s$ .

See ad on page 45

Timeline

Circle (1088) Biphase master/slave: module reads, generates biphase film sync signals; compatible with 2x-100x frame rate standards; links to Lynx system via RS-422 port; allows transport to operate at any speed, while associated modules operate other transports at different speeds.

5850 interface: for Lynx VSI, SAL modules; intelligent interface for Ampex, GVG, CMX, Sony, other leading editing controllers to talk with 5850 transport.

Lynx system controller: multifunction control accesses eight Lynx time code modules controlling external transports; keyboard, display unit for operator control; keypad, function keys, soft keys on user interface. BVH-2000 interface: serial link for Sony standard P-2 communication, control port to Lynx SAL module.

Circle (1128) Videomedia Mickey series: -1 cuts-only edit controller,

upgradable to -2 A/B roll editor; 50-event memory; distributed intelligence; video dissolve, stereo audio switcher; printer port; frame accurate; cruise, jog, split edits;

CALL 1-800-992-ATUS (2887)

GPSI for external devices.

Ani-Mate: interface for VTRs, graphic systems; allows frame accurate animation sequences; MicroLoc-II, SMPTE code; for serial, parallel VTRs; VTR status feedback.

# Production, master control *switchers*

Abekas Video

Circle (502)

T8 video switcher: composite, component 10-input; linear key, DSK, fade-to-black; rotary wipes; aux bus; by Michael Cox, UK.

See ad on page 47, 195

Ampex AVSD

**Circle (533)** 

AVC/Century series: high-end video postproduction, broadcast; extensive key, key mask, key memory; 2M/E 16-input to 3-M/E 32-input; editor interface; optional ADO interface.

AVC/Vista: compact switcher; graphic display; adjustable transition times, memory setups, diagnostics; 10- or 18-input, full M/ E; two linear keyers with luma, ISO, RGB/ composite chroma, Spectrakey option.

See ad on page 39

BTS Broadcast TV Systems Circle (611) RME video switcher: production, on-air; multiple, versatile and multiple mix/effects on each mix level; preview, key buses; RGB chroma, borderline key; flip-flop program/ preset buses; rotating wipes; optional DSK, control function memory, learn mode.



Until you try the new AT4462, you'll never fully realize what other mixers put you through, just to get a stereo signal on tape, on film, or on the air. Because simply adding pan pots or another output to a mono mixer is not enough for today's stereo.

#### Field Tested and Refined

We went to network and independent broadcast engineers, and leading film and A/V audio people to learn your problems and needs first-hand. And we returned again and again to test our solutions. These tough critics agree that the new AT4462 sets up far faster, provides better signal control, and

results in better audio...even in the hands of inexperienced personnel.

> **NEW AT4462** STEREO FIELD MIXER WITH EXCLUSIVE MODU-COMM"

#### Introducing Modu-Comm™

The AT4462 is designed for the real world. For instance, let's assume you're doing a simple sports remote. You set up microphones for the sportscaster and the color announcer, plus a stereo mike for the ambient crowd noise. Normally you would also have to run a

CFM upgrade: Control Function Memory for RME; stores 100 mixer settings for individual, sequenced events.

BTA-2300 automation: technical machine control, distribution, master control switcher; H-P 9000 Series 300, UNIX OS, 68020 CPU.

See ad on page 59

**Central Dynamics** Circle (629)

Strata-7 switcher: video production; 7-level with µP control; Super SFX processing for five overlays, two backgrounds through keys, titles, non-additive inserts

CD-400LE switcher: production; 16-input, 4-bus; three independent key levels for DSK (four selectable inputs), separate key, fill inputs; sequential effects generator (SFX) for 7-combinations of mix, wipe, cut transitions independently. Series-690 switcher

See ad on page 53

Michael Cox Electronics **Circle (675)** T8 video switcher: composite, component 10-input; mix/effects on program, preset, key buses; linear, DSK, fade-to-black for key flexibility; dual pattern generator, rotary, clock wipes; aux bus; auto non-sync detection

Circle (705) Digital Services/DSC SX-2000D switcher: upgrade, on-air, production or post; auto playback MLE sequences; access all switcher M/E, key, effects functions; manual, auto transitions defined by frame rates; two Z-80A µPs; SCAN rapid sequence review.

Circle (718) **Echolab** 

DV-5 switcher: 10-input production switcher; two mix/effects systems; autotakes; Soft-Take: computer control; contact closure editing interface;  $\mu P$  for system calibration automatically or manually, evaluates signal, changes setup level, wipe positioning.

Circle (751) For-A of America

PVM-600: 12-input, 4-bus; compact; three video black outputs; independent autotransitions for effects, program, DSK, tadeto-black; separate background, border, DSK matte colorizer.

See ad on page 111

Grass Valley Group Circle (772) Model 200: 20-primary input; two cascaded M/E systems, each with two keyers; standard DSK, full preview, E-MEM effects memory; linear, luma, chroma key; RS232/ 422 ports for editor interface, dual serial

Digital switcher: prototype component digital production switcher; demonstrations with Sony, Quantel, Rank Cintel.

See ad on page 9, 181, 183, 185, 187

Ikegami Electronics Circle (798) DSS-5108C switcher: digital component; integral A/D converts  $\bar{Y}/R-Y/B-Y$  to 4:2:2; NTSC composite signals for superimposing input; CCIR-601 interface option; 8-input Y/ R-Y/B-Y, RGB, YIQ; three super inputs. one key; compact design.

See ad on page 146-147, 169

Intergroup Video Systems Circle (808) 9600 switchers: production; 16- or 24-input, with 1-2 mix effects; REFEX effects memory stores 'snapshots' of panel, smaller functional groups; M4 multielement, multiplane, multilevel memory keying; linear key, DSK.

4001-pattern generator: digital; up to 30 matrix wipes to luminance key input: frame accurate transitions; GPI/RS-422; 0-99 frame transitions, 0-3.3s; normal, reverse.

See ad on page 191

JVC of America Circle (821)

KM-3000U component switcher: 8-input system for Y/R-Y/B-Y video; three RGB for DSK input; 23 wipe patterns; luma/chroma key, color matte generator; integral sync generator; RS-422.

See ad on page 19

Ross Video Circle (995)

Model 210A. 10-input production switcher; MLE; DSK, memory functions of key setups; three matte generators, three auto transitions units.

Model 216A: 16-input switcher; MLE; DSK, encoded/RGB chroma, analog border keys; RS-232/-422; 12-event setup memory.

Thomson-CSF Video Equipment

Circle (1083)

TTV-5650 system: for digital component production, post; meets 601/4:2:2 spec; input/output data rate 243Mbits/s, 9-bit serial sampling, 8-bit parallel; 15 serial inputs; nine color background generators; programmed transitions; effects memory; four pattern generators, three digital chroma

See ad on page 177

wired or wireless feed to the sportscaster for his cue phone.

But with the AT4462 and Modu-Comm, cue is fed through the announcer's mike cable already in place. Add a small accessory decoder to the end and plug both the cue phone and the microphone into the same cable. Cue can be program, an outside line, or "talk over" from the mixer. No extra wires, no crosstalk, and no change in audio quality! Nothing could be simpler or more efficient.

# Now, No-Fuss Stereo

Actual stereo mixing is equally straightforward. The sportscaster and the color announcer in our example appear on separate pannable inputs so they can be centered as desired in the sound field. The stereo crowd pickup goes to a stereo input, with clutch-ganged controls for one-hand level control. And there's a second stereo input for another mike or line level source

(a second field mike perhaps, or for pre-show interviews on tape).

### True Stereo Limiting Plus LEV-ALERT

Adjustable limiters can operate in tandem, or individually as you prefer. And our Lev-Alert system can give you peak level audible tone warnings in your headphones when you can't watch the VU meters. Trust Lev-Alert to keep your standards high...even when it isn't easy

# Take A Close Look

When you examine the new AT4462

you'll see a host of other features to help you do your job: Cue on every channel .. Separate headphone amplifier...Phantom power for all types of mikes...Three-frequency tone oscillators...Slate mike...Supplied carrying strap and protective case...Powered either by internal 9-volt batteries or any external 12-18 VDC supply, any polarity.

# A New Era in Stereo Begins

We've made the new AT4462 a working tool that helps you and your staff take full advantage of the production values stereo has to offer. And a hands-on test will quickly prove it. To learn how the AT4462 can help you create better audio every day, call or write us now.






All inputs

All Inputs and Outputs Transformer-Coupled



MODU-COMM







LEV-ALERT" for Audible or Visual Peak Level or Limiting Warning Inputs with Dual-Clutch Controls

Stereo Limiter Switchable to Dual Mono MODU-COMM\*\*
Full Duplex
Communication ove
Existing Mic Lines

### 3M Broadcast and

Related Products Circle (1085)

324 Master Control: TV on-air switcher; performs keys, dissolves, cuts, transitions; 32-input A/V, four assignable inputs with alphanumeric readouts, full audio-over/under capability.

Utah Scientific

Circle (1112) MC-502B: master control; 16-bit µP supports present functions, future enhancements; SAP channel switching; six VU meters; selective metering, listening to three audio channels.

SAS-II: automation for MC-502B or other master control systems; menu driven through color displays; word-processing log editing.

See ad on page 33, 163

Vital Industries

Circle (1133)

Vital-3000 switcher: 26-input, two M/E or three M/E systems, four inputs and two edgers per M/E; extensive keying capability includes linear, chroma and line keys; simultaneous upstream/downstream mix/ wipe with independent rate; IEEE-488 links panel, rack; PSAS system, independent for each M/E.

3000+ switcher: all features of the 3000 system with continuous pots for instant memory override; independent DSK source and fill buses; for post production.

# **Prompting systems**

# TAKE IT ON THE ROAD. SEE WHAT IT WILL D



Rack-Pack™ cases are tough. ' Hit the road with them and you'll know just what we mean. Bumps and jolts typical of location shooting can take its toll, even when you're being careful.

That's why we put those unique little ribs in the pliant high density polyethylene shell, to absorb shock. The Rack-Pack does just that, it repeatedly handles virtually all impact. Minimal vibration reaching the interior is instantly overcome by the elastometric shock mounts supporting the rack frame. Delicate equipment remains totally unharmed.

Water tight? You bet And, versatile because Rack-Pack opens both front and back, so everything can be

prewired in advance. You can be up and running in minutes, not hours. Also, interlocking Rack-Packs can be stacked to form modular workstations.

So, the next time you and your equipment decide to hit the road, you'll be better off leaving those fragile old plywood and fiberglass cases at home. Move out with Thermodyne cases, and you move out with total confidence.



20850 Alameda St., Long Beach, CA 90810 (213) 603-1976

Circle (81) on Reply Card

**Broadcast Dynamics Pty Ltd Circle (601)** CUEWORD-IV: computer prompter; 8088 μP; 640k, expands to 1MByte; word processing in 16-, 40-, 80-column modes; function key controls; roll mode; dual screen mode; 4 foreground, 14 background colors; parallel printer, communications ports.

Comprompter Circle (657)

Totaprompter-PC: computer prompting system uses Toshiba T1100 Plus portable PC, dual drives, fold-up LCD screen, ac/dc power; 9" or 12" monitor/mirror with lightweight camera tripod mounting; software available separately from hardware.

ENR-PC: PC compatible, for prompting, newsroom scripting; software available separately from hardware.

Compu-Prompt

Circle (658)

Podium prompter: full-color display, smooth scrolling; invisible to audience; instant, random access to any point in text; 8-bit 6502  $\mu$ P; interface to IBM-PCs and other computers via modem.

System/software support: extended memories, to 80 minutes; up-loadable userdefined character sets; file transfer utilities for most computers; text decoupling from IBM and other word processors; extended warranty programs.

**Computer Prompting** Circle (661) CPC-2000 teleprompter: captions and prompting from IBM or compatible computer based system; minimum 256k EGA and RAM memory with two disk drives; line 21 encoder; hand controller connects to game adapter.

CPC-1000: computer teleprompter system; essentially like CPC-2000, without the captioning/line 21 encoder capability.

Listec Video Circle (858) A-5000 prompter display: stand-alone unit for formatted prompting text created on host computer; may be addressed by host computer; interconnect through modem; to 9,600 lines of text; driven from word-processing software; -5001 control box; -5002 speed control; -5003 color option; -5004 international character set option.


Circle (964) QCP Mark I: computer prompter software for IBM PC and compatibles; variable speed, bi-directional, smooth scroll; two upper/lower case fonts, two additional uppercase fonts; multi-lingual characters; compatible with PC-DOS ASCII files.

Tekskil Industries Circle (1062) 909C prompter: light-weight system; membrane seal on computer keyboard; internal switch for NTSC, PAL; vacuum fluorescent display.

Telescript Circle (1067) Computer prompters: based on C-64 and IBM computers.

# Telecine, film-related products

AF Associates Circle (513) Marconi B3410: telecine system.



# Beat the traffic.

M/A-COM opens up a new lane for broadcasters with our new 18GHz microwave system.

If you've been looking for an open frequency at 7 or 13GHz, you're not alone. In many areas, they simply aren't available: there's too much traffic and not enough

spectrum.

M/A-COM's new 18GHz microwave system gives you another option: a wide-open band which the FCC has assigned to broadcast. It gives you 50% better link availability (or 40% longer range) than 23 GHz, and none of the congestion of the lower frequencies.

The MA-18CC is a fullyfeatured microwave system, designed to meet or exceed all RS-250B short-haul performance specifications. It is field tunable, and a single gunn oscillator covers a wide selection of frequencies so spare parts can be kept to a minimum.

For over 20 years M/A-COM MAC has specialized in providing microwave radio equipment to broadcasters. Every unit

with our name on it is built in our own factory, so we not only control the quality, but we know how to service it.

For more information on how you can streamline your microwave needs, contact M/A-COM MAC, Inc., 5 Omni Way, Chelmsford, MA 01824, (617) 272-3100.

Product cannot be offered for sale pending FCC notification.




Circle (82) on Reply Card

MACCH

# STANTRON

# 



BTS Broadcast TV Systems Circle (611)

FDL-60 film scanner: CCD line sensor technology with digital frame store; offers slow motion, programmable freeze/defreeze, variable speed from 16-30fps, preselection of negative film stock types; integral manual color correction operates with programmable reproduction system.

FRP-60 telecine programmer: companion to FDL-60 for color correction by individual frames; store, recall of PanScan, transport, audio and customer-definable functions.

See ad on page 59

**Dwight Cavendish** 

Circle (626)

Copymaster Telecine: flying spot scanner; interchangeable film gates for 8mm, 16mm, super 16mm, 35mm; 35mm wet gate optional; floating scan window eliminates CRT burn; NTSC, PAL; positive, negative film, pan-scan; compatible with standard color correctors.

# KEM Elektronik Mechanik GmbH

Circle (829)

EdgeWriter: encodes film data, reel numbers, scene/take, edge code numbers to SMPTE LTC and VITC user bits; interface to Lake Systems with Macintosh computer. KEM Telecine: portable film-video transfer system; with Edgewriter; window display of film data; multi-track sound.

**Multitrack Magnetics** Circle (1193) ST-35E/DCS: high speed projector; reversing system; electronic intermittent; smooth transition from incremental mode to 6x speed; transition point adjusts 36 to 48fps.

Circle (910)

Laser telecine: HDTV Hi-Vision film-to-tape or HDTV air; laser reads HD film source; optional use of 16mm and 35mm cine, 35mm slides; cooperative project with NHK, Japan.

Hi-Vision recorder: HDTV 35mm laser filmfrom-video transfers.

Sound recorder: optical sound using laser source; 35mm film media.

Circle (929) VSS-1/VSS-2: video slide scanners: 80-slide capacity carousel; self-contained operation

possible; color bar source; optional random access, 750TVL resolution; composite,

RGB outputs. Optical Disc Circle (935) Model-615: pulldown processor; eliminates exact relationship between film and video frames; inserts flag in vertical interval of

first field of each new picture; telecine

sends frame advance signal.

Circle (959)

FreezeFrame video recorder: makes print (4"x3" Type 339) or 35mm transparency images of video picture, captures NTSC signal from any video source; allows color, luminance adjustment, raster-fill; applicable to computer output at 15.75kHz in RGB/ TTL mode.

See ad on page 117

Rank Cintel **Circle (977)** 

ADS Amigo: telecine preprogrammer, for broadcast telecine system; functions include varispeed, auto edit, auto error correction, Panscan, X-Y zoom; color balance. gain, gamma, pedestal can also be controlled.

Digivac-3 aperture corrector: for enhanced MK IIIC flying spot telecine; coarse, fine vertical aperture correction, coring for 16mm, 35mm and anamorphic film; eliminates noise from over-correction of diagonal detail.

See ad on page 159

Research Technology Int'I Circle (983) TV-2000 enhancement: film editing system; PHASAR non-contact defect detector; previews, edits from 0-400ft/min; inspects, surface cleans film; QUIK-TRAC speech processor for normal sound pitch to 2x speed: optional EM-480 liquid cleaner.

# Video monitors, TV receivers, **Projectors**

ASACA ShibaSoku **Circle (553)** CM44A1/CM43A1 monitors: dot/inline CRT; three NTSC inputs: H/V delay; H-AFC select; CM44, 500TVL resolution; CM43, flat screen.

**Barco Industries** Circle (578) CVS37/51 monitors: 14", 20" CRTs offer slot-mask in-line P22 or dot-mask in-line gun EBU/SAP choices; encoder choices include quad (NTSC-3.58, NTSC-4.43, PAL-B, SECAM), PAL-M or PAL-N; µP-controlled auto setup; remote control for single or multiple units.

Digital Interface: two serial, one parallel CCIR 601 4:2:2 data streams at 243Mbits/s; plug-in module.

Analog Interface: plug-in for parallel component video standards, including RGB, Y/ Pr/Pb, Y/I/Q.

Input module: five additional coded inputs for CVS monitor; modify to four coded video, one external sync input.

See ad on page 170

# Conrac

**Circle (668)** Model 2660: monochrome monitor with 15' diagonal CRT; replaces DZB series with 25MHz bandwidth, 800 TVL resolution, D6500 phosphor; 2-input, modular.

6545/6550 Micromatch: production model of color monitor with automatic setup capability of 20s per unit; 13", 19" dot-mask PIL CRTs use 0.31mm and 0.44mm dot pitch; digital beam current feedback; auto NTSC, PAL sensing.

### Information Display Systems

Circle (802)

Eidophor: multistandard HDTV projector; to 40-foot widths for 1125/60 standard; aspect ratio 16:9; 3,500 lumen output.

JVC of America Circle (821) VM-R190U monitor: 19" CRT, 0.4mm pitch, 600TVL resolution; comb filter; component, RGB analog/TTL inputs; cross-pulse.

See ad on page 19

Mitsubishi International Circle (894) AM-3501R: 35" monitor with auto variable horizontal scanning from 15-35kHz; compatible with IBM PC PGC/CGA/EGA graphics; high res CRT; 2-channel audio, speakers; NTSC/RGB, RGB/mono TTL

### Panasonic Industrial Company

**Circle (945)** 

BT-D1910Y monitor: 19", 550TVL resolu-

# TAPE MACHINE TESTING AND LOTS MORE!

Tape machine testing is just part of Audio Precision System One's repertoire. For tape, System One does

- response on stereo machines—or multi-tracks to 192 tracks
- distortion across the entire spectrum
- wow and flutter, rotational and scrape
- · 501
- separation (worst-case crosstalk on multi-tracks)
- azimuth adjustments
- phase vs frequency
- · gap scatter on multi-tracks
- spectral analysis of noise

ANALOG TAPE: System One tests VTRs, ATRs, reel-to-reel, cart, cassette formats—two or three head—using tapes you make or standard reference tapes, even with voice between tones.

DIGITAL TAPE: System One's -100 dB (0.001%) distortion levels make it the selection of the leading manufacturers of digital recording systems. Try measuring the -85 to -90 d3 distortion 16-bit PCM systems. with a test set with -75 dB residuals!

AND LOTS MORE: Audio Precision's System One tests all audio equipment in your inventory—compact disc players, consoles, power amps, distribution amplifiers, switchers, transmitters. Even acoustical tests on loudspeakers and microphones.

Features such as:


- three forms of imd including transient
- complete, automatic custom test procedures created without knowledge of programming languages
- fast on-screen graphic or tabular results
- low-cost graphic hard copy via dot matrix printers

make System One the most powerful choice in audio testing

Call or write Audio Precision today for complete technical data and prices on System One.

Audio precision

P.O. Box 2209, Beaverton, OR 97075 503/627-0832 1-800/231-7350



Circle (84) on Reply Card

tion; standard pulse cross, underscan, blue-gun only mode; 2-line VTR, RGB inputs; presettable controls; A/B split; selectable Comb/Trap filtering and AFC. (BT-M1310Y uses 13" CRT).

BT-S1000N monitor: 10" CRT; ac/dc; 300TVL resolution; normal, underscan modes; pulse cross, blue-gun only; 8-pin VCR and RCA audio/BNC video inputs.

ST-1000M monitor: 10" CRT unit for 300TVL resolution; comb filter; targeted for industrial, scientific applications.

CT-1030M monitor: 10" 300TVL display with BNC video, RCA audio, 8-pin VCR inputs; comb filtering; magnetic shield.

See ad on page 91, 93, 95

Sony Broadcast Products Circle (1023) IDX-5000 Indextron: 5" color monitor, 10x brighter than conventional displays with improved beam efficiency.

See ad on page 24-25, 98-99

Sony Professional Video Circle (1152) PVM-2030 Cubic: 20" Trinitron monitor; 560TVL resolution or 640x200-pixel analog RGB IBM CGA image; stack easily to video wall displays; hidden touch panel controls; dynamic focus, velocity modulation scanning; beam current feedback.

VPH-1040Q Superbright: video projector, with 900TVL RGB, 520TVL composite resolution; twice light output of previous models; for 72-250" diagonal image; amplifier, speaker; BNC connectors; IBM CGA displays with adapter.

See ad on page 40-41

**Tektronix** Circle (1063) 650HR-C monitor: component, composite picture display; for use with WRM-300 component analog waveform monitor, TSG-300 component test signal generator.

See ad on page 28-29

**Telex Communications** Circle (1073) MagnaByte: computer image projection system.

See ad on page 87, 96

### Thomson-CSF Video Equipment

Circle (1083)

Digital monitor: developed with Barco Industries; display of integrated digital decoding of digital video images.

See ad on page 177

#### Circle (1129)

AVM-19s: 19" diagonal color monitor; integral audio speaker; A/B/VTR inputs; blue gun, pulse cross, underscan; keyed back porch clamp; int/ext sync; external demod input; switchable comb/notch filter: sharpness control.

See ad on page 104-105

Zenith Circle (1199)

SC2791-series: digital System-3 TV receivers; integral World Teletext decoding; digital comb filter; stereo; on screen displays of viewer preference features.

# **Processing** Equipment

- Color correctors
- Encoders, decoders

- Frame synchronizers
- Keyers
- Standards converters
- Sync generator systems
- Time base correctors

AF Associates Circle (513) AVS ADAC: standards converter, frame synchronizer, TBC.

**Aston Electronics** Circle (556) Acron 610N: linear keyer/encoder; antialiased titles with shaded backgrounds.

### Circle (574)

ADAC: standards converter, frame synchronizer, TBC; motion processing with adaptive 4-field interpolation; adaptive comb filtering; 9dB luminance, 12dB chroma noise reduction; RGB, YUV, YIQ, composite video are standard; CCIR-601 spec.

#### Broadcast Video Systems/BVS

Circle (608)

CDK-100: component DSK keyer; fade-toblack in mix or mix-key modes; remote RGB, Y/R-Y/B-Y selection; internal mix-key for component into component; external allows keyhole pattern from composite sig-


Masterkey linear keyer: linear, normal key, seamless inlay, antialiased edges; adjustable key slope; mix-to-key; sensitive to 5 IRE level differences.

Vistek decoder: converts composite NTSC, PAL to RGB, YUV; (see Vistek).

See ad on page 196

# **Short Interval Audio Testing (SIAT)**

The Short Interval Audio Testing was conceived by CBC (Canadian Broadcasting Corporation) to provide a day-to-day surveillance of stereophonic audio program network transmission parameters. The testing is performed during short broadcast transmission intervals of a few seconds only. The measurement system, developed by SCHMID TELECOMMUNICATION, consists of a test signal generator and several measuring receivers. The latter are automatically synchronized to the test signal sequence received. The system measures all important transmission parameters, and the receivers compare the measurements with preprogrammed limit values for an automatic go/nogo decision. The receivers print out the results together with time and date, and store them for a later remote access after suitable interrogation. Additional equipment necessary to automatically insert the test signals into the transmission lines is also available.



# Schmid Telecommunication Zurich

Rieterstrasse 6 CH-8002 Zurich Telephone + 41/1/206 11 11 Telex 815 875 sz ch BTS Broadcast TV Systems Circle (611) XD-CD 7184 encoder: digital; converts RGB, Y/Pr/Pb analog to parallel bit-encoded CCIR 601 compatible signals.

LDK4210 sync generator: genlocking master sync/subcarrier generator; available in NTSC, PAL, PAL-M, PAL-N, SECAM.

See ad on page 59

Crosspoint Latch **Circle (677)** Model-6070: RS-170A sync generator; genlock, SC/H phase measurements; SMPTE color bars, 1kHz audio tone; six color black outputs; ID color lock pulse, field ID pulse, S/CH ID pulse.

Model-6051: precision RGB-NTSC encoder: integral RS-170A genlock sync generator; supplies sync, subcarrier outputs; selfchecking with internal bar generator.

Faroudja Laboratories **Circle (744)** CFD-N decoder option: high quality NTSC-RGB comb filter decoder; optional chroma enhancement eliminates ringing, apparent loss of chroma bandwidth; 1H+1.5µs delay option, matches RGB delays for colorkey with RGB, NTSC composite signals.

For-A of America **Circle (751)** FA-740 dual channel TBC: parallel 8-bit component processing; independent TBC, freeze-frame, dropout compensation for A, B channels; mosaic, paint, strobe-freeze effects on A and B; other effects on a separate effects channel.

CCS-4350 color corrector: internal sync; gen-lock; adjustable vertical blanking in 1H increments from 10H to 21H; independent RGB controls.

See ad on page 111

Circle (753) Fortel CC-2 color corrector: component operation for RGB, Y/R-Y/B-Y, M-II; plug-in change

for 525-, 625-line standards; black, white, gray color balance; black/white gamma; track ball control; hue, saturation, luma adjusted separately.

**GML** America Circle (766) System Processor: TBC, frame store synchronizer; modular design expands from single channel TBC with digital effects to dual channel operation and eventual extension to dual frame store; four NTSC inputs, two advanced reference outputs; 260TVL resolution; 58dB SNR; 8-bit Y/U/V processing.

**Graham Patten Systems** Circle (771) VAMP: video audio multiplexing process; combines baseband video, four digital audio channels, aux data channels for transmission over satellite, terrestrial links; cooperative project with Dolby.

See ad on page 112

**Grass Valley Group** Circle (772) STM-85N module: decodes encoded subcarrier signal of GVG-9500 generators to discrete sync, blanking, subcarrier, V1 and color black signals; -35, +27µs phase control; 2H advance, 1H delay; subcarrier, Hsync/phase relationship constant.

CV-25N encoder: fits CV-20 series trays; two NTSC outputs from composite, non-composite RGB; pulse regeneration of blanking from sync; integral alignment generator. DS3 products: #4500 video codec for bidirectional transmission of NTSC, with four asynchronous DS1, 2-audio, 4-voice and 1data channels; digital cross connect network management: 87DS3-PSW protection switch per pair of bidirectional DS3 transmission lines, acts upon sensing loss of incoming signal or external switch clo-

SCB-100N generator: 9500-series NTSC/ SMPTE color bars, tone; SC/H-phased.

Model 9550: sync generator changeover switch; monitors on-line and backup generator; visual, audible alarms; LED status, diagnosis.

See ad on page 9, 181, 183, 185, 187

Circle (781) Harris Broadcast Group #642 TBC/synchronizer: separate inputs for synchronization, TBC modes; clean switching between modes; freeze-frame; Smart Noise Reduction for 12dB video noise improvement.

J-Lab Circle (819) SAST-1048/2048: safe area title generators, by Field Engineering.

JVC of America Circle (821) KM-F250U TBC/synchronizer: NTSC, Y/C and component video multiformat 1-frame memory; converts among components for KM-3000U switcher; complies with CCIR 601, RS-170A; RM-P250U remote unit also controls KM-F250U effects package.

See ad on page 19

Leitch Video **Circle (852)** SPG-1300N sync: NTSC model; for master/ slave operation; option with 2600TG signal generators for 12-bit digital test signals; dual RS-170A outputs.

MTG-2600N generators: modular products in rack frames with genlock; eight related

# TO HELP YOU SURVIVE THE JUNGLE

# ONE OF SIX KITS AVAILABLE **SEE YOUR DEALER!**



(818) 843-6715 • (212) 691-4720 (213) 849-6811 • (312) 994-3170

Circle (86) on Reply Card

# New Class A FM Power

- Filament voltage regulator
- Automatic SWR circuit protection
- SWR output power foldback
- True RMS filament voltage metering
- 2/4-shot automatic overload recycle
- Automatic RF power output control
- AC power failure recycle
- Remote control interface
- SCR power control
- Internal diagnostics
- Solid-state IPA





# 5,000 watts FM

Continental's NEW 815A FM transmitter is totally solid-state. except for a 4CX3500A in the final amplifier. An 802A exciter is on board to deliver a clean, crisp

signal. The harmonic filter is contained in the 815A for easy installation. Call your local Continental Sales Manager for complete information.



Transmitters: 1 to 50 kW AM and to 70 kW FM • FM antennas, studio & RF equipment @1987 Continental Electronics/6388

Continental: For a Sound Investment

signals available in 525-line NTSC, RGB, YIQ, B-MAC, M-II and others.

See ad on page 77

Lenco Circle (854) PSG-313A: sync generator; meets RS-170A specification; multifunction genlock includes PC-lock; optional temperature controlled VXCO.

Merlin Engineering Circle (883) ME-888 standards converter: all TV standards, including PAL-N; two motion interpolation modes; SECAM output encoder optional; by Snell & Wilcox, UK.

Microtime Circle (889) VISION 4: digital processor/recorder; 160s capacity, expands to 340s; CCIR-601 interface; inputs/outputs for RGB, Y/R-Y/B-Y analog, 4:2:2 digital, optional NTSC encoder/decoder; time code interface; single frame capability; multi-layer production with various keys; by PVK, West Germany. Tx2 TBC: component single, dual TBC: compatible with most 34", 1/2" VTRs, including SP; memory >1 frame for freeze, sync duty; 13.5MHz sampling of Y/R-Y/B-Y; noise reduction, chroma comb.

**Nova Systems** Circle (927) 700 TBC: 32-line memory for 34", 1/2" VTRs with advanced sync; transparent 8-bit 4xSC sampling heterodyne mode; digitally generated RS-170A output; 15x FWD/REV in shuttle operation.

See ad on page 135

Polar Video Circle (1150) PCK-1 Chroma-key/linear DSK: chroma-key with any color; fade the foreground; independently controlled hue, saturation, luma of color matte; positive, negative keying; local, remote control.

See ad on page 155

**QS1 Systems** Circle (966) Model 5500: processing amp; full regeneration, replacement of sync with RS-170A spec phasing; lock modes for SC/H, H and helical scan VTRs; bypass on loss of lock, black on loss of signal.

Quality Video Supply Circle (967) TELEcomp2000: computer/video combiner; interface for most computers with TTL digital RGB or composite video output to other video equipment; compatible with IBM PCs, compatibles, Apple, Commodore, Atari, Radio Shack and others; recordable output from mix or overlay modes.

TELEcomp1000: computer/video combiner; mix, combine, superimpose B/W genlocked camera video with computer generated text, graphics; -1000B, phono video connectors; -1001B, RF modulator, phono video; -1005B, BNC video connectors.

Rank Cintel Circle (977) Decoder: comb filter design reduces chroma crawl, cross luminance; fully adaptive; senses vertical color transitions; CCD dual line delays, render three full lines of simultaneous picture values; outputs for RGB, YUV, YCrCb components.

See ad on page 159

Circle (1181) Sierra Video Systems CIK-1 mixer: for keying two video signals; may operate with component or encoded NTSC signals for chroma keys; linear key with user-adjustable gain.

Tamron Industries Circle (1057) FOTOVIX Pro: image processor with genlock; converts negative, positive, color, mono photographic images to NTSC video; 6x zoom; cropping, image shifting; joystick color correction; vertical, horizontal image rotation BNC connectors.

Transimage Int'l Circle (1195) TS-102B/102C options: balanced in/out and unbalanced in/balanced out versions of TBC Time Sharer system.

RCU/VU-102 remote: control for Time Sharer; slide faders for audio for individual VTR audio levels; push-button VTR select; LED VU meter to ANSI stereo spec.

AIF-102 option: automation interface to Time Sharer for control of main systemfunctions; video select, fade-to-black, audio level; works with any automation system. CTS-102 module: component video provisions for Y/C dub signals from 34" VCRs (Y688 in NTSC); multi-standard operation with NTSC, PAL, SECAM possible.

TS-102S: Super Time Sharer allows 8, 12 or 16 VTRs/VCRs to use facilities of one TBC; cascaded systems.

Ultimatte Circle (1101) Demonstration: applications of Ultimatte-5 with Faroudja encoder/decoder; permits compositing from videotape to appear as RGB quality video.

Vistek Electronics Circle (1196) Varicomb decoder: conversion of composite NTSC or PAL-I/B/G to component formats RGB and YUV.

Varicomb V2044 decoder: wideband luminance and chroma decoding system with reduced cross-color and cross luminance artifacts; 2-D variable spatial filters separate color components; allows composite to component conversion for various applications.

V4030 encoder: clean or conventional coding modes of RGB to NTSC for improved picture quality, simplified studio timing.

Yamashita Engineering Manufacture/YEM Circle (1198) TBC-701: NTSC or PAL TBC; Y/R-Y/B-Y processing; field freeze mode; RS-170A gen-lock; CCIR-601 sampling; composite or dub inputs; composite, component, dub outputs; 8-bit luminance; 6-bit chroma. ENC-300 encoder: integral gen-lock and color bars; RGB, Y/R-Y/B-Y, Beta inputs;

four encoded outputs; RS-170A/EBU spec. CVS-701/702/800: computer video synchronizers; eliminates field flicker; converts computer RGB to NTSC or PAL composite video.

ENC-2000 encoder: RGB, Y/R-Y/B-Y inputs to NTSC, PAL composite.

RS-1701RB/-1702RB: dual sync generators; based on rubidium oscillator; stable SC/H phase; -1701, NTSC/RS-170A; -1702, EBU.

# Time code, timers, counters

Adams-Smith Circle (506). Zeta Three: time code and synchronizer; for ATRs, VTRs, MIDI use; reads, generates SMPTE/EBU time codes, MIDI sync signals; references song pointer to time code; 1/4frame accuracy.

Ampex AVSD Circle (533) VITC: vertical interval time code units for VPR-6.

See ad on page 39

Audio Kinetics

Circle (565) Striper: time code generator for prestriping on audio decks; allow operation at 2x, 4x play speeds.

Gearbox: converts between different time code standards.

Autogram Circle (572) Autocount clock: count-up timer; panelmount, or stand alone; count-up timer, stop watch, lap timer or accumulated time modes; maximum 59min, 59.99sec.

Beaveronics Circle (582) LED-80 clock: Favag digital display clock; operates from alternate polarity impulses; 3.15" characters may display date, time.

**Broadcast Supply West** Circle (606) ST500: Radix studio timer.

See ad on page 152

Coherent Communications Circle (649) TC-400A/TC500A: dumb/smart slates; 3wire XLR audio/mic cable connects to source of SMPTE time code; unit displays time code and pertinent take data; -500Aincludes a time code generator; -400A requires external drive.

Denecke Circle (1174) Dcode TS-1: reads, displays time code; driven by wired or optional wireless time code source; slate area for written data.

Circle (737) ES-161TZ, -166TZ, -993TZ, -991TZ: slave displays with time zone offset; operate from ES-100 series master clock or other ESE clock with ES-167 serial time code generator; set to operate at a time zone offset from master clock; 6-digit displays except -991TZ 4-digit.

**Evertz Microsystems** Circle (740) Models 120/125: general purpose wideangle displays; large characters visible from 100ft; four brightness levels; reads SMPTE/EBU time code; 120E with RS-232/ -422 ASCII, to 38.4kbaud.

For-A of America Circle (751)

TCR-3300: time code reader production models; auto, manual LTC, VITC, from still to 110x play; user bit, video title generation; SMPTE/EBU; I/O ports for external time code input, remote control.

See ad on page 111

**Gray Engineering Labs Circle (774)** FC-142 counter: counts film feet, frames from film projector or telecine; data may be in feet/frames, edge numbers/frames for 16mm, 35mm; parallel data output for user bits; integral character generator updated per TV field.

DT-213 data transmitter: SMPTE LTC, control code transmitter for master time code generation with slave decoding; displays

Continued on page 132



# HHSmith. Your exclusive connection for Neutrik® precision connectors.

Today's sophisticated audio and industrial componentry is only as good as what links it all together. And it never gets as good as Neutrik brand precision engineered connectors, only from HHSmith. Advanced interconnects that receive a level of design attention usually reserved for the finest electronic circuitry.

Take our XLR straight and right angle connectors for example. Alloy gold and silver plated contacts for ease of signal flow. Hard polyester inserts, fiberglass reinforced for extra strength. A

chuck type clamp for secure strain relief without damage to insulation. And a high reliability die-cast zinc shell, finished in satin nickel or black chrome.

Or our XLR receptacles with gold or silver plated brass pins, beryllium copper contacts and easy 2-screw mounting.

easy 2-screw mounting.

There's even an X series 3 pin male/female connection system that saves you up to 50% in assembly time. Or our same-size male/female "D" series receptacles with PC board or solder spring selection, and receptacle inserts that lock in and

out for repair without shell removal.


All examples of truly precision engineering and craft-manship. The kind that makes itself evident in every Neutrik product, including AC connectors and receptacles, phone jacks, plugs, goosenecks and transformers.

To find out more about the full line of Neutrik products, hook up with a free HHSmith catalog. Write HHSmith, 1913 Atlantic Ave., Manasquan, NJ 08736 or call (201) 223-9400 today.

# DIALIGHT

DIALIGHT • KULKA • HHSMITH

A North American Philips Company



# IT ONLY TOOK TEN YEARS TO GET TO

After ten years of research, design, and field experience, Sharp has developed two new video cameras to meet the demands of the broadcast and professional users: the XC-B10 with Saticon® tubes and the XC-B20P with Plumbicons.®

What make both of these cameras so remarkable are their features.

Like Beta and MII component output. So you can connect directly into component recorders without adapters.

And a unique auto contrast circuit to change washed out video into crisp, clean information. Plus auto knee that prevents losing your video in ultra-bright scenes.

We've even put in a unique computer-controlled clock/calendar that gives you the option of burning the date and time into your recordings for editing and archival use.

THE NEW XC-B10 SATICON®





# AND THOUSANDS OF CAMERAS THESE TWO.

THE NEW XC-B20P PLUMBICON®



The tubes themselves deliver exceptional pictures, thanks to their state-of-the-art low capacitance mixed-field diode gun technology.

And both cameras have information-packed viewfinders, multicore and triax remote units with full system capability, and prism temperature sensing. Not to mention selectable 6-12 or 9-18dB gain and rugged diecast construction with extensive EMI protection.

gain and rugged diecast construction with extensive EMI protection.

All in all, the XC-B10 and XC-B20P are truly remarkable cameras. But don't just take our word for it. Contact your local Sharp broadcast dealer and ask for a demonstration.

Then you can see for yourself the kind of technology that's made Sharp one of the fastest growing camera companies in America.



Continued from page 128

time, user bits; NTSC-30, PAL-25, FILM-24 code available from internal crystal; Gray Field Code for video-assisted film editing. TCA-143 production model: time code analyzer; reshapes out-going code with level correction; bar graphs for input level, phase; recognizes phase, bit count, sync word, sequential count error.

See ad on page 88

Kinemetrics/Truetime **Circle (831)** GPS-DC: synchronized clock for positioning system; provides time to  $\pm 200$ ns; IRIG-B time code; RS-232 interface; 1MHz, 5MHz, 10MHz squarewave, 1Hz reference pulse; for antenna positioning, position location. Model OM-DC: Omega synchronized

**Multitrack Magnetics** Circle (1193) SETC-II shaft encoder: SMPTE time code generator; replacement for time code on film; eliminates need of TC head, preamp, film track.

**QSI Systems** Circle (966) CB-2440 generator: gen-lockable, SMPTE color bar; 24-character ID; memory for 40 IDs; ID transfers to VBI for active video. Model 2400: 24-character identifier; for sat-

ellite uplink ID use; ID includes telephone number point-of-contact and operator ID, user license number and call letters.

Circle (1018) Skotel

TCR-111C reader: LTC time code unit; from 1/40x to 80x speeds; RS-232C, RS-422 data port interfaces to computer; flexible data format, communications protocols selection; time, user-bit output; reshaped LTC code output.

TCR-132 reader: LTC, VITC codes for operation from pause through 80x shuttle; auto selection of valid code; time, user-bit display; reshaped LTC code outputs; selectable character heights.

See ad on page 160

Videolab Circle (1127)

TCR-5 retrofit: time code kit; provides address track time code for type 5 VCRs; precision rotary erase gating; zero crossing detectors; 4-adjustment head base.

TCR-6 retrofit: time code kit; electronics for address track of VO-6800 VCRs; upgrades VO-6800 to most BVU-110 functions.

# Video recorders, tape, disc, RAM

Abekas Video Circle (502)

A64 disk recorder: component digital; 50s/ 100s capacities; variable and real-time forward, reverse playback, random access; RS-232/-422 interface, GPI in/out; dissolves, keys simultaneously with play, record; CCIR-601/4:2:2.

A60 disk recorder: component digital; realtime, variable speed play, forward/reverse; random access; 25s/50s capacity in 525line; 30s/60s in 625-line; RS-232/-422; time code trigger; CCIR-601/4:2:2 spec.

See ad on page 47, 195

Alpha Video & Electronics Circle (525) Sony VCR modifications.

Ampex AVSD

**Circle (533)** ACR-255 demo: digital video cartridge/spot player; composite format; expanded software, enhanced robotics.

Type C enhancements:

- · Multi-Gen Setup: optimized multiple generation performance for VPR-3/-6 with Zeus processor; 23 generations, minimal degradation.
- · Status-at-a-Glance: on-demand interactive video display for easy VTR operation. Betacam-SP series:
- · CVR-75 studio VTR: record, play, edit with AST tracking; TBC; dynamic motion control learns variable play profile, replays on command; Dolby C NRS.
- · CVR-35 field portable: RS-422, serial remote controllable from CVR-75; cuts-only editing; 30-minute metal particle or oxide tape.
- · CVR-40 studio VCR: Betacam format edit deck.
- · CVR-5 camcorder: viewfinder playback, confidence, normal playback modes; 4channel audio; 30-minute cassette capacity; compatible with tube-type cameras.
- CVA-5 adapter: interface to composite, component camera for CVR-5 recorder.
- CVA-500 playback adapter: composite color video output for in-field viewing.
- · VCR-2 remote control: for 4-VTR format mix with RS-422 ports.
- BVX-10 corrector: component color control for CVR-75 in EFP, editing duties; controls gain, gamma, black level for individual Betacam signals.
- BVR-50: TBC remote controller for CVR-75 VCR.

See ad on page 39

ASACA ShibaSoku **Circle (553)** 

ADR-5000 recorder: magneto-optical videodisc system; 10-min record/play, 18,000 still images/disc; additional discs extend time to 100 min; 16-bit quantized digital audio; simultaneous erase, record; conforms to CCIR 601.

AL2110 Reed-Solomon decoder: error correction LSI for digital VTRs and magnetooptic discs; coder, decoder circuitry; parity, syndrome generation; error location, pattern, correction.

BTS Broadcast TV Systems Circle (611) BCN-52/53 VTR: B-format; continuous slow motion from 0.25 reverse to normal playback; reduced headwear, buffer retains high bandwidth image during transition to slow motion; separate video monitoring; 2nd pair of video heads; -52 portable, -53 rack-mounted.

BCB-21 VCR: Betacam field player; search with monochrome, 2-channel audio, Dolby-C NRS;  $\pm 3.5x$  search speed; time code reader and RF modulator option.

BCB-25 VCR: Betacam recorder/player; 18.4 lbs with battery and cassette; use with KCF-1, other ENG/EFP cameras; composite, component inputs and outputs, integral time code generator, reader; external TBC connection; backspace editing.

BCB-15 player: Betacam for the studio; integral time code reader; color composite, component signals; still-frame.

BCB-40 VCR: studio recorder/player; insert, assemble editing of video, audio, time code; auto edit simulation in preview with edit monitoring; integral TBC; Y/C output; integral time code reader, generator; slow motion, search modes.

BCB-75 Beta-SP VCR: compatible playback

of existing programs, record/playback of metal particle tape; improved resolution, 4channel audio with Dolby C NRS; RS-422 serial control.

BCB-35 field VCR: record/play deck; simultaneous viewfinder, chroma, audio monitoring; two Dolby C, two FM audio tracks; RS-422 control for frame accurate editing with BCB-75.

Digital disk recorder: CCIR 601, 4:2:2 digital video disk recording prototype; control from FGS-4000/4500; 25s real time storage for animation, still-frame recording.

See ad on page 59

Elcon Associates

**Circle (724)** 

Elcon-EA1200: tape cleaner, profiler system; for B, C formats; optional optical inspection on all units.

Hitachi Denshi America **Circle (787)** HDTV digital VTR: prototype; 1,125-line, 9:16 aspect ratio, 54MHz and 27MHz 8-bit sampling of luma/chroma, 56dB SNR; 48kHz 16-bit audio, 92dB SNR; 6-channel, 108MBit/channel/sec writing speed.

See ad on page 3

J-Lab Circle (819)

Interfaces: for recording; converts video Y/ R-Y/B-Y to RGB universal component format; compatible to M-II, Betacam.

HL-79: component adapter/CCU; allows recording of components, while painting with composite.

JVC of America Circle (821) CR-600U VCR: 34" recorder; µP control system; front-load, rack-mount; full directdrive transport; 2-digit diagnostic codes; integral time code capabilities; 9-pin serial, 45-pin parallel control ports.

KR-X200U docking recorder: attaches directly to ENG/EFP camera; M-II format; uses 20-minute cassettes.

KR-X400U recorder: portable M-II VCR; NTSC/M-II conversion.

KR-X800U recorder: M-II format; for production, post production, broadcast; SMPTE time code reader/generator, 32-line TBC, noiseless slow, still modes; 9-pin serial control; FM audio.

KR-Z800U recorder: editing M-II VCR; SMPTE time code track, 45-pin parallel remote port; high-speed search; color search to 4x play; Dolby C NRS; edit in/out points.

BR-9000U time-lapse VCR: for security, surveillance; VHS, 120-hour frame or 240-hour field record modes; six camera operation with TM-9060U monitor.


See ad on page 19

Nagra Magnetic Recorders Circle (912) VPR-5: type C video recorder; portable format; joint project with Ampex AVSD; now available through Nagra/Kudelski.

NEC America/Broadcast **Circle (918)** SR-10 solid-state recorder: 34s, expandable to 136s, with true slow motion; instant access; 34s delay use; one to four channel configurations; suggested for sports, talk shows, news.

See ad on page 107

Optical Disc Circle (935) RLV recordable laserdisc: glass substrate optical disks.



There are some things that just don't belong on live TV. Static in the picture from EMI or RFI contamination. Fuzzy electronic glitches. Or maybe you're having trouble teleporting the signal to other locations and you can't tell why.

If you want to eliminate problems like these, we have a suggestion. Get rid of that outdated coaxial or microwave equipment. And then get PlessCor's fiber optic analog video transmission system.

Its got everything you need for on-location broadcasts, with performance and features

that come across loud and clear. Features like a user friendly front panel that give you total control over cable equalization and system gain adjustments. Front panel clamps for easy formatted or unformatted selection. Add to that 75 ohm and 124 ohm simultaneous outputs and it's easy to see why this is the video transmission system that really puts out.

Additional performance is available when you specify our optional upgrade cards including 4 simultaneous outputs, 2 high fidelity audio channels, and redundant AC or DC

power supply, just to name a few. Available with both multimode and single mode light emitting diode and/or laser sources, repeaterless link distances up to 60 kilometers may be supported in current cable plants.

PlessCor's AVT-13-10. Because in a business where your image is everything to us, we make the choice crystal clear. And you'll see the difference as soon as you hear the words, "You're On!"

For more information on this and our other analog video system products contact us at 818/700-0841.

MADE IN THE USA.






# Microprocessor Controlled **Klystron High Power Amplifiers**

Field-proven and recognized for wide spectrum coverage and consistent, reliable output, MCL's Microprocessor Controlled (and Standard Logic) Klystron High Power Amplifiers (SATCOM C-Band and Ku-Band) are accepted and proven by communications experts worldwide. MCL Series 10000 Klystron Amplifiers are designed to withstand variable environmental and mechanical conditions and are engineered for minimum maintenance and repair.

MCL's SATCOM Series 10000 Amplifier Systems feature a host of standard equipment and options, including:

- full microprocessor (or CMOS Logic) system control panel
- modular assembly for rapid sub-assembly access
- Motorized Channel Selectors available
- RS232, RS422, IEEE488, or Contact Remote Interfaces electrical/mechanical "no-step" or
- SCR AC line regulator drawer Beam Supply on casters; all other
- assemblies on slides ruggedization for transportable
- applications
- and more!

MCL is the leader in the field of amplifiers and allied equipment for the field of satellite communications. MCL offers a complete line of products, at competitive prices, quality-tested and proven to provide unexcelled performance.



Microprocessor amplifier shown

Write or call MCL today and write or dail MCL toolay and request your FREE copy of Brochure #1001 (Microprocessor Logic) or Brochure #9009 (Standard CMOS Logic) for details and technical specifications.





MCL, INC. 501 S. Woodcreek Road Bolingbrook, IL 60439 312-759-9500 TWX 910-683-1899

Manufacturers of TWT and Klystron Amplifiers for Satellite Communications. 24-Hour Sales and Technical Support for Immediate Service Worldwide.

Circle (91) on Reply Card

# Panasonic Broadcast Systems

Circle (944)

AU-505 portable: M-II play deck for office playbacks; two standard audio tracks and 2 FM audio channels from multiplexed chroma track; Dolby C NRS; A/V, integral modulator RF outputs; LCDs display time, frame number with CTL/UB/VITC/LTC, battery life; infra-red remote control.

AU-620 player: M-II studio unit doubles as deck for M.A.R.C.; trim keys control tape speed by  $\pm 10\%$ ; integral TBC, VITC/LTC time code reader with auto mode switching; 9-pin RS-422 or 50-pin parallel interfaces; two standard, two FM audio channels.

M-II accessories:

- · AU-ER65 encoder remote controller for encoder block functions of AU-650 VCR or AU-TB50 TBC
- · AU-WR65 waveform remote control for monitoring signal levels from four AU-
- · AU-IA35 transcoder for conversion of M
- AU-SW65 video/audio switcher for A/B roll, component/composite input selection

See ad on page 91, 93, 95

**Pinzone Communications** Circle (957) TRC-100 service: parts, service, refurbishment program.

#### Quantel Circle (969)

Central Lending Library Enhancements:

- Optical disk store: More than 1,500 frame storage on each side of optical disk; instant random access recall.
- · Fiber link: interconnects rack equipment for satellite digital library systems to Central Library from distances of 1,500 feet.

### Research Technology International Circle (983)

Tapechek 22-DG: video dropout detector, time code generator; evaluates and stripes time code in one step; records black, allowing LTC or VITC time code and user bits; hardcopy printout of tape condition; alphanumeric display of time code, dropout

Tapechek-6120: 1" evaluator, cleaner; operates at 20x play speed; Micro-Pulse multitrack dropout detection system; color CRT display of tape condition.

### Sony Broadcast Products Circle (1023) Betacam-SP production models:

- · BVV-5, portable recorder; Y, CTDM playback in viewfinder; VA-500 adapter for infield color playback or direct microwave.
- · BVW-503 Saticon-tube camcorder with
- BVW-505 CCD camcorder with BVV-5 re-
- BVW-530 Plumbicon-tube camcorder with BVV-5.
- · BVW-35, portable recorder/player for infield editing; VITC/user bits time code; four audio meters; 30-minute record/play time.
- BVW-75, studio recorder/player; 30-/90minute cassette lengths; 32x shuttle speed for B/W, 5x for color; improved Y-frequency response; integral diagnostics, dynamic tracking; B, C component outputs; RS-422 interface to edit controller.

BVH-3000 Type C VTR: VLSI circuitry for improved control; air-threading; 10-point cue memory; sync track for full slow motion; BVH-3050 TBC; RS-232C interface option

*DVR-1000:* CCIR-601/4:2:2 component digital recorder in production.

*U-matic/SP Type IX:* 330TVL with 1.2MHz luminance carrier; 6-digit frame code system; RS-232C and 33-pin parallel interface; bidirectional search; lower profile; Dolby C NRS; Sendust audio heads; *VP-9000* player, *VO-9600* recorder/player.

*VP-7000 player:* replaces -5000; with most features of Type IX U-matic machines, but not SP capability.

See ad on page 24-25, 98-99

Sony Information Services Circle (1156) MVR-5500 Pro Mavica: still video recorder; 50-field/25-frame images per 2" video floppy disk; 360TVL resolution; RS-232C port, remote control port for RM-E5500 edit control; Y/R-Y/B-Y.

MVP-2500 still player: RS-232C, 9-pin, 15-pin ports for RM-2500 program, edit controllers.

CSS-10 still system: 12" optical storage to 3.28GBytes; disk controller, frame memory; analog RGB, composite, component video; FSC-100 frame store; random access to 8,000 images; 768x500-pixel; 450TVL, 52dB SNR; RS-232/-422 interfaces.

**Steenbeck** Circle (1040) *ST-7223:* studio magnetic film recorder, reproducer.

TASCAM Circle (1058) TEAC/LV-200A: laser videodisc recorder; 108,000 stills or 2 hr play time with 30cm disc; input from camera, VTR; dual audio channels; optional film video processor; time-lapse capability; random access retrieval with 1s search through 54,000 frames

See ad on page 45

### Thomson-CSF Video Equipment

Circle (1083)

TTV3505 VCR: Betacam SP recorder for use with TTV-1640 CCD camera system.

See ad on page 177

# Weather graphics, radar, data systems

Accu-Weather Circle (503)

Front door 750: PC hardware/software package; receives, archives satellite-delivered weather graphics.

Siswriter 2000D: plain paper printer for DIFAX weather maps; high resolution; 4-hour maintenance program.

*NEWRAD:* radar, display system; multiple observations hourly show advance, arrival and retreat of precipitation.

Airport Traveller: weather advisory system.

Advanced Designs Circle (510) Doprad-II software update: for Doppler weather radar; 768x484x8 resolution; pull-down menus, windows, icons; touch con-

trol membrane radar screen; map builder feature.

Alden Electronics Circle (517) C2000C radar: remote weather system; col-

Continued on page 138

# DIGITAL BELTPACK

featuring R.M.K.\*



- ➤ Smaller
- ▶ Lighter
- ► Higher Output
- ► Electronic Switching
- ► Compatible with existing Clear-Com

\* Kills all open mics from any remote location.

For more information on new features and models, contact your local dealer on

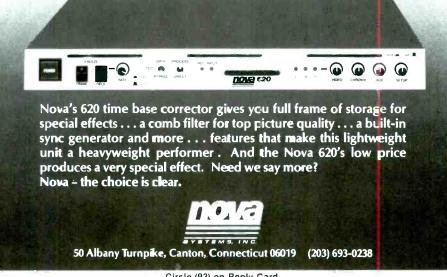


1111 17th Street San Francisco, CA 94107 • 415-861-6666 Export Division: PO. Box 302 Walnut Creek, CA 94596 • 415-932-8134 Telez: 176340 OLEAR-COM WNCK

Circle (92) on Reply Card

620

... and We Throw in the Sync.



Circle (93) on Reply Card



One Tape for a True Picture.

If digging for oil is the story, digging for news will take you there. And the tape you take is the 3M ¾" MBR™ Videocassette—created to exceed even our widely acclaimed MBU Videocassette. Designed with our exclusive Anti-Stat™ System—to reduce its static charge and help prevent the dust buildup that causes dropouts. To give you a true picture.



One Tape Stands True.

We see our job as being the same as yours—to give a clear picture of the news. And that's been our job since we invented videotape 30 years ago.

That's why we stand by you—with the largest support force in the field.

And we stand behind you—with some of the most advanced research in the industry.

All to keep our standing—as number one in the world of the pro.

NUMBER ONE IN THE WORLD OF THE PRO





Continued from page 135

lects precip. data from NWS radar; displays intensity overlays on map backgrounds; higher intensities take precedence; sweep line, zoom, multimemory; ground clutter suppression.

See ad on page 49

ColorGraphics Systems Circle (651) LiveLine PC: weather graphics for IBM PC/ AT; animated looping, color cycling; auto map drawing; paint capabilities; interface to weather information services.

LiveLine IVA: enhanced animation modes for cel, image looping; improved user control; text shading with vector fonts; Ethernet LAN option.

LiveLine V: weather graphics; 32-bit/pixel architecture; cut/paste, stencil, pan/zoom, full-color, paint, animation; compatible to weather data services; extensive map library; optional interfaces to Doppler radar; RRWDS dial-up radar; Ethernet LAN to Art-Star.

Kavouras **Circle (826)** 

AP-series: Triton graphics/animation; art, paint features; speed improved by 10x; improved scaling, rotation; in-betweening, zoom, pan, scroll, synoptic weather animation modes; GEOS satellite, radar animation at 30fps; 64,000 colors.

Surecasting: weather maps, charts from Kavouras earth weather database; McIdas graphics pinpoints weather conditions more accurately.

RADAC-2000: higher resolution base maps; multiple radar images displayed simultaneously; easier image manipulation; composite radar; GOES imagery; advanced lightning overlays.

Circle (1146) SUPERseer: on-air visual shows nationwide cloud cover at 12, 24, 36 or 48 hours in future, uses NWS nested grid model with WSI enhancement analysis of upper air soundings; available to meteorologists via WSI service twice daily.

# RF/Tower products

- AM/FM radio transmitters
- TV transmitters
- ITFS, MDS/MMDS,STL equipment
- Power amplifier tubes, klystrons
- Receivers, demodulators
- Remote transmitter control systems
- RF amplifiers
- RF generators (SCA, MTS stereo)
- Satellite antennas, electronics
- Towers, hazard lighting

Acrodyne Industries Circle (505) TRH/30KA transmitter: 1-tube, 30kW highband VHF; for any CCIR standard; remote-

control interface; power interrupt restart; dual channel, stereo option; Marconi B7500

TRU-25KVC transmitter: 25kW UHF TV; stereo ready; Thomson TH-393 Hypervapotron tetrode PA operating class AB1; final stage bypass for 2kW standby, if PA fails. LL/400 TV amplifier: 400W solid-state VHF module.

TLU/200 translator: 200W solid-state UHF TV; MTS ready.

Adelphon Circle (508) RAPID: rapid antenna position/instrumentation deployment system; triangular, spring-steel mast structure; quickly extends, retracts; with guy-wire winches; 150ft height possible.

Advanced Micro-Dynamics Circle (511) TC-8 control: remote transmitter control, full supervision; Touch-Tone phone access; synthesized speech report of parameters, status; for AM, FM; TSU option installs at studio.

CDA-4 FM DA: 1-in/4-out composite audio distribution; noise <-109dB, 0-53kHz; phase error <0.1°, 20-53kHz; outputs isolated.

Circle (512) S-3217: 10kW FM transmitter; 1-tube design in single 19" rack; computer control system.

S-3185: 1.5kW FM transmitter; all solidstate; three 500W PA modules for primary operation, two 100W modules in reserve

# We've taken apart half a million videocassettes and saved our customers 2 million dollars

Before we'll reload a ¾" u-matic videocassette we take it completely apart and rebuild it inside and out. We replace wiper flaps, friction pads, tape guides and leader — everything that's needed to make the cassette test as good as new. Only then will we reload it with new 3 M videotapes or other major brands. If we can't rebuild it we won't reload it.

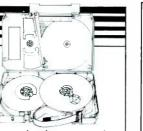
Coarc also loads new cassettes with broadcast quality videotape for Betacart and ¾" cart systems.


Custom Loaded Videocassettes (518) 672-7202 P.O. Box 2, Route 217, Mellenville, New York 12544

3/4" RELOADING □ PROFESSIONAL VHS & BETA □ 1/2" AND 3/4" CART CASSETTES

Circle (95) on Reply Card

Want more information on advertised products? Use the Reader Service Card.








**GENDRA INTERNATIONAL** 

Distributors for leading manufacturers of broadcast and communications equipment.

305•372•8845

P.O. Box 371067, Miami, Florida 33137 Telex: 525143 GENDRA MIA

# Stations looking to automate, look to IGM.



When you are thinking of using a program automation system, a number of questions come to mind. How do I handle network news? How many events of memory do I need to handle any format? How will this work with my billing system? With over 20 years of experience, IGM can help you determine how best to add automation to your operation. The broadcast industry has counted on IGM to build automation systems for all kinds of operations, from small radio stations to network operations.

We can build a program automation system for your station using an IBM-PC or compatible as the brain to

control the IGM-SC or IGM-EC automation controllers. Depending on your specific application, you can add the IGM GoCart and Instacart to handle your commercials and announcements or, if you need reel-to-reel machines or other cart machines, we can include the Studer-Revox PR-99 and Fidelipac cart machines in your system.

For information on how you can use automation successfully, call

800-628-2828 Ext. 578

# IGM COMMUNICATIONS



with ABL3157 auto-standby unit; 2.4kVA power; 5,000 hour MTBF logged.

See ad on page 143

Altronic Research Circle (526) 5800-series Omegaline: self-contained heat exchanger, RF coaxial load resistor; continuous duty power to 25kW, 50kW; 60Hz-800MHz; where water supply is not readily available.

6725-series Omegaline: RF coaxial load resistor; 25kW dc-250MHz; 31/8" w/wo ElA flange; pressurized air.

**Andrew Corporation** Circle (539) Trasar VHF antennas: traveling wave, slotted-array for highband VHF channels 7-13/ CCIR III; circular, elliptical or horizontal polarization; directional or omni (±1dB), with heavy null fill.

4.6-meter antenna: Ku-band earth station, 2° spacing compliant; delivers 25% more power than designs of like diameter; rearfed Gregorian optics; self-shielding, nonicing subreflector.

4.5-meter antenna: prime focus; simultaneously receives C-/Ku-band; on-axis 4port feed for two each linear orthogonal Cand Ku-band; improved cross polarization; high-speed drive; reflector anti-icing; programmable controller option.

2.3-meter antenna: van-mounted, prime-focus, offset-fed; 2° compliant; electronics on feed support boom; 4-port combiner; 3axis motorized drive, remote-control pan-

LDF6-50 Heliax: 11/4" foam-dielectric, semiflexible cable for FM; power handling to more than 9kW over 88-108MHz; low attenuation loss < 0.28dB/100ft.

Rigid coaxial line:  $50\Omega$  material, 3", 4" and 61/8" sizes.

AVCOM of Virginia Circle (573) SCS-200 receiver: 950-1450MHz satellite audio unit tunes subcarriers of video carrier; preset and continuous tuning, variable frequency response; AVPAND-A audio processing.

SCPC-200E receiver: FM 3.7-4.2GHz SCPC signals; four crystal-controlled audio, data channels (option for 8); selectable deemphasis, AVCOM AEM-123 audio expand-

SCPC-500 IF processor: SCPC block downconverter; converts to 50-550MHz IF; AEM-123 audio expander option.

SCPC-500.7 downconverter: C-band SCPC processor signals; downconversion to 70MHz IF; AEM-123 expander option.

**Barco Industries** Circle (578) VSD demodulators: -1 multichannel, multistandard; -2 multichannel, single standard; -2/X crystal controlled, single channel, single standard; AGC independent of picture content; visual, sound level meters

VSD-1000 stereo/dual sound: demodulator for B/G/I/L transmission standards; envelope, synchronous detection, SAW IF filter; M/N version prototype.

VSBM-1000 modulator: precision unit for B/ G/I/M/N/DK transmission standards; SAW filtering standard; stereo/dual audio option; for transmitter exciter, CATV and test systems.

See ad on page 170

**Barrett Associates** Circle (579) Satellink interface: satellite program controller; between downlink feed and local equipment; fades between satellite, local sources; silence sensor signals loss of local program.

RTU-100 Tempsenz: remote indicator of relative ambient temperature; signals change from normal temperature; interfaces to telemetry system.

Belar Electronics Lab Circle (583) FMM-3: FM frequency monitor; digital de-

SCM-2: SCA modulation monitor.

See ad on page 142

**Bird Electronic** Circle (591) 4641/42-series: single-, double-socket directional THRULINE wattmeters;  $4\frac{1}{16}$ flanged; 2.5-80kW at 50-750MHz.

4843/44-series: single-, double-socket directional THRULINE wattmeters, 41/16" unflanged; 2.5-80kW at 50-750MHz.

8575-series: 5kW dry load resistors; dc-500MHz; forced-air cooling.

8345-115: 6kW attenuator; 30dB  $\pm 0.5$ dB, usable from dc-500MHz.

### **Bogner Broadcast Equipment**

Circle (592)

DUI-series: UHF TV broadcast side-mount transmitting antennas; reduced weight and windloading.

#### **Broadcast Microwave Service**

Circle (604)

BMA-3000: dual axis auto tracker; installs on building or tower; tracks azimuth and elevation of microwave source.

ENG Stadium System: relays signals from roving camera to production center; mobile system includes directional horn; interim receiver uses hemispherical omni antenna; connects through cable or another link to

# Cablewave Systems Div/CELWAVE

Circle (613)

FLC-114": low-loss foam Cellflex cable; service to 3.4GHz, 500; 88% velocity of propagation; peak power to 188kW; black polyethylene jacket; annular corrugated cop-

Catel Telecommunications Circle (625)

D-850: tunable TV demodulator. FMS-2000: TV stereo generator. FMS-3000: FM stereo system.

Series-3000: remote satellite receiver/ transmitter system.

Microwave video, IR optical links.

Receiver: multichannel for broadband networks.

**CAT Systems** Circle (624) HQ-series: remote-control system; highspeed option for all existing CAT systems: multiple site control from multiple control sites; computer graphic display shows system status.

**CCA Electronics** Circle (628)

FM transmitter: rated 650W.

FM transmitter: for broadcast band, rated 25kW.

FM exciter.

Central Tower/CTI Circle (630) Antenna towers: all welded; to 160 feet.

Coaxial Dynamics Circle (648) 81070 Wattchman: station RF monitor and alarm; measures FWD/RFL RF power simultaneously in  $50\Omega$  lines; plug-in elements from 100mW to 100kW, 2MHz-1GHz; audible, visual alarms, 15ms response time; remote reset provision.

Comark Communications/

Thomson-CSF Circle (653) H-series transmitters: VHF TV, 5kW to 50kW; 30kW CTT-V-30H solid-state PA, 192 output transistors in hybrid combination; 50kW CTT-V-50H 1-tube visual PA; forced air cooling; automatic linearity correction. CTT-U-60SK: 60kW UHF TV transmitter; uses Varian/Eimac Klystrode in Class B operation; available Fall 1987.

See ad on page 27, 97

Communication Microwave/

**Circle (654) COMWAVE** SB100A-MRC transmitter: 100W solid-state; ITFS, MMDS, OFS; 2500-2700MHz NTSC, PAL, SECAM; separate aural, visual PAs; integral test, system status displays; broadband amplifiers require no tuning

SB-MRC series: -010, 15W; -020, 30W; -050, 50W; ITFS, MMDS, OFS in 2.5-2.7GHz

A-100S amplifier: modular amplifier for ITFS, MMDS, OFS; 2500-2700MHz; 100W solid-state; all color standards; integral test, system status display.

R10S/R50S repeaters: ITFS, external diplexing; separate aural, visual solid-state PAs.

Conifer Circle (1186)

CIT-series: 1TFS downconverters: -LN bandpass filter before, -SLN after RF stage; dual-cavity bandpass filter; pre-tuned to 4, 8, 16, 24 or 31 input ITFS/OFS channels; output pre-tuned to 4 through 31 VHF/UHF channels.

QL-series: MMDS block converter; 31channel capacity; modify for non-standard frequency scheme; compatible with PAL, SECAM; interface to CATV set-top convert-

CDPF-series downconverter: for MMDS/ ITFS where 4, 8 or 16 channels are received; for non-standard output channels; pre-, post-RF bandpass filter; PAL, SE-CAM

Paraceptor: MMDS/ITFS receiving antennas; -2515 15dBi, -2518 18dBi, -2521 21dBi gains; aluminum anodized, zinc-plated steel; H/V orientation; slotted reflector folds over radiating dipole for storage.

#### Continental Electronics/

Varian Circle (669) Type-314F AM: modular, solid-state 1kW AM transmitter; VSWR protection; stereo interface; operates unattended.

Type-814C FM: solid-state 3.8kW FM transmitter; uses single-phase power source; type 802F exciter; multiple 700W broadband amplifier modules with splitter/combiner network.

Type-815A FM: 5kW FM transmitter; 4CX3500A tetrode final; SCR power control, auto SWR circuit with output power foldback; auto power output control; IC control logic; solid-state IPA.

Series-816R driver: solid-state unit for 10-35kW transmitters; SCR power control; auto RF output control, SWR protection; harmonic filter; IC logic for control, monitor.

See ad on page 127

**CSI Electronics** Circle (679) CSX-20F: FM exciter; 2nd order PLL synthesizer.

T-40-F2: FM broadcast transmitter; CSX-20F exciter; YL-1530 tetrode in groundedscreen, grounded-grid, cathode-driven design; >70% plate efficiency; front-panel breakers; remote control.

Peter W. Dahl Circle (683) TLT-2000/-2040: tower lighting transformers; 120/240Vac systems; Hipersil steel toroid cores; pass ac, block RF; 12pF interwinding capacitance; adjustable lightning ball gaps.

Delta Electronics Circle (698) RG-3A receiver/generator: update of RG-3; frequency counter; correlation detector; high output power; use with OIB-1/-3 impedance bridges for antenna measurements.

Dielectric Communications Circle (703) DTW-series: doubly truncated waveguide; loss, windload equal to circular, but without axial ratio compensation, absorbing loads or cross polarization modes.

UHF Polarizer: adds vertical component to UHF TV pylon antennas; supplements horizontal polarized radiation of new or existing antennas; 8-layer assembly of full-wave dipoles; pressurized radomes cover dipole feed points.

Circle (723)

K3672BCD klystron: external cavity; 470-810MHz (Bands IV/V); rated 60kW visual service; 65% efficiency with correction, beam pulsing; air-cooled body, cavities; water or vapor cooled collector.

K3271BCD klystron: external cavity; 470-860MHz (bands IV-V); rated 30kW with 60% efficiency.

CR2382 tetrode: to 1GHz; forced-air cooling; 12.5kW dissipation grounded-grid or CW oscillator service.

CR2347 UHF tetrode: aural, visual linear amplifier in TV bands IV/V; rated 4.5kW dissipation, 500W for peak visual carrier.

See ad on page 71

Electro Impulse Laboratory Circle (725) DPTC-25KFM load: dry forced-air; dc-110MHz; 25kW continuous power capability; 31/8" EIA input; rejection load available. DPTC-55KFM: forced-air cooling, dry dummy load; 1.15:1 VSWR; 55kW continuous power capability; 31/8" input; reject load option.


DPTC-75KFM load. forced-air cooling; dc-110MHz; 1.15:1 VSWR; 75kW continuous power; 208/230Vac, 12.5A; 50Hz option.

Electro-Optics Div/EG&G Circle (726) LS-161 beacon: aviation obstruction warning; omnidirectional light; meets FAA spec L866, white medium intensity.

LS-159 beacon: aviation obstruction warning device, as LS-161; for antenna mounting.

MVS-2020: machine vision strobe, MVS-2 xenon flash lamp; couple to CCD camera to freeze motion, eliminate blur, enhance image.

Electronic Research Circle (728) Series-200 FM: side-mount antenna; input from 10kW-39kW; gain 0.4611-8.0798; end-, center-fed models; deicer option; VSWR 1.07:1 for carrier  $\pm$  100kHz, 1.15:1 for carrier ± 200kHz.



Circle (99) on Reply Card

# THESE KNOBS TURN HEADS"



When format, polarity, phase or routing errors threaten your stereo image, reach for the SCIP Stereo Signal Manager.™ Comprehensive signal monitoring and manipulation features let you diagnose, reconfigure, correct and calibrate stereo signals quickly and precisely. Even azimuth errors from fixed audio head VTR's. Give yourself the latitude to enhance your mono capability and stereo imaging.

# 3302 Stereo Signal Manager ≡The Control Solution



16169 Sunset Boulevard Pacific Palisades, California <sup>®</sup> Circle (100) on Reply Card <sup>90272</sup> ☎ 213-454-1889

E) cold care que ann unte que care que For AM, FM, SCA and TV modulation monitors. WHEN ACCURACY COUNTS...COUNT ON..

Call (215) 687-5550 or write for more information on Belar AM, FM, Stereo. SCA and TV monitors.

LANCASTER AVE AT DORSET DEVON, PA 19333

Circle (101) on Reply Card

# AVE TIME

For fast, accurate service, please remove the Peel-Off Label (which is used to address your magazine) and affix it to the Reader Service Card, the Address Change Card, or to any correspondence you send us regarding your subscription.

#### **EMCEE**

Circle (731)

MC-2127 downconverter: 2-input, broadband 2.15-2.162GHz or 2.5-2.7GHz for simultaneous MMDS/ITFS reception; output range 100-400MHz; 25dB gain; surface mount components, PLL control.

TTS10FA: MMDS/ITFS transmitters; frequency agile.

Energy-Onyx **Circle (733)** 

AM Protector-enhancer: with AM limiting to conform audio signal to meet NRSC recommendations; integral 10kHz filter attenuation per NRSC; 10dBm headroom, distortion < 0.1%.

Ethereum Scientific Circle (738) EMBARC network: Ethereum Mobile Broadcast And Reception Consortium; 20regional divisions in United States for uplink services; mobile ENG, production vehicles, teleport facilities.

Flash Technology Circle (750) FTB-301: medium-intensity beacon; meets specifications for towers to 500 ft.

SC100: controller for high-intensity beacon lights.

RSC-610: controller for red obstruction lighting.

General Electric/Comband Circle (761) 3BDC900: Comband block downconverters transform 33 microwave frequencies to CATV signals; Superband 31-channel ITFS, MMDS, OFS to superband; Dualband 33channel ITFS, MMFS, OFS, MDS-1, MDS-2 to superband, midband; Midband specific set of eight channels to midband.

Gentner Engineering Circle (764) VRC-1000 firmware: enhancements to remote-control unit; remote setup alteration; alter time duration of momentary command outputs from 1/6s to 15.9s; change duration of alarm conditions; clear all alarm conditions.

VRC-1000 software: terminal emulation; allows MS-DOS PC with modem to call or answer VRC-1000 with display of metering, status and command channels.

See ad on page 56,196

GTE Spacenet Circle (778) News Express: Ku-band news service; ma-

terial provided without editing.

Call Express: communication service via satellite for user with telco network from any location in the 50 states; for voice, data or telex.

Turnaround: conversion of C-/Ku-band satellite signals.

Hallikainen & Friends Circle (779) DRC-190 remote: digital remote control; operates manually or monitors, displays and prints information with computer peripherals; RS-232 port; programmable in BASIC; RAM for standard control, logging,

expandable to full ATS.

ITO-177: intelligent transmitter operator, full computer operation of Moseley TRC-15 remote control through Hallikainen Tel-171 telemetry adapter; Commodore  $64/128 \mu$ controller.

Harris Broadcast Group Circle (781) UX-series transmitter: UHF TV system; external cavity; 60, 120, 240kW power levels; three sources for klystrons; MCP-2 visual, aural exciters; external heat exchanger, re-



# Hi-Fi quality with VHF/FM transmitters from AEG.

Radio listeners all over the world daily receive broadcasts from VHF/FM transmitters around the clock – thrillers, hit parades, news spots, concerts, sports and a variety of other programs to their entertainment – and this of superior Hi-Fi stereo quality.

For over 60 years AEG has been pacemaker in the development of VHF/FM transmitter-technology. Long standing experience in VHF/FM work has lead to professional equipment with outstanding performance. This established know-how and experience has been to the benefit of national

and commercial broadcasters as well as "International Telecommunications Organisations". The fact that AEG has supplied more than 2 000 VHF/FM transmitters worldwide speaks for itself.

Fully solid-state modules with inherent redundancies give the user maintenance-free operation with minimum down-time. Automatic stand-by facilities keep stations on air around the clock.

Consistent to the concept of VHF/FM transmitters AEG supplies light and compact VHF antenna arrays proven to withstand the most adverse weather conditions, too. VHF/FM radio equipment is just one of the many facets of the wide scope of products and services AEG can furnish to broadcasters.

Circle (103) on Reply Card

Please contact us for detailed information on specific areas of interest.

AEG Aktiengesellschaft Kommunikationstechnik Sickingenstrasse 20–28 D-1000 Berlin 21 Telephone (030) 3463-0 Telex: 181819

Telefax: (030) 34632419

[	Please send me further information on VHF/FM transmitters from AEG:
	Name
į	
 	Cempany
į	
1	Address
ĺ	
1	
1	K1 WAK 3670 E



dundant fans, pumps.

Switchless combiner: for dual VHF installations; hybrids connect through phase-shift device; control logic keeps maximum power on antenna; adds redundancy.

Sentinel-48 control: intelligent remote control; responds to changes in operating environment; color CRT with color-coded conditions, light-pen operation; single to 6-site capability from studio location; basic system includes 16 telemetry, status, command lines.

DX-10 AM: solid-state 10kW transmitter; digital modulation; reduced THD, IMD, audio overshoot, tilt, ringing; 80% ac-to-RF efficiency; incidental quadrature modulation (IQM) -35dB; FlexPatch soft failure feature; ColorStat signal flow.

FM-25K1 FM: 25kW transmitter; 1-tube PA, 150W solid-state RF pre-amp; 600W IPA; MX-15 exciter; 2.8MHz system bandwidth; auto power control, VSWR foldback, Flex-Patch emergency package.

Microstar T1-over-video: T1 1.544Mbit datastream via video modem on tunable subcarrier frequencies, 6-12MHz; Microstar 23GHz duplex video radio; RS-250B broadcast video, three audio subcarriers, 24 PCM voice channels or 1.536Mbit data simultaneously on same link.

Hipotronics Circle (786)

A480-600YZB: PAVR Peschel automatic voltage regulator; 40A-2kA; 240V-13.8kV; wye-connected; line voltage held within ±1% for input variation of -14/+9%; not ferroresonant or SCR; optional phase control, bypass switch, line-drop compensation.

Holaday Industries Circle (790)

HI-5000-SX: measure RF, microwave fields for hazard evaluation; display of time-averaged value in varying fields; compliant to 6-min time-averaging provision of ANSI standard.

*HI-3002 meter:* portable field-strength meter; broadband; combine with HI-3320 datalogger to form HI-5000-SX system.

HI-3600: radiation survey meter; measure complex electrical, magnetic fields; interchangeable sensors.

**Hubbard Communications Circle (794)** *MS-2:* switches primary to backup final uplink amplifiers, control, waveguide; front-panel or remote control.

*DS-1:* pressurizes dry air to coax, helix, rigid waveguide; 0.5 to 3.5 lbs/in<sup>2</sup>.

**Ikegami Electronics** Circle (798) *PP-70:* portable ENG/EFP microwave link; 3-4 hr operation from camera battery; 7GHz (1.2W) or 13GHz (120mW) bands; audio, video test generators; 4.6 lbs each transmitter, receiver; mounts with Frezzolini bracket.

*PF-711:* portable minimicrowave link; 2GHz, 7GHz, 13GHz operation; 117Vac, 12Vdc, optional 24Vdc; integral test generators; operates with or without control units; 1-5W frequency band dependent.

See ad on page 146-147, 169

**Inovonics** Circle (805) *Model 705:* FM stereo generator with FMX option; digital pilot, subcarrier synthesis; integral peak overmodulation protection; filter overshoot control; adjustable com-

Itelco USA Circle (812)

TV transmitters: for bands I,III; 20kW-40kW output powers; external diplexing; Hypervapotron cooling.

Portable microwave: 2HGz system; used with camera and support.

ITS/Information

Transmission Circle (813)

ITS-300: ICPM measurement system; requires no demodulator; waveform monitor or oscilloscope outputs.

ITS-12/-18: VHF exciter; 20W visual CW, aural modulated carrier outputs; ICPM corrected; ready for MTS sound; -18W frequency compatible; output triplers for highband use.

*ITS-27*: VHF aural 41.25MHz IF modulator; three audio inputs, 30Hz-15kHz, 75 $\mu$ s preemphasis, 75 $\Omega$  broadband for composite audio, high-pass filtered for subcarriers.

ITS-75: VHF solid-state video modulator; to replace, upgrade unit in RCA A/B line transmitters.

ITS-1610C: 10W/20W 1TFS/MMDS transmitter; for any 6MHz in 2500-2686MHz; aural 1W/2W output; separate aural, visual amplifiers; diplexed.

ITS-1658C: 100W ITFS/MMDS amplifier; 50-100W visual at diplexer output; aural at 5-10W; on any 6MHz channel between 2,500-2,686MHz.

Johnson Electronics Circle (820) ST-TV Pro/Sap tuners: for channels 2-6, 7-13; audio outputs to 1.8Vrms unbalanced, 1.4Vrms balanced; for monitoring or special TV subcarrier services.

STS-II test set: 88.1-107.9MHz FM; synthe-Continued on page 148

# This new QuantAural™QA-100 Audio Program Analyzer gives you the advantage in competitive broadcasting

posite EO for STL.

Simply put, the QA-100 quantifies what you hear. Your station sound can now be electronically monitored the way you hear it. Exactly. And, you can monitor the competition too!

Real time analysis of any audio signal. From a receiver, tape recorder, or processing equipment. You see the measurements as you hear the sound. Changes in processing or variations in system performance are immediately shown on the QA-100 panel meter or bargraph display—using program material as the signal source.

The QA-100 hears like a program director and talks like an engineer. With it you can monitor maximum peak level (relative peak modulation), overall

processing effectiveness (average level), tightness of sound and processing control (peak density), tonal balance, consistency and preemphasis (four band real time analyzer), stereo image width (L+R to L-R ratio) and "punch" (special "aural intensity" measurement).

Interested? To learn more about how the QA-100 will help your station compete, call Potomac Instruments today.

QuantAural is a registered trademark.



OTOMAC NSTRUMENTS
932 PHILADELPHIA AVE. SILVER SPRING, MD 20910
(301) 589-2662

# Tough as Sony.



# Pound for pound, Sony videotape is the toughest you can buy.

One word sums up everything we tried to achieve with Vl-K one-inch videotape: durability.

I: was perfected for the world where rugged dependability counts every bit as much as dazzling picture quality.

Its strength comes from a truly tough, cross-linked binder system, a very strong adhesive base film and our carbon black antistatic back coating.

This durable foundation protects an ultrafine Vivax™ magnetic particle formulation, which delivers astonishing picture quality, higher stability and optimum S/N ratio.

Amazingly enough, Vl-K also has the lowest headwear rate of any major oneinch videotape. Our efforts have benefitted BCT Betacam® and the BRK U-matic® video-

cassettes, too, with trouble-free still frame editing, totally reliable repeated playback and worry-free long-term storage.

So, after all, Sony professional videotape is ust like any other Sony: standard-setting video and audio with a "tough as nails" reputation. That's why it's the only videotape you can treat like a Sony.

SONY®
THE ONE AND ONLY®





# **The Right Stuff!**

Ikegami's HK-322 Studio and HK-323 Field/Studio Cameras:

# Here to Stay.

Ikegami's HK-323 1" and 2/3" field/studio cameras, alongside the ever popular HK-322 full production camera, gives the broadcast marketplace a choice of two distinct, yet unique cameras, second to none.

The HK-322 with 1" or 1¼" tubes remains the ultimate production camera in the industry, with specialized functions not found on any other camera. These include 6 vector color corrector, scan reversal with memory, negative video, out-of-bands horizontal aperture correction, scene files with extensive memories, dream effect and much more. For complete flexibility, the hand-held HL-79EP is available as the companion camera.

For field/studio operation, the HK-323 1" and 2/3" cameras, recently introduced by lkegami, are quickly gaining acceptance with the networks as the market leaders in this segment of fully automatic micro-processor controlled, lighter weight broadcast cameras. The HK-323 is available with the optional hand-held companion, the HK-323P, which operates off the same base station.

Once again Ikegami is right where the marketplace expects us to be; with a commitment to excellence and our assurance of the best.


For a demonstration of the Ikegami HK-323 and HK-322, contact us or your local Ikegami dealer.



Ikegami Electronics (USA), Inc. 37 Brook Avenue Maywood, NJ 07607

East Coast: (201) 368-9171; West Coast: (213) 534-0050; Southeast: (813) 884-2046 Southwest: (214) 233-2844;

Midwest: (312) 834-9774; Hawaii: (808) 946-5955



Continued from page 144

sized steps of 200kHz; 55dB switchable attenuation simplifies antenna alignment in strong signal areas; signal level meter.

Kahn Communications Circle (823) POWER-side: combines ISB AM stereo system with audio processor, forces most energy to fall on one sideband, but within FCC rules; reduce AM interference, noise. Flattener: AM antenna broadbanding aid; uses mono/stereo generator to produce signal at 1.4MHz, <1mW; interfaces to 6circuit network for antenna adjustment.

**Kay Industries Circle (827)** Phase converters: 1-to-3 phase systems; supplies 3-phase power in remote areas where available power is single phase.

Keltec Florida Circle (828) R60-300Ku: medium-power HPA for 14-14.5GHz; rack-mounted; 70 lbs; 300W TWT for 275W output; with type-N female or SMA-RF connectors.

H60-300Ku: TWT HPA system for 14-14.5GHz; hub-mount; interface for remote operation; type N or SMA RF connector, high-gain options.

**Kintronic Laboratories Circle (834)** MS-3P-158: 3-port manual switch for AM; 15%" EIA flange; alternative for switching 2nd transmitter into antenna load; with 1/8" or 31/8" EIA male flange.

PP-78-7U: 7-port patch panel; 1/8" unpressu-

AG-3: variable horn/gap assembly. RFC-20-10-2: double-pole, double-throw RF contactor.

Larcan Comm. Equipment Circle (842) TTS-5LH: 5kW highband VHF transmitter; solid-state, external diplexed; µP-control-

CP antennas.

LeBlanc & Dick

Communications Circle (849) CP antennas: lowband VHF (Ch 2-6), circularly polarized; replaces super turnstile without increased tower loading.

M/A-COM MAC Circle (865) MA-18CC microwave radio: 17.7-19.7GHz; solid-state, for broadcast; meets RS-250B; one video, three audio; diagnostics.

Super-2MX microwave transmitter: selfcontained; video, two audio; 1.99-2.11GHz ENG; 21-channel synthesized; ac/dc power; 3W, 12W RF output; TwistLoc antenna mounting.

See ad on page 123

MARCOM Circle (870) Model 711: low-cost TV stereo generator.

**Marconi Communications Systems** 

Circle (871)

B7500: 30kW highband VHF TV transmit-

B6128: 500kW HF shortwave transmitter; grounded-grid.

**Marti Electronics Circle (873)** STL-23 digital STL: 23GHz simplex, duplex (STL/TSL); audio/AFSK, RS-422 subcarrier options; compatible with PCM video processors; weatherproof antenna-mounted electronics housing.

ATS-15D transmitter switcher: for units to

50W, auto switching at any power level; each transmitter sampled through adjustable comparator.

ASO-200D auto receiver/switcher: routes audio/SCA functions from one receiver to another on the same frequency upon signal loss to the main receiver.

TSL-30 transmitter: AM, FM, TV TSL telemetry link; 450MHz; for analog, digital telemetry, voice from 50Hz-2800Hz; mic, line inputs.

RPT-30: remote pickup transmitter; 140-180MHz, 200-260MHz, 280-340MHz or 400-480MHz bands; 1-, 2-frequency versions; four balanced mic or 3-mic, 1-line inputs; compressor, limiter.

Micro Communications **Circle (884)** 55000 series: HOT switch transfer between main/alternate transmitter or main/aux antenna; like 4-port transfer switch.

UHF combiners: two waveguide bandpass filters and two 90° hybrids; combines two 120kW transmitter outputs on different channels to a common feedline and anten-

ELR transmission line.

Microdyne Circle (885)

Newslock: 1100TVL/TVK hard scrambler/ descrambler; access addressable decoders; vertical interval unaffected.

1100-BKR receiver: Ku-/C-band; RS-250B spec; frequency agile; two tunable audio subcarrier demods, 10kHz step tuning; four IF bandwidths; compatible with VideoCipher or BMAC.

**Modulation Sciences** Circle (897) StereoMaxx: spatial image enlarger; enhance separation; operates with loudness processors, does not effect dynamics; increases average energy of L-R channel.

ModMinder: modulation status panel; shows wideband demod, such as TEK 1450-1, MTS signal status at-a-glance; includes total modulation, overmodulation, subcarrier status, injection.

See ad on page 80

**Moseley Associates** Circle (901) PCL-600/-600C STL: -600 monaural, -600/C composite stereo; direct modulation, PLL reference oscillator; dual-conversion receiver; panel meters show system status; SCD-9 stereo demod for AM stereo.

MRC-1600 option: dial access; connects remote control to DTMF telco line for multipoint monitoring, control; voice status reports; 32 relay-isolated command lines, 16 status lines, 16 telemetry input channels.

See ad on page 65

Motorola Communications Circle (902) MSF5000 base/repeater: 110W (435-475MHz); circulators, intermod protection filtering; individually programmable channels, private-line, digital private-line coded squelch; auto ID.

OPTRX printer/charger: personal message center add-on; adjunct to display pager for hard copy of messages.

People Finder: on-site comm system; signals any Motorola pager, including Quick Call II for private 2-way use.

R-2400: communications monitor; integral spectrum analyzer; off-air or direct-totransmitter hookup.

StarPoint23: high density 23GHz microwave radios; -23AD, digital voice, fax, async./sync. data; -23AT, telemetry, equipment control information; -23AV, AM video; -23HPV, FM video.

HT600 2-way: FM portable communications radios; stores frequencies, squelch codes and other characteristics.

STX 2-way FM: portable SMARTNET 800MHz, Privacy Plus trunked radio systems.

Motorola C-Quam/AM Stereo Circle (903) C-Quam ICs: MC13022, MC13024 AM stereo decoders; MC13021, MC13023 tuning stabilizers.

Narda Microwave Circle (915) Non-ionizing radiation measurement de-

**Nautel Maine** Circle (917) AMPFET-1K: repackaged; in full height rack; five power level settings for pre-sunrise, post-sunset operation.

See ad on page 108

NEC America/Broadcast **Circle (918)** TV exciter: solid-state, synthesized, stereo ready, with 30% fewer components, logged 50% improvement in MTBF (30,000 hr); output constant within ±1dB.

PCU-930SSW: 30kW solid-state UHF transmitter; MTS compatible; IF modulation; reduced power, maintenance costs.

PCU-960HC: 60kW UHF transmitter; two klystrons may be Amperex, EEV, NEC; vapor or water cooling; new exciter; nonlinear distortion corrected at IF.

PCN-1430AL/1: lowband 30kW VHF transmitter; solid-state aural amplifier, 1-tube visual; frequency synthesized exciter; integral CIN diplexer.

See ad on page 107

Nurad Circle (928)

3-series: superheterodyne transmitters, receivers for STL/ICR service; 2-13GHz.

23GHz transmitter/receiver: full diagnostics, alarms; four audio subcarriers; RS-250B spec.

20AR3/23AR3: superheterodyne ENG central receivers; fully agile; low noise preamp; selectable IF.

RX2-series: frequency agile portable ENG receivers; 33% smaller package than RX1 series.

**Orban Associates Circle (936)** 8185A Optimod: TV stereo generator; digi-

tal baseband encoder, left-right inputs work with any audio processor; integral Bessel null calibration; improved peak metering; optimized NRS.

XT2 accessory: for 8100A Optimod-FM; adds 6-band limiting, precision adjustment of base, treble sound texture, program density, program dynamics.


9100B Optimod-AM: complies with NRSC 75µs pre-emphasis, 10kHz low-pass filtering (5kHz international); upgrade kits available for 9100A units in use.

See ad on page 7, 17

**Pinzone Communications Circle (957)** 8250k: Ku-band receiver; all-format, all-satellite; control from front panel.

8250s: S-band 2GHz ENG receiver. CPG-ASWA: anti-skywave AM broadcast antenna; low profile nominally 30 ft high; 6dB

gain in azimuth plane. LNB downconverter: from Ku- to C-band conversions.



ITCHCRAFT, 1987

# LET'S PAUSE FOR STATION IDENTIFICATION

Stations identify with us. Not only at "break" time, but from sign-on until sign-off. Because they can't afford dead air and inferior performance, broadcast engineers go with audio components they know and trust. Result: Switchcraft parts are part and parcel of hundreds of AM, FM, Shortwave and TV stations worldwide.

Because we identify with stations we're well aware of your industry and its exacting requirements. Our 40 year commitment to excellence comes through loud and clear. The superior reproduction quality, flexibility and durability of our thousands of electrically mechanically verified standard and miniature products includes unique technological advances such as the innovative "QG" Quick Ground connectors. And, our support engineers are constantly available to answer your probing questions.

So - pause for a minute - and identify your own audio component needs - from jacks, plugs and jackpanels to connectors and adapters. Then send for our literature and see how easily your station can identify with us



Circle (107) on Reply Card

Send me informati components:	on on your qu	ality
Please have a recovering the cormy area(s) of information Switches C EAC Receptacle Molded Cable A My appication is Future (date	e your General inplete Switchcra iderest is: connectors  is: judges Jacks Pl ssemblies  ium Current	Line Catalog aft line. Power Cords ugs Patch Panels
Name		
Company	Title	
Address		
City	State	Zıp
Telephone (	)	
Mail To: Marketing Switchcraft, Inc. 5555 N. Elston Av Chicago, IL 60630		ons Dept.,

# **Switchcraft**

A Raytheon Company

5555 N. Elston Ave. Chicago, IL 60630 (312) 792-2700 PYE-TVT/Varian Circle (600) LDM1791: 60kW UHF TV transmitter; Amperex/Philips Valvo YK-1265 high efficiency klystron; LDM1170 IF modulated exciter: pulser for efficiency to 60%; BTSC stereo

LDM1901/1902: TV transmitter with soundin-syncs; audio channels digitally encoded, interleaved, inserted into sync pulse of a standard TV signal; crosstalk <-80dB.

FM transmitters: solid-state modular designs; modules consist of 2-3 600W FET sub-modules with combiner; series rated 500W, 1kW, 5kW; driven by LDM1248 excit-

Circle (965) FMQ-10000: FM transmitter designed around one EIMAC YU148 triode in grounded-grid; Automod automatic modulation control, auto power control, extensive µP diagnostics and full remote control including diagnostics.

See ad on page 202

**Radiation Systems Circle (973)** Model 240KV: RSNG antennas.

Models 551CF/551KS: 5.5m antennas: -CF meets C-band Intelsat F-1 spec; -KS meets Ku-band Intelsat E2, FCC 2° spec; 360° azimuth travel kingpost mount; electronics in hub; motor drive; rooftop, ground installation; Cassegrain optics.

Models 500CS/500KS: C-/Ku-band antennas meet Intelsat, Eutelsat, FCC 2° requirements; prime-focus fed; galvanized mount elevation-over-azimuth type.

Laux/Kenwood: TVRO systems.

Mark microwave antennas: parabolic, 21.2-23.6GHz; for 70MPH wind, 125MPH survival with 1" ice; dual polarization.

Reach Electronics Circle (980) 2VR81 TOP: tone-only pager; increases traf-

fic flow by requiring only 2.5s to signal a tone alert; triple-alert feature indicates to call one of three locations.

L'Page encoder: manual tone-signaling unit; selective calling of 1,000 separate pagers in groups of 30.

Liaison paging terminal: dial-access system; increases efficiency; up to four telephone line inputs; no separate interface required to telco.

RF Scientific Circle (984) Uplink services: C-/Ku-band; transportable systems.

RF Technology **Circle (985)** UPL-series: ultraportable ENG transmitters; wireless camera applications; 200mW, 1W outputs; frequency agile; mic/line switchable; for 1.7-1.9GHz.

LONGRANGER: weatherproof, remote-controllable repeater; extends ENG range; 1.7-15.25GHz; ac/dc operation; control by telco, audio channel, voice link.

UPL-200 series: 2-2.5GHz color TV links; 250mW, 1W and amplifier options to 30W output RF.

Richardson Electronics Circle (986) Acrian TV60U: 60W 470-860MHz TV amplifier, 28Vdc; forced air, water cooled; modular, same amp blocks as TV30U, TV120U amplifiers; soft-failure redundancy 833A glass triode: 350W rated for CW service; from National Electronics.

See ad on page 103

**Rockwell International** Circle (989) DVS-1000 digital video system: modular digital video, stereo audio distribution; digitized signals combined in DS3 compatible system; transmission via lightwave, microwave, digital coaxial equipment.

DML-3x50: digital lightwave system with 50Mbits/s, 150Mbits/s optical line rates; for metropolitan networking of digitized infor-

LTS-21130: lightwave transmission system; operates at 1,130Mbits/s optical line rate; for long-haul and interexchange network

MVR-1000: microwave video radio STL; simplex 1-channel transmitter, receiver package.

**ROHN** Circle (992) 7500 guved tower: 71/2-foot face width; designed for heavy loads.

Scientific-Atlanta Circle (1005) Model-470 loop test translator: tests vehicular satellite systems without RF transmission; routes Ku- output to L-band receiver input; avoids transponder time for tests. 7555-03 uplink exciter: RS-250B compliant for broadcast; IF switching; front-panel tuning; full, 1/2-transponder bandwidths, deviation selectable; tunable audio subcarriers. 7510 L-band video receiver: for C-/Ku-band with appropriate low-noise block converter (LNB); RS-250B spec for broadcast, teleports, news gathering, video conferencing; compatible with B-MAC, 525-NTSC, 625-PAL. SECAM.



- 1 The MC 740 Studio Condenser is ideal for critical "on-air" and recorded voice-overs because it is virtually inaudible - no self-noise or sonic coloration of any kind.
- **2** All five of the MC 740's polar patterns have equally uniform and identically transparent frequency response, for consistent performance throughout the production process.
- **3** Effective "P" popping suppression for clean takes when close miking
- **4** The MC 740's exceptional sensitivity captures "soft" copy with clarity and intimacy. Yet it withstands up to 144 dB SPL with the user-adjustable 10 dB attenuator in circuit, to transmit all the impact of a "hard" delivery.
- **5** A three-position low frequency rolloff filters out air conditioner and boom generated noise. The optional EA 740 shockmount provides a further degree of isolation from stand and boom-borne rumble
- **6** The MC 740 captures the subtle inflections that reveal vocal character with world-renowned Beyer accuracy.

If you want cleaner, quieter, more natural-sounding voice-overs, narration or replacement dialogue, arrange for a hands-on audition of the unconventional MC 740. Contact your Beyer dealer or: Beyer Dynamic Inc.

5-05 Burns Avenue Hicksville, NY 11801 516-935-8000

**ACCURACY IN AUDIO** 

beyerbroadcas

**Shively Labs** Circle (1013)

Spaced antennas: ½-wave spaced for FM broadcast; reduced downward radiation characteristics.

Custom antennas: FM systems meeting specific customer requested H/V ratios.

FM antennas: special designs for compliance to reduced downward radiation requests in accordance with FCC regulations.

Standard Communication Circle (1034) AGILE-OMNI Pro: C-/Ku-band receiver, broadcast grade; exceeds RS-250B.

AGILE-OMNI International: expanded frequency range receiver; for all ITU regions, all TV transmission standards.

Telemet Div/Geotel Circle (1064) 3713 demod: for BTSC sound; synchronous, envelope detection; in-phase, quadrature outputs; ICPM measurements; wideband output; integral demod tester; digital display

4400-S1 modulator: VHF carrier plus composite video modulation at 45.75MHz IF; output channel determined by up-converter module; aural design for stereo; integral chroma, luma pre-correction.

Television Technology/TTC Circle (1072) FM300T: 300W FM transmitter.

Silverline: 60kW UHF TV transmitter; can be combined to 120kW, 180kW; EEV external-cavity klystrons, others possible.

Model X: FM exciter; six composite signal inputs.

25kW update: cosmetic, operational and logic improvements; momentary contact switching.

**Tennaplex Systems** Circle (1074) TVI: broadcast TV antenna; ideal vertical cosecant null-fill pattern.

FMI: broadcast FM antenna; ideal vertical cosecant null-fill pattern.

MEG1 system: multistation combiner; total TPO prime power input of 1MW.

Circle (1078) 8500/8501: TV STL composite subcarrier system for MTS/BTSC; 8500 subcarrier generator; inputs for stereo, SAP, Pro or composite; 8501 demodulator; auto modulation control.

See ad on page 101

#### Thomson Electron Tube Div.

Circle (1082)

TH546 tetrode: power device in FM service; 100kW rating, Hypervapotron-cooling; 80% efficiency; 18dB gain in grounded cathode configuration.

TH346 tetrode: FM power device; rated 50kW; air-cooled.

TH3759A TWT: 300W device for 14-14.5GHz ES uplinks; operates in depressed collector mode for 34% efficiency.

TH341 tetrode: 10kW rating for FM transmitters; 80% efficiency with 17dB gain; tube and cavity approximately 1/3 the volume of previously available units; Pyrobloc grid design.

Thorn EMI Varian/TEV Circle (1175) PT-5050/-5080/-5090 ACE: 4-cavity TV klystrons; rated 5-15kW, 15-32kW and 32-65kW respectively; Annular Control Electrode improves efficiency and power reduction through anode pulsing; uses PTE-series circuit assemblies.

TMD div/Will-Burt Circle (1090)

TMD-7-42: pneumatic telescoping ENG mast; 7 ft nested, to 42 ft; fixed azimuth or manually rotatable models; supports loads to 150 lbs, for ENG, satellite news vehi-

TMD-6-27/-7-34: pneumatic telescoping masts for RENG; 6-27 ft or 7-34 ft; loads to 40 lbs; fixed azimuth or manual rotatable. C-287/C-288: 1/4 HP, 115 Vac and 1/4 HP, 12 Vdc tankless compressor systems; extends TMD-6-27 type mast in 3-5 minutes.

Townsend Associates Circle (1095) TB-3: IF exciter/modulator for UHF, VHF TV; 2W visual, aural drive; SAW filter VSB shaping, group delay correction; multiplex mode; gray scale generator; ICPM correc-

TB-10TM: 10kW UHF multiplexed TV amplifier; single klystron; visual power extended to 15kW with separate aural section; ready for stereo with TB-3 IF exciter/modulator

TB-30L: 30kW VHF transmitter; 3-tube, grounded-grid triode; redundant parallel visual PAs; solid-state visual, aural drivers; air-cooled: stereo ready.

TB-60TG: UHF transmitter, rated 60kW; accepts EEV, Thorn-EMI, Amperex wideband klystrons; beam efficiencies of >80% with EEV gridded klystrons; digital amplifier, system control/monitor center; combine for 120kW, 240kW outputs.

TA-60TAM: 40kW simplex UHF transmitter; visual, aural multiplexed through single klystron.

See ad on page 200



Valmont Industries Circle (1116) Support structures: freestanding masts, to 250 ft; towers, to 400 ft; guyed towers, to 1.000 ft.

Varian Associates/Eimac Circle (1117) VTU-6393 T1 TWT: 300W rating for news gathering, fixed uplinks; 18.5" length; periodic permanent magnet (PPM) focus design places magnets closer to tube for better beam control; air-cooled.

VTU-6393 B1 TWT: rated 300W; conduction

VTU-6191 M2 TWT: rated 80W; conduction cooling.

Y863 tetrode: VHF power device for TV linear amplifier service to 250MHz; input circuit modification retrofit option for NEC 8F76R in NEC 10-15kW VHF TV transmitter: increased gain reduces exciter output.

TWT linearizer: pre-distorts phase, amplitude to compensate for non-linearities in C-band TWT multiple carrier transmitter; diode design.

VJU-6795A2 combiner: Ku-band uplink power combiner; vehicular or fixed systems; control, monitor circuits and waveguide components; combines two LPAs and two MPAs, to 600W. VPW-6892 MRU-II: modular replaceable

power supply for TWT amplifiers; for small aperture uplinks; locates in antenna hub or enclosure less than 12 feet from antenna; 1.800W maximum.

VZU-2701H Gen II KHPA: power increased to 2.2kW; minimum 5,000 tuning cycles; digitally controlled power supply, RF attenuator; for manual- or computer-controlled uplink KHPAs.

Vector Technology Circle (1119) Toroidal transformers: for voltage sampling with RF feedlines in AM DA system: 0.5-5MHz; 0.25V/A, 0.5V/A, 1V/A and 1.5V/A

**Vertex Communication** Circle (1120) 1.8m-flyaway: Ku-band antenna, meets FCC 2°, INTELSAT, CCIR spec; offset prime focus, T/R configuration; unit packs in five cases for travel; 30-minute, 1-person assembly.

Circle (1197) 8606A: TWT amplifier; 300W, 14-14.5GHz; 70dB gain, 20dB adjustment;  $\pm 0.5$ dB/24 hours; -65dBC 2nd harmonic, -40dBC 3rd harmonic.

8607-series: digital voltmeters; 4-digit, negative sign, internal decimal selection; 5Vdc or 115/220Vac; 8608-series shunts for precision current measurements.

8604-/8605-series: racks and sub-rack products; 19" enclosures, instrument cabinets; standard, custom sizes.

Wegener Communications Circle (1136) Series-2600: modular, agile automated SCPC transmission system; audio, data carriers on 1-, 2-way C-/Ku-band links; 7.5kHz, 15kHz audio subcarriers; 92dB dynamic range; Panda II audio processing.

# Support Products

# Automation equipment, program, newsroom. business

AF Associates Circle (513) Pegasus automation: on-air commercial, program presentation.

Alamar Electronics Circle (516) MC-1055 automation controller: remote control interface to 32 devices of mixed formats; to 6-program channel capability; 10,000-event disk storage; ESbus compatible; auto cue; accesses multiple spots on tape; optional as-aired log.

SC-2000 interface: modular approach to machine control; ESbus standard; no modification for most VTRs; program data on tape for auto cue, program confirmation.

RCMP-5 panel: links MC-1055, Auto-Cart, Copy-Cart, remote control, automation.

Auto-Cart: VTR sequencer; for 1-channel use with 3-VTR mixed-format and strip switcher; single event.

Copy-Cart: auto recording, delayed playback, 1-32 VTRs of mixed formats; optional routing interface preassigns crosspoints prior to recordings.

Schedule Manager: integrated traffic software; direct interface to automation; generates daily logs.



## Presents The Commander In Chief

# THE **Moseley** MRC-2

Remote Control At Its Finest

#### Multi-site, Multi-function

The MRC-2 controls and monitors as many as 99 remote sites, with multiple Control Terminal capability to let you delegate control from master to master as needed. Up to 255 status, 255 telemetry, and 255 command channels supervise your sites. Dual tolerance limits can be set to prevent a telemetry parameter from reaching critical levels. Choose from 6 modes in which to calibrate telemetry inputs, and set status inputs to initiate alarms or events on rising or falling waveforms, or both.

#### **Control Options**

Optional Automatic Loggers provide a printed record of system operation, and CRT terminals display your data in plain language. An optional ACU-1 Automatic Control Unit automates your operation by issuing programmable time and feedback-actuated sequences of commands without operator assistance. Add Multiple Direct Command and Multiple Status Display options for streamlined operator interface.

TOLL FREE ORDER & INFORMATION NUMBER



1-800-426-8434

BROADCAST • SUPPLY • WEST

7012 - 27th Street West • Tacoma, WA 98466 • 1-800-426-8434

Traffic Manager: interfaces existing traffic system, automation; cross-reference catalog entries for media assignment.

Allied Broadcast Equipment Circle (521) Media Touch OPLOG: program control software for two IBM PC or compatible XTs, one AT; automation, fades, as-played verification; news wire capture; interface to station computer.

**Circle (553)** ASACA ShibaSoku ACL-6000C automation: 600-videocart random access system for four or five Betacam, four M-II VCRs; Charles River Data Systems, Universe 6835 computer; 2,048 events per day; continuous 15s events with 4 VCRs; minimum duration 2s.

**BAF Communication** Circle (576) JTW/SLB-1 computer: single board computer; adaptable to variety of VBI and subcarrier data transmission schemes; by JTW Technologies.

Werner/Saber 386/sp: PC/AT desktop computer; 80386 µP 32-bit system operating at 14.2MHz.

Circle (580) Basys

Newsdesk System-I: 66-device capability, multi-user automated news equipment; Xenix OS; Wyse  $\mu$ C-terminals in standard equipment package, redundant 85Mbyte hard disk memory; for small, medium news department.

Archive system: on-line storage/retrieval, stand-alone or module of newsroom system; eight million stories in database; auto indexing of incoming data; supports AND, OR, NOT in search.

#### **Broadcast Automation/BAI**

Circle (599)

IGM SMC-250 Carousel parts: tray and rotate motor replacement kits.

IGM EC system: automation system with Otari ARS-1000, single cart decks, remanufactured SMC-250 Carousels.

Channelmatic **Circle (635)** 

NSS-4A: network share switcher; routes single local CATV source into four satellitedelivered CATV channels; interface for titles, computer graphics, other sequential sources; four DTMF decoders.

8-Ball: rack-mount monitor switcher; ICdesign provides audio, video unity gain; vertical interval switching; stereo audio. ADCART2+2: automated, random access commercial insertion; automatic 2-channel stereo; status on front panel or CRT.

Columbine Systems Circle (652) News Management System: features Assignment Desk, Producer's Desk, Archive, Personal/Equipment Inventory, News Wire Management, News Scripting, Indexing, Financial Management; system packages include IBM hardware.

Comsat/Communications

Satellite Corp **Circle (663)** CTVS scheduling database: satellite, earth station transmission paths and configurations; allows customers to order satellite type via Intelsat system.

**Circle (666) Concept Productions** New Programming System: computer-controlled voice-tracking production system; 24-hour walkaway possible; auto logging to

floppy disk; for music on DAT or 1/4" tape; may be subsystem to present cart/reel equipment or stand-alone system.

**Circle (682)** Cycle Sat Cyclecypher decoder/controller: monitors

satellite transmissions for control code; upon reception, starts local VTR to record commercial spots tagged for a station.

Data Center Management **Circle (687)** DCM election reporting: update, display election returns quickly, efficiently; capacity for 998 races, 20 candidates per race, 30-terminal entry, data access.

DCM newsroom: multi-user system based on DEC mini computer; 86Mbyte hard disk; accommodates 60 terminals; tape archiving; rundown lists; story preparation; electronic still store, tracking; wire monitor.

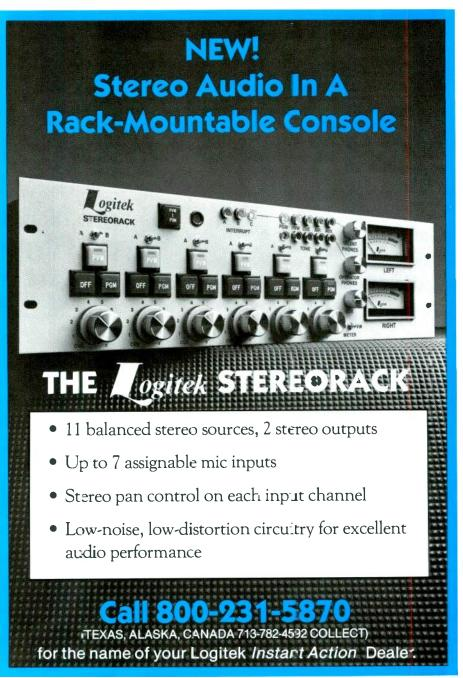
**Circle (688)** Datacount DARTS software: integrated station business computer system.

Dataworld Circle (690)

GWAVE software: calculates extent of predicted AM groundwave contours; conductivities retrieved from FCC database; new propagation curves (previous curves also available); populations within contours. Free services: Codist, Intercept, AtlasScan programs on-line to users.

FCCSCAN: program produces specialized listings of master FCC release database.

Dynatech NewStar Circle (716) Advanced Performance software: forms generator; advanced rundown; copy flow management; multiterminal; on-air control; Betacart interface option; security system.



Archive: hard disk system; up to 50,000 scripts accessible via IBM, compatibles.

**EEG Enterprises** Circle (722) VDR-1 VBI data receiver: stand-alone unit; tunes 139 VHF, UHF, standard, HFC CATV channels; produces RS-232C output of corrected data with FEC technology; operates at 5.72Mbit/s, with appropriate baud rate for service of interest.

FloriCal Systems Circle (1188) TimeShifter: computer-driven tape delay: system includes computer, audio/video switcher, tape controllers, software, manuals; you supply video tape decks; three fast 1" machines required for short delays; 34" or 1" decks for longer delays.

Generic Computer Systems Circle (763) IBMisLOG software: traffic & billing package; daily logs; sponsor, product separation; spot priority; horizontal, vertical rotation; schedule editing; traffic reports; much more; for XT or clone 2.1 or greater.

**IGM Communications** Circle (797) IGM-EC: production models of the economy automation controller; control interface connects between host PC programmer and Go-Cart or other audio decks. IGM-SC enhancements: expansion blocks. each block allows connection of an additional 16 audio sources to automation unit; improved control software; satellite interface, time announce cards.

See ad on page 139

#### Jefferson Pilot Data Services

Circle (817)

AutoSelect-III: upgrade generation of Auto-Select music rotation software.

BuyLine Invoice: electronic transfer capability of station invoices to advertising agencies.

Lake Systems Circle (839) LaKart ALS: automated library system; for 500, 1000, 1500 cassettes; use with 3/4", Beta/SP, M/M-II, 19mm cassette formats or type C; mixed format playback of short commercials to long programs; 6-deck system allows 10s continuous throughput.

See ad on page 11

Merlin Engineering Circle (883) ME-438 Barkeeper: software management, ID, control for Betacart; function by color display aids label making; playlist check searches for missing cassettes in library. Q-driver: links Barkeeper, Betacart, traffic. automation computer; filters log to control Betacart or compatible equipment.

ME-388: computer systems; IBM PC compatible; rack-mounted.

ME-988/-998: airborne data acquisition PCM/video multiplex system; -988 encoder, -998 decoder; modification to VCR not required.

MPO Videotronics Circle (904) M-POP 1300: integrated video point-of-purchase system; 13" playback only model inserts messages when VCR is not running; memory for four attention messages. 718-MM: video presentation system; 7"

monitor with 8mm deck in 14.8-lb package; ac, dc operation.

VHS-784LW: portable business video presentation system; 7" color monitor; 4-head VHS deck; single frame advance, visual search, 3-speed VCR; ac/dc; 19.8 lbs.

VHS-1010: integrated video system with 10" monitor, VHS player.

Norpak Circle (925)

TTX-6A receiver: teletext decoder for priority E-mail, computer data distribution; input is NTSC video with encoded NABTS data; Centronics parallel printer interface; RS-232C port; video out for RGB analog, composite monitors; includes NAPLPS graphics.

TTX-6 data receiver: decodes VBI 2400baud data; various printers.

Odetics Circle (931)

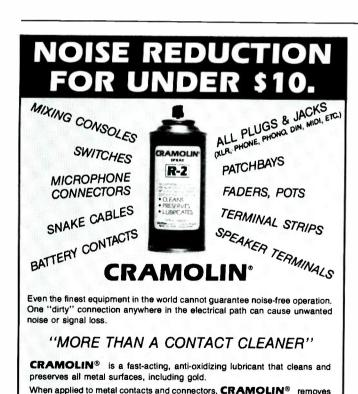
The Cart Machine: M-ll version of computer-controlled cassette playback/record automation system for broadcast; management system software handles 280-cassette library; 4 or 6 deck system includes IBM-AT and robotic manipulator.


See ad on page 61

### Panasonic Broadcast Systems

Circle (944)

M.A.R.C.I/II: M-II cassette automation systems; robot unit picks M-II cassette from current and expansion libraries; -I for news production, -II for commercial and program application from 4s to 90min +; multiple AU-650 studio VCRs, barcode cassette IDs; IBM PC/compatible controller; data-





Circle (113) on Reply Card

Nothing Comes

resistive oxides as it forms a protective molecular layer that adheres to the metal

CRAMOLIN® - USED BY THOSE WHO DEMAND THE BEST:

MCI(Sony)

RCA

Switchcraft

• (619) 743-7143

**SINCE 1956** 

Motorola

Bell & Howell

Capitol Records

1175-O Industrial Ave., (P.O. Box J) - Escondido, CA 92025-0051 U.S.A.

surfaces and maintains maximum electrical conductivity.

Hewlett Packard

John Fluke Mfg

CAIG LABORATORIES

McIntosh Labs

base management; RS-422 bus; automatic program delay mechanism.

See ad on page 91, 93, 95

Pegasus Systems **Circle (948)** Pegasus automation: computer-controlled on-air presentation system; for commercials, programs; interface to traffic computers, master control switching, routing, VTRs, VCRs.

Pinzone Communications **Circle (957)** Timeslot Personal Scheduler: computer software by Microtek Computer Consultants; generates weekly, daily schedules; for MS-DOS, PC-DOS, Xenix OS.

RAM Broadcast Circle (976) Monroe remote control: tone signalling equipment for automation, commercial insertion, CATV applications.

Register Data Systems DataScan: sales software; includes demographics; includes cost per point and cost per thousand calculations.

MusicMaster software: music library program; 168 clock locations; 99 daypart clocks; 14 user defined music categories; 8 user defined music style specifiers; 8 values per style per selection.

Sony Broadcast Products Circle (1023) Library Management System: automation system prototype for Betacam SP; 1,200 cassette library; external computer for library management, traffic control; 4-deck. See ad on page 24-25, 98-99 Systemation Circle (1055)

8mm random access: digital audio cassette automation system; play any of 150 songs from one cassette with X-7D control computer and interfaced desks.

SuperTrack: satellite automation system; links satellite audio source and three tape decks with SuperSwitch controller.

PC Playlist: playlist rotation software. SalesForce: sales management software.

#### 3M Broadcast/Related Products Circle (1085)

ESbus machine control: for broadcast, production, duplication facilities; based on SMPTE/EBU serial communication standard.

Townsend Associates Circle (1095) DC-80 EP: economy commercial insertion system; automatic video signal processing. See ad on page 200

Circle (1124) Video Associates Labs Streamline music scoring: software by Offbeat Systems; for PC and compatibles; synchronizes music with film, video.

Circle (1128) Videomedia O-Star IIA: automated playback system for broadcast, CATV; distributed intelligence control unit; VSIO computer interlinks control unit with 10x1 switcher and four VTRs for basic system; expandable to 16 additional VTRs.

# Cable, connectors, fiber optics, wire

**ADC Telecommunications** Circle (507) I.C.O.N.: integrated cable organization network; terminations and cross-connections audio cabling; QCP insulation displacement.

Circle (551) Artel Communication T3065 laser: adjunct to SL3000 broadcast system; low-power laser transmission of RS-250B video/audio signals on single mode fiber to 25km; 1,300nm laser source. 2016/2017: desktop modems for HDTV opto-fiber transmission to 1,000 ft.

WDM-3001 system: Wavelength Division Multiplex; transmits multiple independent signals on single fiber; wavelength separation extends system capacity.

Series-3100 cards: high-fidelity audio response,  $\pm 0.1$ dB 20Hz-20kHz, 70dB SNR, >1% THD.

Circle (585) Belden Wire & Cable Type-8241 coax: RG59 material, available in seven colors.

Type-1163A coax: more flexible version of Type-8281 video cable; available in seven colors.

Conformable cable:  $50\Omega$  and  $75\Omega$  coaxial cable; replacement for semirigid coax.

# Unique chromakey and linear downstream key

The new PCK-1 is a chromakey and separate linear DSK. Each section can be used independently, but by combining the two sections it is possible to achieve a visual performance that is altogether more pleasing than conventional chromakey. And when you consider the price, it simply defies comparison.

> For full details call +44 | 727 | 1111 or write to us at the address below.



- Any colour backing
- Programme fade to black
- Key reversal
- Preview Output
- Foreground fade
- Totally variable colour matte
- Local or remote controls





Circle (114) on Reply Card

# **NORTHSTAR**

4030 148th Ave. N.E., Bldg. "N", Redmond, WA 98052 U.S.A.



Northstar Microwave Systems Inc.

- ★ Mobile Ku-band uplink service. Midwest S23
- ★ Video conferencing, sporting events, and SNG feeds
- ★ Special package quotes available
- ★ C band to Ku turnaround option

Division of Cam-Net Communications Network Inc.

Cam-Lok Circle (617)

Series-2001: field-attachable connectors; 4-to 61-pole, 18gA to 4/0gA cable; rated greater than 200A, 600V continuous; for power and control.

Ground neutral interlock: electrical safety design; 600V, 400A.

Cambridge Products Circle (618) CPFI-series: twist-on BNC connectors for RG-58/U cable with teflon; UG88-11, male plug; UG89-11, female jack; -RA-11, male right angle plug.

CPTX-1 series: plugs, jacks for twinax cable.

Coaxial balun: interface connector converts from coax to twisted pair wiring.

Canare Cable Circle (620)

Type-4S: quad/4-conductor unshielded, twisted double pair speaker cables; 14-, 16-, 20-AWG conductors; PVC jacket, cotton filler, paper separator tape.

MR-202-AT mic cable: multichannel, 2-conductor audio material; 2-, 4-, 8-, 12-, 16- and 24- types; Al-foil shield, drain wire, individual channel jacketing.

F-10 series: cable-mount plugs; includes RCA, ¼" phone, miniature and 3-circuit ¼" phone types.

*VAC-FB* patch cables: Kings BNC plugs, Canare LV-61S  $75\Omega$  cable; 3-, 25-foot lengths; black, blue, red, green colors; custom colors, lengths.

See ad on page 183

Chester Cable Circle (636) 6BR cable: component analog video signals; three coaxial cables in common jacket; connector compatible with Kings KP-9212-090-100, 9221-090-100 series; reduced diameter.

Control Concepts Circle (670) ISLATRON filters: expanded line of active tracking filters for power protection; transient rise times of  $2.5 \text{kV}/\mu\text{s}$  reduced to less than  $5 \text{V}/\mu\text{s}$ ; 5 kVp-p transient attenuated to less than 10 Vp-p.

Current Technology Circle (681) Power Siftor: power conditioning systems; balanced system of electronic filtering, bidirectional spike suppression; four series handle differing load requirements.

Dialight/Neutrik Circle (702) NC3F-X series: cable connectors; screwless, assemble body parts without tools; XLR; improved locking system.

NC3FX-HD: waterproof XLR connector design.

NTE-series: miniature audio transformers; red 1:1, yellow 1:4, orange 1:3/1:10 ratios; bandwidths 30Hz-40kHz or greater; for microphone level work.

GNS-18 sets: black gooseneck mic holder; 7", 14", 20"; female XLR with locking ring; %" thread.

See ad on page 129

Gentner Engineering Circle (764) EasyTerm/FB: wiring termination panel, rack-mounted; swings open for easy access; equivalent of 3.2 punch blocks in two rack-units; 160 terminals, 4 connections per terminal.

EasyTerm/PU: wiring terminal with 3x50 connections on telco type-66 punch block.

See ad on page 56, 196

**Kings Electronics** Circle (832) *Video connectors:* analog video component connectors, per SMPTE proposed interconnection standard.

LEMO USA Circle (853) Audio connectors: 2-, 3-circuit; quick-connect/disconnect devices; self-latching; handles to 50Vdc, 3a; %" and smaller diameters.

**McDonnell Douglas** 

Astronautics Circle (879) VF-series: video, audio, data fiber-optic transmission equipment, meets RS-232; multi-/single-mode.

16x16 switch: non-blocking fiber-optic switch.

Airlink: atmospheric light-based communications.

Selco Circle (1006)

Fuseholders: high, low profile types. Fiber optic: components.

Meter Modification Center: custom meter faces for analog meters per drawing or sketch of face currently used.

Thermostats: miniature thermal sensors; SPST make-break contacts.

Switchcraft Circle (1049)

Z15P/Z15J: high-power speaker jack and plug; 15A continuous operation.

*IBS push-buttons:* miniature single, multiple switch configurations; horizontal, vertical orientations; various terminal lengths. *QG-connector:* train relief.

Black shell: connectors, gold contacts.

See ad on page 149

**Trimm** Circle (1098) Coaxial jacks: miniconnectors for DSX 3/4 application.

TPS-series: minicoaxial plugs and jacks.

Veam Div/Litton Systems Circle (1118) Expanded beam connector: eliminates potting and polishing of fiber-optical splice; collimates beam for assembly with only a cleaved fiber end.

Single fiber splice: environmentally sealed multimode or single mode detachable splice; cleave and butt method without epoxy; buffer collet and Kelvar assembly provide strain relief.

Multifiber optical splice: joins multifiber, jacketed cable; loss <0.5dB; strain relief for each fiber.

Backshells: Mil-C 28876 spec fiber-optic connector backshells.

Whirlwind Circle (1139)

CX-series: microphone cable; PVC jacket with conductive plastic shielded cabling; lower capacitance; eleven color choices; stock lengths 5, 10, 25, 50, 75, 100 ft.

Cases, racks, equipment carts, studio furnishings, machinery

Aarmor Cases Circle (501)
RackPod: rack-mount equipment case;

molded polyethylene; O-ring seals against air, vapor, water; lighter than standard ATA cases; exceeds MIL specs.

Alpha Audio Circle (523) Sonex-1: acoustic materials made from me-

lamine.

See ad on page 203

AMCO Engineering Circle (528) Vertical console enhancements: optional expanded color selections, glass doors available for the rack/consoles.

BDS-5 blower: panel-mount air circulator; variable speed, provides to 33% greater airflow than previous units.

Andiamo Circle (538)

Aerospace transport cases: 1-piece, solid injected-molded shell, molded-in handles, hinges; no valance or metal frame; water-, air-, vapor-tight, air pressure relief valve; security padlock.

Anvil Cases Circle (543)

Equipment cases: expanded line of EIA rack-mount and Anvil Design series, ATA-approved and MACC case products.

Arben Design Circle (546)

Graphics carts: storage cabinet on wheels for studio set dressing materials; includes

rear projection/chroma-key screen, Helve-

tica Bold Leterset, color paper, matte

board, art supplies, LEBENSET paints. Stage turntable: electric drive, variable speed, reversible, for loads to 300 lbs; rotates 0-9rpm; in neutral, white, high-gloss black formica.

Arrakis Systems Circle (549)

Modulux II: studio furniture products.

See ad on page 21

Auditronics Circle (569) Express Group: Series 1000, 3000, 4000 studio furniture systems; ¼-turn fasteners for access panels; leveling feet; installed rack

rails, integral wire pass; hardwood struc-

tural members; plastic laminate surfaces, solid-oak trim.

Calzone Case Circle (616)

Ultima series: cases for video, cinematographic and lighting equipment.

Improved: outer laminates on all cases.

Hardigg Industries Circle (780) Containers: 19" rack-mount; double-end opening rack-mount.

Skid-Mate-Plus: cushioning for palletized loads.

Hoffend & Sons Circle (789) Light Lifter: motorized lifter for individual lighting fixtures; locks to grid; use with trol-

lighting fixtures; locks to grid; use with troiley beams for horizontal movement.

**K&H Products/Portabrace** Circle (822) *Model TM:* cordura-padded, nylon tripod

cases; pockets for accessories.

BP-2: beltpack with slip-on accessory

cases. SC-series: shoulder cases for professional

camcorder units. MO-5863: Leader LVM-5863A video waveform monitor/vectorscope package.

**Kangaroo Video Products** Circle (825) *KVP-6400*: case for Panasonic AG-6400.

# When You Have to Get it Right the First Time—Reach for HME.

There are very sound reasons why professionals reach for HME when the show goes on.

**Dependability.** HME knows the vital need in your business for reliable equipment. We think we build the best wireless microphones, as well as the best wireless intercoms and cabled intercoms available anywhere. They're rugged, built from top quality components, and assembled with HME's Pride in Excellence.


**Performance.** You'll please the most demanding performers with an audio quality that's second to

none. Dynamic range and immunity to interference are unsurpassed.

**Service after the sale.** No one reacts like HME in the event you need assistance. Now we have direct telephone lines to Customer Service—the people with the answers. Should your system ever require repair we'll turn it around faster than anyone in the business.

Call us today for all the details. See why more professional sound engineers rely on HME when performance is on the line.





Circle (117) on Reply Card

KRC-3BVF: rain cover for Sony BVP-3, BVF-50 viewfinder.

KAC-500: case for Panasonic AG-500 moni-

KAC-8020: case for Sony PVM-8020 moni-

KRP-KK Kangaroo Klips: detachable cable organizers.

Merlin Engineering **Circle (883)** Zootcase: soft-box travel case; sandwich of foam and metal sheet flex within tough nylon skin.

Morton Hi-Tek Furnishing Circle (900) Cabinet: boardroom VTR/monitor unit; all oak finish.

Nalpak Video Sales Circle (914) Dry-Pak: equipment transportation container; plastic construction; O-ring for airtight, watertight seal; 3-piece foam set keeps equipment in place.

Tri-Pak cases: 9"x36", 11"x44".
Roto-Kase: rotationally molded cases.

TK-500: video-to-go production cart. Vertex: test charts.

Rack-n-Go: molded instrumentation cases: shock-mount design.

Peerless Sales Circle (947) Jumbo Junior 1542-000: A-V equipment cart; tapered toward top for improved antitipping safety with load; 8" pneumatic wheels.

**Radio Systems** Circle (975) Custom cabinetry: various styles; tables, equipment racks, cart/CD storage units; turntable pedestals; reel-to-reel deck cabinets, overbridges.

**Rosco Laboratories** Circle (993) 1500 smoke machine: remote-controllable smoke generator; output from small puff to room-filling clouds; programmable sequencer for preset smoke intervals; nontoxic smoke fluid.

Video Paints: formulated for chroma-key and Ultimatte.

**RPG Diffusor Systems** Circle (996) DIFFUSOR: broad bandwidth, wide-angle sound diffusor material.

ABFFUSOR: broad bandwidth absorbing material with NRC = 1.

TRIFUSSOR: triangular, variable acoustics module; sides contain diffusive, absorptive, reflective materials; allows quick adjustment of acoustic environment for a particu-

LDF prototype: low frequency diffusor ma-

Stantron Unit/Zero Circle (1036) VTR monitor: bridge consoles.

VC-1800 series: security consoles; sloping front console and wedge sections.

VSSF-series: 3", 5", 7" spacers add space between cabinets to allow mounting 1" VTRs side-by-side, cable storage between

VC-series: fabric covered chairs; available in various colors; with/without arms, caster-base, tubular base.

VCVIP 'enclosures: standard 19" widths, smaller dimension cabinets for portable, tabletop, stacked, tilted, racked units.

See ad on page 124

Star Case Circle (1037)

Series F-5: equipment flight cases; removable fronts, tops for easy loading; meets airline spec.

**Status Cabinetry** Circle (1038) Custom furnishings: interior design services for duplication facilities, control room consoles, equipment enclosures.

Telepak San Diego Circle (1066) T-80: transport-protection soft bags for video products; fits EVM-8010; BVM-8021; PVM-8020; heavy-duty nylon fabric.

Theatre Vision/TVI Circle (1080) Unican: portable stages, easy-riser systems, platforms.

Unican: raised exhibition, computer flooring products.

Vario-King: portable 4x8-foot stage; adjustable heights without changing legs; by North American Stage Manufacturing, Can-

Thermodyne International Circle (1081) MINI-RACK: instant-access, shock-mount cases; decreased height, weight from standard RACK-PACK units; 19" width, 20" depth; various height sizes.

See ad on page 122

UniSet Circle (1104) DBS cabinet: caster-mounted cabinet;

holds 25" video monitor; storage for tape; shelf for 34" VCR; integral ventilation, ac plug strip; locking doors.

Improved set modules: 3-foot height for small studio settings.

News-set: U-shaped units with 30" tables; front insert panels; chromakey windows; upholstered keystone blocks, slanted tablet panels.

Wheelit Circle (1138) Model-6000: video transporter, cart for 25" diagonal video monitor and VCR.

Winsted Circle (1141) H8597-L: editing console for Sony BVE-

G8753: mini editing cart. Storage: system for 1/2" Betacam cassette

See ad on page 204

Recording tape, degaussers, conditioners, tape loaders, winders

Agfa-Gevaert Circle (514) PEM-469 mastering tape: 5"/7" reel, 14" audio formula; high-output, low-noise; available in 1/2", 1" and 2" widths.

PE-649/949 bulk tape: for audio cassettes; high-output, low-noise, premium ferric oxide with IEC Bias I; binder with lubricants. King Instrument 2500: in-cassette VHS videotape loader; capacity for 100 T-120 cassettes/hour; dual supply reel changer.

PEV-192: bulk HGX VHS hi-fi pancake videotape for loaders, duplication; improved luminance and chrominance SNR.



# Graphics . . . instantly

Slide File/Art File gives the broadcaster's old slides a new adaptability. Instantaneous retouching and graphic work allows miraculous changes and beautiful presentation, and most importantly, time is saved. Accuracy is inevitable and, very importantly, time is saved.

Slide File grants you instant access of up to 400 digitally stored stills and the ability to grab a frame from any live video source. Images are stored on Winchester-disk to CCIR 601 standard.

The Rank Cintel Slide File/Art File can also be used in conjunction with Logica's Galley 2000 system, giving you a storage capacity of up to half a million frames.

### **Graphics**

The addition of comprehensive software and a graphics tablet brings to Slide File the capabilities of a full graphics workstation.

Rank Cintel Inc. East Coast New York 10994, U.S.A. 260 North Route 303, West Nyack, Tel: 914-353 1914 Telex: 726441



### **Art File**

This graphics-enhanced system allows the artist/operator to paint and draw on existing stills, to manipulate the whole, or part of the picture, to compose using cut-and-paste techniques . . . or even to create entire pictures on a blank screen. So now you can rapidly compose or retouch in seconds before going On Air. Rank Cintel's Art File/Slide File provides On Air Graphics . . . . Instantly.



13340 Saticoy Street, North Hollywood, California 91605, U.S.A. Tel: 818-765 7265 Telex: 182694 RPI LSA Fax: 818-765 3315

Rank Precision Industries Inc. 411 East Jarvis Avenue, Des Plaines, Chicago, Illinois 60018, U.S.A. Tel: 312-297 7720 Telex: 646998 Fax: 312-6990581

Circle (118) on Reply Card

**Circle (534)** Ampex MTD

19mm DIS tape: videocassettes for 601/ 4:2:2 and 4xFSC digital applications; 4:2:2 tape, 850 Oe gamma ferric oxide; 4xFSC, metal particle.

Shipper/hanger: for 1/2" cassettes; injection molded, with dust seal; vertical stabilizers; easy stacking.

Ampex-198: 30-minute length 1/2" cassettes; formulation uses high-energy, cobaltdoped gamma ferric oxide.

Ampex-298: Betacam-SP; 1,500 Oe metal particle; 30-/90-minute lengths.

See ad on page 50-51

Audico Circle (560)

Takeup modules: interchangeable for cassette loader/reloader systems for 8mm, M-II. Betacam and 19mm.

Model 609: rewinder, cycler, counter for Umatic, VHS and Beta.

**Bradley Broadcast Sales** Circle (596) Intraclean S-711: cleaner solution for tape heads, capstan/pinch rollers; halogenated hydrocarbon formulation; no alcohol to dry out pinch roller.

Capitol Magnetic Products Circle (622) Bulk pack: audio cassette tape.

Eastman Kodak **Circle (717)** Pro Format II: videotape cassettes for Beta-Cam, M cameras/recorders.

**Circle (274)** EA1200: tape cleaner, profiler system; for 1" B, C magnetic media; optional optical inspection on all units.

Circle (746) Fidelipac

Dynamax Cobalt: cartridge tape; cobaltdoped formulation; phase, bias compatible with Master Cart II; optimize for high-output; may require reduced high frequency EQ to restore flat response and improve SNR.

Circle (747) Fife-Pearce Electronic 2PT5FP eraser: automatic video tape bulk degausser; for continuous duty; 40FPM belt through active area; sound alert feature; by Electro-Matic Products.

**Circle (756)** Fuji Photo Film USA H521E/H521EBR: 34" videocassettes for professional/broadcast; improved SNR over H521 formula; 640 Oe intrinsic coercivity; 3-hour still play. S-VHS tape: super-fine grain, optimized coercivity tape with 80% higher magnetic energy than Super XG tape.

### International Tapetronics/3M

Circle (811)

DCM-1: dynamic cartridge monitor; identifies failure-prone carts before they fail onair; tone on unused portion of tape senses minute changes in tape speed.

**Leader Brac Industries Circle (844)** Leader-Brac accessory: stores leader tape at the ATR; keeps tape static and dust free; cutting blade adjustable to four cutting angles with push-button operation; hands never contact the leader tape.

**Maxell of America** Circle (876) R-120DM tape: DAT format audio cassettes; metal partical tape for higher output, high C/N, low dropouts.

SuperVHS: permits resolution to 400TVL; improved magnetic oxide material.

TF20-5000/-2134: pancake tape for in-cassette or sprinter duplication applications. Album boxes: for BQ, HG tapes, beige container with colored labels; colors represent the format; red, KCA/KCS BQ series; blue, KCA/HG series; gold, VHS/Beta HQ tape.

See ad on page 81

**Quantum Audio Labs** Circle (970) Weircliffe 1524 degausser: 70-75dB erasure level to 850oe; belt speed 37 ft/min; for U, Beta, VHS, D-1-10, D-1-30 video cassettes; by Amos of Exeter (UK).

Weircliffe 29: video cassette ereaser, for tape exceeding 450 Oe coercivity; 85dB erase level, 5s per pass; for all video cassettes; by Amos of Exeter (UK).

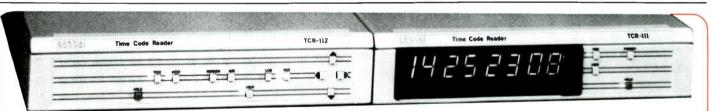
Circle (1173) RAKS Professional: 5-30 minute Betacam, 8mm tape cassettes.

**Sony Tape Products** Circle (1024) BRS/XBR cassettes: U-matic tape; Vivax formulation; FCL flexible crosslinked binder; Carbon Mirror backing; anti-static shell; improved luminance/chrominance SNR, reduced dropout.

See ad on page 73, 145

Circle (1041) Storeel RS-storage: RS-II, for M-II format cassettes; RS-VHS, for either M-II or VHS; RS-CD, high

Continued on page 194



# Two new **Time Code Readers** fromskote

AVAILABLE

All new...from front panels to advanced reader and error checking electronic circuits. Enhanced full reader features and performance ...read from 1/40 up to 80X play speed . . . small, smart packaging designed for desk or rack mount (1/2 rack width)

For all those who told us... "All I want is an LTC reader with a video display for window dubs. It's the TCR-112 at \$1350. (F.O.B. Destination)

- Simultaneous display of Time and User bits.
- 4 character heights...highly legible font.
- Positionable over full raster

For those who say..."I only need an LED display." It's the TCR-111 at \$1100. (F.O.B. Destination)

- Large green LEDs for visual comfort
- Reshaped code output (also TCR-112).
  Dual standard SMPTE/EBU (also TCR-112).
- Call or write for name of your nearest dealer and our latest Product Guide.

Skotel...for 10 years a pioneer of VITC, color field ID, User bit and video display applications.

Skotel Corporation, 1445 Boul. Provencher Brossard, Que., Canada J4W 1Z3 (514) 465-8990 In U.S. 1-800-361-4999

Circle (119) on Reply Card



- Available From 10X2 10X5
- Stereo Audio Follow Video
- Balanced Inputs & Outputs
- **Broadcast Specifications**
- Unique Design
- Simple Construction
- Two Year Warranty
- Affordable. Priced From 795.00

H.M. DYER Electronics, Inc.

48647 Twelve Mile Road Novi, Michigan 48050

(313) 349-7910



# TRUTH...

# CONSEQUENCES.

the voice coil.

heavy professional use.

# If you haven't heard JBL's new generation of Studio Monitors, you haven't heard the "truth" about your sound.

TRUTH: A lot of monitors "color" their sound. They don't deliver truly flat response. Their technology is full of compromises. Their components are from a variety of sources, and not designed to precisely integrate with each other.

**CONSEQUENCES:** Bad mixes. Re-mixes. Having to "trash" an entire session. Or worst of all, no mixes because clients simply don't come back.

TRUTH: IBL eliminates these consequences by achieving a new "truth" in sound: JBL's remarkable new 4400 Series. The design, size, and materials have been specifically tailored to each monitor's function. For example, the 2-way 4406 6" Monitor is ideally designed for console or close-in listening. While the 2-way 8" 4408 is ideal for broadcast applications. The 3-way 10" 4410 Monitor captures maximum spatial detail at greater listening distances. And the 3-way 12" 4412 Monitor is mounted with a tight-cluster arrangement for close-in monitoring.

CONSEQUENCES: "Universal" monitors. those not specifically designed for a precise application or environment, invariably compromise technology, with inferior sound the result.

TRUTH: IBL's 4400 Series Studio Monitors achieve a new "truth" in sound with an extended high frequency response that remains effortlessly smooth through the critical 3,000 to 20,000 Hz range. And even extends beyond audibility to 27 kHz, reducing phase shift within the audible band for a more open and natural sound. The 4400 Series' incomparable high end clarity is the result of JBL's use of pure titanium for its unique ribbed-dome tweeter and diamond surround, capable of withstanding forces surpassing a phenomenal 1000 G's. **CONSEQUENCES:** When pushed hard, most tweeters simply fail. Transient detail blurs, and the material itself deforms and breaks down. Other materials can't take the stress, and crack under pressure.

TRUTH: The Frequency Dividing Network in each 4400 Series monitor allows optimum transitions between drivers in both amplitude and phase. The precisely calibrated reference controls let you adjust for personal preferences, room variations, and specific equalization. **CONSEQUENCES:** When the interaction between drivers is not carefully orchestrated, the results can be edgy, indistinctive, or simply "false" sound.

TRUTH: All 4400 Studio Monitors feature JBL's exclusive Symmetrical Field Geometry magnetic structure, which dramatically reduces second harmonic Circle (121) on Reply Card

distortion, and is key in producing the 4400's deep, powerful, clean bass. **CONSEQUENCES:** Conventional magnetic structures utilize non-symmetrical magnetic fields, which add significantly

to distortion due to a nonlinear pull on

TRUTH: 4400 Series monitors also feature special low diffraction grill frame designs, which reduce time delay distortion. Extra-large voice coils and ultrarigid cast frames result in both mechanical and thermal stability under

CONSEQUENCES: For reasons of economics, monitors will often use stamped rather than cast frames, resulting in both mechanical distortion and power compression.

TRUTH: The JBL 4400 Studio Monitor Series captures the full dynamic range, extended high frequency, and precise character of your sound as no other monitors in the business. Experience the 4400 Series Studio Monitors at your JBL dealer's today.

CONSEQUENCES: You'll never know the "truth" until you do.



**IBL** Professional 8500 Balboa Boulevard Northridge, CA 91329

# Inside monitor loudspeakers

By Brad Dick, radio technical editor

Today's listener won't tolerate poor audio quality. Be sure you can hear the difference.

Most engineers would cringe at the thought that the audience might have better monitoring facilities than their stations. To put it another way, it's not uncommon for today's quality-minded listeners and viewers to spend considerably more money on their home entertainment systems than radio and TV stations do on studio monitoring systems.

Stations often go to great lengths to purchase high-quality audio consoles, turntables, CD players and cart machines. But, sometimes, when it comes to installing equally good monitor systems,

- 1. INFINITELY LARGE BAFFLE
- 2. FLEXIBLE EDGE SUSPENSION
- FLEXIBLE CENTER SUSPENSION (SPIDER)
- VOICE COIL
- **ELECTRICAL CONNECTIONS**
- **HOLES FOR AIR RELEASE**
- CONE (DIAPHRAGM)
- PERMANENT MAGNET
- **OPEN WEB SUPPORTING STRUCTURE**

Figure 1. Cutaway drawing of a directradiator speaker.

they drop the ball.

The final quality-control check-the monitor system-is sometimes selected on the basis of brand loyalty or minimum cost. Even if a relatively high-performance speaker system is selected, the critically related elements of power amplifiers and mounting location may not be given proper consideration.

### Objective considerations

Today's audio requirements place more demands on monitoring equipment than ever before. The music often relies on sound sources that didn't exist a few years ago. Computer-generated sounds. wideband and digitally mastered audio require up-to-date and high-performance monitoring equipment. The most obvious new audio source for the broadcaster is the compact disc (CD). For some stations, the advent of the CD marked the first time they were able to originate high-quality audio. Stations must not only be able to *originate* high-quality audio, but also be able to hear it.

One of the problems with selecting a high-quality monitor system lies in the difficulty in defining quality. If you ask the typical DJ what is expected from a speaker system, the first response may be "volume." To many people, loudness means quality.

Other not-too-scientific descriptions may develop from discussions, even with

knowledgeable authorities. Terms such as "solid bass," "smooth highs," "tight" or "clean" all may be mentioned as monitor system requirements. Trying to incorporate these subjective requirements into a working system is almost impossible. No sane engineer would attempt it.

On the other hand, selecting a speaker on the basis of frequency response and harmonic distortion is likewise inappropriate. It is difficult to equate either scientific measurements or subjective considerations with how "good" or "bad" a particular speaker system sounds.

#### Back to basics

For this discussion, the term speaker will refer to a single transducer. Monitor or monitor system will refer to an assembly of speaker(s), enclosures and, where appropriate, crossovers and amplifiers. In fact, it might be best to consider a monitor system as having at least three major components: source driver (amplifier), transducer (speaker) and mounting assembly (cabinet).

Speakers, unlike electrons within a tube, don't operate in a vacuum and provide that important link between electronics and acoustics. Speakers cannot produce acoustic energy without being driven by an electronic source; they require enclosures to properly couple the acoustic energy into the listening environment in a controlled manner. Even



Note how these monitors are mounted away from the walls and ceiling, to avoid reflections that can affect the frequency response.



a leading manufacturer of audio and video switching, master control, automation, machine control, and distribution equipment, headquartered in Salt Lake City, Utah, proudly announces the acquisition of the products and operations of

# VTA Technologies, Inc. . .

creators of the famous daVinci™ Color Corrector and other advanced products for the teleproduction industry.

We have renamed the operation:

# Utah Scientific Advanced Development Center, Inc. . .

and are relocating it from 2040 Sherman Street, Hollywood, Florida, to:

5440 N.W. 33rd Avenue, Suite 108 Fort Lauderdale, Florida 33309

where it will continue to operate under the able management of Michael L. Orsburn, Vice President & General Manager of the Advanced Development Center; and Robert L. Hemsky, Operations Manager.

# UTAH SCIENTIFIC, INC.

1685 West 2200 South, Salt Lake City, Utah 84119 (801) 973-6840 · Toll Free 1-800-453-8782 TLX: 269-916 · FAX: 8019730255

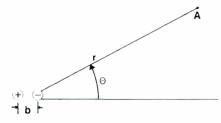


Figure 2. Speakers are both directional and frequency-sensitive. Obtaining the maximum performance requires carefully designed enclosures.

the most expensive speaker, if set on a shelf without an appropriate enclosure, will perform poorly.

A speaker is really an electromagnetic transducer, which converts electrical energy into acoustic energy (sounds). There are two principle types of speakers. The first uses a vibrating surface, called the diaphragm, to couple the sound directly into the air. The direct radiator type is used in most broadcast applications. The second type of speaker uses a horn attached near the diaphragm to couple the sound into the air. The horn type often is used in larger monitor systems and sound systems that need high volume levels or that cover large areas. Horns also are used with high-frequency speakers. This discussion will be limited to diaphragm or direct-radiator speakers.

The principle advantages of the directradiator speaker are threefold: small size, low cost and satisfactory performance over a comparatively wide frequency range. The disadvantages include: low efficiency, narrow directivity pattern at high frequencies and irregular response curves at high frequencies.

#### Construction

The cross-section of a typical direct-radiator speaker is shown in Figure 1. The diaphragm or cone is generally composed of paper or other stiff material. The cone is supported at the outer edge by the suspension and near the voice coil by material called the *spider*. These permit the cone to move only in an axial direction

In the simplest of analogies, the speaker is a motor whose motion is directed in a straight line foward and backward. The cone's motion is dependent upon the current flow through the coil, the length of the conductor in the magnetic field and the strength of the speaker's magnetic field.

Most manufacturers honor the convention that application of a positive voltage to the positive speaker terminal produces a forward movement of the cone. If an ac current is applied, the cone will then move forward and backward at the same rate as the current changes. In the case of a simple sine wave, the applied cur-

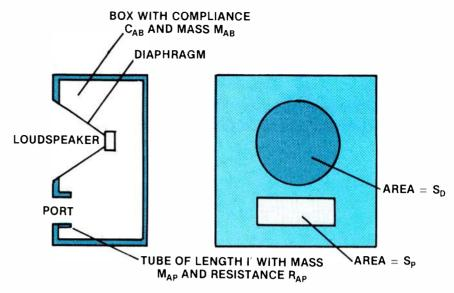


Figure 3. The simplest form of ported or reflex enclosure uses a hole to create a second diaphragm for increased efficiency and extended low-frequency performance.

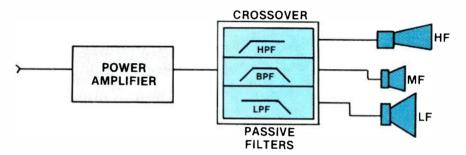


Figure 4. Block diagram of a passive, high-level crossover, sometimes called a 3-way system.

rent will reverse direction from positive to negative or vice versa, and pass through zero volts during the transition. Therefore, in one sine wave, the current applied to the speaker will reach one positive peak, one negative peak and three zero points. The speaker cone follows the current by moving forward and backward and returning to the center (rest) point three times.

Speakers contain springs in the form of the flexible edge suspensions surrounding the outer edge of the cone and the spider around the diaphragm. These springs resist the force of the speaker's motor (the coil and magnet) and return the cone to center rest position after it is driven forward or backward by an electrical signal. This is called restoring force.

#### Speaker oscillation

A speaker also is capable of storing energy. This takes place when the speaker cone is displaced from rest. When the drive signal is removed, the cone tries to return to its natural resting state because of the springs. However, the springs have a limited ability to accelerate the cone's mass. This means that after the cone is extended, it slowly starts to return to the resting point. However, as the

cone begins to move, the cone's velocity increases. The inertia that develops forces the cone to traverse past the resting point, and the cone is again displaced from the center resting point. The stored energy (springs) again attempts to return the cone to the center resting point.

In a world without mechanical or electrical resistance, this oscillation would continue indefinitely. However, the laws of physics apply, and after a period of time, the cone comes to rest. From an acoustical standpoint, this oscillation or ringing must be limited or damped. Otherwise, the ringing becomes a source of distortion.

One way to dampen the cone motion is to apply a counter EMF (electromagnetic force) to the speaker voice coil by shorting the voice coil terminals. Shorting the speaker voice coil causes the coil to generate a counterforce. This force opposes the cone movement and is produced by the motion of the coil through the magnetic field. This braking effect is called back EMF.

#### Amplifier damping

Proper control of a speaker's movement requires current to put the cone in motion. As already noted, once the cone



# **GET IT IN**

In the field or on the run, the AKG C 522 ENG, mics it just like you hear it — in stereo. Wherever you are, whatever you're recording, from courthouse interview, press conference, rock concert, to forest fire, the C 522's clarity, rugged performance, and convenience are exactly what you need to add a true-life dimension.

Inside its sturdy housing are two matched cardioid condenser

# STEREO.

capsules, elastic-mounted for low noise and pre-configured to give you a smooth, one-handed XY-stereo field. It's a workhorse mic, with the little extras a working pro needs, like a built-in rechargeable battery, low-power warning LED, integrated on/off switch and boom mount shock suspension.

Get it live in stereo with the AKG C 522.



AKG





is in motion, it must be stopped if ringing or oscillation (distortion) is to be prevented. If the amplifier can apply a sufficiently low impedance path, then the back EMF will be developed, and cone ringing will be limited. The low-impedance path often is referred to as amplifier damping. Amplifier damping refers to the ability of a power amplifier to electronically brake this excessive diaphragm motion. How well a speaker performs depends, to a degree, on the damping applied by the amplifier.

Amplifiers usually are rated by a damping factor. The amplifier's damping factor is:  $Z_L + Z_O$  in ohms, where  $Z_L$  is the amplifier's rated load impedance, and  $Z_O$  is the amplifier's actual output impedance. Simply put, the lower the amplifier's output impedance, the more like a "dead short" it will appear to a speaker when the output voltage is zero. For example, with a rated load impedance of  $8\Omega$  and an output impedance of  $0.04\Omega$ , the damping factor is 200.

The damping factor can be changed drastically by the addition of resistance to the circuit. For instance, with these values, using a speaker cable with only  $0.04\Omega$  resistance effectively cuts the damping factor in half.

Damping factors also change with frequency. Manufacturers often specify a range of frequencies for which the damping factor is correct. It is wise to inquire how an amplifier's damping factor is derived. Because resistance is such an important factor, even relay contacts or low-value resistive components can affect the result. The size of speaker wire can, therefore, have a significant effect on system performance.

#### **Enclosures**

Speaker enclosure design elicits probably as much controversy as any broadcast subject. Both professional and audiophile literature is noted for the various and sometimes comical theories on enclosure design.

The confusion has come about partly because the behavior of enclosures has not, until recently, been clearly understood. Also, by fostering the idea that "magic" is involved, some manufacturers have only added to the confusion.

Part of the problem in designing a speaker/enclosure system is that psychoacoustic factors involved in the reproduction of speech and music are not fully understood. Any four listeners may rate differently four identical speakers mounted in four identical cabinets. The engineer's task is to find some way to equate subjective criteria with objective specifications.

Why mount the speaker in an enclosure anyway? As already mentioned, the speaker cone moves forward and back-

ward in relation to the applied signal. At low frequencies, the speaker can be represented by a pair of sound sources of equal strength, located near each other and pulsing out of phase. The back of the speaker represents one of these sources, and the front, the other. Figure 2 depicts this situation with a point-source sound (speaker) and a monitoring location A.

In mathematical terms, the sound power level at point A (P) can be represented by the following equation:

$$P = p_o f^2 U_o b \pi \cos \theta$$

Where:

 $U_a = rms$  strength of each simple source in cubic meters per second

b = separation between the sound sources in meters

p<sub>o</sub> = density of air in kg/cubic meter

= distance in meters from sources to point A

= angle shown in Figure 2

= speed of sound in meters/ second.

What emerges, upon examination of the equation, is that for a constant-volume velocity of the speaker diaphragm, the pressure P measured at a distance r is proportional to the square of the frequency f, the cosine of the angle  $\theta$ , and is inversely proportional to r. In terms of decibels, the sound pressure P increases at the rate of 12dB for each octave (doubling) in frequency.

This increase is not constant and changes depending upon factors such as operation below or above speaker resonance. Below the first resonance, the increase is +18dB. Above the speaker's first resonance, the sound pressure P increases by only 6dB per octave.

In less complex terms, as the cone moves forward, the air immediately in front is compressed. The tendency of this compressed air is to rush in to fill the rarefaction created by the opposite action behind the cone. It is only at high frequencies, where the speaker assembly is large in relation to the wavelength of the sound, that there is appreciable sound radiation.

Placing the speaker in a large baffle will improve the low-frequency response, because the distance from the front to the back of the speaker is increased greatly. The term infinite baffle often is used to describe mounting the speaker in a wall of infinite size, which prevents the energy from the front of the speaker from reaching the back of the speaker.

Infinite baffles are not practical in the real world, so other designs have been developed to address the problem. Early solutions involved using boxes or flat

# Exclusive, triple patented dynamic cap and coil analyzing . . . guaranteed to pinpoint your problem every time or your money back



with the all new LC75 "Z METER 2" Capacitor Inductor Analyzer Patented

The "Z METER" is the only LC tester that enables you to test all capacitors and coils dynamically - plus, it's now faster, more accurate, and checks Equivalent Series Resistance (ESR) plus small wire high resistance coils.

Eliminate expensive part substitution and time-consuming shotgunning with patented tests that give you results you can trust every time. Test capacitor value, leakage, dielectric absorption, and ESR dynamically; with up to 600 volts applied for guaranteed 100% reliable results — it's exclusive — it's triple patented.

Save time and money with the only 100% reliable, in- or out-of-circuit inductor tester available. Dynamically test inductors for value, shorts, and opens, automatically under "dynamic" circuit conditions.

Reduce costly parts inventory with patented tests you can trust. No more need to stock a large inventory of caps, coils, flybacks, and IHVTs. The "Z METER" eliminates time-consuming and expensive parts substituting with 100% reliable LC analyzing.

Turn chaos into cash by quickly locating transmission line distance to opens and shorts to within feet, in any transmission line.

Test troublesome SCRs & TRIACs easily and automatically without investing in an expensive second tester. The patented "Z METER 2" even tests SCRs, TRIACs, and High-Voltage Diodes dynamically with up to 600 volts applied by adding the new SCR250 SCR and TRIAC Test Accessory for only \$148 or FREE OF CHARGE on Kick Off promotion.

To try the world's only Dynamic LC Tester for yourself, CALL TODAY, WATS FREE, 1-800-843-3338, for a FREE 15 day Self Demo.



Call Today Wats Free 1-800-843-3338

SENCORE

3200 Sencore Drive Sioux Falls, SD 57107 605-339-0100 In SD Only

innovatively designed with your time in mind. Crystal vision framestore and full-featured TBC...all in a single rack unit. The DPS-175's 525-line buffered memory freezes frames or fields of incoming monochrome, heterodyne or direct color with a 3.58 MHz feedback to tape source. And you get TBC with wide dynamic tracking range of -1 to +3 and clear viewing up to ±30X play speed.

Synchronous and non-synchronous tape source switching means flexibility and compatibility of tape source, with a 525-line

120 Middlefield Road, Scarborough, Ontario Canada M1S 4M6 (416) 299-6888 Telex 065-25344 buffered correction window and RF/TTL selectable drop out compensator

- Heterodyne or Direct Colour Auto memory diagnostic
- Frame hysteresis
- Digital Dropout Compensator
- Synchronous switching of tape source Dynamic Tracking® capability

# Scientific

Atlanta Digital Video Systems Division

Circle (126) on Reply Card

# **DATUM 5300 ITP**



# Intelligent Time Processor

The 5300 ITP provides SMPTE/EBU time code support for any video application. The unit is expandable, with configurations ranging from a basic LTC reader/generator to a full-function processor with VITC and character insertion.

- Microprocessor Based
- NTSC and PAL Formats
- Dub or Jam Sync Modes
- Parallel BCD Time Outputs
- User Bit Outputs
- Character Inserter Option
- VITC Reader/Gen Option
- Expandable Design
- Low Power Requirements
- Compact, Modular Design

For more information on this and other DATUM video products, call or write.

# **Datum Inc** Timing Division

1363 S. State College Blvd., Anaheim, CA 92806-5790 (714) 533-6333

Circle (127) on Reply Card

planes to shield the speaker. Designers quickly discovered that the boxes resonated at various frequencies, causing even more problems, and that sound leaked around the flat planes.

One of the early successful solutions is shown in Figure 3. The original closed box has been modified by the installation of a carefully designed and located opening in the front mounting plate. The vented or ported enclosure, or bass-reflex speaker system, provided a method to couple the energy radiated from the back of the speaker with that radiated from the front of the speaker.

If the port size is carefully designed, it becomes a second diaphragm, driven by the back side of the speaker. At low frequencies, the port is equivalent to a short length of tube with an acoustic reactance and a series acoustic resistance. A carefully designed port can add an octave or more to the system's low-frequency response.

One key to the successful design of a ported design is to match the enclosure resonance to that of the speaker alone. The process effectively reverses the phase of the backwave at the port, which results in a radiated sound that is in phase with the speaker's sound. This design method allows the system to produce substantial radiation below the speaker's own free-air resonance frequency. Many other designs have been developed over the years, but this one remains a favorite with manufacturers.

#### Integrated systems

Up to this point, the discussion has been limited to single-speaker systems. For a number of reasons, high-quality systems usually rely on several speakers of different characteristics mounted within a single enclosure. They often are called 2-way, 3-way or even 4-way systems.

Even if it were possible to solve all of the design problems that exist, there are still valid reasons for using multiple speakers in a single enclosure. The most often-mentioned advantages are increased acoustic output and wider sound dispersion. A related factor, reduced IM distortion, will be discussed in this article.

If you elect to use multiple speakers, then some way must be found to split the various audio bands into separate speakers. Crossovers provide a way to route the low frequencies to the low-frequency speakers and the high frequencies to the high-frequency speakers. Three-way systems rely on three crossovers for signal routing.

Crossovers are designed as either highlevel or low-level networks. High-level crossovers (see Figure 4), located after the amplifier and prior to the individual speakers, are passive devices. Low-level crossovers may be either passive, as shown in Figure 5, or active, as shown in

# What to do when moments before a critical shoot your equipment malfunctions.

# Relax.

If the problem was with your Ikegami equipment you can now call our toll free marketing services access number and a service manager will assist you. Because chances are, if you're using an Ikegami product your problem is minor. Of course, if you're not using our product, hope that your client is an understanding and forgiving person.

Ikegami's assistance program is operational 24 hours a day, seven days a week. After business hours, Monday-Friday our service engineers are on duty until 10P.M. Eastern Standard Time or on weekends from 9A.M. to 10P.M. At other times, your information will be taken and a service representative will call you.

To access this vital assistance program call Ikegami Marketing Services toll free from anywhere in the U.S. 1-(800) 526-5368. In New Jersey only call (201) 342-6707.



Ikegami Electronics (USA), Inc. 37 Brook Avenue Maywood, NJ 07607 Coast: (201) 368-9171 West Coast: (213) 534-0050 Southeast: (813) 884-2046 Southwest: (214) 233-2844 Midwest: (312) 834-9774 Hawaii: (808) 946-5955

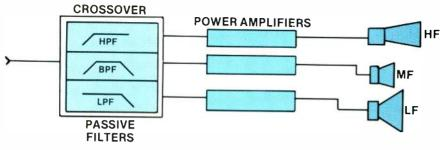



Figure 5. Block diagram of a passive, low-level crossover.



Barco Industries has exciting new products and expanded user support.

Our new CVS microprocessor-controlled broadcast monitors, for example, are the first truly intelligent monitors. They have both an analog and a digital bus. Plus four plug-in slots for today's options and those yet to come, like self diagnostics and digital interface modules

You can also store, and automatically recall, either calibrated presets or your own preferred presets. Up to forty CVS monitors can be controlled from one master remote.

CVS monitors accept both component and composite inputs, and color alignment is automatic. And, as in our best

master control monitors. Automatic Kinescope Biasing (AKB) maintains color and black level stability.

As for support, we now have a national service center with an 800 number and a nationwide network of factory trained dealers

We also have a full line of other monitors, as well as HDTV, Chroma Decoders, and CATV equipment. Call or write 170 Knowles Drive, Suite 212. Los Gatos, CA 95030, Phone: (408) 370-3721.



Barco Industries, Inc., is a member of the ACEC group © Barco Industries, Inc. 1986

Circle (129) on Reply Card

Figure 6. These crossovers are located prior to the amplifiers. Low-level crossover systems require an amplifier and speaker for each band of frequencies. Low-level crossover systems often are referred to as bi-amplified (2-way systems) or tri-amplified (3-way systems).

As mentioned previously, adding any resistance between the amplifier output and the speaker affects amplifier damping. Therefore, using a high-level crossover carries with it a design penalty. Because the crossover is in series with the signal, the amplifier becomes less effective in controlling speaker ringing, possibly causing increased distortion.

Another drawback to high-level crossovers centers on cost. Even if only one amplifier is needed per speaker cabinet. one crossover still is needed for each cabinet. In a stereo monitoring environment, this may not be critical. However, in sound reinforcement applications, the requirement of one high-quality crossover per speaker cabinet can significantly increase system cost.

### Performance improvement

A number of important factors must be taken into consideration when multidriver systems are selected. The crossover shown in Figure 4 is, by application, passive. Typically, such devices rely on first- or second-order Butterworth designs. Such crossovers produce a relatively slow rolloff of 6dB or 12dB per octave, respectively. One problem with this approach is that out-of-band energy can be delivered to the separate speakers.

Active crossovers, on the other hand. often are designed with third-order, 18dB/octave rolloff characteristics. Some installations even use fourth-order. 24dB/octave active crossovers or crossovers connected in series. A faster rolloff characteristic results in out-of-band power being delivered to the two speakers.

Another important reason to consider multidriver systems is reduced distortion. Once the decision is made to use multiple amplifiers, certain operating failures cease to seriously degrade system performance.

Take the case of a single amplifier feeding a passive crossover. When the amplifier is driven into distortion by a low-frequency signal, the entire output is transferred to the single crossover. All speakers receive the distorted signal. either as a fundamental waveform or as higher-order harmonics (harmonic distortion). Conversely, in a multiway system (as shown in Figure 5), if the low-frequency amplifier distorts, the remaining two amplifiers will theoretically continue to operate independently.

One drawback of multi-amplified system design is the greatly increased cost. The designs in Figures 5 and 6 require



# For on-the-spot news reporting, here is the action tripod you can set up in seconds and be ready to shoot while others are still setting up. Release the cen-

is the action tripod you can set up in seconds and be ready to shoot while others are still setting up. Release the central lock lever and the legs extend automatically into a stable position, even on steps, a ramp, or any uneven surface. Level the camera in seconds with the fineadjustment lever. You can also raise the quick-locking center-column to 6.6 feet, to put your image right up front, even when you are in the back. Tear down is just as fast as set up. Grab the centrally located handle for easy carrying. The Hot Pod. It's quick, reliable and professional, the perfect complement to the guaranteed leakproof Sachtler Panorama and Video 20 fluid heads.


That's what we are known for. Worldwide. For further information, please contact us.

Sachtler. The System.

Sachtler Corp. 55 North Main Street Freeport, N.Y. 11520 Phone (516) 867-4900

3316 W. Victory Blvd. Burbank, CA 91505 Phone (818) 845-4446

Sachtler GmbH Dieselstr.16, D-8046 Garching/München, West Germany.



Circle (130) on Reply Card

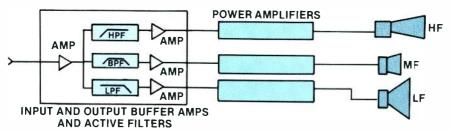


Figure 6. Block diagram of an active, low-level crossover. It contains loss in the crossovers and gain from internal amplifiers.

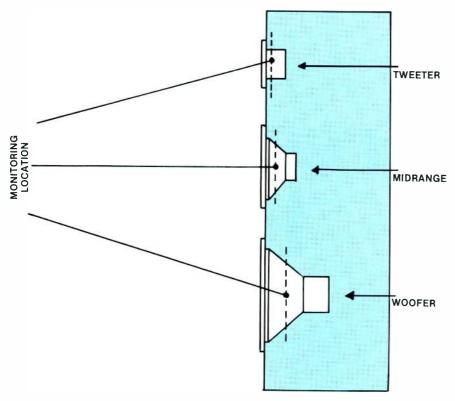


Figure 7. In a multidriver speaker system, any difference in the acoustical center of the drivers causes phase shift or time delay. Whether it is a problem for most monitoring systems is a point of controversy.

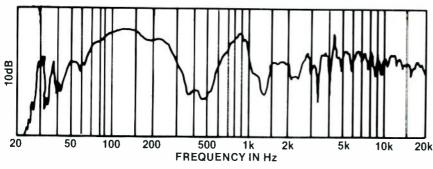


Figure 8. Effect on the frequency response of a speaker that is mounted next to a reflective wall.

two amplifiers instead of one. Cost factors and design goals must be weighed against possible sonic improvement.

#### Phase response

Modern technology has helped identify

speaker performance characteristics, which previously remained unknown. The phase response recently has been quantified by several methods, and can now be measured by various techniques. The term refers to the alignment, in the

time domain, of sound coming from a speaker. The attempt is to ensure that the relationship between the fundamental and overtones of a complex signal remains unchanged, and they they arrive at the listening position at the same

Figure 7 shows a typical speaker cabinet with three speakers mounted on the front panel. The acoustical center of each speaker is marked by a dotted line. Notice how the speaker's center lines don't match. According to some experts, this misalignment of centers can cause phase distortion.

Some manufacturers address this problem by using a stepped enclosure facing. The technique physically positions the acoustical center of each speaker on the same plane. Phase-delay networks also could be used to compensate for the delay.

Various studies have been undertaken in an effort to identify the audibility of such phenomena. One Denmark study showed that phase shifts as low as 15° in midrange frequencies were audible. Other studies show that, although many top-grade monitor systems produce delays, these delays are inaudible.

#### Speaker environment

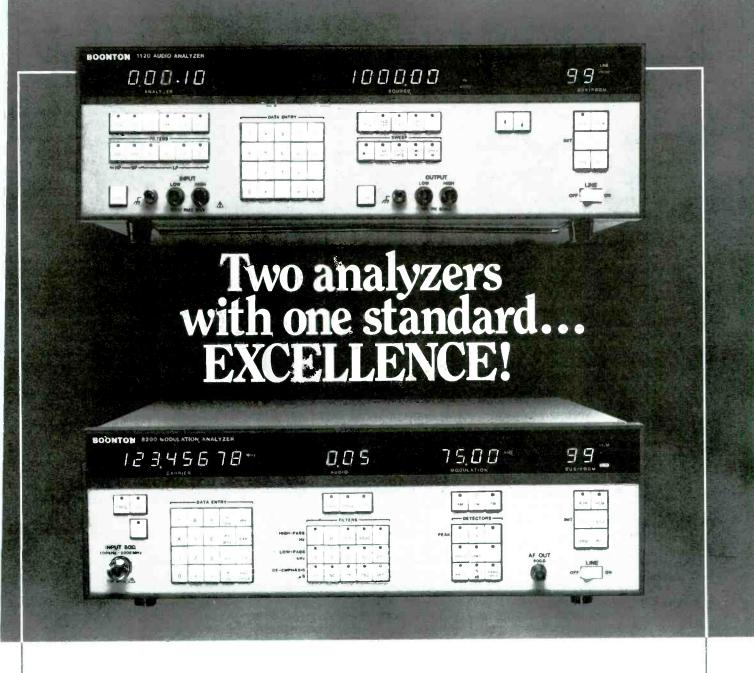
It's apparent to most engineers that the performance of even the best speaker systems are dependent upon the environment. The way in which a monitor system interacts with its environment is complex, and volumes of data have been developed on the interaction between sound sources and rooms.

One of the first things an engineer must realize is that the closer a speaker is mounted to the walls, ceiling or floor, the more bass it produces. For instance, if the speaker is mounted in the center of a room, the low frequencies are radiated in all directions. If the same speaker is mounted next to a wall, the low-frequency output increases by 3dB. Moving the speaker into a corner further increases the low-frequency output because the energy is concentrated in one-quarter of the original space. See Figure 8.

A related problem exists when speakers are mounted next to walls and ceilings. The low-frequency sounds can reflect from the back wall or ceiling, as shown in Figure 9, and combine with the sound from the front of the speaker. This results in phase cancellations producing a comb-filter effect.

Typically, the solution is either to locate the speakers near the monitoring position or to isolate the speaker from the effects of the walls.

The first technique, called near-field monitoring, was developed by audio consultant Ed Long. The speakers are located approximately 3 feet apart, at ear



### 1120 AUDIO ANALYZER

Characterize audio signals with ease from 5 Hz to 200 kHz, or audio devices using the built-in, low distortion source.

### Measure:

- ☐ Frequency to 0.0001%
- ☐ SINAD and signal-to-noise
- ☐ Distortion in dB or %
- ☐ AC/DC voltage

### 8200 MODULATION ANALYZER

Both baseband and modulated carrier signals can be accurately analyzed with the versatile 8200.

- 2 GHz, both frequency and level
- ☐ Carriers from 100 kHz to ☐ Baseband frequencies to  $200\,\mathrm{kHz}$
- □ FM/AM/ΦM
- ☐ Audio distortion in % THD or SINAD

Both the 1120 Audio Analyzer and the 8200 Modulation Analyzer are equally at home on the bench or over the bus. Both can store up to 99 complete panel setups for easy repetitive bench testing. Both feature a IEEE-488 interface as standard equipment for sophisticated system application. And, best of all, both offer superior performance at a price below the competition. Call your local representative or Boonton directly for a convincing demonstration.

# **Boonton Electronics Corp.**

791 Route 10, Randolph, NJ 07869 Telephone (201) 584-1077

Signal Generators ■ Modulation Analyzers ■ RF Power Meters ■ RF Millivoltmeters Capacitance Meters and Bridges . Audio Test Instruments

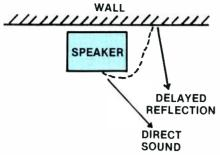


Figure 9. Placing a speaker near a wall may produce a comb-filter effect as the low frequencies from the back combine with direct sounds from the front.

level, near the listening position. This method allows the operator to hear primarily the direct sound from the speakers. Reflections from other surfaces are minimized, which results in fewer cancellations within the monitoring area.

With the second technique, the speakers are flush-mounted and isolated within the control-room wall. This isolates them from resonances and reflections that the wall might produce and reduces problem-causing low-frequency reflections.

It is important with both techniques to not allow the speaker to be physically connected to the wall or supporting structure. To do so may cause the wall or surface to act as a low-frequency radiator. Use damping materials such as rubber or isolation mounts when installing monitor systems.

#### Equalization

Room equalization is an often-discussed, yet seldom-understood technique. Contrary to its name, room equalization is not an attempt to modify the room. Rather, the monitor system is predistorted to match the deficiencies of the room. Room equalization is not expensive; usually, only an additional pair of 1/3-octave equalizers is required.

The problems come in when those attempting to equalize a room don't understand the intricacies involved. For instance, engineers sometimes attempt to equalize by ear, rather than by instrument. The result may be that they end up trying to equalize for standing-wave problems or poor room acoustics. An equalizer is not an alternative that permits the use of inexpensive (poor frequency response) speaker systems. Equalizers cannot make an inferior speaker system equal to a well-designed model.

Figure 10 shows the frequency response for a speaker mounted next to a wall. The solid line shows the frequency response prior to room equalization and relocation of the speaker. Notice the lowfrequency bump at about 150Hz. Although an equalizer could help smooth

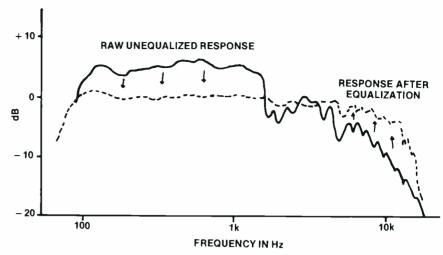


Figure 10. The solid line represents original frequency response. The dotted line shows the frequency response after the speaker was moved and room equalization had taken place.

out the bump, the irregular peaks and notches in the upper range would be more difficult to correct.

The improvement that can result from moving the speaker and using an equalizer is shown by the dotted line in the graph. This example points out the occasional need to combine techniques to obtain satisfactory performance. And, again, the simple addition of an equalizer may not be the solution.

Keep in mind that a 1/3-octave equalizer recognizes just that. If your system has a problem at any non-1/3-octave frequency, then it may be masked by the analyzer. You could end up chasing a minor problem and adding excessive amounts of equalization.

Don't forget that equalizers also can add phase shift. This is especially the case if large amounts of gain and boost are used. The low-pass Butterworth filters, typically used in equalizers, contain large amounts of phase shift (see Figure 11). If you are concerned about timealignment of your speakers, then adding phase shift from an equalizer does not make sense.

#### Speaker selection

So where does all of this leave the engineer who needs to purchase monitor systems? First, define your particular requirements. Don't plan on using a small bookshelf monitor system to supply sound to a large studio. Conversely, you may not need a 700-pound 4' x 6' monster to power the typical FM radio studio.

Don't be misled about the degree of sophistication needed in the typical radio or TV control room. If the room will be used only to monitor off-air signals, there may be no need for a monitor system with a flat response from 10Hz to 20kHz.

Look for low distortion, flat acoustical response and (probably) bi-amplified or tri-amplified systems. Separate amplifiers

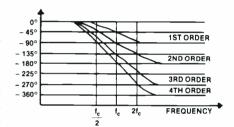


Figure 11. The phase shift produced by some equalizers can be significant. The graph shows the low-pass filter phase response for various orders of Butterworth filters.

provide maximum headroom and transient-handling capability. Also, as described previously, distortion often is reduced through the use of a multi-amplifier system.

Many top-quality monitoring systems are available today. If you have the time, make a detailed evaluation of them. A suggested testing procedure, outlined in the May 1986 issue of BE, contains guidelines to unbiased evaluation. The testing procedure will help eliminate any preconceived notions.

It is no longer advisable to purchase amplifiers and speakers as though they make no difference to the listener. In the strictest sense, they don't. However, if you and your staff cannot properly monitor your transmitted audio, the listeners may stop bothering to call when they hear a problem. They may simply tune out your station.

#### Bibliography

Bartlett, Bruce. "Introduction to Professional Recording Techniques." Howard W. Sams & Co.
Beranek, Leo L. "Acoustics." American Institute of

Physics for the Acoustical Society of America.


Cheney, William C. "Bi- and Tri-amplification Sound

Systems." *Broadcast Engineering* magazine, January 1984, Everest. F. Alton. "Successful Sound Operation." Tab

Books, Fender Application Manual, pp. 2224-2244, Fender Musical Instruments

Mapp, Peter. "Audio System Design and Engineering." Klark Teknik. 1:(-)))]

# PERFORMANCE



A Sandusky station Laurie Richardson, D.J. Lynn Osburn, Chief Engineer, Studio design, furniture, and Series 10000 Console by Howe Technologies.



### **Broadcasting Performance**

is enhanced by HoweTech's complete line of consoles which possess unmatched sonic quality, described by many as the best in the industry! Consoles of all sizes, elegantly housed, assure easy installation, maintenance, and operation.

#### **Broadcasting Performance**

is guaranteed when a HoweTech Phase Chaser (patent pending) is on line, correcting and eliminating phase errors, regardless of source, enabling you to transmit a perfect stereo signal for the appreciation of your listeners, and permitting you to boast of the quality of your signal, and the sophistication of your engineering staff.

#### **Broadcasting Performance**

is improved when your air talent function at their best. HoweTech designs and builds studios and studio furniture. HoweTech's custom production approach to design and fabrication, coupled with ergonometric and architectural planning from an inter-

nationally known industrial design firm, bring to your project beauty, functional efficiency, cost effectiveness, flexibility, and originality.

## Broadcasting Performance

improves when you call Terry Sweeney or Doug Sutherland at Howe Technologies, 1-800-525-7520!

#### Howe Technologies Corporation

2300 Central Avenue Boulder, Colorado 80301 303 444-4693

Circle (132) on Reply Card

# Return of the synchronous amplifier

By Chip Behal

Many broadcasters are looking to the synchronous amplifier as an effective way to improve signal coverage and to reach new markets.

It's been more than 50 years, but broadcast technology is finally coming full circle. Synchronous AM transmission was first used in the 1930s as a way to lock stations together on the same frequency. Today, that same idea is being used to extend the coverage of stations into areas that are poorly served or are not served at all.

The technique is well suited to extending the primary groundwave service area of many stations. The original experiments in the 1930s were directed at reducing the effects of skywave interference. Instead, tests showed that multiple

Behal is the former chief engineer of WLLH-AM, Lowell, MA.

radiation sources with significant geographic separation merely produced additional interference.

The Europeans have used synchronous transmitters for many years. Most of their installations rely on equal-powered transmitters to maximize station coverage. Because of the many years of practical experience, the European installations have been fairly successful.

In the United States, synchronizing techniques typically are applied to transmitters operating at different power levels. Here, the primary signal often completely overlaps the signal from the secondary transmitter. As you might expect, the combination of these two signals holds the potential for interfer-

ence. The key to effective implementation of the technique is controlling the location and severity of the interference produced.

Historical perspective

In the early 1930s, WHO-AM, Des Moines, IA, and WOC-AM, Davenport, IA, used independent oscillators to lock their transmitters on the same frequency. These oscillators provided a precision level unheard of in those days-one part in 100 million. The apparatus was complex and required a full vertical rack at each site. The stations synchronized their frequencies by using a monitor receiver placed halfway between the two stations. WHO was designated as the reference station. WOC then adjusted its frequency to that of WHO. The reference station relied on remote indicators from the monitor station to make the frequency adjustments. Although this method could be used today, modern technology provides other alternatives.

Another scheme, tested in the United States in the 1930s, relied on a radio transmitter located midway between two broadcast transmitter sites. The synchronizing transmitter broadcasted a reference carrier of one-half the actual broadcast frequency. This carrier was received at each broadcast site and doubled. thereby creating the on-air frequency. The choice of the first subharmonic for the reference carrier took advantage of the inherent stability of the lower frequency oscillator and that of the doubler circuit. The system was abandoned later because of its spectrum inefficiency.

The Germans used an audio-lock system for a 3-station synchronous group in January 1930. This technique relied on two separate telephone lines, one for program audio and another for synchronization and voice communications. The reference carrier, an audio frequency, was centrally generated, then multiplied to the proper frequency at each trans-

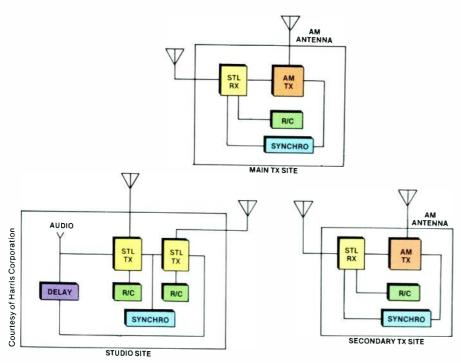
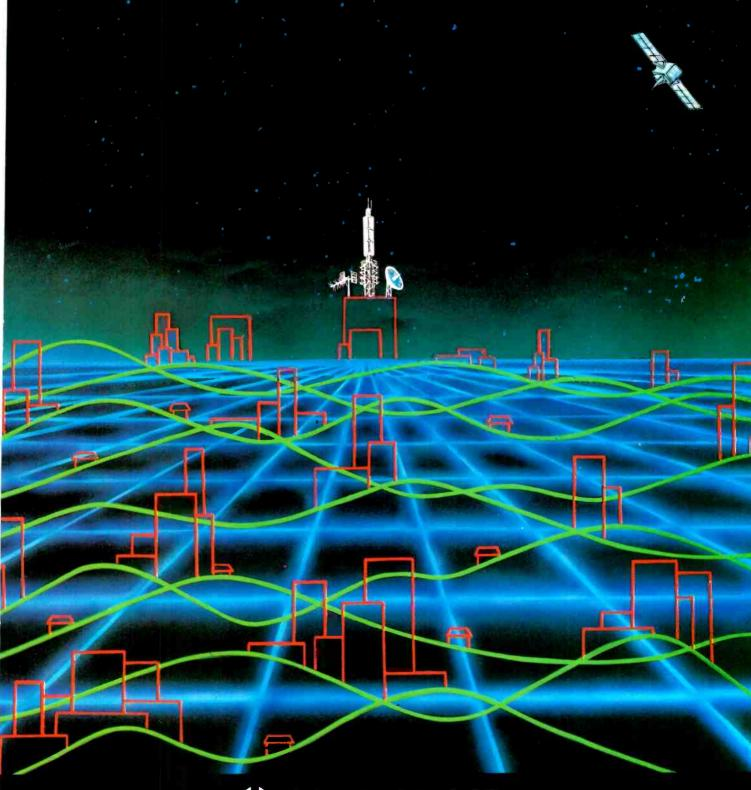


Figure 1. Synchronous operation relies on two transmitters operating on the same frequency. The carrier frequencies are locked together through some form of reference signal.

# SATELLITE RECEPTION CABLE NETWORK RADIO FM AND TV BROADCASTING.



# **THOMSON-LGT**

LABORATOIRE GÉNÉRAL DES TÉLÉCOMMUNICATIONS

1, rue de l'Hautil - Z.I. des Boutries 78700 CONFLANS STE-HONORINE - FRANCE Tél.: (33-1)34.90.31.00/Télex: 696833 F

Circle (133) on Reply Card

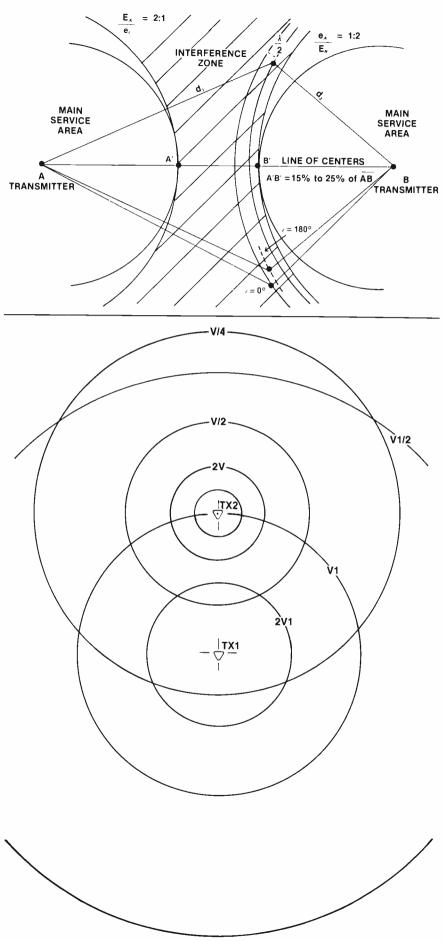


Figure 2. When the signals of two equal-powered synchronous stations combine, an interference zone is generated between them. Points where the carriers meet in phase form hyperbolic lines.

mitter site.

The *multiplexing* scheme was achieved by limiting the voice communication bandwidth to 1kHz. The reference carrier frequency was contained within the range of 1.5kHz to 2.5kHz. A low-pass filter of 1kHz and a high-pass filter of 1.2kHz provided the needed isolation between the two signals.

#### Today's systems

Today, only a few stations operate with synchronized transmitters. In 1986, KROL-AM became the first new station to begin synchronous operation in the United States. The station has a 10kW primary transmitter located in Laughlin, NV, and a synchronous site located in East Las Vegas, NV, 60 miles away. The synchronous station operates with a power limit of 300W during the day and 500W at night. (See Figure 1.)

KOB-AM, Albuquerque, NM, soon will begin operating a synchronous operation in Santa Fe, NM. Although the station originally signed on with a non-directional pattern, it later was forced to begin directional nighttime operation. Unfortunately, the directional pattern prevented the station from serving the Santa Fe community after dark. A synchronous 230W transmitter, when authorized, will operate only at night, once again providing service to the city.

WLLH-AM, Lowell, MA, has operated a synchronous transmitter for many years. The synchronous transmitter is located approximately 10 miles east of the primary transmitter location, in the business district of Lawrence, MA.

Prior to the installation of the synchronous transmitter, the Lawrence market was not served at night because of the 250W power limit of the Lowell transmitter. Even with daytime power of 1,000W, the Lawrence market was difficult to cover properly. Placing a synchronous amplifier in Lawrence solved the coverage problem.

On the surface, the installation of a synchronous transmitter might seem to be a simple answer to a station's coverage problems. The improved coverage, however, comes with a drawback.

#### Performance restrictions

Somewhere between WLLH's two transmitter sites lies an area of signal overlap where the signal strength of one

Figure 3. A general case example of two unequal-powered synchronous stations shows the secondary site completely covered by a signal from the primary station.

Courtesy of Harris Corporation



# AMEK Classic – Higher Standards in Broadcast Audio Production

New goals and higher standards in audio production for broadcast require new and higher standards in console technology. Using our fourteen years of manufacturing experience and technical insight, we set ourselves the objective of producing a broadcast-specific console system equal to the challenge. That system became the AMEK CLASSIC.

We call it CLASSIC because within one system we've incorporated all the facilities you would expect to find in a console of this calibre, and all the facilities you can't find in any competing product. By adding to this the unmistakeable touch of AMEK build quality and sonic performance, we believe we've made an audio CLASSIC of its kind.


In the new world of stereo broadcast, we had to consider stereo a priority. So we gave you not only mono but also stereo inputs; eight mono or eight stereo subgroups; and two independent stereo master buss routes. And because we like things in twos, all the busses, including the eight auxiliaries, are balanced to give the necessary calibre of performance.

Because many configurations and interfaces may be needed, the CLASSIC had to be truly flexible. Thus, we've allowed for three standard chassis sizes —32, 48 or 64 inputs, with or without Dynamics on each input; the option of monitor facilities for multitrack work; and a variety of panning options, including systems suitable for film post. The CLASSIC is balanced at all inputs and outputs, and has Penny & Giles faders and Remote Start switching as standard equipment. Because space is often at a premium, we've used a 30 mm (1.25 inch) module width.

The AFV port allows either remote muting or remote DC control, if VCAs are fitted; and there are a number of fader automation options, including Audio Kinetics Mastermix and the GML Moving Fader System.

The CLASSIC has far more to offer than can be described here. We've had to consider what you might want to do 10 years down the line. By that time, we think your CLASSIC will still be the contemporary it is now.

AMEK CLASSIC IN 32/8/2 VERSION



Head Office, Factory and Sales: AMEK Systems and Controls Ltd. Islington Mill. James Street, Salford M3 5HW, England. Tel: 061-834 6747. Telex: 668127 AMEK G E-MAIL: AMEK-UK. Fax: 061-834 0593.

In the USA: AMEK Controls Inc. 10815 Burbank Blvd, North Hollywood, CA 91601. Tel: 818/508 9788. Telex: 662526 AMEK USA E-MAIL: AMEK US. Fax: 818/508 8619.





Circle (134) on Reply Card

transmitter exceeds the other by less than a 2:1 ratio. In that overlap area the two carriers interfere with each other so that listening can be difficult, if not im-

Figure 2 depicts the interference zone produced by the two transmitters, both of which now operate at 1,000W, 24 hours a day. Along a straight line between the transmitters, the overlap area is approximately two miles wide. This distance increases both north and south of this line. One of the key elements to consider when planning synchronous operation is where the interference will fall. Be careful that you don't place the overlap area on top of a major roadway, an important secondary market or the general manager's house.

#### Interference prediction

Using data presented in a Harris Corporation engineering paper by Robert Weirather, we can better understand how the interference areas may be identified. A general case example is shown in Figure 3. Here, the secondary site is located within the signal of the primary site. The transmitters have a power ratio of 10:1. The severity of interference depends upon the carrier levels relative to each other, not the actual power levels.

Research shows the following ratios to be important:

Signal Power Ratio	Importance
1:1 (0dB)	Zone of maximum interference
1:1 to 4:1 (0dB to 6dB)	Zone of some interference
4:1 to 100:1	Zone of little
(6dB to 20dB) 100:1 and great-	interference Zone of virtually
er (20dB)	no interference

The contours of any signal-strength ratios are a circle. Using a bit of math and allowing for some assumptions, we can predict the general locations of these interference zones.

Let P1 = power of transmitter No. 1 in

P2 = power of transmitter No. 2 inwatts:

V1 = signal strength of transmitter No. 1 in volts per meter;

V2 = signal strength of transmitter No. 2 in volts per meter; and

D = distance between sites in miles.

Using the following formulas, it is possible to calculate the circles of equal strength.

$$R = D \sqrt{\frac{k}{1-k} + \binom{k}{1-k}^2} \text{ (miles)}$$

$$Y = -(kD) \text{ (miles)}$$

$$1-k$$

$$\mathbf{k} = \begin{pmatrix} V2 \\ V1 \end{pmatrix}^2 \quad (P1)$$

$$P2$$

Where:

R = the radius of a circle with its center at point Y;


Y = distance from site No. 1 on.a line drawn through site No. 1 and site No. 2; and

k = ratios of interest.

Figure 4 illustrates the case of the two separately located transmitters from Figure 3 operating with a 10:1 power ratio. For simplicity in calculations, let's assume flat terrain, omnidirectional patterns and perfect conductivity. The signal contours from transmitter No. 1 are drawn in dark blue. Transmitter No. 2 contours are drawn in light blue. The interference zones are represented by the shaded areas.

#### Frequency control

When the carriers combine out of phase, they cancel more completely than do the sidebands. When this happens, the sidebands can be as much as 300% to



# OLUTIONS


MODULA, MINI MODULA, AND SUPPORT EQUIPMENT from BSM Broadcast Systems

### PROBLEMS:

- 1. Expandability
- 2 Programming
- 3. Cost

1 BSM Broadcast Systems solves your expansion planning problems for video and audio signal routing with MINI MODULA, in matrix sizes from 8 x 8 to 24 x 32, and MODULA, for matrices as large as 256 x 256 Both products use the same circuit cards to preserve your initial investment in an expand able system

2 Both MODULA and MINI MODULA solve your custom programming needs because the systems are software driven You re-program to the matrix without sending equipment back to the manufacturer



MINI MODULA



BROADCAST SYSTEMS, INC.

3 You can see that BSM system costs are highly competitive—user programming, no hybrids, virtually maintenance free MODULA and MINI MODULA expand ability enhances your initial investment through growth phases of your development

BSM also offers a complete line of distribution amplifiers and smaller video or audio switchers to complete your system.

Phone BSM today and discuss the SOLUTIONS for your signal handling requirements. Our engineers and managers want to work with you from the

**SOLUTIONS:** (509) 838-0110

O Box 19007 Spokane, WA 99219

MODULA

400% higher in level than the carrier. This phenomenon produces severe overmodulation in the receiver. In order to minimize this effect, it is important to maintain precise control of both transmitter frequencies.

The standard AM frequency tolerance of 20Hz is far too wide for synchronous operation. The FCC rules require synchronous-operated transmitters to maintain carrier frequencies to within 0.2Hz of each other. This can be accomplished using today's technology, albeit the process does require some work.

European stations sometimes use independent cesium clock oscillators, which drift approximately 1Hz in 8,000 years. Don't expect to see many of these devices in use at U.S. stations. There are several other adequate and less expensive frequency-control methods.

At WLLH, the main and synchronous transmitters typically are adjusted to within 0.03Hz of each other. The oscillators were installed in 1966 and continue to provide reliable operation today. Following one particularly careful oscillator alignment, the beat period increased from 25 seconds (equal to a frequency difference of 0.04Hz) to a period of 44 minutes. This beat period represents a frequency difference of 0.00038Hz.

At any given point, the carriers will change their phase relationship at a period based on the reciprocal of their frequency difference. If the carriers are 0.05Hz apart, the listener will hear one or two seconds of distortion every 20 seconds. If the carrier frequencies are closer together, the length of the period between carrier beats is increased. Unfortunately, the length of the time the distortion is audible during the beat also is increased. A compromise must be developed between these two phenomena. The compromise usually is based on where the interference falls relative to the location of the station's listeners.

If the two carriers are locked precisely on the same frequency, the interference will remain stationary along hyperbolic lines. To a certain extent, these interference lines can be positioned by adjusting the phase of one of the carriers. If the carrier frequencies are only close, the interference lines will roll through the overlap area.

#### Synchronizing techniques

A number of methods can be used to synchronize two or more transmitters. Some of the early methods have been improved upon. Other techniques have been made possible through the advent of new technology such as WWV transmitters and satellite signals.

A master oscillator located at the main transmitter (or studio) could be used to drive both transmitters. The primary frequency might be divided by a factor of 100 or 1.000 to transform it into the audio range. This signal could then be sent over a telephone line or STL to the synchronous site. At the synchronous site, the audio frequency could be multiplied up to the proper carrier frequency. See Figure 5.

Both the reference signal and the program audio easily could be transmitted on a phone line or STL. By band-limiting the program audio to less than 12kHz, a 14kHz reference signal could be transmitted along with the program material. This reference signal could then be multiplied to 1,400kHz for a proper carrier frequency signal. The primary drawback is the effect sharp filtering can have on the group delay characteristics of the audio signal.

To avoid the effects of the sharp filters, a separate audio line could be used to carry the carrier reference frequency. This line could be another phone line, an FM SCA or an STL SCA. As you will see, however, this method has its problems.

If a wideband link is available, the out-




## COAXIAL **CABLE STRIPPER**

Fast consistent cable preparation is easy with the CX-2 Motorized Coaxial Cable Stripper. Prepares a 3-level strip in a single action for any connector configuration. Strips cables from .100 to .430" diameter. Twenty years proven use by leading networks and independent stations. Also available is the CX-1 handoperated mechanical Co-ax stripper with similar capabilities. Call us for complete descriptive literature.

#### WESTERN ELECTRONIC PRODUCTS CO.

107 Los Molinos, San Clemente, Calif. 92672 Telephone: (714) 492-4677



# How can Grass Valley Group sync so low?

Our revolutionary new integrated circuit — The SPG Gate Array — gives the 9520 Master Reference Synchronizing Generator the industry's most astonishing price/performance ratio.

The 9520 accommodates precision timebase options, dual test signal and source ID options, and a backup power supply. And that means superior master-generator features, precision, accuracy and performance.

The 9520 is only one of our landmark 9500 Series Sync Generators.

## Grass Valley Group®

A TEKTRONIX COMPANY

STRENGTH YOU CAN RELY ON

The Grass Valley Group, Inc.. P.P.O. Box 1114, Grass Valley, CA 95945 (916) 273-8421 OFFICES. New York (201) 845-7988.

District of Columbia (301) 622-6313; Atlanta (404) 493-1255; Chicago (2194-264-0931; Minneapolis (612) 483-2594;
Dallas/Fort Worth (817) 483-7447; Los Angeles (818) 999-2303; San Francisco (415) 968-6680.

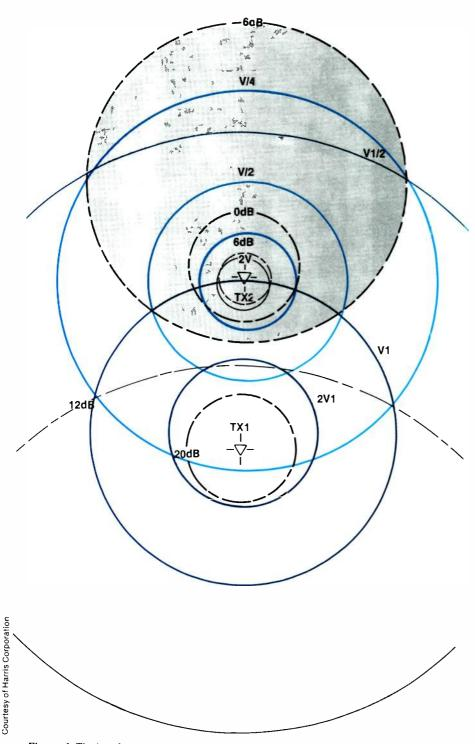


Figure 4. The interference zones are shaded for clarity. The zones are based on the carrier levels shown in Figure 3.

put of a master oscillator could be sent directly to the synchronous site, thereby avoiding any frequency conversion. The same wideband link also could be used to send fully processed audio to the synchronous site. In this case, only a peak limiter would be needed at the synchronous transmitter location. Such a link would have to operate in the 2GHz or higher frequency range.

A more complex method could create a complete AM signal at a central point. The entire signal would then be distributed via equal-length wideband circuits to both transmission sites. The signal could be sent at a lower power level and linearly amplified at the broadcast site.

The frequency information provided by WWV could be used to synchronize both transmitters. A less precise method might reference the transmitter carriers to the color burst of a nearby TV station. See Figure 6.

Despite the numerous possibilities, in

most cases, the best alternative is to provide an accurate oscillator at each site. The oscillators can then be locked to an external reference. This procedure also provides the safety feature of proper operation if the reference signal fails.

#### Distortion effects

Having discussed several RF carrier generation methods, let's examine the effects that a listener might encounter within the overlap area. In general, the distortion sounds much like co-channel interference or null area distortion in a directional pattern.

In this case, the co-channel signal originates at the station's synchronous transmitter, not another faraway station. Under these conditions, the receiver's output will be the sum of these two signals. These two signals can be described as:

$$E(1 + M \cos Pt) \cos \omega t$$
  
e(1 + m cos(Pt + β)) cos(ωt + γ)

Where:

E represents the stronger signal carrier; e represents the weaker signal carrier; M is the modulation percentage of the

stronger signal; m is the modulation percentage of the weaker signal;

P equals  $2\pi$  times the modulation frequency;

 $\omega$  equals  $2\pi$  times the carrier frequency;

 $\beta$  describes the phase relationship between the audio portion of the two signals; and

γ describes the phase relationship between the two carriers.

 $\beta$  and  $\gamma$  can be further explained as functions of the phase relationships of the carriers as they leave their respective transmitters and the distance they have traveled through space before they meet.

$$\beta = \beta_0 - \frac{PD}{C}$$
 and  $\gamma = \gamma_0 - \frac{\omega D}{C}$ 

Where:

 $\beta_0$  is the audio phase difference at one instant as the signal is radiated;

 $\gamma_0$  is the difference between the two carrier waves at one instant as they are radiated;

D is the difference in distance between the receiving point and each transmitter (d1 - d2 in Figure 2); and

c is a constant, the velocity of propagation (3  $\times$  10<sup>8</sup> m/s).

By strict interpretation, even changing the loading-coil tap position will affect  $\beta_0$ and  $\gamma_0$  as the RF path length changes. This change will, however, probably not make much difference.

Don't get bogged down with the math. The importance of these equations lies in that they define the four major factors that affect reception in the overlap area. These factors are: signal strengths, E and e; modulation percentages, M and m; audio phase,  $\beta$ ; and carrier phase,  $\gamma$ . Changes in the output power of either transmitter will change the ratio of E:e at any given point. This change moves the entire overlap area back and forth slightly between the two sites. The other factors address the signal's fidelity, more than interference locations.

Within the overlap area, the distortion products generated within the receiver will vary with the phase relationships of the carriers and audio. In addition to the rolling effect (changes in signal strength as the carriers add and subtract, which is caused by frequency differences), a beat note equal to the frequency difference is produced. Because of its low frequency, the beat note will probably go unnoticed unless the beat frequency exceeds 2Hz. If an error of this magnitude develops. the effect will appear as an intermodulation product mixing with the audio. Therefore, if the described error develops, it is a symptom of a greater problem.

Even after proper carrier synchronization is obtained, there are several other important factors that can affect  $\gamma$ , the carrier phase difference at the receiving point. If the carrier frequency is generated at a large subharmonic such as 1/1,000F<sub>c</sub>, and delivered by wire lines to the synchronous site, phase shifts in the

line can cause problems. Any phase shift occurring on this line shows up as instantaneous carrier phase modulation (ICPM)

Consider the analogy of two flywheels on opposite ends of a rubber shaft. Although the rotation frequencies over time are identical, the flexing of the shaft causes a slight difference in angular rotation at any given instant

Any ICPM within the transmitter can produce the same distortion just described. Reducing ICPM in AM transmitters is a common practice among AM stereo stations. Synchronous transmitter operation is another application in which reducing ICPM can improve the quality of the received signal.

#### Audio adjustments

Assuming your transmitter sites are not equal distances from your studios, the audio may need to be delayed at one site. The delay compensates for the difference in distances the program audio must travel. A 10-mile path difference requires approximately 54µs of delay. To put this delay into another perspective as it relates to audio, 50μs equals 180° at 10kHz. If you elect to delay the audio in order to match the sidebands for all transmitters, the measurement point

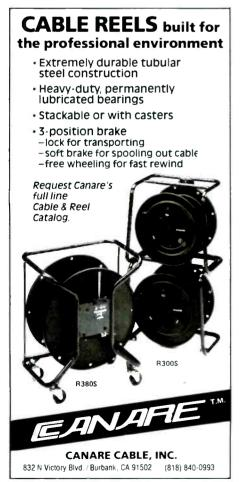
must be at a location where the signalstrength ratio is 1:1. Such a point is not necessarily equidistant from both transmitters

Adjust the programming delay so that the audio is in phase at the monitoring point. Then, using the same audio signal, adjust each transmitter to the same percentage of modulation. The objective is to adjust the audio so that the sidebands cancel in conjunction with the carriers, thereby minimizing distortion products.

Audio-processing equipment can add phase shift to an audio signal. Because the audio processing is often frequencydependent, group delay characteristics are important considerations. Even two identical devices may process the signal slightly differently because of manufacturing production tolerances.

It also is important to defeat any polarity-flipping circuitry unless the changes occur simultaneously. Unless your STL is capable of transmitting square waves and other complex waveforms, the audio should be processed at the transmitter site. Even with wideband transmission, some peak limiting and shelf equalization probably will be necessary because of the difference in each transmitter's audio section

Achieving the same percentage of





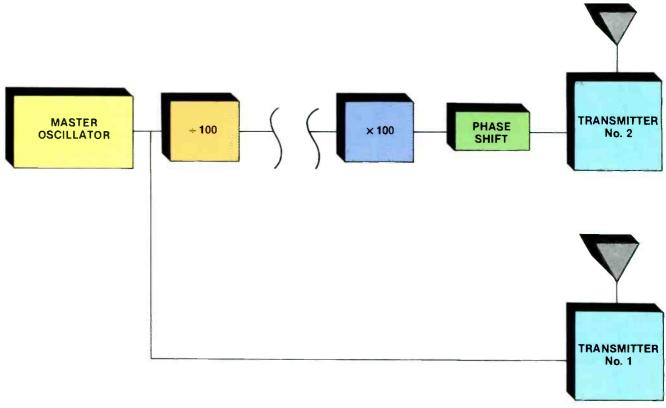


Figure 5. A master oscillator generates the signal for both transmitters. The signal is transmitted to the transmitter sites over an STL or wireline.

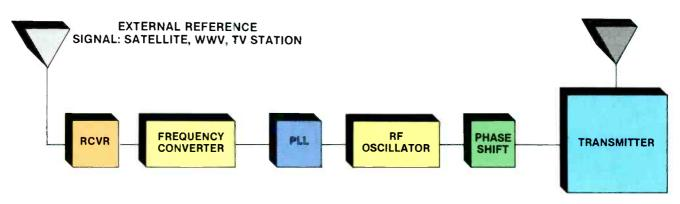


Figure 6. External signals can be used to phase-lock the local transmitter oscillators. Reference signals might include satellite-delivered signals, WWV or TV frequencies.

modulation at each transmitter site (M = m) also will help to reduce the distortion products at the receiver. This consideration becomes more important at those receiving points where the carriers are nearly equal in strength (E=e) and the carrier phase  $\gamma$  exceeds 120°. As  $\gamma$ approaches 180°, the modulation adjustments are even more critical.

Because of the many elements involved (STL systems, digital delays, audio-processing equipment and transmitter audio circuits), audio-phasing adjustments may be difficult or even impossible to maintain in actual practice. Even so, it is imperative that each element be properly adjusted as a part of the entire system. Simply adjusting each device separately and then plugging them together will not work.

#### Monitoring performance

Monitoring the synchronous amplifier presents its own challenges. For stations whose studios are co-located with one transmitter site, a remote-modulation meter and audio return line from the other site may be desirable. If your studios are remotely located from both transmitter sites, be careful when installing the modulation monitor. It is important that the modulation monitor track only one transmitter. If the receive antenna allows more than one off-air signal to reach the monitor, the accuracy will be severely impaired.

Each transmitter's output frequency should be checked regularly with an accurate counter. The readings should be identical. After this test has been performed, locate a point in each overlap area and listen for the carrier beat period. The inverse of the period represents the frequency difference. If the carriers are precisely matched, there will be no beat.

A note of caution is in order regarding troubleshooting. In the event an oscillator malfunctions, it can be difficult to determine which oscillator has drifted by 0.4Hz if the frequency counter's display is limited to 1Hz ±1 count. Having access to a highly accurate frequency counter is an absolute necessity.

#### Stereo operation

Synchronous operation and AM stereo compatibility are of concern to many stations. Tests seem to indicate that both types of AM stereo systems can work properly with synchronous transmitters. However, the necessity to precisely lock together the carriers is even more critical than when operating monaurally. You may even find it necessary to phaselock the stereo pilots at both transmitter sites in order to keep some receivers in the stereo mode within the overlap area. It's best to contact the manufacturer of your stereo generator for specific guidelines on synchronous operation.

Other applications

Synchronous amplifiers might be used for more than just increasing coverage areas. Null-fill is one often-mentioned application. This technique could include the use of directional antennas or separate nighttime parameters.

So far, this discussion has considered only synchronous systems that broadcast the same programming on all transmitters. The question of broadcasting different programming on the synchronous transmitters also is in order.

Generally, the use of synchronous transmitters in this manner seems to be

ineffective. When the synchronous stations broadcast the same program, the carrier ratio necessary to prevent most of the interference ranges from 2:1 to 4:1 (6dB to 12dB).

In a case in which two stations broadcast different programs, the ratio of field strengths needed to overcome interference products is much higher, on the order of 300:1 or 50dB. For systems with separations of 30 miles or less, acceptable signals might be received within only a mile or so of either transmitter. Such a situation would be entirely unacceptable. Adding more stations to the system would probably iam the frequency to such an extent that reception would be impossible over large areas. Besides, current FCC rules prohibit such operation.

A synchronous amplifier is not a cureall for coverage problems. Judiciously used, it can, however, significantly improve the marketability of a station. A synchronous transmitter can return that city to your nighttime audience or fill a null while still providing the needed protection. Keep in mind that the mixing of the two carriers will produce some interference. The key to the effective implementation and operation of a synchronous installation is to restrict the interference to lightly settled and moderately

traveled areas.

This article is based, in part, on information from the sources listed in the bibliography. The author recommends that you read the source articles in the order in which they are listed, because one led to the next as the experiments were performed. Because some of these articles are more than 50 years old, finding them may be difficult, but the most likely resource center is the periodicals section of a university or technical college library.

Bibliography
Martin, D. K., G. D. Gillett, and I. S. Bemis, "Some Possibilities and Limitations in Common Frequency Broadcasting," Proceedings of the Institute of Radio Engineers (IRE), Vol. 15, pp. 213-223, March 1927

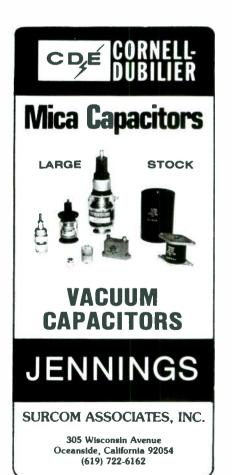
Gerth, F., "A German Common Frequency Broadcast System," Proceedings of the IRE, Vol. 18, pp. 510-512, March 1930. Eckersley, P. P., "The Simultaneous Operation of Dif-

ferent Broadcast Stations on the Same Channel, Proceedings of the IRE, Vol. 19, pp. 175-194, February 1931.

Gillett, G. D., "Some Developments in Common Frequency Broædcasting," Proceedings of the IRE, Vol. 19, pp. 1,347-1,369. August 1931.

Aiken, C. B., "A Study of Reception From Synchronized Broadcast Stations," Proceedings of the IRE, Vol. 21, pp. 1,265-1,301, September 1933.
Reed, O., Jr., R. H. Beville, and G. Klink Jr., "Improving

AM Broadcast Service by Means of Synchronous Transmitters," Proceedings of the 40th Annual NAB Broadcast Engineering Conference, pp. 18-27, 1986. Weirather, R. B., "Broadcast Synchronous AM Trans [:(:))))] mission," Harris, Sept. 9, 1986.





# Grass Valley Group sync so low?

By designing the SPG Gate Array, our new integrated circuit, we use fewer parts and less support circuitry. And that means reduced maintenance and higher performance — at an unbelievable price.

SC/H Phase will never be a problem

And you can add to its capability with an optional test signal generator and source ID

The 9505 is only one of our landmark 9500 Series Sync Generators:

## Grass Valley Group®

A TEKTRONIX COMPANY

STRENGTH YOU CAN RELY ON

The Grass Valley Group, Inc., © P.O. Box 1114, Grass Valley, CA 95945 (916) 273-8421 OFFICES. New York (201) 845-7988

District of Columbia (301) 622-6313; Atlanta (404) 493-1255; Chicago (219) 264-0931; Minneapolis (612) 483-2594

Dallas/Fort Worth (817) 483-7447. Los Angeles (818) 999-2303; San Francisco (415) 968-6680

# Applied technology

#### **NEC SP-3A CCD** camera technology

By S. Ikeda, H. Nakajima, E. Oda, K. Umise, M. Shimizu and R. Deinhart

Image pickup devices used in video cameras designed for both broadcast and general-purpose applications are in the midst of a dramatic watershed. In the past two years, significant improvements have been realized in the non-tube-type solid-state sensors, specifically, the charge-coupled device (CCD).

Solid-state cameras intended for nonbroadcast use have been available for several years, and have been incorporated into machine-vision, security and scientific applications. In the broadcast environment, use of solid-state cameras has been limited to telecine and other relatively narrow graphics tasks.

Full acceptance of the CCD camera as a legitimate broadcasting tool has de-

The authors are with NEC Broadcast and Video Equipment Division, Tokyo.



pended upon overcoming a number of characteristics that were common in early chip design. One of the more objectionable of these characteristics is the vertical smear encountered when shooting high-brightness objects. Considering typical shooting environments of ENG cameras, vertical smear can often interfere with the generation of acceptable video.

The vertical smear phenomenon was effectively addressed in 1985 with the introduction of the interline frame transfer chip, the  $\mu$ PD3517 anti-smear CCD chip. This chip was incorporated in the NEC model SP-3A camera, which offered the virtual elimination of vertical smear and greatly improved performance characteristics in highlight scenes over previous models.

In 1986, NEC developed a step-variable, high-speed electronic shutter as an integral part of chip design. The electronic shutter provides improved dynamic resolution in the imaging capability of the camera. This improvement is realized both in the normal operating range of the camera (1/60 of a second) and in the high-speed shuttered applications for sports and motion analysis, where the shutter operates up to 1/2,000 of a second.

Full remote control of the electronic shutter functions in both multicore and triax remote-control camera control units have allowed electronically shuttered cameras to be used in a wide range of video production applications, news gathering and sports programming.

#### Improving dynamic resolution

The performance advantages of electronically shuttered CCD cameras draw on and amplify the already well-known operational characteristics of solid-state image sensor technology. Namely, no burn-in or sticking, no comet tailing, resistance against shock and vibration, stable permanent registration, high-contrast handling capabilities, high sensitivity, high signal-to-noise ratio, low running cost and virtually unlimited CCD life.

We are all familiar with the image blurring that results when recording fastmoving objects. Conventional scanning methods used in tube-type image sensors provide the equivalent shutter speed of 1/60 of a second. In the past several years, various methods have been proposed in an attempt to address this phenomenon. They include: camera heads or lenses using mechanical shutter assemblies, optical shutters, as well as non-standard high-rate scanning systems. All of these methods have their own disadvantages.

Mechanical shutters may have problems with reliability, power consumption and added weight. In the case of lensshuttering systems, scanning inversion is necessary. Optical shutters tend to lack transparency. Non-standard high-rate scanning systems tend to be both physically large and expensive.

The use of an electronic shutter as an

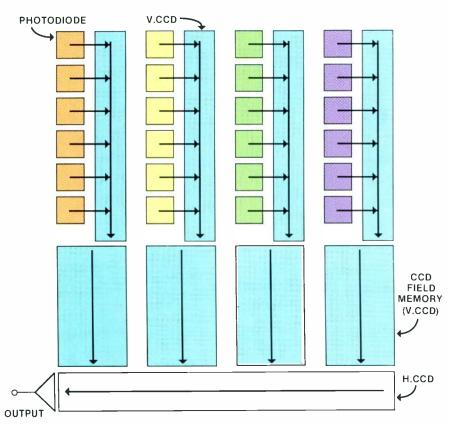


Figure 1. In the interline frame transfer CCD, photodiode charges are stored in the V.CCD during vertical blanking and transferred line by line to the H.CCD memory.

integral part of CCD chip design remained the only viable, acceptable alternative to provide the shuttering function necessary to achieve better dynamic resolution efficiently and cost-effectively.

#### **CCD** electronic shutter

CCD image devices can be classified into two groups according to the construction of the vertical register: interline transfer and frame transfer.

In the interline transfer CCD, photo diodes and vertical registers are arranged alternately. Electrical charges stored on the photodiode during the vertical blanking interval are transferred to the vertical register, and then transferred, line after line, to the horizontal register to be read out as the picture signal. See Figure 1.

The CCD used in the SP-3A camera is an interline frame-transfer device provided with a field memory between the vertical and horizontal registers. During the vertical blanking interval, the electrical charges on the photodiode are transferred to the vertical register and immediately transferred at high speed to the field memory. The high-speed clock drive is 100 times faster than the normal line transfer rate. This high-speed transfer significantly reduces the time during which the vertical register section may be affected by smear. This technique reduces the smear phenomenon in the SP-3A camera to 1% of its previous design. Thus, vertical smear will not occur when

bright objects such as headlights at night, or sunshine through leaves, become a part of the trame.

When the anti-smear chip is coupled with the advantages of CCD technology, the camera operator is provided with a tool that opens up an entire range of creative possibilities. Scenes previously considered difficult or impossible to shoot (because of extremely bright highlights) now become manageable.


#### **Electronic shutter function**

The electronic shutter developed for the SP-3A takes advantage of the interline frame transfer CCD chip.

In the interline frame transfer sensor, the smear component in the vertical reg-



Circle (142) on Reply Card



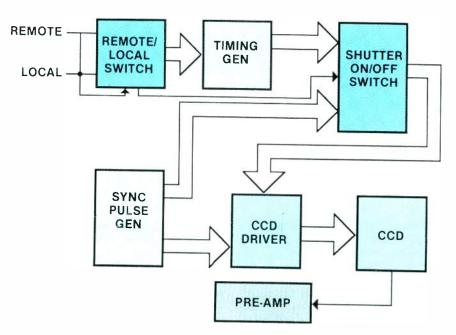


Figure 2. The electronic shutter of the SP-3A operates as pulses from the timing generator are inserted in the picture interval. This causes premature dumping of photodiode charges into the vertical shift register.

ister is transferred at a high speed to the horizontal register. It is then absorbed by the overflow drain in that register. A new charge is then transferred from the

photodiode to the vertical register. It is at this point of transfer, from the photodiode to the vertical CCD register, that the electronic shuttering of the camera is in-

troduced into the energy path. The electronic shutter function sweeps out a portion of the electrical charge (together with the smear component) from the vertical CCD during the off-time of the shutter interval. Variable shutter-speed control is accomplished by varying the charge storage time in the light-receiving

As the block diagram in Figure 2 indicates, the shutter control is initially determined as local or remote. Transfer gate pulses at the timing generator are inserted in the picture interval, which causes a premature dump of the photodiode charges into the vertical shift register. The sync pulse generator references the CCD driver that controls the CCD itself. Picture output is then channeled out of the horizontal CCD to the source follower FET pre-amp on the chip.

The charge storage time controlled by the electronic shutter theoretically can vary as an integer<sup>n</sup> times the horizontal driving period according to the formula:  $(\frac{1}{2})^n \times \frac{1}{60}$  (where n is an integer). In the SP-3A, the charge storage time is set at 1/60, 1/125, 1/250, 1/500, 1/1,000 and 1/2,000 of a second. The storage time at 1/60 is equivalent to one vertical interval in the normal operating range of a video camera. In effect, the electronic shutter is off.

T

for the

and the

Lamps up to 55% off list,

fixtures at discount prices

lighting supplies and

Studio • Stage • Projection

lowest prices

Call ESV now

brightest ideas

# STOP GROUND-LOOP HUM!

#### VIDEO HUM STOP COIL...HSC 1

Will ELIMINATE HUM and other INTERFERENCE in Video Lines caused by differences in Ground Potential.

- For Color and Black and White
   FLAT-DC to 6.5 MHz.
- No Low-Freq or Hi-Freq. Roll-off.
  No Differential Phase Distortion.
- No Differential Gain Distortion.
- No Envelope Delay.Passive Device Failure Free-Low Price
- Small Compact Package 4" x 4" x 2-1/4"

#### **ELIMINATES HUM** AND INTERFERENCE:

#### IN STUDIO

- · Between Buildings
- · On long runs in Buildings
- · Between Studio and Transmitter
- On Incoming Telco circuitsOn Outgoing Telco circuits

#### IN FIELD

- Betw. Remote Truck and Telco
- · Betw. Remote Truck and Microwave
- For Intertruck Hookup
- For VTR Units

Available on

10 day free trial

For Monitoring Lines



AUDIO-VIDEO ENGINEERING COMPANY 65 Nancy Blvd., Merrick, N.Y. 11566 Tel. (516) 546-4239

GE • Sylvania • USHIO • Phillips Osram • Thorn • Wiko Phone or mail in business card for FREE quarterly newsletter with money-saving tips on lighting.

> ESV, Inc. 525 Court Street Pekin, IL 61554

800-423-6411 (Illinois, 309/347-6685)

Circle (145) on Reply Card





Figure 3. The charge storage time in the sensor is directly related to the shutter speed. The letter H does not refer to lines, but to the time period related to the number of lines scanned.

and Charging Time						
SHUTTER SPEED	CHARGING TIME					
1/2,000	8H					
1/1,000	16H					
1/500	32H					
1/250	64H					
1/125	128H					
1/60 (OFF)	1V					

Shutter Speed





#### RACKMOUNT STEREO AUDIO MONITORING ASSEMBLY

☐ 1 ea. VU-III Stereo Monitoring Panel			\$240 00
☐ 1 ea. MM-l Self Powered Mikromonitor			\$179.95
☐ 1 ea RM-I Rack Mount Kit			
☐ 1 ea. XL18MF Interconnect Cable			\$ 19.00
☐ Total Regular Price	 	 	\$513 95

★ Limited Introductory Package Price

VIDEO INCORPORATED

4121 Redwood Ave., Suite 215, LOS ANGELES, CALIFORNIÁ 90066 (213) 306-0120

Circle (148) on Reply Card

When the electronic shutter is set at 1/2,000, the storage time has been reduced to the time period equivalent of eight horizontal lines. It is important to note that in Figure 3, which illustrates the relationship between the shutter speed and the charge storage time in the sensor, the expression of the letter Hdoes not refer to the number of lines scanned, but to the time period related to the number of lines shown.

In the SP-3A, the scanning interval rate remains fixed at the field rate. The electronic shuttering function controls exposure time, with the faster shutter speeds and shorter exposure times yielding the highest dynamic resolution and the greatest stop-action clarity. Every doubling of the shutter speed reduces the signal level by one-half. When the lens iris is opened by one f/stop, light admitted into the lens is doubled and the initial signal level is obtained.

Although the fastest shutter speeds may not always be acceptable for nighttime or indoor sports use, speeds of 1/250 are typical. Beyond the obvious sports applications, many users find the improvements in dynamic resolution to be useful as an effective new production

Editor's note: This article was adapted from an article that appeared in the NEC Synchronizer, Volume 3. No 2 Winter 1986/87 1:(:4)))]



Interested in ordering article reprints out of this or another issue?\* Reprints can be excellent learning tools for your technical staff and great marketing tools for your sales staff. Call or write Cynthia Sedier at Intertec Publishing Corp., P.O. Box 12901, Overland Park, KS 66212; (913) 888-4664.

\*Minimum order 1.000 coples

# INTERGROUP HAS CHANGED YOUR STANDARD OF COMPARISON

### Introducing the 9600 Series Video Production Switchers

At the heart of every 9600 are REFEX, (the re-programmable effects control), \*M<sup>4</sup>-Key Manager (for all 5 linear keyers), and PAMS, (the Pattern Attribute Memory System). You can be confident that your \$40,000 investment buys the performance you require.

Intergroup, where Power is Standard.

\*M4 (Multi-Element, Multi-Level, Multi-Plane, Memory Key)

# **INTERGROUP**

"Creativity You Can Depend On"

(800) 874-7590

P.O. Box 2580 / Gainesville, FL 32602-9990 In Florida (904) 335-0901 / TWX 810-825-2307

Circle (149) on Reply Card

Continued from page 160 density storage for compact discs.

Taber Mfg/AVSC Circle (1056) Model-1500: automatic degausser; for tapes to 750 Oe coercivity; reel tape to 2"; all audio, video cassettes, cartridges; erase time 20-30s, format dependent.

**TDK** Circle (1184)

ZMP 8mm: unlabeled videocassettes; Super Finavinx metal particle media; 30-120 minute lengths.

HV-series: 1" Super Avilyn media; type C lengths 6-188 minutes.

DVT digital: D-1 video tape; Super Avilyn media; 11, 34, 64 minutes with  $16\mu m$ , 94 minutes with  $13\mu m$ .

DAT digital: DAT audio cassettes; high coercive Super Finavinx metal particle formulation.

HD-X Pro: high definition cassette; 7-layer tape formulation with ultra fine Super Avilyn; luminance, chrominance SNR improved by 3dB; VHS, VHS-C, Beta formats.

#### **Television Equipment Associates**

Circle (1070)

Elcon-EA1200: tape cleaner, profiler system; for B, C formats; optional optical inspection on all units.

3M Magnetic Media Circle (1194) PB30 cassette: 30 minute Beta; for remote ENG use.

BC30 cassette: 30 minute Beta; for the automation system.

Digital Audio U-Matic: 60-minute cassette, Anti-Stat treatment, heavy duty shell.

Hanger box: improved seal, tighter hinge, 1-piece latch for 1/2", 3/4" media.

Betacam-SP: 1500 Oe metal particle tape; 10/20/30 minute lengths in standard or 30/ 60/90 minute lengths in larger shell; also 700 Oe tape in 30/60/90 lengths complementing PB/BC materials.

M-II: 1500 Oe metal particle tape; 10/20 minute lengths in small, 10-90 minute lengths in large shell.

S-VHS: 900 Oe oxide tape for JVC S-VHS machines in 60/120 minute lengths.

D-1: digital component tape; 850 Oe gamma-ferric oxide; 30/60/75 lengths.

D-X: 1500 Oe metal particle tape for Sony, Ampex digital composite recorders; 10 minute small shell; 30/60/90 minute medium shell; 120 minute lengths in large shell.

U-Matic SP: cassette medium for improved U-matic format VCRs.

Type-806: audio mastering tape, replaces former Scotch 206; 11/2-mil base; improved print-through characteristics; 74dB SNR; -807 is 1-mil version for longer lengths.

Type-808: mastering tape, -60dB print level; replaces Scotch 208 audio mastering tape; -809 is 1-mil base version for longer lengths.

See ad on page 136-137

#### Zonal/Mag-Zon Circle (1149)

- Audio tape:
- 840- long play matte backed. · 845- standard play, unbacked.
- 845- long play unbacked.
- 846- double play unbacked.
- · 847- triple play unbacked.

900-950 series: magnetic sound recording film; 75-/125-micron polyester bases. 675/676 series: studio mastering tape; stan-

dard, long play; 1/4", 1/2", 1", 2".

610/611 series: DIN bias audio tape for broadcast; standard, long play, matte back; 1/4", 1/2",

## Signal distribution: routing switchers, distribution amplifiers

**ADM Technology** Circle (509) DA27 amplifier: stereo 1x6, monaural 1x13 audio DA; optional VCA.

See ad on inside front cover

**AEG** Circle (512)

Tore Seem LFH amplifiers: modular DA and line amps; any mixture of line-in, line-out cards; user-assigned input, output, summation point configurations.

See ad on page 143

Allen Avionics Circle (520) 1000A-series: rack-mount video DAs;  $\pm 0.05$ dB to 8MHz;  $\Delta \phi < 0.2^{\circ}$ ; 0-6dB gain adjust; 6-out per amplifier.

**Audio Developments Circle (563)** ADO71 DAs: four inputs to eight transformer-balanced outputs; line or transformerbalanced mic level input; 12V AB/T or 48V phantom power and phase change.

**Broadcast Supply West** Circle (606) DA160: Radix audio distribution amplifier.

See ad on page 152

#### **Broadcast Video Systems/BVS**

Circle (608)

BAL-CY1000A SIL VDA: silicon-in-line technology for video distribution; 4-output,  $75\Omega$ , 30MHz bandwidth.

BAL-AMDS16 delay system: holds 16 BAL AMDC delay cards for 375ns, 775ns, 1575ns in 25ns steps; auto or manual timing adjustments.

See ad on page 196

BTS Broadcast TV Systems Circle (611) Series-350 distribution: VDAs, BVX 10X1, BVS/AS 20X1 switchers for 30MHz with full slew rate; applications for HDTV; EQ cards include coarse, fine adjustment; variable and fixed delay cards; BVA video DA, BAA audio DA.

See ad on page 59

Datatek Circle (689)

D-2400 router: compact distribution switcher: 240 crosspoints per rack unit; to eight levels; individually addressable; 4-levels accommodated in one card frame; unlimited expansion, without rewire; bandwidth to 60MHz for HDTV, MAC or digital video signals

D-4325 switcher: 25x1 routing unit; configures for video, stereo audio, mono audio; RS-232/422 serial interface; local, remote control; ac-coupled video inputs use dc restoration;  $\triangle \phi/G 0.08^{\circ}/0.08\%$ .

See ad on page 109

Di-Tech Circle (708)

5860 routers: audio, video switching systems; 64x32 format.

Model 9001: enhanced control options and diagnostics, Version 2.2 software for color CRT system controller.

Model 9020: auto/manual changeover assembly; for redundant 9001 control sys-

930-SE control panels: 936SE, full featured 10-/20-bus control panel with 20 assignable push buttons, thumbwheel selection of other inputs; 931SE, single-bus desktop panel, available as -1SE single rack mount or -2SE dual rack mount.

See ad on inside back cover

**Dynair Electronics Circle (714)** Dynasty switchers: distribution routing systems for audio, control and video signals; available in 100MHz, 30MHz, 40MHz and 60MHz bandwidths; backward compatible to System 21.

See ad on page 75

**Graham Patten Systems** Circle (771) 1200-series: audio, video DAs; differential input, cable EQ, remote control of signal levels; 1201 video, subcarrier, pulse; 1202 video, differential input; 1203 video, remote control; 1213 audio, remote control; 1290 mounting frames.

See ad on page 112

**Grass Valley Group** Circle (772) HX-PXY panel: X-Y Horizon series routers controller; 1-button selection of source, destination; security features; 32-source, destination per 2-rack panel; expandable for 128x128 control.

HX-RS series: data matrices for Horizon routing switchers; integrates data switching with audio, video and time code; minimum 8x16 matrix building blocks configure 64x32 and 64x64 systems.

HX-TT1 interface: programmable multiple access codes, each for one or more destinations or full X-Y source selection access; security features include callback mode and specific calling telephone ID.

TEN-20/20-TEN: 10-in/20-out and 20-in/10out switchers; single rack frame housing; configurable for audio, video or video with multiple audio; four control levels, remote control via shielded audio cable; RS-232/ -422 control is optional.

8560 system: audio DA series; two channels per amplifier use single gain control and balance trim; 2-rack frame contains four DAs, PPM/VU ballistics meter and power supplies.

See ad on page 9, 181, 183, 185, 187

**ICM Video** Circle (796) RS-400 series: passive routing switchers; -400, 12-in/1-out for video and stereo audio; -410, 6-in/1-out stereo audio; -420, 6in/1-out video; video connections are  $75\Omega$ 

BNC, audio are RCA  $600\Omega$  unbalanced.

Image Video Circle (800) VDA-980: video distribution amp, loop through  $75\Omega$  differential input; selectable ac- or dc-coupling; trimpot gain adjustment to +10dB flat; back porch clamp jumpered; surface-mount devices; response to 50MHz.

ADA-990: audio distribution amp; two circuits per card for stereo application, or strap for more mono outputs; 1-in/12-out to +24dBm; response from 20Hz to 20kHz.

# COMPARED TO OUR NEW APOCHROMATIC ZOOM, OTHER LENSES ARE A LITTLE ROUGH AROUND THE EDGES.



Chromatic aberrations. They can cause loss of picture detail. Color fringing. Poor color registration.

The introduction of broadcast CCD and high quality tube cameras means compromises like these are no longer acceptable in zoom lenses. To meet these new and demanding camera specifications, Schneider introduces the TV-56 APO-VARON 14X ENG/EFP Zoom.

The TV-56 is a major leap forward in TV zoom technology. Its true apochromatic design focuses the image formed in the three primary color channels in precisely the same image plane.

The result is rather eye-catching. Both longitudinal and lateral chromatic aberrations are significantly reduced. MTF is increased, and picture quality is greatly enhanced.

Lightweight and compact with a sturdy weather-proof housing, the TV-56 is the type of rugged performer you'll value for other reasons, too.

It has a 2X extender, macro focus, and a unique servo iris control built into the zoom pistol grip. The TV-56 is available with positional servo focus. And the lens accepts a wide range of EFP accessories, including an aspheric attachment for superwide fixed focal length.

So if you're concerned about your image, do something about t. Get Schneider's new TV-56 APO-VARON Zoom.

For more information or a demo, contact: Schneider Corporation of America, 400 Crossways Park Drive, Woodbury, NY 11797, (516) 496-8500.

> Western U.S.A. Service: 861 Production Place, Newport Beach, CA 92663, (714) 631-7430.



Circle (150) on Reply Card

#### International Tapetronics/3M

Circle (811) Switcher: audio routing for radio: self-documenting; remote controllable, integral security, fail-safe memory; salvos; 16x16 mono, expansion to 128x128 stereo.

Leitch Video Circle (852)

ADA-881: audio distribution amp; 8-output modules; 100dB SNR; flat response; controlled roll-off; low distortion.

See ad on page 77

Circle (854) PVA-352: VDA; 6-output/module, 75Ω, BNĆ connectors;  $\Delta \phi$  <1°,  $\Delta G$ <0.1%; SNR >60dB

McCurdy Radio Industries Circle (878) ADA-500: monaural audio DA; 1-in/6-out; input/output balanced; 10 modules per rack.

ADA-700: stereo 1-in/8-out DA; balanced inputs/outputs; torroidal power transformer; <0.01% THD; SNR -121dB below max output.

See ad on page 84

Mitsubishi Pro Audio Circle (895) ASC switcher: audio crosspoint routing, mixing switcher; 96-in, 64-out matrix; optoisolation of digital controls avoids ground loops; digital-controlled with IBM PC XT or compatible with interface card; housed in 19" rack.

**Omicron Video** Circle (933) Model-470: dc-powered 1x6 A/V DAs; 5x1 AFV switcher; 11.5-17Vdc power required; video 6MHz bandwidth, audio response 50Hz-15kHz

551-5/1-dV: component video switcher; 5x1 format.

Orion Research Circle (937) Model 3900: A/V routing switcher; computer-control with CRT.

Pinnacle Systems Circle (956) SX21 switcher: 2x1 video routing VI switcher; driven by GPI output of Pinnacle 2000 series units; allows 1-channel system to simulate dual channel effects.

H. A. Solutec Circle (1021) SOL-3450 video DA: for SOL-MODU rack series; 1-in/10-out with adjustable input levels; 75Ω, 10MHz bandwidth.

SOL-5532/-5532A: audio DAs; 1-in/7-out stereo; 20Hz-20kHz; -5532, transformer output; -5532A, active balanced output.

Southern Broadcasting

Systems Ltd Circle (1182) ADM-1067 audio switcher: modular routing system; 20x1, 10x1 stereo crosspoint cards; actively balanced in/out; for custom

Alldesign amplifiers: ADM-1063 stereo audio DA, 1-in/10-out; ADM-1060 stereo line; EQ instrument, dual channels of 28 1/3octave equalizer sections.

**Utah Scientific** Circle (1112) B-spec DAs: audio/video DAs; modular sys-

tem eliminates wired connections. Video DA: dual configuration; each card

contains two 1-in/4-out amplifiers; cable EQ; clamp, delay trims; allows 22 VDAs per rack with B-spec series rack frames.

See ad on page 33, 163

Videotek Circle (1129)

Times Six/Times Six Plus: six output blackburst generators for centralized control of timing; individual H, SC phase correction for each output; -Plus with digital horizontal lock with auto compensation for cable length and equipment drift.

See ad on page 104-105

Ward Beck Systems Circle (1134) D8212 audio DA: MF-82 frame with 12 modules; dual redundant power supplies; M8205 modules, 1-in, 8-out; M8206 matrix DA modules 1-in, 6-out stereo. Jack-field: uses QCP connectors.

RS-8024 routing switcher: 24x24 matrix,

See ad on back cover

### Vehicles, video production, SNV

Dalsat **Circle (685)** News vehicle: includes uplink antenna.

**Giant Boom Box Industries** 

Circle (1190) Giant Boom Box: transportable, molded fiberglass broadcast booth; 5'x7' studio, prewired, air-conditioned; includes PA speaker systems.

**Hubbard Communications** Circle (794) SNG-450 vehicle: lveco Z-450T tilt cab: 160" wheelbase; 22,800-lb GVWR; spacious seating; easy access to electronics.

**Midwest Communication** Circle (891) S-23: SNV/MSN vehicle; Iveco Z-450T chassis, 6-cylinder diesel engine; Vertex 2.6m offset-fed dual reflector antenna, 50.1dBi transmit gain meets 2° spacing spec; various TWTA options; production area; basic terminal, production equipment.

See ad on page 1

Riviera Leasing Circle (987) Vehicular leasing: plans designed to fit broadcaster's needs.

Roscor **Circle (994)** StarFleet-21: 3rd generation satellite news vehicle; E-350 Ford cutaway chassis; antenna mount, electronics racks combine to Rigid-Rack support system; current electronics packages.

**Shook Electronic Enterprises** 

Circle (1014)

Model 24-31: mobile production vehicle; 6camera system; full complement of equipment for network quality requirements.

Television Engineering/TEC

Circle (1069) Remote vehicles: video production/ENG trucks; TEC-18 based on GMC Sierra, 8,600-GVWR, V-8 engine; TEC-19 based on Ford E350 Super Cargo Van, 138" wheelbase, 9,000-GVWR; both with 42 foot Will-Burt pneumatic mast, power generator, equipment racks, custom electronic packages.

Toshiba America/OEM Circle (1093) Scooper: satellite news gathering system; portable, flyaway design.

Video Services Unlimited Circle (1126) Scout: personal scooter unit, 1-cylinder 1.4-HP engine.

Wolf Coach Circle (1144) ENG vehicles: lighter, smaller vehicle designs, based on Ford E-350 SuperVan, GM

C-3 series chasses.

S-15 ENG: heavy-duty news car based in GMC S-15 Jimmy.

### Test/monitoring equipment, tools, filters, delay lines

Allen Avionics AV225B attenuator: variable for video; binary switchable attenuators from 0.1dB to 12.8dB, 0-25.5dB attenuation overall; 75W; nearly flat to 5.5MHz; usable to 30MHz. ZL-series delays: zero-loss, rack-mount video delays; range to 2.270μs; response >8MHz; fine delay trim, variable gain.

Amber Electro Design Circle (527) Model-8000: PC-based instrument controller and software; 8088, 80286 versions; one hard, two floppy drives; monitor, GPIB interface; XT/AT compatible.

5500 enhancements: software options; AudioCheck for audio measurement system; PC/XT/AT, compatible, allows GPIB instruments to be controlled with #5500; dc, phase measurements.

**Audio Precision** Circle (566) System One software: APP-BTSC1: frequency response at 50% L+R modulation; main channel noise/hum; THD+N at 50% L+R; THD+N at 50% L-R; L-R/R-L separation at 10% equivalent modulation.

DCX-127 module: multifunction package for System One; 41/2-digit dc VOM, two 20-bit programmable dc sources, 21-bit programmable parallel input/out, three 8-bit output ports for device or relay control.

BUR-GEN option: burst-noise-squarewave option adds tone burst, noise and squarewave generation capability to System One; allows dynamic processing, absolute polarity, transducer transient response, acoustic response and speaker efficiency tests.

See ad on page 125

B & B Systems Circle (575)

AM-2HR monitor: stereo phase measurement system, packaged in half-rack configuration.

AM-3B: real time stereo audio phase monitor; audible and CRT display of program phase, VU, peak threshold levels; L, R, L+R; aux inputs; internal headphone amp, speaker.

Broadcast Video Systems/BVS

**Circle (608)** 

EV4050 waveform monitor: A/B/C inputs, for Y/B-Y/R-Y, RGB, YIQ, NTSC; parade, expanded overlays; Electronic Visuals, UK.

See ad on page 196

Circle (693) RTA-1 system: real-time analysis of music signals for broadcast, sound contractors, reinforcement; checks frequency response with 31-band (1/3-octave) system; does not require swept signals.

#### The Abekas A42 Video Slide Projector

With the introduction of the A-42 Video Slide Projector, we revolutionized the still store business. Now, three years and 300 units later, we let our customers tell the success story of the A-42. The widespread use of the A-42 by networks and TV stations across the country has set a new standard for the still store in the television industry.

The overwhelming acceptance of the A-42 was no accident. It was a pioneering effort from Abekas that did the job—for the right price.

This small but powerful

system is the answer for those seeking upward mobility. The A42 comes in single- or dual-channel configuration. Winchester-style hard disks provide an on-line storage capacity of up to 1050 frames/ 2100 fields. A digital 1/4" cartridge tape provides easy-to-handle. cost-effective, off-line storage. An optional library system gives the user simple yet sophisticated file management for up to 10,000 on-line slides.

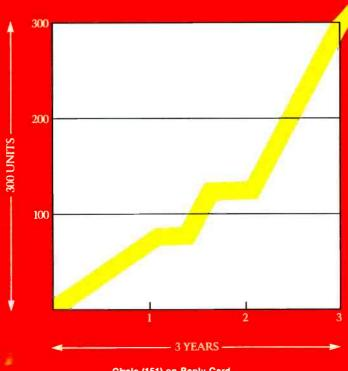
Discover the reasons behind the ever-growing list of our customers. Find out from them why the A42 can't be topped when it comes

to outstanding reliability and price/ performance. For details and a complete A42 customer list, contact us at: Abekas Video Systems, Inc., 101 Galveston Drive, Redwood City, CA 94063. (415) 369-5111.



Now Anything is Possible

# Setting the Standard in Still Stores



Circle (151) on Reply Card



**DOWNSTREAM KEYERS WAVEFORM MONITORS COLOR CORRECTORS TRANSLATORS DECODERS** 

<u>broadcast video systems ltd.</u>

**ENCODERS** 

40 West Wilmot Street, Richmond Hill, Ontario L4B 1H8 Telephone: (416) 764-1584 Telex:06-964652

Circle (152) on Reply Card

Electronic Visuals

Circle (730)

EV4050 waveform monitor: A, B, C, ext. ref. inputs; for Y/B-Y/R-Y, RGB, YIQ, NTSC; parade, expanded overlay display includes color difference signals.

Hamlet Video Int'l Circle (1191)

HVI202 videoscope: ac or battery-powered; in dual NTSC/PAL versions with top and bottom displays or single full screen; display is on video monitor, not separate CRT; information can be recorded for later analysis; RAM retains information of level changes during production.

**HM Electronics** Circle (788)

PAL audio test: precision wireless audio link, allows processing of signal measurement data; interface to TEF systems.

See ad on page 157

HoweTech

Circle (793) Phase Analyzer: test instrument; detects relative phase error between two input sources user selected phase compensation may be applied to either channel.

See ad on page 175

Jensen Tools

Circle (818)

TELVAC: economy tool kit. 23B840: VCR alignment kit; precision tool-

480B230: optical fiber splicing kit.

Circle (819)

Clamper: converts triggered sweep oscilloscope to precision waveform monitor.

Continued on page 199

It's 3:55 a.m. Do you know what your transmitter is doi:

Now your transmitter can alert you to problems by phone—anywhere, anytime with the VRC-1000 Remote Control. A preprogrammed, synthesized voice quotes parameters; you make adjustments right on your Touch

Tone® phone. Or you **GENTNER** can dial from any

P.O. Box 32550 • San Jose, California, 95152 • (408) 926-3400 Telex II 510-600-1445 GENTNER RF PRDT

Circle (153) on Reply Card

where with complete remote control capabilities.

- VDT and printer options
- Full automatic commands
- Fully secure
- Automatic alarm reporting and correction.

Patent Pending




©1987 Gentner

# Switch to the brightest displays for every TV signal!

No matter what TV signal you have to analyze, the new Philips Waveform Monitors & Vectorscopes do the job best. Work with the brightest, crispest displays - for the most effective performance

- PM 5665 & PM 5667/68 Waveform Monitor & Vectorscope. The ultimate in measuring and monitoring. Even VITS apppear with greater clarity. And PM 5668 features Sc-H phase.
- PM 5661 Waveform Monitor/Vectorscope. Two instruments combined in one lower priced unit. Compact and highly competitive.
- PM 5662 Waveform Monitor/Vectorscope. A combined, portable unit with Sc-H phase display. Ideal when space and power are limited

A whole new range of Philips Waveform Monitors & Vectorscopes are now ready to fill all your TV-signal monitoring and measuring needs, no matter where you have to work. With, of course, worldwide Philips service guaranteed for a unit's entire product lifetime



Test the difference

All over the world, in broadcasting, program production and set manufacturing, Philips Professional Television instruments are used when state-of-the-art technology is needed to ensure the highest test and measuring standards. That's why we say with pride ...

Every day. over a billion people watch us work.











Test the difference and you'll also agree that Philips wins on price and performance!

Philips Test & Measuring Instruments, INC 85 McKee Drive, Mahwah, New Jersey 07430 (201) 529-3800 TWX 710-988-5348 For the Philips Sales Office or Representative nearest you call Toll Free 800-631-7172







# The"NEW SWAT PLUS"

# **Best Stations and Production Houses Assistant**

automatic analysis of all sync parameters of the video signal\* video monitor output \* local liquid crystal display \* two independent video inputs \* manual/automatic testing modes \* alarm indicators for parameters out of tolerance \* self-test software \* RS 232 output to feed printer or PC \* PAL/NTSC version.

#### Watcher-Analyzer:

- sync and burst amplitude
- \* horizontal sync width
- \* number of cycles in burst
- \* breezeway \* number of vertical sync pulses
- \* equalizer width
- \* vertical pulse width
- \* SC/H phase up to two degrees
- \* SC frequency error up to 0.2 Hz

#### **PLUS**

- New \* Horizontal Blanking Width
- New \* Vertical Blanking Width
- New \* Front Porch Width New \* Amplitude in

measurements also

mV (PAL)
IRE Units (NTSC)
New \* VITS Information

detection

#### Standard Measurements



#### Timer:

- \* H and V lock
- \* PAL lock
- \* H delay and SC phase delay between Inputs A and B
- \* S ync
- \* W atcher
- \* A nalyzer
- \* T imer





Pesa Electrónica. S. A.

Albalá, 12 - 28037 Madrid (Spain) - Telex 48449 PESAE E - Tel.: 754 00 78 Pesa America Inc. 6073 NW 167th St.-Unit C-4 Miami FL 33015 (USA) - Telex: 6712435 PESAM - Tel. (305) 556 - 9638 - Toll Free: 1-800-USA-PESA (USA, Canada, South America, Caribbean)

Pesa International Ltd. The Paddocks 347 Cherry Hinton Road, Cambridge CB1 4DJ (U.K.) - Telex: 81678 PESAI G - Tel.: (223) 24 26 42 (UK, Europe, Middle East, Africa, Far East, Australasia)

The affordable hi-tech.

Circle (155) on Reply Card

Continued from page 196

LEA/Dynatech Circle (843) Kleen-line 2: redesigned surge eliminator; 120V lines at 10A, 15A, 30A ratings; four circuits available; for solid-state equipment transient protection.

Circle (845) Leader Instruments LCG-420 modules: -U02 pulse, bar generator; -U03 linearity module; for NTSC test signal generator.

LCG-410 generator: digital test set; NTSC/ SMPTE bars, staircase, modulated staircase, multiburst, 2T/12.5T pulse/bar, window, dot/crosshatch, red/white raster; 10-bit to analog.

LCG-409 NTSC source: battery-operated portable pattern generator.

LVG-1604 programmable: video generator; high resolution raster scan CRT displays; dot clock rate to 131MHz; battery-backed RAM, EPROM memory of display conditions; RS-232C.

LMS-238 generator: low cost MTS source; complements LMS-237; for test, alignment of stereo, SAP decoders; on-screen displays indicate selected stereo or mono operating mode.

LBO-315 oscilloscope: 60MHz ac/dc test unit; 10-lb with battery; dual time base, calibrated delay, alternate expanded sweep.

See ad on page 5

Circle (852) Leitch Video ATG-880: audio tone generator, switchselectable frequencies from 400Hz to 1kHz; four dual 600 outputs at -10, 0, +4, +8 dBm output levels.

ITG-3400N generator: inserts eight standard NTC-7, CCIR, FCC signals into vertical interval; signals from integral 12-bit digital waveform generator.

See ad on page 77

Magni Systems Circle (866) 2015PL enhancements: programmable signal generator; test signals for NTSC, PAL, Betacam, M-II, SMPTE-RGB, HDTV, DV-422 digital, SMAC and others; PAL, verions B, G, H, I, N are included; upgrade option for 2015 system owners is available; DV-422 meets CCIR 601.

1515 enhancements: video signal generator; upgrade includes dual timing pulse, component analog signals encoded to NTSC: bowtie with 10ns incremental timing marks.

**Matthey Electronics Circle (875)** Matthey VSA series: low cost video filters. Matthey-4.22LC: 3-stage filters, for pre-/post-filtering in digital video systems; video frequency, low pass.

Circle (883) Merlin Engineering MVW-200 multiscope: Snell/Wilcox multistandard waveform, vector monitor, decoder; RGB outputs; electronic graticules; 3input, with auto selection from six standards; portable or rack-mount.

ME-178: central air package; Kellog Hydrovane compressor; quiet operation; 100psi air flow for four quad VTRs.

**Circle (888) Microsonics** Components: video data filters; oscillators (VCXO, TCXO, OCXO); crystal filters.

Circle (893) Minolta

CS-100 colorimeter: for spot metering of light source or surface color; non-contact tristimulus spot unit; SLR viewing system; center circle shows what is being measured: LCD displays show luminance value, x/y chromaticity coordinates.

Circle (953) **PESA Electronica** ASC-4652-C SWAT Plus: analyze sync, blanking parameters of video signal; EIA, CCIR versions via TV standard PROM; outof-tolerance alarms; status on B/W monitor or 40-character LCD panel; RS-232 port; timer mode; comparison of A, B signals.

See ad on page 198

Philips T&MI **Circle (954)** 

PM5661 combo: waveform, vector monitor functions in single unit reduces space, power requirements; 1-button control transfer from waveform to vector display. PM5662 combo: waveform, vector and SC/ H phase monitoring includes flat, luminance, chroma and  $\Delta \phi/G$  measurements with a single instrument; dual video and external sync inputs; line selection.

PM5665 separates: waveform monitor instruments; push buttons select vertical channel mode; A, B and probe inputs; improved CRT brightness AG, X-magnified and line selector; pairs with PM5667.

PM5667/PM5668 separates: companion vectorscopes for PM5665; high brightness CRT; push-button selection of standard display, +V, PAL,  $\Delta\phi$  and references (internal,

# INTRODUCING TWO NEW BULK ERASERS THAT WILL WIPE OUT YOUR VIDEO TAPE LIBRARY.

Data Security's Type II the revolutionary bulk eraser for 1500 Oe metal particle video tape.

The new Sony Betacam SP and Panasonic MII are using an advanced 1500 Oe metal particle video tape that

presents a new challenge to degaussing equipment. For rerecording integrity, tape manufacturers specify a minimum erasure level of -60dB on tape saturated with a square wave signal of 25kHz at 30ips. At best, conventional erasers will erase to only-40dB.

Data Security's new Type II is the only eraser on the market which will erase this signal to manufacturers' specifications. And then some. The Type II actually erases 1500 Oe metal particle video tape more than -80dB

This powerful new bulk eraser meets U.S. government specifications for erasing sensitive information on high energy tape and it has just become available to the broadcast video industry. So you can now use and reuse the advanced new high quality tape media on the market.

And wipe out expensive tape replacement costs.



The TC-14 — today's cost-efficient most eraser of conventional 700 Oe magnetic tape.

In a 15 second cycle, this machine will completely erase long wave audio and control tracks, along with short wave video tracks on conven-

tional cobalt ferric oxide high energy tape. A typical video signal is wiped out to -90dB.

The TC-14 accommodates reels up to 14 inches. And the conveyor belt for this eraser enables you to fully automate your degaussing stations. This transport system provides for a variety of tape formats with no adapters or adjustments.

The TC-14 offers you the best of conventional technology at the lowest price available.



2801 N. 27th Street Lincoln, NE 68521

1-800-225-7554 402-464-5858

# The Standard Of The Industry... Townsend

**Townsend Broadcast Systems stunned TV broadcasters with the** unveiling of a totally new line of products at the 1987 NAB.

Not only new looks . . . but technology with a purpose . . . to improve the on-air performance of your station. Transmitters with on-board digital control with status panels to check overall operation at a glance. Video cart automation with foolproof controls for non-technical operators. All new products built with American technology and backed by 24 years of proven support.



DC-80 Video Cart Automation System

Up to 24 transports. Anti head-clog system. Software controlled, with host computer. Eliminates operator errors. Improves on-air video and audio. Stereo audio standard.



**Band Transmitter** Single tube type.

Triode simplicity. Quick look status. Memory of last 16 faults. Redundancy throughout. On-air reliability.

TOWNSENE BROADCAST SYSTEMS INC.

79 Mainline Drive, Westfield, MA 01085 TELEX #710-356-1521

Tel. 413-568-9581

8222 Jamestown Dr., Suite C-131, Austin, TX 78758 Tel. 512-836-6011 or 800-252-9792 in Texas or 800-531-5232

Circle (158) on Reply Card

B, external); 5668 includes SC/H phase measurement capability

See ad on page 197

Porta-Pattern **Circle (960)** BBC #64: HDTV test chart; wide tonal range in 16:9 aspect ratio; 4-step grey scale; 2, 10, 20, 25MHz response grating, three H,

one V; 6500°K illumination required.

Circle (961) **Potomac Instruments** 

QuantAural QA-100: audio program analyzer; measure peak level, processing effectiveness, tightness of sound (peak density), tonal balance, stereo image width, aural intensity.

OA-500 generator: prototype; four independent audio sine wave generator modules, one noise generator, timing module; preprogrammed tests for distortion, effectiveness, asymmetry.

See ad on page 144

**Circle (976)** RAM Broadcast PS-2000: 3-channel audio phase scope.

Circle (991) Rohde & Schwarz ODF digital TV oscilloscope: 10-bit A/D conversion; resolution to 1/1024 of the display height; evaluate video signals, bandpass filters, staircase differentiation; multiple graticules, tolerance masks electrically inserted into display; recall of storaged displays and slow sweep scans.

UVF analyzer: makes automatic video measurements; 12 pre-set parameters per FCC-73.699 VITS, 16 parameters per NTC-7 specs; stores user-defined tolerances in non-volatile EEPROMs; 4-8 sampling modes evaluate different VITS lines; IEEE-488 bus

VSF video selector: IEEE-488 or manual controlled video switch for studios, transmitter sites, test departments; bandwidth to 20MHz; select from 10 inputs; four outputs of selected signal.

UPA analyzer: automatic audio analysis; broadband level meter, psophometer, integrated frequency meter; options for synthesized generator, wow/flutter meter, distortion meter and SINAD values.

#### **Schmid Telecommunications**

Circle (1002)

SZ316/SZ346 SIAT: Short Interval Audio Test transmitter, receiver, takes response, distortion, noise, phase readings on operating audio network; requires 4-5 seconds for 16 different parameters to be tested and logged; printer; RS-232 PC interface.

See ad on page 126

Circle (1008) **SESCOM** AG-1: audio generator, rack-mounted. PG-1: video pattern generator, rackmounted.

H. A. Solutec Circle (1021) SOL-2020 meter: inserts 3-bargraph stereo audio level display into video; L, R channels, center is L+R, L-R; adjustable positioning; NTSC compatible; audio loss alarm, overload indicators.

Sound Technology Circle (1026) 1530A MTS analyzer: 2-channel ac, swept frequency response, channel separation, phase error, noise wave analysis, optional IMD analysis; use with 3100A programmable oscillator for remote measurements;



## OUR FM MONITOR DESERVES A SECOND GLANCE.

BUT IT DOESN'T NEED IT.

Engineers look twice when they first see our 691 Stereo and SCA Monitor. But when they start to use it, they find the 691's meters are easily tracked in a single glance. Like everything else about the 691, its measurement displays are very well thought out.

A color-coded system ties together the associated displays, switches, and jacks for a particular function or test. Select your test by pushing a color-coded button and simply read the results on all of the indicators. It's as easy as it sounds.


Other benefits of the 691 include over 40 proof-of-performance and signal quality measurements. Add a scope and use the 691 as a spectrum analyzer . . . or get a vector display of L/R phasing. Perform a Bessel-Null calibration in minutes. Measure clipped composite accurately and quickly.

The 691 can now be optionally ordered to measure two SCAs. There are many other features . . . write or call for complete information.

## **QEI** Corporation

One Airport Drive P.O. Box D Williamstown, NJ 08094 (609) 728-2020

Call Toll Free (800-334-9154)



Circle (160) on Reply Card

microwave results back to master control. MSAT switching system: passive relay switching for high-speed testing of multichannel audio, video equipment and signal distribution systems; IEEE-488, RS-232 control; for systems from 8x1 channel format to 1,664 channels in 8-channel increments.

3000A test system: 3100A programmable audio generator; sinewave, squarewave, IMD, toneburst, sine-step waveforms; 3200A 2-channel analyzer measures phase, separation, response, IMD, THD; automatic remote operation; X-Y recorder, Epson printer output; units available as single package or in separate cases.

Audio Test: software allows control of 1500 series from IBM PC or compatible; measures Vac, azimuth, 2nd/3rd harmonic distortion, THD, response, separation, noise, flutter; graphic displays or hardcopy; data storage on disk.

See ad on page 37

#### Southern Broadcasting Systems Ltd

Circle (1182)

ADM-1051 oscillator: test signal source; manual, auto frequency sweep with selected linear, logarithmic curve; three preset ranges available from front panel, 5-LED display.

#### Tektronix Circle (1063)

RSM software: Remote Site Monitoring for TekSPANS application software; links TEK 490P portable and 2750P lab spectrum analyzers with IBM PC/compatibles for remote-site measurement.

2710 analyzer: VHF/UHF coverage from 10kHz-1.8GHz; 5MHz IF bandwidth; 4-trace digital storage; full marker/delta marker control; comprehensive time domain measurements.

1735 monitor: dual standard waveform monitor for NTSC, PAL; auto 50Hz/60Hz detection; programmable setups; dual input, filter displays.

1705 spectrum monitor: for satellite news use; identify spectral pattern of satellite signal; L-band, 70MHz lF inputs; selected resolution bandwidth, span per division; center frequency with CRT readout; video filter.

VM700 prototype: automatic video measurement set; complete video monitoring, measuring; RS-232C interface to hard printer; bright displays in digital waveform, vector, picture monitor modes; freeze signal for reference; control menus, soft keys.

Model 751: BTSC aural modulation monitor/decoder, production models; graphic display of total, main, stereo, SAP and Promodulation; pilot injection.

760 stereo monitor: CRT display of stereo signal phase; three high resolution bargraphs show left, right levels and selected sum, difference, or aux input.

See ad on page 28-29

#### Television Equipment Assoc.

Circle (1070)

Matthey VSA series: low cost video filters. Matthey-4.22LC: triple-stage filters, pre-/post-filtering in digital video systems; video frequency, low pass.

#### entel Circle (1075)

T2-H5-UMC: in-line dynamic tape tension gauge; M-II format; from 7-45 grams. T2-H7-AC: tension meter for audio carts;

requires no modification of cartridge shell.

T2-H15-UMC: tension meter for 34" VCR systems at the input to scanning.

WS-108: calibration weight set for Tentelometer gauges.

TQ-600: dial torque gauge for clutch, brakes; reads to  $\pm 600$ gm-cm.

tion equipment uses five to 10 times the

#### Videotek

VPH-360: SC/H phase indicator; connects to any vectorscope for precise observation, measurement of timing, color framing information; generates H-phase markers; absolution indication using Field 1 ID pulse; resolution to within 1°.

Circle (1129)

TVM-620: combo waveform monitor, vec-

torscope; NTSC, PAL, PAL-M; 1/2-rack format: µP-based control, tactile membrane panel; observe one, two or three signals individually or in combination as parade or overlay; view one input in flat, low pass, chroma modes.

See ad on page 104-105 1:((-1)))]

#### News

Continued from page 4

bandwidth of an NTSC broadcast channel. It has been suggested that the SHF band, in particular the 12GHz band, might be an alternative. Propagation data in this band, however, is limited to satellite and point-to-point usage. Whether wide-range terrestrial broadcast coverage, with sophisticated video and audio signals, can be achieved on a practical basis will be studied in the ATSC tests.

Several systems are being developed for the distribution of HDTV signals, via terrestrial and satellite broadcast, cable and video recordings. The 8.1MHz MUSE system was developed by NHK, the Japanese Broadcasting Corporation, for DBS, tape and disc, and was used by the NAB and the Association of Maximum Service Telecasters in a UHF terrestrial broadcast demonstration earlier this year. A system using two separate signals, one of which is a standard NTSC channel, is being developed by the New

York Institute of Technology. Another 2-signal system is being developed by North American Philips.

Anyone interested in participating in this work should contact the Advanced Television Systems Committee at 1771 N St. N.W., Washington, DC 20036; telephone 202-429-5345.

#### RTS forms American center

The London-based Royal Television Society (RTS), which celebrates its 60th anniversary this year, is forming a North American center. The decision was made at a meeting of more than 30 RTS members who attended the NAB convention in Dallas.

The RTS has more than 3,000 members and more than 100 organizations are patron members. The Dallas initiative will create the society's first overseas center.

The meeting of North American members was organized and chaired by Peter Marshall, a former chairman of RTS. He was elected as chairman of a steering committee that will be responsible for setting up the North American center and planning the initial program. The other members of the committee are: Mark Sena (Communications Equity Associates, Tampa, FL); Jim Lacko (NBC, New York); Irving Rosner (Rosner TV Services, New York); Michael Paull (Electro and Optical Systems, Toronto); Roger Carter (KAET-TV, Tempe, AZ); Nathan Hughes (Consultant, Richardson, TX); and Alan Godber (NBC, New York).

#### **IEEE sponsors 37th** Broadcast Symposium

The 37th annual fall Broadcast Symposium sponsored by the IEEE Broadcast Technology Society will be held Sept. 17-18, at the Washington Hotel, Wash-



Circle (161) on Reply Card



Circle (162) on Reply Card



Circle (163) on Reply Card



# SONEX kills Crutchfield Corporate Dept., Dep Dept., Charlottesville, VA

SONEX is a special acoustic foam that absorbs noise four times better than acoustic tile or carpeting. It makes you sound like a pro — inexpensively — because your voice comes across clear, clean, and intelligible. Use SONEX for video, remote conferencing, voice-overs, radio communications, audio production or anywhere else you need to sound crystal clear. Kill background noise beautifully - and save the true

sound — vita SONEX. Send for all the facts. SONEX is manufactured by Illbruck and distributed exclusively to the pro sound market by Alpha Audio.

Richmond, Virginia 23220 USA (804) 358-3852 Tetex: 469037 (ALPHAAUD CI) FAX: (804) 358-9496 Acoustic Products for the Audio Industry

Circle (164) on Reply Card

ington, DC. A broad range of technical subjects will be covered.

For more information contact L. Robert du Treil, du Treil-Rackley, 1200 18th St. N.W., Suite 607, Washington, DC 20036; telephone 202-659-3055.

#### BKSTS holds 10th convention

The 10th International Film and Television Technology Conference and Exhibition is scheduled for June 26 to 30. It will be held at the Metropole Hotel, Brighton, England. For information, contact the British Kinematograph Sound and Television Society at 01-242 8400 or 01-405 3560. Both numbers are in London. The address is BKSTS, 547-549 Victoria House, Vernon Place, London, England WC1B 4DJ.

The technical program will stress film, but include HDTV slide-scanner design, improved motion portrayal of film on television and developments in video-to-film transfers. Computer-generated graphics in real time and 3-D rendering also are included in the schedule.

By Howard T. Head

DBS is being pushed in Portugal

Promoters of the various Direct Broadcast Satellite (DBS) services have singled

out Portugal as an attractive new market for DBS. TV broadcasting in Portugal is provided by Radio Televisao Portugal (RTP) and consists of a choice of two channels, starting late and ending early, with much entertainment programming. Operation is financed by an annual tax of about 35 U.S. dollars on each TV receiver.

British DBS is available, but faces the handicap of being programmed only in English, although a team of linguistic experts is employed to make sure that the English language used is simple and easy for foreign-speaking persons to understand. A wide variety of programs is available on the British satellite. There have been some experimental DBS transmissions in other European countries with multiple-language sound-tracks, but these are not yet available on a regular basis.

Private TV broadcasting is in ferment throughout Europe. The NAB has commissioned a study of media opportunities for U.S. broadcasters in Western Europe. The study will be run by the private U.S. Worldwide Media Group. France recently awarded two private TV broadcasting licenses to prominent French groups, and regulations to provide private television for Spain have been promised by the government before the end of the current session of Congress this spring. Private television has also been promised for Portugal.

VCRs are just beginning to catch on in Portugal, and cable television has yet to make any real start.

DBS is approved for West Germany

Direct Broadcast Satellite (DBS) service has been approved for West Germany (the Federal Republic of Germany). The satellite, TV-SAT1, designed and built by the German government with French cooperation, will be launched into space this August, using a French Ariane rocket. TV service is expected to begin shortly thereafter.


Approval came on March 13, following more than three years of debate by the West German Bundestag. The principal sticking point had been the role of the government in the regulation of content and management of private television. West Germany has been slow to adopt regulations controlling private television, which will be assigned to two of the five TV channels provided by the new satellite. Several high-quality sound channels, some with digital modulation, also will be provided.

The agreement awaits formal approval that was scheduled for April. It also must be ratified by the individual German states, but this is just a formality.

1:(-)))]



Circle (156) on Reply Card



# Professional services |

VIR JAMES P.C. CONSULTING ENGINEERS

Applications and Field Engineering Computerized Frequency Surveys

3137 W. Kentucky Ave. - 80219 (303) 937-1900

DENVER, COLORADO Member AFCCE & NAB



#### Alpha Jower Design, Inc.

901 Waterfall Way, Richardson, Texas 75080 214-783-2578

STRUCTURAL ENGINEERS SPECIALIZING IN TOWER DESIGN REGISTERED TO PRACTICE IN 49 STATES . THREE DIMEN INSPECTION & REVIEW TOWER MODIFICATIONS

#### **EVANS ASSOCIATES**

CONSULTING TELECOMMUNICATIONS ENGINEERS AM-FM-TV-CATV-ITFS-LPTV SATELLITE 216 N. Green Bay Road Thiensville, Wisconsin 53092 Phone: (414) 242-6000 Member AFCCE

#### FCC ON-LINE DATABASE dataworld

P.O. Box 30730 Bethesda MD 20814

(301) 652-8822 1 800-368-5754

#### D. L. MARKLEY

& Associates, Inc. CONSULTING ENGINEERS

2401 West Moss Ave. Peoria, Illinois 61604 (309) 673-7511 Member AFCCE

## CHIPS DAVIS LEDE DESIGNS, INC.

**Acoustics for Stereo Facility Design** Consultation

(415) 459-2888

#### TEKNIMAX

TELECOMMUNICATIONS

DENNIS R. CIAPURA

11385 FORESTVIEW UN

(619) 695-2429

#### SMITH and POWSTENKO

Broadcasting and Telecommunications Consultants

2033 M Street N.W., Suite 600 Washington, D. C. 20036 (202) 293-7742

#### BLAIR BENSON

**Engineering Consultant** TV Systems Design and Operation

> 23 Park Lane Norwalk, CT 06854 203-838-9049

#### LAWRENCE L. MORTON ASSOCIATES

21671 SUPERIOR LANE

LAWRENCE L. MORTON, E.E.

AM • FM • TV
APPLICATIONS • FIELD ENGINEERING
ANTENNA BROADBANDING FOR AM STEREO (714) 859-6015

JOHN H. BATTISON PE. CONSULTING BROADCAST ENGINEER,

FCC APPLICATIONS AM, FM, TV, LPTV Antenna Design, Proofs, Fieldwork 890 Clubview Blvd. North Columbus, Ohio 43085 614/888-3364

Robert J. Nissen

#### THE NISSEN GROUP, INC.

Communications Technology Consultants

32 Ridge Drive • Port Washington, New York 11050 (516) 944-5477

### **BROADCASTING CONSULTANTS** AND ENGINEERS FCC Applications and Field Engineering Frequency Searches and Coordination Tower Erection and Maintenance

- Facility Design and Construction

Contact:
KENNETH W. HOEHN
23400 Michigan Avenue
Dearborn, MI 48124
(313) 562-6873

#### SELLMEYER & KRAMER, INC. CONSULTING ENGINEERS

Steve Kramer, P.E. (214) 548-8244 Jack Sellmeyer, P.E. (214) 542-2056

AM FM TV MDS ITFS LPTV CATV APPLICATIONS . FIELD ENGINEERING P.O. Box 841 McKinney, TX 75069

#### ERIC NEIL ANGEVINE, P.E.

consultant in acoustics

specializing in broadcast studio acoustics

910 Lakeridge Drive 405-624-6043

Stillwater, OK 74075 405-372-3949

#### ATT: CHIEF ENGINEERS

roadcast video maintenanc

UNAR VIDEO LTD FAST TURNAROUND ON ENG, EFP, EDIT SYSTEMS, MONITORS, TEST EQUIP SONY, JVC, PANASONIC, TEKTRONIX – UPS & AIR FREIGHT PU/DEL DAILY.

138 E. 26th St. NYC (212) 686-4802

#### **Consultation Services**

Lightning - Power Conditioning - Grounding Over 40 years experience, work guaranteed

Lightning Eliminators and Consultants 13007 Lakeland Pri Santa Fe Springs CA 90670 (213) 946-9886 TWX 910 586 1381

PATCHPRINTS In 1 2 Aux 1 2 Mon A B
Custom Patch Bay Labeling for the Audio/Video incustries

#### PATCH BAY DESIGNATION COMPANY

CHARLIE SCHUFFR

P.O. Box 6278, Glendale, CA 91205 4742 San Fernando Road Glendale, CA 91204

Telephone (818) 241-5585

## **ENG SERVICE**

Bill Nelson Chief Engineer m V~T~R Associates. Inc.

Prompt TURNAROUND on 3/4" editors, color ENG cameras. 3023 Holiday Drive, S.W.

Huntsville, AL 35805

Phone (205) 533-0571

# **UNUSED** CALL LETTERS

1-800-368-5754

#### **TOWER DESIGN AND** FABRICATION, INC.

TOWERS, ANTENNAS, STRUCTURES

New Tall Towers, Existing Towers Studies, Analysis, Design Modifications, Inspections, Erection, Etc. Rt. 1, Box 33AA, Sturgeon, MO 65284 (314) 687-3932

## R.J. GRANDMAISON, P.E. CONSULTING ENGINEER Applications and Rulemakings

11213 Split Rail Lane Fairfax Station, VA 22039 (703) 764-0513 Member AFCCE

Why not run your business card here?

Only \$65 per insertion. Frequency discounts available. Call 913/888-4664

Why not run your business card here?

Only \$65 per insertion. Frequency discounts available. Call 913/888-4664

# Professional services

EMB3 803-736-0540

Eureka Media Service

PAUL J. MASTORAKIS, CONSULTANT

TV – Systems Design – Installation – Repairs Freelance Engineer

104 Charmont Drive, Columbia, SC 29223

Advertising rates in Classified Section are \$1.50 per word, each insertion, and must be accompanied by

Each initial or abbreviation counts a full word. Minimum classified charge, \$35.00. For ads on which replies are sent to us for forward-

ing (blind ads), there is an additional charge of \$35.00 per insertion, to cover department number, processing

Classified columns are not open to advertising of

any products regularly produced by manufacturers unless used and no longer owned by the manufacturer

payment to insure publication.

of replies, and mailing costs.

or distributor.

#### Broadcast Rules Service

FCC Rules Parts 17, 73, 74 NPRMs. Bimonthly updating. Newsletter \$75 for 1,800 page master volume plus \$150 per year for updates Pike & Fischer, Inc. (301)654 6262 4550 Montgomery Ave Bethesda, MD 20814

MICROWAVE SYSTEM LEASING M/A COM 23VFM LONG AND SHORT TERM LEASING ALSO CONSULTING - ENGINEERING **PURCHASING** PHONE – (212) 262-2880 L P L COMMUNICATIONS INC. 114 EAST 28 STREET, SUITE 601 N.Y., N.Y. 10016

# [Classified]

Video and Production Equipment Buying or Selling Used & Surplus

#### CONTINENTAL VIDEO BROKERS

Allow us to sell your used Broadcast, Industrial Video & production equipment and save \$\$ with our low brokerage fee. Also a way for buyer's to save on video and production equipment. We would be pleased to fill your requirements as buyers and sellers of equipment. Send now for your 1 year subscription to our monthly "WHAT'S FOR SALE" catalog — just \$14.99 cheque or \$ Order (refundable with first purchase).

WE HAVE QUALIFIED BUYERS WAITING NOW FOR USED EQUIPMENT

ALL AREAS U.S. OR CANADA (Toll Free) 1-800-663-6211 OUTSIDE AREAS CALL 604-858-8335

MAILING ADDRESS 177 Telegraph Rd. Suite 379 BELLINGHAM WA.

BUSINESS HOURS: 10:00 a.m. Eastern to 5:00 p.m. Pacific

**TRAINING** 

ELECTRONICS DEGREE by correspondence. Earn Associate, then Bachelor's. NHSC accredited. Free catalog. Write Grantham College of Engineering, Dept. EE-5, 10570 Humbolt St., Los Alamitos, CA

FCC GENERAL RADIOTELEPHONE operators license through cassette recorded lessons at home plus one week seminar in Boston, Washington, Detroit or Philadelphia. Our twentieth year teaching FCC license courses. Bob Johnson Radio License Preparation, 1201 Ninth, Manhattan Beach, Calif. 90266, Telephone (213) 379-4461. 8-81-tfn

#### **SERVICES**

ONE STOP FOR ALL YOUR PROFESSIONAL AUDIO REQUIREMENTS. Bottom line oriented. F.T.C. Brewer Company, P.O. Box 8057, Pensacola, Florida 32506

TRANSMITTER TUBE REBUILDING SINCE 1941; 3CX2500, 4CX5000, 4CX15000 and many others. Write for details. FREELAND PRODUCTS INC., Rt. 7, Box 628, Covington, LA 70433. (504) 893-1243 or (800) 624-7626. 6-79-tfn

SQUEEZOOM FIELD SERVICE. Rebuild/Refurbish. Upgrade, or Repair your machine by Factory Trained Engineer. Retsyl Engineering, 515 Randwick Road, Dothan, Alabama 36301, (205) 794-7767. 5-87-2t

WE REPAIR AMERICAN DATA SWITCHING EQUIP-MENT. For information write to: L & N Enterprises, P.O. Box 14294, Huntsville, AL 35815-4294. Please include model number. 6-87-1t

#### FOR SALE

RCA COLOR TELECINE SYSTEM, New/unused. To include: TK-66, color camera, TP-66, 16mm telecine projector, TP-7, 35mm slide projector, TP-55B, camera multiplexer. Write to: P.O. Box 23555-273, San Diego, CA 92123. 1-86-tfn

COPPER! For all your broadcast needs. #10 ground radials; 2, 4, 5, 8" strap, flyscreen, counter poise mesh 317-962-8596. Ask for copper sales.

RCA TT-5EH AND TT25BH TV transmitters. Best offer. Call or write Dan Jordan, P.O. Box 6349, Evansville, IN 47712, (812) 424-7845. 6-87-1t

28' VIDEO VAN, 3 camera/triax, 2-1" VTR's, C G, switcher, audio, 12 kw power, many extras. 215-489-1070. 6-87-1t

PANASONIC AU220 M-Format Portable VTR new/unused. Original price \$13,500, selling \$9,800. Call (216) 751-7300. 6-87-1t

COMPUTER PROGRAMS inventory cables. IBM, TRS-80, and Apple computers. Basic \$45.00. Dbase III + \$65.00. TETRONICS CO., 8864F Town & Country Blvd., Ellicott City, Maryland 21043. 1-301-465-7352.

BANK CINTEL 35/16mm TELECINE TYPE 40939 Includes the following equipment: 1 Rank Cintel operating console with Topsy and Digitiscan controls; 1 Rank Cintel disc drive accessory; 2 Rank Cintel Mark III accessory frames; 1 Tektronix 632 14" monochrome monitor; 1 Tektronix 529 waveform monitor; 1 CBS Model 1155 synchronizing generator; 1 Telemation TCE 3000 NTSC color encoder; 1 3M 10 input bridging switcher (video); 1 Hewlett-Packard accessory power supply; 1 McCurdy 24 position audio jack field; 1 BUD FR-80-LG equipment rack; 1 Lipsmer-Smith Model CF-200 35/16mm film cleaner. WGBH Educational Foundation, Dave MacCarn, 617-492-2777. 6-87-1t

900 FT. 6 %" RCA TRANSMISSION LINE, w/Marmon flange, 75 OHM, 20 ft. sections, Misc. elbows and hardware. TFU30J CH 48 RCA antenna. Ampex Mark X VTR head, newly refurbished. 412-824-3930, Blake Richert. 6-87-1t

#### WANTED TO BUY

HIGHEST PRICES for 112 Phase Monitors, vacuum capacitors and clean, one kw or greater powered AM and FM Transmitters. All duty and transportation paid. Surplus Equipment Sales, 2 Throncliffe Park Dr., Unit 28, Toronto, Canada M4H 1H2, 416-421-5631. 3-86-tfn

WANTED: WW-II German and Japanese radio equipment. Unused US Navy and Signal Corps radio equipment. ment before 1943. Pre-1923 radio equipment and tubes. August J. Link, Surcom Associates Inc., 305 Wisconsin Ave., Oceanside, CA 92054, (619) 722-6162.

BROADCAST EQUIPMENT WANTED-Immediate Cash Paid for T.V. Transmitter Tubes and Camera Tubes: 6942, 4CX15000A, 6697, 827R, 8807, 8890, 9007, 8874, 8877, XQ1410, XQ2427, many, many others. Brand Electronics, P.O. Box 170, East Rockaway, N.Y. 11518, (516) 599-6434.

WANTED: PREOWNED, VIDEO CAMERAS, RECORDERS, & TBC's, SEG's, Char. Generators, Etc. (No junk please.) Also late model guaranteed equip ment for sale. Southern Tech Services, (305) 979-1939

#### **HELP WANTED**

SALES MANAGER (for East and West Regions) Time Base Corrector manufacturer seeks Sales Managers.
Must have technical background. TBC knowledge is helpful. Base of operation, Western will be in San Jose, Ca. and Eastern will be New York or nearby area.
Please send resume to: HOTRONIC, INC., P.O. Box 26446, San Jose, CA 95159.

HELP WANTED TECHNICAL: Engineer for CBS affiliate FCC first/general license or capability. Strong studio maintenance management and troubleshooting experience. Immediate opening in expanding progressive southwest. Contact Willie (619) 353-9990 or send resume to: 646 Main Street, El Centro, CA 92243.

> Want more information on advertised products? Use the Reader Service Card.

THE CHRISTIAN BROADCASTING NETWORK, INC., a television ministry in Virginia Beach, VA, has an immediate opening for a Satellite Terminal Operator. Candidates should have a general class FCC radiotelephone license, good knowledge of video and audio circuitry and signal parameters. They should understand frequency modulation techniques, overall knowledge of Klystron and TWT transmitters, complete signal flow and capabilities of an earth station. If you are interested in this Christian ministry, send a resume to: The Christian Broadcasting Network, Inc., Box PS, Employment Department, CBN Center, Virginia Beach, VA 23463.

CHIEF ENGINEER: Hollywood video post-production company has an opening for a Chief Engineer. Requirements include a BSEE with a minimum of 8 years video/TV experience, of which at least 3 years were in a managerial capacity with a major video tape post-production company. One-inch VTR facility and systems design, and installation experience a must. Rank experience preferred. For confidential con-sideration, send resume with salary history to: Attention: Personnel, P.O. Box 128, Hollywood, Calif. 90078.



CHIEF ENGINEER: Immediate opening in sunny South Texas. Previous experience as assistant chief or chief engineer is mandatory. Engineering degree preferred. Send resume to Billy Brotherton, Station Manager, KIII-TV, P.O. Box 6669, Corpus Christi, Texas 78411, or call (512) 854-4733, EOE.

ASSISTANT CHIEF ENGINEER - KRIV-TV, Fox Television, is seeking a qualified Assistant Chief Engineer. Must have minimum of five years television broadcast experience. Must have supervisory experience and be familiar with studio equipment, maintenance and UHF transmitter. Must also have good communication and budgeting skills. FCC license or SBE certificate required. Send resume to: KRIV-TV, P.O. Box 22810, Houston, Tx. 77227, Attn: Wendell Wyborny, VP/CE. 6-87-1t

ENGINEERING OPPORTUNITIES - MIDWEST INTER-NATIONAL LTD. Midwest International Ltd. has immediate openings for systems engineers. Midwest International handles all overseas business for Midwest Communications group. Projects include outside broadcasting vehicles, satellite communications systems and turnkey audio/video installations. Applicants should possess strong video systems design and project management skills. Familiarity with international television standards and knowledge of a se-cond language a plus. Relocation to Cincinnati area and world-wide travel required. Salary by negotiation Excellent benefits package. Senior Engineer – 1 position. Manage projects from pre-sales through customer delivery. Responsible for engineering staff and engineering details of projects. Education to P.E. level is desirable. Intermediate Engineer – 2 positions. Responsible for interpretation of customer specifications, materials list preparation, cost management and assistance with project procurement. Send resume and salary range to: The Administrator, Midwest International Ltd., One Sperti Drive, Edgewood, Kentucky 41017. An Equal Opportunity

CHIEF ENGINEER; Major Chicago video production facility expanding operation, seeks top notch Chief Engineer. Candidate should be familiar with Quantel Harry, Paintbox, Encore, GVC 300, Bosch FGS-4000. Duties include supervising technical staff, installation and maintenance. Excellent salary and benefits. Submit resume to Teleproductions, P.O. Box 11624, Chicago, IL 60611. 6-87-1t

FIELD AND BENCH VIDEO TECHNICIANS: Lake Systems Corporation, a leader in the A/V industry, seeks experienced Field and Bench Technicians with minimum 5 years' experience in VTR's, studio cameras, and editing systems. Attractive salary and benefit package. Send resume and salary history to Bob Hemenway, Lake Systems Corp., P.O. Box 65, Newton, MA 02160. An Equal Opportunity Employer

VHF TRANSMITTER MAINTENANCE TECHNICIAN needed by this 15th market independent. We are looking for someone with 3-5 years of dual transmitter cp system maintenance experience. Successful appli-cant must be a self-starting, plant-oriented individual with some custom construction experience. Studio maintenance experience preferred. Send resume to: KCPT-TV, POB 98828, Tacoma, WA 98499, attn: Larry Brandt, Chief Engineer. EOE. 6-87-11

TECHNICAL CREW for new facility, 7 day a week production. Some experience or formal training required. Send resume to MDK Inc., 531 Esplanade, #302, Redondo Beach, CA 90277.

Engineering

#### SENIOR TV **ENGINEER**

Illinois Institute of Technology's instructional television fixed service (ITFS) is growing rapidly. This growth has created a need for a Senior TV Engineer.

Work will involve engineering and technical analysis of standards to assure that all FCC requirements are met; installation of studio classrooms at various sites; studio and transmitter installation and maintenance: technical training of staff; administrative and fiscal responsibility.

Requirements include FCC general license and 3-4 years experience as a Television Engineer, Bachelors Degree preferred.

Attractive salary and benefits, including tuition in an outstanding research university.

Reply by letter of application and resume

OFFICE OF HUMAN RESOURCES ILLINOIS INSTITUTE OF TECHNOLOGY HT CENTER Chicago, IL 60616

Affirmative Action/Equal Opportunity Employer M/F

UNIVERSITY OF FLORIDA AUDIO ENGINEER: Responsible for maintaining and installing audio and audio processing equipment in both the studio and transmitter site. Requires a High School Diploma and at least two years of experience in the maintenance, design or construction of Technical broadcasting equipment. Possession of a General Radio/Telephone icense is highly desirable. Salary range, \$14,073-22,863 commensurate with qualifications. Send complete resume to Central Employment Center, 4th Floor Stadium, University of Florida, Gainesville, Florida 32611 by June 30, 1987. Refer to ID #11828. EQUAL OP-PORTUNITY/AFFIRMATIVE ACTION EMPLOYER.

6-87-11

FULL-TIME MAINTENANCE ENGINEER - studio and transmitter. Should have technical school training. Experience helpful – Strong desire to gain broadcast experience. Send resume to: Station Manager, Drawer D, Hardin, Montana 59034. EOE. 6-87-11

ASSISTANT CHIEF ENGINEER, minimum five years radio maintenance experience, FCC general and SBE certification preferred. EOE. WHBC-P.O. Box 9917. Canton, OH 44711.

DIRECTOR OF ENGINEERING for major university Telecommunications Center. Responsible for design and implementation of all technical facilities and compliance with all applicable FCC rules and regulations. Will supervise Center maintenance, capital expansion, and management of technical personnel and budgets. Minimum requirements: BSEE or related degree plus 7 years of progressive and related technical experience, and 2 years in an administrative capacity. Equivalent combinations of education and experience may substitute for stated qualifications. Experience in satellite systems maintenance and operation desireable. For full consideration resume should be received by July 15, 1987. Send to: Marshall E. Allen, Director, Telecommunications Center, Oklahoma State University, Stillwater, OK 74078-0585. OSU IS AN AFFIRMATIVE ACTION/EQUAL OPPOR-TUNITY EMPLOYER.

WANTED: AGGRESSIVE ENGINEER for AM/FM combo in Cincinnati-Dayton, Ohio market. Must be good trouble-shooter, hard worker, and love radio! Reply to Broadcast Engineering, P.O. Box 12901, Dept. 681, Overland Park, KS 66212.

REGIONAL SALES MANAGERS: Otari is seeking high profile individuals with strategic sales management skills to direct regional sales efforts for our top-line special and professional audio tape recorder products. Mexico, Central & South America: Fluent Spanish and sales management experience will provide the background essential for this assignment. Working closely with representatives, dealers, sound contractors and end users, you'll work all channels to ensure our aggressive sales goals are met. Part of this effort will involve attending dealer/trade shows, preparing detailed call/travel reports, and keeping a close watch on competitive activities such as technical advancements, pricing and sales policies. You will compose marketing plans for the region. Although you will be based in the San Francisco Bay area, travel will be extensive. If you are a self-motivated professional, with 4 years experience marketing to Mexico, Central and South America, and you possess an AA or equivalent, in magnetic recording technology, we'd like to hear from you. North Central Region/Chicago Based. In this senior level assignment, you will represent our MTR-90 Master Multi-Track — which offers the industry's most advanced tape drive system - and stands at the forefront of a comprehensive series of mastering and production recorders. Day-to-day activities involve working closely with independent representatives, dealers, sound contractors, and end users in order to reach and surpass established sales goals. You will need effective communication and presentation skills to make contacts at trade shows. Strong organizational skills are essential for preparing and updating regional marketing plans. If you are a self-motivated professional, with 3 years sales experience within the magnetic tape recording industry, or if you have 1 year sales experience and an AA in magnetic recording technology, we'd like to hear from you. Please send resume with salary history to Personnel, Otari Corporation, 2 Davis Drive, Belmont, CA 94002. (NO PHONE CALLS. PLEASE.) Equal opporutnity Employer

TV BROADCAST TECHNICIAN for aggressive, small market NBC UHF TV station. Must have 2 years experience in TV station systems, camera, video tape machine, and transmitter repair. Will be on call. Quality workmanship a must. EE degree preferred. Send resume with requirements to Chief Engineer, 13 E. Washington Street, Hagerstown, MD 21740. EOE.

6-87-1t

## Advertising sales offices

CHICAGO, ILLINOIS Tom Nilsen Phone: (312) 887-0677 (312) 887-0684

15 Spinning Wheel Rd. Ste. 430 Hinsdale, IL 60521

NEW YORK, NEW YORK

Diane Gottlieb-Klusner Phone: (212) 702-3404 Josh Gordon Phone: (212) 702-3405 866 Third Ave. New York, NY 10022

SANTA MONICA, CALIFORNIA

Herbert A. Schiff Phone (213) 393-9285 Jason Perlman Phone (213) 458-9987 Chris Woodbury Phone (213) 451-8695 Schiff & Associates 501 Santa Monica Blvd., Ste. 504 Santa Monica, CA 90401

LONDON, ENGLAND

Nicholas McGeachin Intertec Publishing Corp. Roseleigh House New Street Deddington Oxford OX5 4SP England Telephone: (0869) 38794 Telefax: (0869) 38040 Telex: 837469 BES G

INTERTEC

□ 1987. All rights reserved

NORWOOD, AUSTRALIA

Hastwell, Williamson, Rouse Pty. Ltd. P.O. Box 419 Norwood 5067, Australia Phone: 332-3322 Telex: AA87113

TOKYO, JAPAN Haruki Hirayama EMS, Inc. Sagami Bldg., 4-2-21, Shinjuku Shinjuku-ku, Tokyo 160, Japan (03) 350-5666

Cable: EMSINCPERIOD Telex: 2322520 EMSINCJ

# Ad index

	Page Number	Reader Service Number	Advertiser Hotline	Page Number	Reader Service Number	Advertiser Hotline
Abekas Video Systems	195	151	415/571-1711	3M	94	800/328-1684
Abekas Video Systems			415/571-1711	M/A-Com Mac Inc		617/272-3100
Acoustic Systems	158	117	512/444-1961	Matthews Studio Equipment127	86	8 18/843-6715
ADM Technology, Inc			313/524-2100	Maxell Corp. of America81		201/641-8600
AEG Corp. Aktiengesellschaft			416/683-8200	McCurdy Radio Industries84	52	416/751-6262
AKG Acoustics, Inc			203/348-2121	MCL, Inc		312/354-4350
Alden Electronics			6 17/366-8851	Micro Control, Inc		8 17/295-0965
Alpha Audio			804/358-3852	Midwest Communications Corp 1		800/543-1584
AMEK Systems and Controls Ltd		134		Mikrolab190		213/306-0120
Amperex Corp. (Klystron Div.)			401/762-3800	Modulation Sciences		800/826-2603
Amper Corp. (AVSD)			800/227-1613	Moseley Associates Inc		806/968-9621
Ampex Corp. (MTD)			415/367-2911	Nautel		902/823-2233
Ampex Corp. (MTD)			415/367-2911	NEC America Inc		800/323-6656
Audio Accessories			603/446-3335	Neve, Inc		203/744-6230
Audio Precision			800/231-7350	North Star Engineering		206/885-4730
Audio-Technica U.S., Inc.			215/443-0330	Nova Systems, Inc		203/677-5252
Audio-Video Engineering Co			516/546-4239	Odetics, Inc		800/243-2001
Barco			408/370-3721	Opamp Labs Inc		213/934-3566
Barcus-Berry Electronics	102		800/233-8346	Orban Associates Inc		800/227-4498
Belar Electronics Laboratory Inc	142	101	215/687-5550	Orban Associates Inc		800/227-4498
Benchmark Media Systems	204	165	315/452-0400	Otari Corp	11	415/592-8311
Beyer Dynamic Inc	150	108	516/935-8000	Paco Electronics68	43	213/747-6540
Boonton Electronics Corp			201/584-1077	Panasonic Broadcast Systems Co	60	201/348-7336
Broadcast Supply West			800/426-8434	Panasonic Broadcast Systems Co 95		201/348-7336
Broadcast Video Systems Ltd			416/764-1584	Panasonic Broadcast Systems Co 91		201/348-7336
BSM Broadcast Systems Inc.			509/448-0697	PCO, Inc		818/700-1233
BTS Broadcast Television Systems .			801/972-8000	Pesa Electronica S.A	155	800/872-7372
C.O.A.R.C			518/672-7202	Philips Test and	454	0041500 0000
Canare Cable, Inc.			818/840-0993	Measuring Instruments	114	201/529-3800
Central Dynamics			800/361-2354	Polaroid Corp		800/225-1618
Centro Corp.			619/560-1578	Potomac Instruments		301/589-2662
Chyron Corp			516/249-3018	Quanta Corp		801/974-0992
Cipher Digital Corp			301/695-0200	QEI202		800/334-9154
Circuit Research Labs, Inc			800/535-7648	Rank Cintel		312/297-7720
Clear-Com Intercom Systems		92	415/861-6666	Richardson Electronics Inc		800/323-1770
Comark	27	16	215/822-0777	ROH	147	800/262-4671
Comrex Corp	62	39	617/443-8811	RTS Systems, Inc	124	818/843-7022
Continental Electronics,				Sachtler (USA)171		516/867-4900
Div. of Varian			214/381-7161	Schmid Telecommunication Zurich126	85	
Crown International			219/294-8000	Schneider Corporation		714/631-7430
Data Security, Inc.			800/225-7554	Schwem Technology		415/935-1226
Datatek, Inc.			201/654-8100	SCIP Electronic Systems		213/454-1889
Datum, Inc.			714/533-6333	Sencore		800/843-3338
Di Tech Inc			516/667-6300	Sharp Electronics Corp		201/529-8731
Dialight Corporation			800/431-1708	Shure Brothers Inc		312/866-2553
Digital Video Systems Div			416/299-6888	Skotel Corp		514/465-8990
Dynair Electronics Inc.			619/263-7711	Solid State Logic		212/315-1111
EEV, Inc.			914/592-6050	Sony Corp. of America (Broadcast) 40-41		201/833-5231
ESV, Inc.			800/423-6411	Sony Corp. of America (Broadcast) 98-99		201/833-5231
For-A Corp. of America			213/402-5391	Sony Mag Tape73	46	
Frezzolini Electronics Inc			201/427-1160	Sony Mag Tape145	105	
Fujinon Inc			914/472-9800	Sony Video Products	15	
Gendra International Inc			305/372-8845	Sound Technology	-	408/378-6540
Genter Engineering Co., Inc	56	35	408/926-3400	Spectrum Communications		215/631-1710
Genter Engineering Co., Inc			408/926-3400	Standard Tape Laboratory, Inc 203	163	415/786-3546
Graham-Patten Systems Inc			800/547-2489	Stantron/Unit of Zero Corp124	170, 171	800/821-0019
Grass Valley Group, Inc.			916/273-8421	Studer Revox America Inc34-35		615/254-5651
Grass Valley Group, Inc.			916/273-8421	Surcom Associates Inc		619/722-6162
Grass Valley Group, Inc.			916/273-8421	Switchcraft Inc	107	312/792-2700
Grass Valley Group, Inc.			916/273-8421	TASCAM Div. Teac Corp. of		
Grass Valley Group, Inc.			916/273-8421	America		213/726-0303
Gray Engineering Laboratories			912/883-2121	Tech Labs, Inc		201/944-2221
H.M. Dyer Electronics, Inc.			800/442-7747	Tektronix Inc		800/452-1877
Harris Corp			800/442-7747	Telcom Research		416/681-2450
HM Electronics			619/578-8300	Telex Communications, Inc		612/887-5550
Hotronic, Inc.			408/292-1176	Telex Communications, Inc		612/887-5550
Howe Audio			800/525-7520	TFT, Inc		408/727-7272
IGM Communications			405/232-5808	Thermodyne International Ltd		213/603-1976
Ikegami Electronics Inc			201/368-9171	Thomson-CSF/DTE97	64	
Ikegami Electronics Inc.			201/368-9171	Thomson-CSF/LGT	133	
ISS International Satellite Systems			800/227-6288	Total Spectrum Manufacturing, Inc 57		914/358-8820
Intergroup Video Systems Inc			800/874-7590	Townsend Broadcast Systems 200		512/836-6011
JamPro Antennas Inc			916/383-1177	Utah Scientific Inc		800/453-8782
JBL Professional		121	818/893-8411	Utah Scientific Inc	19	800/453-8782
Jem Fab Group			516/867-8510	Videotek, Inc		602/997-7523
11/0 0			800/582-5825	Vinten Equipment Inc	159	516/273-9750
JVC Company of America			047/044 0004	Ward-Beck Systems Ltd BC		416/438-6550
Lake The Systems Company		9				
Lake The Systems Company Leader Instruments Corp	5	5,6	800/645-5104	Western Electronics Products Co 181	136	714/492-4677
Lake The Systems Company		5, 6			136	

# YOU NAME T.





# With the Model 9001 you can create up to 80 alpha numeric labels for simplified studio operation.

When it comes to using a routing switcher matrix, most engineers agree that names make more sense than numbers. But 16 labels just may not be enough to describe the various departments and types of equipment found inside today's broadcast facility. That's why the Di-Tech Model 9001 Serial Controller permits as

many as 80 user-

defined names to

be in use simultaneously!

Complementing this flexible naming system is a powerful set of configuration "tools" to make the best possible use of each and every control panel. All

major operating modes can be accessed by a single keystroke. Crisp, color screen

displays provide key status information in an easy-to-understand manner. Among the many other features of the Model 9001 are switcher diagnostic routines, 4 level control, salvo operation, and one of

the most important... the 5 year warranty... backed by the Di-Tech name.

For more information

and a demonstration, call or write us today.

# MODEL 9001 COLOR CRT SYSTEM CONTROLLER



48 Jefryn Boulevard, Deer Park, New York 11729 Telephone (516) 667-6300, Telex No. 971806

# For the engineer who has everything...

We present the Ward-Beck family of DAs that offers even more!

Engineered to provide flawless performance with complete operational flexibility, the units may be arranged in numerous combinations within the MF-6B 3½" standard rack mounting frame. Each module is individually self-powered, with a choice of either actively balanced transformerless circuitry or a fully balanced transformer design, and features front panel LED level and status indicators. Fully enclosed metal construction, utilizing a unique combination of custom extrusions, provides maximum RF immunity. Remote sensitivity is also available.

The M600 Series...created for systems focussing on the future!

