



INTRODUCING THE NEW

SYSTEM5

100 MHz BANDWIDTH ROUTING SWITCHER

SYSTEM 5 takes the guesswork out of selecting a routing switcher ... for any size facility. Its ultra wide 100MHz video bandwidth gives you the confidence required to plan for future signal formats and is essential today for RGB graphics, HDTV and component video.

And SYSTEM 5's sixteen levels, virtual matrix mapping, and "honest" expansion capability to 1024 x 1024 eliminate your anxieties when buying today for tomorrow's challenges.

Its packaging density offers the most crosspoints per rack unit. For routine maintenance, standard multiple sourced components protect you from unnecessary delays and costs.

SYSTEM 5's controller uses proven designs, is built to exacting specifications with total redundancy for high reliability. It is most flexible ...on-line matrix reconfiguration and diagnostics, RS232/422 ports, internal audio summing and stereo channel reversal, reverse audio path management and a wide range of 8-character down-loadable control panels give you complete command. (It can be retrofitted to over 1000 of our installed Series H and 40x matrices).

When it comes to predicting future industry changes, our crystal ball isn't any better than yours, but you can rely on our experience gained from thousands of operating systems...from simple 15x1s to an Olympic communications complex.

Take the guesswork out of your planning. Call now for details and a demo disc for your PC.

Pesa America Inc., 2102 West Ferry Way, Huntsville, AL 35801 205-880-0795 | FAX 205-881-4828 West: Burbank, CA 800-323-7372 | East: New York City 800-328-1008

A SWITCH INTO THE FUTURE















the **SOURCE**

The DP5-270 Time Base Corrector...
The Last Word in Time Base Correction.



Well Actually, Here's the Last Word . . . \$2,995.

THE DPS-270 Time Base Corrector. True S-VHS Y/C component processing – at a more than affordable price. The DPS-270 offers S-VHS Y/C and NTSC composite inputs and outputs, as well as a 5.5 MHz bandwidth. This makes the DPS-270 compatible with any $34^{\prime\prime}$ VTR that accepts external sync and subcarrier. And the unit also provides Y/C to NTSC encoding and NTSC to Y/C decoding.

A Quasi-infinite window shuttling circuit gives you a stable picture during tape shuttle and horizontal and vertical Y/C delay controls compensate for the Y/C offset inherent in some S-VHS recorders.

The DPS-270 also offers many available and affordable interface options. Like automatic field correction, chrominance noise reduction and remote control.

So for those of you as concerned about value as you are about quality, remember...one last word...\$2,995. As always backed by Midwest.

For more technical and sales information contact your nearest Midwest office.




From Midwest Communications – Exclusive U.S. Distributor.



Four Tesseneer Drive Highland Heights, KY 41076 (606) 781-2200

Circle (3) on Reply Card

BROADCA







Page 49



Page 80

BROADCAST MANAGEMENT FOR THE '90S

Today's successful technical manager must wear many hats. It's no longer enough to be able to fix equipment. You must also be able to lead your facility toward more efficient operation and higher profits through modern technology. Those who succeed in this task will be highly rewarded, as our salary survey shows. Yesterday's engineering skills required screwdrivers, soldering irons and pliers. Today, the primary tools of the successful technical manager include the computer, sophisticated engineering and management software and a desire to lead the station or post facility to higher performance (and profit) levels.

DEPARTMENTS

- 4 News
- 6 Editorial
- 8 FCC Update
- 10 Strictly TV
- 12 re: Radio
- 14 SBE Update
- 16 Circuits
- 18 Troubleshooting
- 20 Management for Engineers
- 102 People
- 104 New Products
- 113 Business

FEATURES:

26 The 1990 Salary Survey: Dividing the Pie

By Brad Dick, editor

Although good news is in short supply, opportunity awaits engineers with the right skills.

49 The Broadcast Engineer and Changing Technology

By Brad Dick, editor

Engineers need new skills to survive in the shark-infested waters of broadcast engineering in the '90s.

64 Developing an Engineering Budget

By Ronald F. Balonis, WILK-AM

Building a technical budget is a valuable process for engineers.

OTHER FEATURES:

80 FM Subcarriers in the 1990s.

By John Kean, Moffet, Larson and Johnson

Subcarriers are still a viable source of additional FM-station revenue.

92 Bringing in the Feeds

By Peter Hammar, Hammar Communications Mobile units cover the 1990 Goodwill Games.

ON THE COVER

As the successful engineers adapt to new challenges, so to must the tools used to perform the job. The computer and "business smarts" are now of critical importance to any engineer who wants to be a successful technical manager. (Cover credit, Stephanie Chiles, BE graphic designer.)



The first professional dockable camera with broadcast features. The new Z-one.

Hitachi's new Z-one is the first professional 400,000 pixel IT CCD camera to offer broadcast camera performance—with 750 line resolution and 60 dB S/N. And with many super-smart features, the Z-one is easier to use, and more versatile, than any other camera in its class.

With computer-controlled Realtime Auto White, the Z-one makes continuous adjustments as color temperatures change. An electronic variable speed shutter ensures that even fast action is captured with perfect clarity.

Our unique adjustable shoulder mount maintains a comfortable

balance with large lenses and dockable recorders. The high resolution 1.5" viewfinder displays the camera's operating status and diagnostics on the screen. It's also equipped with a flip-up eyepiece. A 5" studio VF and a variety of EFP system options are available.

Learn more about the new Z-one. Contact the Hitachi Denshi America regional office nearest you.



NEW YORK 516-921-7200 • ATLANTA 404-451-9453 CHICAGO 708-250-8050 • DALLAS 214-233-7623 LOS ANGELES 213-328-6116 • CANADA 416-299-5900

By Dawn Hightower. senior associate editor

CDRB opens participation to broadcast industry

The Committee for Digital Radio Broadcasting (CDRB) voted to formalize its structure and to open participation to the entire broadcast industry. The committee also will investigate the future viability of radio broadcasting in the United States and explore the development of a digital radio broadcast system.

The CDRB was formed last April on an ad hoc basis. Its goal is to provide the listening public with radio broadcasts that have a sound quality comparable to compact discs in a cost-effective manner.

The committee heard an evaluation of digital audio compression techniques by the International Standards Organization (ISO) and other technical aspects of digital radio broadcasts. Also, there was a discussion of digital radio applications pending at the FCC, the WARC advisory committee process on spectrum allocation, the Canadian demonstrations of the Eureka DAB system, and the FCC Notice of Inquiry on digital audio.

Broadcasters invite proposals for TV ghost-canceling systems

The National Association of Broadcasters (NAB) is inviting interested parties to submit proposals for TV ghost-canceling systems to be evaluated by participating broadcasters in a standards-setting process.

In late June, NAB's TV board of directors announced its support for a "voluntary, single standard" for new technology that would remove ghosts from consumer

TV reception. NAB said the standardssetting group will field test all systems available for such testing, and then recommend a ghost-canceling training signal as a voluntary NAB standard for TV broadcasting. Deadline for all proposals is the end of this month.

To implement ghost-canceling in overthe-air TV reception, changes are required in transmission and reception equipment. Ghost-canceling systems work using a specialized training signal that is embedded in broadcast transmission. This signal is later analyzed and processed at the receiving end to reduce the effects of multipath.

In its Request For Proposal (RFP), NAB stressed that only a ghost-canceling training signal for transmission needs to be standardized. Receiver manufacturers then could choose to process the signal in any desired way, designing a final product that would balance costs with consumer needs. Although the standards that NAB is seeking to set will be voted on by

Continued on page 116

BROADCAS

Brad Dick, Editor Carl Bentz, Editor of Special Projects Rick Lehtinen, Technical Editor Skip Pizzi, Technical Editor Tom Cook, Senior Managing Editor Dawn Hightower, Senior Associate Editor Tim McNary, Associate Editor Stefanie Cudnik, Editorial Assistant Pat Blanton, Directory Editor

Stephanie Chiles, Graphic Designer

EDITORIAL CONSULTANTS

Fred Ampel, Audio Nils Conrad Persson, Electronics Ned Soseman, Video Michael Heiss, Consulting Editor

Cameron Bishop, Group Vice President Duane Hefner, Group Publisher Jerry Whitaker, Associate Publisher Tom Brick, Marketing Director Evelyn Hornaday, Promotions Manager Jon Newman, Promotions Coordinator Dee Unger, Advertising Business Manager Mary Birnbaum, Advertising Production Supervisor Sally Nickoley, Advertising Coordinator

ADMINISTRATION

R.J. Hancock, President Chuck Rash, Corporate Circulation Director Sandra Stewart, Circulation Director Doug Wilding, Circulation Manager Customer Service: 913-541-6633 Kevin Callahan, Creative Director

Editorial and advertising correspondence should be addressed to: P.O. Box 12901, Overland Park, KS 66212-9981 (a suburb of Kansas City, MO); (913) 888-4664. Telex: 42-4156 Interior OLPK. Circulation correspondence should be sent to the above address, under P.O. Box 12937. RAPIDFAX: (913) 541-6697.

TECHNICAL CONSULTANTS

Eric Neil Angevine, Broadcast Acoustics John H. Battison, Antennas/Radiation Dennis Ciapura, Radio Technology Dane E. Ericksen, Systems Design Howard T. Head, European Correspondent Wallace Johnson, FCC/Bdct. Engineering John Kean, Subcarrier Technology Donald L. Markley, Transmission Facilities Harry C. Martin, Legal Robert J. Nissen, Studio/Communications Hugh R. Paul, International Engineering Art Schneider, A.C.E., Post-production
Elmer Smalling III, Cable/Satellite Systems Vincent Wasilewski, Communcations Law

MEMBER ORGANIZATIONS SUSTAINING MEMBERS OF:

- Acoustical Society of America
- · Society of Broadcast Engineers
- · Society of Motion Picture and TV Engineers

Association of Business Publishers

Member, **Business Publications** Audit of Circulation

BROADCAST ENGINEERING is edited for corporate management, engineers/technicians and other station management personnel at commercial and educational radio and TV stations, teleproduction studios, recording studios, CATV and CCTV facilities and government agencies. Qualified persons include consulting engineers and dealer/distributors of broadcast equipment.

BROADCAST ENGINEERING (ISSN 0007-1794) is published monthly (except in the fall, when two issues are published) and mailed free to qualified persons within the United States and Canada in occupations described here by Intertee Publishing Corporation, 9221 Quivira Road, Overland Park, KS 66215. Second-class postage paid at Shawnee Mission, KS, and additional mailing offices. POSTMASTER: Send address changes to Broadcast Engineering, P.O. Box 12960, Overland Park, KS 66212.

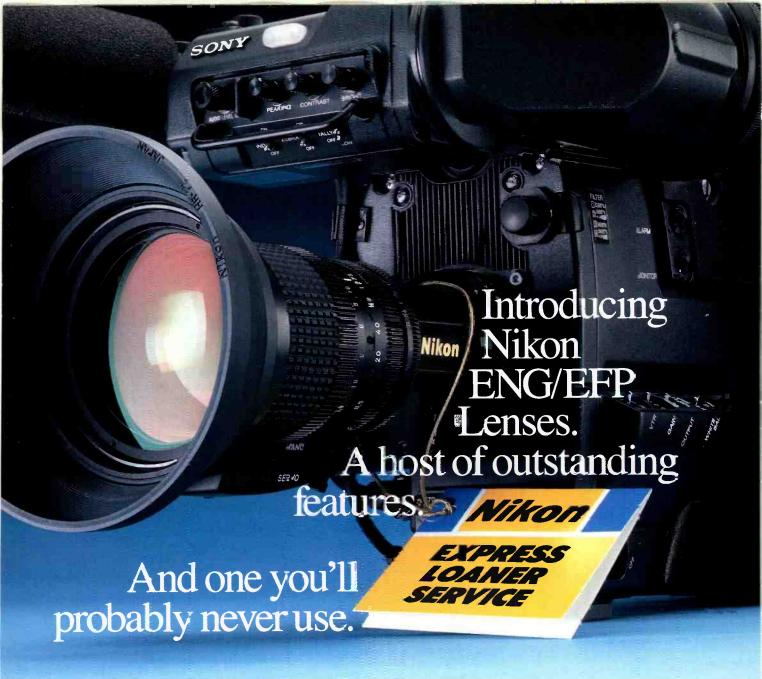
SUBSCRIPTIONS: Broadcast Engineering is mailed free to qualified persons in occupations described above. Others may subscribe at the following rates: United States, one year, \$50; all other countries (surface mail), one year, \$60. Rates include postage. Foreign air mail and Canadian First Class options are available at the annual subscription rate of \$115. Single copy price \$4.50, except for the Annual Equipment Reference Manual back issues \$20. Adjustments necessitated by subscription termination at single copy rate. Allow six to eight weeks delivery for change of address or new subscription.

Photocopy rights: Permission to photocopy for internal or personal use is granted by Intertec Publishing Corporation for libraries and others registered with Copyright Clearance Center (CCC), provided the base fee of \$2.00 per copy of article is paid directly to CCC, 21 Congress St., Salem, MA 01970. Special request should be addressed to Cameron Bishop, group vice president. ISSN 0007-1794 \$2.00 + \$0.00.

©1990 by Intertec Publishing. All rights reserved.

Advertising offices listed on page 118.





Selecting an ENG/EFP lens for your ¾" CCD camera is a creative decision. It should be lightweight, responsive and zoom smooth as silk at any speed. Its design should utilize Extra-low Dispersion Glass to minimize chromatic aberration. It should include an anti-reflection coating for improved spectrum transmission ratio. And it should have an advanced design that improves corner resolution and produces a high, flat MTF curve. In short, it should be a Nikon.

But selecting an ENG/EFP lens is also a business decision. And on that score we provide something almost as compelling as Nikon quality – our unique Express Loaner Service. Simply register the Warranty, then in the unlikely event your lens needs service we'll get you a loaner lens overnight. All your investment in equipment and crews is more secure than ever before.

A service like this is remarkable in itself. But not quite as remarkable as our lenses.

As with all Nikon products, our new ENG/EFP lenses have all our renowned quality, tradition and technology built right in. Our growing line is also fully accessorized, including adapters that allow the use of your entire arsenal of Nikkor 35mm SLR camera lenses for special effects.

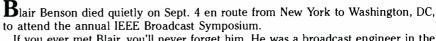
To find out more, call or write for our complete brochure: Nikon Electronic Imaging, Dept. D1, 101 Cleveland Avenue, Bayshore, NY 11706, (516) 222-0200 Ext. 324. Or call 1-800-NIKON-US (645-6687) for the dealer nearest you.

NIKON. ELECTRONIC IMAGING

Circle (5) on Reply Card

Editorial

Farewell to a friend



If you ever met Blair, you'll never forget him. He was a broadcast engineer in the classic sense, a by-the-book man who never settled for anything but the best from colleagues and equipment under his charge. He was stubborn and had an opinion on almost every technical topic. You always knew where you stood with Blair. He never had time for office politics.

Even if you never had a chance to meet Blair Benson, you probably know of his

work. In 1956, Blair, who was then working for CBS, played a key role in bringing the videotape recorder into existence. He was known by Ampex veterans as the guy from the network who was never satisfied with their off-tape VTR pictures. He pushed Charlie Ginsburg's crew for the last line of resolution, and the last decibel of signal-to-noise. The VTR wasn't good enough until Benson said it was good enough.

Blair accomplished a great deal during his career, which spanned nearly 50 years. Highlights include:

- Emmy Award for Best Engineering, 1954, (shared with Charles Ginsburg) for the development of videotape recording.
- Key technical positions at CBS spanning a 25-year period. He joined CBS in 1948 as a senior project engineer for the network's first broadcast center at Grand Central Station. In 1961, as manager of audio and video systems for CBS, Blair was instrumental in the design of the CBS Broadcast Center on West 57th Street, which is still in use today.
- Fellow of the SMPTE and served on the JCIC/SMPTE ad hoc committee for color TV standards.
- Instrumental in the development of the VIR signal.
- Director of A/V engineering, Goldmark Communications.
- Vice president of engineering, Video Corporation of America. Book credits include:
- 1. Editor: Television Engineering Handbook (McGraw-Hill).
- 2. Editor: Audio Engineering Handbook (McGraw-Hill).
- 3. Co-author: Television and Audio Handbook for Engineers and Technicians (McGraw-Hill).
- 4. Co-author: Advanced Television for the 1990s (McGraw-Hill).

Blair was one of a disappearing breed of pioneers in the broadcast industry. He and his contemporaries lay the groundwork for the business that we enjoy today. The problems facing broadcasters in the early days were different from the ones faced today. It was challenging enough to get television to work at all, let alone to work out the finer details of cost-vs.-performance assessments.

In Blair's day, broadcast engineering required you to be a pragmatic problem solver with the imagination to accomplish the needed task with the materials at hand. This type of engineer is rapidly disappearing from the field.

The business of broadcast engineering has shifted from hands-on equipment people to "systems planners" who are more comfortable with a board room discussion of return on investment than the nitty-gritty details of what makes a piece of equipment tick. One type of engineer is no better than the other. The change is a reflection of the times. However, we must remember that people like Blair Benson made it possible for the technical managers of today to focus on climbing the corporate ladder.

We at *Broadcast Engineering* are saddened by Blair's death. He was a consultant to the magazine for as long as anybody can remember. He authored numerous articles over the years, and provided valuable advice on developing trends in the business. If any of us can accomplish in a lifetime one-fourth of what K. Blair Benson did, we should consider our professional lives a success.

Blair left behind Dolly, his wife of 46 years, four children and four grandchildren. Blair was a pioneer broadcast engineer who loved his work and his family. He was also a friend. The broadcast industry will miss Blair, but it will not forget him.

Jerry Whitaker, associate publisher

The Orban Family of Broadcast Products

OPTIMOD-FM



8100A1 OPTIMOD-FM Audio Processor: The dominant choice for highest quality FM audio processing, on all continents.



XT2 Six Band Limiter: Accessory to OPTIMOD-FM. Adds more competitive loudness, punch, and brightness.



222A Stereo Spatial Enhancer: Gives your station the competitive *leading edge* sound by naturally magnifying the stereo image.

OPTIMOD-AM/HF



9100B OPTIMOD-AM Audio Processor: Achieves extraordinarily natural audio quality on both voice and music, with loudness, intelligibility, remarkable source-to-source consistency, and FM-like brightness.

Mono or stereo.



9105A OPTIMOD-HF Shortwave Audio Processor: Louder than OPTIMOD-AM; punches through noise, fading, and interference with outstanding intelligibility.

OPTIMOD-TV



8182A OPTIMOD-TV Audio Processor: For both stereo and mono television; works with all stereo systems (BTSC, NICAM, dual-carrier, EIAJ). Controls levels from any source artfully and automatically, without audible processing artifacts. Effectively controls loudness of commercials.

BTSC TV Stereo (for NTSC countries): BTSC TV Stereo, Second Audio Program (SAP) and Professional Channel (PRO) Generators. Meets the highest specifications.

AND OUR NEW TRANSMISSION LIMITER



4000A Transmission Limiter: We aimed for undetectable peak limiting... And we reached our goal. The sound is so transparent that you can't hear it work.

Orban OPTIMOD products are used by tens of thousands of broadcast stations all around the world, by local broadcasters and the world's most influential national broadcast organizations. Orban products are known for their high standard of construction and reliability. We're proud of our products and stand behind them with technical support from broadcast engineers who understand your needs.

Orban, a division of AKG Acoustics, Inc. 1525 Alvarado Street, San Leandro, CA 94577 USA Tel 415/351-3500 Fax 415/351-0500



Circle (6) on Reply Card

FCC update

FCC studies digital audio radio service

By Harry C. Martin

The FCC is seeking public comments on how to develop and implement a new digital audio radio service. The new service would use digital modulation techniques to provide compact disc-quality audio. The most important issues to be decided concern the impact digital radio would have on existing audio broadcast service, how to accommodate the spectrum needs of digital audio, and what regulatory structure should be used to ensure that the public benefits of digital audio are most efficiently realized.

Impact on existing service

In considering the impact on existing radio services, the FCC notes that the United States presently has a strong, competitive radio broadcast service with more than 10,000 commercial and non-commercial stations providing service.

Among the regulatory alternatives being considered is whether existing terrestrial audio broadcasters would be provided with a transition in the process of selecting digital audio service providers.

Spectrum use

The FCC is also seeking comment on the amount of spectrum required for such a service, the potential frequency bands where such services could be accommodated, and the impact that digital radio allocations may have on the availability of spectrum for other services. Other issues to be decided are whether provision should be made for satellite and terrestrial operations within the same frequency band or in separate bands, and, if digital audio is provided on a terrestrial basis, how many digital radio channels should be provided in various markets.

Regulatory issues that must be considered include whether digital radio services should be permitted on a subscription or free-of-charge basis, and whether broadcast ownership restrictions should apply to digital radio services.

Pending applications

The FCC presently has three pending requests for authorizations to provide digital audio broadcasting services. Under one

Martin is a partner with the legal firm of Reddy, Begley & Martin, Washington, DC.



of these proposals, existing AM and FM broadcasters and others seeking to provide nationwide programming to subscription customers would be permitted to purchase transponder capacity to provide service in the 1,470MHz-1,530MHz band.

Sixty-six channels of satellite service could be provided. This first system would also include a terrestrial component under which frequencies in the 1,460MHz-1,470MHz band would be made available to existing AM and FM broadcasters for the provision of 34 channels of local radio service.

FCC reports to Congress on cable TV

The FCC has submitted a report to Congress on the state of the cable TV industry.

The 1984 Cable Act prevented local governments in most communities from regulating cable rates and services. The legislation was intended to foster the growth of the cable industry and thereby increase the diversity of video programming nationwide. The goal of the FCC's current report is to provide Congress with information on how the cable TV industry has developed in the absence of local regulation.

Some of the commission's most important findings include:

- The cable industry has developed specialized programming services, such as ESPN, CNN, MTV and BET that are usually not duplicated by local broadcasting stations. Competition from alternative multichannel providers, such as second competitive cable systems, wireless cable, SMATV and CBS, is limited at present.
- After sharp rate increases in the year after rate deregulation, average basic rate increases have moderated to the point where they are about equal the rate of general inflation.
- Horizontal concentration and vertical integration in the cable industry have increased significantly since 1984, giving MSOs the ability to deny alternative multichannel video providers access to cable programming in certain instances. Also, MSOs have developed sufficient intermarket power to impose conditions on or to deny access to cable communities by var-

ious program services.

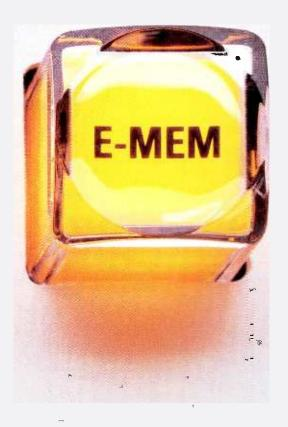
- The current compulsory copyright licensing scheme creates an imbalance in the relationship between the broadcasting and cable industries because it unfairly subsidizes cable operators.
- Cable operators' incentives to deny carriage or to provide disadvantageous carriage positions to local broadcast signals creates a market disadvantage that affects commercial broadcasters' ability to compete against cable operators for advertising revenue.
- Redefining the "effective competition" standard so that it might cause the imposition of widespread and extensive rate regulation on the cable industry could unnecessarily undermine the growth in cable services.

In light of the commission's findings, some of the more important recommendations made to Congress follow:

- To encourage more competition in the local video marketplace, Congress should set standards that would prevent local franchising authorities from creating unreasonable barriers against the entry of potential competing franchisees and other multichannel video providers.
- Congress should adopt a must-carry regime to safeguard local broadcast stations as long as the compulsory copyright license for local broadcast programming exists. In the absence of must-carry, Congress should repeal the cable compulsory license so local broadcast stations can bargain for compensation for retransmission of their programming.
- Congress should restrict changes in the channel positions of local broadcast stations and require that adequate notice of any repositioning be provided.
- Congress should promote the emergence of alternative multichannel video distributors by prohibiting any programming service in which a multichannel provider holds a financial interest from unreasonably refusing to deal with any competing multichannel provider.
- Congress should strengthen the authority of local franchising authorities to force reasonable and effective customer service standards.

1:(:-))))]

Innovation.



For ideas that reshape the television industry, nobody supports you like GVG.®



Strictly TV

A case for refinement

By Rick Lehtinen, technical editor

Broadcasting was once a glamorous industry. There was plenty of money to spend on elaborate production tools. Having "the latest and greatest" meant more than saving a few dollars here and there. However, changing times have reshaped the economics of broadcasting. Broadcasters now want to be "lean and tough." They want to use fewer tools, and use the ones available to their utmost capacity.

Broadcast equipment manufacturers, by necessity, have followed a similar path. Today's equipment is cleaner, simpler, and more reliable than that offered a few years ago. If it isn't, stations won't buy it.

Consider the automated spot playback machine. It was once a sprawling walrus of a device, built of thick steel plate with gadgets of every kind, from pneumatics to optics, inside of it. To make it run required enormous amounts of electricity, plus vacuum, compressed air and a lot of engineering attention.

In comparison, today's automatic library systems are tame. Modern analog systems not only do more than their predecessors, they do it better and they cost less. Today's digital versions also do more, and they cost about the same as their forerunners, considering inflation.

Less is more


Simplicity is one of the attractions of the new systems. It is only logical that they don't fail as often because there is less to break.

Consider the case of two simple structures built out of steel conduit with flattened ends. (See Figure 1.) Although the rectangle uses more steel and should be stronger, it can deform and disable the system. Unnecessary complexity has added a failure mode. The triangle is not only a simpler system than the rectangle, it is also stronger. The triangle can only fail if one of the conduits fails. It can be the same with equipment.

Don't skimp on parts

Designer's often attempt to cut complexity by reducing component counts. Leav-

Acknowledgment: The author wishes to thank Tom Meyer, vice president of engineering, Dynair, San Diego



ing out a few components, such as temperature compensation circuitry, may increase the chance of circuit failure. Also, this doesn't save a significant amount of money. One-quarter-watt resistors don't cost much more in lots of 100 than they do in lots of 1,000.

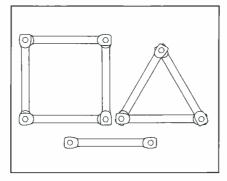


Figure 1. Two simple structures show the importance of refinement in design. Although the rectangle has more steel, it is not stronger. In fact, it is more likely to fail, because the structure may deform.

Manufacturers will achieve greater savings by re-evaluating the way that they package their equipment. For years, manufacturers have operated sheet metal shops to build chassis. As finances have tightened, some manufacturers have eliminated their chassis work to save money.

There may be a better solution. For years, the computer industry has used a "shopping basket" chassis. This is constructed out of pieces of stiff wire, cut to size and welded into shape. It is lighter, stronger and less expensive than sheet metal. If you design carefully, some of the wires can double as edge-guides for the printed circuit boards. The pennies saved by eliminating a resistor or decoupling capacitor are nothing compared to the dollars saved by eliminating the chassis. However, in spite of almost two decades of success with this technology in the computer industry, few broadcast equipment designers have adopted it.

Operator controls offer even more savings. Many routing switchers use pushbuttons that resemble those on a touchtone phone or a switcher. These are costly and difficult to replace. Why not use premanufactured elastomeric switches that install in a fraction of the time taken by push-buttons? A pad of 16 switches typically costs less than a single pushbutton.

Premanufactured power supplies are also economical. Some TV equipment has several jumpers used to select the correct line voltage and frequency for the power transformer. The computer and home entertainment industries don't have time for this. Instead, they use universal supplies that will operate from most of the world's power mains. Any surcharge for this type of supply is compensated for by reduced overhead and inventory. However, this type of supply is usually cheaper from the start.

More refinement

Other potential areas for savings include:

- Use computers as platforms. Manufacturers should squeeze a product onto a computer PC card if they are able to do so. The computer's power supply can power the card and the computer can form the control panel. A typical PC clone costs less than most routing switcher control panels.
- Use microprocessors. Once a significant part of the product becomes software, it's economical to produce upgrades because there is nothing more to build. The card only needs to be manufactured once.
- · Use more plastics. Modern plastic cases yield ergonomic operator interfaces at greatly reduced cost. One broadcast manufacturer replaced \$80 worth of metal with \$2.50 worth of plastic and improved its panel in the process.
- · Standardization between manufacturers. DA cards made by different manufacturers can fit into the same racks and be plug-compatible, as is the case with similar devices in the computer world. This would simplify the station engineer's job. It would also increase sales, because the purchase of individual cards would become separate from the purchase of rack trays and power supplies.

DURA TRAK 90°

Forget it.

Once you install a Dura Trak 90 cart machine, you can forget it. Our engineers have made these new BE cart machines the simplest, most reliable and best-performing decks in their class.

First, they built wide frequency response, low wow and flutter and high S/N into both record/ playback and playback Dura Trak 90s. With their accurate cart guidance systems, Phase Lok V head blocks and rugged direct drive motors, Dura Trak 90s deliver the clean audio performance your listeners demand.

Next, they made Durc Trak
90s simple to operate and
virtually builet-proof: After al,
talent uses your cartridge
machines, not just technicians.
Cart-not-cued and Cart-previously-played lockouts are
designed to eliminate mistakes on air. Fast Forward
and three tone acue sensing
aire standard, too.

Above all, they engineered D_ra Trak 90s for outstanding durability, because radio never stops. The ultra-rugged mechanical design is derived from the most advanced cart machine ever made: our

Phase Trak 90°. It includes a 1/2" thick aluminum deck plate, gold-to-gold contacts, a solid cast front panel, a toroidal power transformer, and a cool running low voltage solenoic.

Simple operation, exceptional reliability, superior cudio quality, affordable price: Dura Trak 90 has them all. So you really will be able to forget It: Just remember to get in touch with your Broadcast Electronics distributor or call Bob Arnold at (217) 224-9000.



4100 North 24th Street • P.O. Box 3606 • Quincy, IL 62305 Tel: (217) 224-9600 • Fax: (217) 224-9607 • Tix: 250142 Circle (8) on Reply Card





re: Radio

Tubes and modulation

By John Battison, P.E.

During my travels, I have encountered a surprisingly large number of engineers who grew up with transistors and who have little knowledge or understanding of

Because of the intense interest now being taken in amplitude modulation in relation to NRSC, I thought some discussion of modulation principles as well as RF power amplifier and modulating tubes might be interesting.


Modulation and bandwidth

The AM broadcast signal consists of a carrier and upper and lower sidebands. These sidebands are composed of the carrier frequency plus and minus the modulating frequency. For example, in the case of a 560kHz carrier with 2,000Hz modulation, we can expect to find sidebands at 558kHz and 562kHz. This should be all, except for the carrier. If there are no other frequencies present in the modulator, our expectations will be met. However, any hum or overtones present in our modulating signal will produce their own sidebands. If a non-linear condition exists during this modulation process, we can expect to find intermodulation products from the beating of the various modulating signals. The maximum bandwidth transmitted is twice that of the highest modulating frequency.

The maximum bandwidth produced by all these modulation effects can extend far beyond the FCC's old bandwidth limits. One of the purposes of the new NRSC filter is to cut these off, which is another benefit of the new rules.

Most program directors insist that their stations have the loudest signal in the market. This usually means running the modulation at +125% and -99.9%. The commission frowns heavily on 100% negative modulation.

With 100% modulation, the amplitude of each sideband is half that of the unmodulated carrier. This value applies to voltage, current or field intensity. Because



power is proportional to the square of the amplitude, each sideband contains power that is one-quarter the power of the unmodulated carrier.

The energy at the carrier frequency is not changed by modulation, but the total power radiated at 100% modulation consisting of the carrier plus the sidebands is 1.5 times the power of the unmodulated carrier. Antenna current (rms) will increase by the square root of 1.5 (or by a factor of 1.225) with 100% modulation.

At the peak of 100% modulation, the RF current and voltage are twice that of the unmodulated carrier. Therefore, the instantaneous power developed is four times that required by the carrier. So your 30year-old, 500W transmitter is now being required to hit 2,000W on 100% modulation peaks. Is it any wonder that the waveform flattens, and you get carrier shift and other distortion when it is cranked up to +125%?

For one thing, the power supply was never designed to meet the demands of a consistently high modulation level of 100%, let alone 125%. At 125% modulation, the instantaneous power developed is 1.275 times that of the unmodulated carrier. Even if the rectifier tubes could supply the sudden demand, the filtering circuits in the power supply often have difficulty in meeting the call for power. Some engineers have overcome this problem by building new power supplies designed to handle these high power demands. Such a power supply for the final stage is not expensive for lower-power stations, and it can be a good way to keep an old transmitter productive.

Modulation techniques

Today, most transmitters use plate modulation, or a modification of it. Some use combinations of suppressor or control grid and plate modulation with a modulation transformer. One of the earliest modulating methods was to insert a carbon microphone in the RF circuit and allow its resistance to modulate the carrier's amplitude.

Basically, the audio voltage is inserted into the plate supply of the RF power tube. It drives the voltage down to zero and up to twice the unmodulated value with

100% modulation. In order to maintain efficiency, the stage needs to be kept in a saturated Class C condition at all times. To do this, negative bias of approximately four times the plate cutoff for zero modulation is required. Thus, when the plate voltage doubles at modulation peaks, bias is still approximately twice cutoff.

Modulation power requirements

It is sometimes hard to appreciate just how much power is required for Class C amplifier operation. Let's assume a DC input of 2,000V at 500mA (i.e. 1kW). According to Ohm's law the load impedance is $4,000\Omega$ (2,000/0.5). This DC is passed through the modulation transformer. We need 100% modulation, so we add 2,000 peak volts of audio.

The rms value of the audio is $0.707 \times$ 2,000, or 1,414V. The RF amplifier plate impedance of $4,000\Omega$ has this voltage impressed upon it. Using Ohm's law again, we find from E^2/R that $(1,414)^2/4,000$ equals 500W of audio. It is important to notice that this is half the tube's DC plate voltage.

With 100% modulation we have 1.5kW rms into the RF output tube. However, remember that the plate voltmeter and ammeter are averaging meters. This means they do not indicate rms and will not respond to audio. So we read a total of 1kW DC power.

With 75% efficiency, this 1kW becomes 750W of RF without modulation. With 100% modulation, the 500W of audio are also converted into RF at 75% efficiency. This produces an additional 375W of RF. Our total output power is 1.125kW with 100% modulation. A quick calculation shows that this is 1.5 times the unmodulated RF.

As a final thought, consider that the audio stage efficiency is approximately 70%. Therefore, DC input to the modulator will be around 715W. The total modulator and final RF stages will require a total of 1.715kW.

1:(:))))]

Battison, BE's consultant on antennas and radiation, owns John H. Battison and Associates, a consulting engineering company in Loudonville, near Columbus, OH.

Let's compare automated audio test equipment capabilities:

FUNCTIONS/ MODES AVAILABLE	AUDIO PRECISION SYSTEM ONE	H-P 8903B	S-T 3000B	TEK AA5001/SG5010		
Wideband amplitude	YES	YES	YES	YES		
Selective amplitude	YES	NO	NO	NO		
Dual input/output	YES	NO	YES	NO		
Simultaneous 2-channel ampl. meas.	YES	NO	NO	NO		
Real time ratio/crosstalk meas.	YES	NO	NO	NO		
THD+N	YES	YES	YES	YES		
SMPTE IMD	YES	NO	YES	YES		
CCIF IMD	YES	NO	NO	YES		
Transient IMD	YES	NO	NO	NO		
Wow & flutter	YES	NO	YES	NO		
Phase measurement	YES	NO	YES	NO		
Frequency measurement	YES	YES	YES	NO		
Squarewave	YES	NO	YES	YES		
Sine burst	YES	YES	YES	YES		
Pink/white/USASI noise	YES	NO	NO	NO		

PRICES (U.S. DOMESTIC)

Computer-interfaceable instrument \$7350-\$103501 \$6250 \$10280-\$12635 \$9795-\$10205 Software package included none available \$595-\$2580 none available Typical controller \$600-\$30002 \$60803 \$1000-\$34004 \$1000-\$34004

For a much more complete comparison of these and other audio test sytems, call or write Audio Precision.



DSP spectrum analyzer/waveform capture option also available starting at \$3500.

² Personal computer. Interface card included in instrument price.
³ H-P Model 332MMA IEEE-488 compatible.

Personal computer plus IEEE-488 interface card

Competitive data compiled from H-P 1990 catalog, S-T data sheet 3000A 1987, price list 1989 Te≵ronix 1990 catalog

SBE Update

Financial future looks bright

By Bob Van Buhler

he Society of Broadcast Engineers' (SBE's) first professional association manager and paid executive director, Steve Ingram, was hired June 1. Since that time he has made significant organizational and financial advances in the society's operation.

Ingram has specialized skills in generating revenue and reducing costs. In his first month, he saved the SBE more than \$6,000 in annual financial auditing fees. Through careful analysis and the issuance of request for quotations, he introduced competitive bidding to the process, which produced the significant savings. Saving money was not Ingram's only early contribution to the society bottom line. By July Ingram had solicited enough new and renewed sustaining members to pay for a third month of his salary.

Ingram's stated goals, developed in cooperation with the board of directors, are the criteria by which his performance will be judged in the next year. These include coordinating strategic planning, recruiting and retaining regular and sustaining members, supervising the SBE convention, and improving relations and support for local chapters. He will also focus on new member services, increasing revenue and reducing expenses.

Proposals for hiring a professional association manager were presented to the executive committee earlier this year. One, presented by Andy Butler, involved spending \$155,300 for an executive director. That proposal would have raised member dues to \$50, eliminated chapter rebates and made up the shortfall by withdrawal of \$41,000 from the SBE savings accounts. The proposal was rejected as excessively expensive and proposed no new benefit to the members or the society.

Most of the previously explored options involved hiring a high-profile broadcast engineer to become the executive director, which was often the individual pressing for adoption of the individual proposals. Although such an individual might be conversant with the industry's issues and even know influential people in Washington, a simple examination of



the job description determined that SBE did not need a lobbyist or a Washington liaison as much as someone to manage the society's day-to-day business.

Taking its cue from other professional groups, the board and officers decided that SBE needed the skills of a professional association manager rather than someone with broadcast-related qualifications. An individual experienced in increasing membership, serving the member's needs and raising money to operate the society were identified as key requirements. On this basis, seeking a professional association manager was determined to be the correct direction to take.

Member survey

A survey of the SBE membership was conducted during March and April. Of 5,527 survey forms sent to active members, 1,006 responses were received. The survey results provide important demographic information on SBE members and what they want from the society. Following is a brief review of the results.

Approximately 53% of the members make their living in radio, and approximately 34% work in television. The remainder are in other related fields. Chief engineers make up about 30%, another 15.6% call themselves technical managers and 32.2% are staff engineers. More than half of the respondents, 55.9%, are SBEcertified with nearly 70% paying their own certification fees. About a quarter of SBE's members are certified as broadcast technologists, 30% at the radio or TV broadcast engineer level and another onethird are senior radio or TV broadcast engineers. A total of 8.3% are certified as SBE professional broadcast engineers.

Two-thirds of SBE's members have never attended the SBE convention, mostly because of distance (43.4%) or expense (29.8%). The reason becomes clear when asked how much of the convention expense is paid by the employer. The survey shows that 53.5% of the members receive no support from their company for convention attendance. Some 21.4% say that their company pays for all of their convention expenses, while the remainder receives some company support. Most respondents, by a 3:1 ratio, prefer to have the convention location rotated around the country, rather than keeping it in the

The survey also ranked the various member program services and publications for importance and satisfaction. The SBE certification program was ranked as the most important and members expressed their highest degree of satisfaction with it. Chapter meetings were important, with a somewhat lower level of satisfaction. Frequency coordination ranked next in importance and satisfaction, followed by the SBE Proceedings.

The survey asked what kind of information the members wished to receive from and about SBE. FCC news was ranked as most important, followed, in order of importance, by society news, industry news, technical articles, frequency coordination news and certification news.

The survey results were contained in the July/August issue of the SBE President's Newsletter. Copies are available from the SBE office.

Membership campaign

The society's first national membership campaign, complete with incentives for member recruiters, closed on Sept. 15. The contest provided the top recruiter with free SBE convention registration, banquet tickets and SBE Proceedings. The presentation was made at the October SBE convention in St. Louis. Although the program ran only from July 15 through Sept. 15 and received little publicity, it stimulated a lot of local chapter activity.

Enterprising local chapters sometimes develop their own incentive programs, and can do so with the help of vendors and manufacturers. Chapter 9 in Phoenix adopted an incentive program supported by a local broadcast equipment supplier. Each member of Chapter 9 who signed a new recruit received a special prize provided by the vendor. Such cooperative ventures benefit the SBE and the local chapter. In addition to the added benefit of more members, the chapter also receives a \$5 rebate for each new member. Be sure to include your name on the new member application form so your chapter receives proper credit.

I : ((-: (:-))))]

Van Buhler is manager of engineering at KNIX-AM/KCWW-

The 2-track...re-invented!

Ve've been building ultrareliable, high performance 2-track machines since 1968, so when we say the new MTR-15 is the most sophisticated 2-track we have ever built, we've said a mouthful.

Developed to meet the needs of those who are using the latest noise reduction systems to press analog to the limit, the MTR-15



High slew-rate operational amplifiers and premium components contribute to the MTR-15's superb sonic performance.

delivers superb sonic quality, plus dozens of operational features you thought you'd never find on a 2-track.

For example, record and reproduce Auto-Alignment™ for 4 different tape formulations is

built-in. And 4 speeds are standard. A PWM reel servo system

keeps things running smoothly and accurately. Speaking of accuracy, for audio post applications a chase synchronizer is available. And, of course, every MTR-15 is equipped with Otari's 37-pin standard parallel interface, with RS-232-C/RS-422-A serial interfaces optional. And so you

can choose exactly the machine you need, $\frac{1}{4}$ or $\frac{1}{2}$ versions are available, plus a $\frac{1}{4}$ with center track time-code.

To make the MTR-15 easy to use, we've included a four-point locator, plus a user-definable transport control button arrangement. The MTR-15 is at home in a rack mount or on a table top when space is at a premium, or in its

optional floor-standing console with meterbridge.



An automatic record and reproduce alignment system drastically reduces set-up time.

And when you add *HX Pro, a built-in tape timer, internal monitor speaker, 12.5" reels, and AES/NAB/IEC equalization presets, plus a tremendous variety of options, including autolocators, a voice editing module, and a


chase synchronizer, you understand why we say the MTR-15 is the 2-track re-invented for the 90s.

Call 415-341-5900 for complete information on this new Otari.



Circle (10) on Reply Card

*Trademark Dolby Laboratories Licencing Corporation.



[Circuits]

Use microcontrollers for station projects

By Gerry Kaufhold II

There are twelve parts to designing projects using microcontrollers:

- 1. Select an easy-to-use microcontroller.
- 2. Study the documentation on the microcontroller.
- 3. Connect a power supply.
- 4. Choose the crystal for the operating frequency.
- Interface to EPROM and RAM memory.
- 6. Interface to a serial communications link.
- 7. Study the documentation of the equipment to be controlled.
- 8. Interface to the external equipment to be controlled.
- 9. Write the software and load it into EPROM.
- 10. Debug the project step-by-step.
- 11. Shield the circuit to prevent EMI/RFI.
- 12. Test, verify and document the project.

You need to do the first six steps only once for each microcontroller. This gives the process of learning about single-chip microcontrollers a good payback ratio. Before too long, you will have developed a "library" of circuit designs, software routines and documentation techniques that can be applied to a variety of projects.

Selecting the controller

For this series, we will use the Z-8 microcontroller. The Z-8 comes with a variety of features and packaging configurations. It is also available in low-power CMOS, for portable battery-operated circuits.

The Z-8 has been in use since 1980, so a wealth of technical materials and application notes are available. This choice is not meant as an endorsement, it's just that I have used this chip for several years, so it is a convenient choice for this series.

The Z-8 is an 8-bit device, so it can be driven from a single 8-bit EPROM, and connected to a single 8-bit RAM. This makes possible a low-cost circuit, with the minimum number of interconnections. The simple 8-bit interface makes it possible to wire-wrap the first prototype with-

Kaufhold is a market development engineer for SGS-Thomson Microelectronics, Phoenix.



out too much eyestrain. Afterward, a printed circuit implementation will fit on a single board.

Our examples will use the Z-8681 ROMless series of parts, which are specifically provided for low-volume prototyping work where low cost and design flexibility are of primary importance.

Power supply

During the construction phase of a microcontroller project, you will likely use a bench-type power supply. Although this is convenient during the project's development stages, it is wise to design ahead for the time when the embedded controller has to stand alone. Modular 5V supplies are readily available from your normal component supplier. The current rating must meet or exceed the system's expected worst case requirements. It will need to be fuse-protected against short circuits. Provide adequate ventilation to avoid overheating.

If you use a modular supply, it will require 120VAC to be present on the chassis. Make sure that it is not easy to inadvertently come in contact with this voltage while building and servicing the equip-

ment. Use good construction practices. Consider installing a plastic shield over the high-voltage section. Provide voltage test points to aid future troubleshooting. Label the power supply area clearly.

Using calculator supplies

Sometimes, it is easier to use a universal 9V to 12V calculator power supply. These are overload protected, mount external to the microcontroller board so there are no heating problems and they have UL approval, which appeals to station management for insurance reasons.

If a universal type supply is used, a simple step-down voltage regulator circuit, such as the one shown in Figure 1 will provide the correct regulated voltage for the circuit. The 7805 regulator can often be adequately heat sinked to the project chassis, saving the cost of a separate heat sink and eliminating the need for air vents.

If the design calls for connection to an RS-232 serial communications port, a negative voltage reference will be needed. Figure 1 shows how to use a 7660 voltage inverter to generate the -5V from a +5V supply.

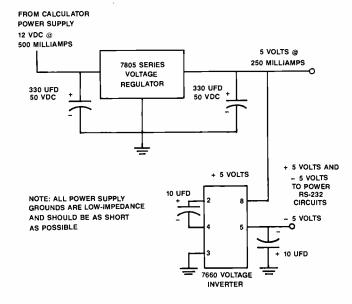



Figure 1. Voltage regulator modules can transfrom the output of "universal" 12V power supplies into the +5V required by microcontroller projects, and the -5V required for RS-232 communications.

HE SAID, "You can write almost anything you want about this machine and put my name under it." So WE DID.



THE DIGITAL SOUND EDITOR. STATIONS FROM BOSTON TO SAN DIEGO ARE MAKING IT THE HOTTEST BOX IN RADIO.

Dan McCoy was the first production director in radio to use the DSE 7000, and he saw it revolutionize the way production is done at WZOU-FM, one of the top stations in Boston. A spot that used to take an hour to produce now takes 20 minutes. Without tape. Without razors. Without a single dB of generation loss. Even agency dubs now go right to the DSE for levels, sound enhancement

and tags; then onto carts. Creativity has exploded, too. With the DSE's instant UNDO feature, the fear of trying new things is gone. You simply try another take, assemble a different edit, or test a new effect. If you don't like the results, UNDO it instantly. No wonder WZOU has designed their production facility around the DSE. And no wonder Dan McCoy calls this machine "the most impressive thing that's ever happened to radio." His words, not ours.



1525 ALVARADO STREET, SAN LEANDRO, CALIFORNIA 94577, USA, (415) 351-3500. FAX: (415) 351-0500



DSE 7000 · THE NEW SPEED OF SOUND



Troubleshooting

Servicing your klystrons

By Colin Erridge

The high-power levels of present-day microwave tubes require that careful attention be given to the design and operation of cooling systems. In some cases, inadequate or improper cooling because of scale or corrosion may be the limiting factor in tube life. Scale is formed as a deposit upon the wetted surface of the tube coolant system. It results from the conversion of a coolant-soluble salt into an insoluble compound because of a chemical reaction in the coolant. Corrosion is the result of chemical-reaction products on some portion of the wetted surface.

The liquid-cooled klystron generally is wetted with two cooling paths, one for the collector, the other for the tube body. Other elements of the system, which are usually liquid-cooled by the same heatexchange system, include the electromagnet focusing coils, RF dummy load and some microwave transmission components between the tube and antenna.

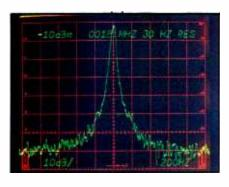
In some klystrons, as much as 2kW of heat per square inch must be transmitted through the collector wall and dissipated into the coolant. Frequently, the heat flux in the collector is not uniformly distributed. At high values of heat dissipation, a small amount of scale can cause a large rise in temperature in some portion of the collector, thus greatly increasing the possibility of premature tube failure.

Coolants

Distilled water, which is chemically stable and has high heat transfer capability, is preferred over antifreeze mixtures as a tube coolant. If protection against low temperatures is required, draining a system or using electric water heaters during non-operating periods will avoid the problems caused by antifreeze.

If a freezing-point depressant is necessary, a closed cooling system complete with purification loop can be used with an uninhibited solution of ethylene glycol and water as the coolant. However, because antifreeze mixtures have lower cooling capabilities than water, tube ratings established for water may not apply if antifreezes are used.

Erridge is product manager, Varian Associates, Palo Alto, CA.



Cooling system design

Continual purification of the coolant is desirable whether water or antifreeze is used. The cooling system usually includes the features needed to do this, such as a purification loop. The purification loop processes a small amount of coolant from the main recirculating loop by removing soluble salts by ion-exchange, dissolved oxygen and carbon dioxide, small particulate matter and other contaminants. If a mixture of ethylene glycol and water is used, organic breakdown products of the glycol must be removed. Packaged purification systems suitable for this purpose are available.

Tubing, fittings, pumps and other material that will be in direct contact with the coolant should be selected to minimize galvanic action. It is best to use only metals and alloys at the "noble" end of the electromotive force (EMF) series, such as copper, nickel, bronze and Monel. The EMF differences between these metals/alloys and the copper collector are small. Metals, such as steel, cast iron, galvanized iron, aluminum and magnesium should not be used in direct contact with the coolant; and brass should be used sparingly.

In addition to the deterioration of the piping, manifolding, and radiator because of electrolysis between dissimilar metals, oxidation of the copper material of the tube can cause corrosion in the coolant system. This happens in areas of high heat transfer to the coolant, primarily in the collector. The corrosion rate is directly related to the amount of dissolved oxygen in the coolant, and the temperature of the copper collector core, such as the collector power dissipation. Corrosion-free operation can only be attained by holding the dissolved oxygen level to 1.25 parts per million or less. This means that measurements of the oxygen level must be made frequently.

Cooling system operation

All contaminants, such as oils, grease and particulate matter, should be removed from the system because they might deposit on the heat-exchange surfaces inside the tube and reduce the heat transfer capability. The cooling loop should be degreased with a solvent or detergent, followed by a number of clean water flushings. Also, no soluble oil inhibitors or stopleak compounds should be added to the coolant because they may cause foaming.

In a system being operated for the first time, special precautions must be taken to remove pipe compound, solder salts, teflon pipetape thread seal and bits of solder. With all the main cooling loop filters in place, and with the tube, magnet, and other components replaced with jumpering connections, thorough flushing procedures should be carried out. After cleaning and replacing filters and ensuring the tube and other components are in place, the system can be operated in the normal mode.

A cooling system check list

Although the manufacturer's recommendation should be followed in maintaining the cooling system as a whole, the following list of adjustment and routine maintenance items may help provide the longest possible tube life:

- Keep the coolant temperature constant and as low as ambient weather conditions and other total system requirements will allow.
- Use clean, distilled water for original flushing, final filling and make-up.
- · Use ethylene glycol only. Do not use automobile radiator antifreeze.
- · Monitor the condition of the ionexchange cartridge. Rapid exhaustion of the cartridge may indicate a source of contamination, electrolysis, the use of inhibited glycol, or that the purification loop lacks sufficient capacity for the bulk coolant being processed.
- Keep the main loop and branch filters clean by routine inspection.
- Keep the system free of dissolved oxygen or flush the tube when the collector differential pressure increases by 25% above the original value at the equivalent
- · Follow the purification loop manufacturer's instructions with respect to replacement procedures for filter membranes and cartridges.

1:(:))))]



The Switch Is On

To JVC's Line of Special Effects Generators



At JVC, we've created just the right switcher for you. Our special effects generators are designed to meet all of your application and budget needs while providing reliable and outstanding performance. To find out why the switch is on to JVC, call 1-800-JVC-5825.



Management for engineers



Project management for engineers

By Judith E.A. Perkinson

Designing studios and installing transmitters and new graphics systems seems to come naturally to some engineers. Others find such projects exciting but filled with frustration and delays.

Over the next five "Management for Engineers" columns, Judith Perkinson will outline the process used by successful engineering managers to complete projects. The methods that bring impressive results are not a mysterious secret, but rather an organized approach to problem solving. By using the methods Perkinson will discuss, you too can become successful in managing technical projects. Part II of this 5-part series will appear in the November issue.

So you think you are a good manager. Do you ever find that special projects, such as equipment changes, seem to take longer than you thought, end in a state of confusion, or consume your time until you are behind with your normal work? This is because project management requires a set of skills that we do not normally use.

The organizational structure that makes managing our routine duties easy is already in place. You must remember to use this structure when you manage a project, big or small. Successful project managers never forget that they must go back to the basics each time.

Develop the plan

The first and most important component of project management is the plan. Trying to run a project without a project plan would be like trying to build a piece of equipment without a schematic. It can be done, but it doesn't make much sense to try.

Your plan needs to be put in writing. It doesn't make any difference how good you are, no one is good enough to keep everything in his head.

Your written plan should contain the following five basic pieces of information:

- Goal. The project that needs to be accomplished.
- Steps. How the project work will proceed.

Perkinson is a senior member, the Calumet Group, Inc.,

- *Time lines*. When the work will be finished.
- Dependencies. What has to be done before something else can be started.
- Responsibilities. Who is going to do what.

The goal

There are many different types of projects. Some common projects include equipment installations, changes or modifications; procedural changes; fact finding or problem solving; and quality improvement. Whatever the purpose of the project, you should begin by writing down what it is that you hope to accomplish. It should be something specific, such as "install and have operational a new edit suite by January 1."

The steps

All projects have a defined beginning, middle and end. Identify the basic steps from beginning to end. When you write down the steps, it is sometimes easier to start from the end result and work backward. Here is how a list of steps might appear if you were working from the end result:

- 1. Open suite for production use.
- 2. Train people to operate equipment.
- 3. Complete equipment installation.
- 4. Install equipment.
- 5. Have equipment delivered.
- 6. Order equipment.
- 7. Get approval for purchase.
- 8. Select equipment.
- 9. Complete system design.
- 10. Identify need.

Once you have written down the basic steps, fill in the details under each step. The amount of detail will depend upon the size and type of project you are managing. Remember, the more specific you are now, the fewer surprises you will have to deal with later. However, don't overburden yourself with details. Deciding what color of buttons to use at the system design phase is unnecessary tedium.

Once you have all your steps listed, arrange them on a continuum. Be sure that you sequence the steps according to what has to be done before another step can

be completed.

Time line

A time line can be approached two ways. You can assume there is a set time by which the project has to be finished or you might assume there is no deadline and calculate the time needed to complete the job.

The second alternative allows you to set the completion date by determining how much time is needed to finish the work. Once you have done this, you can determine your start and finish dates. In this instance, time is the variable. The cost, personnel and resources become more fixed.

Dependencies

Examine the steps in your time line. Identify clearly what step or activity is dependent upon the completion of another. With the dependencies identified, you may need to redefine your time line. Remember, just because task C must be done before task D can take place, it doesn't mean that task C must be done immediately before the next step. Allow for a range of time when work can be done. This will give your schedule flexibility and the freedom to respond to the unexpected.

In technical projects, dependencies are often a function of vendor delivery times. Careful coordination with the vendor will help you know before you start where problems might occur. Allow for potential delays by scheduling other work to proceed at the same time whenever possible.


Responsibilities

Last, identify who will be responsible for what during the life of the project. This is not just a case of assigning jobs. For each step, identify:

- Who will be responsible (R).
- Who has authority over the step (A).
- Who needs to know what about the step (I).

When this is complete, you will have all the information needed to assign work and responsibilities, schedule activities, and design the communication necessary to ensure that the project is completed on time and with the minimum amount of difficulty.

1 = X =>)))]



AUDIO CONSOLE PRODUCTS

Arrakis audio console products are designed by broadcast engineers for broadcasters at reasonable prices. Our products sell themselves. Study our features, specs., and prices. Compare and you will find what thousands have found — The Arrakis Advantage —

TURBO FEATURES

- VCA Faders
- P & G Sliders
- * .01% Distortion
- Solid Oak Trim
- 10 W/CH Monitor
- Remote Start
- * Mix-Minus
- Modular Design
- Ultra-Reliable
- Mono Mixdowns
- * Stereo Cue
- Full Muting
- * Dimensions -
- * 30" W x 17" D x 7" H
- Weight 55 Lbs.

MODELS

 6 Channel Rotary (18 Inputs) 150 SCT-6M

150 SCT-6S

 8 Channel Rotary (22 Inputs)

2 Inputs) 500 SCT-8M \$3495 500 SCT-8S \$3595

\$2395

\$2495

 8 Channel Linear (22 Inputs)
 4500 CCT 004

1500 SCT-8M \$4395 1500 SCT-8S \$4495

 12 Channel Linear (24 Inputs)

2000 SCT-12M \$4895 2000 SCT-12S \$4995

 12 Channel Linear (34 Inputs)

2100 SCT-12M \$5895 2100 SCT-12S \$5995





2619 Midpoint Drive Fort Collins, Colorado 80525

(303) 224-2248 Circle (12) on Reply Card Moving from the back room into the front office.

By Brad Dick, editor


After writing the article "The 1990 Salary Survey: Dividing the Pie," it's tough to find much more to say about the state of broadcast engineering management. We've all heard the bad news and are tired of hearing it repeated. Is there any good news about today's and tomorrow's broadcast technical experts?

Yes, I believe there is. We've finally reached the knee of the change curve and things are about to level off. We've all seen, or experienced, a loss in engineers employed at our stations. Television has seen a 46% drop in the number of engineers in stations in the past four years. Radio now shows a median value of two engineers per station. The only reason the number is that large is that many of the top market stations still require big staffs to support the many remotes and newscasts that are common.


Another, and even more important, shift has taken place in recent years. For the first time, engineers are moving from the back rooms and into the front offices of their stations. It's almost as if broadcast engineering has finally become respectable.

Recall the struggles between engineering and the rest of the world? We engineers were often guilty of saying, "No, it can't be done," when the answer should have been, "Let's see if we can do it." Today's economics and competition won't allow for such single-minded approaches.

Engineers are now more supportive of other department needs. Whether



Broadcast management



for the '90s

it's the news department that needs additional satellite feeds or the program director who wants to do a remote from the top of a flag pole, to-day's broadcast engineers have adopted a "can do" attitude and that's making a difference.

Today's engineering managers are dressing more professionally. They may have an office instead of a "shack" where business is conducted.

These are examples that engineering has changed. Technical management is no longer the exclusive territory of electronic gurus who speak in techno tongues, which often confused others. Do these changes mean that engineering is less important or that non-technical staffs are making all of the technical decisions?

Of course not. It means that technical management has grown up. Engineers are recognizing that an important part of their responsibility is to help their stations become profitable. Effective technical managers must become part of the station's management team. Engineers look for answers; they don't complain about problems. The most successful engineers I know all share at least one common trait. They understand far more about the business side of broadcasting than those less successful engineers.

If you want to be in the successful group, put down that screwdriver and turn on your computer. Troubleshooting skills aren't enough to guarantee success today. You have to be a manager, much like your station manager. The primary difference is that the station manager focuses on the efforts of the several departments, and you focus on the performance of your staff and equipment. In today's competitive environment, smart engineering can mean the difference between a profitable operation and one that struggles to remain alive.

This month, our features highlight some of the skills that you'll need to become that successful engineering manager.

ZWW-Qmm.Qn.Deess/4014-+++-Qa.vW-Qmm.Qn.Deess/4014-+++-Qa.vW-Qmm.Qn.Deess/4014-+++-Q

BUTHER ON STATE OF THE BUTHER OF THE STATE O

ost broadcasters have become attached to their analog video tape recorders. Which makes perfect sense.

After all, they've never had any other choice.

Not to mention the fact that analog VTRs do seem to get the job done.

But while those machines may still be

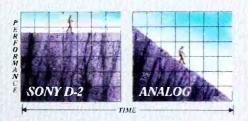


First, you have to continually adjust and

tweak an analog VTR just to maintain an

While your video tape reco you can only go as far as

working quite well, their technology isn't. Fact is, analog VTRs are full of limitations. And



Over time, analog's performance tends to go downhill. D-2's doesn't.

those limitations can really hold you back.

To begin with, an analog VTR's performance will always deteriorate over time. A fact that results in two troublesome limitations:

acceptable level of performance.

Second, depending on how old your VTRs are and how well they've been maintained, some will undoubtedly perform

better than others. Which means

some will also perform worse.

With Sony D-2

With
analog
you're
restricte

Composite Digital™

restricted by the condition

VTRs, none of this

of your video tape.

is true. Because a D-2



THE COMMAND THE CHART CH

QUILLA MAHARAHARAN QALDEN QAMON QAMON QALDEN GALDEN QALDEN QALDEN QALDEN GALDEN GALDEN QALDEN QALDEN QALDEN QA



VTR performs consistently over time and minimizes the need for adjustments.

quality of your video consistently high.

Furthermore, the sound quality of an analog VTR could never be as advanced as D-2's.

Because an analog machine could never give you D-2's CD-quality digital audio. With accurate and consistent stereo phasing. No wow and flutter. An expanded frequency response.

rder may be quite advanced, its technology will let you.

Another limitation of analog video is some-

thing called tape dependency. Which means

that the quality of your

video can only be as

Compared to D-2, the sound quality of analog seems rather archaic.



good as the condition of your video tape.

But in D-2, this limitation doesn't exist.

D-2's powerful error correction and Sony's unique error concealment systems keep the

And a wide dynamic range of more than 90db.

XVW Commence of the commence o

These are just some of the ways D-2 has expanded the limits of video technology. To learn more, call 800-635-SONY.

Because even if your analog video tape recorder has been engineered with the highest technology, some technologies are simply higher than others.

SONY

BROADCAST PRODUCTS

The 1990 salary survey: Dividing the pie

Although good news is in short supply, opportunity awaits engineers with the right skills.

By Brad Dick, editor

Snoopy, the Peanuts cartoon character, often begins writing his stories with the phrase, "It was a dark and stormy night." That pretty well describes the mood of some broadcast engineers as they discuss their salaries and working conditions.

The 1990 Broadcast Engineering salary survey contains little good news for engineers. Radio engineering salaries are only down a little, less than 1%. And although the median TV engineering salary increased by 3%, they were, for the first time, surpassed by the salaries paid to operators. Operator salaries went up by almost 11%.

About the best that can be said for the overall salary situation is that it's flat. That shouldn't surprise anyone. With the dramatic changes seen in broadcasting, we shouldn't have expected the glory years of the mid-'60s to last.

Tabular results

The survey results are summarized in Tables 1 through 7. Tables 1 through 3 contain the major portion of the data collected in the survey. Use them to make detailed comparisons for your particular situation.

Tables 4 and 5 summarize the median salary information for television and radio across all markets for the past two years. If you want to skip the details, the grim picture is summarized in Figures 1 and 2.

Keep in mind that the data represents



median values. The median value is quite different from the average value used in some surveys. The median value is the midpoint, with half of the responses above that value and half below.

The 1990 BE salary survey was conducted scientifically by the Marketing Research Institute. A total of 3,777 questionnaires were mailed to BE readers. As of July 3, 1,038 usable questionnaires had been returned, representing an overall response rate of 27.5%. The data contained in this report is based on those responses.

Radio moves upward


Figure 1 plots the median salaries for TV engineers from 1983-1990 as measured across all markets. Although the period 1983-1986 saw upward movement for engineers, the past four years shows little improvement. When inflation was running double digits, TV engineers suffered a real loss in purchasing power.

Since 1988 there has been a trend for operator salaries to increase at a faster rate than engineer salaries. We sounded a warning that the trend would result in operator salaries surpassing engineering salaries in 1990. Unfortunately, that's happened. For the first time, TV operator salaries have surpassed TV engineering salaries. After reading several hundred reply comments from the survey forms, that's not a surprise. Readers noted that operators were taking over more of what used to be engineering duties at TV stations. Furthermore, the tasks and skills required of TV engineers has changed. We'll look more closely at this phenomenon later. These factors, combined with pressures to lower operating costs, have kept TV engineering salaries from rising at rates comparable with the other categories.

One curious fact was discovered by close examination of the last few years of TV salary data. The median engineering salary dips slightly about every other year. It may be that because the overall change has been so flat, even a small decrease in the median value ripples through the results.

Figure 2 summarizes the salary data for radio engineers. Radio engineering salaries fared somewhat better than did TV salaries. There has been a gradual increase in median radio engineering salaries over

ELEGANT SIMPLICITY



It's obvious that Platinum Series™ solid state VHF transmitters look like nothing else in the field. But the real beauty of their breakthrough technology is inside.

The elegance of our cooling system, for example. As it quietly distributes constant temperature air flow to each module, individual heat sinks maximize energy transfer with a patent-pending design that nearly doubles the surface area of conventional extruded heat sinks.

The simplicity of Platinum Series operation, for another. Broadband solid state PA modules eliminate complicated, time-consuming tuning and other adjustments. And they're self-protecting against six fault conditions.

Harris engineers have made Platinum Series maintenance simple, too. The hot-pluggable modules are easily accessible from the front panel—so are the power supplies, controllers and test points. Routine maintenance tasks can be performed safely, even while your transmitter is on the air.

Platinum Series transmitters from 1 to 60 kW offer a host of advantages like these. Which is why the majority of U.S. stations who bought a solid state high power VHF transmitter in the past year chose Harris as their manufacturer.

We invite you to take a closer look at the innovative Platinum Series of solid state VHF transmitters from 1 to 60 kW. Simply call (217) 222-8200, Ext. 3408. (Outside the continental US. fax your request to (217) 224-2764.) We'll send you full information on the Platinum Series—solid state VHF transmitters that take a quantum leap into the future of broadcasting.



Harris Broadcast Division Marketing Department P.O. Box 4290. Quincy, IL 62305-4290 USA

Tel (217) 222-8200 Ext. 3408 Fax (217) 222-7041

© 1990 Hárris Corporation

Circle (29) on Reply Card

RADIO MEDIAN SALARIES 1983-1990 MEASURED ACROSS ALL MARKETS

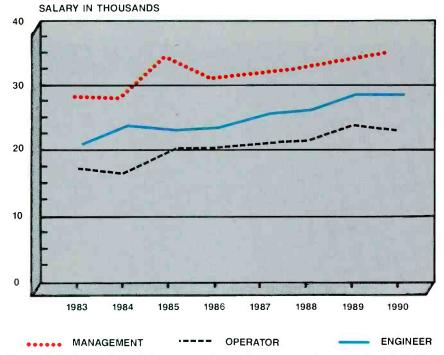



Figure 1. Radio's median salaries measured over all markets for the period from 1983-1990.



the 1983-1990 period. Although the increases have not been dramatic, the movement is still in the right direction.

Market size analysis

Looking at all three categories - engineering, operations and management the percent of increases given to employees was similar. Measured over all markets and categories for radio and television, the median salary increase was

TV management salaries increased by 6% across most markets. Commercial TV station managers in the below top 100 TV markets received an 8% increase.

Radio station managers fared even better. The median increase for commercial radio station managers was 9%. Even the below top 100 market radio managers did well with a 10% increase. The top 100 radio market managers received 8% increases and the non-commercial and top 50 market managers received 5% increases.

Engineers didn't do so well. With responses measured over all markets for radio and television, engineers received 5% salary increases. That dropped to as low as 4% in the total commercial and top 50 TV markets. The top 50 radio market salaries increased by 6%. All other categories showed a 5% salary increase. This is nothing to write home about, but it's still movement in the right direction.

TV operator salaries were uniform at 5% increases. Radio operator salary increases were similar, but there were a few notable exceptions. Operator salaries in the total radio, top 100 and non-commercial categories increased 6%. The commercial radio top 50 market operator salaries went up a nice 12%.

Benefits package

As times become tougher, the type of benefits offered by a station become even more important. This is one area where the size difference between radio and TV stations is quite clear. The larger stations can offer better health and life insurance plans. Also, TV stations are often part of a larger corporation that can provide more benefits, such as stock purchase options, which many radio stations cannot. Fewer than 8% of any of the radio stations offered any stock purchase option. At the same time, no less than 13% and as many as 33% of the TV stations offered stock purchase plans for their employees.

Profit sharing was more common for radio stations than stock purchase plans. Even so, more TV stations than radio stations offered any type of profit sharing plan to the engineering staff.


Pension plans were twice as likely to be available at TV stations than they were at radio stations. Over all market sizes, only 27% of the radio stations provided a pen-

THE MOST IMPORTANT AUDIO CONTROL EQUIPMENT WORKS FROM



Keeping sound clean and accurate can make or break your audio projects. SONEX from illbruck ensures that you're getting the sound you want. Our complete line of acoustical materials gives you total control—in the studio, the control room, or wherever sound quality is critical. There's a reason SONEX continues to lead—nothing works better. Put the leader to work for you; call today for all our performance specs and application guides—800-662-0032.

HERE TO HEAR



SONEX

The only acoustical foam with the illbruck anechoic-wedge—over 400% more surface area than flat materials. Controls reverb, reflections, and resonances—beautifully. The proven performer.



SONEX 1

The same unbeatable performance of SONEX but in materials that meet all Class I regulations. For demanding applications where heat or fire are factors. Safe for you but deadly for sound.



SONEX CEILINGS

Suspended ceiling treatments that deliver new levels of acoustical performance. Unique, contemporary designs. Available in a variety of styles and colors.



BARRIERS & COMPOSITES

When the problem requires more than absorption, illbruck barriers deliver. Single layer vinyls to multilevel laminates. Lead performance without lead price or problems.



Sonex Acoustical Division 5155 River Road N.E. Minneapolis, MN 55421 1-800-662-0032 In MN: 612-521-3555



TV MEDIAN SALARIES 1983-1990 MEASURED ACROSS ALL MARKETS

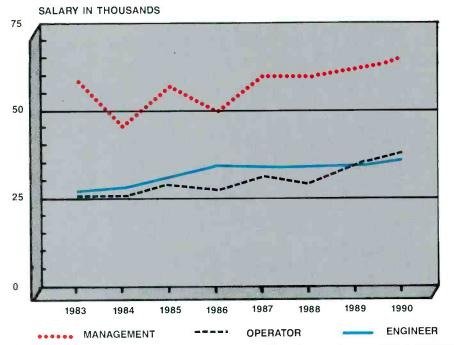


Figure 2. TV's median salaries measured over all markets for the period from 1983-1990.

sion plan. The same comparison for television shows that 54% of those stations have some form of pension available to employees. It's the technical staffs at small radio stations that suffer in this category. As few as 3% of the radio stations (top 100 markets) provided any type of pension plan to their staffs.

Radio station engineers did well in the travel category. From 23% to 47% of the radio stations provide support for engineers to attend trade shows and conventions. For TV stations, those numbers drop to the range from 18% to 36% for supported show attendance by engineers.

Cars are often used as part of a benefits package. You're about twice as likely to be provided with a car if you work in radio than if you work in television.

However, when it comes to being cheap, radio takes the cake. Fewer than 6% of the TV station engineers reported that their stations provided no benefits. However, radio engineers saw just the opposite. In the below top 100 markets, 22% of the stations provide no benefits to their radio engineers. Even when measured over all markets, more than 12% of the radio stations fail to support their technical staffs with any type of benefit program.



A00

The only thing it won't test is your tolerance.

Amber 5500: a broadcast-ready, fully programmable audio test system with optional AudioCheck™ PC automation software.

Whether you're testing electronics, tape machines or room acoustics, you want fast, accurate, reliable information — not programming, interfacing or connection headaches.

That's why the Amber 5500 has "broad-cast-ready" stereo balanced ins and outs, plus a fully functional front panel so you can run routine bench tests in seconds — without having to hook up a PC.

For PC-automated test routines, the Amber 5500 offers AudioCheck, our powerful PC-based software package. It lets you automate, store and recall transmitter tests, tape deck measurements, console evaluations, any audio measurement you need:

With simple menus, <u>NOT</u> complicated programming.

You can depend on the 5500 everywhere from the studio to the satellite link: Even in high-RFI areas where many other test sets give invalid readings. For a fact-filled 14 page brochure on the broadcast-ready Amber 5500, call 800-361-3697 from anywhere in the USA.




6969 Trans-Canada Highway St.Laurent, PQ, Canada H4T 1V8 Tel: (514) 333-8748 • FAX: (514) 333-1388

Circle (16) on Reply Card

www.americanradiohistory.com

Broadcast-Ready 5500 Features

- 0.001% (-100 dB) distortion "digital audio" accuracy
- > +30 dBm power output checks pro-level headroom
- GPIBILEEE 488 and RS 232 interfaces
- · Stores 10 front panel setups in non-volatile memory
- Tests tape recorders and satellite links with asynchronous send & receive signals
- High speed plotting option produces 256-point high resolution swept measurements in seconds
- Effective shielding provides excellent RFI immunity
- Filters & detectors for all international standards
- Optional sum/difference output matrix simplifies stereo
- High level stereo balanced ins and outs: 3 switchable impedances



Why are 90% of all camera automation systems in US TV stations AutoCam™?

Because scores of general managers, news directors, operations managers, production managers

and chief engineers wanted to automate their facilities with the most reliable and efficient camera automation system. From GMs to camera operators, they probed every design aspect, software, TSM's patented positioning

system (which has zero cumulative error), repeatability, reliability, maintenance and most important..."Will it work in my station with our people"?

Autocam is on the air in these stations ... and many more.

Get "On target "with AutoCam. Call to arrange a demo for your station.

TOTAL SPECTRUM MANUFACTURING, INC.

709 Executive Blvd., Valley Cottage, NY 10989 • 914-268-0100 • FAX 914-268-0113

Circle (17) on Reply Card

www.americanradiohistory.com

TABLE 1. — MANAGEMENT STAFF PROFILE*

Management Tot	ALL MARKETS		TELEVISION				RADIO				
	Total %	Total TV %	Top 50	Top 100	Below Top 100	Non- Comm. %	Total Radio %	Top 50	Top 100	Below Top 100	Non- Comm.
Salary Level	- 70	,,,	.,,,			1 21					
Less than \$15,000	11.2	1.1	3.6	11.11.			18.5	7.7	33.3	21.2	15.4 5.1
\$15,000 to \$24,999	7.4 14.4	4.4 5.5	3.6 7.1	10.0		8.3 12.5	9.7 21.0	15.4 7.7	33.3	12.1 19.7	25.6
\$25,000 to \$34,999 \$35,000 to \$49,999	23.3	17.6		20.0	20.7	33.3	27.4		16.7	24.2	43.6
\$50,000 to \$74,999	22.3	30.8	17.9	30.0	41.4	33.3	16.1	38.5	16.7	15.2	10.3
\$75,000 or more	20.5	39.6	64.3	40.0	37.9	12.5	6.5	30.8		6.1	
No response	0.9	1.1	3.6		**************************************	\$48,125	\$35,000	\$60,000	\$30,000	1.5 \$32,692	\$35,882
Median =	\$45,500	\$66,964	\$89,286	\$66,667	\$66,667	\$40,125	\$35,000	\$00,000	\$30,000	\$32,032	Ψ33,002
Received Salary Increase During Past Year Percentage of increase	51.2	63.7	78.6	30.0	55.2	70.8	41.9	46.2	33.3	24.2	71.8
Less than 3%	1.4	1.1				4.2	1.6	5255			5.1
3% to 4%	6.0	6.6	14.3		3.4	4.2	5.6	15.4	16.7	10.1	12.8 43.6
5% to 9%	27.0	33.0	35.7 10.7	20.0 10.0	24.1 17.2	45.8 16.7	22.6 7.3	15.4 15.4	16.7 16.7	12.1 7.6	2.6
10% to 14% 15% or more	10.2 4.2	14.3 5.5	10.7		6.9		3.2	13.4		4.5	2.6
No response	2.3	3.3	7.1		3.4		1.6				5.1
Median =	6.0	6.0	6.0	6.0	8.0	6.0	6.0	5.0	8.0	10.0	5.0
Fringe Benefits Received											
(Adds to more than 100%											
due to multiple answers)	70.7	04.0	70.0	100.0	90.0	7F 0	73.4	92.3	83.3	68.2	74.4
Medical insurance (paid)	76.7 41.4	81.3 49.5	78.6 57.1	100.0 30.0	82.8 37.9	75.0 62.5	35.5	46.2	66.7	21.2	51.3
Dental insurance (paid) Life insurance (paid)	62.3	72.5	78.6	60.0	75.9	66.7	54.8	61.5	50.0	47.0	66.7
Sick leave	72.6	82.4	89.3	80.0	82.8	75.0	65.3	69.2	33.3	56.1	84.6
Vacation	84.7	89.0	92.9	100.0	93.1	75.0	81.5	100.0	100.0	75.8	82.1
Stock purchase plan	11.2	19.8	35.7	30.0	10.3	8.3 8.3	4.8	15.4 15.4	16.7 16.7	4.5 16.7	
Profit sharing plan	17.2 14.9	25.3 26.4	35.7 57.1	30.0 20.0	27.6 13.8	8.3	11.3 6.5	15.4		10.7	15.4
Savings plan Pension plan	38.6	49.5	57.1	50.0	41.4	50.0	30.6	23.1	33.3	4.5	76.9
Bonus	32.1	46.2	67.9	50.0	55.2	8.3	21.8	30.8	33.3	30.3	2.6
Trade show/convention/											
seminar expenses paid	49.3	61.5	75.0	70.0	62.1	41.7	40.3	61.5	33.3	34.8	43.6 56.4
Tuition refund plan	23.3	24.2	28.6 50.0	20.0 70.0	13.8 48.3	33.3 20.8	22.6 30.6	23.1 30.8	33.3	4.5 45.5	5.1
Automobile furnished No benefits	36.3 8.4	44.0 6.6	7.1	70.0	40.3	16.7	9.7			13.6	7.7
Other	2.8	3.3	3.6	10.0		4.2	2.4				7.7
No response	2.8	2.2			3.4	4.2	3.2			4.5	2.6
Years In Present Job											
1 to 2	21.9	14.3	10.7	10.0	10.3	25.0	27.4	7.7	16.7	30.3	30.8
3 to 4	12.6	16.5	28.6	3312	3.4	25.0	9.7	7.7	16.7	6.1 24.2	15.4 15.4
5 to 9	26.0 19.5	33.0 17.6	28.6 10.7	40.0 30.0	41.4 17.2	25.0 20.8	21.0	30.8 7.7	50.0	21.2	20.5
10 to 14 15 to 24	12.1	8.8	10.7	20.0	10.3		14.5	23.1	16.7	13.6	12.8
25 or more	6.5	7.7	7.1		13.8	4.2	5.6	23.1		3.0	5.1
No response	1.4	2.2	3.6		3.4		0.8			1.5	
Median =	7.0	7.0	5.0	10.0	8.0	5.0	7.0	12.0	10.0	7.0	5.0
Years in Broadcast Industry		100					0.5				17.0
Less than 5	7.0	7.7	10.7		3.4	16.7 8.3	6.5 8.1	7.7	1045	1.5 6.1	17.9 12.8
5 to 9 10 to 14	6.5 9.8	3.3	3.6 3.6		3.4	8.3	14.5	7.7	16.7	13.6	17.9
15 to 24	32.1	28.6	32.1	40.0	24.1	25.0	34.7	15.4	50.0	39.4	30.8
25 or more	44.2	54.9	50.0	60.0	69.0	41.7	36.3	69.2	33.3	39.4	20.5
No response	0.5	1.1			3.4		12.7	11.777			45.0
Median =	23.0	27.0	25.0	25.0	31.0	20.0	21.0	28.0	22.0	22.0	15.0
Do Part-Time or											
Free-Lance Work	22.0	70.6	25.0		13.8	62.5	36.3	23.1	33.3	34.8	43.6
Yes No	33.0 66.0	28.6 70.3	25.0 75.0	100.0	82.8	37.5	62.9	76.9	66.7	63.6	56.4
No response	0.9	1.1			3.4		0.8	11.71	100	1.5	
Education											
High school	8.8	7.7	3.6	10.0	6.9	12.5	9.7	7.7	1471	16.7	
Some college	27.9	23.1	28.6	20.0	24.1	16.7	31.5	46.2	50.0	37.9	12.8
College grad (bachelor's degree)	34.9	39.6	39.3	50.0	41.4 17.2	33.3 45.8	31.5 26.6	30.8 15.4	33.3 16.7	36.4 9.1	23.1 61.5
College grad (master's, Ph.D.) Technical school	26.5 10.7	26.4 9.9	25.0 3.6	10.0 20.0	13.8	8.3	11.3	15.4	10.7	15.2	5.1
Other	1000			1122							20.00
No response	3.3	3.3	3.6		6.9		3.2			3.0	5.1
Age, Years						4.0	4.0				12.8
Under 25	2.8	1.1	7.1	24		4.2 25.0	4.0 9.7	7.7		10.6	10.3
25 to 34	9.3 30.2	8.8 17.6	17.9	40.0	10.3	16.7	39.5	38.5	16.7	40.9	41.0
35 to 44 45 to 54	33.0	41.8	42.9	40.0	37.9	45.8	26.6	7.7	50.0	27.3	28.2
55 to 64	17.7	20.9	25.0	10.0	31.0	8.3	15.3	46.2	16.7	13.6	7.7
65 or over	5.6	6.6	7.1		13.8		4.8		16.7	7.6	
No response	1.4	3.3		10.0 44.9	6.9 54.1	45.9	44.2	44.9	51.7	44.6	41.3
Median =	47.1	50.0	50.8								

^{*}Management staff: president, owner, partner, vice president, general manager.

Continued on page 36



2:21 Monday, challenged.

Your client wants a unique digital effect. It's a clever idea but it has to be perfect.

"There," she says. "You got it... that's what I want."

You could tell her your Abekas
A53-D captures the most advanced
digital effects—page turns, warps,
true 3-D perspective, drop shadow
with one channel—all with ease.



But you don't.



Panasonic Field Recording



anasonic® makes it easier than ever to carry away the performance of SVHS. By offering you the smallest, lightest and most versatile SVHS dockable VCR available. The Panasonic AG-7450. It delivers field recording with no strings attached.

Now you can combine the high performance of Panasonic's 300CLE, 200CLE and F70 CCD Cameras

with the AG-7450. To create a one-piece SVHS camcorder system designed for one-person operation. Because everything you need for high performance field recording sits right on your shoulder. Which means greater mobility and flexibility when shooting. The AG-7450 can also be used as a stand-alone field recorder with an optional 14-pin VCR adaptor.

And even though the AG-7450 weighs in at a mere 7.5 pounds, it delivers heavyweight performance. Because it provides you with all the exceptional recording and playback characteristics you demand. Like the economy of two-hour recording on a single cassette, Y/C signal separation with over 400 lines of resolution and a signal-to-noise ratio in

With No Strings Attached.



excess of 47dB. So there's no need to "bump" your original footage for post production.

In addition, the AG-7450 provides street smart features. Like an antirolling system to compensate for gyro error on the video head. Four channel audio (two hi-fi and two linear) with independent level controls. And an optional vertical interval/

longitudinal time code (VITC/LTC) generator/reader that docks directly to the back of the unit.

So if you're looking for a lightweight dockable VCR that performs like a heavyweight, take a good look at the AG-7450. You won't have to look any further. It's Panasonic field recording. With no strings attached.

For more information and your local dealer, call your nearest regional office.

Eastern Zone: (201) 348-7620 Central Zone: (708) 981-4826

Southern Zone: Dallas Region: (817) 685-1117 Atlanta Region: (404) 717-6841

Western Zone: Seattle Region: (206) 285-8883 Los Angeles Region: (714) 373-7275

Panasonic

Professional/Industrial Video

TABLE 2. — ENGINEERING AND TECHNICAL STAFF PROFILE*

	ALL MARKETS		1	ELEVISIO	N		ALC: N		RADIO		
Engineering	Total %	Total TV %	Top 50	Top 100	Below Top 100 %	Non- Comm.	Total Radio %	Top 50	Top 100	Below Top 100	Non Comr %
Salary Level											
Less than \$15,000	8.2	3.2	0.7	2.0	11.3	2.9	15.5	5.6	10.0	21.7	26.2
\$15,000 to \$24,999	18.6	15.6	4.3	20.0	30.2	24.3	23.0 29.1	8.3 23.6	26.7	39.1	19.0 35.7
\$25,000 to \$34,999	29.6	29.9 25.8	19.1 31.9	46.0 24.0	34.0 15.1	37.1 22.9	21.1	33.3	36.7 23.3	27.5 10.1	16.7
\$35,000 to \$49,999 \$50,000 to \$74,999	23.9 17.5	22.3	38.3	4.0	9.4	12.9	10.3	26.4	3.3	1.4	2.4
\$75,000 or more	2.1	2.9	5.7	2.0			0.9	2.8			
No response	0.2	0.3		2.0			0.0				
Median =	\$32,821	\$35,556	\$47,000	\$30,652	\$27,222	\$31,154	\$28,871	\$40,625	\$28,636	\$22,153	\$26,3
Received Salary Increase During Past Year	73.2	82.5	86.5	84.0	69.8	82.9	59.6	75.0	60.0	40.6	64.3
Percentage of increase					1017						
Less than 3%	4.4	5.1	6.4	6.0	5.7	1.4	3.3	1.4	6.7	2.9	4.8
3% to 4%	26.9	35.0	39.0	36.0	24.5	34.3	15.0	18.1	6.7	11.6	21.4
5% to 9%	29.4	31.5	31.2	38.0	26.4	31.4	26.3	37.5	30.0	10.1	31.0
10% to 14%	7.4 4.2	6.7 3.5	8.5 1.4	2.0 2.0	7.5 5.7	5.7 7.1	8.5 5.2	9.7 8.3	10.0 3.3	8.7 4.3	4.8
15% or more	0.9	0.6				2.9	1.4		3.3	2.9	2.
No response Median =	5.0	5.0	4.0	5.0	5.0	5.0	5.0	6.0	5.0	5.0	5.0
ringe Benefits Received									£		
Adds to more than 100%											
lue to multiple answers)											
Medical insurance (paid)	80.3	83.4	86.5	76.0	67.9	94.3	75.6	83.3	83.3	65.2	73.
Dental insurance (paid)	52.0	60.5	63.1	54.0	43.4	72.9	39.4	61.1	26.7	17.4	47.
Life insurance (paid)	61.3	67.5	73.8	54.0	56.6	72.9	52.1	72.2	53.3	31.9	50.
Sick leave	82.9	90.8	91.5	86.0	86.8	95.7	71.4	83.3	73.3	60.9	66.
Vacation	90.3	96.2	98.6	94.0	90.6	97.1 1.4	81.7 6.1	88.9 8.3	90.0 10.0	72.5 5.8	78.
Stock purchase plan	15.0 15.2	21.0 18.2	32.6 22.0	24.0 24.0	13.2 26.4		10.8	13.9	10.0	14.5	
Profit sharing plan Savings plan	23.9	30.3	41.8	26.0	26.4	15.7	14.6	33.3	6.7	14.5	9.
Pension plan	42.7	53.5	58.9	44.0	22.6	72.9	26.8	38.9	3.3	8.7	52.
Bonus	10.2	9.6	12.8	8.0	11.3	2.9	11.3	16.7	10.0	10.1	4.
Trade show/convention/		1	5	J.0							
seminar expenses paid	31.7	28.7	35.5	18.0	28.3	22.9	36.2	47.2	33.3	26.1	35.
Tuition refund plan	30.2	37.6	46.1	28.0	20.8	40.0	19.2	26.4		5.8	42.9
Automobile furnished	15.0	11.8	8.5	12.0	24.5	8.6	19.7	27.8	16.7	20.3	7.
No benefits	5.5	1.6	0.7	2.0	5.7		11.3	6.9	3.3	21.7	7.
Other	2.7	2.2	1.4	6.0		2.9	3.3	2.8	6.7	4.3	4.6
No response	0.8	0.3	0.7				1.4	1.4			4.8
fears in Present Job 1 to 2	19.9	19.4	15.6	22.0	34.0	14.3	20.7	22.2	26.7	18.8	16.
3 to 4	18.0	16.6	14.9	22.0	17.0	15.7	20.2	19.4	20.0	21.7	19.
5 to 9	24.5	20.4	21.3	14.0	15.1	27.1	30.5	26.4	30.0	31.9	35.
10 to 14	15.4	18.8	19.1	24.0	7.5	22.9	10.3	11.1	6.7	10.1	11.
15 to 24	13.3	13.7	14.2	14.0	9.4	15.7	12.7	13.9	10.0	11.6	14.
25 or more	7.8	9.9	14.2	2.0	15.1	2.9	4.7	5.6	3.3	5.8	2.
No response	1.1	1.3	0.7	2.0	1.9	1.4	0.9	1.4	3.3	1	17.17
Median =	6.0	7.0	9.0	5.0	4.0	8.0	5.0	5.0	5.0	5.0	5.
ears in Broadcast Industry											
Less than 5	6.1	5.7	3.5	8.0	11.3	4.3	6.6	4.2	10.0	5.8	9.
5 to 9	14.8	14.3	12.1	12.0	17.0	18.6	15.5	11.1	20.0	14.5	21.
10 to 14	17.3	17.5	14.9	18.0	15.1	24.3	16.9	12.5	10.0	21.7	21.
15 to 24	34.7	32.5	34.0	48.0	22.6 32.1	25.7 25.7	38.0 22.5	48.6 23.6	40.0 16.7	33.3 24.6	26. 21.
25 or more No response	26.2 0.9	28.7 1.3	34.8 0.7	12.0 2.0	1.9	25.7 1.4	0.5	23.6	3.3	24.6	۷۱.
Median =	17.0	18.0	20.0	16.0	16.0	17.0	17.0	19.0	17.0	17.0	13.
Oo Part-Time or											
Free-Lance Work											
Yes	45.0	34.4	31.2	26.0	30.2	50.0	60.6	59.7	66.7	65.2	50.
No	53.9	64.0	68.1	72.0	66.0	48.6	39.0	40.3	30.0	34.8	50.0
No response	1.1	1.6	0.7	2.0	3.8	1.4	0.5		3.3		
ducation	40.0	00.0	00.0		00.0	00.0	40.0	45.0	40.0	45.0	-
High school	19.0	22.6	20.6 43.3	14.0 48.0	39.6 39.6	20.0 37.1	13.6 43.2	15.3 41.7	13.3 60.0	15.9 42.0	7. 35.
Some college	42.5	42.0	43.3 29.1		17.0	37.1	28.2	31.9	10.0	23.2	42.
College grad (bachelor's degree) College grad (master's, Ph.D.)	27.7 3.4	27.4 3.2	4.3	26.0	17.0	5.7	3.8	5.6	3.3	1.4	42.
Technical school	39.8	42.7	46.1	38.0	45.3	37.1	35.7	31.9	46.7	37.7	31.
Other	0.4	0.6		2.0	1.9						
No response	0.9	1.3	0.7	2.0	1.9	1.4	0.5		3.3		
Age, Years										1 - 200	
	2.5	2.2	2.1	4.0	1.9	1.4	2.8	2.8		2.9	4.
Under 25		22.6	18.4	26.0	32.1	21.4	23.9	25.0	36.7	14.5	28.
25 to 34	23.1										
25 to 34 35 to 44	37.8	35.0	36.9	46.0	22.6	32.9	41.8	43.1	33.3	44.9	
25 to 34 35 to 44 45 to 54	37.8 22.2	35.0 24.8	36.9 27.7	16.0	18.9	30.0	18.3	19.4	13.3	18.8	40. 19.
25 to 34 35 to 44 45 to 54 55 to 64	37.8 22.2 10.2	35.0 24.8 12.7	36.9 27.7 12.8	16.0 6.0	18.9 20.8	30.0 11.4	18.3 6.6	19.4 5.6	13.3 10.0	18.8 7.2	19. 4.
25 to 34 35 to 44 45 to 54	37.8 22.2	35.0 24.8	36.9 27.7	16.0	18.9	30.0	18.3	19.4	13.3	18.8	19.

^{*}Engineering staff: technical manager, chief engineer, engineer.


Recognized For Outstanding Achievement In Engineering Development





Rt. 309 and Advance Lane, Colmar, PA 18915 Tel. (215) 822-0777 • Fax (215) 822-9129 • Telex 846075

Circle (20) on Reply Card



Circle (21) on Reply Card

38 Broadcast Engineering October 1990

Consider your salary

Just comparing your salary against the median is not sufficient. You need to also consider where your salary falls within the six ranges of salaries.

Figure 3 shows the percentage of management salaries reported in each of the categories. Similar results are shown for engineering salaries in Figure 4 and operator salaries in Figure 5.

There was an increase in the percentages of management salaries in the top and bottom end of the scale. Last year, approximately 14% of the management respondents said they earned between \$15,000 and \$25,000. That figure fell to 7% this year. However, the number of managers making less than \$15,000 increased. That was primarily based on low salaries paid to radio managers.

Fewer managers (a drop of 8%) reported salaries in the \$25,000 to \$35,000 category. There was an increase in each of the higher-paid categories of the management salaries. The largest change was in the greater than \$75,000 category. Last year, 16% of the respondents indicated their salary was in this category. This year, that category increased to 21%.

Last year, 75% of the engineering salaries fell in the three brackets between \$15,000 and \$50,000. This year, those three brackets accounted for 73% of the respondents' salaries. The difference was in the higher bracket salaries. Five percent

more (18%) of the respondents said their salaries were in the \$50,000 to \$75,000 category. For the first time, more than 2% of the respondents said their salaries were above \$75,000.

Older engineers

Another interesting fact was evident from the survey results. Broadcast engineers are getting older. The median age for engineers last year was 39.9. This year. that number jumped to 41.3. Paralleling that fact is that the median number of years in the industry for engineers is increasing. The median number of years working in the broadcast industry for engineers has increased at the rate of 0.5 years per year since 1987. If younger engineers were replacing those who retire, that number would not consistently climb. Look around. How many young (less than 30 years old) engineers are working in your station?

Conversely, we see a drop in the median age of management and operators. Paralleling this change is a decrease in the number of years in the industry and number of years in their present job. This may mean that younger people are entering these two job areas, but are not entering the technical field.

SBE certification gains

SBE certification continues its growth as Continued on page 42

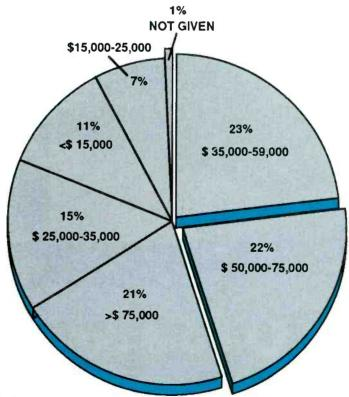


Figure 3. Percentage of management respondents listing a salary within the categories shown.

No doubt about it. Adding fiber to your system can put you in great shape. Especially if you need to fit more signals in cable trays or conduits. Run cable up to 5km. Eliminate EMI interference and ground loops. And ensure signal security.

And *especially* at \$900 per link. Because now there's the DYNAIR Series 400 and Series 1200 video distribution system. With the industry's best differential phase/gain and signal-to-noise.

Consider our Series 400, stand-alone fiber links that fit anywhere, go anywhere: Building-to-building, on-location, in the studio. With our fully compatible Series 1200, running both fiber and coax is a snap. Run fiber in/coax out. Or coax in/fiber out. Or fiber to fiber. And coax to coax. All in one modular package.

You can upgrade to serial D2 and wideband, too. Without changing frames or power supplies. Of course, all this is just to whet your appetite. For the full DYNAIR fiber story, call or fax us today.



DYNAIR

Call 800-854-2831. Or fax 619-264-4181.

Circle (22) on Reply Card

www.americanradiohistory.com

D-2 has expanded the li It was only a matter of time. Now Sony D-2 Now it can co

ストWトーᡐᡣ᠁ᡚᢧ᠋ᡛ᠐₭ᡰ+ᡰᡰᠰᡛ᠘ᢣWト・ᡐᡣ᠁ᡚᢧ᠋᠁ᢖᡟᠻ᠐ᡟ᠆ᡰᡰᡰᠰᡚ᠘ᢣWト・ᡐᡣ᠁ᡚ*ᢧ*᠋ᢛᠵᢣᢕᠵ᠕ᠰᠫ<mark>᠇᠁ᡚ᠒᠁ᢣ᠐ᠺ᠆ᡰᡰ</mark>ᡰ

OCHWADAWADAWADATTORAHADKIHADKIHADKAHADAWADTTORAHADAKOKIHADAHADAHADAHADADATTORAHADAWADA

composite digital video offers broadcasters something they've been waiting for Time compression.

It's an option now available on the DVR-18, Sony's


three hour D-2 VTR.

The DVR-18's time

With the DVR-18's optional time compression, you can squeeze more out of the time you've got.

compression and expansion feature is remarkably advanced. A single plug-in module provides full audio data recovery as well as precise digital pitch correction for two stereo pairs of audio signals at the same time. For example, your main audio channels and your SAP. All without the need for any external equipment.

Plus, the DVR-18 gives you Sony's advanced picture processing for the highest quality video playback. And since it's digital, you'll get a time.



The DIR-18 gives you the

compressed program without losing a generation.

Of course, the DVR-18's time compression

The DVR-18's pitch correction
makes it easy to keep
your audio in tune,
without the need
for external
equipment

and expansion isn't the only reason why broad-

D-E

MYOMMORINEDHARON HARON DE TRANSPORT DE TRAN

mits of video and audio. mpress them. The DVR-18 also has an optional serial

RESSION MODULE


option of time compression.

recognizable color pictures at shuttle speeds up
to 100% play speed. It can also accommodate all
three D-2 cassette sizes. So it can give you a full
three hour capacity. And it can pre-stripe table stock
at three times normal speed for insert editing.

digital interface. Which means simple, convenient connection to other digital equipment.

When you compare the size of a Sony DVR-18 to a regular 1-inch video tape recorder, you'll find the DVR-18 to be about three times smaller. That's a pretty big advantage to a TV station, where space is always at a premium.

To find out more information about the



The DVR-18 lets you compress four audio signals at the same time.

DVR-18, call 1-800-635-SONY.

Because if you haven't thought about what Sony D-2 technology can do for your station, maybe now is the time.

SONY

BROADCAST PRODUCTS

D.

The state of the source of the state of the

Continued from page 38

the industry evaluation standard. There has been a 7% increase in the median number of radio and TV engineers holding SBE certification in only one year. The number of TV engineers with SBE certification grew by 3%. The most dramatic increase was seen in the top 100 TV markets with almost 21% of the TV engineers claiming SBE certification.

The radio situation remains relatively unchanged with one exception. Over all markets, 24% of the respondents claimed SBE certification. That's the same number as last year. However, in the below top 100 markets, the number of engineers with SBE certification fell from 23% to 16%.

At first I thought that the difference might be accounted for by new, younger engineers entering the field. Being new, they might not have had time to obtain their SBE certification. That assumption proved to be incorrect.

A look at the median age by market size shows that the oldest engineers work at the smallest stations. The median age for radio engineers in the below top 100 markets is 42.1 years. That number jumps to 42.9 years in the same-sized TV market. The youngest engineers in radio and television are in the top 100 markets.

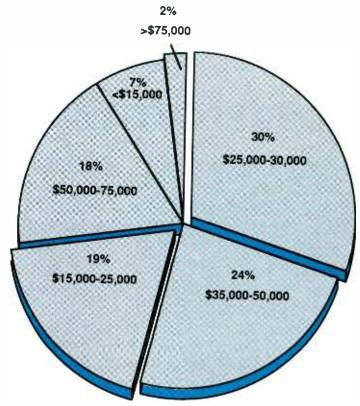



Figure 4. Percentage of engineering respondents listing a salary within the categories shown.



That's why Behlman created the H-Series Uninterruptible Power Supply. The H-Series is designed to handle critical loads which are more demanding than everyday computer room requirements. This unique product safeguards your entire system, not just the computer, eliminating catastrophic power losses and line disturbances. No other rack-mount UPS combines so many features. You get the smallest-lightest package available high reliability and the technical characteristics necessary for today's critical applications and tomorrow's unknown requirements.

- · Critical Industrial
- Mobile
- Testing Continuity Communications
- Broadcast
- Robotics
- Process Control
- Remote Sites
- Automation


When you need AC Power, think Behlman Call or write today for more information

BEHLMAI An Astrosystems Company

Call (800) 456-2006

2021 Sperry Avenue, #18 Ventura, California 93003 Phone (805) 642-0660 FAX (805) 642-0790

Circle (23) on Reply Card



Video Distribution +/- 0.75 dB @ 60 MHz!

Model 220

- 1 input, 6 output
- high performance spec.
- +/- 3 dB gain

Model 222

- Switchable Clamper
- Eq. to 1000' 8281 cable
- Slew rate > 250 V/μ sec.

Moderately Priced. Ideal for



HDTV, RGB and all general uses

di-tech 48 Jefryn Boulevard, Deer Park, NY 11729 Tel: (516) 667-6300 • Fax: (516) 595-1012

Circle (24) on Reply Card



The best just got better! Announcing the 7.5 MHZ Series of Time Base Correctors and Synchronizers.

1.0 2.0 3.0 4.0 5.0 6.0 7.0 7.5 MHz

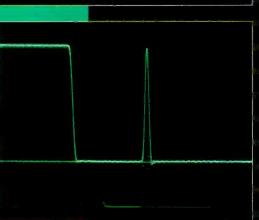
Now, Prime Image brings you the 7.5 MHZ Series, the latest in sophisticated time base correctors and synchronizers for superior bandwidth signal handling: 7.5 MHz with impulse response of 0.25%.

The 7.5 MHZ Series also provides variable noise reduction up to 20 dB, passes VITS and VIRS, and transcodes between Y/C, Y/688, Y/R-Y/B-Y, and composite — all outputs available with any input type. Time base correction for 1/2" and 3/4" VCRs in Betacam, Betacam SP, MII, U-Matic, U-Matic SP, Hi-8, S-VHS, and ED Beta formats.

Ideal for down-link cable and wide bandwidth broadcast applications, 7.5 MHZ products feature the same reliability and high operating standards as all Prime Image TBCs and Synchronizers.

Find out more about this dynamic new line of TBCs and Synchronizers. Write or call Prime Image today.

Flat at 7 MHz, the 7.5 MHZ Series shows ultra stable signal response at a full 7.5 MHz with little or no degradation.



The 7.5 MHZ Series faithfully produces a 2T K factor of less than 0.25%.

These photos show actual waveform outputs produced by an off-the-shelf 7.5 MHZ unit.



Prime Image, inc. 19943 Via Escuela, Saratoga, California 95070 (408) 867-6519, Fax: (408) 926-7294, Service: (408) 926-5177,

East Coast: (301) 544-1754, Central: (217) 787-5742.



TABLE 3. — OPERATIONS STAFF PROFILE*

	ALL MARKETS		TELEVISION					RADIO					
Operations	Total	Total TV	Top 50	Top 100	Below Top 100	Non- Comm.	Total Radio	Top 50	Top 100	Below Top 100	Non- Comm		
Salary Level	%	%	⁶ / ₀	%	%	%	%	%	%	%	%		
Less than \$15,000	10.1	3.6	2.6	5.1		6.3	22.8		16.7	45.5	18.5		
\$15,000 to \$24,999	30.4	27.7	14.5	17.9	50.0	41.7	35.6	50.0	33.3	36.4	33.8		
\$25,000 to \$34,999	28.0	28.7	25.0	38.5	31.3	25.0	26.7	25.0	33.3	18.2	29.2		
\$35,000 to \$49,999 \$50,000 to \$74,999	19.9 9.8	23.6 13.8	25.0 27.6	28.2 7.7	15.6 3.1	22.9 4.2	12.9	12.5	16.7		16.9		
\$75,000 or more	1.7	2.6	5.3	2.6		4.2	2.0	12.5			1.5		
No response								7.1.7.1					
Median =	\$28,373	\$37,429	\$39,737	\$31,667	\$25,000	\$25,833	\$22,750	\$25,000	\$25,000	\$16,667	\$24,09		
Received Salary Increase During Past Year Percentage of increase	77.0	81.0	84.2	82.1	71.9	81.3	69.3	50.0	83.3	54.5	75.4		
Less than 3%	5.7	6.7	5.3		15.6	8.3	4.0			4.5	4.6		
3% to 4%	21.3	23.6	26.3	25.6	18.8	20.8	16.8			22.7	18.5		
5% to 9%	39.5	41.5	44.7	43.6	31.3	41.7	35.6	25.0	66.7	22.7	38.5		
10% to 14%	3.4	3.1	3.9	5.1		2.1	4.0		34.14	4.5	4.6		
15% or more No response	6.1 1.0	4.6 1.5	2.6 1.3	5.1 2.6	3.1 3.1	8.3	8.9	25.0	16.7		9.2		
Median =	5.0	5.0	5.0	5.0	5.0	5.0	6.0	12.0	6.0	5.0	6.0		
Fringe Benefits Received (Adds to more than 100% due to multiple answers)	81				0.0	0.0	0.0	12.0	0.0	3.0	0.0		
Medical insurance (paid)	79.7	81.0	78.9	82.1	75.0	87.5	77.2	87.5	83.3	59.1	81.5		
Dental insurance (paid)	51.7	56.9	56.6	51.3	56.3	62.5	41.6	62.5	33.3	13.6	49.2		
Life insurance (paid)	62.5	67.7	68.4	66.7	59.4	72.9	52.5	62.5	33.3	45.5	55.4		
Sick leave Vacation	88.9 94.3	93.8 97.9	90.8	97.4	100.0	91.7	79.2	100.0	100.0	54.5	83.1		
Stock purchase plan	12.8	17.4	96.1 27.6	100.0 20.5	100.0 9.4	97.9 4.2	87.1 4.0	100.0 37.5	100.0	81.8	86.2 1.5		
Profit sharing plan	14.9	20.0	25.0	28.2	25.0	2.1	5.0	37.3	16.7	9,1	3.1		
Savings plan	22.6	28.7	47.4	30.8	12.5	8.3	10.9	37.5		4.5	10.8		
Pension plan	47.0	50.3	55.3	41.0	46.9	52.1	40.6	12.5	16.7	9.1	56.9		
Bonus Trade show/convention/	15.9	18.5	25.0	25.6	15.6	4.2	10.9	25.0	33.3	18.2	4.6		
seminar expenses paid	33.4	31.8	31.6	30.8	28.1	35.4	36.6	25.0	50.0	13.6	44.6		
Tuition refund plan	27.0	29.2	39.5	20.5	15.6	29.2	22.8	25.0	30.0	13.0	32.3		
Automobile furnished	4.4	6.2	5.3	7.7	15.6	11/15	1.0	.0			1.5		
No benefits	3.0	1.0	2.6				6.9			13.6	6.2		
Other No response	2.4 0.3	2.1	1.3		6.3	2.1	3.0 1.0			4.5	3.1 1.5		
ears in Present Job	0.0		2				1.0				1.5		
1 to 2	29.7	27.2	27.6	41.0	12.5	25.0	34.7	50.0	33.3	40.9	30.8		
3 to 4	20.3	21.0	23.7	12.8	25.0	20.8	18.8	12.5	50.0	9.1	20.0		
5 to 9	29.7	32.8	26.3	43.6	37.5	31.3	23.8	25.0	16.7	22.7	24.6		
10 to 14	11.8	10.3	13.2	2.6	9.4	12.5	14.9			13.6	18.5		
15 to 24 25 or more	5.4	7.2	6.6		12.5	10.4	2.0			4.5	1.5		
No response	1.4 1.7	1.5	2.6	_ 11.7.7	3.1		4.0 2.0	12.5		9.1	3.1		
Median =	4.0	5.0	4.0	4.0	6.0	5.0	4.0	2.0	4.0	4.0	1.5 4.0		
ears in Broadcast Industry	0.81			/									
Less than 5	7.8	6.7	5.3	5.1	6.3	10.4	9.9			9.1	12.3		
5 to 9	19.9	18.5	15.8	20.5	15.6	22.9	22.8	25.0	16.7	13.6	26.2		
10 to 14	24.3	24.6	17.1	35.9	34.4	20.8	23.8		33.3	22.7	26.2		
15 to 24 25 or more	34.5 11.8	37.9	46.1 13.2	30.8	34.4	33.3	27.7	37.5	50.0	31.8	23.1		
No response	1.7	10.8	2.6	7.7	6.3 3.1	12.5	13.9 2.0	25.0 12.5		22.7	10.8		
Median =	14.0	14.0	16.0	14.0	14.0	14.0	13.0	20.0	15.0	15.0	12.0		
o Part-Time or Free-Lance Work													
Yes No	44.6	46.2	47.4	33.3	40.6	58.3	41.6	62.5	33.3	31.8	43.1		
No response	53.7 1.7	52.3 1.5	50.0 2.6	66.7	56.3 3.1	41.7	56.4 2.0	25.0 12.5	66.7	68.2	55.4 1.5		
Education	1.7	1	2.0		3.1		2.0	,2.3			1.3		
High school	11.5	10.8	7.9	12.8	21.9	6.3	12.9	37.5	33.3	27.3	3.1		
Some college	26.7	28.7	25.0	25.6	43.8	27.1	22.8	12.5	16.7	27.3	23.1		
College grad (bachelor's degree)	50.0	52.3	59.2	51.3	34.4	54.2	45.5	37.5	33.3	40.9	49.2		
College grad (master's, Ph.D.)	11.8	9.2	6.6	12.8	4 · · · ·	16.7	16.8	40.5	16.7	9.1	21.5		
Technical school Other	12.5	11.8	13.2	10.3	9.4	12.5	13.9	12.5		27.3	10.8		
No response	2.4	2.6	2.6	2.6	6.3		2.0	12.5			1.5		
ge, Years				0							1.0		
Under 25	7.4	4.6	3.9	2.6	3.1	8.3	12.9	12.5		18.2	12.3		
25 to 34	32.8	33.8	30.3	41.0	37.5	31.3	30.7	12.5	66.7	31.8	29.2		
35 to 44	42.2	43.6	48.7	43.6	46.9	33.3	39.6	50.0	33.3	31.8	41.5		
45 to 54	11.1	12.3	11.8	10.3	1112	22.9	8.9	12.5	27.47	18.2	6.2		
55 to 64	3.7	3.1	2.6		6.3	4.2	5.0				7.7		
65 or over No response	0.3 2.4	2.6	2.6	2.6	6.3		1.0 2.0	12.5			1.5		
Median =	37.0	37.4	38.0	36.2	36.3	38.1	36.3	37.5	32.5	34.9	1.5 36.9		
	00	5	55.0	00.L	00.0	55.1	00.0	07.0	02.5	07.0	00.9		

^{*}Operations staff: operations manager, station manager, production/program manager.



See what you sound like.

The VM 700A just added audio!

Now you can get *combined* video and audio performance reports with one powerful monitoring and measurement package — the industry-leading Tek VM 700A in NTSC, PAL and Dual Standard PAL/NTSC versions.

Just specify Option 40 with your instrument, and it's all at your fingertips. Audio measurements like distortion, phase and crosstalk in automatic as well as manual modes. Unique real-time spectral display of audio frequencies. Stereo audio monitoring. Plus the VM 700A's full set of video measurements.

What's more, with our new ASG 100 Audio Signal Generator, you can insert test tone sequences in the audio line to perform automated measurements with the VM 700A Option 40. In 30 seconds or less you can characterize the audio performance of studios, STLs, transmitters and satellite uplinks completely.

But don't just read about it. Call your Tek representative to arrange a demonstration. And see what you sound like!



Tektronix

This may indicate that the smaller radio and TV stations are relying on parttime, retired or consulting engineers. It's possible that a part-time engineer or professional consultant would have less use or desire to obtain SBE certification.

There is one other factor that indicates the benefits of SBE certification — salary. The data shows that the highest percentage of respondents with SBE certification had salaries in the \$35,000 to \$49,999 range (33%). Conversely, the highest percentage of respondents without SBE certification had salaries in the \$25,000 to \$34,999 range (27%). As in years past, SBE certification pays.

The future

It doesn't take a rocket scientist to recognize that broadcast engineering has changed dramatically in the past 15 years. Those left in the industry should realize that things are not going to return to the old days of large technical staffs in radio and TV stations. If you're one of the few who believes that's going to happen, I feel sorry for you.

I was recently invited to speak before the Mexican version of SBE — AMITRA. While in their country, I learned a lot about the Mexican broadcast industry. In

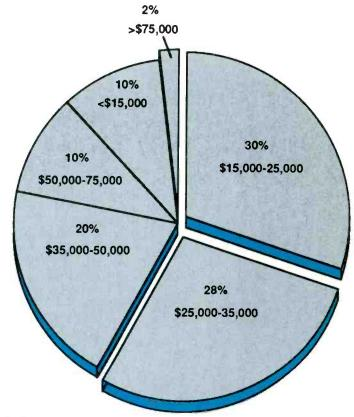


Figure 5. Percentage of operations respondents listing a salary within the categories shown.

More Power To You.

MAXIMUM VELOCITY AND MINIMUM ATTENUATION

That's what MYAT rigid line and RF components deliver. We manufacture them using highest quality pure copper or aluminum, and thoroughly test each one before shipping. Princeton University's Plasma Physics Laboratory evaluated MYAT performance, and chose our components for their research reactor.

RELIABILITY AND LONGEVITY

They're important to you—and to us. So we use non-galling silver plated beryllium copper contact springs, brass elbow reinforcements and pure virgin Teflon inner supports. Every MYAT rigid line section and component is warranted for a full year. That's why you'll find the bright blue MYAT logo in transmitters and systems by Harris, Acrodyne, QEI, Micro Communications and Broadcast Electronics. And at thousands of broadcast stations worldwide.

SERVICE AND SUPPORT

Need a replacement fast? Check our catalog—virtually every item listed is ready for immediate shipment. Not sure what you need? Ask a MYAT engineer for technical assistance. Unusual requirements? Our computerized design and testing facilities turn them into "routine" projects. We did it with high-power 93/16" 50 Ohm line for KGON-FM's multi-station tower, and we can do it for you.

Whether you're planning a new tower, upgrading an older installation, or coping with an emergency, MYAT power is as close as your phone. Put it to work in your RF transmission system. Contact your RF distributor, or phone us at (201) 767-5380.





Manufacturers of RF transmission equipment since 1951.

40 Years of Experience, 40 Years of Excellence.

380 Chestnut Street • P.O. Box 425 • Norwood, NJ 07648 • Tel (201) 767-5380 • Fax (201) 767-4147

Circle (27) on Reply Card

The PROM-SLIDE™



the card to play

Whether you're frustrated with maintaining your old master control slide chain, or tying up expensive equipment for those same few stills, the Leitch **PROM-SLIDE™** is what you've been waiting for.

This single compact card will ensure that your station ID, logo, standby message, or custom test signal is always available, with full color frame resolution, at the input of your switcher.



Play your cards right and call us today to find out more about the **PROM-SLIDE™**.



Leitch Video of America Inc., 825K Greenbrier Circle, Chesapeake VA 23320 - Tel: (804) 424-7920 or (800) 231-9673 Fax: (804) 424-0639 Leitch Video International Inc., 10 Dyas Rd., Don Mills, Ont., Canada M3B 1V5 - Tel: (800) 387-0233 Fax: (416) 445-0595 Telex: 06 986 241

TABLE 4. — MEDIAN SALARY SUMMARY FOR 1989 and 1990, TV

		of Marchine	1989 SURVE	*		1990 SURVEY						
Category	All Markets	Top 50	Top 100	Below Top 100	Non- Commercial	All Markets	Top 50	Top 100	Below Top 100	Non- Commercial		
Management	\$63,125	\$75,000	\$62,500	\$72,500	\$55,550	\$66,964	\$89,286	\$66,667	\$66,667	\$48,125		
Engineering	\$34,500	\$45,800	\$31,300	\$24,250	\$32,100	\$35,556	\$47,000	\$30,652	\$27,222	\$31,154		
Operations	\$33,850	\$45,950	\$35,000	\$24,150	\$30,500	\$37,429	\$39,737	\$31,667	\$25,000	\$25,833		

TABLE 5. — MEDIAN SALARY SUMMARY FOR 1989 and 1990, RADIO

			1989 SURVE			1990 SURVEY					
Category	All Markets	Top 50	Top 100	Below Top 100	Non- Commercial	All Markets	Top 50	Top 100	Below Top 100	Non- Commercial	
Management	\$34,200	\$62,500	\$25,000	\$35,000	\$33,650	\$35,000	\$60,000	\$30,000	\$32,692	\$35,882	
Engineering	\$29,000	\$39,650	\$29,000	\$21,750	\$27,000	\$28,871	\$40,625	\$28,636	\$22,153	\$26,333	
Operations	\$23,600	\$30,550	\$25,000	\$21,750	\$23,750	\$22,750	\$25,000	\$25,000	\$16,667	\$24,091	

TABLE 6. — MEDIAN SALARIES ACROSS ALL MARKETS

		TELE	/ISION	MANUFACTOR OF THE PARTY OF THE	RADIO						
Category	1987	1988	1989	1990	1987	1988	1989	1990			
Management	\$61,250	\$61,500	\$63,125	\$66,964	31,900	\$33,000	\$34,200	\$35,000			
Engineering	\$34,300	\$34,700	\$34,500	\$35,556	\$25,800	\$26,600	\$29,000	\$28,871			
Operations	\$30,900	\$28,900	\$33,850	\$37,429	\$20,950	\$21,300	\$23,600	\$22,750			

TABLE 7. — MEDIAN VALUE PROFILE OF BROADCASTERS (Radio and TV Combined)

Category	MANAGEMENT				NGINEERIN	G	OPERATIONS			
	1988	1989	1990	1988	1989	1990	1988	1989	1990	
Salary Level	\$42,500	\$42,100	\$45,500	\$31,000	\$31,900	\$32,821	\$24,200	\$28,100	\$28,373	
Received Salary Increase	56.2%	56.2%	51.2%	74.6%	67.8%	73.2%	69.8%	75.7%	77%	
Amount of Increase	7.6%	7.4%	6%	5.9%	5.8%	5%	6.7%	5.7%	5%	
Years in Present Job	6.7	7.0	7.0	6,4	7,5	60	4.5	4.2	4.0	
Years in Broadcasting	21,2	26.0	23.0	16.3	16.9	17.0	13.8	15.4	14.0	
Does Free-Lance Work	28.1%	32.1%	33%	47.9%	47.3%	45%	50.4%	56.2%	44.6%	
College Graduate	63.8%	64.8%	60.5%	30.5%	32.9%	30.7%	59%	60.6%	60.5%	
Age, Years	44.8	53.6	47.1	39.1	39.9	41.3	34.7	37.4	37.0	

many ways, I believe they are 10 years ahead of us.

In the United States, we have a median of two engineers per radio station. That's down 26% in only four years. Although we complain vehemently (justifiably so) about the loss of jobs, we need only look to our Southern brothers to see how efficient a station can really be.

In Mexico, there are three radio stations per engineer. No one is suggesting that our industry could, or should, operate with

such small staffs. Even so, the difference does suggest that technology and the drive for profits will continue to create pressure for engineers to be more efficient. This may mean smaller staffs. On the other hand, this pressure also creates new opportunities for those who are knowledgeable and want to work.

As technology becomes more complex, the ability for non-technical people to understand it becomes even more difficult. Station managers will increasingly rely on


the technical people they trust to make technical decisions for their stations. The high cost of new technology prohibits making purchasing mistakes. Stations can't afford to purchase the wrong equipment. That's where the successful engineers of the '90s come in.

The survey form always asks for comments on trends and issues in the broadcast industry. Although there are plenty of nay-sayers and complainers, this year's

Continued on page 99

ATRUE

SHOPPING NETWORK





start to finish because it responds to the production company's various needs extremely well. They shoot on Sony Professional Video's top-of-the-line DXC-M7 cameras. Whether recording sun filled back yards or dimly lit studies and dens, the cameras adjust to the many different lighting situations found in the homes. Thanks to the excellent pictures generated by the cameras, the homes look their best, making the realtors' jobs easier. The cam-

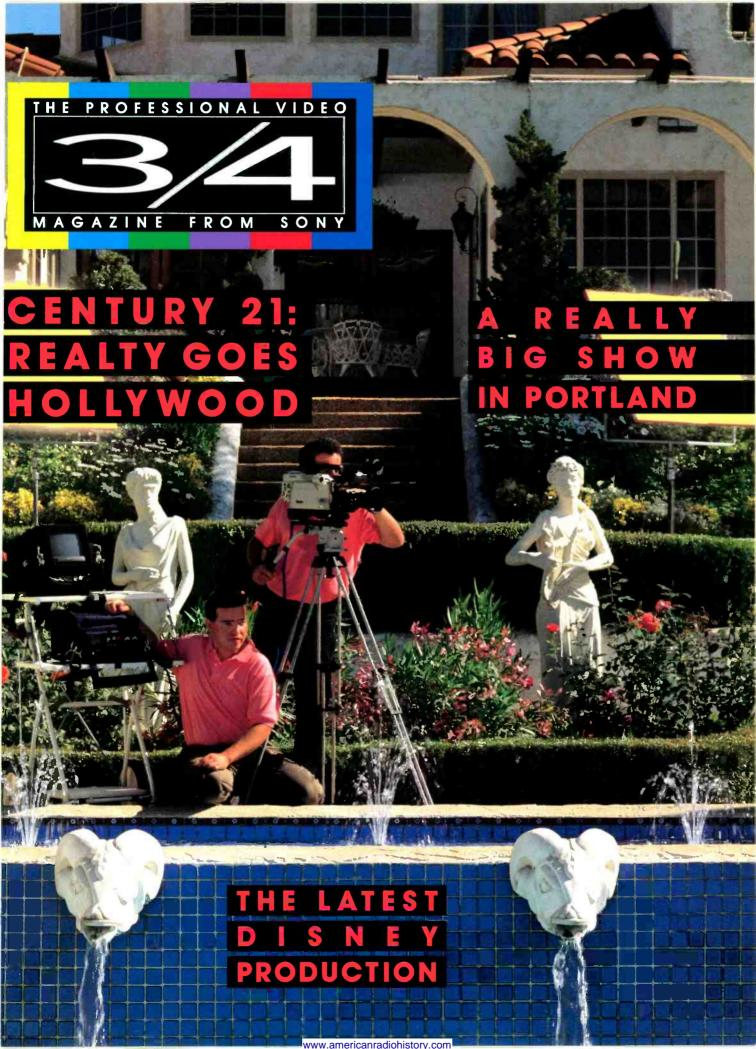
Garden Grove, CA—It's among the richest real estate markets in the world. From its modest bungalows to its sprawling mansions, Southern California stands alone. The buying and selling is frenzied. And so is the competition among realtors. To make a difference in that crowded market, you must make a big impression.

For one of the most successful area realtors, Sony video is helping to provide that competitive edge. To showcase more homes more effectively, some two dozen Century 21 offices in the Los Angeles area (including four of the top ten Century 21 offices in the USA) now promote their properties on a cable TV program called *Showcase of Homes*.

"Think of how much time and effort go into one agent's showing one potential buyer a single property," explains David Loveless, general manager of Brighton Communications, the company that produces *Showcase of Homes* for Century 21. "With every nightly broadcast of *Showcase of Homes*," he says, "we help our Century 21 clients spotlight properties to hundreds of thousands of potential buyers." *Showcase of Homes* appears five nights a week on cable systems from Los Angeles to San Diego.

'We get new listings every day from Century 21," Loveless explains, "and we go out with our Sony equipment to shoot the houses, inside and out." Each video provides a full tour of the house and its setting. What's more, Brighton's team also shoots video profiles of neighborhoods throughout the area. "Southern California is so big and so varied," Loveless says, "video is the only way to give potential buyers an in-depth look at neighborhoods they might never even consider otherwise." In short, video helps Century 21 overcome distance, conquer time, expand market potential, and make every agent's inperson sales calls much more meaningful.

Brighton uses Sony equipment from



Developing an engineering budget

Building a technical budget is a valuable process for engineers.


By Ronald F. Balonis

Broadcast engineers and business managers generally have little in common. The engineer is concerned with achieving technical or operational goals, the manager is interested in the costs of achieving them. In today's broadcast world, however, they cannot disagree on the importance of the bottom line, because it supports the structure of any broadcasting entity. Today, broadcasting is a big business, incorporating more than 10,000 radio stations. It's a competitive world, in which each station fights for listeners, and battles other media for supporting revenue.

From a business standpoint, it takes more than the best sound, the glitziest equipment or the most aggressive sales force to achieve a profit and maintain the bottom line. In any competitive business, it takes planning, coordination and control over resources and operations. It requires a budget, a budget-building process, and a shared bottom-line mentality.

A budget is a deceptively simple list of numbers that result from the budgeting process. That process is an effective business tool, because it forces thinking in terms of functions, and sharpens decisionmaking. It helps locate problems, coordinate activities and facilitate objective, goal-oriented planning and evaluation of the operation.

Balonis is chief engineer at WILK-AM, Wilkes-Barre, PA.



Although operating within a budget may seem like a handicap because of the control and accountability it represents, for the engineer it can become a useful tool for improving maintenance and the overall technical operation. Broadcast engineers are planners, builders and problem solvers. But their electronic and mechanical skills exists within the lessunderstood business environment. For the engineer, budgets and the budgeting process provide a way to tie the technical and business worlds together to achieve both the technical goals and a solid bottom line.

The budgeting process requires the definition of plans, projects, problems and needs in dollar amounts instead of just operational or technical ones. This requires today's facts and figures to make realistic projections of costs and expenses for tomorrow.

Budgeting is more than a cost-projection

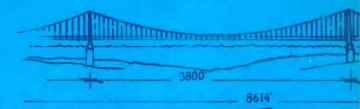
process; it is also a planning, scheduling, organizing and future forecasting process. It requires an objective and reflective look at how a station operates, and at how and why things are done. It provides a means of cost/benefit analysis for the technical side of a radio station. It also furnishes a method of charting a technical course or master plan for the facility, rather than just responding to one technical crisis after another.

The budgeting process provides an objective method of self-evaluation for a station's technical operation, systems and equipment. Its documentation lets you know when something needs to be replaced because it's either worn-out, too costly to maintain, out-moded, or too inefficient. The budgeting process can also document the reasons, need, and time for capital expenditure for a technical improvement - a new console, audioprocessing hardware, antenna or transmitter. It is an effective way to keep the technical facilities in sync with a station's marketing and programming goals, and with radio's ever-changing technology.

An engineering budget plan

This engineering budget plan represents one generic example of many possible approaches to the budgeting process. The engineering benefit is in the analytical

BRIDGING THE GAP.



CABLE SUPPORT



BARCO intelligence—spanning the distance between independent products to create an intelligent system.

The BARCO BVRS Routing Switcher extends the concept introduced by the Emmy Award-winning. BARCO CVS monitor, the first broadcast monitor crafted with micro-processor control of every function. Designed to accept any composite or component source, the routing switcher reaches new horizons in flexibility, and can be easily expanded to meet future needs. Used in conjunction with the CVS monitor, the switcher provides an unambiguous on-screen source or "destination" ID, while the monitor functions as a menu-driven remote control panel for the routing switcher.

BARCO, Inc. 1000 Cobb Place Blvd. Kennesaw, Georgia 30144 (404)590-7900 Fax: (404)590-8042

Northeast: (201)729-0710 Southeast: (404)590-7900 Midwest: (708)213-3114 Western: (916)631-8113

Circle (36) on Reply Card





it's invested in your future.

New era

It's been said already, but it's worth repeating: Times have changed and we're not going back to the "good old days." Tomorrow's successful engineer will have a different set of skills. The engineer must be technically competent, just as before, but new skills are required.

The engineer will communicate effectively. Writing and speaking skills won't be foreign skills. Engineers will have to come out of the back room and into the front office.

The professional image projected by tomorrow's successful engineer will be the key. For some, that may require a simple change of clothes or a reorganized office. Others will have a more difficult time making the transition.

The concept of team playing will be important. No longer the guru of the electronic mountain, tomorrow's successful engineer will be the team leader. The engineer will lead the station through the maze of electronic technology, selecting only those devices that improve the station's performance, image and bottom line.

Finally, the successful engineer will never leave school. Because technology is running in fast forward, so too must the people who install, maintain and manage it. Having to understand the operation of discrete transistors will become as obsolete as the RCA tube manual. Continual professional growth will not be an option.

These five levels combined represent the skills needed to be a successful engineer. Remember, these factors are not unique to broadcast engineering. If used effectively, they can make you a winner in whatever field you choose.

SBE certification — key to success

The SBE certification program is designed to raise the professional status of broadcast engineers by providing standards of professional competence. The program is the only industry-recognized certification program that was designed by and for broadcast engineers. Following are the four basic levels of certification and their requirements:

Broadcast Technologist:

- Pass a proficiency test. No experience required.
- Show proof of holding an FCC firstclass license that has been renewed as a lifetime general-class license, and have two years continuous or three out of five years satisfactory service in broadcast

Technical schools presently SBE certified:

Department of Communications University of Wisconsin-Platteville Platteville, WI 53818 Att. Dave Westerman 608-342-1379

Telecommunications Division Mercer County Community College 1200 Old Trenton Road Trenton, NJ 08690 Att. Walt Gradzke 609-586-4800

John Wood Community College 150 S. 48th St. Quincy, IL 62301 Att. Tim Morrel 217-224-6500

Queensborough Community College Bayside, NY 11364 Att. J.R. Carver, Ph.D. 718-631-6262

Cayuga Community College Franklin Street Auburn, NY 13021 Att. Donald Fama 315-255-1743

Milwaukee Area Technical College 1015 N. 6th St. Milwaukee, WI 53203 Att. Tom Otavi 414-271-1036

Rogers State College Will Rogers and College Hill Claremore, OK 74017-2099 Att. Tom Needham 918-341-7510

Ohio University-Zanesville 1425 Newark Road Zanesville, OH 43701 Radio-TV Department Att. Tim Frye 614-453-0762

Mitchell Vocational Technical School 821 North Capital Mitchell, SD 57301 Att. Dan Muck 605-995-3024 Pasadena City College 1570 E. Colorado Blvd. Pasadena, CA 91106 Att. Keith Kintner 818-578-7216

Bates College 1101 S. Yakima Ave. Tacoma, WA 98405 Att. Michael Scott

Virginia Western Community College P.O. Box 14007 Roanoke, VA 24038 Att. Wayne Michie, chairman Engineering/Industrial Technologies Division 703-857-7275

AFRTS Technical Training Program 3420th Technical Training Group/ 560th Signal Battalion Lowry AFB, CO 80230 Att. Howard F. Egan 303-370-2794

Technical schools undergoing the SBE certification review process:

Hocking Technical College Nelsonville, OH 45764 614-753-3591

Navarro College 3200 W. Seventh Ave. Corsicana, TX 75110 Att. Henry Wooten 214-874-6501

Yuba College 2088 N. Beale Road Marysville, CA 95901 Att. David Buchla 916-741-6700

Brown Institute 2225 E. Lake St. Minneapolis, MN 55407-1900 Att. Dick Kruse 612-721-2481

Napa Valley College Napa, CA 94558 Att. Gary Vann 707-253-3258

Table 1. Technical schools with SBE-certified programs, and schools with programs under review for certification. For the latest information about schools in your area, contact the SBE office.

or broadcast-related industry.

Broadcast Engineer:

 Five years experience in a broadcast or broadcast-related industry and pass a proficiency examination.
 Separate tests are given for the radio and TV levels.

Senior Broadcast Engineer:

 Ten years experience in a broadcast or broadcast-related industry and pass a proficiency examination. Separate tests are given for the radio and TV levels.

SBE Professional Broadcast Engineer:

• Twenty years experience in broadcast or broadcast-related industry, be recommended by a senior or SBE professional broadcast engineer, and have one additional reference from a certified senior or professional broadcast engineer and a reference from at least one person who has supervised his or her work.

UP HERE-TO BE A LEADER YOU HAVE TO PERFORM!



Circle (35) on Reply Card

applications of 1-4 kW. Our ECFM and EHFM antennas are designed for

ations. The CP-1000 and HP-1000 FM antennas are suitable for lower power

Cablewave Systems

to sound fiscal practices.

Many engineers have never developed a budget, much less followed one. They may or may not have been told how much money is allocated for engineering. If you don't control your budget, schedule a meeting to discuss it. You shouldn't have to go to the manager for permission to purchase most items. However, neither should the manager wonder where the station's money is being spent.

Level V: Professional growth

The uppermost level on our engineering success pyramid is professional growth. When your station is sold, whether you'll be kept depends on many of the things we've discussed. However, in addition to your current skills, one of the factors that may be used to determine your future is evidence of your efforts to grow professionally. A person who takes the time to study and learn new skills is more likely to be retained (or hired) than someone who hasn't.

I'm not saying you have to go back to college and get an advanced degree. What's important is that your skills are kept current to cover new technology.

There are at least four ways to accomplish this task. First, you can attend professional conventions. They offer excellent opportunites to learn. If you can't afford. to go, there are alternatives. The SBE convention is extremely cost-effective and provides high-quality technical seminars. This year's show was held in St. Louis earlier this month. Next year's show will be held in Houston. Budget now so you

The second way to improve yourself is through local SBE meetings. The programs are often presented by manufacturers and others qualified to help you learn new skills.

A third way to grow professionally is through structured training programs. The NAB offers several seminars each year. A popular seminar is the one on engineering management. It teaches engineers about the skills needed to manage people and resources. Contact your local community colleges and trade schools about training. They often have night classes you could attend. A list of technical schools offering SBE-certified programs is shown in Table 1. These schools can provide training in electronics to help build that first level of the success pyramid. Completing the required program can either get

you certified or help to build credits toward recertification. Additional schools are currently being reviewed by the SBE. Before you make a decision on where to receive training, call the SBE office for the latest list of schools.

The final way to improve your skills is through SBE certification. The SBE certification program helps you advance your skills and provides rewards for your efforts through an industry-recognized program. Holding SBE certification is proof to the entire industry that you've achieved a certain level of technical competence. A related article, "SBE Certification - Key to Success," pg. 62, describes the four certification levels and minimum qualifications.

SBE certification can also come in handy when you ask for a raise or promotion. Is SBE certification worth the effort? Ask those certified engineers who earn \$1,300 to \$6,550 more than noncertified engineers. The annual Broadcast Engineering salary study (in this issue on page 26) shows that SBE-certified engineers tend to earn more than noncertified engineers.

Ask your station to pay for your education. Your boss should know that you're trying to improve your skills. Besides, the station is more likely to be supportive if

CAMERA REMOTE CONTROL THE SENSIBLE WAY



Telemetrics - for over 20 years the innovators of camera control systems.

Control Pan-Tilt-Trolley-Zoom-Focus

with

- Simple Joystick Panel
- Presetable Shot Panel
- Touch Screen Panel
- Computer RS-232/422

thru

- Multicore Cable
- Twisted Pair
- Telephone Modem

Telemetrics

Valley St. Hawthorne, N.J. 07506 For Information Call (201) 423-0347



You know you have a need...



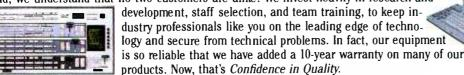
Simple choice?

Some companies would like you to believe that purchasing broadcasting and post-production equipment is a simple choice.

If you have a need for routers, automation, machine control systems, master control systems, production switchers

and/or custom applications, include Utah Scientific in your equipment analysis.

Because of Utah Scientific's thousands of extremely satisfied customers throughout the world, we understand that no two customers are alike. We invest heavily in research and



Utah Scientific makes your choice much easier. Contact 1-800-453-8782 or (801) 575-8801.



Continued from page 54

probably wearing a suit jacket, dark slacks, white shirt and tie. Before you say these people don't work on dirty equipment, ask yourself the last time you spilled toner on yourself or the floor. I can't think of anything in a radio or TV station that holds more potential for soiling your clothes than the black toning solution used in copiers. Despite this potential for soiling clothes, these companies recognize the importance of their employees looking professional.

Think about what you wear to work. Does your attire project a professional image? If all you've ever worn is jeans and a T-shirt, the change will be difficult. Even so, if you're interested in surviving the turmoil in today's market, consider your image carefully. Remember, the image you project may not fit into the new company's plans.

Level IV: Team member

If you ask 10 engineers to name the goals of their stations, nine of them probably wouldn't know. Engineers, for many reasons, have been the last to be perceived as part of the station's management team. Frankly, that's largely our fault.

Engineers have for years set their own agendas and enjoyed a great deal of independence. I don't know any engineers who punch time clocks or keep rigid office schedules. Therein lies part of the problem. Independence can result in the opposite of team playing. If you are not participating in the everyday decisions made at your station, you're missing a lot of opportunity.

Some engineers don't want to be part of a team. They simply want to be left alone to fix equipment. If this is the case, prepare for the worst.

Station goals

To be an effective team member you have to understand the game plan. This means understanding the goals of your station. You have to know what the manager is trying to accomplish (it's more than just selling air time) and the image that is being projected.

The decisions you make on equipment must reflect the long-range goals of the manager. You may plan on purchasing new audio processing and even have it in your proposed budget. But, what if the manager is planning on a satellitedelivered service that will specify the type of processing to be used? Instead of deciding what to purchase and then trying to figure out how to use it effectively, reverse the process.

First, become familiar with the goals of the station. Discuss the station's plans with the manager and be sure you understand them.

This is the area where some engineers



fail miserably. They can repair almost anything, but they are unable to view technology from the manager's perspective. It probably makes no difference to a manager whether the console has 10 or 12 input channels. But, if that difference would make it easier for the morning announcer to air the commercials and reduce mistakes, then it's an important factor. You must be able to analyze the needs and explain them in terms that are important to the manager.

Now it's time to consult the rest of your team. Many of today's equipment purchases affect multiple departments. For instance, a cartridge-based automation system doesn't affect just the engineering department. The traffic, accounting, operations and maintenance departments are also affected by such a decision. You can't make an informed decision about what to buy if you don't ask others for their input. That's why it's so important to use a team approach.

Technology experts

Engineers are, and always will be, the technology experts. Operators, producers and others may contribute to the decisionmaking process, but they don't make the final decisions. The equipment used in today's stations is complex. Most important, the equipment usually must interface with a host of other devices. Although the operators may know the value of a specific feature, they are not skilled enough to know whether a particular product will work with other devices within the station. The engineer is the only one qualified to know whether box A or box B will work with the rest of the station's equipment. The engineer will always be the key to an effective and profitable broadcast operation.

Be the team leader. You orchestrate the decision-making process. Recruit the other team members and direct the review process. Then, based on their needs and the station's needs, you decide what to buy. The result will be the best-suited product for the staff and the station. You will be seen as the professional who integrated the entire process.

Fiscal responsibility

In addition to being the technology expert, successful engineers must understand the financial operation of their station. This is also a part of being a team member. Instead of avoiding the use of debt service or return-on-investment (RIO), learn what they mean to your department. Accept your share of fiscal responsibility by showing the manager that your decisions are designed to support the need to make a profit.

Managers want to know what effect the new hardware will have on the bottom line. They understand that it's going to cost something, that's usually not the primary objection. What they want to know is how the new equipment can improve the station's product and reduce expenses.

Today, few managers will buy technology for technology's sake. It's your responsibility to look for ways to use new technology to improve the station's product and to reduce costs. These two criteria are not mutually exclusive. However, buying a product that performs one task at the detriment of another is not a solution either.

If you see a way for the station to make money, tell the manager. Show how the purchase will affect the bottom line. Use financial and technological reasons to justify the purchase. Remember, you are the most qualified person in your station to show how to best use new technology. All you have to do is show how the technology will make money.

Finally, learn how to operate your department on a strict fiscal budget. If you don't have a specific budget, develop one. Review your expenses for the past year and project them for the next year or two. Armed with this information, present an engineering budget to your manager.

Once you've developed a budget, provide the manager with monthly reports. They are useful to you, and they show the manager that you also operate according



Yes, it's true that our new VPR-200 and VPR-250 D2 video recorders are

designed and built specifically for broadcast operations. It's also true that they offer the broadcaster

superior signal quality. But a much more important consideration is that these machines make *business sense*. Here's how.

You probably amortize
your recorders over 5 or 7
years, but the "200" and
"250" are built to be around
a lot longer than that—
you're not going to find any
"bent metal" here! Precision-milled
castings and pre-aligned guide
assemblies not only give you depend-

able long life, but also low mainten-



Time-code information, error messages, even audio level bargraphs can be displayed over a separate video output. On-board speakers reduce equipment costs, save rack space, and make installation easier.

reduce downtime.
We've given your operators some help, too.

For example,

ance costs.

Replaceable

easy access

components

heads and

these are the only D2 machines designed specifically for broadcast

that make it easy to change program length. With *program compression*, your operators merely enter the program length required and the machine does the rest. You get no bounce, no blur video, and recovery

of all four audio channels! And because all machine selections are clearly displayed and easily changed without cumbersome menus, operator training time and operator errors are significantly reduced.

Then there's virtually instant lock-up and $60 \times$ shuttle

speed to save you time and money,

Streamlined control functions reduce operator errors and cut training costs. All machine selections are clearly displayed and easily changed without cumbersome menus.

The VPR-200 mounts all 3 cassette sizes for flexibility from spots to movies.
The VPR-250 handles small and medium size cassettes if that's all you


need



plus air lubricated tape guides, and ... but you get the idea.

You may not have thought of video recorders as "business machines" before, but we think your first VPR-200 or 250 will change your mind. Call **1-800-25AMPEX** for more information.

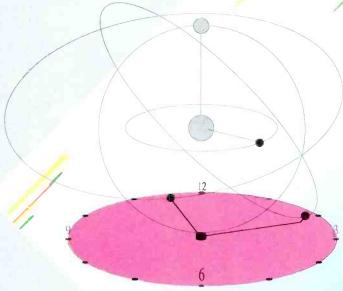




Video Timing Analyzer TIF

SC/H phase ?
Yes, and lots more !
Jitter,

•••



Digital measurement of all timing parameters



Call or write for full details

D-8000 München 80 Postfach 80 14 69 Telex 523 703 (rs d) Telefax (0 89) 41 29-21 64 Tel. internat. +(49 89) 41 29-0



An independent concern, founded in 1933, 5000 employees, represented in 80 countries Design and turn-key installation of systems with software and servicing. Calibration, training and documentation.

I've known a few who were sharp enough to detect problems and suggest solutions before anyone else did. Even if your manager doesn't seem to care about what brand of console you buy or how old the limiter is, you have a responsibility to make that information available. When it comes time to make that big capital request, you want the person who writes the checks to be on your side.

Teach the staff

The station manager isn't the only one you need to talk with about the station operation. The more you talk with others, the better you'll be able to determine needed technological improvements. These days, others are often involved in writing that check for new hardware. The problem is that most of them don't know the front end of a camera from the back end of a tape recorder.

How are you going to convince someone in this position (for instance, a business manager or program director) to support your request for new equipment? Rambling about better signal-to-noise, less blooming and smear won't work. The time to recruit someone to your team isn't on the day of the big game. Start earlier.

Take the business manager to lunch. It may be uncomfortable to use such tactics, but it's important. The fact is, you may need his support in the future, so gain that individual's confidence now.

Set up staff meetings to review the operation of new equipment. Don't assume that everyone read your memo on operating the new remote control. Chances are 80% of them saw the memo, 50% started to read it and perhaps 20% really did read it. That leaves 20% of the staff who may not even know there is a new remote control and 80% who don't understand fully how to use it.

Level III: Image

The image others have of you is based primarily on "looks." Whether you like it, looks matter. This applies to your personal appearance and to your surroundings. Let's look first at your surroundings.

When I began in broadcasting, the engineering office was called a shack, which carried a negative connotation. A shack is defined as a small crude building. If you're using the term, stop it. You don't refer to the program director's or business manager's offices as shacks, so why use it when talking about your work area?

If you don't have a clean, well-organized office, create one. Try to separate your office from the shop or repair area. This accomplishes two things. First, it provides you with a real office atmosphere where you can look and work like your fellow professionals, and it provides a place to conduct business. Second, it prevents your office from becoming a catch-all for equip-

ment and supplies. Let the office be an office — not your shop and vice versa.

The shop area should resemble those seen in computer magazines. You don't see trash, dirt and junk in a computer repair facility, and there are good reasons. Modern broadcast equipment should be handled only in clean areas. Placing that tape head on a bench covered in metal filings is certain to cause trouble.

Also, a clean repair area is important in improving your image as a professional. Suppose you took your \$1,200 video camera in to be repaired and the technician placed it on a dirty bench. What if the repair area had broken equipment stacked in the corner and test leads hanging everywhere? Would that repair area instill your confidence in the technician's abilities? Of course not, yet some engineers continue to believe that they can operate a service bench that looks like a combination junk yard and warehouse.

When the manager comes to see how you're doing on the repair of a camera or tape recorder, remember that appearances are everything. If your shop area looks

professional, your work will be perceived as professional.

Looks matter


Some of you may not want to hear this, but it's important. How you dress is critical to your success. Appearance is the single most important factor in forming a professional image.

When you meet new people, their first impression of you is formed in 10 seconds and is based entirely on your appearance. More than 80% of your perceived competence will be based on your appearance.

If the station's owner arrived unannounced, would you be properly dressed to go to lunch? Or, would you look like you just staggered in from a 2-week camping trip?

I've relayed this message for years, and someone always gripes about getting dirty repairing equipment. Well, pardon me, but that excuse doesn't (if you'll forgive the expression) wash.

Remember the last time you saw the IBM or Xerox copier technician? He was Continued on page 58





Point and shoot stereo!

Good stereo audio is now as simple as good mono. Because, now you can hold great stereo in one hand. Create stereo ambience on every ENG remote. Pick up stereo music or audience reaction in your studio without needing a degree in acoustics...just one carefully-placed microphone.

In the field, a single cameramounted AT825 creates well-balanced stereo, while the talent may use a mono lavalier or handheld microphone as usual. Fed to a stereo mixer, the ambient sound microphone provides authentic stereo for greater realism and impact. Even commercials can come alive with stereo.

Inside the AT825 windscreen, two precision unidirectional microphone capsules create a remarkably stable stereo image and true directionality — the result of closely matched, very uniform cardioid patterns. When mixed to mono, there are no peaks or dips in centered sound sources, due to careful electroacoustic matching of the element pair.

Each capsule is surrounded by acoustic foam, minimizing both transmitted and wind noise. An outdoor wind screen is also included. The AT825 frequency response is peak-free from 30 to 20,000 Hz with a switchable low-

pass filter built in. It can withstand SPLs up to 130 dB with less than 1% distortion. The AT825 can be powered from an AA battery or phantom power.

Find out how easily you can add stereo to every shoot. Write, call, or fax today.



Audio-Technica U.S., Inc. 1221 Commerce Drive, Stow, OH 44224 (216) 686-2600 • FAX (216) 688-3752

Circle (31) on Reply Card

Continued from page 49

must be able to build a station with blocks of technology to form a high-performance and efficient broadcast system. Without these skills, you can't succeed. Because it's easy to contract for services if you can't do the work, the manager will simply find someone who can.

As technology changes, those who manage it must also change. As a broadcast engineer, you must, of course, be able to troubleshoot and repair the equipment. But just as important, you must be able to see how to effectively use new technology to improve your station's product and bottom line.

Today, technical competence means more than just repair. You must be able to troubleshoot systems as opposed to components. Much of the equipment in TV stations is not repaired at the component level. It takes a different type of skill to locate and replace subsystems than it does to replace board-level components.

Competence also means being able to understand the entire station's technical operation. Interfacing a traffic computer with a library system is a typical situation. You must be able to coordinate such work, even if you'll never have to repair either computer.

Level II: Communication

You must be able to communicate effectively, which includes writing and speaking. Engineers, unfortunately, are often perceived as loners, wanting to be left alone with their electronic boxes, Many engineers do have poor communication skills, but it doesn't have to be that way. Here are some suggestions on how you can improve your own communications within the station.

The written word

Start by sending your boss a monthly report on engineering activities. Describe what you've done, what it costs, and the improvements that resulted. At first, this may seem hard. You may feel uneasy bragging about your work. If you don't brag about your successes and efforts, who will? Never pass up the opportunity to tell others about how you improved the station's operation.

Large stations often distribute newsletters or weekly memos to the staff. If your station doesn't do this, consider starting a newsletter. Even a brief memo can help inform everyone about a common problem or solution. With a little work, a newsletter or memo can become a 2-way communication tool.

When many engineers sit down to type a memo, look out. The result is typically a 2- or 3-page diatribe on what rules have been broken lately, what new features have been installed, and why some piece of equipment isn't fixed. If that's not bad



Figure 1. The engineering skills pyramid shows how each of the skills builds upon the others. Successful engineers today must have all five basic types of skills.

enough, the memos are often written in a condescending tone, treating the audience as though they had an IQ of 12.

Instead of talking down to your readers, keep your memos short and upbeat. Look for the positive in whatever changes have been made. When possible, mention someone else positively in the memo. This is even more important if the publication is seen as an official newsletter. People like to see their name in print if the report is

A newsletter or regular memo is an effective way to update the entire staff on station activities. Sometimes, engineers think they're the only ones doing new things in a station, but that's unlikely.

The accounting department may have a new payroll procedure, which affects employees' checks. The traffic department may have implemented new procedures that affect when equipment can be taken down for maintenance. The station may have been sold. The more communication that exists, the less likely anyone is to find themselves in trouble because they were not informed.

You don't have to do all of the work. I was able to recruit a secretary and promotions manager to help at my station. The result was a biweekly memo that didn't take a great deal of time.

There is another reason to give it a try. At one station, after publishing a newsletter for only six months, I was able to jus-

tify a complete desktop publishing system. Just think what you could do with such equipment - all purchased because you tried to improve the station's image and performance.


Teach the boss

Communication must also be verbal. The most critical communication is with your boss. Set up regular meetings and be sure your boss understands the basics of how the station operates. You don't have to be overly specific, but it's to your advantage to keep your boss informed on the station's operation.

There is another advantage to having your manager understand the basics — it's easier to justify capital replacements. Unfortunately, managers are sometimes considered simpletons when it comes to equipment. That is not a fair characterization, but there will always be some managers who don't know or care about the hardware. However, they're in the minority

It's important for your manager to know the ages of the transmitter or the on-air console. How can you hope to justify replacement if the person who signs the check doesn't know that the 20-year-old transmitter is on its last leg? Waiting until you can't get parts is not the way to justify replacement.

Most managers are pretty smart when it comes to the basics about equipment.



When we set out to produce the best image acquisition tool for field production, we knew the competition would be heavy. Which is exactly why the Sony BVW-400 comes out on top.

No other imaging device puts such extraordinary performance into such a compact, lightweight camcorder.

The BVW-400 Betacam SP® camcorder is engineered with Sony's most advanced CCD sensor technology—the Hole Accumulated Diode (HAD)
768 FIT chip. So you can shoot video with 700 lines of resolution. With virtually no vertical smear.

At the same time, the BVW-400 weighs only 15 lbs. It's just 15 inches long. And its low profile offers an unobstructed peripheral view.

 $\label{eq:theorem} \mbox{There's also an optional adapter for simultaneous Betacam SP$^{\circledcirc}$ recording on an external VTR.}$

All this performance in such an easy-tohandle package will give you a degree of creative flexibility that you've never had before.

Of course, when you consider Sony is the originator of one-piece technology, a camcorder this good should come as no surprise.

For more information about the BVW-400, call 1-800-635-SONY.

After all, while a camcorder should be designed to weigh as little as possible, its performance should never be taken lightly.

SONY

BROADCAST PRODUCTS

If you're looking to image in field prowe suggest you lose a



The broadcast engineer and changing technology

Engineers need new skills to survive in the shark-infested waters of broadcast engineering in the '90s.

By Brad Dick, editor


You heard the rumor about the station being sold, but nothing prepared you for the sale being approved so quickly. "There won't be much in the way of staff changes," your boss says. There's some hope, you think to yourself. However, from what you've heard about the new owners, it could be a rocky time, especially for the program director — and you. The new owners want to change formats and they have a reputation for bringing in their own team to run new properties. You begin to wonder whether you've been sold out in the buyout.

Although engineers don't typically change jobs as often as other broadcast professionals, such transitions are becoming more common. When your station is sold, and at the current pace it's likely to happen, what will you do? What if the new owner wants to bring in a new staff? Will you fit in? Or, will you be encouraged to move on?

Needed skills

It used to be that engineers could stay at a station as long as they wanted to. It was the manager, program and news directors and announcers that changed. After all, only the engineers knew how everything worked and no one in his right mind would risk upsetting that critical area.

However, gone are the days when engineers could remain constructively em-



ployed simply by repairing a station's equipment. If that's all you're doing today, watch out. You are a prime target for replacement. If you want to succeed in today's business, you have to play a much larger role than did your counterpart 20 years ago.

Before 1960, an engineer could survive by just keeping equipment fixed and running. If you were lucky, you'd get to install a new console or maybe even a transmitter.

For those engineers who started in broadcasting in the 1940s, changing such equipment was a major project, something done only once or twice in a career. Today's engineers replace equipment much more often because the technology (and competition) demands it.

Stations require more and different engineering expertise than ever before because of technological and marketplace changes. If you don't have these skills, your future's about as bright as a 12V lamp connected to a 6V battery.

Skill pyramid

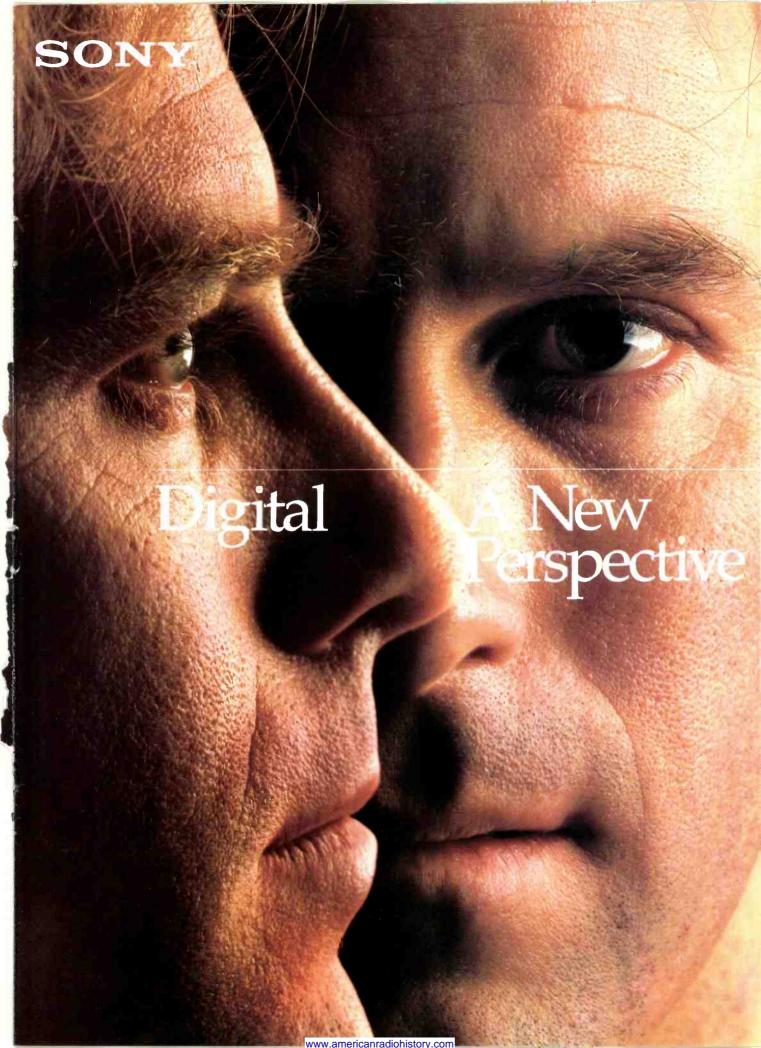
If you look at your fellow engineers, one thing will become clear. Today's successful engineers, although technically competent, also possess a high degree of skill in other areas. Those skills are summarized in the engineering skill pyramid. (See Figure 1.) The pyramid symbolizes the importance of each skill level building upon another.

The basis for all engineering success is technical competence. The next level is the ability to communicate effectively. The third level of the pyramid is *image*. This relates to how others perceive you and your skills. The fourth level pertains to being a team member and leader. How effective are you in being a member of the station's management team? The fifth level concerns professional growth. This is the most dynamic area and one that often means the difference in climbing the corporate ladder and having that ladder fall on your head. Let's look closer at each of the levels and how they build on one another to create the successful engineer.

Level I: Technical competence

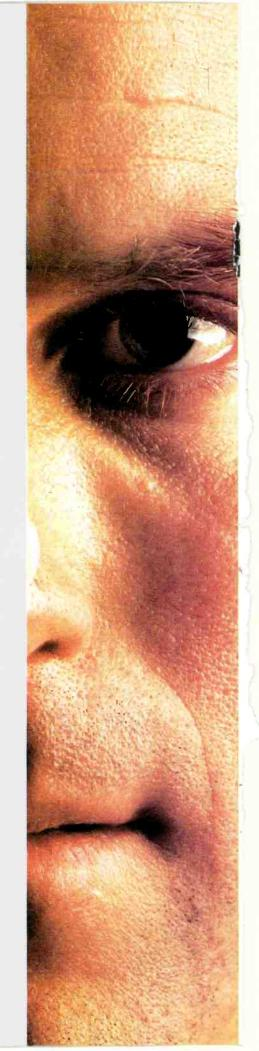
You must be technically competent. You must have the skills to install, repair and purchase the station's equipment. You

Continued on page 52



The ali-digital system: the next step

The concepts embodied in digital technology will redefine broadcast and post-production operations in the 1990s. Digital technology represents much more than simply the entrance of a new recording format. It establishes an entirely new way of designing and building a system. All-digital implementation is the next step for broadcasters and post-production operators.



How digital systems make things easier

Reliability. Today's digital products pack as incredible amount of electronic circuitry in one chip. The result is much smaller size, lower power consumption, less heat generation and fewer individual components. For these reasons, digital technology is inherently more reliable, which means less downtime and less maintenance, resulting in greater on-line availability.

Consistency.

As reliable as digital circuits are, they are also consistent. Digital signal processing is very straightforward; there are fewer things to go wrong and fewer set-up adjustments to be made. Digital signals are predictable, and therefore performance is consistently good, from the start, and over the long haul.

Flexibility.

By eliminating the constraints of analog signal processing (signal-to-noise degradation, chroma-to-luminance delay, etc.), each piece of digital equipment becomes far more useful. Producers need not be constrained by how many generations down the final product might be.

Efficiency.

High reliability, consistency and flexibility of digital equipment all add up to this: the all-digital system is "online" when you need it. Downtime and set-up time are minimized, and many analog considerations are eliminated. There are fewer constraints placed on the efficient use of your facility. The system does not control you, you control it!

ot long ago, these facts would have been fiction. Then Sony introduced D-2 composite video.

D-2 takes the amazing possibilities of digital technology and makes them a practical reality.

In fact, revolutionary is the only way

Where every tape copy is as good as the original. Where audio is as

INALOG

D-2 maintains consistently high performance.

important as video. And where machines operate without the need for constant adjustments.

In the digital world, a D-2 VTR does its job just about perfectly. So you can too. And it's all a matter of fact.

D-2's picture quality is exceptional from the start, and it stays that way consistently. Here's why:



~D~~HH+QAWYOM~Q~D~~HH+QAWYOM~Q~D~~HH+QAWYOM~Q~D~~HH+QAWYOM~Q~D~~~Q~D~~HH+QA



D-2 effectively eliminates dropouts.

to describe it. D-2's digital world is a To everyone place where performance is consistently extraordinary. With their video it's time to

D-2's unique error correction and concealment system means you'll never have to worry about dropouts.

D-2's digital transparency is another



clear advantage.

December of the first and the

And copies of D-2 tapes aren't dubs.

CHWOTTER CANH CANH CANH CANN CONTROL C

They're "clones." Digital replications indistinguishable from the original.

As for audio, D-2 VTR's have broadcast sound quality previously unheard of. formance machine would be hard to work with. But in fact, D-2 is quite easy to use.

For example, D-2 shows you pictures-

ANALOG

TORALIE DE COMMO DE LA COMPANIO DEL COMPANIO DE LA COMPANIO DEL COMPANIO DE LA COMPANIO DEL COMPANI

20X 60X 60X

D-2
offers
pictures
in-shuttle
2x
faster.



in-shuttle faster and in color. So you can

who's satisfied tape recorders, face the facts.

work more quickly and efficiently. And one person

can comfortably operate

up to eight D-2 VTRs. Which

makes it a lot easier to do a lot more.

D-2 combines digital audio with digital video.

Four independently editable channels of CD quality digital sound. In stereo that never needs a phase adjustment.

Fact is, no other composite VTR performs as well as D-2. In both video and audio. You might think such a high perGiven all this intelligence, you'll have to agree. Sony D-2 sets a new standard in recording technology. After all, you can't argue with the facts.

D-2
lets one
person
easily
operate
up to eight
VTRs.



For more information call (800) 635-SONY.

SONY

BROADCAST PRODUCTS

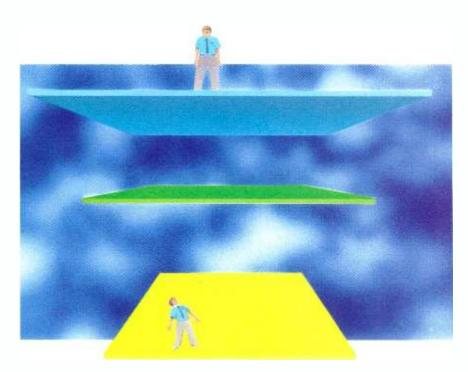
WOTT QUITY OF THE QUITY OF THE

Aspects of the all-digital system

What do we mean by the phrase "the all-digital system"? First, we're talking about the ability to generate audio and video directly in the digital domain, in such equipment as state-of-the-art graphics systems and audio synthesizers. Next, we're talking about the ability to record, store and retrieve those digital signals, and the ability to process the digital information (as in digital multieffects systems, still-store boxes, production switchers, etc.). Finally, we're talking about the ability to interconnect the myriad types of equipment without reverting to the analog domain. Once we're in the digital domain. let's stay there.

Digital signal generation

Most video and audio signals originate in analog form. But, because of the transparency of digital signal processing, the sooner the signal is converted into digital form, the better. Today's most advanced cameras utilize digital signal processing right in the camera head. Soon cameras will produce direct digital output. Digital audio consoles for mixing and processing prior to digital recording are already common. Most computer graphics systems generate images in digital form, and the quality of these images is limited only by present analogworld considerations. It won't really matter to the all-digital system whether the origination image is live-action or computer-generated. The fact is, the signal representing audio or video, at its earliest, will be in the digital domain.



Digital recording is better than analog recording

Digital recording is a reality with the D-1 (component) and D-2 (composite) tape formats.

Digital recorders are more cost-effective than comparable analog machines because they are inherently more reliable, more consistent and more efficient. Being cassettebased and requiring fewer machine set-up routines. digital VTRs allow more freedom for the tape operator. With four audio channels, digital VTRs can provide new, cost-effective avenues for audio production, sweetening and programming. Tape life is greatly increased, too. The number of usable passes is far higher than with any analog tape format.

The quality of digital recording is much higher than its analog counterpart's. Digital recordings have a higher video signal-to-noise ratio, and moire is eliminated. Audio

performance is at the level of compact discs. And the multigeneration aspects of digital are unparalleled (over 20 generations without any noticeable degradation).

Digital recorders offer some unique features. Perhaps the most significant feature, never possible in analog, is error correction, the ability to produce absolutely accurate playback of the recorded material, even when tape wear or damage would normally render an inaccurate playback. Error correction, along with the consistently high signal-to-noise ratio of digital processing, produces "clones."

Another feature of a digital VTR is its signal-monitoring capability. Each VTR can act as its own tape evaluator, giving the operator a consistent and reliable means of tracking the performance of each tape in the system. Future developments in sophisticated digital diagnostics will allow

engineers, even from a remote location, to evaluate the ongoing, on-line performance of each VTR.

A unique feature of the D-2 (composite) digital recording format is the ability to perform audio and video pre-read edits, where the tape machine is used as a playback source and a recorder simultaneously! This unusual aspect of the D-2 format is just beginning to be appreciated.

Digital signal processing is better than analog signal processing

Digital processing has been around for years. All of today's character generators, graphics systems and multi-effects generators are entirely digital in their signal creation and manipulation. Time base correctors have incorporated a lot of digital processing; and digital control circuits have been used in production switchers, routing switchers, editing systems, transmitters, etc.

Digital signal processing enjoys the common digital advantages: more reliability, more consistency and more efficiency. All that's needed to bring out the full potential of much of today's processing equipment is the elimination of the analog interface. But digital processing offers a lot more.

Color correction in the component digital domain (D-1) has proved to be the most precise and effective means of control and manipulation of color parameters. Digital routing switchers offer efficiencies

never before possible in the analog realm. One example: video (with vertical interval time code) and audio can be handled as one combined signal, requiring just one crosspoint in the switcher. Another efficiency is the ability of a routing switcher to handle both D-1 component and D-2 composite signals, eliminating the need for separate routing switchers.

Digital component and composite production switchers allow all of the features of today's analog switchers, without the aggravation of instability and constant adjustment. Powerful new video effects processing and picture manipulation are possible in these switchers. Image manipulation is an integral part of the production switcher: complex lavering and multi-effects are accessed by the switcher control panel and/or edit system.

Encoding and decoding of composite and component signals will be accomplished in the digital domain much more precisely and accurately. Digital DAs and delay lines, digital audio mixing and digital distribution systems are now in place to complete the all-digital studio.

Digital interconnection is better than analog signal interconnection

Direct connection among digital boxes will eliminate the need for multiple analog-to-digital and digital-to-analog converters. Each such conversion in our present analog-oriented equipment introduces distortion and artifacts.

In the all-digital system, signal distribution and transmission will be in serial form. This means that digital video and four channels of digital audio will be all combined on one coax cable. Serial transmission allows the data to be sent over long distances without the usual problems encountered in analog (noise and interference, high-frequency roll-off, etc.).

Signal quality and consistency will be maintained throughout the all-digital system. Separate video and audio patching systems will be consolidated into a single digital patch. Routing switchers, with multiple levels of video and audio, can be reduced to one digital level.

And once we're all-digital, video and audio level adjustments will be eliminated from most equipment. All signals will remain at unity throughout the system. Just one more advantage of an all-digital system.

There is little question that digital technology offers major improvements over much of our analog-designed equipment. But what started out as improvements in individual devices now extends to the overall system. The digital system provides a transparent pathway from camera to transmitter. This pathway is more reliable and efficient, and requires less setup time, less parameter monitoring and less maintenance. The digital system has lower operating costs and a longer life, both of which contribute to a greater return-on-investment.

The creative environment


Just as the digital system provides a transparent pathway from camera to transmitter, so too does it provide a transparent pathway from talent or event to viewer. Equipment or technology ceases to be a barrier to getting the project done. This enhances the ability of creative talent to communicate effectively and efficiently with the viewer. The digital system permits creativity that is limited not by what machines can or cannot do, but by what the creative people can imagine.

We stated at the beginning that digital technology will redefine broadcast and post-production operations in the 1990s. Most of the pieces of the all-digital system are here. There will be new developments and refinements, but clearly, the '90s will be the digital decade.



Broadcast Products

Sony Communications Products Company 1600 Queen Anne Road Teaneck, NJ 07666 ©1990 Sony Corporation of America Sony is a registered trademark of Sony





eras also stand up very well to the heavy use and travel demanded by Brighton.

The same ruggedness is found in their editing equipment: the Sony VO-9800 VTRs, RM-450 edit controller and various Sony monitors. A tremendous amount of editing is done, since Brighton shoots over 150 homes every week. And the editing equipment is up to the task. Says Loveless, "The Sony equipment has stood up fantastically to all the editing we do. And the finished shows look great."

Brighton purchased most of its gear last March. "You better believe that Sony equipment is easy to learn and use," Loveless says. In less than a month, the first *Showcase of Homes* was on the air. What's more, prospective sellers appreciate the process. "People enjoy having a video crew in their house," he says. "They feel like they're in show business."

But in this business, sales are the only applause that count. "The show definitely produces results," Loveless says. The president of the country's second largest Century 21 office agrees. Al Little, president of Century 21 Val Realty points out, "Brighton's videos help garner a lot of business. Telling prospective sellers their homes can be advertised as a TV video is the kicker that brings them into our office." People looking to buy homes also respond favorably to *Showcase of Homes*. Says Little, "The videos touch their emotions much more than a newspaper listing. Those videos are a really useful tool."

So it isn't surprising when Loveless states, "Century 21 couldn't be happier. We have more demand from them than we can handle." As a result, plans are in the works to purchase another Sony editing bay. "We owe it all to you guys," Loveless concludes. "Sony reliability and service are great. The salesmen really stand behind their products."

In Southern California, it looks like Sony has really found a home.





Portland, OR—When it comes to putting on a terrific performance for the fans, it's tough to beat the Portland Trail Blazers. Everyone who comes to the 12,884 seat Memorial Coliseum sees a tremendous display both on and above the hardwood. With Sony's help, the 1989-90 NBA Western Conference Champions provide a value-added bonus to fans attending games.

Last year, the Trail Blazers purchased a range of Sony professional video equipment including BVU type VTR's and a in the arena input live video to the production suite. The set-up allows fans to see a show that dwarfs even the big men on the court below.

The huge screens display key player matchups fans might overlook, as well as low and tight live game coverage. Fans also enjoy movie or sports clips called up on the Blazer Broadcasting's Sony optical video disk system. The clips tie into the action on the court. The cameras and optical disk, in effect, provide three extra sets of eyes to view the game. Says

BLAZING VIDEO

BVE-9000 editor. Then, the team's Blazer Broadcasting division set up a state-of-the art production facility. The system's centerpiece, the Seafirst BankVision scoreboard, includes four mammoth Sony JTS-16 Jumbo Tron® color video screens. Says chief engineer Joe

Bashlow, "Fans always remember the Sony screens. The resolution is superior, and the light output offers brilliant video rendition under all arena lighting conditions. Throughthe entire season, fans volunteered rave reviews." Three dedicated DXC-M7 three-CCD cameras positioned

Bashlow, "We try to groom what's onscreen to the arena situation. The fans really love it."

Video is well-suited to Blazer Broadcasting's needs. Bashlow notes, "The DXC-M7 cameras are terrific at picking up action, giving us a great-looking image to

work with. They're especially good at handling the bright court lights." Even when the NBA's giants barrel out of bounds and into his cameramen, Bashlow reports, "I can count on the camera, and hopefully the operator to survive."

Just like the Trail Blazers, Sony's winning more fans everyday.



NEWEST ! !



Lake Buena Vista, FL—Imagine if you could sit right next to Johnny Carson's desk and be interviewed by the "King of the Talk Shows." Or picture yourself acting on a hit TV show like "The Golden Girls." At the Walt Disney World Resort, such appearances happen routinely for otherwise average citizens. With Sony's help, "Superstar Television" at the Disney-MGM Studios Theme Park makes the dream of television stardom come true for hundreds of people every day.

Visitors to "Superstar Television" enter an auditorium that is set up like a TV studio and is fully equipped with Sony professional video equipment, from DXC-M7 cameras and PVM series monitors to VPH-1042Q projectors and U-Matic SP® VTRs. On stage are re-creations of various television programs' sets from contemporary and classic television broadcasts. Twenty-two times a day, seven days a week, members of the studio audience are brought on stage and taped with the Sony equipment, then matted into recordings of actual shows. Says Keith Kolbo, "Superstar Television's" Stage Supervisor, "In the 25 minute presen-



tation, we create trailers and promos for a whole range of popular television shows. Visitors get to 'star' with present-day personalities, as well as the notable television figures of the past."

The response of the people in the audience is tremendous. They see family and friends appear on the Sony screens throughout the auditorium, crystal-clear and larger-than-life. And the participants greatly enjoy the "Superstar Television" show. After participating in the high-quality production, and having their 25 minutes of fame, they can return home and tell everyone how Disney and Sony made them stars.

SONY

The planning package consists of a 1page engineering budget form. (See Figure 1.) Worksheets for deriving each line item on the budget are shown in Figures 2-5. The budget plan is divided into three parts: studio operations and maintenance, transmitter operations and maintenance and capital expenditures. Under the studio and transmitter sections, expenses are broken down into three subheads: operation (for consumable items and minor repairs), projects and scheduled maintenance. Under the latter two headings, each project or scheduled replacement is listed, dated and priced separately.

This method breaks the budget into dis-

crete parts. It forces a systematic datacollection process, along with careful planning, scheduling and organizing. Consider

Consider budgeting a yearly financial proof of performance.

it a yearly financial proof of performance to determine needs, list problems, and become aware of the economic dimensions of the technical operation and its mainte-

nance. The worksheets provide an annual self-evaluation of the facility, and can become part of the technical maintenance record for the station.

Begin with a step-by-step budget construction process, and end with enough documentation and data to justify line item entries for a year's worth of engineering.

Studio operation

The budget summary shown in Figure 1 begins with studio operations. On the first line, consumable items are addressed, such as open-reel and cassette tape; tape cartridges; batteries for news gathering or account executive spot demo tape record-


19 ENGINEERING BUDGET ESTIMATE/PROJECTION FORWXXX
BY DATE
++++++++++++++++++++++++++++++++++++++
OPERATION:
Consumable Items (tape, cas., carts, bat., & misc.)
Maintenance/repair (tape rec., mixers, etc. & misc.)
PROJECTS: (equipment/system reconfiguration/modification)
<u> </u>
2
SCHEDULED MAINTENANCE: (repair/replacement/renovation)
1
3
TOTAL FOR STUDIO OPERATION & MAINTENANCE +
++++++++++++++++++++++++++++++++++++++
OPERATION:
Consumable Items (tubes, air filt, gas, & misc.)
Maintenance/repair (xmtr, ant, tower, & misc equip)
PROJECTS: (equipment/system reconfiguration/modification)
1
3
SCHEDULED MAINTENANCE: (twr lights & paint, other repair/renovation)
1
3
TOTAL FOR TRANSMITTER MAINTENANCE & OPERATION +
CAPITAL EXPENDITURES FOR TECHNICAL IMPROVEMENTS
19 ENGINEERING BUDGET FOR STUDIO AND TRANSMITTER =

Figure 1. A sample 1-page engineering budget form.

Improve the Means to the End

Introducing Our New Extended Benefits Package.

Model MCE325 Programmable User Station



Think of it...

a versatile intercom user station with a wide range of operational and packaging formats.

Physical benefits include a five way modular packaging technique for permanent or portable applications. While headset operation comes standard, adding our MCS325 Speaker and a plug-in microphone supports an open-listening setting. Operator benefits sport user-friendly software and hardware based programming; the MCE325 can be operationally and functionally configured to suit individual requirements.

As for the small print: the MCE325 works in conference-line or dedicated-line environments, with 2-channel split talk/listen or 4-channel combo talk/listen, in 2-wire or 4-wire line mode, or a combination of both. Also featured are two channels of IFB, two program inputs, and call signaling. Modular packaging includes: rack mount or portable headset station, rack mount or portable speaker station, or console mount headset station.

Please call or write for details.

The First Name In Intercommunications

Professional Intercommunications
Professional Audio Products

1988 - 1989 Engineering Emmy Award



RTS SYSTEMS

A Telex Communications Company

1100 West Chestnut Street Burbank, California 91506 Phone 818-566-6700 Fax 818-843-7953

Circle (37) on Reply Card

ers; tape recorder, LP and CD cleaning supplies; tape editing supplies; replacement light bulbs; and other small, miscellaneous items used in the production process.

Make a list of these items, with a record of vendor and cost. Use the data to project usage based on the station's programming and marketing goals. Start with last year's figures, if they exist, and add a growth factor (according to the station's plans) and an inflation factor (according to the economy).

The next line deals with studio equip-

ment maintenance and repair. In the course of producing a station's air signal, equipment wears, and eventually wears out. For example, head life on cart and tape machines can operate for 500-600 hours. Each year, a typical station produces more than 6,000 hours of audio material. Depending on which equipment is used to produce the audio, and how many of these devices are available, you can expect to replace heads and pinchrollers anywhere from twice a year to once every two or three years. Phono styli, tape cartridges, mixer pots and console

switches also wear, depending on use or format requirements, and equipment durability.

Start from a maintenance record, if possible, or figure it from usage projections to determine the frequency of replacement and the amount to cover the normal wearable parts on all studio devices. In many of these cases, the initial cost of these parts will depend upon the frequency of replacement required. Examine this to determine if any "penny-wise, pound-foolish" choices are being made. Tape cartridges are a good example, because the

ВУ	DATE	
ONSUMABLE ITEMS	USAGE RATE / COST PER UNIT COST	

ONCHMADIE ITEM TOTA		
ONSUMABLE ITEM TOTA	L	
ONSUMABLE ITEM TOTA		
	L	
EM ———— MAINT	ENANCE / REPAIR ————— COST ——	
EM ———— MAINT	L	
'EM MAINT	ENANCE / REPAIR ————— COST ——	
EM ———— MAINT	ENANCE / REPAIR ————— COST ——	
EM ———— MAINT	ENANCE / REPAIR ————— COST ——	
EM ———— MAINT	ENANCE / REPAIR ————— COST ——	
EM ———— MAINT	ENANCE / REPAIR ————— COST ——	
EM ———— MAINT	ENANCE / REPAIR ————— COST ——	
EM ——— MAINT	ENANCE / REPAIR ————— COST ——	
EM ——— MAINT	ENANCE / REPAIR ————— COST ——	
EM ———— MAINT	ENANCE / REPAIR ————— COST ——	
EM ——— MAINT	ENANCE / REPAIR ————— COST ——	
EM ——— MAINT	ENANCE / REPAIR ————— COST ——	
EM — MAINT	ENANCE / REPAIR ————— COST ——	

Figure 2. Worksheet suggestions for consumable items and repairs

cheaper cart often wears more quickly than its higher-priced competitor. Over the replacement cycle (although this may stretch beyond a single fiscal year), the one set of premium cartridges will cost less than the two or three sets of the bargain-basement brand required during the same period. Also, higher audio quality may be delivered during that period if you used premium cartridges. You will also get a higher protection of the investment if you use better software on the expensive hardware. Consider someone who buys a Ferrari and puts only the cheapest gas in it. This will not allow the capital investment to perform to its highest potential.

Next is *projects*. For this line item, figure the projects for the upcoming fiscal year. These include projects to solve problems in programming or production, and maybe even in sales. They could involve reconfiguring a studio's equipment, building a custom system, or making technical modifications to current equipment. Projects are the reflective part of the budgeting process — a sort of station wish list — and are generated from the needs expressed by other staff members. "Wish we had a dubbing studio," or "a place to play demo spots to clients, in person or on the

phone" are a couple of examples. Projects are the small things that make a station worth more in little ways. They make a station's production or sales systems a little more efficient.

Just because something is replaced doesn't mean it will never need to be again.

Start by making and keeping a list of project items. Work from the list to determine the need, value and cost to implement the project. Rank them by priority; many things are nice to have, but not absolutely necessary or cost-effective. Above all, assess project needs from an operational standpoint.


The last line item in the studio section is *scheduled maintenance*. In every studio a number of timely things have to be done, and that reflects upon the whole station. When wear or obsolescence dictate

it, studios should be painted and refurbished. The environment should be maintained to promote equipment efficiency and station productivity, which primarily involves the heating, lighting and ventilation systems. The structural aspects of the studio affect the efficiency and productivity of the station. Maintenance should be scheduled on a timely basis, at best, or on an as-needed basis, at worst.

The "bridge-painting" model may be helpful here, in which a person paints a bridge from one end to the other, finishing just in time to begin repainting again at the other end. In the application at hand, the entire contents of a facility will eventually require replacement, in a never-ending process of identifying what is the most needy at the moment. Having this progression of retooling predetermined over a period of years is the goal. Just because something is repaired, upgraded or replaced doesn't mean it will never need to be again.

A list of scheduled maintenance items is a good way to keep track of their timeliness (and their cost-at-last-replacement). Start the worksheet by using the list as a guide. Some maintenance may be weather- or problem-dependent, and may result from operational difficulties or oth-





ALL TETRODES ARE NOT CREATED EQUAL.

Beware. If it's not an original Thomson tetrode, you're not getting Thomson performance, reliability and longevity.

Isn't your station worth it? We carry a full stock of our tetrodes, so you can buy direct from the source.

POLARIS EXPANSION US.

Circle (39) on Reply Card

All tetrodes are available for immediate delivery. To order, simply contact us at the address below.



For additional information, mention code TS

40 G Commerce Way - P.O. Box 540 - Totowa, New Jersey 07511 Tel: (201) 812-9000 - Fax: (201) 812-9050.

er unexpected emergencies. A good planning process helps avoid exigency, and saves money - crisis engineering is the most expensive kind of engineering a station can have. Determine the costs and priorities for each, considering the time variable for each item. Extrapolate where necessary from existing maintenance records as to the expected lifespan for critical or heavily used items.

Transmitter operation

Once again, begin with consumable items. These are the things necessary to maintain the operation and performance of the transmitter. In the course of operation, transmitter equipment also wears. Transmitters use tubes, air filters, and occasionally, go through some of their other parts. Tubes can last from one to two years or more, with air filters lasting typically less than that. Other maintenance depends on the age of the transmission system and the whims of nature.

Start with a list of the items, including best vendor and cost. Use maintenance records' data to project usage, based on efficiently maintaining the transmitter.

On the next line is transmitter equipment maintenance and repair. The maintenance needs of the transmitter site equipment differ from that of the studio. Transmitter sites tend to be isolated places, subject to vandalism, lightning and weather extremes. The items listed on this line should be limited to the normal mainte-

nance variety, however. These are usually items found during inspections (of transmitter, transmission lines, antenna and tower) that have failed from use or age. Issues of safety or improved reliability may also fit here, if they are not of a capital nature, and simple enough not to require project status. Cost projections in this area are complicated; they differ from the more predictable consumables, because the needs are subject to great variation from

Start from a maintenance or trouble record, if possible. Determine what problems have occurred, and project what will or might occur in the future. Look for problems to solve. The overall maintenance

Continued on page 74

PROJECT COST	19	PROJECTS	S DETAIL WORKSHEET FOR		
	3Y		DATE		
		PROJECT	cost		
					 •

	OTAL FOR	PROJECTS			 •

Figure 3. Worksheet suggestions for projects and scheduled maintenance.



Only BTS can offer you a facility control system as advanced as the BCS-3000.

The BCS-3000 is a single, integrated control system designed to bring all the "pieces" of your facility together, interfacing and operating as one smooth unit.

It uses industry standard computer network and machine control protocols...not proprietary protocols used in other systems. An⁴ the BCS-3000 is a user defined and configurable system, allowing for more flexibility in operation and expansion of BTS's full family of products... which include routing switchers, master control, machine control and automation devices.

Let the BCS-3000 bring the "total picture" of BTS engineering to your facility.



A joint company of Bosch and Philips.

Phone 1-800-962-4BTS.

Circle (40) on Reply Card

www.americanradiohistory.com



EVEN DISNEYHAS TORELYON MORETHAN

The secrets of the edge only through breakthrough products.

mysterious room. The editor's suite.

That's where the leaders of Disney

Productions trust their magic to the leader

In professional videotape: Sony.

Disney producers and engineers know that fantasies come true on the tape designed for real-world shuttling,

jogging, still-frame editing and, of course, dazzling picture quality.

Equally important, Sony supplies you with a brilliant supporting cast: Scles representatives who listen. Engineers who can respond quickly. And researchers

who know that

Which is critically important if you live to create magic.

Sony. The leader video leaders follow.



SONY.
PROFESSIONAL VIDEOTAPE

5 1990 Sony Corporation of America. Sony is a registered trademark

Circle (42) on Reply Card

www.americanradiohistory.com

goal is economic efficiency without loss of performance in this final part of the product "assembly line."

In the transmitter projects line, consider that projects for the transmitter site/system differ from studio ones. They tend to be reactive rather than proactive, and oriented toward improving operational efficiency, or fixing problems. Minor updates because of new technology, may also be included, such as more automatic systems to make the plant self-regulating, better remote control or safety improvements. Complexity for the sake of complexity should be avoided, along with unwarranted glitz and twinkling lights.

Start the worksheet with a list of project items, perhaps the result of operational difficulties. Work from the list to determine the need, value and cost to implement the project. Rank them by priority.

For the scheduled maintenance line, consider that a transmitter site requires a number of timely things to be done. These items reflect the station's position and image in the community and industry. Every five or six years, towers need repainting. Every year and a half or so, tower lights need replacing. Every summer and fall there's brush and grass to cut and mow.

There's also timely maintenance to preserve the buildings' weatherproofing. Verify that roofs don't leak and that buildings are in an environmentally safe (for equipment and people) condition. Include periodic antenna adjustment and tests to keep a measure on performance. To ensure that the overall condition of the transmitter plant doesn't deteriorate, best results will occur if these items are scheduled on a timely basis rather than on an asneeded basis.

A list of scheduled maintenance items helps keep track of their timeliness and most recent costs. Start the worksheet by using the list as a guide.

Technical improvements and capital expenditures

This is the last worksheet, and perhaps the most important. Based on the technical analysis of the budgeting process, operational and technical needs can be determined. All equipment will eventually require replacement because of use, tech-

Continued on page 78

		CE WORKSHEET FOR	
Y	DATE		
MAINTER	NANCE ITEM	COST	
		· · · · · · · · · · · · · · · · · · ·	

· · · · · · · · · · · · · · · · · · ·			
			The state of
	A		

Figure 4. Worksheet suggestion for capital expenditures.

The Telecine People...

JRSA offers the quality of flying spot, he accuracy of digital processing and he flexibility of video effects by combining advanced CRT technology, otally new scanning techniques and a full digital color channel.

The premium top of the line film ransfer equipment.

Rank Cintel's versatile multi-purpose CCD Telecine featuring a unique electronic dirt and scratch concealment system, lever operated film gauge change and "state of the art" 135 sensors. The ideal transfer telecine for dailies, features, archival, broadcast and documentary use.

Now with optional AMIGO preprogramming system.

MK III

The Urimedia MKIII TURBO, based on Rank Cintel MKIII Telecine. The outstanding features and quality of flying spot technology at an economical price.

MKIII HDTV

Available now, HD version of the world acclaimed MK III telecine. A flying spot high definition equipment to meet all proposed HDTV standards.

A joint venture between Rank Cintel and Kodak to develop a CCD HDTV TELECINE.

Rank Cintel Inc.

East Coast Sales Office. 704 Executive Blvd, Valley Cottage, New York 10989 9998 Tel: 914-268-8711 Fax: 914-268-5939



Rank Cintel Inc. National Headquarters, 13340 Saticoy, North Hollywood, California 91605, U.S.A. Tel: 818-765-7265

Fax: 818-765-3315 Telex: 182694

Rank Cintel Inc. Midwest Sales Office, 411 East Jarvis Avenue, Des Plaines, Illinois 60018, U.S.A. Tel: 708-699-0530 Fax: 708-699-0581

"We chose Ikegami Cameras with an

When it comes to attracting future business to their remote mobile units, NEP understands the critical importance of selecting the right equipment.

Not surprisingly, when it came to selecting Studio Chip Cameras, they chose Ikegami's HK-355.

A long time Ikegami camera user, NEP's national recognition and quality reputation has been earned on such diverse productions as: The Cosby Show, The Goodwill Games, Farm Aid Concert, The Tyson-Douglas Heavyweight Championship, and The Academy of Country Music Awards.

When it comes to CCD technology, the right equipment for NEP is Ikegami.

The HK-355 Studio Chip Camera offers many exceptional features:

- Three 2/3" FIT CCDs each with 450,000 pixels, deliver a resolution of 800 TVL and S/N ratio of 62 dB.
- 6-vector Color Corrector provides remote control of camera colorimetry-including a unique Auto Color facility to produce matching colorimetry accurately and automatically.
- Computer Control System enables contplete remote control, Full Auto Setup, extensive Diagnostics, and Multiple Filing System.

• Full 3 Channel Detail System reproduces exceptionally fine details in entire picture, regardless of scene colors.

• A hand-held version, the HK-355P, offers extensive remote control, Auto Setup and Diagnostics.

For more information, contact your Regional Ikegami Sales office.

lkegami

Ikegami Electronics (U.S.A.) Inc., 37 Brook Ave., Maywood, NJ 07607


East Coast: (201) 368-9171 West Coast: (213) 534-0050 Southeast: (305) 735-2203 Southwest: (214) 869-2363 Midwest: (708) 834-9774 Hawaii: (808) 946-5955

Circle (43) on Řeply Card



HK-355 Studio Chip eye on the future."

-George Wensel, V.P. Operations, NEP



Continued from page 74

nological improvements, or a change in the facility's operational needs. The replacement or addition of new equipment is a capital expense, subject to technical considerations and production and financial ones.

Create a technical improvement list. Make a list of reasons for each item, detailing why it is needed and what benefits its acquisition will provide. Make a list of reasons against each as well, noting any reasons why it shouldn't be purchased (for example, what other items could be bought with this money), and, of course, include its total cost, including taxes and delivery charges. Justify the requested capital expenses using these facts, and rank them

according to pertinent priorities.

Finally, enter the data from the worksheets on the engineering budget form and submit it for consideration and integration into the station budgeting process. Budgets are not the cut and dried things that the numbers would imply. The final engineering budget must fit within management goals and the economic realities of operating a competitive business. For engineering to have any direct input and control over how station resources are expended in the technical area, this documentation is essential.

The continuous plant evaluation and performance review of technical hardware that this process entails is an extremely valid engineering process. Such objective research pays dividends in the audio quality of the station, as well as the labor efficiency of maintenance personnel. It may also pave the way toward better working relations between the facility's corporate management and its engineering department. By "speaking the language" and becoming more a part of the team, the broadcast engineer will be capable of influencing and getting involved in the station's success.

+++ CAPITAL EXPENDITURES				
BY	DATE			
	PROVEMENT			
- REASONS FOR & AGAINST -	BENEFITS PLUS & MIN	ius —		
	an.a		I	
.,,,,,,,,,,,,,,,,,,,,,,,,,,,,,,,,,,,,,,				

Figure 5. Justify your request for technical improvements with fiscal as well as technical reasons.

Your Next Cart Machine is Digital



Radio World called it The Talk Of The Atlanta NAB Show. Broadcast Engineering's panel selected it as one of their NAB "Pick Hits." And C.E.'s from everywhere proclaimed it a winning combination of digital performance and analog price.

The Digital Cart for Broadcast

360 Systems presents the tool broadcasters have been asking for—the sonic excellence of CDs in a convenient user recordable for-

COM	PAF	RE
FEATURE	ANALOG	DIGICART
Random Access Cue Title Display Time Hemain Display Instant Cueing Adjustments HF Loss With Wear Stereo Phase Error Wow & Flutter, % Start Time, Sec. Dynamic Range Distortion	No 10-20	Yes Yes Yes Yes None None <1° Zero Zero 92 dB .005%
Distortion Cost, R/P Stereo	1.5% \$3K-6K	.005% \$3,995.

mat. DigiCart™ is a true digital audio cart machine. It looks and operates a lot like an analog cart; but under the surface, it's a powerful production tool that reshapes the quality and speed of broadcast operations.

Now you can store up to ten minutes of stereo at 15 kHz (or 40 minutes in mono at 10 kHz) on a rugged, removable magnetic disk cartridge. With true 16-bit linear encoding, fast access and an unlimited number of cuts per disk, DigiCart performs the daily tasks of broadcasting in a direct and reliable way.

Random Access for Automation

If automation is part of your stations' business plan, DigiCart's serial control port can be the key to cost-effective operation.

Optional internal (and external) hard disks hold a full day's programming, and can be loaded at greater than ten times normal speed from the removable cartridges!

And since each cut has its own ID, cue lists can be created and stored within DigiCart to speed

production. It's even possible to cue up a second spot while the first one is playing on the same



Call for a free brochure on how DigiCart can upgrade the quality of your station.

360 SYSTEMS

18740 Oxnard Street, Tarzana, CA 91356 Phone (818) 342-3127 • Fax (818) 342-4372

360 Systems

Circle (45) on Reply Card

www.americanradiohistorv.com

PANIASC THEAN

Panasonic Broadcast Systems' answer is the new, lowercost, high quality 1/2-inch videotape recording system, a family of recorders priced like 3/4-inch, but with performance and quality more like one-inch. With cassettes nearly 50% smaller than 3/4-inch (providing up to 50% more recording time), Panasonic's new MII not only provides much more flexibility in the field; it takes up far less archival real estate. Plus, the new MII's broad compatibility ends the dilemma of meeting rising quality requirements within today's lean budgets.



AU-520 Portable Field Recorder with 90 minute cassette record capability.

Panasonic's new series of MII recorders capitalizes on Matsushita's vast experience as the world's largest manufacturer of video recorders, combining ad-



AU-410 Dockable Recorder mates with camcorder cameras of all the major brands.

vanced VLSI technologies with the very latest materials. The result is a series of recorders that work smarter, fit better and cost less than any comparable system.

FIELD ACQUISITION SYSTEMS

If you're thinking 3/4-inch systems for the field, think again. You can compare 3/4-inch to the new MII for price, but you can't compare the quality, features or performance. And, you

simply can't get a 3/4-inch camera/recorder.

The new AU-410 Dockable Recorder can mate to virtually any video camera designed for camcorder operation. Now, your favorite camera can make pictures with quality that rivals that of one-inch VTRs. The AU-520 Field Recorder provides *all* the high-end production features required in the real world, and, unlike 3/4-inch, offers full 90-minute videocassette record capability in the field.

NIC HAS SWERS.

STUDIO AND POST-PRODUCTION SYSTEMS

Don't let the low prices of these studio production VTRs fool you. All use full bandwidth video and an advanced analog component CTCM video signal



AU-62 Studio Player, the ultimate in low-cost, high performance utility players.

system for video excellence, generation after generation. Each recorder has digital time base correction built-in and advanced VLSI techniques have cut the total PC board area by 40 percent, power consumption by 40 percent, and system weight by 20 percent.

Want the machine to wakeup in a specific mode for certain applications? A non-volatile memory and on-screen menus allow you to program each machine's operating personality to suit yours: shuttle knob speed, machine status and time code displays, machine address, ballistics emulation (C, Beta, MII, SMPTE time code* or CTL, pause-to-standby characteristics, etc.) or revert to the factory default settings with one touch. To ensure reliability, all new MII machines feature self-cleaning heads, a drum motor confidence check during edits, a modular power supply, plus a Super Dropout Compensation* (SDOC) system, which corrects for up to one field.

For systems compatibility with almost any mix of VTRs in use today, each of the new production VTRs includes a 9-pin RS-422A serial/parallel interface, plus a 50-pin parallel input via an optional interface board.



AU-65 Studio VTR, the perfect editing platform for sourcing from MII or other formats.

Each new MII VTR is completely conversant with today's edit controllers. The new MIIs



AG-7750 S-VHS Recorder with Y/C 3.58 component I/O, time code, RS-422A and digital TBC assures maximum quality dubbing to and from MII.

are plug-compatible with 3/4-inch VTR machines. Acquire in S-VHS or distribute in S-VHS at

the highest quality levels using the system's Y/C in/out for dubbing to or from S-VHS.



AU-63 Studio Player with AT™ Auto Tracking for superior slow-motion, is the perfect companion for an AU-65-

The AU-62 Studio Player is the ideal utility machine for high quality, low-cost video playback. The AU-65 Studio VTR is the perfect editing platform with 1-event assemble and insert editing for video and audio.

Variable memory editing makes the AU-65 incomparable for slow-motion inserts. The AU-63 Studio Player with AT™ Auto-Tracking is the perfect companion for an AU-65-based suite or for any other application where the best in variable speed performance is important.

The openness of Panasonic's new MII is a standing invitation to every producer to step up to the world of full bandwidth video. Now, the question becomes, "Can you afford to pay more for less?" That's a question only you can answer.

MII SYSTEMS COMPATIBILITY

Field Acquisition

ANY CAMERA

Accepts NTSC composite, Y/C component, or RGB component video camera outputs



AU-520

Source VTRs



AU-62

DOCKABLE CAMERA

The AU-410 docks with the full range of professional video cameras from Ikegami, Sony, BTS, Ampex, Hitachi, JVC, etc., as well as Panasonic's AK-400, AK-450, and the new AQ-20 digital processing video camera.



AU-410



AU-63

EDIT CONTROLLER


The new MII recorders are compatible with edit controllers utilizing the RS-422A serial/parallel interface standard, such as those of CMX, Grass Valley Group, Ampex, Sony, Convergence, Paltex, and others.

SWITCHER

The super quality of Panasonic's patented encoder/decoders assures modern switchers a stable, clean video signal whether they're looking for a composite or component input. The mode programmable system ensures that the machines respond the way you want them to at power up—every time.



S-VHS



Any VTR using RS-422

Edit/Record VTR



AU-65



AU-665

For the most sophisticated applications such as high-end component graphics suites or animation systems, Panasonic's AU-665 offers the extended performance specifications required.



Panasonic,* Division of Matsushita Electric Corporation of America, One Panasonic Way, Secaucus, NJ 07094 For more information call: 1-800-524-0864 data or the audio output.

A early provider of data network service was Bonneville Telecommunications, formerly known as Radio Data Systems, based in Salt Lake City. Bonneville began to broadcast data under an experimental FCC authorization in 1971. Indesys, of Sunnyvale, CA, offers FM radio subcarrier receiver hardware and a network operating at 19.2kbit/second. Multicomm Telecommunications based in Arlington, VA, (a subsidiary of Amway, former owners of the Mutual Broadcasting System), began development of an FM radio subcarrier network in 1982. By 1986, Multicomm was operating subcarriers in more than 80 markets because of limited acceptance and conversion to C-band and Ku-band satellite links. However, that number was reduced to about 15 markets by 1988.

• Traffic information: Not yet common in this country, the Radio Data System (RDS), sponsored by the European Broadcasting Union (EBU) in Geneva, Switzerland, can turn on or temporarily retune a car's FM radio when a traffic report comes in, as well as send station-related program and identification data to receivers equipped with alphanumeric displays. FM stations in all western European countries, where RDS-equipped car radios are available, are transmitting RDS on a 57kHz subcarrier. American broadcasters viewing the RDS display at the 1990 NAB convention indicated greatest interest in the "Radiotext" and "program type search" features. These receiver functions could display a station's call letters, slogan, frequency or call-in number, and could direct listeners to an alternate frequency, such as a translator. According to RDS marketers, Delco Electronics (General Motors) and Philco (Ford Motor Company) are developing RDSequipped radios for future automobiles. The system is also being explored as a possible replacement or enhancement for the EBS system.

FM radio subcarriers will also be a part of a broadcast traffic service test in Los Angeles. The multimillion dollar project called "Pathfinder" is a joint venture of Caltrans (the California State Transportation Agency), the Federal Highway Administration and General Motors. Cars equipped with navigation systems and electronic map displays will receive and display data from the L.A. Traffic Operations Center via FM subcarrier. The subcarrier data will display traffic jams on maps in the test vehicles, which began this summer.

• Telemetry: For years, radio stations have used their subcarrier capability to send transmitter readings back to the station's control point. Although this transmitterstudio link avoids phone line costs, it is not usable if the FM transmitter is off the air.

Also, an FM subcarrier transmitter telemetry channel occupies a portion of the same spectrum that may be used by potential revenue-producing subcarrier services.

As Figure 1 shows, business music applications lead the use of FM station subcarriers for the country as a whole, although the combination of stock and commodities information, paging and other data services totals to a higher figure. In the top 30 markets, audio services are currently overshadowed by the datarelated services.

Among all forms of data broadcasting, that is, wireless point-to-point and pointto-multipoint delivery of data information around the country, two methodologies currently predominate: FM subcarrier systems and VSAT terminals. Figure 2 shows that the installed base of data broadcasting transmission installations or "drops," is led by FM subcarriers on various stations across the country and by Equatorial Communications, a digital VSAT network. Together, they account for 85,200 out of 114,000 drops in the United States, a 75% market share. Though diminishing (they represented 86% in 1987), FM subcarrier's market share will carry through 1992 and probably beyond. This graph also shows the projected increase in market share expected in the use of alphanumeric pagers for additional data transmission besides simple paging (stock quotes and sales data). These services are typically transmitted on standard VHF business frequencies in the 160MHz and 400MHz bands.

FM subcarrier technology

The wide channel bandwidth authorized for FM broadcasting makes it feasible to multiplex several channels of information together with the monophonic main channel. (See Figure 3a.)

Stereophonic sound is, of course, the most common form of multiplexing on FM stations. It uses an amplitude-modulated

suppressed-carrier subchannel at 38kHz, and a 19kHz subcarrier pilot. The modulation of the stereophonic subchannel is equal to the instantaneous difference of the left and right audio signals (L-R), which are usually low-pass-filtered to 15kHz; therefore, bandwidth of the stereo subchannel is 38kHz ±15kHz, or 23kHz to 53kHz

The stereo pilot must modulate the main carrier between 8% and 10%, thus the L+R main channel and the L-R subchannel together may modulate the FM carrier by up to 90% (as depicted by the modulation envelope diagram of Figure 4). Because the L-R subcarrier is doublesideband AM, the envelope is shown with a maximum modulation of 45% for lower sidebands and 45% for the upper sidebands.

Before 1982, the FCC rules permitted a modulation spectrum, or baseband, of 75kHz for FM stereophonic transmission. Although standard stereo requires only 53kHz of baseband, the additional spectrum between 53kHz and 75kHz was authorized for subcarrier use. In its Report and Order on the subject in 1982, the FCC authorized the use of FM baseband up to 99kHz, primarily to provide spectrum for proposed quadraphonic transmission, but also opened it up for additional SCA usage. Multichannel audio never became popular with FM broadcasters, possibly because the quadraphonic systems have signal-to-noise ratios (S/N) several decibels poorer than stereophonic reception (which in turn is already up to 23dB noisier than mono FM), and because discrete quad transmission required a subcarrier that occupied the pre-1982 portion of the baseband available for revenue-producing SCA subcarrier services. What evolved was the current state of affairs, in which two (or more, with narrowband data services) revenue-producing SCAs are possible along with stereo FM. (See Figure 3c.)

Also in the FCC's revision of the FM baseband in 1982, the allowable modula-

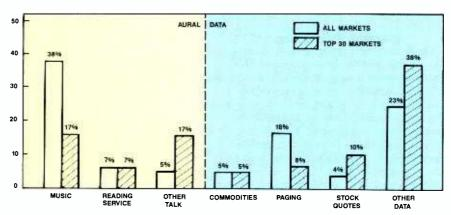


Figure 1. FM subcarrier usage by type of service (estimated). (Source: Waters Information Services, Binghamton, NY)

tion of the FM carrier was increased when subcarriers were added. Before 1982, the modulation back-off required when subcarriers were added was one-for-one - 1% reduction of the main channel and stereophonic subchannel for each percent of subcarrier modulation or injection. After it was demonstrated that under typical program conditions, one-half-for-one modulation back-off occupied approximately the same bandwidth as stereo alone, and, therefore, produced no significant increase in adjacent or alternate channel interference, the FCC adopted this change as well. Broadcasters are now required to back off the main modulation only 1/2 percent for each percent of subcarrier injection, up to a total of 110% peak baseband modulation, as shown. Other combinations of subcarrier injection up to 20% with main-plus-stereo modulation are apparent.

20% subcarrier injection (maximum permitted with stereo)

80% main + stereo subcarrier modulation (10% back-off)

10% stereo pilot

110% total modulation

A back-off of 10% in main-plus-stereo modulation amounts to approximately IdB. which is not a noticeable difference to most listeners. Therefore, broadcasters had one fewer negatives to consider when adding subcarrier services.

Note that all 20% of the available injection may be concentrated in one subcarrier, provided the center frequency is below 75kHz. When only SCA-type subcarriers are transmitted with a monophonic main service, total subcarrier injection up to 30% is permitted. (See Figure 3d.)

The FCC's rule changes also allowed new forms of subcarrier modulation to be employed, in addition to the standard FM subcarriers previously allowed. For example, double- and single-sideband AM were permitted, as well as frequency- and phase-shift modulation, which opened the lucrative field of high-speed data transmission.

Subcarrier frequencies

There are innumerable ways to divide the composite baseband spectrum. The most frequently used spectrum centers on 67kHz, which long ago became a de facto standard for FM subcarriers. This location in the baseband allowed sufficient frequency separation from the stereophonic subchannel, which extends to approximately 53kHz. The 67kHz frequency was also separated — but less so — from 76kHz, which was present in earlier stereo decoders as a second harmonic of the reinserted 38kHz L-R subcarrier, and the source of significant beat notes or "birdies." (Modern integrated circuit stereo

decoders typically use a 38kHz square wave, which is almost devoid of the beatgenerating second harmonic.)

Based on the need to provide sufficient separation from existing 67kHz subcarriers, and maintain clearance below the FCC's 99kHz baseband modulation limit, a second de facto standard developed at 92kHz. This frequency actually has a little more modulation bandwidth available than does the 67kHz carrier, a function that compensates partially for the slight rise in its noise floor with baseband frequency, typical of all FM systems. The

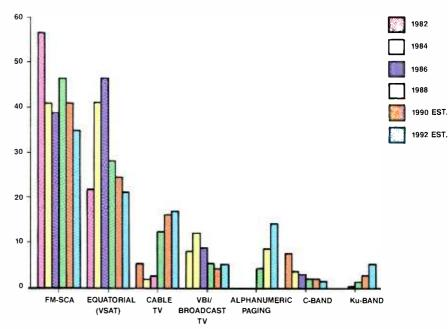


Figure 2. Market shares of U.S. data broadcast methods. (Source: Waters Information Services, Binghamton, NY.)

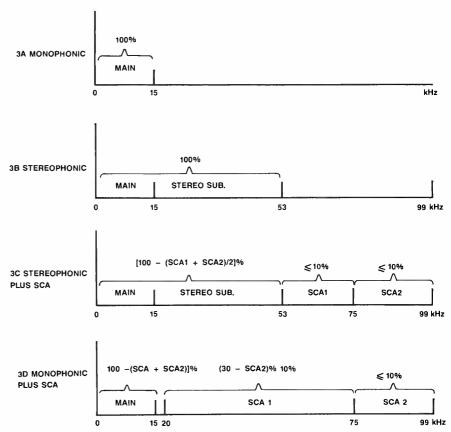


Figure 3. FM baseband spectrum and modulation limits.

WXIA WCMH WDB.J KOCO WITE WGAL ARK K(G)WISN KPHO KRMA KOAT KRGV **CBS** WCVB WOFL WUTR WHMM **DVM** RAI WAKA WATI WCF WAVY **KBC KSTS** WHME WSYX WHO**WXFX** WJCL **WCAU** /FHT BTQ-7 WJZY WGN WOWK /BRZ KBDI MOX **These stations had to pay us** KWHY WTVT AIT to get on this list. /NEM WGNX /SLA WAVE ETK STW-9 **WIPB** WETK WTVW WNEP WFC BCV-8 **WPSD** WMHT WTV.JKHJWVIA WIS KBS KGUN KARK KPI C KWT W.JZWSMV KABY WYAH BBC WHCT KMOV WSAV KCOS WABI WMAZ KFME WFIE KPRC WBTV WC WBAI WHAS KTRK WFMY WBF WCPO **KSPR** WXXI WDSU :KVU **WMAR** KF7I KIC HOL KSBW **WLOS** KSAT KCNC **WXII** XBUT KXI Y WRC **WRGB** KVUE KTMD KXAS 1SV-7 **WBNS** WXFI

What we mean, of course, is that they all have purchased Ampex switchers, and we don't exactly give those things away. But what's more important is what the TDs and directors at stations like these are saying about our switchers...

"We can configure the switcher any way we choose, fast! Between live news and some spot breaks we have only 30 seconds to change TDs, directors, everything! With Century we can do it, with time for a sip of coffee to spare."

"Key clip level, gain level, etc., are all stored *per source* in the Century's key memory—we *never* have to adjust a key on-air."

"We store all of our switcher setups on the same disk where we store our program options. Then we can pop the disk in and have our entire switcher ready, bingo, for the whole program...with all the panel memory setups...in 3 or 4 seconds!"

So if you're considering a switcher for your broadcast facility, get the full story before making a decision. Call **1-800-25AMPEX** for a poster and an information kit.





92kHz subcarrier is further removed from the stereophonic portion of the baseband, as well as its harmonic products that lead to intermodulation beats in receivers, and, therefore, this frequency usually has less effect on the stereo service.

Other subcarrier frequencies are possible under FCC rules, and are bound only by the protection requirements of an adjacent stereo or subcarrier service and the total injection limits. For example, the RDS system mentioned earlier, uses a narrowband (approximately 3kHz) channel centered at 57kHz for its digital signaling. Other system designs have employed an array of single-sideband subchannels across the 53kHz to 99kHz band to carry five independent channels of 5kHz audio or medium-speed data. The Receptor system discussed earlier sends almost 20kbit/second using a subcarrier frequency of 66.5kHz, which improves performance because it is harmonically related to (3.5 times) the stereo pilot.

Transmission systems

Improvements in receivers and stereo decoders, and the careful choice of modulation type and subcarrier frequencies have minimized the potential for main channel interference from subcarrier serv-

ices. Of course, the performance of the transmission system also must be considered. Proper planning is essential in the establishment of any subcarrier operation. To ensure that the subcarrier service is carried with minimal degradation to itself and the stereophonic service (which is the broadcaster's "bread and butter"), plus any other subcarrier services on the baseband, the entire transmission system should be investigated.

Stereo generator: Modern stereo generator designs are more than clean enough for stereo-only service, but they must be exceptionally clean when additional subcarriers are operated. The term "clean" here refers to low spurious modulation products outside the 0-53kHz band. (See Figure 4.) This is achieved by low-pass filtering of the left and right audio before

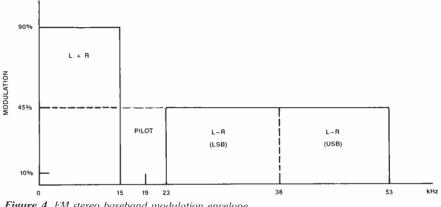



Figure 4. FM stereo baseband modulation envelope.



Circle (47) on Reply Card

The MUSIC 4 system represents the latest technology in SCA audio transmission. Four 5 Khz (or two 10 Khz) channels can be placed on a single 67 or 92 Khz subcarrier.

- Superior channel bandwidth and distortion characteristics are achieved using the patented MUSIC 4 ISB subcarrier modulation.
- Superior S/N ratio when compared to conventional FM subcarrier systems.
- Advanced generator design eliminates subcarrier interference with main stereo channel.
- Generator incorporates offthe-air audio and injection monitoring.
- DATA 4 option available.



3000 Ocean Park Blvd. #3002 Santa Monica, CA 90405 (213) 452-2506 • Fax: (213) 450-5307



One Still Store Does More Than **Just Store Pictures**

Simply Storing Pictures Isn't Enough Anymore.

Your still store had better deliver absolutely pristine images and be a multitasking production center, or you're not getting your money's worth.

Can Any Still Store Really Do This?

One can. ALTA's Centaurus, Look at

our bandwidth, for example. We don't just meet broadcast specs. We exceed them with highspeed component processing throughout. That means you get the sharpest image possible.

Store More For Your Money!

Now compare Centaurus' storage capacity. All on-line, for instant recall at

the lowest cost per picture.

And when your storage requirements grow, we'll grow with you. With additional on-line storage, and a digital tape cartridge for anlimited offline storage:

No Other Options Needed!

Our dual synchronizers and TBCs are built right in. So you can work directly with images from tape, camera, microwave and satellite feeds, whatever. All without having to invest in additional equipment.

Becomes a Master of Effects in Minutes!

Put some polish on your productions. Centaurus gives you more effects to work with, on a keyboard that's simple to operate. Plus its builtin switcher and dual TBCs let this still store stand alone, so you won't tie up vour entire studio.

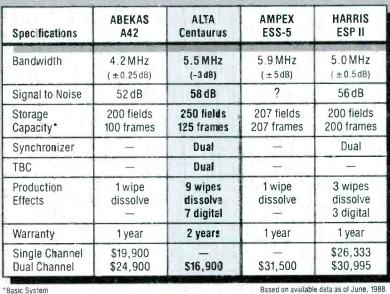
How Can This Be?

How can we make a full-featured, dual channel still store for less than the cost of other single-channel systems? Simple. We've been doing it for years. In fact, ALTA engineers were among the pioneers of the digital still store. That's why our warranty is twice as long, and our still store gives you twice the value.

So if you're looking for a still store that does

more than just store pictures, choose the one that does more for your money.

Choose Centaurus.



*Basic System

535 Race Street, San Jose, CA 95126 • FAX 408-297-1206 • Tel. 408-297-ALTA

stereo generation (which directly affects the bandwidth of stereophonic subchannels), and removal of pilot harmonics and

clipping products. Such protection is intended mainly for the benefit of subcarrier services, which typically operate 20dB

below full modulation (for 10% injection), and are more susceptible to spurs from the stereo subchannel. However, even low-

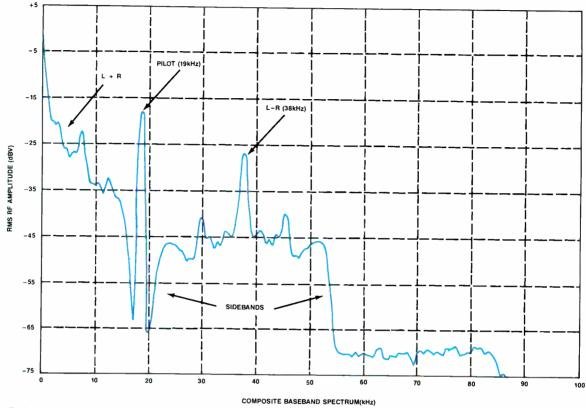


Figure 5. An example of a clean stereo FM station's spectrum. No additional subcarriers are in use.

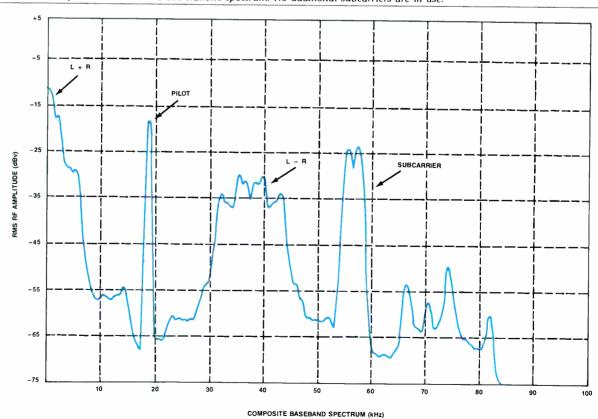


Figure 6. Spectrum of an FM stereo signal with paging subcarrier at 57kHz. Note several -50dBV to -60dBV harmonic spurs in the upper part of the baseband, caused by interference picked up in the station's STL. If aural subcarriers were employed, these spurs would be problematic.

No Camcorder Compares...



... In size and weight

JVC's new X-1 is the smallest, lightest professional 3-CCD camcorder in the world.

... In quality and performance

The X-1 combines rugged JVC construction with features not found on any other camcorder.

... In cost

The X-1 is less expensive, and the S-VHS format makes it more economical to use.



Measure the difference yourself. Call JVC at 1-800-JVC-5825 to find out why people are calling the X-1 "The Exciting One"... and receive a *free* Video Designer's Template.

Circle (49) on Reply Card



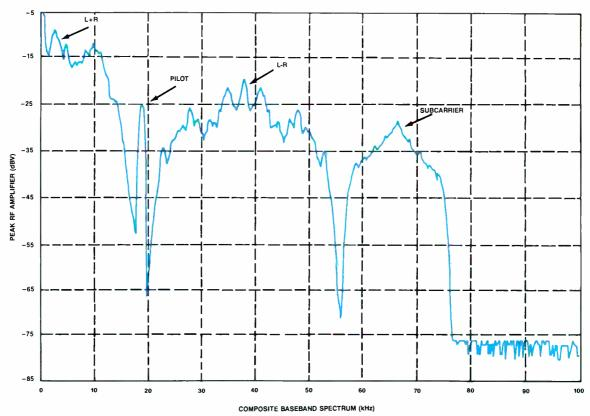


Figure 7. Baseband spectrum from an FM stereo station with the Receptor messagewatch subcarrier at 67kHz. Note that depth of filtering between L-R and data subcarriers is > 70dB.

"If the R-2000 did anything more, I'd be out of a job."

CFBC-AM/C98-FM Technical Director Gordon Miller displays his NCA Microelectronics R-2000 Remote Monitoring System.



Recently we received this letter from a technical director at a radio station in Canada. He writes:

Well done, NCA!! I have been the proud owner of an R-2000 for the past four months. I must admit I was a little leery about trying something new. But I've got to tell you that I'm sure glad I did

The R-2000 is easily the most sophisticated (but still very easy to set up and use) monitoring and control system I have had to work with in the past

I am constantly finding that I don't need many of the other devices which I have acquired over the years to handle various routine activities. If the R-2000 did anything more, I'd be out of a job.

The R-2000 won't replace your station engineer, but it will allow you to monitor and control your re-



motely located AM, FM or TV broadcast station transmitter site 24 hours a day over a standard dialup telephone line.

The R-2000 system makes technical adjustments to faulty equipment at the site by remote control ... which eliminates unnecessary site repair visits for you.

FLEXIBLE

Macros allow you to define how you want the R-2000 to correct many transmitter problems on its own. Users can configure the unit to tailor their own responses using the built-in vocabulary.

EXPANDABLE

Inputs and outputs are expandable up to a total of 256 each. The system's standard eight hour battery pack can be expanded to allow the unit to operate fully up to 24 hours without AC power at the remote site.

NO HIDDEN COSTS

that includes many standard features you have to pay extra for in other units.

The R-2000 is a completely operational system

All inputs configurable as analog, digital or temperature

hours a day.

Battery backup included with every system

STANDARD FEATURES:

· 32 inputs (expandable to 256)

16 outputs (expandable to 256)

Telephone keypad access (input) with digitized voice (output)

neers. The R-2000 can't replace you,

but it will make your job easier ... 24

- Completely user configurable
- · Pullout drawer with keyboard and display included
- Remote data communication option
- One year warranty

Exclusive U.S. Distributor JAMES GRUNDER & ASSOC., INC.

5925 Beverly • Mission, KS 66202 (913) 831-0188 • Fax: (913) 831-3427

To Talk To An Actual R-2000, Dial Our Demo Number (506) 634-5018. NCA MICROELECTRONICS

FIELD PRODUCTION

A special job demanding specialized products.



For your audio needs: a growing line of compact, easy-to-use FP amps and mixers.

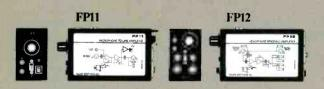
Shure FP products are built specifically for ENG, EFP, film, and video work. They're not general audio products that "might" work on remotes. And no one offers as wide a selection with this kind of built-in ruggedness and reliability.



For Stereo Remotes. The FP32 Stereo Mixer is comparable in size and features to our famous FP31. Its stereo capability, light weight, easy-to-use controls and convenient shoulder harness make it the first choice of field crews. Our FP42 Stereo Mixer simplifies mic cueing, so important in situations like sports remotes. Plus it enables you to easily mix down stereo in your post production booth. It offers all the features of the popular M267 plus stereo capability and a stereo headphone amp.



The Industry Standards. The FP31 is Shure's original field production mixer. Thousands bet their audio on it worldwide. The FP16, a one-by-six distribution amp with transformer balancing and link jacks, outperforms all competition. It's also ideal as a portable press bridge.



For Long Yardage Situations. The FP11 Mic-to-Line Amp provides freedom from noise in long line situations, with up to 84 dB of gain in 15 6-dB steps. It converts any mic to line level and includes an invaluable limiter circuit. The FP12 Headphone Bridging Amp is a must for shotgun and boom operators. It keeps them on target without need for a return line. It's ideal for multiple headphone feeds, troubleshooting, and as an intercom.



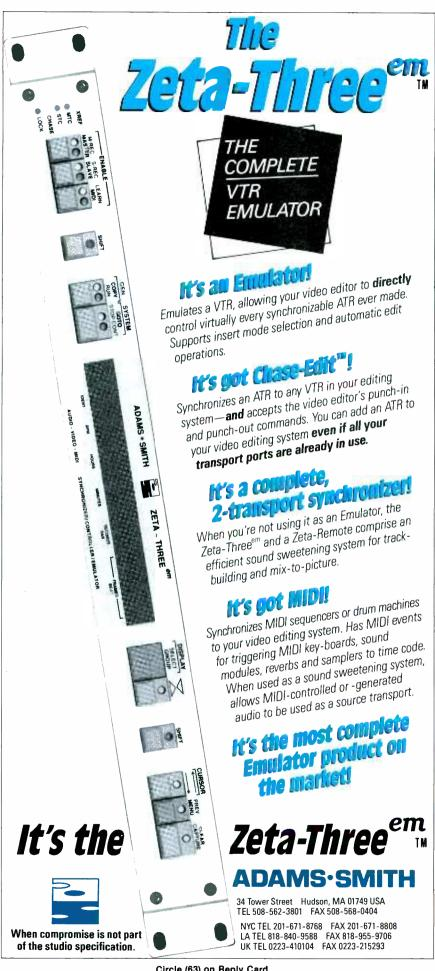
The new FP51 gated compressor/mixer rides gain automatically. Once you set the compression level, the FP51 adjusts automatically to changing signal levels in critical remote-to-studio feeds to maximize signal output. As a result, your broadcast is quieter, smoother, better balanced and more natural sounding.

For more information on the entire FP line, call or write Shure Brothers Inc., 222 Hartrey Avenue, Evanston, IL 60202-3696, (312) 866-2553.



THE SOUND OF THE PROFESSIONALS...WORLDWIDE*

Circle (51) on Reply Card



level pilot harmonics (-60dB relative to 100% modulation) can cause audible beat notes in some stereo receivers.


Figure 5 is a graph drawn by a spectrum analyzer, using a high-quality demodulator connected to the transmission line sample output of an operating FM station; normal programming and audio processing were in effect during the measurement of this exemplary station. The horizontal range spans from 0Hz on the left to 100 kHz on the right, and vertically spans from 100% modulation at the top line to 80dB below this reference at the bottom. The graph shows the energy contained in a bandwidth of approximately 1kHz (954.85kHz, to be exact) across this frequency span. Peak modulation was close to 100% frequently around the time of this measurement, but the spectrum analyzer's graph shows the average (not peak) energy within relatively narrow bandwidths (compared to the width of the main and stereo subchannel). The displayed level of these channels is less than the wideband peak values displayed by station modulation monitors.

The stereo pilot is visible as the sharp spike next to the 20kHz reference line. Note that the injection is a little low (-23dB or 7.1% modulation). Also, notice that the low-pass filtering in the left and right audio and minimal use of audio clipping has effectively protected the pilot from interference products (to approximately 70dB below reference modulation). The baseband above the stereo subchannel (above 53kHz) is low in noise and spurious products, measuring approximately 75dB below reference modulation. The fall-off in noise above 85kHz is because of a lowpass filter in the composite microwave STL receiver.

Figure 6 depicts another station measured in similar fashion to the first, but this station has some problems with spurious signals in the upper baseband, at approximately 67kHz, 72kHz, 75kHz and 83kHz. It is believed that the microwave STL link of this station was receiving interference from private radio transmitters operating on a frequency near the 950MHz auxiliary band. Although adequate for stereo service, these spurious products would noticeably degrade the noise level of an audio subcarrier service, and could also degrade the reliability of a high-speed digital subcarrier. This station was also operating a paging subcarrier service at 57kHz (which was unrelated to the cause of the previous problem).

Figure 7 measures an FM broadcast station operating in stereo with the digital subcarrier for the messagewatch system mentioned earlier. This subcarrier is essentially double-sideband-suppressed carrier modulation with digital filtering. Notice the steep fall-off in energy at

Continued on page 119



"At first we considered digital too costly and exotic for our needs. In reality, it was neither."

- Bill Dowd, Operations Manager, KTUU-TV, Anchorage

We all know that perception can differ from reality. Just mention Alaska and it conjours up images like the one above. Cold and remote. But can you imagine temperatures reaching 90 degrees, a rain forest, or even a desert in the arctic?

To truly appreciate the beauty and diversity of Alaska, you need to talk to an expert. Like Bill Dowd of KTUU-TV in Anchorage. Who, as a broadcast professional, also has some surprising things to say about D-2.

"Our initial response to digital was — do we really need it and why? We're comfortable with our 1" equipment and it does the job. But like most stations, the customer is our first priority. Which means we need to offer the highest quality services available.



The Sony DVR-10's primary application is with Syntax, our commercial production

group. Aside from the superior quality that digital offers, the DVR-10 opens a whole new world of creative options. With features that enable us to offer an expanded selection of in-house services to our clients.

As for compatibility, the DVR-10 fits right in with our analog and Betacam® machines. Which not only increases our creative flexibility, but it gives us the consistent quality we never had with our analog equipment alone.

But there was still something else we didn't expect. That the cost of upgrading to digital was comparable to that of analog equipment. Which means we didn't have to raise our commercial production rates. So that was it. The decision was made"

...Bill Dowd

It's no surprise that broadcasters everywhere are realizing the benefits of going digital. And in markets of all sizes, they're going with a Sony DVR-10.

Experience the reality of digital for yourself. For more information, contact your Sony Broadcast Sales Engineer or call 1-800-635-SONY.

Sony Communications Products Company, 1600 Queen Anne Road, Teaneck, New Jersey 07666. ©1990 Sony Corporation of America. Sony and Belacam are registered trademarks of Sony.



BROADCAST PRODUCTS

Bringing in the feeds

By Peter Hammar

Mobile units cover the 1990 Goodwill Games.

Some call them "mobile units," "remote pickup units" or "remote production units." Others say "outside broadcasts" or "OBs" or "scanners." Whatever the name for TV trucks in the field, there were plenty of them in Seattle July 20 through Aug. 5 to cover the 1990 Goodwill Games. Approximately two dozen remote units fed a multimillion dollar broadcast center, built in a converted bus garage. These trucks sent the Goodwill Game's sights and sounds to more than 20 million U.S. households on TBS via cable. The Goodwill Games world feed, using international satellites, provided coverage to more than one billion potential viewers.

Olympian task

The Goodwill Games spanned 17 days, and 2,500 athletes from more than 50 countries competed in 186 events in 21 sports. Engineers had to connect sites in Seattle, in Tacoma to the south, at the Tri-Cities 150 miles to the east, and in Spokane, 300 miles across the state. To do so required building a backbone of leased fiber-optic and copper lines. A myriad of private fiber-optic and laser links, terrestrial microwave hops, C- and Ku-band satellite feeds and copper completed the network.

Venues included the new Weyerhaeus-Hammar is owner of Hammar Communications, San Carlos, er Aquatic Center in Federal Way near Tacoma (swimming and diving), and the Athlete's Village and Husky Stadium at the University of Washington in downtown Seattle (track and field, athletics, wrestling and volleyball). Events were also held at the Seattle Coliseum (basketball and boxing), the Tacoma Dome (gymnastics, figure skating and ice hockey), and the Spokane Coliseum (volleyball, gymnastics and weightlifting). Other venues included Seattle's Lake Washington (rowing/sculling). and Seattle city streets (marathon running).

Coverage included cutaway shots from various vantage points atop Queen Anne Hill and the Columbia Center skyscraper, aboard the Goodyear blimp Columbia, from the roaming Voyager Caravan prowling the greater Seattle area and Puget Sound — even from an F-18 fighter jet circling the city.

Simple and reliable

A simple philosophy guided the choice of equipment: Use the cheapest method that will work well, won't break, and will maintain consistent NTSC quality. Skip Long, Goodwill Games project engineer for TBS, and Larry LaFave, TBS venue project engineer, reviewed and developed the equipment list.

The broadcast nerve center for the Goodwill Games was the International


Broadcast Center or "IBC." To create the IBC, Turner converted a former Seattle municipal bus maintenance barn into a \$5 million broadcast production facility. The center featured six video edit suites, three large production control rooms, and numerous radio and voice-over booths. There were two videotape centers, with more than 60 Betacam SP VCRs and type C VTRs. The center also had a graphics area, with 10 character generators, a paint system and a digital disk recorder for rotoscoping and cel animation.

Parked just outside the center were two large mobile units. Turner Broadcast rented and reconfigured them as master control rooms. One unit, the 48-foot Super Shooter 8, controlled the TBS feed. The second, Super Shooter 5, served as the "host broadcaster control room." This truck produced the international feed for countries that did not send representatives to Seattle to cover the games.

The contractors who reconfigured the two master control trucks were responsible for all maintenance. The vendor assigned an engineer-in-charge and one or two assistants to each vehicle. This turnkey approach provided great cost savings.

Mobile units on location

Most of the mobile units at the venues were working sports trucks and needed little, if any, modification for the games.



"For Dependability and Quality, You Can't Beat the Odetics Cart Machine..."

"Since we switched over to the Odetics TCS2000 Cart Machine, on-air discrepancies have dropped from about six per day to virtually none. And the quality has improved dramatically.

Our old machines were labor intensive. Too much time was spent daily pulling carts from storage and programming. We needed a machine that would do away with human effort...and human error.

I shopped and compared for over two years before I settled on the TCS2000. The other machines I researched didn't have the Odetics level of automation, and they were not nearly as dependable.

I've been especially impressed with the Odetics machines ability to download from our traffic computer and generate a play list. Not only does that feature save time and effort, it eliminates the error factor. And, of course, if we don't have on-air failures, we don't worry about makegoods.

The on-air appearance of the station is 100% better now. That's a big morale booster for everyone here. And the machine has certainly made my job easier. I don't miss those phone calls about our old machines problems at all hours of the night.

I didn't know a lot about Odetics before I bought their equipment, so I asked for a factory tour and demonstration. After I saw the large-scale robotics work the company was doing for the space industry as well as the broadcast business, I knew Odetics had the automation expertise I needed. In fact, I would strongly recommend that any chief engineer looking at cart machines take that factory tour. Also, I knew

Odetics had already installed about 80 machines at other stations, so I called some of those chief engineers. I didn't talk to anyone who wasn't happy with the Odetics machine.

Most of the engineers I talked to emphasized the exceptional after-sale service and support Odetics provided. We found that out for ourselves when our new machine was installed. The training and support our operations people got was efficient, thorough and highly professional.

If you'd like to know about what the Odetics cart machine has done for KPHO, why not get some firsthand information? Feel free to give me a call at (602)264-1000."

Bill Strube, Director of Engineering KPHO, Phoenix

Odetics Broadcast

1515 South Manchester Avenue, Anaheim, California 92802-2907 Phone (800) 243-2001 or (714) 774-2200

Three of the trucks were 35-foot, straightbody vehicles, or "bread vans." The others were 40- or 45-foot trailers. Some units covered more than one venue, moving as needed during the two weeks of the Games.

Turner leased these trucks from a variety of sources around the country. The different layouts created a small challenge for production personnel. A changing environment eliminates the "automatic reach" that puts an operator's fingers on the right controls almost without thinking. Some trucks sported the East Coast tradi-



The TBS production compound in the Tacoma Dome produced ice skating events for the 1990 Goodwill Games. The rink is visible to the upper right.

tion of mounting the switcher on the righthand side of the truck. Others used the West Coast left-hand style (hence the term, the "Left Coast"). One truck had the switcher sideways.

Turner engineering configured two vehicles for slow-motion video. These used special 90-frame-per-second cameras married to special 90fps VTRs. These trucks traveled between venues as required.

Venue communication: Calling the shots

The communication system between the IBC and each venue included talkback, cue and interruptible feedback (IFB). A 4wire intercom system was the primary communications hub. Additional 2-wire party-line intercoms formed smaller subsystems within the IBC.

For communication to the remote trucks, the IBC used full-duplex transmission circuits via T-1 carrier, and dry (no ring voltage) Class A copper phone lines.

Each mobile unit had a director, technical director and the other normal staff needed to make a large mobile setup work. The field directors in the mobile units received general direction from the producer and director back at the IBC.

However, all individual shot calls came from the directors at each venue.

Having all shots called from the field led to the occasional feeling of helplessness

> Engineers had to connect sites in Seattle, in Tacoma to the south, at the Tri-Cities 150 miles to the east, and in Spokane, 300 miles across the state.

on the part of the directors back at the IBC. Some speculated that robotics and other automation devices could do away with field directors altogether. However, the broadcast's success proved the effectiveness of local venue control. Field directors, chosen for their experience in covering certain sports, can build rapport with the crew and talent. People seem to respond better to commands and instant problem-solving from a local director than to orders barked by an unseen voice many miles away.

Cellular phones aided communications between the IBC and the field, as well as between the venue trucks and their field crews. According to one communications person at the IBC, however, cellular phones can actually create problems: instant phone communication makes it possible to replace planning with last-minute decision making.

Live or delay

Normally, all feeds from the field went back to the IBC live. Turner crews did a few tape-delayed feeds when there were more simultaneous events than there were available video links back to the center. As a backup in case of line trouble, most venues made archival recordings on 1-inch or Betacam while feeding the IBC live.

Audio and video monitoring in the field

In addition to line-out monitoring and metering, most venues also relied on the Game's closed-circuit TV (CCTV) system. The CCTV system consisted of 16 channels carrying 10 "venues of the day." Six additional channels - Canal Plus, TSS (Soviet television), TBS' world feed, and three information channels - completed the CCTV mix.

To maintain consistent audio and video levels, the broadcast center had a daily




check-out procedure. When the venue crew arrived at the truck, they called the tech center to check their audio and video, and get a "buy," or OK. The truck

> A simple philosophy guided the choice of equipment: Use the cheapest method that will work well, won't break, and will maintain consistent NTSC quality.


crews then contacted the "4-wire room" and checked out the intercom and related connections. The mobile unit was then handed off to the host or domestic control rooms and checked through all the way to the end point.

US West lines operated at unity gain. The daily check-out looked for losses between the mobile units and the terminal gear, and in the links between the telco office and the IBC. Equalizing distribution amplifiers compensated for any losses.

Gathering and transmitting audio at remote broadcasts can lead to many problems. Ground loops, noise (SCR, RFI and EMI), and impedance differences plague



Shadowed by a medal-bedecked Space Needle, the International Broadcast Center for the Goodwill Games was a \$5 million production complex built in a former bus maintenance barn.



gedness that you need in audio production and the reliability that Sennheiser has become famous for.

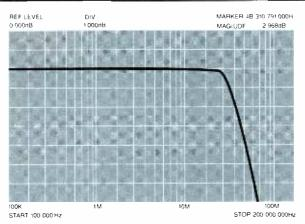
Sennheiser. The first and last authority on shotguns!

Ask your Sennheiser Representative for a demonstration.

ederal Republic of Germany

OA.M.P.A S.G

Circle (55) on Reply Card



AVITEL. THE BEST

Avitel introduces a new high performance, modular line of equalizing Video Distribution Amplifiers. Utilizing extensive hybrid-SMD technology, Avitel is setting the standard for VDAs with an impressive list of features which include: ■ integral 3dB cable equalization,

■ 7 matched 750hm outputs per DA, ■ differential looping input, ■ 13 modules per frame,

• front panel controls for gain and equalization. In addition, the Avitel DA has the following plug in, user installed module options:

■ variable clamp, ■ user adjustable video delay, ■ extended cable equalizer, ■ DARTbus sync signal monitoring, ■ dual power supplies,

■ 30 MHz HDTV bandwidth. But that's not all. Avitel, with over 10 years of worldwide product leadership, has put a highly competitive price tag on each of their new DA's. Now that's a line too good to resist.



AVITEL ELECTRONICS CORPORATION 3678 W. 2100 S., SALT LAKE CITY, UTAH 84120, (801) 977-9553

Circle (56) on Reply Card



Circle (57) on Reply Card

Telex: 06-964652



Telephone: (416) 764-1584

Circle (59) on Reply Card

VIDEO IDENTIFIER

Fax: (416) 764-7438

Low cost insertion of ID or any message up to 20 characters. White or black characters
 One rack unit
 With Box background or without
 Power off relay bypass . NTSC or PAL · Remote controllable

rce identification, "spoiling" serializing work tapes, preventing piracy, etc. Keeps you for more important tasks...\$849

QUEUE SYSTEMS 7985 Santa Monica Bl. Ste. 109-295, W. Hollywood, CA 90046 (213) 656-0258

Circle (58) on Reply Card

copper-based interconnects. At one venue, the Seattle Coliseum, Turner engineering used a 16-bit digital-audio fiber-optic system. This transported audio signals from the floor to the mobile unit approximately 1,000 feet away. The system natu-



Two production trucks formed the international (left) and domestic master control rooms for the Goodwill Games. The IBC appears to the

rally overcame the biggest problem in the field - ground loops. Also, some of the technicians back at the broadcast center did A-B comparisons. They noticed the coliseum's digital fiber-optic audio feed seemed to have a larger dynamic range than the analog, copper-based setups at the rest of the venues.

Video timing

Integrating all of the video equipment was a design challenge for the Turner engineers and their contractors. The system needed to provide in-phase feeds from any tape or venue source to 10 switchers in the center and the two adjacent mobile units

> Most of the mobile units at the venues were working sports trucks and needed little, if any, modification for the games.

Remote trucks usually function as freestanding units. However, for the Games, engineers wired all of the truck equipment, VTRs, character generators and, in one instance, the still-store into the main IBC signal system. All of the signals were zero-timed as they entered the IBC's 128×128 routing switcher. The IBC's main sync generator served as the system's master clock. In this way, any of the equipment in either of the two trucks or the IBC itself could end up together in time at the production switchers.

It would have been impractical to gen-

lock the venues to the IBC. Instead, a battery of 24 frame synchronizers, one for each venue, retimed the signals as they entered the router.

One of the outstanding accomplish-

ments of the Goodwill Games broadcast was its use of point-of-view (POV) cameras.

At the rowing event on Lake Washington, each boat had either an active camera unit or a "dummycam" of the same weight. Three boats with 2GHz transmitters beamed their separate video and audio signals to a relay helicopter. At the helicopter, an RF intercom subswitched the signals into a frame synchronizer. The

One of the outstanding accomplishments of the Goodwill Games broadcast was its use of point-of-view (POV) cameras.

helicopter then retransmitted the switched signals to a receiver at a remote truck near the lake.


Another orchestration of POV was on the opening day of the Games. The roving Voyager Caravan roamed the streets



The interior of the domestic master control room, a 48-foot production trailer. The monitor wall holds 72 monitors







of Seattle. It even boarded a ferry out on Puget Sound. The caravan double-hopped its signals, first to a relay on the Space Needle, and then via a laser transmitter to the roof of the IBC approximately 500 feet away. Another pathway for Voyager video was by 2GHz microwave to the 700foot-high Columbia Center. Thereafter, the signal went down US West fiber links back to the IBC.

One spectacular shot involved reporter Steve Largent live in a Blue Angels F-18 flying over downtown Seattle at 250 miles per hour. The signal got home via the Columbia Center hop.

Working with telco

The bulk of video for the games was routed through fiber-optic lines provided

by US West, which is the regional Bell operating company for the area. The fiber network consisted of one or more

One spectacular shot involved reporter Steve Largent live in a Blue Angels F-18 flying over downtown Seattle at 250 miles per hour.

times two multiple-channel, fiber-optic systems going from each venue back to the multiple-channel, fiber-optic systems going from each venue back to the IBC. One or more single-channel fiber lines followed the same route. Most venues were equipped with at least one fiber-optic receiver, as well as the CCTV feed to the venues from the IBC. (See Figure 1.) In addition to fiber, US West provided dozens of dry pairs for communications and additional audio feeds. The Turner engineering staff had high praise for US West. As one engineer put it, "This is not the telco some of us have come to know and love over the years." According to another, telco personnel had spent months working beneath city streets with him, and were always anxious to respond. Even telco supervisors labored by his side until 3 a.m. one day, when last-minute arrangements for the closing ceremonies had to be completed.

High-fiber future?

Engineers at the Games agree that future events like this will require more use of fiber optics and greater interface with

The Turner engineering staff had high praise for US West. As one engineer put it. "This is not the telco some of us have come to know and love over the years."

the telcos. More pathways for dedicated video, audio and communication feeds mean more flexibility in the field and in broadcast centers. Additionally, such problems as ground loops and RFI/EMI will disappear.

Engineering the Goodwill Games was a mammoth undertaking, reminding us once again of just what our technology can do if we wish. But coverage of the Games, or any other event, is not merely a test of technology, but of people. Given how smoothly most of the coverage went, it was clear that directors and operators, engineers and vendor support staff stayed in top form throughout the entire two weeks of 18-hour days.

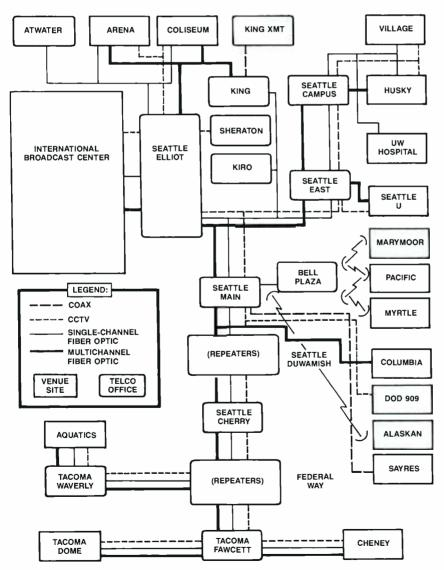


Figure 1. The US West video network for the Goodwill Games included single- and multichannel fiber-optic systems between the various venues and the IBC. A minimum of copper video cable was used.

1:(:-)))]

Continued from page 48

respondents also echoed another theme the need for qualified technical people.

The industry will pay and pay well for those people who know how to implement tomorrow's technology to help their stations make money. If you're one of them, your future is bright. However, if all you want to do is push a camera or a few buttons or if you're waiting for retirement, watch out. The industry is too smart to support people who can't contribute to the station's operation.

Say what?

The most difficult part of the salary survey is reading through the many hundreds of comments from respondents. It's not because of the time involved, but because there are usually so many complaints that the process becomes discouraging. This year was no exception.

The survey showed that many engineers are tired of the long hours and low pay. Also, many believe they don't receive the recognition they deserve.

Bean counters received the typical slams as did the FCC. This was the first year that complaints about the FCC didn't rate in the top five.


Radio engineers complained about the failing AM band. (So what else is new.) This time, the Japanese received the most blame because they manufacture the receivers. Said one respondent, "They (the Japanese AM radio manufacturers) wouldn't know a good AM receiver if it bit them."

TV engineers have coined a new term for part-time help, "1099ers." The phrase refers to the use of non-staff, part-time (and, therefore, less expensive) personnel to perform duties at the TV stations. Many respondents complained about the use of the 1099ers instead of qualified and trained staff.

Several personal examples of engineers leaving the industry were evident. One said that he left after 15 years and immediately received a 25% increase in salary. He also said, "I no longer have to work weekends and holidays.

Not everyone complained about the industry, although the ratio was about 50:1. Some were excited about the new technologies coming to broadcasting -DAB and HDTV. Here are a few of the comments:

"There are plenty of opportunities for radio engineers who understand the 'big



VERTIGO BURNISHERS AND INJECTORS RESTORE ORIGINAL PERFORMANCE TO YOUR PATCH BAYS

VERTIGO 1/4" TRS AND TT BURNISHERS:

Each used to eliminate noise caused by contamination of main contacts in normal patching situations.

VERTIGO 1/4" TRS AND TT INJECTORS:

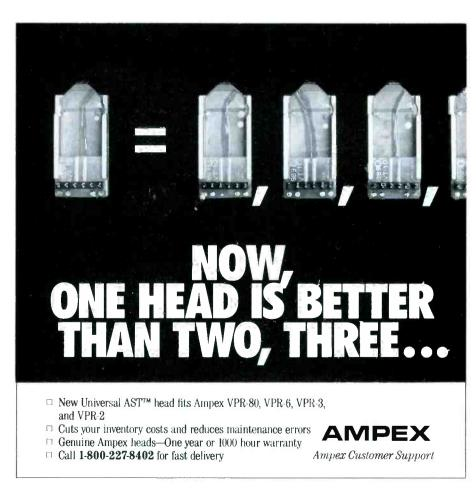
Each allows injection of cleaning solvent in breaking contacts (normals), to eliminate intermittency that occurs when patch cord has been removed.

ONLY \$34.95 Ea. (Cont. USA) Please write for additional information and order form. Used by Professionals Worldwide, US Patent No. 4,733,678

VERTIGO RECORDING SERVICES 12115 Magnolia Blvd. #116

North Hollywood, CA 91607 Telephone: (818) 907-5161 Fax: (818) 784-3763

Circle (64) on Reply Card



picture' (knowledge of business, programming and promotions.)"

"Strong need for maintenance personnel. Weak need for operators."

"Was in TV for six years, radio chief for 10 years. Last year I got back into TV where I could receive a better salary and my skills would be better utilized, even as just a *staff engineer*."

"Too many small market (radio) broadcasters who refuse to pay competitive salaries. I work for three stations parttime to make 75% of the median salary listed in last year's survey for the top 100 markets."

"Trend is toward more free-lance and less full-time engineering employees."

"Stations seem to be investing only as an immediate problem-solving strategy, instead of investing in the future (equipment wise). At our station, a trend to save money tends to be in low salaries, slow to rehire replacement engineers and to hire non-licensed, non-certified, non-trained people to work at entry-level positions. Audio- and videotape positions are prime examples of this. Opportunities seem to be strictly in maintenance positions, and computer knowledge is valuable."

"The Norfolk Southern Railroad Communication Technician starting salary is \$30,000 per year. Our chief engineer

doesn't make that after 25 years at this station."

"The equipment is so advanced it's difficult, if not impossible, to repair in the field."

"I take care of three AM-FM combinations. The trend will be to do more multistation (radio) work."

"Loss of engineering positions because of the sharing of engineers between stations."

"Opportunities exist for radio broadcast engineers, but our industry pay for starting engineers is a joke. My assistant needs a second job to survive. I think you're going to see a trend of using consultants for all RF soon. RF engineers are in great demand. So great that we can demand high money and get it!"

"Our students are having good success in production houses, equipment supplies and industrial video. Unfortunately, TV looks weak and radio looks especially bleak."

"There will always be jobs for talented, creative engineers with good people skills."

"Trends: more automation, a 4-tier employment system. A core few managerial and technical staff, some minimal wage gofers and button pushers, 1099 employees for part-time and on-call work,

and outside vendors for maintenance."

"Within the last month, my station laid off seven people."

"Age discrimination is now a real problem. The only reason I stay is that I'm afraid I couldn't get another job at my age."

"It appears to me that administrations are happy with technicians who can install and remove equipment and know how to ship it back to the manufacturer for repair."

1:(-))))]



Circle (65) on Reply Card

GANG ROLL

For SONY® & AMPEX® VTR's using RS-422 serial port!
PLAY/STOP/FF/RWD/RECORD
8 VTR's-\$1849 16 VTR's-\$2299
WHWD, CA 90046 (213) 656-0258

W. Hwd, CA 90046 (213) 666 SONY is a registered trademark of Sony Corporation AMPEX is a registered trademark of Ampex Corporation

Circle (67) on Reply Card

PRECISION MAGNETIC TEST TAPES





Standard Tape Laboratory, Inc. 26120 Eden Landing Road #5, Hayward, CA 94545 (415) 786-3546

Circle (66) on Reply Card

Dolby SR improves the medium for your message.

TAPE RECORDERS

Dolby SR provides the performance attributed to digital systems while maintaining such analog virtues as economy, editing ease, and tape interchange.

CARTS

Along with their familiar ruggedness and all-around utility, carts with Dolby SR capture the full dynamics of all your source material, digital or analog.

1-INCH VTR'S

With Dolby SR, video can sound as good as it looks. Signal purity is maintained through the multiple tape generations necessary in today's post-production techniques.



DISCRETE STL'S AND RPU'S

Dolby SR improves headroom and lowers noise, while suppressing the effects of interference and fade.

TV STL AUDIO SUB-CARRIERS

With Dolby SR, there's no need to re-allocate subcarrier frequencies or replace existing equipment in order to deliver high quality audio to the transmitter.

SATELLITE AUDIO

Dolby SR improves analog channels without audible side effects yielding performance rivaling digital systems.

Listeners today expect better sound wherever they go — at home, at the movies, in the car. To keep up with their expectations, you need Dolby SR. Two channels, with the compact, easy-to-operate Dolby Model 363 (shown). Or up to 24 channels, with Dolby Laboratories' multitrack products.

Dolby SR dramatically reduces noise, increases headroom, and lowers distortion from initial production to final transmission. That means you can deliver your message today with the clarity you've been expecting from the technology of tomorrow.

Doiby Laboratories Inc • 100 Potrero Avenue • San Francisco, CA 94103-4E13 • Tele shone 415-558-0200 • Telex 34409 • Facsimile 415-863-1373 346 Clapham Road • London SW9 9AP • Telephone 01-720-1111 • Telex 919109 • Facsimile 01-720-4118 Doiby and the Double-D symbol are trademarks of Dolby Laboratories Licensing Corpc ration. ©1989 Dolby Laboratories Inc. S898671



People !

Jesse Maxenchs has been appointed Western Hemisphere regional manager for AKG Acoustics, San Leandro, CA. He is responsible for U.S. sales of Orban OP-TIMOD broadcast products, for sales of all Orban and dbx products in Canada, and for Central and South American sales of products of all AKG divisions.

Richard Farquhar has been named

vice president and director of sales and marketing for TSI, Louisville, KY.

Daniel G. Wright has been appointed president and CEO for Abekas Video Systems, Redwood City, CA. He is responsible for the worldwide operations of the company.

Tom O. Mikkelsen has been appoint-

ed director of operations for Cycle Sat, Forest City, IA. He is responsible for the headquarter's technical facility, technical staff and tape duplication.

Robert Corrigan, Matthew Doyle and Martin Stein have been appointed to positions with Ampex, Redwood City, CA. Corrigan is vice president of marketing, Ampex marketing and sales and service. He is responsible for worldwide marketing support including advertising and promotion, trade show coordination, market research and planning, customer and sales training, telemarketing, teleproductions and graphic services. Doyle is vice president of Ampex marketing and sales and service. He is responsible for worldwide customer support and field service activities. Stein is director of market strategy. He is responsible for defining mid-range to long-range product and market opporfunities.

John Greene has been named district sales representative for JVC Professional Products, Elmwood Park, NJ. He is responsible for the sales of the company's product line in Virginia, eastern Pennsylvania, southern New Jersey, Washington, DC, and Maryland.


Lynn Claudy has been promoted to director of advanced engineering and technology for NAB, Washington, DC. He is responsible for managing NAB's policy development process on advanced technology. He also coordinates policies on advanced television.

Ted Pine has been promoted to director of marketing for New England Digital, Lebanon, NH. He is responsible for the development and implementation of advertising, public relations, trade show and direct-mail marketing programs. He also assists in the development of long-term business and product development programs.

Robert Zohn has been appointed director of sales and marketing for Nucomm, Hackettstown, NJ. He directs worldwide sales and distribution of the company's fixed and portable analog microwave

Don Burt has been named Eastern regional sales manager for Quantel, Philadelphia. He is responsible for managing territory in 20 states, including areas in the mid-Atlantic, Washington, DC and the Southeast.

Cindy Edwards and Keith Arnett



Its 70 MHz bandwidth will provide you with a switching system that is HDTV-ready and compatible with the increased performance of today's high resolution production equipment.

and whistles.

Other key features include its unique output equalization and output monitoring capabilities.

The TVS/TAS-3000...superior in design, superior in performance. What you'd expect from BTS engineering.



A joint company of Bosch and Philips.

Phone 1-800-962-4BTS

Circle (69) on Reply Card

have been promoted to positions with the Davis Communications Group, Four Oaks, NC. Edwards is inside sales manager for radio products. Arnett is vice president of marketing. He is responsible for the overall operations of the company.

Darrell W. Wenhardt has been named West Coast director of design and product management for A.F. Associates, Northvale, NJ.

John Carey has been promoted to vice president of sales and marketing for Otari, Foster City, CA.

Peter Lewis, Stephen Morris and Vincent Pietrorazio have been appointed as technical staff engineers for Neve, Bethel, CT. Lewis and Morris are responsible for field service for the company's consoles and the Mitsubishi product line. Pietrorazio specializes in the Mitsubishi product line.

Ray Baldock has been named director of product development and Northeastern regional sales manager for Odetics, Anaheim, CA. He is responsible for new product development within the company's broadcast cart product family. He also services accounts in the Northeast.

Herbert Didier has been appointed sales director for the broadcast equipment division of TFT, Santa Clara, CA. He is responsible for assisting with the company's marketing efforts, which include sales support and public relations.

Adriano J. Bedova has been appointed international sales engineer for Canon USA, Englewood Cliffs, NJ. He is responsible for sales throughout Latin America.

James T. Stenberg has been promoted to director of engineering for Micro Communications (MCI), Manchester, NH. He is responsible for development, design and manufacturing engineering. He also represents MCI as the technical member at various industry committees and consultant activities.

Horst Stahl has been named technical director for the Angenieux Corporation of America, Miami. He is responsible for engineering and technical support of the company's products nationwide. He also acts as a liaison to the Angenieux factory in France concerning the development of products for the American market.

Mary G. Nahra has been appointed national sales manager for East Coast Video Systems, Belleville, NJ.

John J. Schwan has been appointed vice president of sales for editing machines, Washington, DC. He directs the company's national sales efforts.

E. Riley Webb Jr. has been appointed Western regional sales manager for OFTI, Dallas. He is responsible for the management of the company's manufacturers' representatives, distributors and direct

salespersons west of the Mississippi.

Leonard Staskiewicz has been appointed Northeast zone manager for BTS Broadcast Television System, Salt Lake City. He is responsible for overseeing the sales direction of six regional BTS sales managers throughout the Northeast.

1:(:))))]



You can have the same routing switcher that is being used in hundreds of broadcast stations and production houses around the world...at a dramanically reduced price.

The TVS/TAS-2000 is a time-proven switcher. It has been one of the most reliable products in the industry for years. Now, we're able to offer you this same technology at a price that is extremely affordable. And if you think that's just a come-on, give us a call.

The TVS/TAS-2000...superior in design, superior in performance. What you'd expect from BTS engineering.



Phone 1-800-962-4BTS.

New products

Digital audio recorder

By Cipher Digital



• CDI-328: hard-disk and magneto-optical media system in 2or 4-track models; sampling at 48kHz, 44.1kHz and 32kHz with oversampled Delta/Sigma A/D conversion; may be referenced to external time code, video or word clock; includes remote edit control unit; random access capability to two track-hours of full-bandwidth audio in storage processor.

Circle (352) on Reply Card

Machine controller

By Audio Kinetics

• ES.LOCK 1.11 option: serial control for transport synchronizer for use with Studer A820/A827 multitrack audio and Panasonic and Sony video transports; for 9-pin serial port configuration; enables more accurate transport "crawl" feature, record track selection and frame jogging; same cable usuable for any compatible transport.

Circle (353) on Reply Card

Fiber-optic material

By Fotec

• A450 series: "gap loss" fixed attenuators for fiber-optic systems using ST, FDDI or FC connectors; based on the loss of a fixed gap between the ends of fibers; available as precision spacers for use with splice bushings or as ST-ST, ST-FDDI, FDDI-FDDI and FC-FC bulkhead splices.

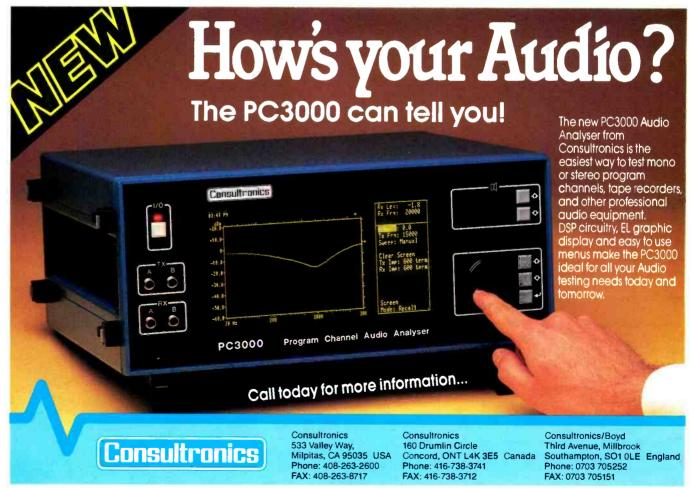
Circle (350) on Reply Card

Tool case

By Techni-Tool

• Tec-Tuff kit: an assortment of high-quality tools in a strong, durable case; 3-tumbler combination lock; 18.5"×13.5" case available in 6-, 8- or 10-inch depths; valance design with padded handle.

Circle (361) on Reply Card



Circle (68) on Reply Card

Thought you couldn't afford a programmable master station?



For \$3,100* we think you can!

Introducing Our New 12-Channel Communications Control Center.

The new MS-812 party-line intercom master station is so incredibly easy to program, you'll wonder how you ever got through a production without it!

Special prompts in the LCD window show you exactly what you're doing every step of the way. Programming 8 IFB channels, talks, listens, privacy, even walkie-talkies is a snap.

You can preset up to four configurations and recall them with the touch of a button. So go ahead, switch between rehearsals, live performances and taped shows. You might not remember all the configurations, but the microprocessor memory never forgets.

Renting Your Mobile Truck Or Facility?

No problem. Four complete setups can be stored in memory to instantly recall any event. Just think of the time you'll save. You can go from a football game to a golf tournament to late breaking news coverage without having to reconfigure the whole setup. No other master station can do that!

A Front Panel You'd Know In The Dark.

All the "dual-action" controls are where you'd expect them to be. Each responds instantly to the lightest touch. And since your lighting conditions can vary, we've installed an adjustable brightness control, too.

There's individual channel "listen" adjustments, 12 talks, 12 listens, interruptible program feeds, and up to 16 external ISO channels. Plus visual and audible signaling, automatic headset detection, and so much more.

Clear-Com. You've Been Using Our Remote Stations and Beltpacks For Years.

Our quality is legendary in theaters and performing arts centers around the world. Now with the new MS-812, you can have more flexibility in a TV production intercom system. For less than you ever thought possible. Call us for complete specs today.



945 Camelia Street, Berkeley, California 94710 USA/Canada-TEL. 415-527-6666 FAX 415-527-6699 International-FAX 415-932-2171

*8-Channel version even less.



We didn't invent time, but we helped pioneer the use of time on audio and video tape with time code readers, Shadow synchronizers, and friendly Softouch edit controllers.

And now, we're still pioneering time with our new family of time code products; the Phantom II VTR Emulator, the Softouch II Edit Controller, plus a new digital random access recorder.


We wrote the book a few years

ago — everything we knew about time — and have distributed thousands of copies to schools and individuals. If you don't have a copy of our Time Code Handbook, just ask for one. Free. And we'll even pay for the call. 1-800-331-9066



Circle (71) on Reply Card

The 21 Bit Stereo Audio DA



The application of the digital process to audio has been well received. Unfortunately, digital audio has been given a 1970s standard of 16 bits, with its 96 dB dynamic range. To improve upon this, some are using 18 bit converters with 16 bit data, to wring the last drop from an undersized pipe line. Even when an 18 bit standard comes, it's dynamic range will be limited to 108 dB.

Compare that with the spectacular DA-102, and its dynamic range of 130 dB, (21 bits +). That's 34 dB beyond current digital and 22 dB beyond a future 18 bit standard. With digital still in its infancy, the mature analog technology of the System 1000 is the safe long term investment. At an affordable price, you can have the finest today, and build confidently for the future.

Benchmark - anything less is 2 bit technology!

the measure of excellence^T

Call1-800-BNCHMRK (262-4675) Nationwide

BENCHMARK MEDIA SYSTEMS, INC. 5925 Court Street Road Syracuse, NY 13206-1707

Circle (73) on Reply Card

Studio timer

By Allied Broadcast Equipment



• ST-3 timer: 5/8-inch-high digital timer; includes stop, start and reset function buttons on the front and back; eight connections brought to rear-panel terminals offer pull-to-ground configuration for external machine control, but may be rewired for push-to-positive control; by Audio-metrics.

Circle (355) on Reply Card

Console enhancement

By AMEK Systems & Controls

• B2520 mixer: enhanced audio console includes eight stereo subgroups and 24 multitrack buses; expanded monitor and metering system.

Circle (399) on Reply Card

Storm tracking

By Accu-Weather

• LPATS/Accu-Strike: data service provides real-time lightning strike data, accurate to one half mile and three seconds of the actual occurrence; data from Atmospheric Research System is carried via the interactive database and weather graphics service for observation on many computers; available on high-resolution maps or full-color graphics; may be resolved on maps to individual counties. Circle (358) on Reply Card

D-2 and automation features

By Ampex

- AutoMark: permits reproduction of audio from D-2 VTRs with clarity of still or slow speeds; enables precise editing; reduces noise encountered in picking specific locations on tape on all non-Ampex D-2 systems.
- External device control: uses system playlist to access eight devices, including switchers, non-digital VTR format transports.
- AutoResolve: software utility to scan playlist, identifying and resolving playlist conflicts; creates buffer tapes to avoid conflicts, allowing playlists to be executed as prepared.

Circle (398) on Reply Card



THE WORLD'S MOST SUCCESSFUL tape to our state-of-the-art

You've seen it for yourself. Many of the world's favorite television programs have been produced, edited, or broadcast on Ampex tape. From our industry standard 196 1" master broadcast videotape to our state-of-the-art 319 D-2 and Betacam SP metal-particle videocassettes, you get the same high quality consistently, tape after tape, carton after carton. Because every tape is manufactured to the same exacting specifications by the same experienced technicians in the

Circle (74) on Reply Card

same ultraclean plant. No wonder more demanding professionals demand more Ampex tape. It's a television success story... all around the world.

THE PROFESSIONAL CHOICE

Ampex Recording Media Corporation 401 Broadway, Redwood City, CA 94063, (415) 367-3809

Audio dynamics control

By Aphex Systems

• Dominator II: 3-band peak limiting for enhanced loudness by 3dB-6dB; no interaction between bands while in 34dB range, user-adjusted peak ceiling serves as a maximum amplitude: 104dB dynamic range; Model 720 is for use where flat response is necessary; Model 723 is for applications requiring pre-emphasis curve. Circle (364) on Reply Card

Satellite system software

By Baylin Publications

• TVRO system analysis: software package demonstrates how changing TVRO parameters, such as antenna diameter and LNA noise figure alter received picture quality; IBM-compatible software uses 10 parameters to predict slant distance, path loss, antenna gain, G/T, C/N, S/N and fade margin with English or metric units; calculates elevation and azimuth to assist in correct aiming of antennas for C- and Kuband satellites scheduled for operation through 1995.

Circle (354) on Reply Card

Maintenance assistant

By B&K Precision/Maxtec International



• Model 815: component tester; performs capacitance and resistance tests on components; offers 26 ranges for testing of transistors, LEDs, batteries, SCRs, diodes; water and overload resistant; 31/2-digit 0.8inch LCD readout.

Circle (390) on Reply Card

Contact cleaning

By Caig Laboratories

• WIPE applicator kit: convenient approach for maintenance using CRAMOLIN deoxidizer solution; pocket-size container holds 50 "fabric-like" wipe applicators, each saturated with the non-flammable, ozone-safe cleaning solvent; solution cleans, lubricates and improves conductivity of contacts, including gold,


Circle (395) on Reply Card

Prompting product

By Broadcast Developments

- SROLLBOX PLUS: IBM-compatible prompter; dual screen display of prompting output as well as run order; permits instant editing of prompting script.
- Prompter displays: 9-inch electroluminescent flat screen for on-camera prompting; also 4-inch portable, batteryoperated prompter for hand-held camera operation.

Circle (393) on Reply Card



Telex makes it fast, easy, and cost effective.

The 6120 series from Telex proves that a high speed audio tape duplicator can feature easy one-button operation and an affordable modular design that grows along with your needs. As the leader in tape duplicators, Telex blends the quality and convenience of U.S. made products with production speed options that meet your special requirements. For complete details, write to Telex Communications, Inc., 9600 Aldrich Ave. So., Minneapolis, MN 55420.



Circle (75) on Reply Card

Broadcast-cellular link

By Cellabs



• Linejack II: a cellular phone interface; includes balanced XLR input, output jacks, tuner input, phono jack for headphones; mic, line-level switching; transmit and receive level adjustments; 2"×5.3"×2.8" unit.

Circle (392) on Reply Card

Reporter-telco interface

By EELA Audio



• S20A Reportophone: enhanced unit combines small audio mixer with integral telephone connection; select tone or pulse dialing; internal battery power; mic, line inputs with compression and filtering provided.

Circle (372) on Reply Card

Enhanced batteries

By Frezzi Energy Systems

- FBP-90A: expanded capacity NiCad battery with 5Ah capacity; matched cells housed in impact-resistant case; easy disassembly for inspections; low internal resistance; field replaceable fuse and thermal protection; compatible with standard BP-90 equipment, Frezzi/PAG microcomputer-controlled charger, Sony BC-210 charger or trickle charged on BP-90 chargers.
- NP1-ABC: dual-channel NP1 battery analyzer and charger; analyzer uses 2A discharge and 14-hour balancing trickle charge; automatic selection of battery type being charged.

Circle (389) on Reply Card

Obstruction, tower lighting

By Crouse-Hinds Airport Lighting

• PCF/PEC/TLF lighting system: combination of photoelectric controller and flasher with tower and obstruction lighting controller; solid-state unit flashes any incandescent light of 1.3kW or less; PCF control flashes about 30 times per minute; initiates flashing operation when ambient illumination drops to 34fc.


Circle (371) on Reply Card

Commercial monitoring

By Russco Electronics

• CIA-1 system: Commercial Interrogation Assistant: connects between a radio and cassette recorder; records only voice from the program audio to monitor other stations' commercials; starts and stops the recorder automatically; typically uses a single 45-minute cassette for an 8-hour broadcast period.

Circle (357) on Reply Card



Rely on Telex. They know this business inside and out.

Intercommunications, whether it be in television, radio, auditoriums, theaters, film studios or industry can be very complex. Problems of headset compatibility, audio distribution control and balanced/unbalanced wiring have plagued installers for years. Turn to the problem solvers at Telex. Their full line of AUDIOCOM intercom equipment is built tough, built smart and built in the USA. They solve problems! For complete details, write to Telex Communications, Inc., 9600 Aldrich Ave. So., Minneapolis, MN 55420.

c 1990 Telex Communications. Inc



Circle (76) on Reply Card

HDTV-to-PAL conversions

By Snell & Wilcox

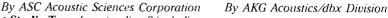
• ME 2010: HDTV downconverter produces standard PAL images; advanced motion processing with 10-bit digital filtering; optimum 625-line image developed from three or four fields of digitized information; enhanced image quality compared to previous ME 2001 downconverter; development project with BBC.

Circle (365) on Reply Card

Acoustic baffles

• Studio Trap: free-standing 9-inch diameter acoustic control devices; adjustable diffusion characteristics above 440Hz; tripod-mounted units rotate to adjust reflective and absorptive surfaces; vertical adjustment also permitted; covered with fire-resistant fabric in a range of

Circle (369) on Reply Card





Dynamics processor

• Model 160XT: audio compressor, limiter; active-balanced and single-ended outputs with 1/4" phone and XLR connectors; matched RMS detectors improve power summing when two units are strapped for stereo; select between two compression/limiting modes; VCA circuitry controls signal level; negative compression ratio available for dynamic reversal effects; separate detector input available for signals processed by external side-chain

Circle (383) on Reply Card

Video effects mixer

By Hotronic



• AM101 digital mixer: integrated TBC/synchronizer for digital effects between video sources without individual TBCs; compliant with VHS, S-VHS, Umatic, satellite relays; transcodes between composite and component Y-C/S-VHS; 4input unit performs transitions between component and composite sources including strobe, wipes, cropping, tiling, mosaic and other effects; optional stereo audio

Circle (356) on Reply Card

mixer is available.

TBC/synchronizer option

By Prime Image

• RGB transcoding: option available for HR-600+ and 7.5MHz series TBC and frame synchronizer products; this feature expands transcoding to composite, Y/C-3.58, Y/C-688, Y/R-Y/B-Y and RGB; the feature is bidirectional, permitting integration of standard video sources with computers providing an analog RGB output based on RS-170A; available with sync-ongreen or sync separate.

Circle (374) on Reply Card

Our New Satellite Video Receiver Has No Options



Everything you need for broadcast-quality reception is built into the standard unit.

Signal quality you will brag about. Both Video and Audio meet the requirements of RS-250B, C and NTC-7. Plus four, separately tunable, audio channels.

Works twice as hard for you by receiving both NTSC and PAL broadcasts. From L, S, C, and Ku band transponders. With any standard scrambler

Select operating parameters with pushbutton ease. Menu driven format guides you through the selection process. You see your options then select the ones you want.

Entire front panel is remotable. You have complete control of all receiver functions. From any standard PC or digital logic controller. From any location.

For additional details just give us a call at (904) 687-4633. Let us show you how top quality, satellite video reception is now easier than ever before.



491 Oak Road • Ocala, Florida 32672 Phone (904) 687-4633 • Fax (904) 687-4780

Video signal monitoring

By Hamlet Video International

- HVI 203B: enhanced composite videoscope; 3-H filter, A/B/C parade with chop mode for channel overlays on waveform and vectorscope monitor emulation; polar SC-H indication included.
- HVI 205: component videoscope; YRGB signal monitoring unit for studio camera control and telecine operation.
- ARM SF1: sound follower for video editing; "lay off" process accomplished as video editing proceeds to reduce delays; all units produce in-picture displays of signals to trim the space usually needed for test equipment in cramped engineering

Circle (366) on Reply Card

Camera setup charts

By BPI/Porta-Pattern

• Large charts: series of 18"×24" camera alignment charts; mounted on ¹/₄-inch expanded PVC; eight different formats are available, each in a separate vinyl case. Circle (367) on Reply Card

Expanded effects patterns

By Ross Video



• Switcher enhancement: boarder generator offers 1-line and 2-line DSK border shadow widths; 1-line border is particularly useful in highlighting and defining small keyed images. Circle (391) on Reply Card

Video effects system

By ECHOlab

• TEMPEST: point-and-click control with mouse through extensive menus and icons; compatible with full component. S-VHS. composite video; CCIR 4:2:2 sampling, 49-point spatial filter; 1/16-pixel resolution used for calculation of effects motion; wide range of effects; key output with hard-edge channel, optional chroma-key, 8-bit soft-edge flying key capability; integrated test patterns with all adjustment parameters stored in non-volatile memory.

Circle (363) on Reply Card

Mr. Benny certainly knew a great bargain when he made one. And we think he'd appreciate the brilliance of the bargain-priced Tascam BR-20 Broadcast Production Recorder.

The BR-20 is built to do one thingbroadcast production—and to do it exceedingly well. It's a rugged, reliable 2-track with features that make every job easier and more efficient. Like independent reel-size selection, Splice block. Built-in monitor speaker. Independent L/R record for monitoring on one track while recording in sync on the other for overdubs and voiceovers. Fader start. And Quick Cue with Auto-Repeat.

The \$2,299* BR-20. It's got everything you need in a broadcast production recorder. Including a price even your station manager can live with.

Come see it today at your nearest Tascam dealer.

TASCAM_®



* Manufacturer's Suggested Retail Price.

Circle (78) on Reply Card



FAX: 612-944-1546 Circle (79) on Reply Card



DISTRIBUTION AMPLIFIERS

Using new IC technology SVS has created a new generation of distribution amplifiers

WIDEBAND VIDEO DAS

- 60 MHz Bandwidth
- 10 Outputs Per Module
- · Video, Pulse, Subcarrier or Differential Input Equalizing Models
- Two Mounting Frames 1 RU For 3 Amplifiers 3 RU For 10 Amplifiers

AUDIO DAs

 Plug-in 2 Piece Terminal Strips For Easy Installation



SIERRA VIDEO **SYSTEMS**

P.O. Box 2462 Grass Valley, CA 95945 Tel: (916) 273-9331 Fax: (916) 273-9390

Optical transmission system

By Lester Audio Laboratories

• DAS 2000 series: fiber-optic distribution, splitting and routing system; modular product offers programmable Soft Patch 64x64 matrix with 192 program non-volatile memory of pointto-point or point-to-multipoint patching; 48kHz sampling, 8x oversampling with 8-bit PCM D/A and Delta Sigma A/D conversion; 98dB range with -132dB noise floor.

Circle (394) on Reply Card

FO video link

By ORA Electronics



• Model TRX400: replaces coaxial cable for composite video transmission; 75Ω cable attaches to BNC female connector of TX200 transmitter and RX200 receiver; optical path through standard SMA connectors and 70-100 micron fiber-optic cable; 12VDC or 18VAC-24VAC powering may be obtained from video camera or other sources; each unit measures $3"\times2"\times1"$. Circle (380) on Reply Card

Stereo editing unit

By Klark-Teknik Electronics

• DN735 recorder: solid-state "lay-off" recorder assists in editing of short passages of stereo audio; synchronized to other equipment by an external SMPTE time-code signal, the unit provides a 20-second memory, expandable to 175 seconds; use as two additional tracks for a standard VTR, permitting audio cross-fades from scene to scene; RS-422 serial port compatible with many editing controllers.

Circle (360) on Reply Card

Portable microwave

By RF Technology

• D series: transmitters and receivers operating in the 1.4GHz-15.6GHz spectra; portable units have 500MHz frequency agile range of 36 switch-selected channels; output is 2W from 1.4GHz-2.7GHz, 1W at 13GHz; narrow and wide IF bandwidths allow transmission of composite signals; compatible with Gold-Line RF power amplifiers; operation from AC or DC power sources.

Circle (351) on Reply Card

1:(:-))))

Business

Equipment design facility opens

The Baranti Group has opened a new facility in Toronto. As an electronic engineering design group, Baranti specializes in the development of professional video and audio equipment, and electronics for motion picture film.

Audio Animation moves to new facility

Audio Animation, Knoxville, TN, has relocated its headquarters within the city. The address is 6632 Central Avenue Pike, Knoxville, TN, 37912; telephone 615-689-2500; fax 615-689-7815.

Audiovisual acquires Vaughn subsidiaries

Audiovisual, Omaha, NE, has obtained Video Midwest/AVC Systems, the Minneapolis-based division of Vaughn Communications Group. Operations will continue from the Minneapolis office until January 1991, and the newly acquired division will retain its name until the move to a new facility is completed.

Varian signs Continental letter of intent

Varian Associates, Palo Alto, CA, has tentatively agreed to sell its Continental Electronics unit in Dallas to Houston-based Tech-Sym Corporation for an undisclosed amount of money.

New England Digital relocates headquarters

New England Digital has relocated its headquarters to Lebanon, NH. The new facility provides 100,000 square feet of administrative, manufacturing, R&D and marketing support space.

New EEV distributor for broadcast products

EEV, Elmsford, NY, has announced that RIA Corporation, Salt Lake City, will distribute its broadcast products in the mountain region of the United States. RIA will be responsible for front-line representation of EEV's Leddicon, Vidicon and Tetrode tubes to all radio and TV stations in Colorado, Idaho, Montana, Nevada, North Dakota, South Dakota, Utah and Wyoming.

SSL expands European distribution network

Solid State Logic (SSL), Oxford, England, has announced the expansion of its European distributor network. MediaCom will distribute SSL products in Germany and Audio Sales will represent the company in Austria.

Basys acquires LaKart Limited Partnership

Basys has obtained LaKart Limited Partnership. LaKart, renamed Basys LaKart Incorporated, will retain its current address and phone number in Newton, MA.

NOB sells digital telephone hybrid

Nederlands Omroepproduktie Bedrijf (NOB), Hilversum, Netherlands, has signed a contract allowing Swiss-based Studer to manufacture and market under license the D.S.P. HY-BRID/feedback canceller.

SWEET & LOW.

If you're into audic for video, our message is short and sweet: The Tascam BR-20T is the owest priced 1/4" professional center-track timecode deck on the market.


The BR-20T is a professional audicfor-video recorder specifically designed for 2-track mastering and viceo post playback. Its center timecode track employs Tascam's innovative in-line head and timecode optimization system, neatly eliminating the need for timecode level monitoring and adjustments.

Other profeatures of the BR-2DT include full servo-controlled transport for quick, accurate response and gentle tape hancling while under external synchronizer control. Easy, front-panel accessibility to a major audio calibration controls. And gapless/seamless punch involt and spot erase.

The S2,995° BR-20T The sweetest little audio-for-video machine you'll ever see. At the lowest price you'll ever hear.

Check it out, post-haste, at your nearest Tascam dealer.

TASCAM,



_www.americanradiohistory.cor

Ned Hall Freelance Audio Technician You'd Better Have the Best.

Ned Hall, a top freelance audio technician who regularly works with the CBS news program "48 Hours," chooses Vega R-33A wireless systems for crucial shots. Hall, who also works on other CBS news programs including "60 Minutes," notes that much of his work "is really 'off the cuff.' Most of the shooting that we do can't possibly be done again, so it's got to be right the first time. With Vega products, reliability is a given. I've never had any problems with their equipment. I compared the R-33A with all of the major wireless brands and nothing came close to providing the sound quality and reliability it offers."



The R-33A miniature receiver was designed for easy camera mounting and provides exceptional RF performance. Its efficient design offers 8-10 hours of operation from a single nine-volt battery or may be powered via an adapter provided for use with camera power or any 10-14-volt source. Unequaled RF selectivity and interference rejection are accomplished through the R-33A's miniaturized helical resonator filter, GaAsFET RF amplifier and 10 poles of IF filtering. Additionally, the R-33A's DYNEX® III audio processing assures clean uncolored audio reproduction. The signal-to-noise ratio is well over 100 dB, more than adequate for tomorrow's digital recording techniques.

When it comes right down to it, if your livelihood depends on the reliability and performance of your wireless equipment, wouldn't you feel better knowing that you're using the absolute best system available? Vega wireless, the choice of professionals the world over.

For additional information and literature, please contact James Stoffo, Vega marketing specialist, at 1-800-877-1771.



Vega 9900 Baldwin Place El Monte, CA 91734 1-800-877-1771 In Canada: 613-382-2141

Circle (82) on Reply Card

Faraday Technology Limited relocates headquarters

Faraday Technology Limited has relocated its headquarters to Croft Road Industrial Estate; Newcastle-under-Lyme, England.

Utah Scientific signs distribution channel agreement

Utah Scientific Incorporated (USI), Salt Lake City, has chosen Kentucky-based Midwest Communications to be one of its primary distribution channels. Under the agreement, Midwest will represent the USI product line.

Schmid Telecommunication signs agreements with North American representatives

Schmid Telecommunication, Zurich, Switzerland, has appointed five North American sales representatives to sell its products. Ontario-based MSC Electronics will handle sales throughout Canada. Holzberg, Professional Audio Supply and Electronic Marketing Associates will distribute Schmid products in the United States, and Glen Allen & Company will be responsible for covering territory in Puerto Rico, the Virgin Islands and the Dominican Republic.

Next month...

ANNUAL STATION MAINTENANCE REPORT

Maintaining Remote Radio Equipment

As stations move into the field in increasing numbers, the need for maintenance of audio and video remote transmission equipment becomes more important. Remote radio gear requires a different view of preventive maintenance. The article examines the likely failure modes of remote hardware and describes how to repair systems when they are down.

• Testing Techniques

Sometimes the use of the same principle and practices used in the manufacturing process are the shortest path to returning equipment to service. This article will share some of the efficient methods used by manufacturers in aligning new equipment to optimum performance standards.

• Developments in Magnetic Tape

New developments in tape recording technology require better tape formulations. As improvements are made in machines, improvements are also made in the tape used on those machines. This article examines some new tape formulations and why they're better.



"This is one system that works for both engineering and the business manager." - Fred Baumgartner



"It does everything you could ask...and then some. Plus, it does it well." - Lacy L. Worrell WMAZ-TV



"The cooperation from outstanding."
— Wayne G. Tine WECT-TV6



"It passed the 'smoke' test." - Rex L. McArthur KTRV



"I especially like the ability to take an 'off-the-shelf' VTR and plug it right into the M.A.R.C." -Jerry Agresti KCRA-TV



"Panasonic made (our) systems come togethe beautifully thanks to the -Alfan C. Buch KSNW-TV3



"Quality and dependability are synonymous with the M.A.R.C.II—the machine just -Wilbur W. Brann WRAL-TV



"Our M.A.R.C. 100 is our on very happy with it.

-Thomas A. Thomason



"With the M.A.R.C. we. wanted to have even more efficiency—and we have."

- Kenneth Erickson



"The M.A.R.C. is great! The walkaway time sure beats having engineers load tapes. Now they can do installation and maintenance.

- Robert W. Bell WSBT-TV



"We've been extremely happy with the M.A.R.C. at both stations - Panasonic technicai supper!"
absolutely super!"
—Jim Wright KPLR-TV, KRBK-TV



"Excellent quality pictures and stereo sound. Spot mortality almost non-existent." -Hilliard Gates WKJG-TV



"Sleep at night and enjoy your weekends Jack Davis KRBK-TV



"The M.A.R.C. 800 was on-air 9 davs after deliverv. Performance is excellent. -Robert Strutze

WGN-TV



"So quiet and reliable, I hardly know its there: -Ken Smith KCEN-TV

THE BEST PRAISE OF ALL FOR A LIBRARY SYSTEM.



These customers and their praise say it all. Call Panasonic Broadcast Systems today to find out how your station can put the M.A.R.C. to work. Better yet, call M.A.R.C. users like those above. Let them tell you about M.A.R.C.'s most exciting features. Let them tell you about

satisfaction. Then, join the growing list of stations that run 35,000 perfect spots every day.

Panasonic Broadcast Systems Company, One Panasonic Way, Secaucus, NJ 07094 (201) 348-7671

Panasonic Broadcast Systems Company Field Offices: (Mid Atlantic) Washington, DC: (703) 759-6900, (Southeast) Norcross, GA: (404) 717-6772, (Midwest) Arlingtor: Heights, IL: (708) 981-7325/(317) 852-3715, (Southwest) Fort Worth, TX. (817) 685-1132, (Western) Burbank, CA: (818) 562-1501, (Northwest) (408) 866-7974; Parts, Service, Technical Information: 1-800-222-0741



Professional services |



Tiner (305) 989-8703 **TOWER NETWORK SERVICES**

STROBE LIGHT REPAIR

DISCOUNT RATES FLASH TECH / EG+G

NATIONWIDE SERVICE

D. L. MARKLEY

& Associates, Inc.

CONSULTING ENGINEERS

2401 West Moss Ave.

Peoria, Illinois 61604

(309) 673-7511

Member AFCCE

SMITH and POWSTENKO

Broadcasting and Telecommunications

Consultants

2033 M Street N.W., Suite 600

Washington, D. C. 20036

(202) 293-7742

EVANS ASSOCIATES

CONSULTING TELECOMMUNICATIONS ENGINEERS AM-FM-CATV-ITFS-CELLULAR

> 216 N. Green Bay Road Thiensville, Wisconsin 53092 Phone (414) 242-6000 Member AFCCE

EMS

Electronic Maintenance Services, Inc. We specialize in the repair of Digital Boards for the following Equipment Quantel 5000 and 7000 Series Abekas A52 and A42, Chyron VP2 Fast turnaround time at a Tremendous Savings to youl (201) 895-4244 10 Leigh Court, Randolph, NJ 07869

Robert J. Nissen

THE NISSEN GROUP, INC.

Communications Technology Consultants

32 Ridge Drive · Port Washington, New York 11050

HALL Electronics

ole Trail - Charlottesville, Va. 22901

(804) 974-6466

(516) 944-5477

CALL US For New and Rebuilt

ERIC NEIL ANGEVINE, P.E.

consultant in acoustics

910 Lakeridge Drive 405-744-6444

Stillwater, OK 74075 405-372-3949

PATCHPRINTS IN 1 2 3 4 Aux

Custom Patch Bay Labeling

PATCH BAY DESIGNATION COMPANY Div. of Glendale Rubber Stamp & Printing Co., Inc.

P.O. Box 6278, Glendale, CA 91205 4742 San Fernando Road Glendale, CA 91204

TELECOMMUNICATIONS

(619) 695-2429

East Coast Video Systems

A full service company providing...

- Engineering & Design

- Cable Systems
- Corporate Facilities
- Broadcast Facilities
- Teleproduction Facilities

52 Ralph Street, Belleville, NJ 07109 (201) 751-5655

BROADCAST DATABASE MAPS

Coverage/Terrain Shadowing Allocation Studies • Directories 301-652-8822 P.O. Box 30730 Bethesda, MD 20814 800-368-5754

> VIR JAMES P.C CONSULTING ENGINEERS

Applications and Field Engineering Computerized Frequency Surveys

3137 W. Kentucky Ave. - 80219 (303) 937-1900 **DENVER, COLORADO**

Member AFCCE & NAB

TEKNIMAX

Radio Broadcast Equipment

DENNIS R. CIAPURA PRESIDENT

11385 FORESTVIEW LA SAN DIEGO CA 92131

CHUCK JONES

ANTENNA SYSTEMS SPECIAL 618-564-2481

SOUTHERN ILLINOIS ANTENNAS

ROUTE 3 BOX 114 METROPOLIS, IL 62960

NETCOM (201)837-8424

NETWORK COMMUNICATIONS CONSULTANTS 931 TEANECK RD TEANECK, N.J. 07666

STATE-OF-THE-ART ENGINEERING FOR AUDIO & VIDEO

- FACILITY PLANNING
- . SYSTEM DESIGN

www.americanradiohistory.com

• CAD SERVICES

JAMES TRONOLONE ENGINEER

JOHN H. BATTISON PE. CONSULTING BROADCAST ENGINEER,

FCC APPLICATIONS AM, FM, TV, LPTV Antenna Design, Proofs, Fieldwork 2684 State Route 60 RD*1 Londonville, OH 44842 419-994-3849

News

Continued from page 4

participating broadcasters, NAB wants to involve all interested parties - specifically the cable and consumer electronics industries - in the process to select a preferred system.

The standardization process will be coordinated with the ongoing work of the U.S. Advanced Television Systems Committee (ATSC).

Copies of the RFP can be obtained by contacting Lynn Claudy, NAB, Science and Technology Department, 1771 N St. NW, Washington, DC 20036-2891; 202-429-5340; fax 202-429-5343.

SMPTE working group to draft serial interface standard

The Working Group on studio video standards of the Society of Motion Picture and Television Engineers (SMPTE) is preparing a draft standard for a serial interface to carry component and 4fsc composite digital signals over coaxial cable.

The Working Group wants to conduct private system tests of the proposed standards, simulating conditions likely to be encountered in real TV environments. These tests will possibly be conducted in December. Any party wishing to offer equipment, or prototype equipment, to assist in evaluating the proposed standard should contact Peter D. Symes, chairman, WGSVS, c/o Grass Valley Group, P.O. Box 1114, Grass Valley, CA 95945; 916-478-3437; fax 916-478-3180.

SMPTE issues call for papers

A call for papers for the 25th annual TV conference of the Society of Motion Picture and Television Engineers (SMPTE) has been issued. To commemorate this Silver anniversary, the conference will be held in Detroit, site of the first SMPTE TV conference. The meeting will be held Feb. 1-2, 1991 at the Westin Hotel.

The theme for the conference is "A Television Continuum — 1967-2017.

The Audio Engineering Society (AES) will join the SMPTE at the conference.

1:[:])))]

Classified |

Classified advertising now available as Classified Dis-

play or By-the-word.

Classified Display: \$100 per column inch, per insertion. with frequency discounts available. 1 inch minimum, 10 inches maximum per ad. Blind ads \$40 additional. Reader Service number \$50 additional. Spot color available for \$150 (color determined by publisher).

By-The-Word: \$1.75 per word, per Insertion. Initials and abbreviations count as full words. Blind ads \$40 additional. Minimum charge \$40 per insertion.

Contact Renée Hambleton, at (913) 888-4664, for information on frequency and pre-payment discounts. To place your classified ad send your order and materials to Broadcast Engineering, Classified Ad Mgr., P.O. Box 12901, Overland Park, KS 66212.

HELP WANTED

ASSISTANT CHIEF ENGINEER with five years experience on UHF-TV transmitters and studio equipment, located in the beautiful Northwest, EQE, Send resume to Manager, KTBW TV-20, 1909 So. 341st Pl., Federal Way, WA 98003. FAX 206-874-7432

CHIEF ENGINEER for Top 40 FM and DA AM in Fort Wayne, Indiana. Must have extensive analytical troubleshooting and repair skills for all types of radio broadcast equipment. Position will require leadership abilities and interaction with other staff members on a daily basis. This is a first-class Badio Group operation with quality people and top notch equipment. Send resume and salary history to Director of Engineering, Federated Media, P.O. Box 2500, Elkhart, IN 09-90-2t

ASSISTANT CHIEF ENGINEER: Must have FCC general or SBE certification, 2+ years in TV broadcast, strong knowledge of high power UHF-TV Transmitters and baseband video. This is a 24 hour on-call position with a major market TV station. Send resume and salary history to: Neal Ardman, Chief Engineer, WPTT-TV, P.O. Box 2809, Pittsburgh, PA 15230, EOE. 10-90-1t

CHIEF ENGINEER: Hands on chief for cable satellite network utilizing an automated uplink facility. Must be familiar with Varian transmitter, SONY Betacam, 1-inch and 3/4-inch machines. System maintenance background necessary. Experience in post-production and cable system operations desired. Must have general class FCC license, SBE certification a plus. Resumes and salary history should be sent to: Personnel Department, NuStar, 1332 Enterprise Drive, West Chester, PA 19380. No phone calls please. Equal Opportunity Employer.

EXPERIENCED CHIEF ENGINEER needed at directional AM and 100,000 watt FM. Resumes to Tom Thies KLIK-KTXY, P.O. Box 414, Jefferson City, Missouri 65102.10-90-1t

BUILD SATELLITE TRUCKS. Major SNV mfr. needs several motivated, self supervising Engineers and Technicians w/dirty hands and meticulous workmanship skills to meet project deadlines for company & product line expansion. RF experience required, NTSC, PAL & Composite video knowledge. System design & Constr. from concept to completion. Positions for team players who can find answers and solve problems creatively. Auto CAD exp. desired. Benefits and profit share. (Northeast U.S.) Reply to Broadcast Engineering, Dept. 719, P.O. Box 12901, Overland Park,

CHIEF ENGINEER needed for new Christian Television station. Experience in new station installation a plus. UHF transmitter experience necessary. Prefer a minimum of 3 years experience. Send Resume to: TV, PO. Box 18862, Shreveport, LA 71138. 10-90-1t

CHIEF ENGINEER—POST PRODUCTION

Major editing, effects and graphics facility seeks hands-on Chief to aid in the implementation of D-2, including Abekas A82 switcher. Minimum five years experience. Requires system design and component level maintenance experience on CMX, ADO, A62, A53D, GVG 300, 1" and BetacamSP vtr's, paint and 3D systems.

> SPECTRUM VIDEO 688 Alpha Drive Cleveland, OH 44143

HELP WANTED

TV MAINTENANCE ENGINEER

needed for a national Christian studio post production satellite uplink facility. Three years component level maintenance experience. Ampex, AVC, ADO, VPR-3, Beta, Scientific Atlanta Uplink. Positions available in San Diego and Dallas. Competitive salary and benefits San Diego and Dallas. Complettive salary and Deleniko (Paid vacations, holidays, incentive programs, medi-cal & dental insurance) with an exciting organization. Send resume to: Personnel Dept., Word of Faith, P.O. Box 819099, Dallas, TX 75381-9099

FOR SALE

DCODE TC-1 TIME CODE READER



- Reads Time Code from 1/50 50x speed Reshapes Time Code for copying
- 60 hz sync from 24 or 30 frame code

\$395

DENECKE, INC. 5417-B Cahuenga Bl., No Hollywood, CA 91601 (818) 766-3525 • FAX (818) 766-0269

DEMO & USED EQUIPMENT BROKER

HUNDREDS OF ITEMS LISTED UP TO 70% OFF

HUNDREDS OF ITEMS LISTED UP TO 70% OFF!

MOBILE TRUCKS 41 foot, partially outfitted network truck, Philips cameras, GVG 1600-7K, Ward Beck audio, monitors & da's—SOFFER; 30 foot, 1980 Winnebego-style partially-equipped truck. Hitachi 1' vtr's, monitors, sync, test, RTS intercom, audio,—SOFFER; 18 foot, 1979 Ford E350 Chassis, partially equipped—SOFFER; 18 foot, 1979 Ford E350 Chassis, partially equipped—SOFFER; 18 foot, 1979 Ford E350 Chassis, partially equipped—SOFFER; 18 foot, 1979 Ford E350 Chassis, Port E350 Chassis, Editing SYSTEM1-1' VA FORD 1974 Fills; CMX340X editor, Ramsa WR-T820 audio mixer, Ampex 4000H switcher-\$49.995; Betcam Al8 Foll-2) BW-H-15 DT players, BW-40, BW-5000 Editor Chyron RGU-2 C.G., Yamaha 12 in mixer, Sony monitor-\$55.000; 34" Al8 Foll-JV C CR-8250 2)CP-5550. Convergence ECS-195 editor, 30Microtimer BGS. Microtimer Act-1 DVE, Cl. 6193 switcher 3M D-8800 C.G., Ikegami & Sony color monitors, Leader wfm/mcet., audio, sync, da's console—SOFFER IT "VTR'S-Sony BWH-2500 full bridge-\$45,000; Ampex VPR-2B/TBC-28-15,000; Ampex VPR-2B/TBC-28-15,000; Ampex VPR-2B/TBC-28-15,000; Ampex VPR-2B/TBC-28-15,000; Sony BW-40, BW-10 package-\$19,000; Sony BW-75 studio Sp-recorder-\$26,000; Sony BW-74, Ampex ADD-300 JD VE-\$38,000; Ampex VPR-3 DIABLE-EFETS-Microtime Act-3 3D DVE-\$14,000; Microtime ACT-1 2D DVE-\$10,000; JWC KR-M860 MZ-\$16,315; DIGITAL EFFECTS-Microtime Act-3 3D DVE-\$38,500; Abekas A-52 2D DVE-\$14,000; MC BR-\$61; JVC BR-\$61+00; JWC BR-\$600 3 mach, synch-\$7,000; MCJ JH-110C-\$65,500.

NEW 24" PARABOLIC RECEPTOR— EXCEPTIONAL PERFORMANCE-\$1,275. LET US SHOP FOR YOU!!! PROVID SUPPLY CORP. ANDY TURNER 708-215-9010

MICRO-FONE

Professional British B.B.C. Standard range of Studio and Outside Broadcast Microphones now, for the first time, available in U.S.A. Distribution from Florida For full details write

Micro-Fone, 720 Coral Way, Suite 13D, Coral Gables, FL 33134 or Phone 9:00-12:00 noon 305-446-7195 Fax 305-445-3034

Portable Sound Panels



- Isolate specific areas
- Many sizes and options Panels start at \$19.95/ea. Complete w/foam

Write for free catalog **Island Cases** 11-1 Lincoln Ave., Holbrook, N.Y. 11741 800-343-1433 • In N.Y. 516-563-0633

FOR SALE



DIV OF MODULAR DEVICES INC • 1 RONED RD • SHIRLEY NY 11967

Replace incandescent indicator lamps with high reliability LED equivalents.



Bright LED's Standard Lamp Bases

- 100,000 hour (11 year)
- shockproof life 4, 5, 6, 12, 14, 24, 28 VOLTS
- Midget flanged, grooved, bi-pin, telephone slide bases
- red, green, or yellow LED colors

RIGHT BULB. RIGHT PRICE. RIGHT DELIVERY

LAMP TECHNOLOGY INC.

1645 Sycamore Ave Bohemia, NY 11716 516-567-1800 FAX: 516-567-1806

1-800-KEEP LIT

Circle (86) on Reply Card



VIDEO/AU010/RF Buy . Sell Consign • Service Over 3000 items in inventory Burbank, CA 818.845-7000

Circle (87) on Reply Card

ಷ್⁴D1 / D2 Serial **Matrix Switchers** Coax or Fiber Optic

GaAs Circuitry For Performance

Integrated Switching Systems PO Box 1802 Grass Valley CA 95945 (916) 272-8240 Fax (916) 273-2878



SNOW CATS

New • Used • Rebuilt FREE CATALOG SNOW SURVIVAL SCHOOL

1 • 800 • 345 • SNOW

Snow Craft - Denver, Colorado



FOR SALE

MODEL 193S THREE CHANNEL **LEFT, RIGHT & TIME CODE**



- Ideal VTR monitor.
- High quality metering and components.
- Selectable meter dynamics.
- LED display meters.
- Pass through outputs and headphone jack.

Glendale, CA 818-500-0137 Fax: 818-240-1828

A Portland Instrument Company

CAPACITORS OVERNIGHT

- Power Supply—computer grade: up to 450VDC
 Transmitting MICA Sangamo, Cornell-Dubilier
 Oil Filled Non-PCP Oval, Rectangular

Any Parts starting with 1N or 2N

1-800-323-0460 FAX 1-802-425-3664 Kellner Electronics, Inc., Charlotte, VT 05445

FACTORY DIRECT

Custom Cases

Acoustic Foam

Custom Stands



Studio



Request Catalogue 800-343-1433, 516-563-0633 Island Cases, 1121-20 Lincoln Ave., Holbrook NY 11741

HIGHEST PRICES for 112 Phase Monitors, vacuum capacitors and clean, one kw or greater powered AM and FM Transmitters. All duty and transportation paid. Surplus Equipment Sales, 2 Thorncliffe Park Dr., Unit 28, Toronto, Canada M4H 1H2, 416-421-5631.

FOR SALE: Tubes 3CX1500A7, 4CX250B, 4CX5000A, 4CX3000A, and more. We carry Ig. inventory, all major brands (EIMAC, AMPEREX, RCA) Call Stew 1-800-842-01-90-12t

COPPER! All sizes of wire and strap for AM, FM and TV. Construction, counter poise, grounding. (800) 622-0022.

SONY 1 INCH: •BVH-1100A, 1100, or 1000s •\$7,500 to \$15,500—Warrantee. Also Cameras, TBCs, Decks, Monitors, and RCA Film Chains and parts. We buy clean late model equipment. (609) 786-1709.

FOR SALE

TEKTRONIX 1450 DEMOD with VHF Tuneable Downconverter. \$12,500. 916-636-8448. 09-90-2t

TUBES-3000 types in stock. We specialize in receiving and audio tubes and can supply many types of industrial and transmitting tubes. Tube inventories purchased. Call or Fax for quotes or complete catalog of tubes and parts Antique Electronic Supply, Tempe, AZ. Phone 602-820-5411 or Fax 602-820-4643.

FREE CATALOG: Broadcast studio equipment and supplies, 1-800-327-3793. LAUDERDALE ELECTRONIC LABS, 16 S.W. 13th St., Ft. Lauderdale, FL 33315.

SCHAFER 903E STEREO automation system, excellent stock of spare parts, 4 Ampex Model AG440 stereo tape playbacks, 3 IGM Model 42 stereo go-karts, Extel printer, 6 equipment cabinets. Good Condition. \$12,000. Contact Blake or Bishofberger, KJAX, PO. Box 201-075, Stockton, CA 95201; 209-948-5569. 10-90-1t

5.5 METER SCIENTIFIC ATLANTA Satellite Antenna and Controller. Fully motorized, unused, in crates. \$7500 or B/O. Norman/Karl at (415) 967-0833. 10-90-2t

SERVICES



MAILING LISTS AM FM TV Labels or Diskette

StationBase (800) 359-2818

WE PLACE TV MANAGEMENT, SALES & Engineering Personnel

America's Leading Source For A Decade For Information Phone or Write Mark Kornish



Paid Fees

key systems international, inc.

479 Northampton Street Kingston, PA 18704 Phone (717) 283-1041

Fax (717) 287-5889

TRANSMITTER TUBE REBUILDING SINCE 1941: 3CX2500, 4CX5000, 4CX15000 and many others. Write for details. FREELAND PRODUCTS INC., 75412 Hwy. 25, Covington, LA 70433. (504) 893-1243 or (800) 624-7626.

COMPUTER SOFTWARE

IBM PC AP/UPI WIRE CAPTURE SOFTWARE. Key features: Captures ANPA low/high speed wires. Sorts wire to DOS 3.2 or 3.3 directories. NETWORK Compatible Novel, 3COM, etc. Special directory viewing software, keyword SEARCHING, file archiving, translates data to ASCII format, compatible with wordprocessors, Eliminates need for printers, helps to automate the newsroom. Contact: Porter Communications, 579 D.W. Highway, Merrimack, N.H. 03054, Tele: 603-424-4161.

EQUIPMENT WANTED

WANTED: USED VIDEO EQUIPMENT. Systems or components. PRO VIDEO & FILM EQUIPMENT GROUP: the largest USED equipment dealer in the U.S.A. (214) 869-0011.

USED SNAP-ON' (PROPAC' 13/14) BACKPLATES OR BATTERIES-\$50 each-CALL (914) 347-5776. SNAP-ON, PROPAC are registered trademarks of Anton/Bauer Inc.

10 METER SATELLITE DISH with pedestal structure and equipment. FAX: (808) 259-5755.

www.americanradiohistory.com=

EQUIPMENT WANTED

WANTED-TTUE-44A EXCITER-Low level Heterodyne needed for spare parts. Call George, WJPR-TV 804-384-0021.

SONY BK-807 board for a BVE-800 editor. Contact Arnold Posner, 716-845-6100. 10-90-1t

TRAINING

FCC GENERAL CLASS LICENSE. Cassette recorded lessons with seminars in Washington, Newark, Philadelphia. Bob Johnson Telecommunications, Phone (213) 379-4461. 05-90-tfn

SITUATIONS WANTED

MOBILE EIC-VIDEO/MAINTENANCE ENGINEER, S.N.V./E.N.G. ENGINEER. 17 years broadcast experience including major television network and nationwide mobile production facilities. FCC licensed/SBE Senior Television Certified. For resume and information: (201) 494-9443.

Advertising sales offices

NEW YORK, NEW YORK

Diane Gottlieb-Klusner Telephone: (212) 332-0633 Telefax: (212) 332-0663 Mike Trerotoli Telephone: (212) 332-0632 Telefax: (212) 332-0663 888 7th Avenue, 38th Floor New York, NY 10106

CHICAGO, ILLINOIS

Vytas Urbonas Telephone: (312) 435-2361 Telefax: (312) 922-1408 55 East Jackson Suite 1100 Chicago, IL 60604

SANTA MONICA, CALIFORNIA

Herbert A. Schiff Telephone: (213) 393-9285 Telefax: (213) 393-2381 Jason Perlman Telephone: (213) 458-9987 Telefax: (213) 393-2381 Schiff & Associates 501 Santa Monica Blvd, Ste. 504. Santa Monica, CA 90401

OXFORD, ENGLAND

Nicholas McGeachin Intertec Publishing Corp. Roseleigh House New Street Deddington Oxford OX5 4SP England Telephone: (0869) 38794 Telefax: (0869) 38040 Telex: 837469 BES G

TOKYO, JAPAN

Mashy Yoshikawa Orient Echo, Inc. 1101 Grand Maison Shimomiyabi-Cho 2-18 Shinjuku-ku, Tokyo 162, Japan Telephone: (03) 235-5961 FAX: (03) 235-5852 Telex: J-33376 MYORIENT

FREWVILLE, SOUTH AUSTRALIA

John Williamson Hastwell, Williamson, Rep. Pty. Ltd. 109 Conyngham Street Frewville 5063 South Australia Phone: 799-522 FAX: 08 79 9522 Telex: AA87113 HANDM

CLASSIFIED ADVERTISING OVERLAND PARK, KANSAS Ren'ee Hambleton

P.O. Box 1290I Overland Park, KS 66212 913-888-4664

Continued from page 90

approximately ±9kHz on either side of the subcarrier. It is a good example of how well-controlled the spectrum of a subcarrier can be. Furthermore, tests by the author have indicated that a properly coded and modulated data subcarrier has significantly lower perceptual side effects, such as whistles or beat notes in the demodulated stereo, than does a frequency-modulated audio subcarrier. Apparently, the energy from an FM digital subcarrier is spread such that it appears in the decoded stereo audio as bandlimited noise (if it even shows up at all), which is easily masked by the program audio. Frequency-modulated audio subcarriers, on the other hand, occupy the center frequency much of the time. If intermodulation causes translation in frequency into the stereo audio, this is heard as discrete tones, which are not so easily masked by the programming.

• Transmitters: Broadcast transmission equipment requires attention when highquality subcarrier services are going to be added. Many older multitube transmitter designs are more band-limited than the best of the current designs, but any transmitter's performance can be improved with proper tuning techniques. It has been my experience that FM transmitter tuning typically gets less attention than it deserves, especially when subcarriers are operated. Although a complete report on transmitter tuning is beyond the scope of this article, the following are some pointers for transmitter operation and tuning:

1. Take the time to experiment and adjust transmitter tuning; it may take all night, but high performance from the subcarrier and low interference into the vital stereo service is worth the effort.

2. Measure synchronous AM (the fluctuation in power level at the rate of audio deviation of the carrier, across the transmitter's passband). This is a valuable tool in estimating transmitter performance. Studies have shown that the minimum desired bandwidth for FM broadcasting is 800kHz (to the -3dB points on each side of peak). For this bandwidth, the resulting synchronous AM is calculated to be approximately -42dB relative to 100% amplitude modulation of the carrier envelope. This number may sound easy to achieve, but you should ensure that the testing is accurate.

3. You should own an accurate synchronous AM measuring device. The AM detectors supplied with most modulation monitors do not provide a sufficiently correct match to the RF sample to accurately measure synchronous AM, and no deemphasis should be allowed between the detector and the metering. A precision diode detector for the transmission line (suitably calibrated) or AM noise measurement device should be purchased. Readings should be taken periodically to document the performance and provide comparisons after final tube changes.

4. Connect the transmitter to the normal antenna system rather than a dummy load during measurements and tuning. Resistance and reactance of the antenna will be different from the dummy load, and the optimum tuning point of the transmitter will shift with different loads.

5. You should own a calibrated, highquality, FM demodulator (modulation monitor). System measurements are no better than the tools used, so be sure about the monitor performance. Most broadcast monitors designed in the past 10 years are excellent, but they should be rebuilt when capacitors age, and should be calibrated by the manufacturer.

6. You should own a laboratory-quality spectrum analyzer and oscilloscope camera. A spectrum analyzer covering the range from low audio through at least 100kHz is a valuable diagnostic tool. I have found no better tool for assessing the performance of an FM transmission system and its component parts than a spectrum analyzer. Its purchase cost may equal the revenue from only a few months of subcarrier leasing, but if purchasing is not

possible, make arrangements to rent one as often as needed. A Polaroid-type camera (or calibrated plotter if you can afford it) is essential to document the system performance. Ideally, you should have photos on file at various points in the transmission system, such as at the outputs of the stereo generator, microwave STL receiver, subcarrier generator and FM demodulator (connected to the transmitter RF output sample), and off-air at the studio. A variety of modulation conditions should be tested, including test tones, program audio and no audio input.

Acknowledgement: Thanks go to Alan Reiter of Waters Information Services for some of the business data, to Richard Cassidy of AT&E/Receptor for the spectrograms used in this report, and to Robin Cross of WNIU-FM, DeKalb, IL, for additional application notes.



AMPEX sells used equipment!

Call 1-800-227-8402 for equipment information, and for pricing on these items:

Switchers: Ampex AVC-21 Ampex AVC-210 Ampex Vista™ Ampex 4100 GVG-1600 Sonv BVH-1100

Sonv BVH-1100A

Miscellaneous Video Equipment: Sony and Panasonic monitors

Equipment racks Patch panels

Miscellaneous Audio Equipment:

Yamaha digital delays Orban stereo equalizing GVG audio DAs

Crown amp Soundcraft console

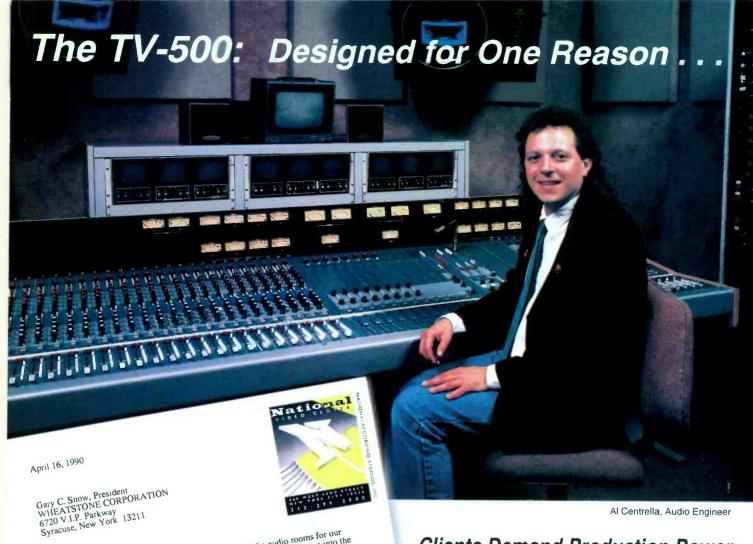
Zeus™ video processor \$13K ACE™ Standard editor \$12K (complete-up to 4 ILCs) ADO® 3000 \$60K

special effects system

Ampex Customer Support

Ad index

Abelas Video Systems	Page Number	Reader Service Number	Advertiser Hotline	Page Number	Reader Service Number	Advertiser Hotline
Addia-Smith. 90 63 .508/9562-3801 AKG Acoustics, Inc. 17 .415/351-3502 Alita Group, Inc65 4 .408/297-2502 Amber Electro Design, Inc30 16 .514/333-8748 Ampsx Corp. (AVSD) .8397.99 800/25A-MPEX Ampsx Corp. (AVSD) .56-57,119 800/25A-MPEX Ampsx Recording Media .107 74 .415/367-2911 Arraks Systems, Inc21 12 .303/224-2248 Audio Precision .13 9 .800/231-7350 Audio Technica U.S., Inc53 31 .216/686-2600 Avlate Electronics Corp96 56 .801/977-9535 Barco industries, Inc63 36 .404/590-7900 Benham, Div of Fiskars Electronics Laboratory, Inc. Inc97 65 .215/687-5550 Benchmark Media Systems .100 65 .215/687-5550 Benchmark Media Systems .100 65 .215/687-5500 Benchmark Media Systems .100 67 .800/962-4BTS Bris Broadcast Sivens .100 67 .800/962-4BTS Bris Broadcast Television Systems .102,103 69,70 .800/962-4BTS Bris Broadcast Television .97 62 .816/768-1590 Dolby Labs, Inc101 82 .415/252-6665 Comark .37 20 .215/82-2077 Consultronics .104 68 .416/768-5406 Dolby Labs, Inc101 82 .616/695-8801 Drivate Laboratory, Inc97 9.164/79-3000 Grunder, James & Associates Inc97 9.164/79-3000 Grunder, James & Associates Inc97 9.164/79-3000 Grunder, James & Associates Inc99 1.000/48-24751 Bilbruck .99 187 147 8.800/982-8BTS Telectronics, Inc114 82 .616/695-8B01 Telectronics, Inc104 82 .616/695-8B01 Telectronics, Inc107 88 .415/558-0200 Dolby Labs, Inc106 77 8.800/38-3666 Since Corp106 77 8.800/38-3666 Since Corp107 99 90 90 90 90 90 90 90 90 90 90 90	Abekas Video Systems	18	415/369-5111	Midwest Corp. (DPS)	2	606/701 2200
ARG Acousities, Inc. 17 4.15/351-3500 Alha Group, Inc. 85 48 4.08/297-2582 Amber Electro Design, Inc. 30 16 5.14/333.8748 Ampax Corp. (AWSD) 83.97.99 8000/25A/MPEX Ampax Corp. (AWSD) 83.97.99 8000/25A/MPEX Ampex Recording Media 107 74 4.15/367-2911 Arrakis Systems, Inc. 21 12 303/224-2248 Audio Precision 13 9 800/231-7305 Audio-Technica U.S., Inc. 53 31 2.16/886-2600 Avitel Electronics Corp. 96 56 801/977-9553 Beach Industries, Inc. 63 36 404/590-7900 Behlman, Div of Fiskars Electronics & 2 23 800/456-2006 Bellar Electronics Laboratory, Inc. 100 65 215/887-5550 Persa America IIFC 1 330/556-96938 Briad Electronics Linc. 73 800/BNC-HMRK Bird Electronics (Lorg. 28 14 2.16/248-1200 Broadcast Stelectronics, Inc. 18 2.17/224-9800 Broadcast Video Systems, Ltd. 96 57 416/764-1584 BTS Broadcast Television 71 80 800/982-4BTS BTS Broadcast Television 72 80 816/85-7000 Systems 102,103 69,70 800/982-4BTS Ganiewave Systems 61 3 203/339-3311 BTS Broadcast Television 73 800/319-9656 Comark 37 2 2 15/867-5300 Consultronics Inc. 97 62 818/686-2446 Claer-Corp Intercorn Systems 105 7 415/592-6666 Comark 37 2 2 15/867-5300 Consultronics Inc. 98 7 916/478-3000 Flored Cast Television 99 7 916/478-3000 Consultronics Inc. 99 7 916/478-3000 Consultronics Inc. 99 7 916/478-3000 Consultronics Inc. 99 800/359-8501V Dynair Electronics, Inc. 104 88 415/592-6666 Comark 37 2 2 15/862-20777 Consultronics Inc. 98 22 616/9263-7711 Electro-Voice, Inc. 104 88 415/592-6666 Comark 37 2 2 15/868-2077 Consultronics Inc. 98 22 616/9263-7711 Electro-Voice, Inc. 104 88 415/592-6661 Comark 37 2 2 15/868-2077 Consultronics Inc. 98 22 616/9263-7711 Electro-Voice, Inc. 104 88 415/592-6661 Comark 37 2 2 15/868-2077 Consultronics Inc. 98 22 616/9263-7711 Electro-Voice, Inc. 104 88 415/592-6001 Flored, Inc. 105 7 800/482-8151 Electronics, Inc. 107 88 415/9263-7710 Flored, Inc. 106 7 800/482-8151 Electronics, Inc. 107 88 415/9263-7710 Flored, Inc. 106 7 800/482-8151 Electronics, Inc. 107 88 415/9263-7710 Electro-Voice, Inc. 108 84 415/938-9300 Electronics, Inc. 1	Adams-Smith 90	63	508/562-3801	* * * *		
Alta Group, Inc.	AKG Acoustics, Inc 17		415/351-3500	•		
Amber Electro Design, Inc. 30 16 514/333-8748 Ampex Corp. (AVSD) 83,97.99 8.000/28A-MPEX Ampex Corp. (AVSD) 85,97.19 8.000/28A-MPEX Ampex Recording Media 107 74 4.15/367-2911 Arrakis Systems, Inc. 21 12 3.030/224-2248 Ampex Recording Media 107 74 4.15/367-2911 Arrakis Systems, Inc. 31 12 16/868-2800 Audio Technica U.S. Inc. 53 31 2.16/868-2800 Behlman, Div of Fiskars Electronics Corp. 96 56 801/977-9553 Behlman, Div of Fiskars Electronics Laboratory, Inc. 100 Benchmark Media Systems 106 73 800/68NC-HMRK Bird Electronics, Inc. 111 8 2.215/887-5500 Broadcast Electronics, Inc. 118 8 2.217/224-9800 Broadcast Store, Inc., (BCS) 117 87 818/845-7000 Broadcast Video Systems 61 35 203/239-3311 Systems 102,103 69,70 800/982-4BTS Systems 102,104 69,70 800/982-4BTS Systems 102,104 69,70 800/9	Alta Group, Inc	48	408/297-2582	·		
Ampex Corp. (AVSD) .83,87,99 .800/25A-MPEX Ampex Corp. (AVSD) .56-57,119 .800/25A-MPEX Ampex Recording Media .107 74 .415/367-2911 Otar Corp. .15 10 .415/341-5900 Audio-Technica US., Inc. .21 12 .303/224-2248 Page Audio-Technica US., Inc. .53 31 .216/686-2800 Panasonic Broadcast Systems Co. .80A-D,115 .46,83 .201/348-7336 Audio-Technica US., Inc. .53 31 .216/686-2800 Panasonic Broadcast Systems Co. .80A-D,115 46,83 .201/348-7336 Behrhman, Div. of Fiskars 42 23 .800/456-2006 Prime Image Inc. .43 25 .408/957-51722 Bird Electronics Laboratory, Inc. 100 65 .215/867-5205 Firs Systems .66 .73 .800/958-7550 Prime Image Inc. .43 .25 .408/957-6519 Prime Image Inc. .43 .25 .408/957-6519 Prime Image Inc. .43 .73 .408/957-6519 Prime Image Inc. .43 .73 .408/958-7550		16	514/333-8748			
Ampex Corp. (WSD) .56-67,119 .800/227-4498 ARG Acoustics, Inc. .7 6 .800/227-4498 Ampex Recording Media .107 74 .415/367-2911 Otari Corp. .15 10 .415/341-5900 Arrakis Systems, Inc. .21 12 .303/224-2248 Panasonic Broadcast Systems .10 .415/341-5900 Audio Technica U.S., Inc. .53 31 .216/686-2600 Panasonic Pro Industrial Video .43-35 19 .800/553-7222 Avitel Electronics Corp. .66 .801/977-9553 Peas America .IFC 1 .305/556-6638 Berlaman, Div of Fiskars .22 .800/458-2006 Rank Cintel, Inc. .47 .41 .818/765-7265 Berla Electronics Laboratory, Inc. .10 65 .215/687-5550 Rhode & Schwarz .55 32 .409/867-6519 Bird Electronic Corp. .28 14 .216/248-1200 .800/662-8158 .800/663-8500 .801/66-85028 .801/66-85028 .801/66-85028 .801/66-85028 .801/66-85028 .801/66-85028 .801/66-85028 .801/66-96-96	Ampex Corp. (AVSD)83,97,99	80	00/25A-MPEX		59	. 213/934-3566
Ampex Recording Media	Ampex Corp. (AVSD)56-57,119	80	00/25A-MPEX		6	. 800/227-4498
Audio Precision 13 9 .800/231-7350 Audio Precision 15 3 12 16/885-2500 Audio Technica U.S., Inc. 53 31 .216/885-2600 Barco Industries, Inc. 63 36 .404/590-7900 Behlman, Div of Fiskars Electronics Laboratory, Inc. 65 .215/687-5550 Belar Electronics Laboratory, Inc. 66 .73 .800/687-5550 Benchmark Media Systems .06 67 .3800/680-HMRK Bird Electronic Corp. 28 14 .216/2481-200 Broadcast Store, Inc. (BCS) .117 87 .818/645-7000 Broadcast Video Systems, Ltd. 96 57 .416/764-1584 BTS Broadcast Television Systems .102,103 69,70 .800/962-4BTS Cipher Digital, Inc10 67 .415/527-6866 Comark .37 20 .215/82-0777 Consultronics .10 .42 24 .415/627-6866 Comark .37 20 .215/82-0777 Consultronics .10 .42 24 .516/667-869-8031 Grass Valley Group, Inc10 1 38 .415/558-8020 Dolby Labs, Inc11 8 .800/635-8017 Grass Valley Group, Inc12 29 .800/447-8108 Grass Valley Group, Inc13 800/635-8017 Harris Corp27 29 .800/448-1818 Harris Corp27 29 .800/448-817 Harris Corp27 33 .201/368-917 Hilbruck .29 15 .804/363-8382 Jampro Antennas, Inc37 21 .415/527-8626 Comar Labertonics, Inc38 21 .916/383-317 Libruck .29 11,49 .800/582-8825 Lamp Technology .117 86 .516/567-500 Winsted Corp112 79 .800/447-255 Winsted Corp112 79 .800/447-255				•		
Audio Precision		12	303/224-2248			
Aviide leteronics Corp. 96 56 801/977-9953 Barco Industries, Inc. 63 36 404/590-7900 Pehlman, Div of Fiskars Electronics	Audio Precision	9	300/231-7350	Co	46,83	201/348-7336
Pesa America FC 3.305/556-9638 Sarco Industries, Inc. 63 36 404/590-7900 Pesa America FC 1.305/556-9638 Sarco Industries, Inc. 63 36 404/590-7900 Pesa America FC 1.305/556-9638 Prime Image Inc. 4.3 25 408/667-6519 Oueue Systems 96,100 58,67 213/656-0258 Prime Image Inc. 4.3 25 408/667-6519 Oueue Systems 96,100 58,67 213/656-0258 Prime Image Inc. 4.3 25 408/667-6519 Oueue Systems 96,100 58,67 213/656-0258 Prime Image Inc. 4.3 25 408/667-6519 Oueue Systems 96,100 58,67 213/656-0258 Prime Image Inc. 4.3 25 408/667-6265 Productas Image Inc. 4.3 25 408/667-6266 Prime Image Inc. 4.3 25 408/667-6266 Productas Image Inc. 4.5 41 818/765-7266 Productas Image Inc. 4.5 41 818/765-7266 Productas Image Inc. 4.5 41 818/765-7266 Productas Image Inc. 4.5 47 213/452-2566 Productas Image Inc. 4.5 47 48 47 213/452-2566 Productas Image Inc. 4.5 47 48 47 213/452-2566 Productas Image Inc. 4.5 47 48 47 213/452-2566 Productas Image Inc. 4.5 48 47 213/452-2566 Productas Image Inc. 4.5 48 47 213/452-2566 Productas Image Inc. 4.5 48 47 213/452-2566 Pro	Audio-Technica U.S., Inc 53	31	216/686-2600	Panasonic Pro Industrial	10	900/552 7000
Barco Industries, Inc.		56	301/977-9553			
Behlman, Div of Fiskars 23						
Belar Electronics				<u>-</u>		
Benchmark Media Systems 106 73 800/BNC-HMRK RTS Systems, Inc. 66 37 818/843-7022 816/248-1200 82 82 82 82 82 82 82		23	300/456-2006			
Benchmark Media Systems 106 73 800/BNC-HMRK RTS Systems, Inc. 66 37 818/843-7022		65	215/687-5550	,		
Bird Electronic Corp. 28 14 216/248-1200 Sanix Corporation 94 54 Broadcast Electronics, Inc. 11 8 217/224-9600 SCA Data Systems, Inc. 84 47 213/452-2506 Broadcast Store, Inc., (BCS) 117 87 818/845-7000 Sennheiser Electronic Corp. 95 55 203/434-9190 Broadcast Video Systems, Ltd. 96 57 416/764-1584 Shure Brothers, Inc. 89 51 708/866-2553 BTS Broadcast Television Systems 71 40 800/962-4BTS BTS Broadcast Television Systems 61 35 203/239-3311 Cablewave Systems 61 35 203/239-3311 Chipher Digital, Inc. 106 71 800/331-9066 Cipher Digital, Inc. 106 71 800/331-9066 Comark 37 20 215/822-0777 Consultronics 104 68 416/738-3741 Di-Tech, Inc. 42 24 516/667-6300 Dynair Electronics, Inc. 39 22 619/263-7711 Electro-Voice, Inc. 114 82 616/695-6831 Grass Valley Group, Inc. 9 7 916/478-3000 Grunder, James & Associates Inc. 88 50 913/831-0188 Harris Corp. 27 29 800/4HA-RRIS Herairs Corp. 38 21 916/383-1177 JVC Professional Products Co. 19,87 11,49 800/582-5855 Lamp Technology 117 86 516/567-1800 Winsted Corp. 112 79 800/447-2257						
Broadcast Electronics, Inc. 11 8 217/224-9600 SCA Data Systems, Inc. 84 47 213/452-2566 Broadcast Store, Inc. (BCS) 117 87 818/845-7000 Sennheiser Electronic Corp. 95 55 203/434-9190 Sennheiser Electronic Corp. 95 95 203/434-9190 Sennheiser Electronic Corp. 95 30 916/273-9331 Seny Video Systems 112 80 916/273-9331 Seny Video Tend. 96 970 800/635-SONY Sony Communications Prod. 96 800/635-SONY 96 970 97	•			•		
Broadcast Store, Inc., (BCS) 117 87 818/845-7000 Broadcast Video Systems, Ltd. 96 57 416/764-1584 BTS Broadcast Television Systems 77 40 800/962-4BTS BTS Broadcast Television Systems 102,103 69,70 800/962-4BTS Cablewave Systems 61 35 203/239-3311 Canare Cable, Inc. 97 62 818/365-2446 Cipher Digital, Inc. 106 71 800/331-9066 Clear-Com Intercom Systems 105 72 415/527-6666 Comark 37 20 215/822-0777 Consultronics 104 68 416/738-3741 Di-Tech, Inc. 42 24 516/667-6300 Dolby Labs, Inc. 101 38 415/558-0200 Dynair Electronics, Inc. 39 22 619/263-7711 Electro-Vicice, Inc. 114 82 616/695-6830 Grunder, James & Associates Inc. 88 50 913/831-0188 Inc. 104 800/645-7510 Hitachi Denshi America Ltd. 3 4 800/645-7510 Hitachi Denshi America Ltd. 3 4 800/645-7510 Light Direck, 19, 7 7 916/383-8171 JVC Professional Products Co. 19, 87 11, 49 800/582-5825 Lamp Technology 117 86 516/567-1800 Wheatstone Corp. 95 55 2.03/343-49100 Sennheiser Electronic Corp. 95 55 2.03/3434-1980 Shure Brothers, Inc. 89 51 708/866-2533 Shure Brothers, Inc. 89 51 708/866-2533 Shure Brothers, Inc. 89 51 708/866-253 Shure Brothers, Inc. 89 51 708/866-2533 Sony Communications Products Sony Communications Products Sony Communications Products Products 900/62-4BTS Sony Communications Products Products 900/62-4BTS Sony Communications Products Sony Communications Products Products 900/64-7800 Sony Communications Products Sony Communications Products Products 900/64-7800 Sony Communications Products Products 900/64-7800 Sony Communications Products Sony Communications Products Products 900/64-7800 Sony Communications Products Sony Communications Products Products 900/64-790 S				,		
Broadcast Video Systems, Ltd. 96 57 416/764-1584 Shure Brothers, Inc. 89 51 708/866-2553 Shure Brothers, Inc. 80 916/273-9331 Shure Brothers, Inc.				•		
Stra Video Systems				'		
Systems	•	• • • • • • • • • • • • • • • • • • • •				
Systems		40 8	00/962-4BTS	•	80	916/273-9331
Canare Cable, Inc. 97 62 818/365-2446 Sony Communications Products/Pro Video 64 A-D 800/523-SONY		69,70 8	00/962-4BTS	Broadcast Div 24-25,40-41,50-51	8	00/635-SONY
Canare Cable, Inc. 97 62 818/365-2446 Cipher Digital, Inc. 106 71 800/331-9066 Video 64 A-D Clear-Com Intercom Systems 105 72 415/527-6666 Comark 37 20 215/822-0777 Consultronics 104 68 416/738-3741 Di-Tech, Inc. 42 24 516/667-6300 Dolby Labs, Inc. 101 38 415/558-0200 Dynair Electronics, Inc. 39 22 619/263-7711 Electro-Voice, Inc. 114 82 616/695-6831 Grass Valley Group, Inc. 9 7 916/478-3000 Grunder, James & Associates Inc. 88 50 913/831-0188 Harris Corp. 27 29 800/4HA-RRIS Hitachi Denshi America Ltd. 3 4 800/645-7510 Hitachi Denshi America Ltd. 3 4 800/645-7510 Hikegami Electronics, Inc. 76-77 43 201/368-9171 illbruck 29 15 804/358-3852 Jampro Antennas, Inc. 38 21 916/383-1177 JVC Professional Products Co. 19,87 11,49 800/582-5825 Lamp Technology 117 86 516/567-1800 Leitch Video of America, Inc. 47 28 804/424-7290 Winsted Corp. 112 79 800/447-2257	Cablewave Systems61	35	203/239-3311	Sony Communications Prod/Pro Audio Div	8	00/635-SONY
Clear-Com Intercom Systems 105 72		62 8	318/365-2446	Sony Communications Products/Pro		
Comark 37 20 215/822-0777 Products 48 A-H 800/635-SONY Consultronics 104 68 416/738-3741 Sony Corporation/Broadcast Products 91 52 800/635-SONY Di-Tech, Inc. 42 24 516/667-6300 Sony Pro Video Tape 72-73 42 201/930-7669 Dolby Labs, Inc. 101 38 415/558-0200 Standard Tape Laboratory, Inc. 100 66 415/786-3546 Electro-Voice, Inc. 114 82 616/695-6831 Tascam, Div. TEAC Corp. of America 111,113 78,81 213/726-0303 Grunder, James & Associates Inc. 88 50 913/831-0188 Telemetrics, Inc. 60 34 201/427-0347 Harris Corp. 27 29 800/4HA-RRIS Telex Communications, Inc. 108-109 75,76 612/887-5550 Hitachi Denshi America Ltd. 3 4 800/645-7510 Thomson Tubes Electroniques 69 39 201/812-9000 Ikegami Electronics, Inc. 76-77 43 201/368-9171 Total Sp	Cipher Digital, Inc106	718	300/331-9066	Video64 A-D	8	00/523-SONY
Comark 37 20 215/822-07/7 Sony Corporation/Broadcast Products 91 52 800/635-SONY Do-Tech, Inc. 42 24 516/667-6300 Sony Pro Video Tape 72-73 42 201/930-7669 Dolby Labs, Inc. 101 38 415/558-0200 Standard Tape Laboratory, Inc. 100 66 .415/786-3546 Electro-Voice, Inc. 114 82 616/695-6831 Tascam, Div. TEAC Corp. of America 111,113 78,81 .213/726-0303 Grass Valley Group, Inc. 9 7 916/478-3000 Tektronix, Inc. 45 26 800/452-1877 Grunder, James & Associates Inc. 88 50 913/831-0188 Telemetrics, Inc. 45 26 800/452-1877 Harris Corp. 27 29 800/4HA-RRIS Telex Communications, Inc. 108-109 75,76 612/887-5550 Hitachi Denshi America Ltd. 3 4 800/645-7510 Thomson Tubes Electroniques 69 39 201/812-9000 Ikegami Electronics, Inc. 76-77 43 201/3	Clear-Com Intercom Systems105	72	115/527-6666		ç	00/635-SONV
Di-Tech, Inc	Comark	20 2	215/822-0777			00/033-30141
Dolby Labs, Inc. 101 38 415/558-0200 Dynair Electronics, Inc. 39 22 619/263-7711 Electro-Voice, Inc. 114 82 616/695-6831 Grass Valley Group, Inc. 9 7 916/478-3000 Tektronix, Inc. 45 26 800/452-1877 Telemetrics, Inc. 45 40 201/427-0347 Telemetrics, Inc. 45 40 201/427-0347 Telemetrics, Inc. 47 43 201/368-9171 Total Spectrum Manufacturing, Inc. 31 17 914/268-0100 Utah Scientific 59 33 800/453-8782 Utah Scientific 59 33 800/453-8782 Vertigo Recording 99 64 818/907-5161 Vertigo Recording 99 64 818/907-5161 Vertigo Recording 416/438-6550 Utah Scientific 47 28 804/424-7290 Winsted Corp. 112 79 800/447-2257 Telemetrics, Inc. 100	Consultronics104	68 4	116/738-3741	Products	52 8	00/635-SONY
Dynair Electronics, Inc. 39 22 619/263-7711 Inc. 100 66 415/786-3546 Electro-Voice, Inc. 114 82 616/695-6831 Tascam, Div. TEAC Corp. of America 111,113 78,81 213/726-0303 Grunder, James & Associates Inc. 88 50 913/831-0188 Telemetrics, Inc. 60 34 201/427-0347 Harris Corp. 27 29 800/4HA-RRIS Telex Communications, Inc. 108-109 75,76 612/887-5550 Hitachi Denshi America Ltd. 3 4 800/645-7510 Thomson Tubes Electroniques 69 39 201/812-9000 Ikegami Electronics, Inc. 76-77 43 201/368-9171 Total Spectrum Manufacturing, Inc. 17 914/268-0100 JVC Professional Products Co. 19,87 11,49 800/582-5825 Ward-Beck Systems, Ltd. BC 416/438-6550 Lamp Technology 117 86 516/567-1800 Wheatstone Corporation IBC 2 315/455-7740 Leitch Video of America, Inc. 47 28 804/424-7290	•	24	16/667-6300	Sony Pro Video Tape 72-73	42	201/930-7669
Electro-Voice, Inc. 114 82 616/695-6831 Grass Valley Group, Inc. 9 7 916/478-3000 Tektronix, Inc. 45 26 800/452-1877 Grunder, James & Associates Inc. 88 50 913/831-0188 Telemetrics, Inc. 60 34 201/427-0347 Telemetrics, Inc. 108-109 75,76 612/887-5550 Thomson Tubes Electroniques 69 39 201/812-9000 Ikegami Electronics, Inc. 76-77 43 201/368-9171 illbruck 29 15 804/358-3852 Jampro Antennas, Inc. 38 21 916/383-1177 JVC Professional Products Co. 19,87 11,49 800/582-5825 Ward-Beck Systems, Ltd. BC 416/438-6550 Lamp Technology 117 86 516/567-1800 Wheatstone Corporation IBC 2 315/455-7740 Leitch Video of America, Inc. 47 28 804/424-7290 Winsted Corp. 112 79 800/447-2257	Dolby Labs, Inc 101	38 4	15/558-0200			
Grass Valley Group, Inc. 9 7 916/478-3000 Grunder, James & Associates Inc. 88 50 913/831-0188 Harris Corp. 27 29 800/4HA-RRIS Hitachi Denshi America Ltd. 3 4 800/645-7510 Ikegami Electronics, Inc. 76-77 43 201/368-9171 illbruck 29 15 804/358-3852 Jampro Antennas, Inc. 38 21 916/383-1177 JVC Professional Products Co. 19,87 11,49 800/582-5825 Lamp Technology 117 86 516/567-1800 Leitch Video of America, Inc. 47 28 804/424-7290 of America 111,113 78,81 213/726-0303 Tektronix, Inc. 45 26 800/452-1877 Telemetrics, Inc. 60 34 201/427-0347 Telemetrics, Inc. 108-109 75,76 612/887-5550 Thomson Tubes Electroniques 69 39 201/812-9000 Utah Scientific 59 33 800/453-8782 Vertigo Recording 99 64 818/907-5161 Ward-Beck Systems, Ltd. BC 416/438-6550 Wheatstone Corporation IBC 2 315/455-7740 Winsted Corp. 112 79 800/447-2257	Dynair Electronics, Inc39	22 6	619/263-7711		66	415//86-3546
Grass Valley Group, Inc. 9 7 .916/478-3000 Tektronix, Inc. 45 26 .800/452-1877 Grunder, James & Associates Inc. 88 50 .913/831-0188 Telemetrics, Inc. 60 34 .201/427-0347 Harris Corp. 27 29 .800/4HA-RRIS Telex Communications, Inc. .108-109 75,76 .612/887-5550 Hitachi Denshi America Ltd. .3 4 .800/645-7510 Thomson Tubes Electroniques .69 39 .201/812-9000 Ikegami Electronics, Inc. .76-77 43 .201/368-9171 Total Spectrum Manufacturing, Inc. .31 17 .914/268-0100 Illbruck .29 15 .804/358-3852 Utah Scientific .59 33 .800/453-8782 Jwc Professional Products .0 .19,87 11,49 .800/582-5825 Ward-Beck Systems, Ltd. .BC .416/438-6550 Lamp Technology .17 .86 .516/567-1800 Wheatstone Corporation .BC .315/455-7740 Leitch Video of America, Inc. .47 28 .804/42		82 6	616/695-6831		78,81	213/726-0303
Grunder, James & Associates Inc. 88 50 .913/831-0188 Telemetrics, Inc. 60 34 .201/427-0347 Harris Corp. .27 29 .800/4HA-RRIS Telex Communications, Inc. .108-109 75,76 .612/887-5550 Hitachi Denshi America Ltd. .3 4 .800/645-7510 Thomson Tubes Electroniques .69 39 .201/812-9000 Ikegami Electronics, Inc. .76-77 43 .201/368-9171 Total Spectrum Manufacturing, Inc. .31 .17 .914/268-0100 Juck .9 .804/358-3852 Utah Scientific .59 .33 .800/453-8782 JVC Professional Products .9 .9 .9 .8 .8 .8 .9 .9 .8 .8 .8 .9 .9 .8 .8 .9 .9 .9 .8 .8 .9 .9 .9 .8 .9 .9 .9 .9 .9 .9 .9 .9 .9 .9 .9 .9 .9 .9 .9 <t< td=""><td>Grass Valley Group, Inc 9</td><td>79</td><td>16/478-3000</td><td>Tektronix, Inc</td><td></td><td></td></t<>	Grass Valley Group, Inc 9	79	16/478-3000	Tektronix, Inc		
Harris Corp. 27 29 800/4HA-RRIS Telex Communications, Inc 108-109 75,76 . 612/887-5550 Hitachi Denshi America Ltd. .3 4 .800/645-7510 Thomson Tubes Electroniques		50 9	13/831-0188			
Hitachi Denshi America Ltd. 3 4 800/645-7510 Thomson Tubes Electroniques 69 39 201/812-9000 Ikegami Electronics, Inc. .76-77 43 .201/368-9171 Total Spectrum Manufacturing, Inc. .31 17 .914/268-0100 illbruck .29 15 .804/358-3852 Utah Scientific .59 33 .800/453-8782 Jwc Professional Products Co. .19,87 11,49 .800/582-5825 Ward-Beck Systems, Ltd. BC .416/438-6550 Lamp Technology .11 86 .516/567-1800 Wheatstone Corporation IBC 2 .315/455-7740 Leitch Video of America, Inc. .47 28 .804/424-7290 Winsted Corp. .112 79 .800/447-2257				Telex Communications, Inc108-109	75,76	612/887-5550
Ikegami Electronics, Inc. 76-77 43 201/368-9171 Total Spectrum Manufacturing, Inc. 31 17 914/268-0100 illbruck 29 15 804/358-3852 Utah Scientific 59 33 800/453-8782 JVC Professional Products Co. 19,87 11,49 800/582-5825 Ward-Beck Systems, Ltd. BC 416/438-6550 Lamp Technology 117 86 516/567-1800 Wheatstone Corporation IBC 2 315/455-7740 Leitch Video of America, Inc. 47 28 804/424-7290 Winsted Corp. 112 79 800/447-2257						
Inc. 31 17 914/268-0100				·		
Jampro Antennas, Inc. 38 21 .916/383-1177 Utah Scientific .59 33 .800/453-8782 JVC Professional Products Co. .19,87 11,49 .800/582-5825 Ward-Beck Systems, Ltd. BC .416/438-6550 Lamp Technology .117 86 .516/567-1800 Wheatstone Corporation IBC 2 .315/455-7740 Leitch Video of America, Inc. .47 28 .804/424-7290 Winsted Corp. .112 79 .800/447-2257					17	914/268-0100
Vertigo Recording .99 64 .818/907-5161 Lamp Technology .117 86 .516/567-1800 Ward-Beck Systems, Ltd. BC .416/438-6550 Leitch Video of America, Inc. .47 28 .804/424-7290 Winsted Corp. .112 79 .800/447-2257				Utah Scientific 59	33	800/453-8782
Co. 19,87 11,49 800/582-5825 Ward-Beck Systems, Ltd. BC .416/438-6550 Lamp Technology 117 86 .516/567-1800 Wheatstone Corporation IBC 2 .315/455-7740 Leitch Video of America, Inc. .47 28 .804/424-7290 Winsted Corp. .112 79 .800/447-2257	,			Vertigo Recording	64	818/907-5161
Leitch Video of America, Inc		11,49 8	800/582-5825	Ward-Beck Systems, Ltd BC		416/438-6550
,	Lamp Technology117	86 5	16/567-1800	Wheatstone Corporation IBC	2	315/455-7740
Microdyne Corp	Leitch Video of America, Inc 47	28 8	04/424-7290	Winsted Corp	79	800/447-2257
	Microdyne Corp	779	04/687-4633	360 Systems	45	818/342-3127



Al Centrella, Audio Engineer

When National Video Center decided to upgrade the audio rooms for our when National Video Center decided to upgrade the audio rooms for our when National Video Center decided to upgrade the audio rooms for our lead TV-2 studios we know we needed consoles that could take us into the lead TV-2 studios we know we needed consoles that could take us into the lead TV-2 studios. Dear Gary:

When National Video Center decided to upgrade the audio rooms for our TV_1 and TV_2 studios, we knew we needed consoles that could take us into the 1990s by giving us the ability to handle musical entertainment shows, game shows and dramatic series as well as other demands placed on us by clients. The course of the next several months we reviewed designs from a During the course of the next several months we reviewed sussion we all approximately ten console manufacturers. After many days of discussion we approximately ten console manufacturers. After many days of discussion we decided upon the Wheatstone TV_500 for its performance, flexibility, features are of operation.

ease of operation.

The cooperativeness of your engineering staff has been wonderful. There were severe time constraints for delivery of the consoles. Installation was required in a matter of days to fit around productions that were scheduled in the studios. They really cared about the process, and have been professional from start to finish. They really cared about the process, and have been professional from start to finish. They really cared about the process, and have been professional from start to finish. They really cared about the process, and have been professional from start of the consoles, we were able to uncrate With all of the customizations we ordered for the consoles, we were able to uncrate all of our needs would be met. To our pleasant surprise, we were able to uncrate all of our needs would be met. To our pleasant surprise, we were able to uncrate the consoles, install them and start production immediately. All systems operated the consoles, install them and start production immediately. ease of operation

flawlessly.

The response from our clients has been extremely favorable. Our studio Nickelodeon's Nickelodeon's The response from our clients to the limit, for series such as Nickelodeon's productions have utilized the boards to the limit, for series such as Nickelodeon's Productions have utilized the boards as well as live shows, teleconferences are read of the Start and MTV's Unplugged as well as live shows, teleconferences and MTV's Unplugged as well as live shows, teleconferences and MTV's Unplugged as well as live shows, teleconferences are read to the productions. The basic input/output architecture exactly matched home video productions. The basic input/output architecture exactly matched home video productions for the needs of the 1990s.

Our studio Nickelodeon's Nick

our expectations for the needs of the 1990s.

Our custom boards are priced similarly to other consoles, but we've gotten your custom boards are priced similarly to other TV_500s. We are completely far more value and technical performance from the TV_500s. We are completely far more value and technical performance in the safe and digital recording environments satisfied with their performance in live, analog and digital recording to you statisfied with their performance in live staff at Wheatstone and especially to you Thanks to Tim, Andy, Paul, all the staff at Wheatstone and especially to you for providing us with a colorful, natural-sounding, state-of-the-art console to service the industry.

Al Centrella, Audio Engineer NATIONAL VIDEO CENTER

Clients Demand Production Power

This console will give you what you need: a totally stereo signal path—inputs, sends, subgroups. cues, and IFBs. It includes powerful EQ, VCA mastering, complete with twin stereo mixes and triple mono outputs. The TV-500 is the console to use for live local and international events, or for the most demanding clients in your production suite.

> And, because Wheatstone makes it, you can count on engineering excellence. prompt delivery, and first class technical support.

Our sales engineers can help you configure the TV-500 to exactly match your needs. Draw on our experience—call a Wheatstone sales engineer today!

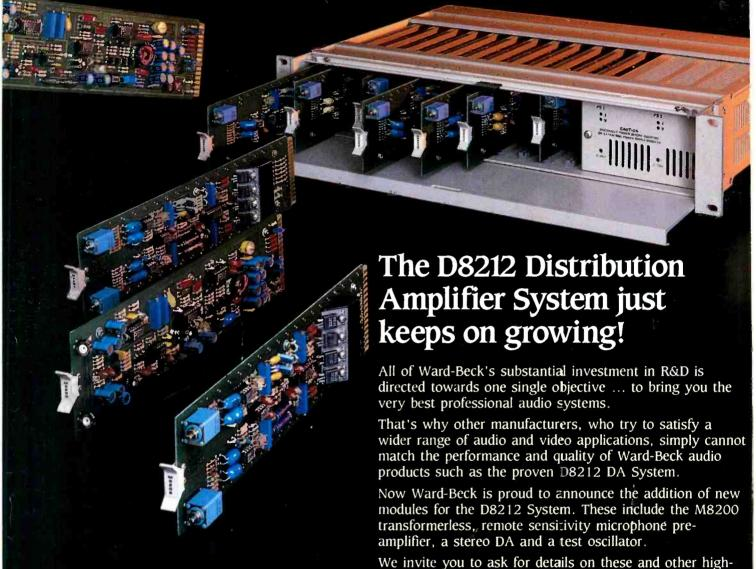


6720 V.I.P. Parkway, Syracuse, NY 13211 (315-455-7740/FAX 315-454-8104)

xclusive Canadian Distributor: Neve upert Neve Canada, Inc., 260 The Esplanade, Toronto, Ontario M5A IJ2 elephone 416-365-3363/Facsimile 416-365-1044)

Circle (2) on Reply Card







WARD-BECK SYSTEMS

Ward-Beck Systems Ltd. 841 Progress Avenue, Scarborough, Ontario, Canada M1H 2X4. Tel: (416) 438-6550. Fax: (415) 438-3865.

performance products in the expanding D8212 family.