

BROEDGEST® AN INTERTEC PUBLICATION August 1991/\$4.50 August 1991/\$4.50



Video technology update

Digital audio profestations



100 MHz BANDWIDTH ROUTING SWITCHER

SYSTEM 5 takes the guesswork out of selecting a routing switcher ... for any size facility. Its ultra wide 100MHz video bandwidth gives you the confidence required to plan for future signal formats and is essential today for RGB graphics, HDTV and component video.

And SYSTEM 5's sixteen levels, virtual matrix mapping, and "honest" expansion capability to 1024 x 1024 eliminate your anxieties when buying today for tomorrow's challenges.

Its packaging density offers the most crosspoints per rack unit. For routine maintenance, standard multiple sourced components protect you from unnecessary delays and costs.

SYSTEM 5's controller uses proven designs, is built to exacting specifications with total redundancy for high reliability. It is most flexible ...on-line matrix reconfiguration and diagnostics, RS232/422 ports, internal audio summing and stereo channel reversal, reverse audio path management and a wide range of 8-character down-loadable control panels give you complete command. (It can be retrofitted to over 1000 of our installed Series H and 40x matrices).

When it comes to predicting future industry changes, our crystal ball isn't any better than yours, but you can rely on our experience gained from thousands of operating systems...from simple 15x1s to an Olympic communications complex.

Take the guesswork out of your planning. Call now for details and a demo disc for your PC.

Pesa America Inc., 2102 West Ferry Way, Huntsville, AL 35801 205-880-0795 FAX 205-881-4828 West: Burbank, CA 800-323-7372 East: New York City 800-328-1008

A SWITCH INTO THE FUTURE





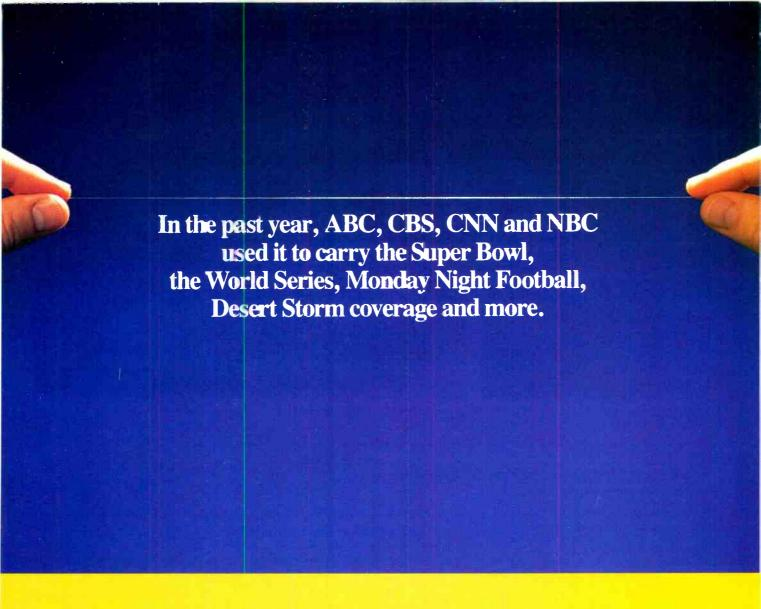












Vyvx NVN, the first nationwide switched fiber-optic television transmission network.

Broadcast quality fiber-optic television transmission is no longer a futuristic technology. It's here. It's established. It's proven. Just ask the major broadcast and cable networks who use it for transmitting news. sports and other programming.

For more and more broadcasters each day, fiber optics offers an affordable, secure, reliable, and high-quality means of delivering television signals.

Vyvx NVN operates the country's only nationwide switched fiber-optic television transmission network. Our growing

system currently serves the top 50 U.S. TV markets and is able to route your programming instantly and on demand.

Engineered for reliability and quality.

Signal purity is an unmatched feature of fiber optics, making it free from uplink interference and electrical impedance. Unlike satellite transmission, fiber can't be affected by solar flares or rain attenuation. And unlike other terrestrial systems, it's impervious to water and other liquids.

Our 11,000-mile fiber-optic network is the most secure with key segments inside decommissioned steel pipeline and along pipeline and railroad rights of way.

Easy to access and economical to use.

Access to our network is easy via analog last-mile facilities obtained at your request. We also provide the codecs.

The point is, fiber-optic television transmission is no longer

an emerging technology. Broadcasters are already relying on it and Vyvx NVN for their most critical transmission needs.

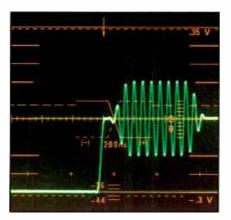


A Revelation in Sight and Sound.

For more about the Vyvx NVN switched fiber-optic television network, call 1-800-324-8686

Contents

August 1991 • Volume 33 • Number 8







Page 46



Page 56

VIDEO TECHNOLOGY UPDATE:

Video technology is moving in fast forward, and engineers must run to keep up. With HDTV around the corner and computers entering the professional video arena, today's engineers face a bewildering array of technological challenges. This month, we will report on the important issues and challenges you'll face with tomorrow's video systems.

FEATURES:

26 Comparing the Options in HDTV

By Rick Lehtinen, technical editor HDTV system tests are under way.

38 Integrating HDTV into NTSC

By Mike Overton, Tektronix Timing considerations for the hybrid NTSC/HDTV facility.

DEPARTMENTS

- 4 News
- 6 Editorial
- 8 FCC Update
- 10 Strictly TV 12 re: Radio
- 14 SBE Update
- 17 Circuits
- 18 Troubleshooting
- 20 Management for Engineers
- 68 Applied Technology: D-3: The 1/2inch digital format
- 76 Business
- 77 People
- 78 New Products
- 85 Preview

Converting PC video to NTSC By Paul McGoldrick, Magni Systems

Crossing the bridge between personal computer video and NTSC.

OTHER FEATURES:

Digital Audio Workstations Diversify

By Skip Pizzi, technical editor

"Divide and conquer" is the motto in today's workstation world.

ON THE COVER

Today's video facilities will soon handle HDTV signals. The integration process of HDTV into NTSC is symbolized by the HDTV synchronization signals and the pixel image in a 16:9 format. Cover credit: Kim Bracken, BE graphic designer. Design by Tektronix.

Serial digital? We're with you all the way! The world-proven performance of Tektronix television test and measurement equipment is now available in products which fill the requirements of the serial digital environment.

Just as always, we're right there where you need us.

front panel recalls, full line select and dual filter, dual channel display.

The 1730 D is a versatile tool you can use as a system monitor for new digital recorders and telecines. And for maintenance it provides a precision point of reference for evaluating DACs and filters in production equipment.



The 1730 D's unique eye pattern display of the 143 MB/s NTSC serial digital signal makes it easy to check transmission path integrity. And the high return loss of its loop-through serial digital inputs permits observation in the same cable that reaches

destination equipment. Also included are features that make the 1730 Series the world's most popular line of high performance waveform monitors:

cations. Plus 12-character identification, tape leader countdown and digital genlock with output timing offset.

Both products are tailored for the serial digital environment, so you don't pay for capability you don't need and won't use.

Ask your Tek representative for a demonstration. You'll find that when it comes to serial digital, nobody meets the challenge like Tek.





By Dawn Hightower, senior associate editor

The ATV testing calendar has been released

The "Test Sequence & Calendar" has been released by the FCC Advisory Committee. It contains the testing dates for the six advanced TV (ATV) transmission systems under consideration by the FCC Advisory Committee and scheduled for laboratory testing at the Advanced Television Test Center (ATTC).

The calendar replaces the one released earlier this year, (1/8/91) in light of the recent advent of several "all-digital" systems, and the resulting changes in test plans and the completion of testing facilities.

The testing reflected on this calendar will be conducted at the test center's facilities in Alexandria, VA, by ATTC and Cable Television Laboratories. Additional testing will be conducted on a related schedule at the Advanced Television Evaluation Laboratory in Canada.

NAB urges inclusion of must carry/retransmission option

The NAB and CEO Edward O. Fritts called the must carry/retransmission consent provision contained in the Senate cable bill a "win-win" situation for the public and urged that any House cable legislation include the option.

In testimony before the House Telecommunications Subcommittee, Fritts said that by providing must carry rules, the public is guaranteed access to broadcast signals. By allowing broadcasters to control their own signal, Congress will put them on a more equal economic footing with cable.

Fritts called retransmission consent the key to avoiding "a nation of information 'haves' and 'have nots' " and noted that although broadcasters are denied the ability to retransmit another broadcast signal without permission, cable can do so "with impunity."

Countering cable industry claims that a negotiation between broadcaster and cable operator would increase cable rates, Fritts stated that "the FCC can be given authority, as it is under the Senate bill, to keep rates reasonable for consumers." He also said that the concept of retransmission consent "does not require that money change hands," noting that the compen-

sation to the broadcaster could include "promotional considerations, additional changes to program or other agreed-upon terms."

Ennes Foundation receives donation

The SBE Ennes Foundation has received a \$1,000 donation from Intertec Publishing, Overland Park, KS. The money will be used to support educational programs.

The foundation was formed in 1986 by the society in memory of Harold E. Ennes. It helps the SBE provide educational programs and training materials for broadcast engineers.

Regulators asked to assure spectrum

The National Association of Broadcasters (NAB) will support an effort to get the Federal Communications Commission (FCC) to clarify rules that could undermine the ability of TV stations to send their video signals from remote news sites back to studios.

In comments supporting a petition by Microwave Radio, NAB said a clarification is needed because the federal agency has narrowed its rules to limit broadcast access to airwaves used predominantly by private radio users. In the past, both groups shared a portion of the airwaves in the 23GHz band.

Concerned about the impact on newsgathering operations and studio-to-transmitter links (STLs), broadcasters need the FCC ruling to avoid being displaced from the 23GHz band. The use of alternative spectrum would be impractical because it is already congested.

NAB has asked the FCC to amend its rules to grant continued access to the 23GHz band. Left uncorrected, the FCC's new rules "would be disastrous to broadcaster operations," affecting TV newsgathering between remote sites and TV studios.

SBE approves convention dates

The board of directors of the Society of Broadcast Engineers (SBE) has approved the following dates for the annual SBE convention: Oct. 2-5, 1991, Houston; Oct. 14-17, 1992, San Jose, CA; and Oct. 13-16, 1993, Richmond, VA.

1:(:)))]

BROADCAST

EDITORIAL

Brad Dick, Editor
Carl Beulz, Special Projects Editor
Rick Lehtinen, Technical Editor
Skip Pizzi, Technical Editor
Dawn Hightower, Senior Associate Editor
Stefanic Kure, Associate Editor
Turn Conk, Senior Managing Editor
Pat Blanton, Directory Editor

ART

Kim Bracken. Grophic Designer

BUSINESS

Cameron Bishop, Group Vice President
Duane Heiner, Group Publisher
Tom Brick, Marketing Director
Evelyn Hornaday, Promotions Manager
Jon Newman, Promotions Coordinator
Doe Unger, Advertising Business Manager
Mary Birnhaum, Advertising Production Supervisor
Sally Nickolev, Advertising Coordinator

ADMINISTRATION

R.I. Hancock, President Dong Wilding, Circulation Director Customer Service: 913-541-6633

TECHNICAL CONSULTANTS

Eric Neil Angevine. Broadcast Acoustics John H. Battison, Anterinas Rudiation Dennis Capura, Radio Technology Dane E. Ezicksen, Systems Design John Keen, Subcorrier Technology Donald L. Maridey, Transmission Facilities Harry C. Martin, Legal Elmer Smalling III, Cable/Soselline Systems

MEMBER ORGANIZATIONS

istaining Members of

- Acoustical Society of America
 Society of Broadcast Engineers
- . Society of Motion Picture and TV Engineers

Member, Association of Business Publishers

Member, Business Publications Audit of Circulation



BROADCAST ENGINEERING is edited for corporate management, engineers/technicians and other station management, engineers/technicians and other station management personnel at commercial and educational radio and TV stations, teleproduction studios, recording studios, CATV and CCTV facilities and government agencies. Qualified persons include consulting engineers and dealer/distributors of broadcast equipment.

BROADCAST ENGINEERING is published montley except in the fall, when three issues are published; and mailed free to qualified persons within the United States and Canada in occupations described above. Second-class postage paid at Shawner Mission, KS, and additional matiing offices, POSTMASTER: Send address changes to Broadcast Engineering, PO. Bux 12960, Overland Park, KS 66212.

SUBSCRIPTIONS: Non-qualified persons may subscribe at the following rates. United States and Canada; one year, \$50.00. Qualified and non-qualified persons in all other countries, one year, \$60.00 (surface mail); \$115.00 (air mail).

Photocopy rights: Permission to photocopy for internal of personal use is granted by Interice Publishing Corporation for libraries and others registered with Copyright Clearance Center (CXC), provided the base fee of \$2.00 per copy of article is paid directly to CCC, 21 Congress St., Saiera, MA 01870. Special requests should be addressed to Cameron Bishop, group vice president. ISSN 0007-1794, \$2.00 + \$0.00.

CORRESPONDENCE

Editorial and Advertising: P.O. Box 1290), Overland Park, KS 86212-9991. Telephone: 913-888-1664; telex: 42-4136 Interior OLPK, fax. 913-541-6697. Circulation correspondence should be sent to the alroye address, under P.O. Box 12937.

©1991 by Interfec Publishing All rights reserved.

Advertising offices listed on page 88.





Circle (7) on Reply Card

© 1991 Nikon, Inc



LOUSY PICTURE

It's already good enough

The latest technology battle lines were drawn in June at the Montreux ITS convention. Three giants in the videotape recorder business released snippets of information about their soon-to-be-available videotape formats. Although little concrete information was presented, it appears that the next generation of digital video recording formats is just around the corner.

The rush to provide broadcasters and production houses with another choice in recording formats has caught professionals by surprise. The first reaction I heard to the announcements was, "Oh, no, not another format." This sentiment was echoed by many

throughout the show.

Although new technology is often greeted with open arms, that has not always been the case with videotape formats. Let's look at why.

Cost is usually the answer. Probably no other piece of production equipment impacts so many factors within a facility. If you have a large investment in one, two or three different (and incompatible) videotape formats, the idea of adding a second, third or forth isn't something you look forward to.

First of all, you need to consider the cost of the new recorders. Second, the needed support equipment for new component or digital formats can be equally expensive. Third, the technical department is faced with supporting yet another technology. Purchasing tape is the last hurdle to implementing a new format. At today's prices, equipping a facility with perhaps hundreds of hours of new video recording tape is not an inexpensive proposition. With all these drawbacks, it's easy to see why users might not be particularly enthusiastic about the introduction of another videotape format.

Timing was another question that ran through many of the convention attendees' minds. Why another format now? Why the surprise announcements from three companies

simultaneously? The D-1 format has yet to become a common sight in most broadcast and post facilities. The D-2 format has become popular, but far less so than the Betacam, Betacam SP and MII formats. Furthermore, the newest format, D-3, has yet to see full-scale production.

So why the ballyhoo about the possibility of up to three more formats? This situation has many industry professionals scratching their heads. The new formats will likely provide additional benefits, but will those benefits offset the cost of converting to them?

Improvement for improvement's sake is not a sufficient reason to adopt new technology. However, the realists will recognize that most of what broadcasters broadcast and what producers produce is already sufficient in the eyes of the consumer. We ought to be asking ourselves if further improvements in the source signals will even be noticeable to the viewers. Or will the advantages of new digital videotape formats be lost on the 20- or 25-inch TV screens by the time the image has traveled through 30 miles of cable or been bounced off several large buildings?

Those of us who produce and transmit entertainment programming have always embraced new technology. We strive to give our audiences better quality. It's been our goal to seek the best, and when new ideas are introduced, we endeavor to implement them as soon as possible.

In this case, however, have we put the cart before the horse? Will our audiences appreciate (pay for) any improvement in image quality (assuming they can even see it)?

We may have reached a crucial point in communication technology. Further improvements at the source may not be recognized by the audience because the receive process has become the limiting factor. It's analogous to AM stereo. The quality is there, but who cares? Will the same thing happen with transmitted video?

Maybe it's time to concentrate on the delivery process. What we really need is a quantum leap in receiver and delivery technology. Until that happens, our viewers may tell us that it's already good enough.

Brow Did

Brad Dick, editor

PURE DIGITAL.





Bottom Line Orientation.

Creating a "sound" that attracts and holds the largest possible audience is the bottom line in the radio business. And the new OPTIMOD-FM Digital 8200 is a technological breakthrough with bottom line impact.

Digital Makes the Best Even Belter.

The power of digital propels the 8200 to new levels of performance and functionality. OPTIMOD-FM 8200 is a *true* digital audio processor—the audio is digitized and all control functions are digital.

What is the value of digital processing and control? In addition to a better sound, digital makes the OPTIMOD-FM more user-friendly, more programmable, more flexible. Simply put, because the OPTIMOD-FM is easier to adapt to a station's programming needs, it will produce more

The Processor with Multiple Personalities

benefit, more of the time.

With most conventional processors, multiple processing configurations require multiple boxes. With the 8200's Multiple Variable Processing (MVP) architecture, processing configurations can be

changed with the push of a button—select the protection MVP for total transparency, or

Use the 820C's Automatic Preset Switching to automatically shange the processing on a programmed schedule. Jdeal for dayparting or multi-format stations.

the two-band MVP for an improved version of the traditional open, bright and natural OPTIMOD-FM sound which helped make thousands of stations successful. Choose the optional multi-band MVP and meet the challenge of competitive major-market processing with selectable speeds to match any format.

Power. Potential. Profitability.

Take advantage of the power, potential and profitability of the OPTIMOD-FM 8200. Call your

dealer now for a personal, handson evaluation of the 8200.

The OPTIMOD-FM 8200 is a technological breakthrough

with bottom line impact. The power of OPTIMOD—in pure digital.



A Division of AKG Acoustics, Inc. 1525 Alvarado Street San Leandro, CA 94577 USA Tel: (1) 415/351-3500 Fax: (1) 415/351-0500

© 1991 AKG Acoustics, Inc.
Orban and Optimod are registered trademarks of AKG Accustics, Inc.
AKG is a registered trademark of Akustische U. Kino-Geräre (Jes.m.b.H, Austra

Circle (8) on Reply Carc

FCC update /

Main studio rule tightened

By Harry C. Martin

 $oldsymbol{I}$ n a decision released in June, the FCC interpreted its broadcast station studio rule (Section 73.1125) to require the presence of at least one full-time manager and one full-time staff person at the main studio during normal business hours. The commission's staff advises that this requirement can be met through a combination of full- and part-time managers and staff members, as long as there is management and staff present at the studio on a fulltime basis during normal business hours.

The new decision is the first the agency has issued on this subject since 1987, when the main studio rule was amended to require a "meaningful management and staff presence" at main studio facilities. As a result, many radio stations, including those that have leased portions of their broadcast day pursuant to time-brokerage agreements, may not comply with the commission's interpretation of the studio rule. Also vulnerable will be FM stations that have located "auxiliary" studios outside their 3.16mV/m contours while maintaining only outpost main studio facilities (employing, for instance, a part-time employee and an answering service) within their communities of license.

Reconsideration of the new decision will probably be sought. In the meantime, the requirement that at least one manager and one staff person be present at the main studio during normal business hours will be the applicable legal standard.

FCC redefines "effective competition" for cable

The commission has redefined "effective competition" to allow local franchising authorities to regulate basic cable service rates. Under the Cable TV Act of 1984, municipal rate regulation is prohibited in cable communities where there is effective competition to the local cable TV system. Effective competition has been defined, up until now, as the availability of three or more over-the-air TV signals in the cable community.

Under the agency's new definition, effective competition exists only if:

Six unduplicated over-the-air TV signals

Martin is a partner with the legal firm of Reddy, Begley & Martin, Washington, DC.



are available in the entire cable community.

• An independently owned, competing multichannel video delivery service (for example, SMATV, MMDS or a second cable service) is available to 50% of the homes passed by the incumbent cable system, and subscribed to by at least 10% of the homes passed.

In the absence of effective competition as defined, a franchising authority has the discretion to regulate the rates charged for basic cable services. For those cable systems whose basic service rates are regulated by their franchising authorities, the FCC will require that in setting or approving rates, franchising authorities allow cable operators to earn a fair return on investment. The Cable Act provides for a 5% automatic annual increase in subscriber rates for basic tier service. The commission's new rate-setting standard takes into account, in addition to a reasonable profit, cost factors, such as programming, customer service, labor costs and debt service.

The FCC also is seeking comments on whether the elimination of must-carry obligations by cable systems is undermining effective competition, and if so, whether some form of must-carry should be reimposed.

FCC modifies TV "satellite" standards

The commission has revised its policies and rules governing TV "satellite" stations. Satellite stations are full-power TV facilities that rebroadcast all or part of the programming of a parent station that is commonly owned.

Specifically, the FCC has revised its caseby-case approach of considering TV satellite requests by adopting a "rebuttable presumption" favoring applications that can satisfy the following three public interest criteria:

- 1. There is no city-grade overlap between the parent and the satellite.
- 2. The proposed satellite would provide service to an underserved area.
- 3. No alternative operator is ready and able to construct or to purchase and operate the satellite as a full-service station.

Applicants who fail to meet the 3-part

test may still obtain approval if they can show that other compelling reasons warrant a grant of their applications.

The commission also abolished the 5% cap on the amount of local programming that a TV satellite licensee may originate.

FCC studies EBS technology

The commission is seeking information on technical improvements to the Emergency Broadcast System (EBS). The agency's goal is to implement a system of receivers that are activated only for emergencies of a certain type or in a certain

Specifically, the FCC wants to know (1) whether there is a need for an updated automatic alerting system, and if so, what type of equipment is most appropriate for this application; and (2) if there are applications of technology that could reduce new burdens on licensees in connection with current EBS rules.

Two basic alternative technical systems currently are possible. One would use the inband audio to convey the alerting information, as in the present 2-tone alerting system. The other would use non-audio band signaling systems, such as an FM subcarrier.

Automatic activation of EBS stations is possible with the new technology. It would mean that a broadcast station could be switched from its normal programming to EBS transmissions by an external authority. This could add a major feature to EBS, but it also poses legal and policy issues. An automatic activation system would appear to be illegal absent amendments to the Communications Act, which generally require that stations be operated and controlled by a licensed duty operator.

To implement the suggested changes, the commission could either select a specific alerting system in a rulemaking and mandate its universal use by a certain date, or, alternatively, select a preferred system and encourage rather than mandate its implementation by broadcasters and emergency planning services. Comments are being solicited on all of these issues.

1:(:-))))



Extraordinary software makes the difference.

Install the Odetics cart machine and watch the power of its extraordinary software take all the hassle out of airing programs and spots. Your station operation is suddenly streamlined, no longer hectic. Your entire cart inventory is managed for you with an electronic database. And, for even greater efficiency, our cart machine interfaces with a comprehensive selection of traffic computers... the popular Columbine, JDS, Bias, Enterprise, Marketron and VCI systems are just a few.

What's more, you can count on Odetics software to do away with on-air discrepancies.

Nothing is left to chance. Daily reports identify the carts needed and alert your operator to missing spots. Test routines diagnose potential problems before they can affect on-air quality. A built-in error recovery program gives you final assurance of absolute reliability.

Contact the Odetics Broadcast Division about your station needs. We'll show you why this is no ordinary cart machine. And we'll show you how its extraordinary software can make all the difference in your station operation.

Circle (9) on Reply Card





© NATAS

1515 South Manchester Avenue, Anaheim, California 92802-2907 (800) 243-2001 or (714) 774-2200

Director of Sales Bill Keegan (714) 774-2200 Northeast Ray Baldock (201) 305-0549 Southeast Emerson Ray (813) 960-0853 West Chuck Martin (818) 999-9796 North Central Bill Boyd (612) 894-2121

Strictly TV

Clip those peaks

By Andrew Suk

 ${f S}$ ince the advent of television, engineers have advised talent not to wear white shirts. Regardless, video engineers often settle into the camera control position and find images of smiling newscasters wearing shirts and blouses as reflective as frontsurfaced mirrors. If the talent has a tan, engineers have only two choices: the newscaster can wear a white shirt and have no discernible face, or have goodlooking skin and clothes that look like they're going to burst into flames. This problem is due to the contrast ratio of the two colors.

Contrast ratio is a little understood but easily recognized anomaly of pick-up devices. Video cameras are limited not only by the amount of light required, but also by the ratio of maximum-to-minimum brightness. This article should help clear some of the confusion concerning acceptable video levels.

"It isn't white, it's beige"

One common problem concerns setting video clips. There is also confusion about how to handle video peaks and chroma excursions beyond 100IRE. All of this gets back to why video engineers often find themselves dictating fashion parameters to on-camera talent.

In the first place, FCC specifications are transmission standards, not studio laws or regulations. Anything goes in the studio. but once the signal hits the transmitter, it has to be correct. If it isn't, it may cause degraded signals and interference that can result in degraded video and possibly,

The FCC expresses the specification for peak white as a percentage of the full carrier: (0.125 + 0.025)C, where C = peak carrier amplitude. This is commonly referred to as 12.5%. With proper depth of modulation, this roughly translates into 100IRE ±4IRE. This specification is for luminance only. It specifically excludes the chrominance signal.

The approved specification for studio equipment is RS-170. This contains amplitude and timing parameters for the NTSC system. The RS-170 standard calls for a

Suk is director of engineering, Cordillera Communications, and chief engineer of KIVI-TV Nampa, ID.



"program operating level white" of 100IRE +0, -2IRE. Exceeding the studio specifications may not noticeably degrade the picture on the studio monitors. However, transmitting luminance signals greater than 100IRE can result in visual distortion. It could also interfere with the audio signal, causing an objectionable sync buzz. For this reason, automatic signal processing is used to properly set the video levels before they are transmitted. This may also distort the original image, but that's the trade-off to exceeding FCC regulations.

Highlights vs. hot shots

Cameras have peak limiters or clipping circuits that limit the peak excursions to an acceptable level, usually less than 105IRE. Additional clipping will normally secure a maximum peak white amplitude of 100IRE.

Exceeding the studio specifications may not noticeably degrade the picture on the studio monitors. However. transmitting luminance signals greater than 100IRE can result in visual distortion.

A bright sky or lamps (and possibly talent's clothing) may exceed this peak white level. Occasional highlight overshoot — the glint off a chrome bumper or the bright reflections off eyeglass frames - will produce spikes greater than 120IRE. Clipping these highlight peaks should not noticeably degrade the picture. However, clipping a large peak white area will remove picture detail from the bright portions.

The difficulty for the video engineer comes in determining what is an acceptable highlight and what is peak white. This really isn't subjective, as some of the great production vs. engineering battles have made it. Simply put, highlights should be

the exception, not the rule. Camera zebra bars set to the proper level, or the 100IRE line on a waveform monitor, are the best tools for establishing white levels. You must prevent any luminance from exceeding that level. (See "Strictly TV," January March 1991, for a further discussion of this topic.)

Overshoots can come not only from highlights, but also from excessive image enhancement. If this occurs on a studio camera, and the video clip is improperly set, the problem could show up as a sync buzz on one camera only. This would create an interesting troubleshooting problem for the transmitter engineer.

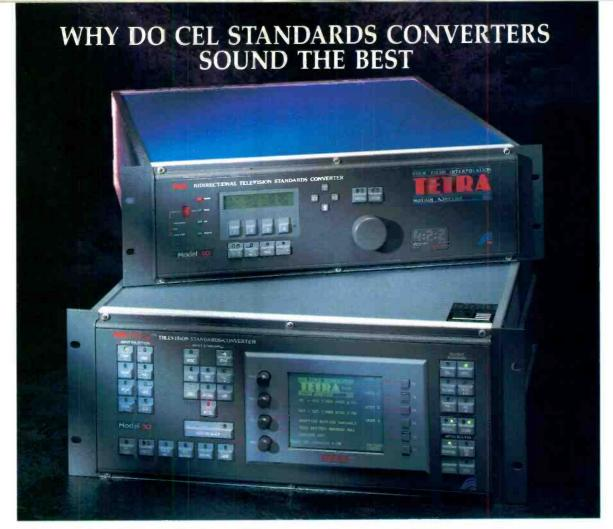
This discussion has referenced the luminance signal only. High-frequency chrominance components can often reach 120IRE. Soft clips will clip the luminance component only. Typically, this is set to 100IRE. Hard clips limit luminance and chrominance. This level is set approximately 10IRE above the soft clip level. It is common practice to transmit up to 110IRE of chroma. In fact, many test signals include chroma components up to this level.

Studio operators tend to think in terms of the composite video waveform. At the transmitter, the color signal is handled separately as a chrominance subcarrier. All FCC measurements are made with an IEEE filter, except when measuring chrominance components. The 12.5% FCC specification refers to luminance only; chroma can and will exceed this level.

Communicate

After setting clip levels and checking all the technical parameters of the cameras and support gear, it's time for the most important preventive maintenance step: You must talk to the people involved. Take the time to show the talent what they look like with nice tans and beige blouses. Explain to them in non-engineering terms why a signal that looks good on the studio monitor might look quite different by the time it reaches the home set. Some genuine one-on-one discussion may go a long way toward improving your facility's video.

1:(:-)))]




Because of the P180! Or to give it its full name, P180 Stereo Audio Delay Compensator. This clever little option (only 1U high) compensates for the delay in the video signal from Standards Conversion, and maintains lip-sync automatically, without any operator intervention. As the TETRA's delay due to motion adaption changes, so the P180's delay changes, seamlessly, silently. You wouldn't know it was there, except

that lip-sync is perfectly maintained.

Stereo or dual channel tracking is 100%, and 16 bit linear A-D/D-A converters give CD quality with 90dB dynamic range and full 20-20KHz bandwidth.

Only CEL have the P180, and only CEL's Standards Converters can make your conversions sound as good as they look.





And good they will look! CEL's **NEW** P165-50 TETRAplus Standards Converter offers full bandwidth from its HYCOMB input decoder for the crispest pictures. SECAM output and 4:2:2 digital outputs are standard, and the control facilities with a new simple menu structure are all you would ever need or want from a full-featured Standards Converter.

The clear, easy-to-read electroluminescent panel displays control settings and offers waveform and vector displays so you're never in doubt that your pictures are spot-on.

TETRA, TETRAplus and P180 from CEL. Your sound investment.



The Art of Image Control

CEL Electronics Inc. 4550 West 109th Street, Suite 140, Overland Park, Kansas 66211 Tel: 1800 325-2351 Fax: (913) 345-2771 Contact: F. Wesley Dixon

Circle (10) on Reply Card

Dynamic Video Electronics, Ontario, Canada Tel: 416 474 0622 Fax: 416 474 0530

In Canada contact: Peter Crevier,

re: Radio

The case of the drifting DA

By John Battison, P.E.

One of the most interesting papers presented at last spring's NAB Engineering Conference was "Report on a Drifting AM Directional Array." Because it was so worthwhile and did not appear in the Proceedings of the conference, I obtained permission from the author, Douglas L. Barton, owner and chief engineer at KMTI, Manti, UT, to paraphrase it here. (This story may sound familiar to other AM engineers who have been around awhile.)

During the adjustment of KMTI's brand new DA-2 2-tower array last summer, some strange symptoms were observed.

For a period of approximately 30 seconds after the application of 900W to the night common point, the indicated phase angle slowly drifted around 5° and the current ratio varied about 5%. After this, the array became stable.


A similar phenomenon was observed with 10kW at the day common point, but the duration of the drift period was only about 15 seconds.

This drift was observed throughout the whole system. Even the VSWR meter on the new transmitter showed the effect. When the drifting ended, the common point measured 50Ω on the operating inline bridge (OIB). But when measuring with the transmitter off using a receivergenerator and an OIB, the common point impedance measured $60\Omega + j20$. Apparently, the low output power of the receiver-generator was not sufficient to shift the array.

All components were checked. There was no heating; the coax and transmitter checked out; and the antenna base insulators and chokes were all right. Uncovering the ground system showed it to be properly installed and brazed. Changes in ground water level had no effect. According to Barton, everything was checked and found to be correct.

Measurements made of each tower in a non-DA mode showed a change in impedance during the drifting interval. The symptoms resembled a capacitor changing value as it charged; but changing capacitors were ruled out.

Battison, BE's consultant on antennas and radiation, owns John H. Battison and Associates, a consulting engineering company in Loudonville, near Columbus, OH.



As part of the detective work, a dummy antenna was made. It consisted of several branches of 12-gauge wire fanned out about six inches above the ground, 50 feet from the tower base. A good match at the ATU was produced, and the same drifting effect was obtained with both towers floating.

The soil at the swampy site was wet, black and mucky. In order to measure its resistance, two electrodes were inserted approximately 12 inches into the soil. Measuring the current with various voltages applied through a Variac indicated that the resistance varied across an interval of time, the duration of which depended on the voltage applied. The soil was causing the phenomenon. Presumably, the changing currents changed the DA's ratio as well as the phase.

Because this research was conducted last summer, the array has continued to exhibit the drift with absolute uniformity through the fall, winter (a severe one) and spring. The drift periods' durations are so regular that, according to Barton, "you could set your watch by them." (For further information, he can be reached at 801-835-7301.)

This kind of problem has probably faced most of us at one time. However, it has been my experience that the drift usually continues for longer periods, and often never seems to finish or stabilize itself. In these cases, the engineer has a long road to follow to find the trouble.

A similar difficulty can arise in arrays with a negative tower, in which that tower swings from negative to positive and back. To correct this problem, the negative tower can be "anchored" by connecting a resistor across its base to stabilize it and iron out the swings.

LPTV antennas on AM towers

Another AM transmission site issue involves the mounting of low-power TV (LPTV) antennas on AM towers. LPTV stations continue to proliferate, and the latest LPTV window, which closed at the end of April, resulted in many new filings. LPTV operators seem to be attracted to FM and TV towers or existing buildings for their antenna sites. AM towers, unless grounded and shunt-fed, generally pose a prob-

lem for LPTV. In fact, for any service that needs to get across the base insulator, it is wise to avoid the series-fed AM tower.

Recently, one of the few suppliers of Isocouplers and similar devices to cross the AM base insulator announced a line of low-power isolators suitable for LPTV. Renting space on an AM tower to an LPTV station could result in additional revenue. and this can be especially attractive if the rental contract includes the cost of the isolating equipment.

It behooves a station engineer who is asked by management about the idea of renting to an LPTV to include the cost of crossing the base insulator. Also, allow for the possibility of additional renters, as more companies become interested in using towers.

This brings us to the folded unipole. Sometimes a need — or a possibility arises for changing to a folded unipole. Don't sell the idea short. Once you've grounded the tower, there is almost no limit to what you can hang on it, and thus bring in rent. If you are non-DA, the change could hardly be simpler. If you have a DA, it is not that much more difficult.

AM towers, unless grounded and shuntfed, generally pose a problem for LPTV.

On the other hand, a new tower at the old AM transmitter site might also be built for LPTV or other expansion purposes. You may recall such a case that was described in the March and April installments of this column. Winter weather had stalled the project, but I am happy to report that it is now complete. The story of the new tower's detuning will be concluded in next month's column.

1:(:(-:)))]

Have your cake...


You can have it both ways with System One.

Most audio test sets fall into one of two categories...

There are the specialty testers, like tape recorder test sets, video/audio monitors or pricey short interval test systems. Then there are conventional general purpose audio testers, which can do basic testing but lack the capability to fill today's specialized testing needs.

Investing large amounts in specialty systems that don't also meet your day-to-day audio testing needs is both expensive and frustrating.

SYSTEM ONE solves the problem by providing both high performance general purpose audio testing and innovative specialty testing functions. Basic SYSTEM ONE configurations are priced competitively, yet can grow with your needs to include these advanced functions:



FASTest – Test any audio channel in 2 seconds or less

MLS – Quasi-anechoic measurements of loudspeakers

FM - Automated Stereo Proofs

TV BTSC — Automated Stereo Proofs

DUAL DOMAIN TESTING — Direct digital domain testing of digital audio and interfaces.

TAPE TESTING — Complete magnetic tape recorder and media testing.

SPECTRUM ANALYSIS – Audio FFT analysis

EBU 0.33 - Short interval testing

Circle (11) on Reply Card

With System One, you can have it both ways!

Audio precision

P.O. Box 2209, Beaverton, OR 97075 503/627-0832 1-800/231-7350 FAX: 508/641-8906, TELEX: 283957 AUDID UR



INTERNATIONAL DISTRIBUTORS Australia: IRT (02) 439 3744 Austria, Eastern Europe: ELSINCO elektron Embht 222 812 17 51 Beigium: Trans European Music NV. +02 466.551 (Canada: GERR Electro Accustics Ltd., (416) 868 0528 China, Hong Kong: ACE (HK) (852) 424-0387 Denmark: AbdioNord Danmark: npn 86 57 15 11 Finland: Genetic Coy, 77 13311 France E'S Mescreur (1) 45 83 664 1 Germany: RTW GmbH 221 70 91 30 Holland: Trans European Music, +03408 70717/israel: Dan-El Technologies Ltd 3-544 ≃465 Italy: Medea S.r.l. 2-640 1786 Jepan: TOMO Corporation 3 5688) 6800 Korea: Myoung Corporation 2 781 9942 New Zealand: Audio & Jideo Wholesalers, Ltd. 71 73 414 Nerway: Lydconsult (09) 19 03 8 Pertagat: Acutron ELA 1 941 40 87 Singapore & Malaysia: TME Systems PTE Ld 298 2608 Spain: Telco Electronics, S.A. 531 7101 Sweden: Tal 3 Ton AB 51 80 36 20 Switzerland Dt V.A. Surther AG, 01/910 41 41 Taiwan: Ltz Technologies Ltd 2 758 3179 U.K.: SSE Marketing Ltd 71 387 1262

SBE Update

SBE working to save 2GHz auxiliary band

By Bob Van Buhler

The SBE was contacted by the Federal Communications Commission (FCC) in late March and asked to supply certain data about the 2GHz microwave band. In the same communication. SBE was asked to have coordinators determine where existing 2GHz mobile auxiliary stations could be relocated if that band were reallocated to another radio service.

The society declined to request this speculative information from the coordinators, informing the commission that any reallocation of the 2GHz band would be "vigorously opposed" by the society. SBE also stated that other bands could not be substituted for it because of the high investment in equipment already in place. Furthermore, in many metropolitan areas, the band is already saturated with mobile ENG and shared non-broadcast uses.

In keeping with SBE's commitment to accurate auxiliary services information, the society offered to cross-check the accuracy of the FCC's database information against local coordinators' information. The commission failed to respond to the

Christopher D. Imlay, SBE's Washington attorney, reaffirmed that SBE remains committed to protecting the 2GHz band from any reallocation, and "will utilize all resources at its disposal" to assure continued use of the band for TV auxiliary purposes.

Members to be surveyed

Information concerning SBE members' involvement in contract technical services is being requested. Vice president Richard Farquhar is heading the survey.

Recent studies have shown that an increasing number of engineers perform contractual services instead of working for a single station. It is estimated that onesixth to one-third of SBE's membership is involved in contract engineering. The society would like to develop new services for the increasing number of SBE members performing this type of work.

The independent contract engineer is also often at a disadvantage in the area of career training opportunities. The

Van Buhler is manager of engineering at KNIX-FM/KCWW-

Ennes workshops at the Houston SBE Convention will feature a specially designed program to address this problem. The workshop, "How to Become a Consultant," will feature an attorney, an accountant and two working contract engineers. These experts will provide solutions to the problems encountered in operating a personal technical consulting business. Workshop attendees will learn how to contract their services correctly, how to determine fees, how to collect, and how to determine what insurance and financial commitments are needed.

New Ennes workshops planned

TV automation is now a fact of life for many stations. Alamar will present a workshop at the Ennes sessions, designed to lead broadcast engineers through the technology and to provide sound information on the design, installation, maintenance and operation of TV automation equipment.

As fiber-optic technology becomes less expensive, more facilities are looking for ways to use this high-quality transmission method. ADC will host a workshop on how to use, maintain and purchase fiberoptic systems for a video facility. From replacement for STLs to reducing cable trough crowding, fiber may be the answer to some of your problems. Attend this session and see for yourself.

A special session on newsroom automation is being conducted by Dynatech Newstar. The session is designed to show you how to evaluate, select, operate and maintain a modern newsroom computer system.

One free additional admission pass to the workshop will be provided to each Ennes attendee. The pass may be used by your station's news director to attend the session. Join your news director in this important workshop.

Dielectric Corporation will present a comprehensive workshop on RF transmission systems, from the transmitter to the antenna. Engineers will learn how to design, specify, order and install the pieces in an RF transmission system.

Furthermore, a valuable hands-on video measurements workshop will be run by Tektronix. The session will teach the

attendees how to perform quick and accurate measurements on audio and video signals. Therefore, audio and video monitors will be provided to each participant for use during the workshop. Because seating is limited, early registration is recommended.

A firm grounding in the principles of RF are a necessity to the broadcast engineer. Harris Allied Corporation will conduct an intensive full-day workshop that emphasizes RF circuit theory. The session will provide important, yet often missed, training in the area of RF systems operation and design. The workshop is based on the 2-semester course taught at Woods Community College, Quincy, IL.

Don Markley's popular RF seminar will be held again this year. Markley, a consulting engineer, will reveal some of his tricks of the trade during the session. Don't miss this rewarding (and entertaining) workshop.

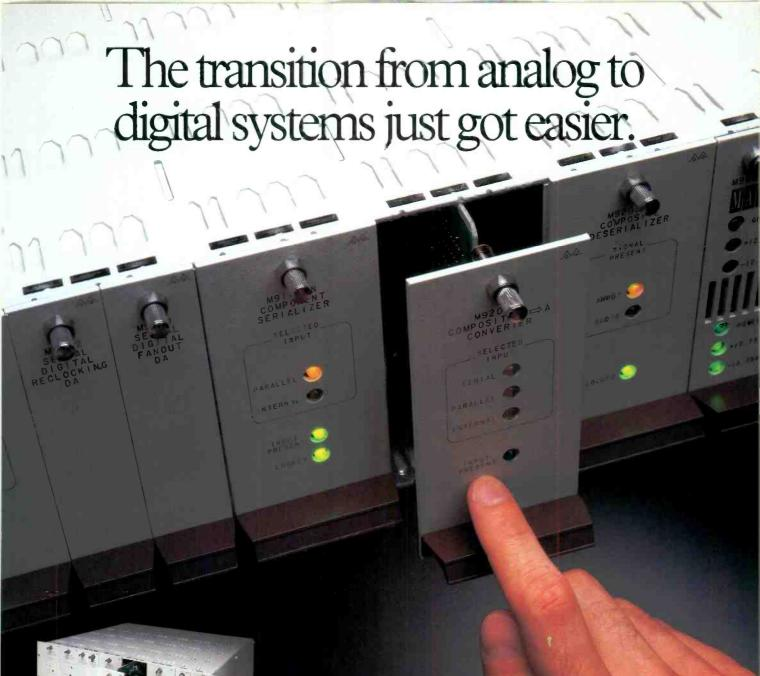
Digital broadcasting looms large in the near future, promising rewards for the well-prepared engineer. Many engineers and station managers make the mistake of viewing this technology as something in the distant future, rather than a nearterm opportunity.

To address this coming revolution, Broadcast Engineering is sponsoring a workshop outlining the steps your station can take to ensure a place at the starting gate of this important technology. Technical options, predicted costs and time frames will be discussed.

As with the newsroom automation workshop, one additional free admission pass will be available to each registered attendee. The pass may be used by your station manager.

Dick Cupka will return to the Ennes workshops to share his skills on engineering management. Learn how to be an effective manager whether you have a staff of one or 100. Learning these skills may help you perform your job better and increase your chances for advancement.

The Ennes workshops will be held in Houston on Oct. 3, the day before the SBE Convention. Remember to register in advance, because seating is limited. See your convention registration documents for more information. 1:(:4)))]



 Mix and match Serial Digital DAs, Serializers, Deserializers, Digital-to-Analog and Analog-to-Digital Converters and others in a compact 3 RU frame.

• Multi-format capability-addresses most current digital video and audio formats.

- · Converts digital formats to the form you need for specific applications.
- Smooths the transition from analog to serial digital routing.

The MAX™ 9000 series will be the industry's most complete range of serial digital modules.

As you make the transition from analog to serial digital, MAX 9000 multi-format distribution products are your compact, economical solution. For complete details, call the GVG® office nearest you.

When it comes to smoothing your transition to digital video, nobody supports

you like GVG.



Circle (12) on Reply Card

The Most Widely Used Headphones.

As a broadcast professional, you need to listen to the audio—not the headphones. You want to feel the emotion and excitement exactly the way your audience does. That's why so



many broadcast professionals rely on AKG headphones.

that the 1990 and 1991 Billboard surveys of U.S.

studios found that AKG headphones are the "#1 Most Widely Used Studio Headphones." Made in Vienna, AKG headphones

are the product of Austria's musical heritage. Our engineers have designed their pure love of music into the best headphones in the pro market.

If you're not using our headphones now, try a pair on—and you'll hear why we're #1.



AKG Acoustics, Inc. 1525 Alvarado Street San Leandro, California 94577 USA Tel: (1) 415/351-3500 Fax: (1) 415/351-0500 © 1991 AKG Acoustics Inc AKG is a registered trademark of Akustische U Kino-Geräte Ges m b H. Austra

Circle (13) on Reply Card



Part 12




Building with microcontrollers

Wrapping up microcontrollers

By Gerry Kaufhold II

Last month's column prepared you to connect a Z-8-based microcontroller to a videotape machine. This month, the circuitry will be completed, and the 12 steps of microcontroller-based design will be concluded. (See "Circuits," October 1990.) Three tasks remain: The electrical interface between the Z-8 and the remotecontrol connector must be described, the interface must be protected against electrostatic discharge (ESD), and the entire circuit must be housed to prevent spurious electrical radiation.



put pin will sink up to 2mADC.

In this design, NPN transistors drive the signal lines from the Z-8 to the remotecontrol cable. PNP transistors will probably fail to adequately cut off because of the relatively low value of V-oh (2.4V).

The Z-8 can source only $250\mu A$ per pin. Therefore, use a transistor with a high gain, preferably one with a current amplification factor (beta) of more than 200.

Connect the transistor base to the Z-8 I/O pins through a $10k\Omega$ resistor. When the Z-8 output goes high, the output volt-

Select an NPN transistor that can sink the full relay current with approximately $100\mu A$ driving its base. If the relay current is 20mA, then the current gain of the transistor must be 200. Note that many of today's videotape machines can be driven by non-relay remote controls, which further ensures your success.

The control program receives commands from the PC, and translates them into 1s or 0s on the Z-8's output pins. The program must drive each relay closure high to drive the power transistor low. However, the program must read inputs from the tape deck directly, without inversion.

ESD

You cannot predict the electrical environment in the vicinity of the remote control. Therefore, there must be protection against electrostatic discharge (ESD), which is static shock.

RFI

The remote-control project must not cause malfunctions of other station equipment. A good design will provide the entire Z-8 microcontroller board an adequate ground plane. This reduces radio-frequency interference (RFI) and electromagnetic interference (EMI).

In addition to providing a good ground plane on the printed circuit board, designers can prevent spurious radiation by packaging the entire printed circuit board inside a mu-metal box.

Another RFI suppression technique is to use capacitively coupled feedthrough terminals to connect the circuit to the outside world. It takes a few extra steps to drill the necessary holes and solder the connections, but the protection is worth the effort.

Talk it up

Explain the project to the operators as soon as it's completed. Tell them how it works, where it is located and what to do if it fails. Most problems usually occur in the first week of operation. After that, it is probably safe to leave your new microcontroller on-line. Check it regularly as part of a routine preventive maintenance program. 1:(-)))]

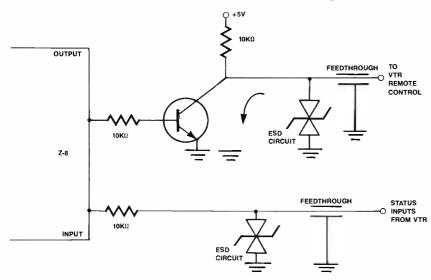


Figure 1. The electrical interface between the Z-8 and VTR remote cable. Notice electrostatic discharge (ESD) devices to protect the circuitry, and the feedthroughs to prevent creating electrical disturbances in other devices.

Driving relay closures

Figure 1 shows the electrical interface between a Z-8 output pin and a relay closure on the remote-control connector. The transistor is wired as a common-emitter amplifier, and the circuit is inverting. Forward-biasing the base-emitter junction turns the transistor on, forcing the collector voltage low.

The Z-8 data sheet states that the output high voltage (V-oh) will be a minimum of 2.4V. It is capable of sourcing 250μ A. The output low voltage (V-ol) will be less than 0.4V. When driving low, the Z-8 outage raises to 2.4V. Remember that the base-emitter drop of an NPN silicon transistor is 0.7V. Therefore, the resistor must drop 1.7V (2.4V - 0.7V). You must currentlimit the output pin of the Z-8 to prevent an overload.

When the Z-8 output goes low, the voltage on the I/O pin drops to less than 0.4V. This should reverse-bias the NPN baseemitter junction, cutting off the transistor.

Remembering the logic

When the Z-8's I/O pin goes high, the transistor will turn on. Current flows through the collector-emitter junction to the ground. This drives the relay-closure pin on the videotape machine low.

Kaufhold is an electronics industry analyst based in Tempe,

Troubleshooting

DAT maintenance

Spare parts

By Richard Maddox

he primary replacement item on a DAT recorder is the head assembly. The replacement interval for DAT heads depends on the manufacturer and model, with an average lifespan of approximately 1,000 hours.

Based on my experiences, it's a good idea to order replacement head drums well in advance. Back orders and low stock levels are common. Apparently, head drum assemblies are not easy to build. One manufacturer told me that in a good month, it will get 20 head drums into the United States. Your best protection is to always keep one in stock for each model of machine you have.

Pinch rollers are another commonly replaced item subject to occasional shortages. Most delays on DAT parts are due to the long lead times between order and delivery, because all DAT parts come from Japan. Most manufacturers only receive one shipment of spare parts per month, so if you order a part, it could take up to 45 to 60 days to receive it.

Used DATs?

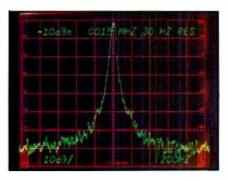
If you replaced all the parts listed under manufacturers' maintenance schedules at the 5,000 hour mark, you could spend \$400 to \$500 in parts, which is virtually the cost of a new transport assembly.

Buying a used DAT machine is a "buyer beware" situation. Check any prospective purchase for mechanical abuse and head wear, and see if it still meets specifications. Check compatibility with other decks for playback and record.

You can also check the elapsed time indicator. But, like a car's odometer, it's easy to either disconnect the indicator or reverse the connections to run the 5,000hour mercury indicator back toward zero

The best indicators of visible wear are the elevator assembly, the cassette tray and the function buttons (especially play, stop and eject). If the machine has had a head change, you can assume that it is probably at least halfway to major overhaul time (5,000 hours).

Maddox is technical manager at Media Management Associates, Lynnwood, WA



If the head drum is worn (indicated by high error rates and poor recordings), a new drum and alignments will cost anywhere from \$150 to \$300 (depending on whether you perform the labor or send the unit out). That price range only applies to 2-head units — expect to double those figures for 4-head machines.

Stocking spare parts

Table 1 lists the common parts that will need replacing over the life of the machine, and the major boards and subassemblies that will help in troubleshooting electronic problems.

PART	APPROXIMATE PRICE
Head drum	
assembly	25002
(2-head)	\$150
Head drum assembly	
(4-head)	300
Pinch roller	15
Capstan assembly	125
Reel table	
assembly	175
Brake bands	
or pads	<10
S1/T1 guide	
assembly	<10
Main logic PCB	200
Main servo control	
PCB	200
RF amplifier	
module	75

Table 1. Recommended basic spare parts list for facilities with multiple DAT machines.

At a minimum, the head drum(s) and pinch roller(s) should be in-stock items. The need for the other items is a function of how reliant you are on your DAT machine every day.

The capstan and reel table assemblies typically are replaced at the 5,000 hour level. However, like all mechanical assemblies, they can fail at any time. They are also handy for substitution troubleshooting, because neither one requires a lot of adjustment upon replacement.

Brake pads, either felt or rubber, will

wear sooner than the tension bands. Brake pads seem to need replacing after approximately 1,000 to 1,500 hours, with tension bands lasting up to 3,000 hours.

The guide assemblies are not a normal replacement item, but I have come across a few that got bound up (most likely because of the set screw scarring the inner shaft), making adjustment impossible. Having one in stock meant an easy repair instead of setting the machine on the shelf and waiting a week or two for a replacement to arrive.

A set of main logic and servo boards for each model of machine you have is a great aid in electronic troubleshooting, albeit an expensive one. Without them, you're left with having to swap boards between machines, or return the machine to the factory service center for repair. I don't know of any manufacturer that will just repair the boards for you, or that give you any credit on the "cores" when you need to buy a new one.

The RF module seems to be the most frequent source of electronic failure, and because it is not something that can be easily repaired in the field, a replacement is certainly useful.

Conclusion

Over the past few years, I've worked extensively on several manufacturer's DAT machines, and I've found their electronics to perform on a par with other pro and consumer electronic products, exhibiting a failure rate well below 1%.

The transports are precision-tooled designs that must stand up to normal wear and tear without exceeding tolerances. Their parts will wear out, making the transport where most DAT problems and failures occur.

Fortunately, DAT machines are fairly easy to service with basic hand tools, a DMM and a good oscilloscope, as long as you also have the manufacturer's service manual and test tapes at hand.

Finally, let me recommend a recently published book for your further study, RDAT, by John Watkinson, published by Focal Press. It's an up-to-date, clear and comprehensive volume on the workings of DAT recording.

| = [=])))]



Here's One Way To Deal With Post Production Effects...

Here's The Easy Way! JVC's KM-D600U.



Imagine combining the most useful features of a DVE, a special effects generator, a chroma keyer and two TBCs... all in one product. That's precisely what JVC has done with the KM-D600U.

Best of all, it's so simple to set-up and operate, you'll be using it 15 minutes after you open the box. Call 1-80C-JVC-5825 or write: JVC PROFESSIONAL PRODUCTS COMPANY 41 Slater Drive, Elmwood Park, New Jersey 07407.



Management for engineers

Time management

Overcoming procrastination

By Judith E.A. Perkinson

I read an article in a magazine a few months ago about procrastination that made me mad. When I first picked up the article, I thought it would tell me how to avoid procrastination. Instead, I read about how terrible it was that people procrastinated, and it stopped short of offering any hints on avoiding procrastination pitfalls.

Like many people, I procrastinate. This is normally followed by intense guilt and a vow never to postpone anything again. After reading the article, I began a collection of anti-procrastination techniques. What follows is an anthology of ideas that were collected from people who have used these methods to avoid procrastination. They are not theories or projections, but real solutions that have worked. Not all of the techniques will work for everyone, but some of these ideas may help you overcome your own problems with procrastination. By the way, one of these suggestions actually helped me stop putting off writing this article.

The time to do it is when you think of it

If you learn nothing else from this article, be sure to memorize this: The time to do it is when you think of it. The basis of all procrastination is the promise to do something in the future.

Many events help jog our memories. It can be the sight of an item out of place, a comment from someone that triggers a thought, or even a sudden remembrance of something you were going to do. When you have a memory jog about a certain task, don't put it off, just do it.

This philosophy may not always work, however. Effective time management does not encourage you to run around like a chicken with its head cut off just because you remembered something. But taking the extra minute to do a task now pays off in major time savings in the future.

So make that phone call, adjust that piece of equipment, stick that report in the right file before it gets lost, and put spare parts in their proper places. Sometimes it takes longer to develop a "to do" list than it does to perform the task.

Learning to do this is easier than you think. Next time you have your memory jogged about something you need to accomplish, try doing it.

The organized mess

Many procrastinators have messy desks. Not all messes are bad, however, and not all messy desks mean that the owner is disorganized. I am not talking about neatness, but about organization. Here is where people will assure you that if they cleaned their desks, they would never be able to find a thing. That may be true, but more often, an untidy desk means that the owner cannot find anything either.

Personally, I am a reformed messy desk owner. When I began to use 3-ring notebooks faithfully, I eliminated about 60% of the clutter on my desk. It was a short step from that to a clean desk. My problem was that I did not have a system for handling paperwork. I spent many years pretending that I knew where everything was in my messy office. Now I do know where things are. It is easier to work on a clean desk, and I am not ashamed to have people come into my office.

The key to managing my messy desk was handling paper flow. See the related article in the June "Management for Engineers" column. It deals with how to organize your paperwork and should help you sort through some of the mess.

Tackle the task you don't want to do

Tackling that task you don't want to perform is hard to do. And that is the heart of procrastination - forcing yourself to just do it. We do not want to perform these tasks for many reasons. Some of the common ones include:

- · A missing piece of information or equipment.
- · You don't feel comfortable with your
- The task is too challenging.
- The task is too boring.
- You don't like to do that particular activity.

· You think it is unnecessary or not worth your effort.

Often, you waste more time by delaying or deliberating the task than it would actually take to do it. The task becomes a burden, and you make excuses for not finishing it, which can put you further behind. Eventually, you could damage your reputation or, at best, diminish your effectiveness. The task is not worth the price you pay for your procrastination.

There are no easy answers to procrastination. It helps if you set up a reward for completing the task, or if you schedule dedicated time to do it. But in the end, the only real solution is to perform the job.

Schedule an anti-procrastination time

Sometimes the only way to dig out from under your promises and good intentions is to schedule a morning or afternoon that you commit to anti-procrastination activities. This is the time to take care of tasks that have been hanging over your head, left over on your "to do" list or sitting on vour desk.

As you approach the set aside time for these activities, you may find many reasons to spend this time doing more important activities. But that is what procrastination is all about. Be brave, resist the urge and plunge into those tasks that have been put off. At the end of your scheduled antiprocrastination time, you will be caught up in your tasks, and you will feel like a load has been lifted off of your shoulders.

The hardest part is getting started. The best part is having done it.

Anti-procrastination continues

My anthology of anti-procrastination hints and techniques will continue next month. I will share some more ideas from people who have effectively used these methods to avoid procrastination.

Perkinson is a senior member, the Calumet Group, Inc., Hammond, IN

1:(:-))))]

Now FM reliability is solid as platinum.



Introducing Platinum Series[™] 100% Solid State FM Transmitters. From the RF Technology leader-Harris.

Solid dependability

With Platinum Series FM transmitters, costly down-time is a thing of the past. Harris engineers have eliminated the risk of tube failure and the expense of tube replacement, using multiple FET output devices in parallel redundant configurations-the same RF technology that's made Platinum VHF transmitters best sellers in TV. Hot-pluggable Platinum solid state modules can be interchanged while the transmitter stays on the air. In the event of an AC power interruption, Platinum's solid state PA returns to air immediately when power is restored. There's no more waiting for filaments to warm or power supplies to settle. The low voltage, easy-to-service design also includes fault protection and monitoring systems of unprecedented capability.

Operational simplicity

Until now, maintaining signal quality meant constant attention and fine-tuning. But no longer. Harris Platinum solid state transmitters require no tuning. loading or matching, none of the delicate adjustments that are part of keeping a tube final PA on the air. Operating Platinum FM is just about as simple as pushing the "on" button. Routine maintenance has been simplified as well. In fact, Platinum FM's scheduled maintenance requirements are 90% less than a typical tube transmitter. Consider how much that will save year after year!

Superior signal quality

Platinum transmitters achieve a new level of FM performance one your listeners will definitely notice. Uncompromised bandwidth produces the lowest syn-

Circle (15) on Reply Card

chronous AM noise of any FM transmitter. In fact. Platinum FM transmitters actually surpass CDs in many areas of audio performance. Equipped with our breakthrough Digital 50 FM Exciter or the field-proven Harris THE-1, a Platinum transmitter will give your station the best-sounding signal on the dial.

Invest in your future


Call Harris Allied toll free at 1-800-622-0022 for more information on today's most important new idea in FM broadcasting—the Platinum Series. Harris Platinum transmitters from 2 to 10kW are ready now to help you set new standards of reliability, simplicity and performance.

See us at Radio '91, Booth # 420.



Harris Allied Broadcast Equipment RF Products P.O. Box 4290 Quincy, IL USA 62305-4290 Tel (800) 622-0022 Fax (217) 224-1439

© 1991 Harris Corporation



Video technology update

HDTV may be just around the corner.

An event occurred last month that could change the face of video technology forever. The Advanced Television Test Center (ATTC), where the proposed high-definition TV (HDTV) systems are analyzed in an effort to find the best one, opened for business.

On July 12, the ATTC began evaluating the first of six proposed U.S. HDTV transmission systems. The work will last approximately 12 months — long enough to provide an update by this time next year. The ATTC trials will be followed by field trials and the eventual adoption of a U.S. HDTV standard.

Accordingly, we placed special emphasis on HDTV in this month's video technology update package, which also contains articles about HDTV, the integration of HDTV and NTSC, and the integration of PC video and NTSC.

Even with all this effort, many broadcast and production engineers wonder just how HDTV may affect their facilities. When will new equipment be needed? How much will the conversion cost? Some even wonder if HDTV will ever be carried by terrestrial broadcasters. The questions are easy, but the answers are difficult.

In this month's issue, we will take a close look at HDTV from several perspectives. First, we will review the six proposed systems and their technical parameters. The article, "Comparing the Options in HDTV," provides a thorough background on the new HDTV and ACTV transmission systems.

Many believe that HDTV will be incorporated into TV facilities much like color was — one step at a time. The experts say that networks will be the first to deliver HD signals. Local affiliates will simply pass through the video signals. Later, as equipment costs decrease and familiarity with the technology increases, stations will begin inserting their own HD productions. This is when the real changes commence. How will your facility implement the changes? "Integrating HDTV into NTSC" reviews the important implications to consider when planning for the changes.

Today's engineering managers must design and purchase facilities that will permit evolution into the HDTV arena. After all, managers want to be sure that financial and technical decisions made now are compatible with what develops tomorrow. If you need help in making today's decisions for tomorrow's technology, this issue of *Broadcast Engineering* will be of great use. Your facility's future begins now.

Rich Jehlenen

Rick Lehtinen, technical editor

DIGITAL PR START

The purists say if you're serious about getting the best out of digital video recording, you ought to be digital from camera pick-up to duplication master. But that hasn't always been practical or possible, until now.



AJ-D310 Half-Inch Composite Digital Camera/ Recorder

Now, with Panasonic's Half-Inch Composite Digital Video Recording System, you and your client can afford to be purists. From the moment a concept leaves the storyboard, Panasonic's Half-Inch Composite Digital system provides those images with the precision, clarity and certainty that only digital systems offer.

Panasonic's Half-Inch Composite
Digital is a true system: it begins with
image capture in the field through
either the AQ-20 Digital Processing camera
or the single-piece AJ-D310 Digital Camera/Recorder.
A complete family of field portable and studio VTRs
supports every stage of production and post production. An all-digital M.A.R.C. even lets broadcasters
take digital quality images all the way to air.

In post production, Half-Inch Composite Digital provides the features editors demand most: precision control, audio editing as it should be and picture quality that only digital video can achieve. A flying erase head and a new approach to audio recording allow true cross fades and perfectly natural audio search in post. All Half-Inch Composite Digital

DRAGON'S REVENGE recorders support 4 channels of PCM audio. The system's entirely new editing technique generates a guardband at the IN and OUT points, eliminating crosstalk interference between tracks and maximizing interchange reliability. A new amorphous head design has increased sensitivity dramatically. Search speeds up to 100X normal, with picture, are practical.

DUCTOR) FINISH.

VIDEO CUDIO DFORM :115.193 DIGITAL EDITING SERVICES DUPLICATION SERVICES DIGITAL EDITING SUITE M. d.200 inditing system Concept Competer VIR's, 1 VTR, 1 VCR, 1 3/4" VCR; Auto-Tope Deck; 1/d" AIR; Doglid Audior Tope Deck; player; Technics Audio Coment Play

powerful than the approach used in D2 systems. Panasonic's Half-Inch Composite Digital format offers the convenience and economy of working with half-inch metal particle videotape cassettes, while providing quality that outperforms larger, more costly digital video recording systems.

> Already, the Panasonic Half-Inch Composite Digital system is the official video recording system for the production of the Games of the XXVth Olympiad in Barcelona, and it's been chosen by major broadcasters here and abroad for use in drama and sports program production and post production.

When your client's project demands the very best from beginning to end, trust it to Panasonic's Half-Inch Composite Digital Viceotape Recording System. The only system that lets you do your best from start to finish.



\$180

Panasonic Half-Inch Composite Digital **Recording Systems**


One Panasonic Way, Secaucus, NJ 07094 For more details call: 1-800-524-0864

The digital quality is superb A new 8-14 channel coding system provides a packing density 2.5 times greater than that achieved in D2 recording systems. A new error correction format is three times more

RATE CARD

633

Comparing the options in HDTV



HDTV system tests are under way.

By Rick Lehtinen, technical editor

High-definition television (HDTV) is being touted as one of the major developments of this decade. It promises to offer movie theater-quality images, with sound that matches a digital compact disc.

However, HDTV also presents some of the more troubling technological puzzles to face the broadcast industry in 50 years. Should systems be analog or digital? Which system is best? How will the systems be chosen? What will it take to get HDTV on the air at the local affiliate level?

This article will examine the HDTV issue, and offer some answers to these questions.

Meeting the players

Understanding the nomenclature is basic to understanding the HDTV process. We will begin with a short synopsis of HDTV technology.

HDTV is different things to different people. For Europeans, it is the result of a multinational project called Eureka 95. For the Japanese, it is a series of transmission formats based on the Multiple Sub-Nyquist Sampling Encoding (MUSE) videocompression system. For the United States and Canada, HDTV has yet to be pinned down. Extensive tests are under way to determine what form HDTV will take.

At one point, the FCC advisory board had before it more than 20 proposed systems. Today, there are six. The list diminished as several proponents merged their proposals. Others dropped out of the running. One former contender, Faroudja Labs, has announced that its work is complete. The company has withdrawn

from the testing procedure, and is putting its technological demonstration on the road instead, visiting various cities around the country.

Of the six remaining systems, only one has a sole proprietor. NHK, the Japanese Broadcasting Company, is proposing Narrow MUSE, which is often considered an analog system.

HDTV presents some of the more troubling technological puzzles to face the broadcast industry in 50 years.

A consortium composed of Zenith Electronics and AT&T is proposing a digital system called Digital Spectrum Compatible-HDTV (DSC-HDTV).

Two proponents are putting forth the four remaining systems. The American Television Alliance (Massachusetts Institute of Technology and General Instruments) is proposing two all-digital systems, the ATVA Progressive and ATVA Interlaced (also called DigiCipher). The Advanced Television Research Consortium (NBC, the David Sarnoff Research Center, Philips and Thomson) is proposing Advanced Compatible Television (ACTV), an NTSC enhancement system, and Advanced Digital Television (ADTV), a digital HDTV system. (See Table 1.)

Driving two systems to market may be more than public spirited - it's a form of hedging a bet. Proponents with two systems double their chances of winning potential royalties of hundreds of millions of dollars if their system is selected.

Playing by the numbers

Describing proposed HDTV transmission systems is a numbers game.

The basic parameters of each system can be described in terms of a line rate. a frame rate, and whether the system uses progressive scanning or uses interlace. Today's NTSC operates at 525 lines per frame, 59.94 frames per second (changed from 60 frames per second years ago to accommodate the introduction of color), and a 2:1 interlace. In HDTV language, that's 525/59.94/2:1.

By comparison, Narrow MUSE operates at 1125/60/2:1. The ATVA Interlaced system works at 1050/59.94/2:1, while ATVA Progressive runs at 787.5/59.94/1:1. DSC-HDTV operates at 787.5/59.94/1:1. ADTV uses 1050/59.94/2:1, while ACTV uses 525/59.94/1:1.

The choice of these numbers determines the apparent image quality of the system, and also influences the system's ability to integrate into an NTSC facility. The 1125/60 of Narrow MUSE has great compatibility with the 1125/60 production standard, but the line and frame rates require elaborate conversion equipment for NTSC conversion. (See the related article, "Integrating HDTV into NTSC," p. 38.) On the other hand, the 1050/59.94/2:1 signals, direct multiples of NTSC, may lack

DUTLOOK (IN (IN PTICS

Floating Group

Floating

B-G

Group

Microcomputer

Digital-To-Analog

HDTV REDEFINES LENS PERFORMANCE

HDTV has probably done more to advance the state of broadcast lens technology than any other breakthrough. Many achievements are already being transferred to today's broadcast lenses.

HDTV lenses must be optically, mechanically, and electrically superior in every way. They must have the highest obtainable resolu-

Focus Group

Zoom Group

tion and dynamic range, and flare must be reduced to unprecedented levels. Maximum aperture and light transmission must be high, Analog-To-Digital Converter and coma, field curvature, shading, and distortion must be extremely low.

All this must be achieved in a small, lightweight package familiar in feel to both cine and video camera operators. The need for such high performance often requires a fresh approach to solving a familiar problem such as chromatic aberration, with the use of new materials and highly refined versions of existing ones.

Compounds such as crystalline fluorite are being used to produce HDTV lens elements with low dispersion and a very high refractive index. New lens coating methods are employed that reduce flare more completely than ever.

The Floating Group

Control of chromatic aberration. distortion, field curvature, and shading is also much more difficult in HDTV lenses, especially those with large zoom ratios. To satisfy the stringent requirements in each of these areas, Fujinon developed a lens assembly called a "floating group" that provides real-time error compensation.

The floating group is a motorized lens system mounted behind

> the iris of the lens. The microprocessorcontrolled system monitors zoom, focus, and iris position. The data is compared with stored values of field curvature, registration, and shading, and instructions are sent to the camera

where corrections are made. The floating group method also delivers a dramatic reduction in lens size and weight.

Fujinon is a pioneer in HDTV lens technology and is committed to the development of next-generation broadcast equipment, as well as to continuing support for all its products, no matter how many years they have been in service.

For more information about HDTV lenses or any of Fujinon's broadcast products, contact Fujinon at (201) 633-5600, or write Fujinon, 10 High Point Dr., Wayne, New Jersey 07470.

Many of the advances being made in HDTV research are alreadu beina transferred to todau's broadcast lenses.

floating group motorized lens sustem



Period		Move in (10 days) Interface Check	Move out (5 days) Laboratory Test Period			
			Start Testing	End Testing	ATV System Proponent	Scanning Format
1991	1	July 8	July 12	September 3	ACTV: Advanced Compatible Television David Sarnoff Research Center/ATRC	525/59.94, 1:1
	2	September 4	September 10	October 24	Narrow MUSE NHK, Japan Broadcasting Corporation	1125/60, 2:1
	3	November 8	November 14	January 7	ATVA Interlaced System (DigiClpher) General Instrument Corporation/ATVA	1050/59.94, 2:1
1992.	4	January 8	January 14	March 2	DSC-HDTV: Digital Spectrum Compatible HDTV Zenith Electronics Corporation/AT&T	787.5/59,94, 1:1
	5	March 3	March 9	April 22	ADTV: Advanced Digital Television N.A. Philips Consumer Electronics Co./ATRC	1050/59.94, 2:1
	6	April 23	April 29	June 15	ATVA Progressive System Massachusetts Institute of Technology/ATVA	787.5/59.94, 1:1

ATVA = American Television Alliance (General Instrument, MIT)

Table 1. The ATTC test sequence and some system parameters for the six proposed U.S. HDTV systems.

some of the resolution of higher-frequency systems. (The testing will help determine in what situations, if any, this could be an issue.)

One of the few parameters the system proponents agree on is aspect ratio. It's 16:9, compared with NTSC's 4:3.

Sharing time

Perhaps a thornier issue than upward and downward compatibility with NTSC is the question of how to serve new HDTV viewers and existing NTSC viewers. The FCC has ruled that any new HDTV service must be compatible with existing receivers. It is doubtful that any new spectrum will be allocated for terrestrial HDTV transmission.

The FCC seems fixed in its determination to nail down the HDTV transmission format before considering the possibility of an interim EDTV format.

One answer is to simulcast. A simulcast system is one in which the HDTV service is broadcast along with the existing NTSC service. Simulcasting is different from some earlier HDTV proposals that sought to broadcast merely augmentation signals.

Proponents once hoped that an NTSC service, coupled with an augmentation signal, could serve as an HDTV system. These proposals were later discarded.

A third answer is enhanced-definition television (EDTV) and improved-definition television (IDTV). These offer part, but not all, of the benefits of HDTV. The current EDTV proposal would offer partial HDTV advantages on a wide-screen television, and still provide service to regular sets.

Digital shift

The preponderance of digital HDTV systems is a relatively new -and widely welcomed - development. The move to HDTV digital started on June 1, 1990, the cutoff day for system applications. General Instruments, San Jose, CA, announced it would enter its DigiCipher encoding system, originally designed for cable and DBS, as a terrestrial HDTV system. Other proponents rapidly followed suit.

The technologies behind many of the digital HDTV systems originated in the teleconferencing arena. They came to the forefront during FCC discussions because they helped a fundamental puzzle of HDTV — how to fit more signal down the same bandwidth.

Another potential advantage of digital HDTV is better coverage. Stations can use pulse modulation and digital errorcorrection codes to fill the station's contour, including the fringe area. It may also enable use of lower-powered transmitters. This makes the service less likely to interfere with the existing TV service.

Digital may increase the commonality between competing HDTV systems. There has been some discussion of making reprogrammable digital HDTV systems and transmitters with switchable formats.

Finally, as we shall see later, U.S. interest in an all-digital HDTV system may help the country recapture a sizable chunk of the domestic and international TV receiver market. This was an advantage that slipped away long ago.

The three tests

One of the characteristics differentiating TV systems is the ability to reproduce fine details. This ability is determined by several factors, such as the number of scanning lines, the frame rate and, to a lesser extent, the frequency response of the signal-processing circuitry. In digital systems, the methods used to compress the signal into a spectrum-compatible package also can affect system quality.

The Advanced Television Test Center (ATTC) was established to provide a fair and reliable evaluation of each proposed HDTV system. The \$15 million facility sits in Alexandria, VA, approximately one mile south of Washington's National Airport. Built with contributions from the participating companies, the lab has the task of screening the six slotted HDTV systems. It will take a little more than a year.

The ATTC's charter is to provide a technical evaluation of the capabilities of each proposed system. In addition to these objective evaluations, the lab will record video- and audiotapes of the systems' out-

Fortunately, there is one tape company that's as demanding as you are.

In this business, people are always striving for

perfection. Constantly demanding more from themselves. And more from their tape. At 3M, we share that commitment. We know you can't afford a tape problem. And neither can we. That's why we laser test our 480xsr Video Tape to ensure consistently high quality. If you demand perfection, it's the one-inch tape you should try. In our products and service, we have one primary goal: We won't be satisfied until you are.



puts. These images will undergo subjective evaluation at two separate facilities. Videotapes will go to the Advanced Television Evaluation Laboratory, at the Communications Research Centre in Ottawa, Canada; audiotapes will go to Westing-

HDTV terrestrial transmission system. The commission wishes to make a standards decision by June 1993.

The FCC advisory panel consists of 256 industry representatives drawn from broadcast networks, the production com-

As many as 500 volunteers work on the various subcommittees and working parties established by the advisory committee. These workers evaluate systems, support testing work and do critical analysis of the legal, economic and social issues

house Science and Technology Center in Pittsburgh.

The lab tests will be followed by field tests, after which the FCC Advisory Committee will recommend a system to the FCC. It is anticipated that the recommended system will become the U.S.

munity, studios, equipment manufacturers, telephone companies and others, from the professional and consumer sides of the industry. Empaneled in 1987, the group advises the commission on HDTV matters. It also determined which of the HDTV proponents advanced to the testing phase.

that are also part of the standards-setting activity. This work involves all sectors of the communication and TV communities.

The entire process is a public proceeding carried out by the FCC and chaired by Richard Wiley, former FCC chairman.

Today, a wireless system doesn't have to be expensive to be the best. It just has to be Nady. NADY 1200 A System Receiver System Receiver On On Purply On On Page 1

We know how it is. You've been using the same time tested wireless system for years. Sure, it costs much more today than it did 10 years ago (even though it is basically the same system), but why change, right?

Well—have you noticed that while the price of your wireless has been going up, the price of wireless from other manufacturers has been going down? With this in mind, you've got to ask yourself: Am I getting the best product performance at the best price from my wireless?

The truth of the matter is, there's a wireless out there with specs and references second to none, at a cost of thousands less per system than what you may now be paying—in short, a

sure cure for those budget blues. Or, as we like to say, a very value priced wireless system. Nady.

For over 15 years, Nady Systems has been in the business of manufacturing the quietest, most durable and versatile wireless systems in the world. And, for years, we've been the Number One wireless in the live entertainment industry, where performance and reliability are absolute prerequisites.

First, check the specs: our top of the line 1200 VHF True Diversity Wireless System, shown above, with its patented companding circuitry, delivers 120 dB dynamic range with the highest signal to noise ratio around. Then, try an A/B comparison with the wireless you're now using. We guarantee

you'll hear the difference. The bottom line: When you use Nady, the sound is truly indistinguishable from hardwire.

Every time.

Ready to re-think which brand of wireless to order? With Nady, you'll not only enjoy superior performance, but with the money you save on your next wireless systems, you can get that new camera you've been trying to work into your budget. For more information, contact:

NADY SYSTEMS, INC.

6701 Bay Street Emeryville, CA 94608 415/652-2411 FAX: 415/652-5075



The Best Performance and Price in Wireless

Who's on first?

Table 1 shows that the first system to be tested is ACTV. This system moved into the ATTC for installation and interface testing on June 25. System evaluation began on July 12. Each proponent receives 10 days to move into the center and set up. Four days of interface testing then follow. During this time, the proponent sees to it that the test setup works well with its equipment. Manufacturers are excluded from the lab while the testing is under way, although they are kept apprised of the progress.

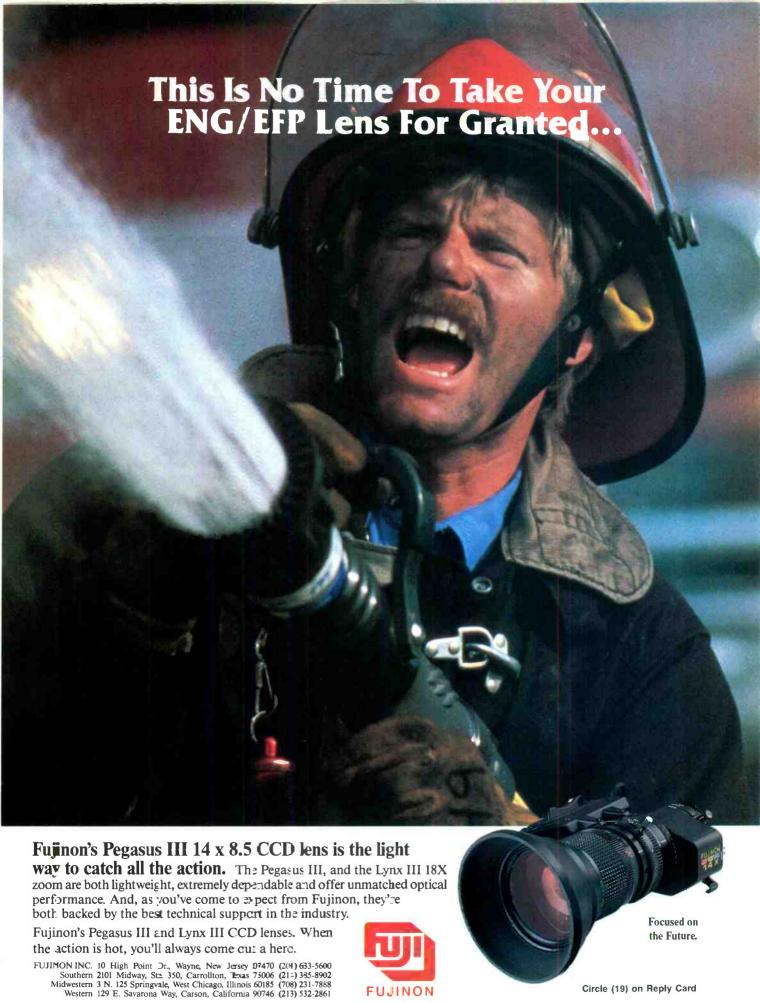
The ACTV system produces enhanced NTSC. It claims to be compatible with existing TV sets, but its full value will only be apparent on wide-screen televisions. The other five systems are simulcast HDTV systems.

Digital HD (The SECAM scenario)

In some ways, the choice of a U.S. HDTV standard resembles the process by which France ended up with SECAM. The French, sensing there was money to be made manufacturing TV receivers, resisted joining the rest of Europe with PAL, or the United States and Japan with NTSC. This dogmatic position may have proved to be their own undoing. SECAM is so difficult to edit that most facilities edit in PAL and then standards convert it. As to the TV sales, they didn't materialize as hoped. Asian-built tri-format televisions and VTRs stole a large part of the market.

Is the United States heading down a similar path? Japanese HDTV is up and running, although sets are costly (up to \$12,000). The European system is also rolling along on schedule. Why should the United States try to reinvent the wheel? Is there some striking difference that may save the United States from ending up with a high-definition SECAM? Yes. U.S. systems are digital. This has the potential to leapfrog the competition.

The advanced nature of the current U.S. HDTV proposals is not overlooked by foreigners. Recent reports from Japan indicate a growing uneasiness among its HDTV community. Seeing that digital HDTV will be available much sooner than



www.americanradiohistory.com

they had predicted, the Japanese now realize that their HDTV system is based on comparatively old technology. This could create new opportunities for American companies. Adoption of newer American technology could restore our leadership

reka 95 is the Duo-binary Multiplexed Analog Component system (D2-MAC). This 4:3 aspect ratio system has 50% more information content than PAL, and carries from two to eight audio channels.

In the United States, the FCC seems de-

is not much evidence that the public at large will demand to see HDTV viewed on small screens.

This is a sensitive issue. Some sources indicate that at least two manufacturers, Philips and Thomson (which markets un-

in HDTV, and perhaps lead to the adoption of the U.S. system in other countries.

Europeans also have begun to secondguess themselves. The Eureka standard will be stop-gapped by implementation of an intermediate standard, called D-2 MAC. However, the digital HDTV proposals might well be technically superior and available at nearly the same time. Therefore, Europe could find itself committed to one TV standard, while a better one is just around the corner.2

Others wonder if the choice of any standard will matter at all. It won't take long for the big overseas set manufacturers to develop the know-how to make them. In many cases, they may be hired to build them.

Stepping stones

Will the world go to HDTV all at once? Not likely. Instead, look for a gradual easing in of HDTV technology. This will be facilitated by the adoption of interim standards. In Europe, the interim path to Eutermined to nail down the HDTV transmission format before considering the possibility of an interim EDTV format (even though the ACTV system is under test.) For the Japanese, one of the MUSE variants can fill the interim standard requirement.

There is another possible scenario that is picking up steam. Networks would deliver HDTV to the affiliates, who would then add local-origination material, produced not in HDTV, but in line-doubled 525-line NTSC or some other synthesized HDTV format. This parallels the early days of TV stereo, when most stereo programming was merely mono sound reprocessed to occupy the left and right channels.

Displays

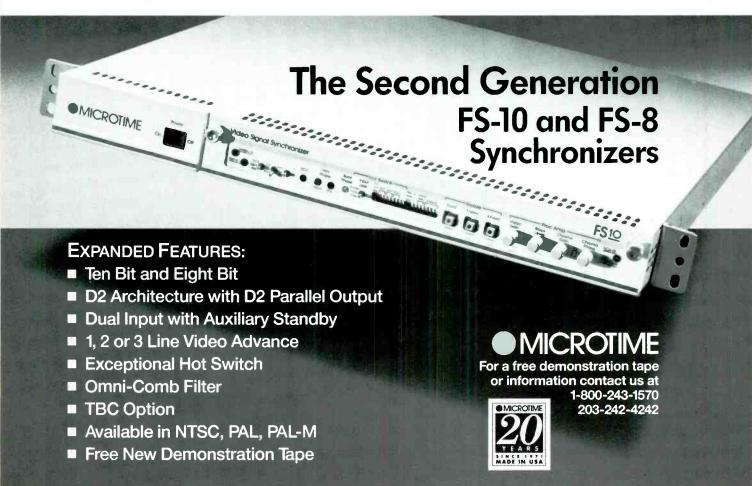
The high cost of HDTV receivers threatens to slow market penetration. Studies indicate that on consumer sets with screens 25 inches or smaller, there is no discernible quality difference between HDTV and NTSC. Currently, 95% of all televisions are 25 inches or smaller. In other words, there

der the GE and RCA labels), have their advanced compatible televisions ready and waiting. Presumably, it is a short step from there to a full HDTV receiver. At some point, however, the industry must ask how much more the public will pay for a television that offers little discernible improvements.

One answer may lie in increasing the display size. CRT projectors have improved continuously in recent years, driven in part by the need for large alphanumeric and computer graphic displays. The HDTV capability of such systems is a moot point. Many computer workstations have far more rigorous display requirements than HDTV.

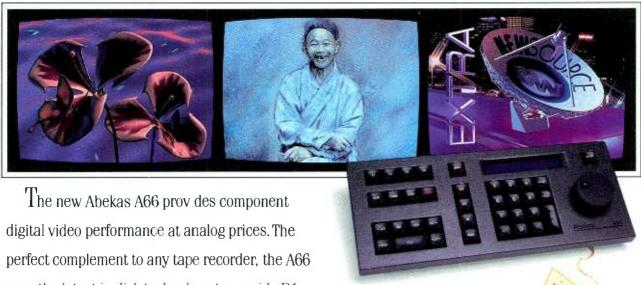
Active matrix liquid crystal displays are another strong contender for the display of the future. They have the advantage of being flat, and they consume little power. Active matrix LCDs are also the subject of tremendous investment by the Japanese. One study recently determined that

Continued on page 36



At last, a digital disk recorder priced for everyone.

(The Abekas A66)




digital video performance at analog prices. The perfect complement to any tape recorder, the A66 uses the latest in disk technology to provide D1 image quality, true random access and high quality slow motion. For on-line editing, 4:2:2 graphics or integrated news and sports broadcasting, the

new A66 is the solution. It's so flexible and affordable you'll probably buy two or three! For details call: (415) 369-5111.




For details: (415) 369-5111 Atlanta (404) 451-0637 Chicago (708) 699-9400 Dallas (214) 385-4544 Los Angeles (818) 955-6446 New York (516) 829-0820 San Francisco (415) 369-6791

At Ampex, we engineer for



your future, not just ours.



AT AMPEX, we believe that the best way to move into the digital future is by leveraging your current investment in analog.

The fact is, while digital technology may be revolutionary, the market for it will be evolutionary. The economics simply don't support all-digital environments for the vast majority of work being done today. Clients aren't willing to pay more money for a routine effect just because it's done on a flashy new system.

It's also a fact, however, that the digital day is coming. The image clarity and purity, the creative flexibility and opportunities, and the multigenerational capabilities are significant advantages that the market will increasingly demand.

But we think you can move into this future in stages, from composite analog to composite digital to component digital, moving as the market builds and the technologies mature (and become less costly).

The first step is to phase out your analog VTRs as they age, and replace them with D2™ composite digital machines such as our VPR™-300 or -200 Series. The next step is to integrate digital capability into your analog switcher. And to help you do that, we've introduced a revolutionary new system called ADAPT.™

ADAPT is a digital layering device that can be used with any analog switcher to create a "hybrid edit suite." It accepts up to four composite digital sources and up to six analog sources, and allows you to mix or layer any two of those inputs with virtually no loss of quality.

Whether you use it for downstream mixing and keying, creating digital matte reels, or for many generations of work, the ADAPT switcher meets your needs—and your client's needs—by economically adding digital capability to your existing analog facility.

Why did we invent the ADAPT switcher? Simple: to meet your needs. We recognize that you're in a tough, competitive business. And you're in that business to make money. We see our job as using our engineering excellence to develop products that help you achieve your professional goals, creatively and financially.

You see, at Ampex, technology doesn't exist in a vacuum. We don't build things and then convince you to buy them just because they're new and hot. We build things, like the ADAPT switcher, that help you get from where you are today to where you want to be tomorrow.

We've been a part of this industry from the very beginning. We have a long perspective to draw from. The future is exciting and bright. And we'll be here to help you get there.



Ampex Corporation, 401 Broadway, Redwood City, CA 94063 1(800)25AMPEX

Continued from page 32

10 Japanese companies are spending approximately \$3.5 billion in the current 5year period to develop and manufacture displays of this type.4

Other emerging display technologies in-

would acquire their first HDTV capabilities within seven years after the standard is set. It could take approximately 15 years to completely convert every station to HDTV.

But at what price? Early predictions of

at least some HDTV capability within 10 years. If so, then the time to make serious planning decisions is a lot closer than we

clude AC and DC plasma, AC and DC electroluminescence, modulated crystals and even laser-based systems.

How soon? How much?

Now that testing is under way, the end may not be in sight, but at least the path is defined. Two recent studies suggest that the first reception and retransmission of HDTV signals could occur within 18 months after a standard is set. These pathfinding stations would be fully HDTV capable within five years. Smaller stations

the HDTV price tag have scared off even the most adventurous. However, second guesses have HDTV coming in much more reasonably. Twelve million dollars is the worst-case estimate, and that can be spread over several years of a phased-in approach.

One question is, can we afford it? Another is, do we have any choice? As display technology rises to meet HDTV's availability, the time may come when stations may not have a choice. It's been predicted that most TV stations will have Acknowledgments: The author wishes to thank Robert Di Iorio, MIT; Peter Fannon, ATTC; Frank McLanis, Ampro; and Steve Talley, Magni Systems for their help in the preparation of this article.

Assistance with the audio article was provided by Jane Frock, NAB; Scott Keneman, David Sarnoff Research Center; Dr. Kelichi Kubota, NHK; Dr. Jae Lim, MIT; Pamela Shearmur, ATTC; John Taylor, Zenith Electronics; Mike Walker, General Instruments; and Ed Williams, ATTC

Footnotes

- "La Stratégie Européene pour la Télévision Haute Définition Devrait tre Récrientée!" Le Monde, Feb. 12, 1991.
 San Diego Business Journal. Feb. 25, 1991, p. 27.
- 3. Electronic Media. Sept. 24, 1990. p. 58.
- 4. EE Times. March 1990.

Is anyone listening to HDTV?

By Skip Pizzi, technical editor

When HDTV transmission formats were first discussed in the mid-80s, audio was a bit of an afterthought - just as it had traditionally been in the TV industry. Since that time, however, multichannel TV sound (MTS) and hi-fi stereo VCRs and videodisc players have raised the audience's awareness of quality audio-for-video.

MTS and stereo home video also brought the possibility of recovering the matrixed surround-sound signals that are encoded into most cinematic releases' soundtracks. This allowed the surround-equipped home viewer an unprecedented ability to create a large, multichannel sound-field, rivaling a theatrical sonic experience. Entertain-

Audio configurations in some of the U.S. ATV transmission proposals are still being tweaked.

ment and sports programs produced strictly for television soon followed suit.

"Surround" systems A high-definition TV system must include "high-definition audio." Today, that means some sort of "surround-sound" system. These systems use a matrixing approach similar to that employed by stereo optical film soundtracks, to encode four channels of audio (left, center, right and surround) into the two main channels of BTSC audio. However, not everything about a matrixed surround system is sublime. Decoding is not always perfect, separation between some pairs of channels is limited and the relatively low level of the surround channel makes it somewhat noisy

Even with these flaws, a matrixed surround system can provide spectacular sound to accompany video program-

Continued on page 74

	NO. OF	BAND-	0	/A	CODING	DATA	TRANSMISSION
FORMAT	CH.	WIDTH	VID	AUD	SCHEME	RATE	METHOD
ACTV	2	20kHz	Α	D+A	ISO ²	256kbit/s	QPSK subcar.
ADTV	4	20kHz	D	D	ISO ²	512kbit/s	mpx ³
ATVA	4	20kHz	D	D	prop.	512kbit/s	mpx ³
DigiCipher	4	15kHz	D	D	VC-II ⁴	1.76Mbit/s ⁵	mpx ³
DSC-HDTV	4	20kHz	D	D	prop.	500kbit/s	mpx ³
Narrow MUSE	4	15kHz	Α	D	NI-DPCM ⁶	1.35Mbit/s ⁷	in VBI

Footnotes

- 1. ACTV is an on-channel NTSC-compatible system, so standard BTSC analog audio is provided along with a digital audio channel for ACTV-equipped receivers. Specifications
- quoted refer to the digital audio service.

 2. Pending selection/establishment of standard audio data-compression algorithm by ISO.
- Audio data is multiplexed with video data, and transmitted in a single datastream.
 Similar to VideoCipherII audio, using 15-to-10 bit instantaneous μ-law compression, with high-frequency emphasis. Subject to change before final certification.
 Likely to be reduced before final certification.
- Near-instantaneous differential PCM companding (15-to-8 bit).
 Includes 128kbit/s auxiliary data channel.

Table 1. Comparison of systems used for main program audio by U.S. ATV transmission standard proponents (as presently specified). Parameters displayed indicate number of audio channels available, audio bandwidth of each channel, whether a digital or analog system is used for video and for audio, the coding/compression scheme employed, the total data rate used for audio (including error-correction overhead), and the method of transmission for audio channels. "Prop." indicates undisclosed proprietary methods involved.



Designed for production quality... With an eye on your budget.



Panasonic presents two very versatile, high-grade color monitors – the BT-D1920Y and the BT-M1310Y. Built for performance, these BT-Series monitors offer you the quality and reliability you've come to expect from Panasonic. Not to mention a wide array of features at an affordable price.

Our BT-Series provides you with the controls and connections necessary for studio applications — while serving a host of industrial, educational and professional video needs.

For maximum performance and versatility, both monitors offer complete, direct compatibility with the new S-VHS format – in addition to conventional signals. And video reproduction on the BT-Series is superb. As a matter of fact, the BT-M1310Y boasts a horizontal resolution of more than 560 lines, while the BT-D1920Y

offers you greater than 550 lines.

What's more, each monitor provides you with a full set of front panel controls. Like Line A/B split, S-Video input connectors, Blue signal-only switch, pulse-cross circuit, preset picture off/on, comb/trap filter selectable and normal/underscan switch, just to name a few.

So when you are looking for professional quality, but still need to keep an eye on your budget, look into the Panasonic BT-Series high-grade monitors. For more information, call 1-800-524-0864.

Panasonic

Integrating HDTV into NTSC



Timing considerations for the hybrid NTSC/HDTV facility.

By Mike Overton

he introduction of HDTV signals into TV stations and production facilities will resemble the process that was used when color was first instigated. The process will be gradual, with the first stage consisting of passing along HDTV network signals. Then, as the cost of HDTV production equipment declines, studios will be equipped with the new hardware. The process will be evolutionary, not revolutionary.

Careful planning will be required in order to effectively and simultaneously handle two quite different video standards. Perhaps the most critical aspect of this process will be equipment synchronization and timing.

Getting started

HDTV production can be initiated in a variety of ways. First, a facility could start from scratch and build a new HDTV plant. For most broadcasters, however, the practical approach will be to phase into HDTV production. Early HDTV production will probably use an isolated island of HDTV equipment. Then, as HDTV operations increase, facilities will likely interconnect the HDTV and NTSC production areas. Obviously, HDTV feeds will be down-converted for NTSC distribution. It is also likely that much of NTSC programming, especially archive material, will find its way into HDTV formats.

Overton is an engineer for Television Processing, Tektronix,

Several suggestions have been made to make today's 525-line video more compatible with HDTV. Interim formats of widescreen 16:9 aspect ratio NTSC and component video have been proposed. These formats are intended to allow continued use of the current plant while gaining the benefits of the wider aspect ratio. When the wide-screen formats up-convert to HDTV, the aspect ratios will match. Hybrid operations will probably continue for a long time.

All of the proposed HDTV systems for the U.S. market make some concession to the NTSC raster. The 1125 uses the 59.94 frame rate, while the 787.5- and 1050-

> Standards conversion

based systems go one step further by having horizontal rates that are integer multiples of the NTSC rate. These simple relationships will streamline both format conversions and the design of the master sync system. (See "Is Anyone Listening to HDTV?" p. 36.)

Living with two or more standards

Many years down the road, NTSC video will be retired and most production will be in HDTV. In the interim, however, down-conversion of HDTV to NTSC and up-conversion of NTSC to HDTV will be commonplace. Figure 1 shows some of the possible routings of video and synchronization signals for such a hybrid plant.

To simplify the rate conversions needed to go from NTSC to HDTV, the HDTV system raster parameters should be carefully chosen. A simple relationship between HDTV and NTSC rasters will also make multistandard equipment more practical for the broadcaster and consumer.

Stability requirements

The HDTV system could lock to the NTSC system, or the NTSC system could lock to the HDTV system. Which makes the most sense? The hybrid facility illustrated in Figure 1 takes into consideration the different time base stability requirements of NTSC and HDTV. Notice that there are two types of synchronizing signals.

You may think the HDTV system, with its higher resolution, would require better time base stability than NTSC. Surprisingly, HDTV and NTSC have similar susceptibility to timing errors. This is because all HDTV production systems are component based, and component TV systems are more tolerant of timing errors than composite systems.



SHOWN ACTUAL SIZE

Yes, it's true! The Magni Monitor is so compact it can fit just about anywhere. Just think of all those applications where a traditional waveform monitor or vectorscope won't fit: mobile vans, edit suites, duplicating facilities—even the most overcrowded area can accommodate this 2" deep remote control unit.

Most importantly, Magni Monitor fits comfortably in your budget. The base price of \$995 gives you either waveform or

vector monitoring of NTSC, PAL and component signals. Outputs can be viewed on standard picture monitors or the optional LCD Display. Or step up to the dual version, with both waveform monitor and vectorscope capability in one unit for \$1,495.





Magni is a registered trademark of Magni Systems, Inc. Magni Systems and Magni Monitor are trademarks of Magni Systems, Inc. U.S. and foreign patents pending.



Isn't there a space in your facility for this compact monitor? Call us today for more information.

MAGNI

Magni Systems, Inc. 9500 SW Gemini Drive Beaverton, OR 97005 USA (503) 626-8400 (800) 237-5964 FAX (503) 626-6225

Circle (24) on Reply Card

Sync waveforms...new and old

The familiar NTSC waveform shown in Figure 2(a) has an abundance of timing information. Typical gen-lock circuitry uses the leading edge of sync as a coarse reference, and then uses approximately six

cycles of burst for a fine reference. This allows such products to achieve gen-lock with jitter of a few hundred picoseconds or less. Other gen-lock circuits, especially in monochrome systems, use only the falling edge of sync. Working with only a 140ns rise time sync pulse, jitter might be 10ns or so. This is barely adequate for NTSC systems.

Most HDTV signals use a tri-level sync as shown in Figure 2(b). Tri-level sync has several advantages. Perhaps the most recognized advantage is that the sense threshold on the rising edge of sync is at blanking level. This makes it less sensitive to sync amplitude variations. However, conventional sync-lock circuitry typically samples the amplitude of sync to adapt the sense threshold, effectively obtaining trilevel sync's independence to amplitude variations. The real advantage of HDTV tri-level sync is that the critical rising edge has twice the amplitude and about half the rise time - or about four times the slew

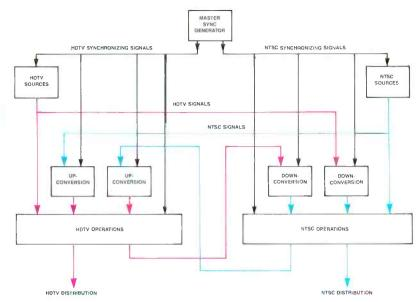


Figure 1. Transitional TV plants will probably have NTSC and one or more HDTV formats. There may even be interim wide-screen NTSC or wide-screen 525-line component formats.

rate — of NTSC sync. Correspondingly, a tri-level sync-lock yields four times the stability of an NTSC sync-lock.

Although the HDTV sync-lock will be far more stable than the NTSC sync-lock, and could lock the NTSC equipment, an even better reference exists. The NTSC subcarrier phase is approximately 10 times as

critical as NTSC sync timing, and two times as critical as HDTV timing. This makes modern NTSC sync generators, with their 100ps burst-lock stability, an excellent choice for synchronizing NTSC equipment.

Noise is also a consideration. HDTV signals have wide bandwidth. Even clean stu-

BROADCAST-QUALITY STANDARDS CONVERSION



Video International's DTC 1504 will convert to or from any world TV standard.



Video International's new DTC 1504 Standards Converter features 4-field, 4line selectable interpolation, three levels of noise reduction, image enhancement, full time base correction and 8-bit, 4:2:2 processing to convert even the poorestquality video signals into broadcast signals.

Plus, the DTC 1504 offers NTSC, NTSC 4.43, PAL, SECAM, PAL-M, and PAL-N as standard inputs and outputs.


No one knows the "ins and outs" of standards conversion befter than Video International and at such a reasonable price.

Call today for a free demonstration!



Exclusive U.S. Distributor:

James Grunder & Assoc., Inc. • 5925 Beverly • Mission, KS 66202 • (913)831-0188 • FAX (913)831-3427



For point-to-point, STL or multipoint distance learning and video conferencing applications, fiber is a clear choice. So is the company that can help you put that video signal over fiber ... ADC Telecommunications.





LC SERIES

- point-to-point, STL, RS-250C shorthaul
- up to four audio channels
- up to 15 miles

1800726-4266 or send in the coupon for a free brochure.

copper and fiber cable management and switching products for a total systems solution. For more information, call

put video over fiber.	
Title	Phone ()
Company	
Address	
City	State Zip
Mail or Fax To: ADC Telecommunications, Inc. Mail Station 72 4900 West 78 TM Street Minneapolis, Minnesota 55435 FAX (612) 893-3050	ADC Telecommunications "Where Quality Runs Full Circuit

Circle (26) on Reply Card

full presence multipoint, distance

FN 6000

dio signals will have more noise than the nariow bandwidth NTSC signals to which you may be accustomed. Although some sync-lock and gen-lock circuits have better noise immunity than others, noise will almost invariably introduce — or at least

increase — jitter. Because HDTV signals do not have the stability offered by a timing burst, there is a strong case for keeping NTSC signals referenced to an NTSC sync generator for optimum stability.

The master sync source shown in Fig-

ure 1 could be either a multistandard generator or an NTSC master sync generator with an HDTV sync generator slave. Because many NTSC plants already have the NTSC master sync generator, the latter approach may be attractive. A flexible

Figure 2(a).

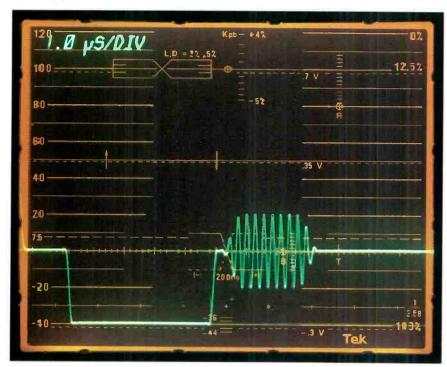


Figure 2(b).

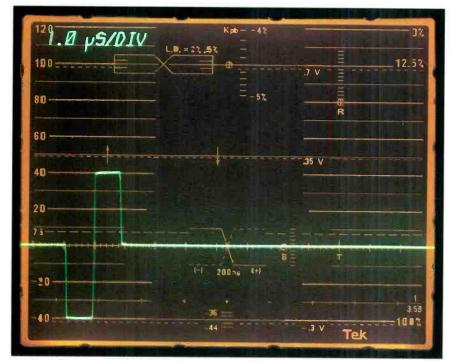


Figure 2. The familiar NTSC sync and burst waveform shown in 2(a) has precise timing information in the burst. The tri-level HDTV sync waveform shown in 2(b) has better slew rate and amplitude than NTSC sync, but still is not as precise as the NTSC signal with color burst.

HDTV sync generator that can supply a variety of HDTV output formats while locked to an NTSC or HDTV input would also meet a facility's evolving requirements. Such flexibility would ensure that investments in experimental HDTV equipment today will still be useful after the standards issues have been settled.

For most broadcasters, the practical approach will be to phase into HDTV production.

Checking sync stability

Every piece of equipment that processes the HDTV signal needs to have a high degree of stability. The question becomes how to measure jitter of only a few hundred picoseconds? Seeing 100ps of sync jitter on a scope can be difficult.

One tool is the bowtie signal for HDTV. Originally designed for 525-line and 625-line component video testing, the HDTV bowtie has higher frequency burst packets (5.000MHz and 5.002MHz) and higher resolution markers (lns). Like the original bowtie, the packets are phase matched at the center of the line. The 5.000MHz sine wave packet is fed to the green (or luminance) channel, and the 5.002MHz packet to the blue and red (or color-difference) channels. When the packets are subtracted, the bowtie pattern in Figure 3(a) is displayed.

The position of the null gives a sensitive measurement of relative timing. If channel timing is correct, the bowtie pattern has a sharp null at its center. If the timing is incorrect, the null shifts off center, as shown in Figure 3(b), to indicate lead or lag. Counting the on-screen timing markers shows the amount of timing error.

In the case of jitter, the null remains in the center of the bowtie. However, the null spreads out according to the amount of jitter present. The bowtie works best in lownoise situations.

Color framing in components?

Whether there will be a need for color framing on the component video HDTV signal is a source of industry debate. After all, there are only two fields, and there is not supposed to be any subcarrier in

There are many reasons to keep using your tried and tested tube cameras. Apart from being major investments in your studio line-up, there's the high resolution, low lag and exceptional picture quality you can achieve with them.

Of course, the best tube cameras depend on the best camera tubes. So you need to be assured of their continued availability.

GOOD FOR YEARS TO COME.

Philips has made a firm commitment to keep producing the Plumbicon range of camera tubes. With a reputation earned in the world's most popular cameras, they're sure to be in demand for many years to come.

So long as there's call for the high quality images

Plumbicon tubes can provide, we'll continue to provide

Plumbicon tubes.

Year after year after year.

Philips Components, Discrete Products Division, 100 Providence Pike, Slatersville, Rhode Island 02876, USA. Fax: +1 401 767 4493. Philips Components, Customer Service Centre TV Camera Tubes, P.O. Box 218, 5600 MD Eindhoven, The Netherlands, Fax: +31 40 583177.

Philips Components





PLUMBICON

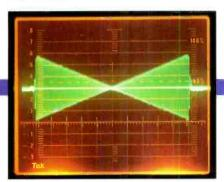


Figure 3(b).

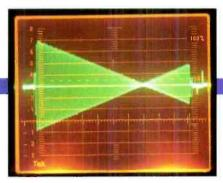


Figure 3. The bowtie test signal, originally developed for 525-line component measurements. has been updated for HDTV timing measurements; (a) shows the bowtie with a perfect interchannel timing match; (b) shows a waveform in which the null has moved to the right, indicating a delay error in the color-difference channel relative to the luminance channel.

component video. However, experience with established technologies shows that when a composite signal is decoded and processed through component equipment, a small amount of residual subcarrier typically remains in the luminance channel.

Many fear that if the HDTV equipment does not observe the color frame sequence, this residual subcarrier will not add together properly with the new color subcarrier when the signal is reencoded.

It is not clear how much of a problem this will be if an NTSC signal is upconverted to HDTV, and then later reencoded. However, it may be a good idea to have a color frame flag on the HDTV sync waveform, just in case. This is easily done if the sync generator maintains color framing at the slowest frame rate in the system - in this case, the NTSC 4-field color frame rate.

Standards committees are currently debating the issue of adding a digital flag carrying frame start information to the HDTV vertical interval. It is hoped that such a step will not be necessary. Tracking a color frame through component processing would greatly increase the complexity of HDTV and today's 525-line systems.

Ready for the first step?

Interest in HDTV is continually growing, undoubtedly spurred by the increasing availability of production equipment. With FCC testing about to begin, HDTV broadcasting in the United States is on the horizon. Although a few cutting-edge commercial facilities are experimenting with HDTV production before the standards issues are sorted, most broadcasters will not be working with wide-screen television until a transmission standard is chosen.

Early ventures into HDTV will probably involve mixed-format plants with downconversions to NTSC and up-conversions to HDTV. With the production, conversion and synchronization equipment available today, those broadcasters who wish to can begin pioneering work in HDTV programming and distribution. However, it is imperative to plan the systems carefully to meet the stringent synchronization requirements of this mixed environment.

Hardware Software **Production Services**

- Audio, Video and Broadcasting equipment
- Sotellite TV
- Telecommunications
- A/V/B installation and servicing
- Audio and Video production
- Audio and Video post production
- TV networks
- Radio networks

MEDIATECH The Forum of IBTS • MeM

- Meetings Seminars
- "Premio Immagine '91" Award

9.30 a.m. - 6.00 p.m. **Entrance** reserved

to trade operators

International Market of audio and video programmes and services

PROFESSIONAL EXHIBITION

17.21 October 1991

MILAN TRADE FAIR South Pavilion Milan/Lacchiarella Italy





6TH INTERNATIONAL AUDIO, VIDEO, BROADCASTING AND **TELECOMMUNICATIONS SHOW**

General Secretariat IBTS: Via Domenichino, 11 - 20149 Milan (Italy) - Tel. (02) 4815541 - Fax (02) 4980330 - Telex 313627 I ASSOEXPO

NAIR SYS

From low-cost DA's, HDTV and serial D2 routers and fiber links all the way to 1600x1280 graphics switching systems. Only DYNAIR meets your needs with a complete spectrum of products for routing and distribution.

Today, DYNAIR systems are the best value in a wide range of demanding applications: broadcast, video production and government/military.

To protect your investment, all DYNAIR systems are fully upgradable to serial digital. And they can be expanded. So you can be sure they'll grow with your needs.

DYNASTY. A full line of central routers from NTSC through HDTV to high resolution. Vertical interval switching for every signal in your plant is provided by separate sync for each level.

DYNA MITE. Serial D2, video, audio and TC in a single, compact low-cost router. Flexible enough to operate with a multi-panel control system. Ideal for small system applications, its modular design can be expanded to DYNASTY.

SERIES 400/1200 DISTRIBUTION. From serial digital to HDTV to broadcast, a full line of fiber/coax distribution. They provide the industry's best differential phase/gain and signal-to-noise. At a cost of only \$900 per link for building-to-building, on-location, or in-studio cable runs.

MiniStar CONTROLS. These flexible controls can be switched back and forth between single bus, multi bus or full X-Y control. They're easy to learn, computer controllable and offer destination locking and source restrictions. And the same control panel handles all DYNAIR switchers. So there is only one panel to learn. Only one panel to store for spares.

From dependable switchers to controls and links, DYNAIR systems offer you the complete solution: serial digital, HDTV, NTSC, PAL and high resolution graphics signals in both fiber and coax.

Whether you need a simple, low-cost solution or a large-scale integrated system, DYNAIR's 33 years of proven reliability and precision performance make it the smart way to go. And the best way to grow.


For more information, call 800-854-2831. Fax to (619) 264-4181. Or write to DYNAIR Electronics, Inc., 5275 Market Street, San Diego, CA 92114.

DYNAIR

Call us first. 800-854-2831

Circle (29) on Reply Card www.americanradiohistory.com

Converting PC video to NTSC



Crossing the bridge between personal computer video and NTSC.

By Paul McGoldrick

Personal computers are poised to become familiar fixtures in the video production business. By using PCs, facilities can perform on- and off-line editing, graphic design, storyboarding and a host of other applications. In certain situations, PCs can even function directly as video sources. However, before PCs can become as common in the video environment as countertop appliances are in the kitchen, users must understand a few basics. This article maps out some of the issues involved in creating computer-generated video signals.

Video is video?

Why do people have such a difficult time agreeing on what "video" means? Defining terms is the first hurdle in using PCs as video sources. To the broadcast engineer, video means a specific composite or component signal, the timings and amplitudes of which are spelled out in standards documents (RS-170A, CCIR 601, RP-125 and so on). On the other hand, in the computer environment, video refers to the PC's visual output. These signals also conform to fairly well-defined standards. Unfortunately, these two definitions of video have little to do with each other. The only factor these signals have in common is that they electronically describe pictures. For the most part, the similarity ends there.

McGoldrick is director of international sales for Magni Systems, Beaverton, OR.

Color is a key determinant of computer "video" capability. As PCs evolved, their displays increased in power from monochromatic to 16 colors to 256 colors. Today, at the top end, computers have palettes offering more than 16 million colors. Likewise, the resolution or fineness of those images has improved dramatically. Pixel resolutions in today's advanced computer graphic standards approach those that you are accustomed to hearing for high-definition television (HDTV). These resolutions are often less-thanimmediately compatible with NTSC.

Many computer images scan sequentially from top to bottom, line by line, rather than interlaced as in broadcast video. This is particularly important when considering some of the conversion limitations that hardware alone cannot solve.

Finally, some computer video standards are valid for only one brand - in some cases, only one model - of computer. This is completely foreign to the video arena, where manufacturers strive to maintain compatibility.

Electing a platform

Picking a computer platform involves more than deciding on a collection of hardware. It's like voting for political candidates - along with the people come their stands on various issues.


Choosing a platform means making decisions concerning how operators will work with the computer (through a keyboard or a mouse). It is deciding which

software packages will be available to your facility. Ultimately, it determines what other parts of the facility, and the parts of the industry at large, with which your system will be compatible. Picking a platform even chooses your allies. It tells the world who you back in the lively exchanges between the IBM, Macintosh and Amiga worlds.

In many ways, the major platforms' suitability for today's video is more or less even. IBM-type PCs now offer user interfaces that are far friendlier than DOS. The design ease of the Macintosh has made it a natural for graphics professionals, and consequently for video. Amigas are videoready in terms of their aspect ratios. Amigas have also developed a loyal following, helped along by the Video Toaster's debut. All three platforms have a broad range of video hardware solutions and software options available. Be prepared to do substantial groundwork before determining which platform will ultimately serve you best.

Format options

If your facility has already committed to a video format or formats, integrating PC-based video into the system is primarily a question of how direct the connection between the PC and its destination can be. If the bulk of your facility's signal processing is in NTSC, it is fairly easy to introduce PC-generated graphics at any point up to the transmitter. On the other hand, if most of the production work is in a component or digital format, you must



How Can A Component Switcher So Little Do So Much?

You told us you wanted a component switcher as good as our composite Prodigy.TM Built to the highest specifications. Lots of multi-level programmable effects. Compact. Affordable. And drift-free. So here it is. Prodigy C from Videotek. With features you never thought possible in such a small package at such a small price. Up-stream and down-stream keyers, 240 wipe patterns, variable border softness inside and out, and a memory that lets you program up to 100 events. Even a 24-hour, toll-free help line. It's perfect for your editing suite, newsroom or control room, whether mobile or stationary. Also available for NTSC or PAL. Call us today to find out more about Prodigy. First, we listen.

243 Shoemaker Road, Pottstown, PA 19464 (215) 327-2292 Fax: (215) 327-9295

Prodigy is a trademark of Prodigy Services Company.

Circle (30) on Reply Card

Another American-made innovation from Videotek.

determine where PC-originated material enters the production process. This will, in part, determine the hardware options.

For most broadcasters, composite NTSC and PAL still prevail for transmission. Different component (Beta, MII and so on)

"desktop video" revolution. The flourishing interest in desktop video has led some manufacturers to re-examine the technology in terms of operation and objective. The cost of memory has been reduced significantly over recent years. This allows data compression and storage. The compressed audio files are tagged to a given still-frame image using a system of file extensions. This would make it theoretically possible to store several station IDs along with jingles and tag lines on a com-

and digital (D-1, D-2) standards are widely used for production. The various "S" video formats, such as S-VHS and Hi-8, are also gaining in popularity.

> In many ways, the major platforms' suitability for today's video is more or less even.

The widest range of PC-video conversion hardware is available for NTSC/PAL and the S-video formats. This equipment ranges from circuit board level - commonly and inaccurately referred to as "gen-locks" by the computer world — to stand-alone scan converters. As you move from common, mass-market computers into systems that are newer or were designed for more technically sophisticated users, the options for PC conversion diminish to stand-alone units.

Scan conversion

The most flexible and highest-quality PC-to-video conversions use scan conversion. The technology itself is fairly straightforward. (See Figure 1.) The finest scan converters are stand-alone systems that can process nearly any computergenerated format into one of several video output formats. Also, they often offer a series of video controls resembling those of a proc-amp.

Scan conversion technology has been available for some time - well before the

creation of scan conversion systems in low-cost board-type configurations. However, when converting from a nonstandard graphics resolution, use of a highend scan converter may still be a requirement.

The gen-lock

In computer parlance, the word "genlock" seems to entail locking and keying. Usually the output of a gen-lock is a video signal with the computer text or graphics keyed over it. Thus, in the computer domain, the video signal passes through the computer on the way to its destination.

In a broadcast sense, a gen-lock is a device that produces a stable, time-able video output from a computer. This output feeds a switcher or other video equipment. The timing/phasing capability comes either from controls on the device itself, or from adjusting the reference video.

Gen-lock devices usually take the form of a graphics card with plug-in modules, or as separate cards that connect to the graphics card. The dividing line is whether the images are created at the graphics card scan rates or at the NTSC rates.

The gen-lock circuitry usually connects to the graphics card inside the computer. The gen-lock section converts reference video into H & V drive for the graphics circuitry. Alternatively, users can run the output of a free-running graphics generator into a frame buffer or time base corrector (TBC). The TBC then locks to the external reference.

Audio has not been overlooked. Some manufacturers have made products that provide digital audio sampling, editing,

puter, and to archive the images on small floppy disks.

The VGA converter

Some graphics cards have composite or S-video outputs. These can be gen-locked by running them through a frame synchronizer or TBC. However, at this level it becomes important to put more trust in a reliable waveform monitor and vectorscope than in the manufacturer's claims for a product's performance.

"Broadcast quality"

It is difficult for the computer layperson to understand what is meant by "broadcast quality." This is understandable. It is easy to claim a given product is of broadcast quality, but far less easy to prove it. As a result, the term may be overused.

The original RS-170A drawing defines amplitudes of horizontal and vertical sync, and of the picture. It also defines setup, sync widths, the full train of sync pulses. and the amplitude of burst (including the correct number of burst cycles and where they are supposed to be). A signal with these essentials is the only one that can claim true, rather than near, broadcast quality.

It is easy to claim a given product is of broadcast quality, but far less easy to prove it. As a result, the term may be overused.

Figure 1. A block diagram of a basic broadcast standard converter. The sync pulse generator (SPG) section provides a stable reference when free-running, or else synchronizes it to external reference video.

What the user considers acceptable, however, may not be quite so demanding. Below "broadcast," several degrees of quality may be usable. Some products allow users to record signals that are of home video quality. At the lowest level, there are converters that give acceptable pictures directly to that most forgiving piece of equipment — the picture monitor.

Converting a high-resolution graphics signal will always lose some of the quality. The main deterioration will be in resolution, simply because of the limitations of composite video. For example, a 640×480 graphics display has pixel widths of approximately 36ns (with a 28MHz clock), while the converted resolution in NTSC will be approximately 80ns.



for the broadcast industry



More than 60% of the products listed in Belden's new Broadcast Catalog clain't even exist just 2 years ago. Belden's new 48-page Broadcast Cable and Connector Catalog provides specifications for the industry's most complete line at cabling products, including audic multi-conductor cables microphone cables video cocxial cables, video triaxal cables, audio & video composite cables, bundled caaxial composite cables, cable assemblies and connectors.

New levels of excellence and innovation

During the past few years, Beloen has introduced more product innovations for more broadcast cabling applications than any other cable company. This commitment to innovation and technical excellence is the reason Belden remains the broadcast industry's No. 1 cabling choice, workwide. It's a position we've worked hard to earn and will fight hard to keep with new products, new options and even higher levels of excellence in the future.



For a FREE copy of Belden's new Broadcast Cable & Connector Catalog plus updates on our latest

product innovations, contact your local Belden distributor or call toll-free: 1-800-BELDEN-4



Copyright © 1991 Cooper Industries, Inc.

on sie (30) of nepry Con

Circle (34) on Reply Card

Digital audio workstations diversify



"Divide and conquer" is the motto in today's workstation world.

By Skip Pizzi, technical editor

Despite the shakeout that most industry observers expected by now, the digital audio workstation (DAW) marketplace has continued to grow. This growth has been more divergent than convergent, however, as different manufacturers have targeted distinct areas within the audio production industry to move toward. As a result, products have become more specifically oriented toward certain tasks, providing multiple advantages to the manufacturer and user. These devices have become so divergent that it may soon be inappropriate to refer to them under the single banner of "digital audio workstation." For the prospective buyer, this is mostly good news, but it makes the purchasing *choice* all the more important.

Narrowing focus

The market-breakdown categories that have appeared for the workstation marketplace so far seem to be along the lines of musician (performer/composer), large-scale music recording, video post-production, film post and radio production. Most manufacturers have focused on one of these, although a few continue to pursue a more diversified approach.

The benefit to the user in this specificity follows a corollary of the classic information theory: The less a device can do, the easier it is to operate. Conversely, the more flexible a device is, the more difficult it will be to make it perform any one of its operations. This is not to imply that these devices are limited in their abilities. In fact, flexibility is perhaps their greatest asset. But with increased flexibility often

comes decreased user-friendliness and/or slower speed of operation, and manufacturers are now working with this trade-off. By reducing flexibility to only those operations required by a specific class of user, operational friendliness and speed can be increased.

What is a workstation?

The fast, random-access nature of hard disk recording is exploited in practically all workstation designs. Non-destructive editing is accomplished simply by changing playback address commands. Audio is typically not "lost" when it is edited, rather instructions are given to simply *not read* that data. This is the founding premise of DAW operation. However, technology has come a long way from there.

The question of what constitutes a DAW is increasingly hard to answer. Not all workstations are created equal. (Although this was true in their earliest days, the spectrum of possibilities continues to widen.) The most basic devices are designed as hard disk recorders and editors, typically handling only mono or stereo audio. The next level up involves multitrack capability, which allows editing plus some type of rudimentary mixing, usually with a "virtual" console representation on screen. Further up the ladder comes extensive virtual mixing capabilities, generally with more tracks, and digital signal processing (DSP) added for wide-ranging equalization, gain reduction and reverberation effects. Finally, a "hard" mixing console is added, putting traditional faders and knobs into the user's hands, combined

with the workstation's typical QWERTY keyboard and mouse control surfaces.

Another basic distinction among DAWs is whether they use a proprietary computer platform, or are designed as peripheral hardware and software packages to run on popular desktop computers. (Some systems split the difference by operating on proprietary platforms, while using a desktop computer for control and display only.)

Fully desktop-resident systems are the least expensive. However, with this economy comes certain drawbacks. Desktop computers were designed to handle the data throughput needs of word processing, accounting and graphics applications. Even the most data-intensive of these programs does not come close to the massive data throughput required for digital audio recording and production. Although 1Mbit is a significant amount of data for text work, it's hardly more than a single second's worth of quality digital audio data. Therefore, digital audio applications are worlds apart from office automation tasks in their data requirements, both in active memory (RAM) and storage (hard disks) needs. Data bus-width demands are also quite high for audio, with the host computer's CPU type and its operating speed having further critical impact.

Earlier desktop-based workstations suffered from slow operation, but this has improved in more recent designs. However, there was (and is) no lack of flexibility or features among most of these systems, making them the most popular product area in the DAW marketplace at present. The platforms are also being adapted for

COMING FACE TO FACE WITH THE FUTURE IS A LOT MORE FAMILIAR THAN YOU MIGHT THINK!



We don't ship tape recorders to you in pieces; you won't get our new disk recorders that way either.

Our new DDR-10 digital disk recorder is a fully integrated system that comes ready to roll in and turn on. There's no assembly, no cabling, nothing more to buy. And because it looks great, clients simply love it!

If you know tape recorders, you're ready to go the minute you sit down at the DDR-10's control panel. The buttons and knobs are familiar, and they do what you expect. It's the only audio disk recorder in the world designed in this way — designed for the professional.

With up to 60 hours of the highest quality, full-bandwidth digital audio, *and* extensive editing capabilities, the DDR-10 delivers the best "power-to-price" ratio you can buy.

And its standard Macintosh® SCSI

buss (rather than a proprietary design), means you're free to take advantage of future advances in the computer industry. This way, you're not locked-in to a system which seemed "special" at first, but quickly became *ancient*.

For your convenience, CD replication directly from your DDR-10 soundfile is now available. For more information about this service, and the DDR-10, call Otari; a company famous for technical support and customer service, worldwide. (415)341-5900

O/T/A/R/I

© Otari 1991 Macintosh is a registered trademark of Apple Computer, Inc

Circle (42) on Reply Card

www.americanradiohistory.com

these needs as manufacturers respond to this application of their devices. One popular computer manufacturer recently announced its latest system, which will accommodate up to 128Mbytes of RAM. (Typical desktop computers today rarely

on another. (A digital multitrack tape recorder may also be involved.) As yet, no common file interchange standard exists for DAWs, although work toward this end is currently under way.

When - or even whether - this stan-

 just as one element is improved, or a problem peeled away, another unforeseen layer of the system becomes the new limiting factor.

Removable media is presently one such issue. In broadcast production, the advan-

have more than 8Mbytes).

Meanwhile, the traditional "heavy hitters" of the DAW industry continue their proprietary platform approach, arguing that speed and capabilities are greatly expanded when the computational system is designed and optimized from the ground up for digital audio application.

Divergence in approach

Several parts of the audio and broadcast industries have welcomed the workstation, most notably the audio-for-video and audio-for-film markets. Increased productivity and accommodation of last-minute changes seem to be primary among the advantages DAWs have brought to these communities. However, like word processors or other computer applications, each manufacturer's product achieves essentially the same operations in vastly different ways. This means operator training will be significant to any DAW's success in a facility, and that all training is specific to a single device. Because no one system has garnered predominant market share, the industry lacks true references or standards

Initially, the most striking difference between systems is their display of data on screen. This can vary from primitivelooking monochrome ASCII text on a black background, to vibrantly colorful 3-D cartoon consoles with knobs that turn and faders that move in real time. Even with the one display feature shared by most DAWs, in which visual tracks of audio scroll past a fixed cursor mark (or "now line") on the screen, the industry has not come to terms with which way the tracks should move. Some pull them leftto-right, others go right-to-left and one runs down-to-up. Although none seems inherently better, the adjustment for an operator moving between systems for this and many other varying display parameters could be significant.

Such diversity could be written off as a matter of style or competitive advantage. Furthermore, users' preferences can be considered simply a matter of what they are familiar with, or based upon the device on which they first learned (just as cut-and-splice audio editors often fanatically prefer one type of tape deck for their editing). But these differences become a major problem in the area of compatibility between products. With more DAWs populating the industry's facilities, it has become common for a project to be started on one type of workstation and finished dard protocol will be completed and supported remains an open question. Because no manufacturer wants to appear to be adopting a "lowest-common-denominator" approach for the standard, progress here has been slow. The enormous differences between systems hasn't helped either. Just how far apart the players actually are was shown during the first meetings of the current semiofficial DAW standards committee (the AES Subworking Group on Operational Requirements for Professional Disk Recording). Arguments raged simply over the differing nomenclature used by various manufacturers for the same processes. The committee took this problem on as a necessary first task, and standardized terminology has now been hammered out. This is a considerable achievement, but mere child's play compared to its next mandate. The committee's work is now aimed toward arriving at a media-independent DAW file interchange standard that is easy to implement, includes picture synchronization data and allows for manufacturerspecific "extensions" to be included.

On the plus side, this same increased diversity toward specific market sectors has brought users the benefits of applications tailored to their individual needs. For example, a workstation that offers software facilitating foreign language dialogue dubbing is of great value to the film postproduction industry, while one that implements real-time time compression is useful to the video-post world. Any of several DAWs that support MIDI would be useful for a musician or radio station, whereas a SMPTE-supporting device makes more sense for a TV facility.

Other new directions include a "miniworkstation" based on a magnetooptical recorder, with a small LCD window for display (an outboard video monitor display is optional). This unit actually makes field recordings "direct-to-workstation" a viable option. On the other end of the spectrum is a large, multi-user networked system, with stations that all share a common mass-storage sound library (for sound effects). Up to $7 \times$ real time file transfer is currently possible from the central storage to individual stations.

Flexibility and quality

As development progresses and applications expand, other DAW attributes that were once considered acceptable are now being scrutinized for possible improvement. The "onion-skin" analogy is apt here tages provided by being able to remove files from a production session and move them to another facility (or come back to the same one a few days later to continue or rework a new version) are considerable. In the past, however, the inherent removability of optical drives had been eschewed by workstation manufacturers in favor of the faster access time (and lower cost) of magnetic hard disks. Removable magnetic disks are available, but their limited capacity makes them inappropriate for most digital audio applications. Now, a growing number of DAW makers are addressing this dilemma by implementing a removable magneto-optical disk (MOD) storage system. Most implementations adhere to the current ISO standard for such disks, using erasable, double-sided 51/4-inch media with 650Mbyte capacity.

Another area of increased interest involves audio quality. Because the audio acrobatics that workstations perform have become less of a novelty, the pure sonic quality of these devices has been revisited. Is audio quality being traded for flexibility and speed? The primary object of attention here is the analog-to-digital converter. Newer systems implement 18-bit, 64×-oversampled sigma-delta converters (and the latest DSP chips) to optimize audio quality at the initial conversion stage, and maintain it throughout the system. (See the related article, "Hard Disk Recording for Broadcast Use," p. 60.) Datacompression systems are not yet found on many workstations, but they are sure to appear. These will be of concern for their affect upon audio quality as well.

Most DAW manufacturers do not intend to use data compression to squeeze more audio onto their storage media (although this would be a possibility). If economically feasible, it makes sense to keep digital audio at the highest resolution possible throughout the production process. After a project's completion, however, the compression may be applied for transmission or storage/mastering to one of several upcoming consumer distribution media that will use data compression (CD-I, DCC and MD [minidisc] formats). It might be handy to have several popular compression algorithms on-board (simple enough with resident DSP chips), just for monitoring or audition purposes. This way, a producer could hear how a completed project will sound when passed through such a system on its way to the end-user.

Additional new ground is being broken



AQ-20 3-CCD DIGITAL PROCESSING CAMERA



WV-F250 3-CCD COLOR VIDEO CAMERA



AJ-D310 HALF-INCH COMPOSITE DIGITAL CAMERA/RECORDER

THE ONLY CHOICE IS PANASONIC.

You need to choose the right recording format for the job and the right camera for the format. Only Panasonic gives you professional 1/2-inch camera/recorder systems across the principal formats.

For quality equal to today's highest standards for broadcast or analog teleproduction, choose the AQ-20. The AQ-20 docks to MII or Betacam recorders effortlessly and still gives you unequalled video quality from the only 3-CCD digital processing camera: better than 750 lines of resolution at a typical S/N of 62 dB. The 400,000 pixel CCDs are driven at 4 fsc (4x subcarrier frequency), allowing for direct connection to a digital VTR.

If your only concern greater than quality is cost — you need the WV-F250, the camera/recorder that brings all the most important professional features to the high quality, low-cost S-VHS format. Increasingly, professionals are turning to S-VHS to minimize capital expenditures. The WV-F250's 3 FIT CCD performance with 700 line resolution and 60 dB signal-to-noise ratio supports S-VHS, MII and Betacam formats, giving you the lowest cost option in a dockable camera.

The pure digital video domain of the AJ-D310—(the world's first composite digital camera/recorder)—can help you meet demands that no one has ever met before. Only Panasonic's 1/2-inch composite digital format can give you the same digital recording on your shoulder that you use in the most sophisticated digital posting suite. That's one key reason why Panasonic's Half-Inch Composite Digital is the official video recording system for the production of the 1992 Olympic Games and the choice of other leading broadcasters here and abroad.

Only Panasonic's acquisition systems let you adjust your equipment mix to fit your performance objectives. For the right system for every job — digital, analog component or S-VHS—the *only* choice is Panasonic.

Betacam is a trademark of Sony Corporation

For more details call: 1-800-524-0864

Panasonic Way, Secaucus, NJ 07094.

Hard disk recording for broadcast use

By Robert Bird

Unlike conventional recording studios and post-production facilities, AM and FM broadcasters need to initiate the replay of sound sources in a virtually ever-changing sequence. In essence, flexible radio programming relies upon this ability to accurately trigger the real time or automated playback of literally thousands of music cuts, commercials, jingles, station IDs, news cuts and PSAs, any of which might need to be replayed in a presequenced order or accessed randomly throughout the broadcast day.

This is why an increasing number of broadcasters are evaluating the potential of hard disk-based, random-access systems for local and satellite-delivered programming. The flexible programming and instant-start playback offered by disk-based systems provide many advantages for broadcast use.

Hard disk formats: fast access and editing flexibility

Although computer-controlled CD jukeboxes and DAT players are possibly more suitable for the programmed replay of longer cuts, hard disk systems offer a unique combination of sampleaccurate editing and instant access to any sound file.

Digital audio files can be stored on conventional hard drives and instantly accessed in random sequence. Each discrete element can be assigned an easyto-understand alphanumeric label, and the controlling software set up to extract information from a companion database that lists useful details, such as running time, playout dates (for time-critical material), scheduling data and other information for the on-air talent or operator.

Hard disk editing is "non-destructive" it simply involves the tagging of new stop/start points for each sound element. File data is neither permanently changed, nor re-recorded to disk. Hard disk systems allow play lists and sound files to be freely modified according to programming requirements.

Bird is product manager for Antex Electronics Corporation. Gardena. CA.

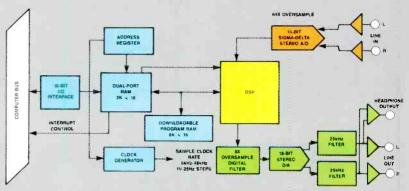


Figure 1. Block diagram of a typical desktop computer peripheral card allowing storage of high-quality digital audio on the computer's hard disk. Editing and signal processing may also be provided on board.

Analog-to-digital conversion

A typical system for digitizing mono or stereo sound sources and vectoring them to a hard disk for storage and replay is shown in Figure 1. Circuits such as these can be placed on boards that are plug-in compatible with popular desktop computer systems. Control of all record and replay functions is then possible via the host computer's standard commands, which are available in a variety of familiar programming languages.

In many such systems, the analog signal can be digitized at user-selectable sampling frequency and resolution, then stored to and replayed from hard disk. For broadcast use, the sampling rate is usually set to 32kHz or 44.1kHz (the latter offers direct digital I/O from CD and DAT players). Lower sampling rates are reserved for news or voice-only applications. To ensure an adequate dynamic range, 16-bit resolution is standard.

Newer generation A-to-D converters incorporate 1-bit sigma-delta techniques, typically providing 64× oversampling, which ensure true 16-bit resolution and enhanced converter linearity through the passband, especially for low-level signals. Meanwhile, 18-bit DACs with 8× oversampling or higher are being used

for improved precision in recovering data from hard disk.

Data-compression coders that allow two, four or even eight times as much information to be stored to hard disk without significant audible degradation are also being explored.

Regarding storage capacity on hard disk systems, maximum record time can be calculated from the following formula:

$$R = \underbrace{133.333 \times M \times D}_{\text{(F} \times B \times C)}$$

Where:

R = record time (min)

M = hard disk capacity (Mbytes)

D = data-compression factor, if any (comp. ratio = D:1)

F = sampling frequency (kHz)

B = resolution (bits)

C = number of audio channels

For example, a 320Mbyte hard disk will hold approximately 30.23 minutes of stereo, 16-bit, non-compressed (D=1) digital audio sampled at 44.1kHz; a 4:1 compression system would increase that disk's capacity to a little more than two hours of stereo audio.

by some of the larger and longer-standing DAW manufacturers. These companies now have a considerable client base in the market, and a few are moving to an openarchitecture scheme. Although this approach used to be considered a bit risky in such a competitively saturated marketplace, it may now be an advantage because it will allow third-party software developers to enhance the flexibility (and perhaps the popularity) of a particular DAW, at no cost to the workstation manufacturer. Wide availability of third-party

software also helps convince the industry that a particular platform is gaining market share.

Other recent trends in workstation design show an increase in the number of output channels, a wider support of digital audio interface standards and control protocols, more real time and synchronizer-locked (or otherwise automatable) DSP functions, and faster backup times. (At present, 4× real time backup is considered fast, with 8× under development. Backup media used by various manufacturers include DAT [data and audio formats], 8mm videocassettes and computertype backup cassettes.)

Right for radio?

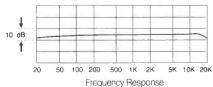
The acceptance of workstations into the film, TV and music post-production industries is testimony to their usefulness there. However, with one significant exception, DAW manufacturers have not specifically targeted the radio production marketplace. Not surprisingly, workstations' penetration into radio has been small. Yet,

MICROPHONES SHOULD BE HEARD



Any company worth their salt could make a microphone as small as the new ELM series from Telex, but, let's face it. As important as a microphone's size can be, audio quality is what really counts.

This small (.2" D.x.3"L.) omnidirectional, electret microphone has a very smooth 20Hz to 20KHz frequency response.



Other ELM specifications are equally impressive. Maximum sound pressure level is rated at 142 dB with a sensitivity of -65 dB and a dynamic range greater than 110 dB.

The ELM series is a full line of omnidirectional and unidirectional models with a variety of connector options including TA4F, LEMO and stripped and tinned leads. The mic has a black nonglare matte finish with an ample four foot cable and a variety of lapel pin options. The series includes a new inline belt pack power supply providing balanced output and mic bias voltage

from either 9 V battery or external phantom power.

Whether for a wired or wireless application, this microphone will unobtrusively provide the highest quality sound possible from a lapel microphone. The ELM is not just the smallest-it's technically the best.

For full details on this new mic call or write to: Telex Communications, Inc. 9600 Aldrich Av. So., Minneapolis, MN 55420 (612) 887-5550.

© 1991 Telex Communications, Inc.

Circle (43) on Reply Card



this is more of a "compared to what" issue than a marketing problem. Workstations are a big step forward when placed into an existing multitrack environment, especially one where synchronization to visual material is involved. When viewed

from an asynchronous, multimachine, multisource production perspective such as that used in most radio production facilities - a workstation's advantages are less obvious.

In a traditionally non-multitrack environment, a workstation's speed is at least partially erased by the need for real time uploading and downloading of all material before editing or production can commence. (In a post-production environment employing multitrack tape, this process is already part of standard operation, so a workstation's essentially equivalent requirement is not seen as a disadvantage.)

Use of a workstation in a previously non-multitrack operation can actually cause simple projects to take longer to complete. However, at many stations, a small (4- or 8-track) multitrack recorder is often used for spot production, so a small capacity, fast-operating workstation would fit in nicely in terms of operations and budget. At other stations, however, where

A buyer's guide to DAWs

By Skip Pizzi, technical editor

Before first-time workstation buyers can arrive at the answers they want, they need to know what questions to ask. Here are a few questions for yourself and your staff (with some sample answers to get you going):

- · Why do we want a workstation? (To increase productivity, to expand capability, to keep a competitive edge.)
- What kind of projects will we use a workstation for? (Radio spots, TV spots, long-form audio, long-form video, film projects.)
- Who will operate it? (Only one or two key people, a staff of dedicated editor/technicians, DJ/board-ops.)
- Who will train those operators? (A key staff person, a manufacturer's representative, a dealer representative, a consulting third party.)
- What other equipment will be used with the workstation? (Analog tape decks, CD players, DAT decks, multitrack decks, outboard mixer(s), SMPTE-locked ATRs, VTRs, video edit controller, house sync, VITC, film dubbers, outboard processing gear, MIDI-equipped hardware, samplers, other workstations or


hard disk recorders, other computers or automation controllers.)

Comparison shopping

Once these questions are fully answered, you will know something about the parameters of what you're looking for. Take that information and go shopping, asking the appropriate questions from the following list (and others that you might add - this is certainly not an exhaustive list). Even though one of the prime advantages of a workstation is its expandability, take note of any answers to your current needs that are qualified with, "That upgrade will be available soon." As you proceed, be sure to obtain clear answers on what's included in the base price, and what each option costs.

Regarding hardware:

- · How many "tracks" does the standard unit come with? How many more are optionally available?
- Does the system use another manufacturer's computer platform, or is it a self-contained, proprietary device?
- · If another manufacturer's computer is used, what functions does the system



TATTOO™ VIDEO IDENTIFIER

Low cost insertion of ID or any message up to 20 characters. · White or black characters

 With Box background or without
 Power off relay bypass Variable size . MTSC or PAI

Great for source identification, "specifing", senalizing work tapes, preventing plracy, etc. Meeps your CG available for more important tasks \$849

For more information call or write


Queue Systems (818) 895-8510

Circle (46) on Reply Card



Circle (45) on Reply Card

Want more information on advertised products? Use the Reader Service Card.



Affordable Effects From FOR.A

MF-3000...special effects as easy as 1, 2, 3D.

MULTIFLEX gives you a complete array of clean, fluid 3D effects, including Z-axis spin, rotation and perspective, curve and twist, and more...and of course every popular 2D effect you can imagine.

A case of beauty in simplicity.

Programming Multiflex is a snap. The green and yellow panel-switch illuminations indicate *active* or *standby* for the next operation—a quick prompt to the next step. And its touch key operation plus a 3-axis joystick assure smooth performance with minimal button pushing.

Flexibility enhances creativity.

Select three independent inputs - background video, foreground video A and foreground video B- for Y/C 358

or composite sources. Program "coin flip" effects to show the same input on both sides. Choose to program effects sequences by setting up key frames or as continuous effects routines stored in non-volatile memory for instant recall.

Versatile performance from the TBC Masters .

Multiflex's built in Time Base Corrector ensures full bandwidth for composite video inputs and Y/C sources. Its full frame memory automatically phases sources to your system timing (even for non-synchronous VTRs), *and* provides freeze frame and field displays.

High performance, easy operation, affordable pricing from \$14,500, three year warranty—You can't make a wrong move with MULTIFLEX.



FOR.A Corporation of America 313 Speen Street Natick, MA 01760

Boston: (508) 650-3902 • Chicago: (708) 964-1616 • Houston: (713) 894-2668 • Los Angeles: (714) 894-3311 Circle (47) on Reply Card

a multitrack tradition is not already in place, acceptance of the workstation is likely to be slow.

Another more practical obstacle to the entrance of workstations into the radio production studio is the uniquely frag-

mented nature of work in that environment. Unlike other production situations, a radio station's production studio may see parts of several different projects (each with a different combo operator) in rapid succession. For example, a typical morning might include voice tracks cut for a production that will take place next week; mixing of a few spots, using elements recorded last week; some production music dubbing for a spot to be produced tomorrow; editing and processing of a news actuality to be inserted into a spot later in the day; and preproduction for a long-form weekend show that will be mixed three days later. Uploading of materials into the workstation takes a lot of time, and the system's hard disk storage capacity may not be enough to hold all in-progress projects' materials between sessions.

Removable media helps with this problem, because each project's producer can carry materials in and out of the studio on disk. Hard disk capacity on the DAW use it for? (Audio operations and storage, operations only, control and display only.)

- How many analog audio inputs and outputs are fitted?
- How many audio channels can be recorded simultaneously?
- How many channel outputs are available simultaneously?
- What DIO formats are supported? (AES/EBU, S/PDIF, SDIF-2, PD, MADI, Yamaha.)
- How many channels of DIO are simultaneously available?
- What are the primary storage media used by the system? (RAM, hard disk, MOD.)
- · Are the media fixed or removable?
- What are the backup media used by the system?
- At what speed is data written to backup media?
- What are the standard and maximum recording times available?
- What sampling rates are supported?
 (48, 44.1, 44.056, 32kHz.)
- Is sampling rate or digital format conversion offered?
- What control interface standards are supported? (ES-bus, MIDI, Sony/Ampex "9-pin," RS-232, RS-422.)
- What auxiliary data bus ports are provided? (SCSI, Ethernet.)
- What synchronization standards are

supported? (SMPTE/EBU, VITC, MIDI-TC.)

Regarding operations:

- How many files can be played back simultaneously?
- · Can sound files be mixed internally?
- How many channels/files can be mixed at one time?
- Can sound files be modified? (EQ, dynamics, delay/reverb and so on.)
- Is time compression available?
- What control surfaces are used by the system? (QWERTY keyboard, mouse, dedicated buttons, soft keys, touchscreen, jog wheel, "hard" mixing console.)
- Is networking of multiple stations possible?
- Is third-party software available? If so, from whom, and what is offered?

Regarding reliability:

- How many systems are currently in operation?
- How will service and support be provided?
- How many times has software been updated? When is the next version release anticipated?
- Can we have a list of references?

During demonstration:

· How intuitive, flexible and user-

NEW!

\$210

Knock Out NOISE

AZ-USA delivers the Knock Out punch to noise. AZ-USA, the sound control experts offer...

FASTER delivery, FRIENDLIER service, BETTER performance, IMPROVED designs.

We are the sound control champions. Let us help you fight your sound control problems.

SATISFACTION GUARANTEED

Call AZ-USA Toll Free for a FREE brochure.

1-800-842-9790

VItimate Sound Absorption

NOW BUY FACTORY DIRECT

Circle (48) on Reply Card

1401 W. 76th St. Minneapolis, MN 55423 none: 612 861-2290

Phone: 612 861-2290 Fax: 612 861-2103

STOP GROUND-LOOP HUM!

VIDEO HUM STOP COIL...HSC 2

Will ELIMINATE HUM and other INTERFERENCE in Video Lines caused by differences in Ground Potential.

- · Rack Mountable.
- FLAT-DC to 6.5 MHz.
- No low-Freq or Hi-Freq. Roll-off.
- No Differential Phase Distortion.
- No Differential Gain Distortion.
- · No Envelope Delay.
- Passive Device Failure Free-Low Price.
- Small Compact Package 4" x 4" x 2-1/4"

ELIMINATES HUM AND INTERFERENCE:

IN STUDIO

- Between Buildings
- · On long runs in Buildings
- Between Studio and Transmitter
- . On Incoming Circuits
- On Outgoing Circuits

IN FIELD

- Betw. Remote Truck and Telco
- Betw. Remote Truck and Microwave
- For Intertruck Hookup
- For VTR Units
- For Monitoring Lines



Available on 10 day free trial AUDIO-VIDEO ENGINEERING COMPANY 65 Nancy Blvd., Merrick, N.Y. 11566 Tel. (516) 546-4239

Circle (49) on Reply Card

Family tree.



1720 Vectorscope

The world's most popular line of high-performance signal monitors starts here: the 1720 delivers advanced features and easy operation with an unbeatable price-to-performance ratio.



NEW 1725 Dual Standard Vectorscope

Now dual-standard monitoring capabilities are yours in a new, low-cost vectorscope that selects for either NTSC or PAL standard input *automatically*.





The new 1730 D gives you direct serial and parallel composite digital inputs plus standard analog inputs — operable either independently or simultaneously.



1730 HD High Definition Waveform Monitor

A multi-standard, wide bandwidth waveform monitor

featuring selectable operating formats, six input channels and full line select for HDTV production and transmission systems.

1730 Waveform Monitor

The 1720 finds the perfect partner in this versatile, value-packed NTSC waveform monitor with similarly unmatched economy. They're ideal for side-by-side mounting.

1735 Dual Standard Waveform Monitor

The 1725's

cost-effective counterpart — a new, dual-standard waveform monitor that can control matched front-panel functions on the 1725 when the two are operated in tandem.



NEW 1720 SCH Vectorscope with SCH Phase

This new, low-cost solution for subcarrier to horizontal phase monitoring offers polar display of relative and absolute SCH phase. Plus popular 1720 Series family features.

Get the full story from your Tek representative.



friendly are the editing, mixing and sound-modifying functions?

- How appropriate is the system's design and complement of features for our needs?
- · How easy will the system be for our operators to learn?
- · How useful is the display, and how easy is it on the eve?
- · How are audio levels displayed?
- · How does the system perform and sound when "scrubbing" an audio track?
- · How does the system perform in synchronization with other devices?
- · How many keystrokes are required for our most common requirements?
- · How fast does the system carry out operations?
- · How easy is it to inadvertently lose data?
- · How fast does the system boot up?

Narrowing the choices

Assuming you've gotten a handle on the whole field of players, the first cut should be relatively easy, based on matching the answers to the two sets of previous questions. Nevertheless, expect to find several that seem to roughly fit your bill. Those are the units to evaluate thoroughly at your facility, with your typical materials, on some common (and a few uncommon) projects.

No two systems are alike, and the compromises will be hair-raising. It's likely you'll love one aspect of Product A, but hate something else, while having the exact opposite reaction to those same functions on Product B. When you face seemingly zero-sum on the strength/ weakness scale, small details, such as cost, can provide an ameliorating affect to the dilemma. Of course, a system that's way out of your price range should be ruled out early on, but once a realistic competition has been joined, price can act as a tie-breaker.

Finally, don't be "paralyzed by progress." Tomorrow's systems will probably be better and do more for less than today's systems. That comes with the territory, and using that as an excuse to wait will only put your facility further behind the curve. Consider what the appropriate hardware will cost compared to what you currently have, and how it will affect your cost of operations today. If the numbers seem advantageous, talk to other current users and see whether your projections are borne out in their experience.

Remember, too, that future improvements are offered for practically all computer-based hardware, especially when open architecture is involved. With all of this in hand, you can confidently decide on whether a workstation will move you toward the improved and more cost-effective output you desire.

References

For further Information about specific workstations and manufacturers

Jacobson, Linda. "Re:Sources." R-E-P, March

Joseph, Mike and Schwartz, Rick. "Reality Check." R-E-P, March 1991.

need not be excessively large, and upload/download operations can even take place off-line at a dubbing station outside of the control room, saving studio time.

Another solution to the upload/download dilemma has been implemented by one national daily news source. In this facility, incoming feeds (from satellite or telco line) are recorded directly to a workstation's disk as they are received. Editing and production of this material can begin at the workstation immediately after the feed is completed, and pieces are often aired live to the network directly from the

workstation. (Field-acquired material recorded on portable cassette or DAT must still be uploaded to the workstation in real time, however.)

A final difference for radio stations is the nearly universal use of combo operation

Continued on page 72









The ingenious H185 "plug-on" transmitter converts any hand-held, shotgun, lavalier or boundary layer microphone with an XLR connector to wireless operation. Constructed of durable machined aluminum, the H185 is built to thrive in the tough world of broaccast. Shock-mounted crystals minimize breakage caused by dropping or careless handling. A self-adjusting battery compartment accepts any alkaline battery. A precision, spring-loaded microphone coupler assures a secure, noise-free fit with any XLR jack. Build-in LEDs provide accurate audio level monitoring and battery status information.




For television ENG . . .

The compact CR185 receiver was designed for "on-camera" use, and is the perfect match for the H185 for ENG and EFP work. Narrow band filtering, high sensitivity and high intermod rejection make the CR185 receiver the best in its class. Audio output is balanced via a rear panel XLR jack. The CR185 operates from an alkaline 9 Volt battery or external 12V DC with either polarity. This is the receiver that will keep working when the others fail.

For radio station remotes . . .

Two standard sized receivers are available for use with the H185 in the studio or in remote locations. The R185 receiver combines a "bullet proof" front-end with narrow band crystal filtering and ultra-stable oscillators for unmatched sensitivity, selectivity and stability. The DR185 is a dual receiver diversity design utilizing two R185 receivers in a maximal ratio combining configuration for the most effective reduction of drop-outs available. These receivers operate from 110V AC or 12V DC and will perform reliably in the most difficult RF environments.



Lectrosonics wireless systems are presently in use at hundreds of television stations across the US and have become the standard choice of motion picture sound mixers everywhere.

Call for more information! 800-821-1121



(505)892-4501 FAX(505)892-6243

Made in the USA

Applied technology

D-3: The 1/2-inch digital format

By Phil Livingston

 ${f T}$ he $^1/_2$ -inch digital composite format, now designated D-3 by SMPTE, provides high-quality digital video and digital audio recording for use in all applications, from production and field shooting to the

The D-3 format offers several electronic, mechanical and technological advantages. Technical advancements, developed by NHK (the Japan Broadcasting Corporation), include an advanced 8-14 modulation coding system; an enhanced errorcorrection system; a robust digital audio system; rotary erase heads to create edit point guardbands; and a highly stable, lowtension, low-friction, low-writing speed transport.

Digital techniques


The composite digital video signal is sampled at 4fsc (14.3MHz), "over quantized" at nine bits and processed in eight bits. This makes the VTR plug and signal compatible with D-2 and other 4fsc production devices without translation or ancillary equipment. Dual channels are azimuth recorded by head pairs at the rate of six helical tracks per field. The AES/EBU PCM audio signal is sampled at 48kHz for each of the four independently editable audio channels, quantized at 20 bits and recorded at both ends of the helical track, writing two sectors at either edge of the tape. Furthermore, there are three longitudinal tracks for cue, control and time code. (See Figure 1.)

Before recording, the original signal must be digitized. This helps prevent the multigenerational degradation of some analog formats. However, once in the digital domain, operations that are not feasible in the analog world can be performed. For example, data shuffling, which distributes the minute picture elements pseudorandomly across the tape, and exact mathematical error correction, using Reed-Solomon coding, simply cannot be done in the analog domain.

Meet me at 8-14

In digital recording, several channel cod-

Livingston is assistant general manager, Panasonic Communications & Systems, Secaucus, NJ.



ing schemes (transformation methods) have been tried for digital video recording over the years. In the absence of the traditional FM carrier, the bitstream of digits representing the video and audio information must be manipulated so that it can be successfully written to and recovered from the tape.

D-3's 8-14 code modulation system is a significant development. It translates the 8-bit number into a selected equivalent 14bit number. The 14-bit words have been carefully selected so that 8-14 modulation coding is DC free. The required spectrum is 28MHz, compared to 32MHz for D-2.

In digital video, the original signal is not preserved. Instead, it is sampled at points and converted to a series of digital values - the 8-bit digital "words." The series of 8-bit words are processed, transformed to a series of 14-bit words, serialized and recorded. At playback, when the 14-bit number or word is recovered from the tape, it is immediately converted to the original 8-bit value. Both of these conversions are done with look-up tables and are nonarithmetic. This prevents error propagation.

The look-up table quickly supplies the equivalent value from a group restricted to only 3% of all the possible 14-bit numbers (more than 16,000). By not allowing any word with fewer than two identical digits in any string, nor allowing any string longer than seven identical digits, approximately 550 numbers are carefully selected to ensure that the high- and lowfrequency requirements of recording are satisfied. (See Figure 2.)

The effect of mistracking on playback signal recovery is one factor that concerns designers. The 8-14 algorithm bit error rate for a given mistracking error (in equal pitch tracks) is slightly better than Miller Squared Coding (used for D-2), and much better than serialized or randomized nonreturn to zero. (S-NRZ is used for D-1.) Compared to Miller Squared, the 8-14 coding scheme allows 14% greater recording

Two factors contribute to this improvement. First, in D-3 (as in D-2), there are three helical track pairs across the tape for each NTSC video field (four for PAL). The same heads read or write audio and video. Unlike the one-third field sectors of D- 2, the video and audio data is distributed across the entire six tracks. Second, as in D-2, Reed-Solomon error-correction codes are generated at two points in the digital signal processing, forming an outer and inner error-correction code. However, unlike D-2, both of these are 8-byte product codes. This increases the correction capa-

D-3's error-correction system is effective for random errors to burst errors of almost 7,000 bytes in length. This makes the format robust and resilient to degradation, even under non-ideal conditions.


D-3 features guardbandless azimuth recording, except during editing. Unlike the D-1 and D-2 formats, 1/2-inch digital has a flying erase head. It erases previously recorded material and is closely followed by the record head, which writes the new material. In contrast, D-2 format editing simply records on top of the previously recorded material. Because the track is being recorded over by a track of the same azimuth, it may not be fully erased and, to some extent, may still remain intact. This is the so-called same azimuth incomplete erase problem.

The D-3 rotary erase head also creates a "guardband" between old and new material at the in and out points for clean edits. These guardbands help alleviate the potential for increased bit error rates (caused by mistracking) at those in and out points.

Because the ¹/₂-inch digital VTR's tape transport has only one stationary post and small friction angles, increases in load because of tape-post friction - are kept to a minimum. It does not require air or ultrasonic guides. This allows D-3 to have approximately one-fourth the tape tension of D-2 (30g vs. 130g).

Paying careful attention to the aerodynamics of the head interface permits this low tape tension to provide sufficient head-to-tape contact. The reduced tape tension should result in longer video head and tape life, because there is less head and tape abrasion. It also increases interchangeability. Tape tension affects interchange because greater tension causes more deformation of the tape by the moving head. That greater deformation is more difficult to replicate exactly at playback.

Will you BEE there?



Inter BEE '91

27th International Broadcast Equipment Exhibition

November 19~21, 1991 Nippon Convention Center, Makuhari

As the extent of product exposure becomes more obvious, many engineers, manufacturers and the like, who recognise the benefits of exchanging information, participate in Asia's largest annual International Broadcast Equipment Exhibition (Inter BEE).

Inter BEE '90, attracted more than 26,000 visitors from nearly 50 nations worldwide a clear indication of the interest provoked by today's hi-tech advances. Almost 350 companies took advantage of the exposure, exhibiting their latest technologies in over 1,700 booths.

To be held from 19 to 21 November, at Japan's spacious multi-function facility
-Nippon Convention Center (Makuhari Messe)-this year's Show, will, not only provide
an impressive forum, with easy access from Narita International Airport, as well as Tokyo,
but promises to attract noted national and international exhibitors to make it the best ever.

Can you afford not to BEE at the forefront of today's competitive technological innovations?



Japan Electronics Show Association

Tokyo Chamber of Commerce and Industry Bldg., 3-2-2, Marunouchi, Chiyoda-ku, Tokyo 100, Japan

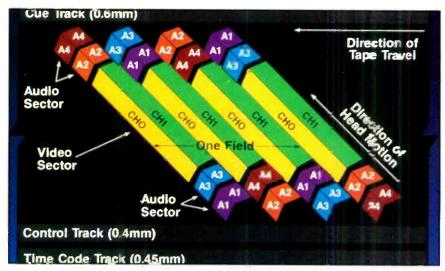


Figure 1. The location of various tape tracks on D-3's 1/2-inch tape.

Why 1/2-inch?

The popular component analog MII and Betacam formats have made users aware of the convenience and economy of 1/2inch cassettes. The implications of smaller tape include lower tape costs, lower reel and servo power consumption, and more portable equipment.

Lower writing speed means a smaller head drum cylinder diameter (D-3's 76mm vs. D-2's 96mm). It also results in extended life for both tapes and the new superstructured nitride film head (because wear is related to writing speed), and lower power consumption.

One of the primary goals of the 1/2inch digital format was to increase packing density so that cassette size could be reduced. The smaller cylinder makes possible a 1-piece camera/recorder and a truly portable VTR. For use and storage, 1/2inch digital tape costs are reduced when compared to the other digital formats. The 1/2-inch format offers 2.36 times the packing density of D-2 and five times the packing density of D-1.

CD-quality sound

For audio, D-3 offers superb CD- (compact disc) quality digital audio. Each of the four independently editable PCM audio channels are recorded with 20-bit accuracy, extending the dynamic range of the digital audio to more than 100dB.

Because of human aural acuity, audio signals have greater susceptibility to perception of degradation than video signals. Digital audio requires an extremely robust recording scheme. D-3 1/2-inch improves digital audio recording by:

- increasing the error-reduction correction power of the outer code by making the check product eight bytes long, equal to the audio databytes (D-2 has only 4-byte outer error correction).
- improving burst error correction by increasing the dimension of the inner Reed-Solomon product code to cover one field.
- distributing the adjacent audio sectors to be recorded by head pairs in the direction of the track pitch. Samples of the same audio channels are located in adjacent audio sectors.
- · using sector shuffling to distribute audio channel sectors to the opposite edges





INTRODUCING THE SHURE FP410: THE "HANDS OFF" MIXER THAT DELIVERS PERFECT SOUND AUTOMATICALLY.

The new Shure FP410 is not just another pretty face. It's a whole new concept in portable mixing; one that forever solves the nagging problems of multiple open microphones. By automatically keeping unused microphones turned down, the FP410 dramatically improves your audio quality.

Set It And

The secret: Shure IntelliMix — the patented operational concept behind the revolutionary FP410. It thoroughly shatters existing standards for portable mixer performance and ease of operation.

lust set your levels and flip the switch to "Automatic". Shure IntelliMix does the rest.

☐ Its Noise Adaptive Threshold activates microphones for speech but not for constant room noise, such as air conditioning.

of the tape, which is a more effective compensation for longitudinal tape dropouts.

The edit-point guardband recording method also reduces interference factors originating from single audio channel editing. Audio edits can be cuts, "V" fade or cross fade. The fade duration is selectable from 5ms to 100ms. This attenuates audio edit disturbances to the point that you can edit in mid-word if desired.

Other improvements

Other major developments offered by 1/2-inch digital:

- For post-production, D-3's independent play heads on AT piezo-elements allow rapid single machine layering of video effects by using the pre-read or read-beforewrite self-edit function.
- Use of a 2-line vertical shift and 2-sample horizontal shift during recording provides stable, viewable color pictures in shuttle at up to 100X playback. D-2 uses a 4-line vertical shift recording method, which results in vertical bounce that can degrade shuttle playback.
- · Simplified operation and service by a menu-driven system for feature selection, maintenance and diagnostics are possible. Vital machine status and functions can be quickly and easily accessed through the front panel.
- · Audio-in-jog feature allows editors to se-


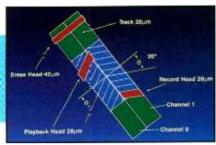


Figure 2. The D-3 8-14 coding algorithm works by assigning each 8-bit word of the record signal to one of a selected group of 14-bit words. The 14-bit words are chosen to facilitate error correction and minimize DC on recordings.

Figure 3. D-3 uses a 2-channel azimuth recording system and a 20° track pitch.



lect edit points using audio cues - just as they do now with analog VTRs.

• Program compression allows up to 15% variation longer or shorter than real time for programs and post-production, selectable in 0.1% increments.

The 1/2-inch D-3 format allows the TV community to apply digital video recording beneficially and economically. Engineers looking at such parameters as signal-to-noise ratio, differential phase and differential gain will find that the performance of D-3 compares favorably with D-2. It offers a low purchase price and operating cost, smaller physical size and a more robust interchange - despite the smaller size — than other digital formats.

Editor's note: See "Applied Technology: The D-1 and D-2 Formats," by Carl Bentz and Rick Lehtinen, Broadcast Engineering. August 1991, p. 76, for a thorough review of the D-1 and D-2 formats.



FP410 Mixer shown actual size.

☐ Its MaxBus limits the number of activated microphones to one per talker.

☐ And its Last Mic Lock-On keeps the most recently activated microphone open until a newly activated microphone takes its place.

With Shure IntelliMix, you'll get a "seamless" mix that's as close to perfect as you'll find. Providing the cleanest, clearest sound you've ever heard from a portable mixer. And freeing you from the tedious

task of turning microphones on and off.

For a closer look at the world's first portable automatic mixer, call for more information including the article "Why Use An Automatic Mixer?".

We think you'll agree: The Shure FP410 is automatically a classic.

Call 1-800-25-SHURE. The Sound Of The Professionals...Worldwide.

Continued from page 66

in the production suite. Unlike the dedicated technician/engineer operator used in the music and teleproduction fields, a radio station's production studio will have operators of widely divergent skill levels. When a workstation is installed, transition and operator training may be a problem, with learning-curve and "technophobic" issues likely to arise. Often, the workstation becomes the province of only one or two enthusiasts, with the remainder of the staff preferring traditional methods. The more complex or cumbersome the system, the more prevalent this problem will be.

This is not to say that a radio station cannot benefit from the use of a DAW. Rather, the specific product choice and the process of its implementation and transition should be thoroughly explored. Consider also the merging of technologies some of the more sophisticated computerbased program automation systems equipped with hard disk recording include editing capabilities similar to those of lowend workstations. Perhaps this is the direction from which a radio station may best enter the digital audio production world.

Some advice

Because a typical workstation will replace a multitrack recorder, console, mastering deck and more, it has never

been easier to make a major purchasing error with a single stroke of the pen. Out of the score or so of serious DAW manufacturers, identify those whose products are the most applicable to your work. Then, study them each in detail. A little tire-kicking will not suffice; arrange for detailed demonstrations and extended trials at your facility. Only after this will you be equipped to make the proper choice, and cruise comfortably into the new world of

multitrack audio production.

References

Elswick, E. William. "Standardization of Digital Audio File Interchange - A Progress Report." Proceedings of the AES 9th International Conference, Detroit, Feb. 1991

Schwartz, Rick. "Taking it Tapeless." R.E.P, March 1991.

Jacobson, Linda and Hurtig, Brent. "Tapeless Technology." R.E.P. March 1991

Acknowledgments: Thanks to Dar Maxwell of Monitoradio, Boston and the Society of Professional Audio Recording Services (SPARS), for their contributions to this article.

Broadcast Engineering defines a digital audio workstation as any currently available device that records and stores digital audio, provides extensive editing capabilities, and performs one or more of the following functions:


- · Emulate a multitrack recorder.
- · Modify audio using digital signal processing.
- Provide audio mixing capability.

The following companies provide equipment meeting the above criteria:

	Reader service
Company	number
AKAI Profes-	
sional/IMC	322
AKG Acoustics	323
AMS Industries/Neve	324
Digidesign	325

Digital Audio Research	326
Doremi Labs	327
Fairlight ESP	328
Hybrid Arts	329
Lexicon	330
Micro Technology	
Unlimited	331
New England Digital	332
Otari	333
Roland	334
Solid State Logic	335
Sonic Solutions	336
Studer Editech	337
Symetrix	338
Turtle Beach	339
Waveframe	340

Additional information on digital workstations is available from these manufacturers. Circle the desired reader service number on the BE action card on p. 89 of this issue. [=\(\(\frac{1}{2}\)\)]



FOR SUB LEASE

NETWORK OPERATIONS FACILITY

21,000 sq. ft. network operations facility, Laguna Niquel, 65 miles south of L.A.

Simultaneous multiple operations: 2 satellite uplinks. network operations, prod. post-prod./editing.

Renovated top to bottom.

100 kw generator backs air and studio operations.

> Good arterial access. hotels, restaurants.

Contact: Greg Long, Univision 816-274-4240.

Circle (54) on Reply Card



Take a close look at the new Leitch Up/Down Timer.

Now more wizardry from Leitch. What you're looking at is a remarkable, compact time code calculator/stopwatch. With dual channels. For instance, while one channel is being used for counting up or down, the other can handle calculations. The keypad is fast and simple to use. And the Up/Down Timer gives you twenty programmable "softkeys".

For more information, just call these numbers. We can show you all the ins and outs of the Leitch UDT-5700 Up/ Down Timer. When it comes to production timing, this is the Time Machine.

1-800-231-9673 U.S.A. 1-800-387-0233 Canada

LEITCH

Leitch Video of America Inc., 825K Greenbrier Circle, Chesapeake, VA 23320 Tel: (804) 424-7920 Fax: (804) 424-0639
Leitch Video International Inc., 220 Duncan Mill Rd., Suite 301, Don Mills, Ont., Canada M3B 3J5 Tel: (416) 445-9640 Fax: (416) 445-0595
Leitch Europe Limited, 35 Maiden Lane Centre, Lower Earley, Reading, Berks, U.K. RG3 3HD Tel: (0734) 352377 Fax: (0734) 352431

Circle (55) on Reply Card



Continued from page 36

ming via MTS. This type of TV sound defines the current state of consumer audio-for-video art and sets the stage for improvements by the next-generation system.

Discrete multichannel systems

The compromises associated with matrixed surround systems have been tolerated only because they allow multiple audio channels to work in an existing 2-channel format. When designing a new TV transmission format from scratch, discrete multichannel audio is preferred, because it provides the capacity for surround sound without the need for matrixing.

Various proposals within the advanced TV audio industry have called for four, five, six and eight channels of main program audio, with one or two second audio program (SAP) channels, all discretely carried on the ATV standard transmission signal. (A mono SAP channel is available in today's BTSC format, used for second-language and visually impaired audio tracks. However, it is not widely implemented as yet in the United States.) Regarding physical layout, most discussions place three speakers across the front (L, C, R), and call for two separate surround channels (L, R). The most extreme example to date puts four speakers across the front and four across the back. Some of these proposals distinguish between "home" and "theater" systems, with the latter arrangements intended for electronic cinema applications. The inclusion of additional subchannels for teletext and other ancillary services has also been discussed.

Multichannel systems should be capable of "folding down" compatibly to smaller system (2-speaker stereo and mono) reproduction. However, some proposals even call for an adaptive reaction in the home system to the "layout" of channels used by a particular program. Such a "smart" decoder using softconfigurable channel arrangement precludes the obsoleting of receiver hardware if a new surround format comes into vogue.

Data compression

In such an environment, it's not surprising that exact audio configurations in some of the six current U.S. ATV transmission proposals (now undergoing testing at the Advanced Television Test Center) are still being tweaked. Beyond the issues of surround formats, this hedging results from the recent and rapidly paced development in digital audio compression technology. (All proponents' audio formats now call for some kind of digital audio service, even if the video is analog.) At least one system has proposed a number of alternate schemes for audio, delaying a final decision until later. Others are making hurried final adjustments as this is written. See Table 1

for how things stood for audio among the U.S. ATV proponents at press time.

Regarding data compression, multichannel systems offer another synergy that is being explored for cinematic and ATV applications. The multiple channels to be used for main audio program will typically carry a significant amount of common information, and will rarely carry completely distinct audio in any one channel for any great length of time. The latest datacompression algorithms analyze this commonality and use it to further reduce the data rate required. (For more on data compression, see "Digital Radio Update," July 1991, and "Remotes Revisited," January 1991.) Major developments in audio data compression have taken place while ATV delivery formats have been in the pipeline, so the proponents' recent scrambling to incorporate them is understandable.

ATV audio format testing

The ATTC began testing the six formats proposed for U.S. ATV transmission last month. In the area of audio, its tests are examining SNR, dynamic range, distortion, frequency response, headroom vs. frequency, RF bandwidth (in systems using separate audio carrier[s]) and audio/video delay. For the one remaining system with downward compatibility to NTSC (ACTV), degradation to BTSC audio and VBI data will also be examined. Furthermore, subjective listening tests will be conducted for all systems under ATTC supervision at the Westinghouse Science and Technology Center in Pittsburgh. All tests are scheduled to be completed by mid-1992.

Meanwhile, separate sets of current and upcoming tests will attempt to identify standard audio data-compression algorithms, conducted by each of the following: the International Standards Organization (ISO), the Consultative Committee on International Telephony and Telegraphy (CCITT) and the International Radio Consultative Committee (CCIR). A resulting standard compression methodology might be implemented in the eventual U.S. ATV transmission sys-

References

Keller, Thomas B. "Proposal for Advanced HDTV Audio." 1991 HDTV World Conference 1991 HDTV World Conference Proceedings.

Meares, D.J. "High-Definition Sound for High-Definition Television." Proceedings of the AES 9th International Conference.

Theile, Günther. "HDTV Sound Systems: How Many Channels?" Proceedings of the AES 9th International Conference.

1:((-::1)))]

PANASONIC TAKES M.A.R.C. INTO THE DIGITAL AGE.


Panasonic won an Emmy for the M.A.R.C. Cassette Library System, but that didn't keep us from improving it.

Panasonic's M.A.R.C. now has:

- A multi-user, multi-tasking operating system (Santa Cruz Operation SCO Xenix);
- A new multi-user Data Base Management System (Informix);
- An interconnected Cassette Dub Station for quick and easy spot dubbing and program screening;
- Multi-element cassettes allowing program playback and multiple spots per tape with no change in software;
- Up to seven remote terminals to access M.A.R.C. application software via an Ethernet TCP/IP LAN.

With the new Panasonic Half-Inch Composite Digital VTRs, M.A.R.C. gives today's demanding broadcaster unequalled quality, performance and reliability at a fiscally responsible price.

Cassette interchange is assured—across the room or across the country. The digital system's new 8-14 channel-coding format with its edit quardband breakthrough,



solves the problem of guardbandless recording associated with D-2. Advanced error correction/concealment techniques, full field data shuffle and four individually editable audio channels add up to outstanding performance. Find out what many broadcasters already know: 40,000 spots a day prove Panasonic's M.A.R.C. a winner, and real winners keep on getting better.

Panasonic

One Panasonic Way, Secaucus, NJ 07094. For more details call: 1-800-524-0864

The marks Ethernet, Informix, SCO, Santa Cruz Operation and Xenix are the property of their respective owners.

Business

Basys and GVG sign cooperative agreement

Basys, Yonkers, NY, and Grass Valley Group (GVG), Grass Valley, CA, have announced a worldwide development and marketing undertaking aimed at making the sophistication of full automation practical and cost-effective for all elements of the TV industry.

Alpha Image joins Dynatech Broadcast Group

Alpha Image, the UK-based manufacturer of digital video products, has been acquired by *Dynatech*, Burlington, MA.

ITS gives special Monitor Awards to Abekas and Sony

The International Teleproduction Society (ITS), has awarded a special Monitor Award for excellence in engineering achievement to Abekas, Redwood City, CA, and Sony Corporation of America, Teaneck, NJ. Abekas received the award for the Abekas A84, a multilayer component digital post-production switcher with optional embedded digital disk cache recorders. Sony received the award for the

Sony serial digital interface chip set, which is composed of five devices that provide capability for a simple, reliable interconnection system for equipment requiring digital video and audio inputs and outputs.

Microwave Radio Corporation relocates headquarters

Microwave Radio Corporation has moved its headquarters from Lowell, MA, to Chelmsford, MA. The address is 20 Alpha Road, Chelmsford, MA 01824; telephone 508-250-1110; fax 508-256-5215.

Astre Systems signs agreement with sales rep firms

Astre Systems, Modesto, CA, has signed an agreement with two sales representative firms: Triad, Littleton, CO, and J & L Associates, Colorado Springs, CO.

AMS goes direct with sales and support

AMS, Bethel, CT, has announced the direct marketing and sales in North America of its SoundField Mk IV and ST-250 stereo microphones, along with its digital signal processors. Customers and poten-

tial customers may call 1-800-258-0AMS for information on AMS digital products and microphones.

Quantel relocates headquarters

Quantel has relocated its headquarters to Darien, CT. The address is 85 Old Kings Hwy. North, Darien, CT 06820; telephone 203-656-3100; fax 203-656-3459.

CEL Electronics changes trading name

CEL Electronics, Saffron Walden, England, has changed its trading name to CEL Broadcast.

Dynatech ColorGraphics forms DP users group

Dynatech ColorGraphics, Baltimore, has formed a DP users group. The next users group meeting is scheduled for later this summer in Madison, WI. For more information, contact Doug Hinahara, 608-274-5786; Hans Pigorsch, 608-274-4000; Nick Dager 212-228-4154; or Emilia Harrison, 011-31-0-3240-11866.

[:[:])))]



There's been an interesting phenomenon developing since the release of the ATR 60/16.

Seems when it comes time to expand, major st_dips already owning a 60/16 always buy a second.

100% of the time.

The studios sometimes look at other models. But what they discover, is that feature for feature, dollar for dollar, no other 16 can compete.

That's because of, among other things, the 60/16's superior head technology. It's so accurate that final EQing decisions can be made right in the sync mode, without rewind or representation.

And our special circuitry provides transparent punch-ins for gapless edits.

There's also incredibly fast lock-ups, at speeds limited only by the quality of your other equipment.

So, get into your Tascam dealer and see the machine that has them coming back for seconds. The ATR 60/16. It's the industry's first and second choice, because it's second to none.

TASCAM.

© 1989 TEAC America Inc., 7733 Telegraph Road, Montebello, CA 90640, 213.726-8303.

Circle (58) on Reply Card



People

Dobrimir Borovecki has been appointed customer support manager for TSM, Valley Cottage, NY.

Jesse Blount Jr. has been named vice president, sales and marketing, for Dynair Electronics, San Diego. He is responsible for all corporate marketing and sales activities, including marketing plan development, product management, sales management and advertising.

Bill Thompson has been named audio products marketing manager for the Tektronix TV division, Beaverton, OR. He is responsible for developing and implementing a market strategy for the division's audio products.

David H. Davies has been appointed vice president, development engineering, for Ampex, Redwood City, CA. He is responsible for product and process development programs at the company's head-quarters and at the Opelika, AL, manufacturing facility.

George Palmer and Trevor Smith have been appointed to positions with

BTS, Salt Lake City. Palmer is product sales support specialist for cameras in the western United States. Smith is manager of customer service for the United States, Canada and Latin America.

Tony Balboa has been appointed sales representative for Lexicon, Waltham, MA. He is responsible for sales in the Southern California region.

Thomas M. Spain has been named national sales manager for Studer Revox, Nashville, TN. He is responsible for U.S. sales activities of the company's professional and consumer product lines.

James McFarland has been named vice president, corporate development, for Telex, Minneapolis. He is responsible for the company's corporate development, strategic planning and acquisition activities.

Curt A. Rawley has been promoted to president and chief operating officer for Avid Technology, Burlington, MA. He is responsible for overseeing daily business operations of the company.

Art Silver, a 32-year veteran of radio broadcasting and long-time district sales manager for Harris Allied Broadcast Equipment, died June 13, 1991 at his home in Waterbury, CT, of cancer. He was 55

Silver was a senior certified member of SBE and held memberships in the Audio Engineering Society (AES) and IEEE.

His survivors include his wife, Melida, and two sons, Mitchell and Michael.

The New Jersey Broadcasters Association has established the Art Silver Scholarship Fund in his honor. Contributions may be sent to the association at 9 Davison Ave., Jamesburg, NJ 08831.

Miles Thomas, Jill Jameson, Joel Evan Quirt and John "J" Clark have been appointed to positions with IDB Communications Group, Los Angeles. Thomas is director of audio services. He is responsible for providing technical support to the company's audio sales and marketing staff. Jameson is audio sales manager. Quirt has been promoted to audio control manager, and Clark is the audio transmission supervisor.



New products

Hand-held communications

By ACE Comm./Monitor Division

• AR1000XC: compact, hand-held receiver tunes 500kHz through 1.3GHz with 1,000-channel programmable memory; reception of AM, shortwave, public service bands; AM, narrow FM, FM broadcast and TV aural modes may be selected at any frequency setting; LCD panel shows 21 prompts to assist in receiver use.

Circle (351) on Reply Card

Multistandard kits

By Ampex

• D-2 output conversions: adapter kits for D-2 format studio VTRs permit output signals in NTSC or PAL signal standards; kits include seven replacement boards and new record/play heads; conversion can be accomplished by the customer.

Circle (354) on Reply Card

Networking reference

By AMP.

• **NETCONNECT catalog:** for open wiring systems using twisted-pair, coaxial and fiber-optic conductors in various types of computer networks; 176-page book in-

cludes extensive glossary, network applications information and power wiring systems; networks include Ethernet, Thinnet Tap and other systems.

Circle (353) on Reply Card

Mass storage device

By AKAI Professional

• S501-II disk drive: magneto-optical technology stores 650Mbytes of digital audio data on Sony MO disk cartridge; expands DD1000 recorder with 30 minutes of storage time per disk drive using 44.1kHz sampling; three drives can be used with one DD1000 unit.



Circle (352) on Reply Card

Retrofit modules

By api audio products

• 550s EQ, 212s pre-amp: modules designed for plug-in installation in Sony MXP-3000 audio mixer; EQ unit has unbalanced inputs/outputs to match the console and features "Proportional-Q" filtering; both modules have discrete device stages for quiet amplification.

Circle (355) on Reply Card

Audio distribution

By Siemens AG sterreich

• Compact router: SMD design uses Crossmatic D modules for 32 to 64 inputs with 32 to 64 outputs; analog modules have switching times of 100s to 3ms, depending upon type; configures for parallel level operation with automated control from PCs or host DIRI rack interface. Also available, all digital router with complete A/D-D/A, sampling rate and format conversions; AES/EBU, SPDIF and DS1 connections; Crossmatic D control concept; space-division multiplexing is usable for analog and digital audio signals.

Circle (384) on Reply Card



- Time Code Generator/Reader
- Character Inserter



SMPTE = **EBU** = **24 fps** = **MIDI**Converts between any two formats

\$1495.00

"Window Dubs" Time code on video Regenerates and Jam syncs to existing code

RS-422 Serial Control GPI Output (General Purpose Interface)

XLR and RCA Connectors Color Frame User Bits

Call Fast Forward Video

1-800-755-TIME (8463) for a dealer near you

Dealer inquiries invited.

Circle (59) on Reply Card



Circle (60) on Reply Card



Our full unlimited summing capability permits Mix-Minus, Teleconferencing, Automated On-Air Mixing, Monitoring Systems, and flexibility for any application. We listen to your needs, custom and turnkey systems are our specialty!

Features: Advanced Multi-Processor Architecture Dual Redundant self-contained Power Supplies, High Density Central Matrix, +28dBu Max. Input/Output Level, PC/Terminal Interface, > 114dB Dynamic range, Easy Field Expandability, and more!

Our Clients Include: ABC Radio Network, Ameritech Corp., NPR, Walt Disney Studios, Westinghouse Broadcasting, WTVN, & others

Manufactured by: Sierra Automated Systems 2112 N. Glenoaks Blvd., Burbank, CA 91504

TEL: 818-840-6749 FAX: 818-840-6751

Distributed by RAM Broadcast Systems Inc. P.O. Box 3100, Barrington, IL 60011-3100

TEL: 708-382-7575 FAX: 708-382-8818

Circle (61) on Reply Card



Reasons To Specify MCL C-Band, Ku-Band and DBS High Power TWT Amplifier Systems.





Designed specifically for satellite earth station use in video, voice and digital communications applications, MCL High Power TWT Amplifier Systems are recognized worldwide for meeting the most demanding signal purity and reliability requirements.
 TWT Amplifiers range from 50 to 3,000 + watts.
 Commonality in design and operation provides module interchangeability, and minimizes maintenance and repair downtime.

Designed to operate under extreme environmental conditions, and in unattended remote areas.
 Single Drawer Amplifiers (50-300W Ku-, 75-125W C-Band).
 Double Drawer Amplifiers (300 to 750W C-, Ku-Band and DBS).
 Single Cabinet Amplifiers (2.5KW-Ku, 3KW C-Band).
 TWT
 Tube Protection.
 Amplifier Performance Readout/Control.
 High Voltage Component Protection.
 "Remote" Capability (computer interface, also).

MCL's design, manufacturing and quality control processes ensure the highest quality satellite communications amplifiers and allied equipment available on the market today. All at competitive prices.

For your FREE Engineering Guide, write or call MCL today.



MCL/INC. 501 S. Woodcreek Road Bolingbrook, IL 60440-4999 708-759-9500 Fax: 708-759-5018

MCL provides 24-hour, seven day a week service and maintenance support throughout the world. 24-Hour Emergency Service Number (312) 461-4536



D100 NTSC



A HIGH END DECODER WITHOUT THE HIGH END PRICE TAG \$495000

- 5 MHz bandwidth
- 36 db subcarrier rejection
- 8 bit digital, adaptive comb filter
- NTSC and YC inputs
- RGBS, Y/R-Y/B-Y, YC outputs
- Pinnable sync on RGB outputs
- Digital control with recall
- Programmable filter weighting
- Optional remote control panel

broadcast video systems Itd.

40 West Wilmot St., Richmond Hill, Ontario L4B 1H8 Telephone: (416) 764-1584 Fax: (416) 764-7438

Circle (64) on Reply Card

Components catalog

By ARS Electronics

• 1991 Product Selection Guide: distributor catalog includes various audio connectors, patching equipment; new and rebuilt RF power tubes; ICs, transistors, audio power and other vacuum tubes; microphones, speakers.

Circle (357) on Reply Card

Low-noise amplifier

By Audio Intervisual Design

• Avalon M2 mic pre-amp: discrete circuit design with increased high-level headroom, low noise to -126dB EIN: symmetrical class A stages based on Avalon 2022 thermally conductive hybrid cell; 48V internal phantom powering.

Circle (358) on Reply Card

Product data sheet

By Bud Industries

• Rack/enclosure brochure: describes numerous relay racks to plastic utility cases added to the line; includes standard 19inch racks, 24-inch enclosures and a range of accessories, including locking casters and slide mounts.

Circle (359) on Reply Card

Power regulation

By Furman Sound

• Models AR-117, AR-PRO: line voltage regulators for electronics equipment; AR-117 for 117VAC to 15A current drain, corrects for input voltages from 99-129V; AR-PRO unit offers 30A current capability to 14 outlets at 120VAC from an 88-240V input range; does not use ferro-resonant transformer design.



Circle (365) on Reply Card

Professional mixer

By Cooper Sound Systems

• CS 106+1: 6-input stereo audio mixer with module contains M/S decoder feeding a seventh channel; three main output channels drive +4dBm balanced XLR output connectors; Tuchel outputs available for use with Nagra recorders; P&G slider attenuators; PPM or VU analog metering; 16 pounds.

Circle (360) on Reply Card

Communications headsets

By David Clark Company

• Model H7042: noise-attenuating headset fits under safety head-wear; foam-filled ear seals protect wearer's hearing; lowimpedance unit combines with U3818 module to connect to series 3800 intercom; microphone designed to reduce ambient noise in sound fields to 125dB; also usable with 2-way portable radios.

Circle (361) on Reply Card

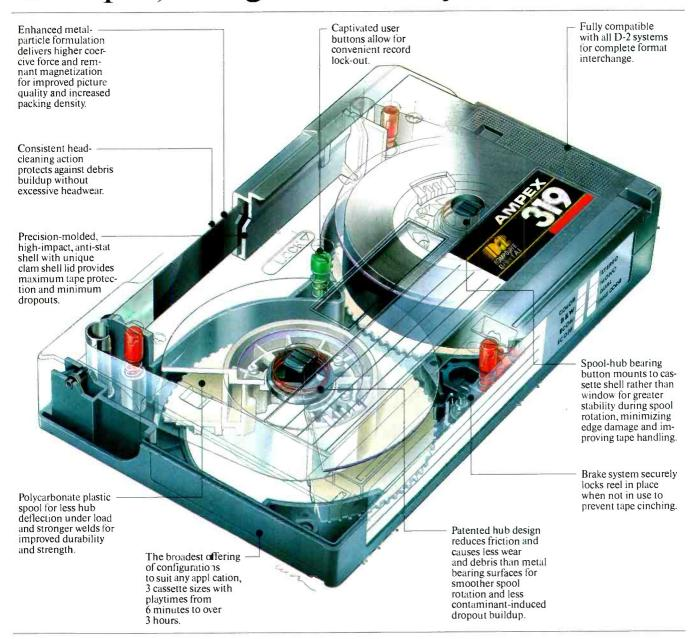
Connector assistance

By Jensen Tools

• BNC removal tools: simplifies removal of BNC connectors from hard-to-reach or high-density panels; available with 4-, 8- and 12-inch reach, plastic handle.

Circle (369) on Reply Card

At Ampex, we engineer for today...and tomorrow.



We know that your imagination faces new challenges every day—and requires new tools to meet those challenges successfully.

Which is exactly why we created Ampex 319 Master Broadcast Videocassettes. We invented the D-2 format, and 319 is a reflection of our commitment to advanced, high-



performance, digital recording technology.

With our innovative metalparticle formulation, Ampex 319 delivers all that D-2 has to offer, including images with breathtaking color and clarity, high signal-tonoise ratios, and unmatched multigenerational capabilities.

From our metal-particle tape to our patented hub to our state-of-theart plastics, Ampex 319 represents the uncompromising vision of Ampex engineering—and our ongoing support for the uncompromising standards of today's video professionals.

Whether you've got one D-2 machine or a dozen, whether you're taking your first step into composite digital or you're running a high-end suite where digital is the standard, Ampex 319 can meet all your needs now and in the future.

And, as always, it's backed by the industry's most acclaimed customer service and technical support.

Ampex 319. Engineered for today. And tomorrow.

AMPEX

Ampex Recording Media Corporation, 401 Broadway, M.S. 22-02, Redwood City, CA 94063 (415) 367-3809

©1991 Ampex Corporation

Transmitter components

By Power Electronic Components

• VECO vacuum capacitors: direct substitute units for Dolinko & Wilkins highvoltage glass capacitors that are no longer available; units range from 6-1,000pF capacitance in several voltage levels from 7.5kV to 32kV peak; made from oxygenfree, high-conductivity copper and Pyrex glass.

Circle (378) on Reply Card

Enhanced wireless system

By Nady Systems

• Model AD-4: amplified antenna distribution system; dual-antenna unit feeds four diversity or eight non-diversity wireless receivers; cascade outputs can be used to drive additional AD-4 units for operation of many diversity receivers from the two antennas; cabling and telescoping antennas with BNC adapters included.

Circle (374) on Reply Card

Video filters

By ARCO Electronics

• LP series: low-pass filters for CCIR 601, NTSC or PAL video signal conditioning; a typical unit is the 5,75MHz filter for standard studio (4.2.2) frequencies, which exhibits 40dB attenuation at 8MHz.

Circle (356) on Reply Card

Obstruction lighting

By Hughey & Phillips

• Models OB-30, OB-28: rugged, vandalresistant obstruction lights for "underconstruction" applications; OB-30 includes an L-810 steady burn lamp with controls, lifting eye, 200-foot 10/2 cable; OB-28 uses a non-FAA flashing Xenon strobe; both feature battery operation with automatic 3-stage charger unit; suitable for permanent use in remote sites.



Circle (368) on Reply Card

Software upgrade

By Dynatech ColorGraphics

• DP version 6.0: gives increased power to DP digital production systems in applications, such as paint, matting, shaping and animation; expands capabilities of Workbench system; enhanced shape tools, polygon shape selections; increased control over areas to be painted; improved key frame render attribute editing.

Circle (362) on Reply Card

Level, phase monitoring

By Fieldwood Systems/Muncy Associates • SDP-1 stereo display processor: enables the staff to monitor level and phase status of stereo audio signals with up to six standard VU meters, or with distinctive displays on an X-Y CRT monitor or general purpose oscilloscope; 2-color inphase and out-of-phase-signal (OOPS) lamps on front panel.

Circle (363) on Reply Card

Signal processing

By Gotham Technology

• FFT software module: creates a 3-D display, plotting frequency, time and amplitude to show audio spectrum events; exhibits dynamic range to 180dB; capture data on disk for later analysis; VGA graphics card in an AT-type machine suggested.

Circle (366) on Reply Card



October 26, 27, 28, 29, 1991 Los Angeles Convention Center

Seminars Meetings **P**apers Tutorials **E**xhibits

Friday Tutorial Weekend Workshops Daily Technical Papers Daily Equipment Exhibits Daily Social Events

Who Will Attend?

- Presidents, CEOs Owners Producers
- Sales & Marketing VPs Consultants
- · Directors of Operations
- Students
- Cameramen
- Designers
- Marketing Managers
 Production Managers
- Publishers Chief Engineers
- A/V Technicians Systems Engineers
- Technical Supervisors
- Tape Editors Video Editors Digital Effects Designers

Graphic Artists

TV Maintenance Supervisors



For More Information, Mail To: BE								
Society of Motion Picture and Television Engineers								
595 W. Hartsdale Ave., White Plains, NY 10607 • (914) 761-1100 • Fax # 914-761-3115								
Please rush the following information: Exhibitor Full Conference Registration								
☐ Exhibit Only	☐ Tutorial		Seminar Workshop					
Name			Title					
Co								
Street								
City	State	_Zip _	Country					
Tel	Fax _	_						

Circle (66) on Reply Card



The newest 4:2:2 digital component keyer,



the most affordable 4:2:2 digital component switcher,



A/D D/A converters, serializer/deserializers, equalizer,



the Colorado 4:2:2 digital component color processor,



an all digital Thomson studio.

THE COMPLETE DIGITAL SOLUTION

Only component digital gives you all the benefits and unprecedented quality of digital video. Quality you can't get from analog or digital composite video. As you evolve into digital component post production – all at once or one step at a time – Thomson supports you...with greater experience, expertise and cost effectiveness.

The first all digital studio was all Thomson. That was in 1985. Today, Thomson offers you a full range of affordable and advanced new 4:2:2 digital component products. These include Thomson's new 4:2:2 keyer with serial inputs and outputs for postproduction and graphics applications, the IMPULS switcher for flexible low-cost entry into digital component post production, and the unique COLORADO component color processor with multi-channel processing capabilities. There is also Thomson's family of expandable serial routing switchers, new A/D and D/A converters to help you bridge the digital/ analog gaps, serializer/deserializers to convert parallel digital signals into serial (and back), and a serial digital equalizer/amplifier. They're all available now and because flexibility and expandability are built in, they'll also meet your needs in the future.

In facilities around the world, Thomson 4:2:2 equipment is making all the benefits of digital more accessible and more economical with the industry's most proven digital equipment. For more information or a demonstration, call Thomson Broadcast toll free at 1-800-882-1824.

Circle (67) on Reply Card



Power supply component

By Motorola/Media Relations MD 56-102 • MJE-/MJF-18004: power transistor rated at 5A and 1kV VCEO; Switchmode series suited for 220V off-line switching power supplies from 30-100W at 40-70kHz switching frequencies: available in TO-220 and isolated TO-220-style packages.

Circle (373) on Reply Card

Product catalog

By Panduit Electrical Group

• Bulletin E-PWC-2: illustrates the full line of P-CONN screw-on nut-style wire connectors; available for No. 12-No. 20AWG conductors in four standard colors.

Circle (377) on Reply Card

Video test source

By Network Technologies

• MONTEST-AD24: video generator simulates 24 different computer video formats covering horizontal scan rates from 15.7-89.3kHz; designed for alignment of

monitors using analog, TTL or ECL inputs; color bars, cross-hatch, full raster and window patterns.

Circle (375) on Reply Card

Product literature

By PACE

• Brochures: describe ST 50, MBT 201, MBT 250 soldering systems; IR-70 highcapacity iron; upgrade features for SMT/through-hold applications; options include ThermoTweez handpiece for component removal without damage; MBT 250 includes special tip and temperature selection, auto tip temperature offset compensation.

Circle (376) on Reply Card

Impedance interface

By FSR

• TAI module: compact unit includes RCA input connectors, terminal strip outputs as an interface between stereo audio

from tape decks, CD players and other equipment to the +4dBm standard professional signal level; outputs are balanced 600Ω with transformer coupling; configures as left and right or mixed output.

Circle (364) on Reply Card

Wireless IFB

By R.F. Neulink/R.F. Industries

• IFB transmitter device: for field cuing. ENG truck and helicopter operations; available for VHF and UHF frequencies.

Circle (379) on Reply Card

FM combiner

By SIRA Sistemi Radio

• Series UC/FM/LB: filters for 87.5-108MHz installation combining multiple channels; channel isolation greater than 32dB with VSWR rating less than or equal to 1.05; models available for 1kW through 25kW.

Circle (385) on Reply Card

1=(=))))]

Professional services |

THOMAS STOFFEL Broadcast Consulting Engineer

New TV/Studio/Transmitter Installations New Systems Design Specialties Studio Equip. Maint. Old System Redesign Facilities Evaluation

Transmitter Maint. 455 4th St., Monongahela, PA 15603 (412) 258-2898 25 Years Experience

RADIO ENGINEERING CO.

P.O. Box 5457, SANTA MARIA, CA 93456 CONSULTANTS ALLOCATIONS, INSTALLATIONS, FIELD

ANTENNA & TYPE ACCEPTANCE MEASUREMENTS Serving Broadcasters Over 35 Years NORWOOD J. PATTERSON

JOHN H. BATTISON PE.

CONSULTING BROADCAST ENGINEER,

FCC APPLICATIONS AM, FM, TV, LPTV

Antenna Design, Proofs, Fieldwork

2684 State Route 60 RD#1

Londonville, OH 44842

419-994-3849

NETCOM

STATE-OF-THE-ART ENGINEERING FOR AUDIO & VIDEO TURN-KEY SYSTEMS DESIGN & DDCUMENTATION EQUIPMENT SALES CAD SERVICES

1465 PALISADE AVE., TEANECK, NJ 07666 / (201) 837-8424

Robert J. Nissen

THE NISSEN GROUP, INC.

Communications Technology Consultants

32 Ridge Drive • Port Washington, New York 11050 (516) 944-5477

East Coast Video Systems

A full service

- company providing ...
 Consultation
- Engineering & Design
- Installations

Serving...

- Cable Systems
- Corporate Facilities Broadcast Facilities
- Teleproduction Facilities

52 Ralph Street, Belleville, NJ 07109 (201) 751-5655

e m e COMMUNICATIONS, INC. 1-800-444-0856

Satellite Systems Engineering Design & Construction T.I. Busting • Tracking Systems • Transportable and Fixed Uplinks FAX (805)962-0920 (805) 963-3765 427 E. Montecito St., Santa Barbara, CA 93101 Washington DC • Lake Tahoe • Los Angeles • Seattle

D. L. MARKLEY

& Associates, Inc. CONSULTING ENGINEERS

2104 West Moss Ave. Peoria, Illinois 61604 (309) 673-7511 Member AFCCE

TEKNIMAX

TELECOMMUNICATIONS

DENNIS R. CIAPURA PRESIDENT

11385 FORESTVIEW LN. SAN DIEGO, CA 92131

(619) 695-2429

ERIC NEIL ANGEVINE. P.E. consultant in acoustics

specializing in broadcast studio acoustics

910 Lakeridge Drive 405-744-6444

www american

Stillwater, OK 74075 405-372-3949

For Classified Advertising **Professional Services** information Call Renée Hambleton at (913) 541-6745

Preview

September...

AUDIO-VIDEO CONTROL SYSTEMS

· Interfacing Small-Format **Editing Systems**

As technology reduces the size and cost of cameras and recorders, engineers must find ways to interface the new equipment into fast-paced editing suites. The article looks at the requirements of the new small-format equipment, and how the new hardware can be interfaced in edit and post suites.

Routing Digital TV Signals Digital TV signals represent new challenges to control and routing systems. Switching and distribution of these complex waveforms requires special equipment and careful planning to avoid expensive mistakes. The article looks at some of the new technology that makes the process easier.

Interfacing Multiple **Control Systems**

Automation comes to life as video and audio equipment relies on one of two common standards: SMPTE and MIDI. The problem is when one standard must talk to the other. The article takes the mystery out of connecting what sometimes appears to be incompatible devices.

October...

PROFITABLE TECHNICAL MANAGEMENT

11th Annual Salary Survey: My Share


Broadcast and post-production operations have never been so complex. The technical personnel required to operate these facilities are highly skilled and valuable. The salary survey looks at compensation programs by radio and television in three different categories.

Engineers - Part of the **Profit Team**


Engineers should be part of the management team within a station. One key is to show the manager that you understand the need to be profitable. Another is to demonstrate creativity in helping the station make money. The article looks at ways engineers can become part of the station's profit team.

Competing for Your Job

If you had to interview for your job today, would you qualify? That's an important issue many people forget as they become "comfortable" in their surroundings. The article prods the reader to reexamine how important their skills are to the station or production manager.



Circle (68) on Reply Card



NEW 8' Category A Truncated Antenna



Standard Solid With Radome

Upgrade To 8 Foot Category A No Increase In Tower Windloading

Mark has developed a NEW truncated 8 foot antenna that meets FCC Part 74 Category A with a windload no greater than a 6 foot solid. This antenna allows the upgrade of current systems without raising tower windloading or compromising the link quality. The truncated antenna is available in 2, 7 and 13 GHz as well as a dual frequency 7 and 13 GHz model

Mark manufactures a full line of microwave and cellular antennas, please call us with your requirements.



Radiation Systems, Inc. Mark Antennas Division

P.O. Box 1548 • Des Plaines, IL 60017 Tel: 708-298-9420 • Fax: 708-635-7946

Circle (69) on Reply Card

HELP WANTED

HELP WANTED

Engineers/Instructors

The Sony Training Department, which is known for its effectiveness in teaching how to repair and maintain equipment, is expanding. We seek those rare individuals who can combine technical expertise with good communication skills and who are dedicated to customer satisfaction. The ideal candidates will have experience in the repair, maintenance and servicing of Professional Video or Broadcast Products equipment. An appropriate technical education (BSEE) or equivalent is required.

We offer you the challenge of working for an industry leader and the opportunity to develop technical skills on state-of-the-art equipment. SONY offers a competitive salary and a comprehensive benefits package. If interested, please send your resume to SONY CORPORATION OF AMERICA, Dept. INST, 677 River Oaks Parkway, San Jose, CA 95134. We are proud to be an EEO/AA employer, M/F/H/V. We also maintain a drug free workplace and perform preemployment substance abuse testing.



CHIEF ENGINEER The University of MO-Columbia small midwest market, NBC affiliate station KOMU-TV, is seeking a Chief Engineer. Requires a Bachelor's degree in Elec. Engr. or equivalent; 6-8 years in television broadcasting; possession of 1st class telephone lic, issued by the FCC. Experience in transmitter, satellite systems, computers, studio and control room, SNG and ENG. Responsible for Engr. staff, equipment and capital expenditure recommendations. Generous benefit package. Submit letter of application and resume to: UMC Empl. Svcs., 201 S. 7th St., 130 Heinkel Bldg., Columbia, MO 65211. Affirmative Action/Equal Opportunity Employer.

STUDIO SUPERVISOR

WCIA is looking for an experienced technical super-visor. Applicants must have strong maintenance abilities on all aspects of studio equipment – microwave transmitters and receivers, satellite microwave transmitters and receivers, satellite receivers and controllers, VHF and UHF transmitters. Must also have supervisory experience scheduling both operating and maintenance personnel. Experience in engineering budgeting also helpful. Must possess an FCC general radio telephone license and/or SBE certification. Send resumes to:

Engineering

509 S. Neil Street Champaign, IL 61824-0777

An Equal Opportunity Employer

TECHNICIAN. WHYY-TV seeks Mobile Satellite Uplink Operator to provide primary, hands-on field supervision and operating support for uplink truck. Must be familiar with technology, have outgoing personality, and ability to travel. Full-time position; excellent benefits. Send resume with salary requirements to: Personnel, 150 North Sixth Street, Philadelphia, PA 19106. EOE M/F.

CiTV - TV Station in the Tax-Free Cayman Islands now Hiring all positions. Send full resume and salary requirements to: CiTV, P. O. Box 1069, Grand Cayman, B.W.I. Fax: (809) 947-4230. No phone calls please.

ELECTRONIC ENGINEER WANTED. A manufacturer of broadcast equipment located in the Southwest seeks a person with a strong background in analog and digital electronics with emphasis in audio engineering. Must have experience with DSP and a strong background in analog audio design. Experience in broadcasting and broadcast equipment manufacturing preferred. Company has excellent reputation and good benefits. Send resume only to: Broadcast Engineering, P.O. Box 12901, Dept. 725, Overland Park, KS 66212.

UNIVERSITY OF NEVADA, LAS VEGAS TELEMEDIA SERVICES DEPARTMENT Principal Research Design Engineer (Electronics)

Approx. Salary \$30,161 to \$40,964

Requires college graduation with a degree in engineering and two years professional experience including design related experience or an equivalent. Also requires experience in operating and maintaining a wide variety of television production equipment and video tape re-cording equipment.
*For additional information and State application

UNLV - Personnel 4505 Maryland Pkwy. Karen Howerton Las Vegas, NV 89154 702-739-3504

LEADING COMPANY in industry of long form advertising seeks video engineer experienced in installation, maintenance and repair of complete studio and post production facility with 3/4", beta-SP and 1" equipment. Immediate opening. Salary dependent on experience. Call or write John Prechtel, Hawthorne Communications, Inc., P.O. Box 1366, Fairfield, Iowa 52556, 515-472-3800.

TV BROADCAST ENGINEER needed with FCC First Phone license or TV SBE certification. TV transmitter maintenance experience preferred. Contact Mervin Ainsworth CE, WKTV, Box 2, Utica, N.Y. 13505. EOE 8-91-1 8-91-1t

HELP WANTED

HARRIS ALLIED now recruiting. Inside Sales Supervisor. Experienced should contact Tom Harle at 317-962-8596.

YOUNG AND GROWING production company in Alabama looking for a remote engineer. Must be willing and able to travel and to relocate to Alabama. Needs background in electronics, Company will train. Send resumes to: Engineering resumes, 3430 Lorna Lane, Birmingham, AL 35216.

FINANCING

LANDMARK FINANCIAL GROUP - Nationwide • \$5k to \$1mm • Equipment Leasing/Financing • Credit Application only to \$25,000 • (214) 644-3297 or FAX (214) 699-7893 8-91-11

BUSINESS OPPORTUNITIES

LET THE GOVERNMENT FINANCE your new or existing small business. Grants/loans to \$500,000. Free recorded message: (707) 448-0330. (PC7)

COMPUTER SOFTWARE

9100/9000 OWNERS. Replace your TEC 70 terminal with a PC compatible and our software. Dial-up access with additional software. \$295.00. Demo disk \$20.00. Software Mercenaries, 1285 West Street, Guilford, CT 06437. Phone 203,457,9066

6-91-3t

TRAINING

FCC GENERAL CLASS LICENSE. Cassette recorded lessons with seminars in Washington, Newark, Philadelphia. Bob Johnson Telecommunications, Phone (213) 379-4461. 05-90-tfn

EQUIPMENT WANTED

ENTERPRISE ELECTRONICS 7900A weather radar receiver with dual range/memory options. Need good conworking unit. Contact Rick Siebenaller (419) 249-5562. 8-91-1t

WANTED: USED VIDEO EQUIPMENT. Systems or components. PRO VIDEO & FILM EQUIPMENT GROUP; the largest USED equipment dealer in the U.S.A. (214) 869-0011.

SERVICES

FINALLY

2 GHZ. VIDEO MICROWAVE EQUIPMENT AVAILABLE FOR RENT ANYTMEI 21 Channel Selectable 3-12 Watt Portable AC/DC Transmitters & Receivers with 2 Channel Audio. • Also — Dishes, Dualrods, Tripods, Back-up Units, Mireless Cameras, Live Truck & Eng. Crews • SPECIAL DISCOUNTS for Long Term & Multiple System Rentals - Emercency Mush Tructge Atoleo
LIVELINK SERVICES
6755 Freedom N W. N. Canton, CH 44720 Emergency/Rush Delivery Capable 24 Hours a Day

216/494-9303

TRANSMITTER TUBE REBUILDING SINCE 1941: 3CX2500, 4CX5000, 4CX15000 and many others. Write for details. FREELAND PRODUCTS INC., 75412 Hwy. 25, Covington, LA 70433. (504) 893-1243 or (800) 624-7626.

ROSATI ACOUSTICS - Acoustic Design • Consultation. Architectural, Engineering & Analysis Services. Since 1976. Solutions for: audio monitoring, anomalies, vibration, isolation & HVAC noise control problems. Select Booth's Aural
Contributions. "Isn't it about sound?" 617-423-5546 • Boston



CALL US

SERVICES

PATCHPRINTS VIDEO TIE LINES TO 1 2 3 4 Aux

PATCH BAY DESIGNATION COMPANY

P.O. Box 6278, Glendale, CA 91205 4742 San Fernando Road Glendale, CA 91204

(818) 241-5585 FAX (818) 507-5050

Custom Patch Bay Labeling

Div. of Glendale Rubber Stamp & Printing Co., Inc.

1417-X19X41741

VIA STATE-OF-THE-ART 4 FIELD EMMY AWARD-WINNING CONVERTER

PAL BETACAM SP • PAL 1" • S-VHS 3/4" • D-2 • HI-8 • VIDEO-8 • 1/2

VIDEO DUPLICATION ALL FORMATS

1-800-USA-DUB1

USA STUDIOS



OF MODUL AR DEVICES INC • 1 RONED RD • SHIRLEY, NY FOR SALE: Ron Balonis' Broadcast Engineer's Computer Toolbox on a 5-1/4" IBM compatible disk. Send \$25.00 to COMPUTER TOOLBOX, Ronald F. Balonis, 118 Rice

Street, Trucksville, PA 18708-1628.

FOR SALE

(804) 974-6466

1305-F Seminole Trail • Charlottesville, Va. 22901

For New and Rebuilt Radio Broadcast Equipment

56-PG CATALOG

Complete line of audio

sound & broadcast applications

Electronics

modules and accessories for all engineered

MAILING LISTS AM FM TV Labels or Diskette StationBase (800) 359-2818

SONY, PANASONIC, JVC Authorized Parts Distributor **SEI ELECTRONICS**

2520-22 N. Broad St., Philadelphia, PA 19132 215-223-9400 • 800-523-0894 FAX: 215-223-9423

Circle (75) on Reply Card

FOR SALE

90 - SECTIONS 6 1/8", 191/2 Ft. transmission line. \$200 per section. 2 - RCA TR-70C Quad VTRs. One operational, one for parts. \$2000 obo for both. 50 Watt ITFS Transmitter, antenna. \$10,000 obo. Sony VO-4800 portable 3/4" VCR with soft carrying case Less battery \$700, ALL FOR KOZK TV, Springfield, MO. Will Trade! Bill Ellis (417) 865-2100.

HARRIS 60 Kw UHF TRANSMITTER, factory rebuilt, state of the art MSDC klystrons, full new equipment warranty Harrison Systems Ltd. (301) 595-9220.

The Best Values in used broadcast equipment are in our FREE Catalog! Call, Write or Fax today!

MICOR VIDEO EQUIPMENT

5545 N. Clark Street, Chicago, Itlinois 60640-122 312 334 4300 Telex 910 240 9449 Fax 312 334 4385

TUBES 4CX1000A, 4CX250B, 4-1000A, 4CX15000A, and more. We carry large inventory, all major brands (EIMAC, AMPEREX, RCA) Call Stew 1-800-842-1489. 01-91-tfn

AMPEX & SONY VTR **Transport Control** with JOG for under \$300

DNF Industries (213) 650-5256 1032 N. Sweetzer, #212, LA, CA 90069

CAPACITORS OVERNIGHT

- Power Supply—computer grade: up to 450VDC
 Transmitting MICA Sangamo, Cornell-Dubilier
 Oil Filled Non-PCB Oval, Rectangular

Relays • Filters • Transistors Any Parts starting with 1N or 2N

1-800-323-0460 FAX 1-802-425-3664 Kellner Electronics, Inc., Charlotte, VT 05445



VIDEO/AUDIO/RF Buy . Sell Consign • Service Over 3000 items in inventory Burbank, CA 818.845-7000 New York, N.Y. 212.268-8800

Circle (76) on Reply Card

COPPER! All sizes of wire and strap for AM, FM and TV. Construction, counter poise, grounding. (800) 622-0022.

SONEX-SOURCE

58 Nonotuck St., Northampton, MA 01060 'Your Source for Sonex Acoustical Foam'

Best Prices — Nationwide Delivery 800-484-1003 Ext. 0032 413-584-7944 Fax or info Credit Cards Accepted

THOUSANDS OF ITEMS

LISTED BY THE FINEST POST/PRODUCTION FACILITIES IN THE COUNTRY! MANUFACTURERS' & DEALERS' DEMO STOCK FOR SALE AT SIGNIFICANT SAVINGS.

MOBILE TRUCKS ... 45 (oot fully outfitted Sports Truck-\$800,000; Roscor-built Starfleet KU uplink truck-\$230,000: 1988 30 foot production truck with 2 masts-\$150,000: 1979 30 foot partially outfitted truck-\$150,000; Many other trucks from \$15,000!!!

COMPLETE EDITING SYSTEMS....Complete SP Betacam A/B roll suite with DVE & CG for only \$230,000: Complete 1" to SP U-Matic suite-\$138,000; Interformat 1"/SP Betacam/SP U-Matic system-\$107,500; Complete M2 A/B Roll systems from \$85,000; U-Matic A/B roll systems from \$27,486.

BETACAM ... SP Betacam recorders and players at significant savings!!! Sony BVW-40-\$11,500; Sony BVW-10-\$6,500; Sony BVV-1A-\$3,500; Sony BVW-25-\$5,495; Sony BVP-3A/BVV-1A camera/docking Betacam pkg w/Miller 30-\$8,700; Sony BVP-3/BVV-1 camera/docking Betacam package w/Sachtler 7+7-

CAMERAS. . . Sony DXC-M7K-\$8,000; Sony DXC-M3AK-\$3,900; lkegami HL-95D package-\$9,495; lkegami HL-79EAL-\$12,000; Hundreds of cameras from \$2,500!!!

CHARACTER GENERATORS...Chyron 4200-\$35,000; Chyron VP-2-\$2,400; Laird Legend LX with camera capture-\$9,995; Laird 1500 w/encoder-\$5,500; Many CG's as low as \$1,000.

DIGITAL EFFECTS & STILL STORES ... Abekas A-53D w/Warp-\$36,000: Abekas A-42 w/3 disc drives, 2 channels, streamer-\$26,500; Microtime ACT-3D w/pageturn-\$9,995; ADO-100 2D DVE-\$17,500; Sony DME-450-\$6,000; DSC Illusion-\$8,995; NEC E-Flex/Optiflex-\$13,500.

GRAPHICS ... Cubicomp full system-\$16,500; Silicon Graphics Iris 3030-\$6,000

ONE INCH... Many units to choose from starting at \$11,500. SWITCHERS . Grass Valley 300-3AN-\$90,000: Fora PVM-600-\$8,000: Grass Valley 100N-\$8,000; Echolab DV-7 w/serial-\$4,995: Crosspoint Latch 6112 system-2 ME's + serial adapter unit and audio follow mixer-\$5,500; Sony SEG-2000A w/Wipe expander-\$4 995

TEST EQUIPMENT. INTRODUCTORY SPECIAL (limited quantity)-Kenwood waveform/vectorscope/rack-\$3,145; Videotek test & terminal equipment at substantial savings!!!

LIGHTING....complete lighting grip truck for sale, fully loaded field and studio lighting sytems available for immediate delivery-Mole Richardson, LTM, Lowel and many more...

POWER CONDITIONERS & INVERTERS. . . major lines of conditioners, uninteruptable power supplies and 12V dc to 120Vac inverters at substantial savings

ASK ABOUT OUR BUYER PROTECTION PROGRAM ... Equipment evaluation, reconditioning and warranty programs available at substantial savings from factory-trained technicians.

Provid Supply can find what you are looking for!! Let us shop for you!! PROVID SUPPLY CORPORATION

670-PROS (708)FAX (708) 670-7892

Pro Audio Resources Exceptional Values On All Current Technologies

Mobile Audio Studios-TRIPLE TREAT PLUS TERMS-Call today-make money tomorrow! Pro designed, built, equipped beautiful 45-footer with Harrison 40-in desk, Otari 24-trk(s), mics, ready to serve your cash customers as 1) SMPTE interlock post suite or 2) audio assist for any video shoot and/or 3) major music event coverage.

Mics—Unbeatable Beyer bargains on outstanding product ("B" stock): MC 736/737 Shotguns \$555-575, MCE 86 short shotgun \$285, MCE 5/6 & 10 lavs well under \$200, M500 ribbon \$175. CALL for prices on superb used studio models: AKG C-12A, C-414s, 451; Shure SM-57s, SM-81s: Sennheiser MD441-U.

Monitors—USCO Audio near-fields with unique down-firing sub-woofer—CALL NOW. Smithline Audio near-fields 2×4 "NS-10 Killers" CALL NOW...Large selection of used values: JBL 4313/4411/4435, Yamaha NS-10MS, Auratones. Mixers—Soundcraft (Demos) 200B 16×4 Std. \$4,465; 200 Delta 16 ch. Std. \$4,815; Allen & Heath MOD III 18×8×16 (Used) \$5,250; TASCAM M-20 20×8×2 (Used) \$5,100 . CALL.

Recorders—Sony PCM-2500 R-DAT \$2000 ... MXP-5003V Like new w/center Ch. ... TC, chase-lock synchronizer, stand \$5,100 ... Fostex D-20 Pro DAT used on 1 project \$6,500 ... Orari MX-5050 2, 4 8-trks from \$1,250 ... MCI JH-110LB 1" Video LAyback w/remote, cart \$5,900... Tascam MS-16 (15&30 ips) \$5,100; ATR 60/2T center ch...TC 2-trks CALL.

Digital Audio Workstations—Par Excellence, The lowest cost and best entry level system. PC-based 386/33, 2-trk system, 1 hr. capacity (expandable) hard disk comes ready to work, full 1 yr. warranty. Puts random-access, non destructive editing and mix-to-picture powers with full SMPTE lock at your fingertips.

CALL FOR OTHER DAW OPTIONS Call or FAX Pro Audio Resources 708-670-7767...FAX 670-7892 A Division of Provid Supply Corp.—Your complete Video Equipment Resource



Page Number	Reader Service Number	Advertiser Hotline	Page Number	Reader Service Number	Advertiser Hotline
Abekas Video Systems	21	415-369-5111	MCL Inc	62	. 708-759-9500
ADC Telecommunications 41	26	.800-726-4266	Microtime Inc	20	800-243-1570
AEQ SA55	41		Moseley Associates, Inc 51	36	. 805-968-9621
AKG Acoustics Inc	13	. 415-351-3500	Nady Systems, Inc	18	415-652-2411
Ampex (AVSD)34-35	228	800-25-AMPEX	Newton Instrument Co., Inc 85	68	919-575-6426
Ampex Recording Media 81	65	. 415-367-3809	Nikon Electronic Imaging5	7	800-NIKON-US
Andrew Corp	38	. 800-255-1479	Odetics, Inc	9	.800-243-2001
Audio Precision	11	.800-231-7350	Opamp Labs, Inc 62	45	213-934-3566
Audio-Video Engineering Co 64	49	. 516-546-4239	Orban, Div of AKG Acoustics	8	415-351-3500
AZ-USA Inc	48	.800-842-9790	Otari Corp	42	415-341-5900
The Broadcast Store Inc 87	76	.818-845-7000	Panasonic		.800-524-0864
Belden Wire & Cable49	34	. 317-983-5200	Panasonic		.800-524-0864
Broadcast Video Systems Ltd 80	64	. 416-764-1584	Panasonic	,	.800-524-0864
Canare Cable, Inc	39	.818-365-2446	Panasonic		.800-524-0864
CEL Broadcast	10	800-325-CEL1	Pesa AmericaIFC		. 205-880-0795
Crown Center Redevelopment 72	54	. 816-274-4240	Philips Components		800-447-3762
DAT Store	44	. 213-828-6487	Plateau Digital Technology		916-268-0190
Dolby Labs Inc	35	. 415-558-0200	Polyphaser Corp		800-325-7170
Dynair Electronics, Inc	29	. 800-854-2831	Polyquick		. 708-390-7744
Fast Forward Video78	59	800-755-TIME	Queue Systems		818-895-8510
For-A Corp. of America 63	47	. 508-650-3902	Radiation Systems85		.708-298-9420
Fujinon Inc	16,19	. 201-633-5600	,		. 215-223-9400
Grass Valley Group15	12	.916-478-3000	SEI Electronics		800-25-SHURE
Gray Engineering Laboratories72	53	. 714-997-4151	Shure Brothers, Inc		818-840-6749
Grunder, James & Assoc. Inc 40	25	. 913-831-0188	Sierra Automated Systems		
Harris Allied21	15	. 800-622-0022	SMPTE		914-761-1100
IBTS44	28		Tascam		213-726-0303
illbruck66	50	. 800-662-0032	Tektronix, Inc		800-TEK-WIDE
Jampro Antennas, Inc	37	.916-383-1177	Telex Communications, Inc 61		800-828-6107
Japan Electronics Show Assoc 69	57		Thomson Broadcast83		201-569-1650
JVC Professional Products Co19	14	800-JVC-5825	Videotek, Inc		215-327-2292
Leader Instruments Corp IBC	4,5	.800-645-5104	VYVX1		.800-324-8686
Lectrosonics	51	. 800-821-1121	Wheatstone CorporationBC	3	315-455-7740
Leitch Video of America, Inc 73	55	. 800-231-9673	The Winsted Corporation 80	63	.800-447-2257
Magni Systems, Inc	24	. 800-237-5964	3M Pro Audio/Video Products29	17	612-733-1959

Advertising sales offices

NEW YORK, NEW YORK

Gordon & Associates 210 President Street Brooklyn, NY 11231 Telephone: (718) 802-0488 Telefax: (718) 522-4751 Mike Trerotoli Telephone: (212) 332-0632 Telefax: (212) 332-0663 888 7th Avenue, 38th Floor New York, NY 10106

OXFORD, ENGLAND

Nicholas McGeachin Intertec Publishing Corp. Unit 3, Farm Business Centre, Clifton Road, Deddington, Oxford OX15 4TP England Telephone: (0869) 38794 Telefax: (0869) 38040 Telex: 837469 BES G

CHICAGO, ILLINOIS

Vytas Urbonas Telephone: (312) 435-2361 Telefax: (312) 922-1408 55 East Jackson, Suite 1100 Chicago, IL 60604

TOKYO, JAPAN

Mashy Yoshikawa Orient Echo, Inc. 1101 Grand Maison Shimomiyabi-Cho 2-18 Shinjuku-ku, Tokyo 162, Japan Telephone: (03) 235-5961 FAX: (03) 235-5852 Telex: J-33376 MYORIENT

SANTA MONICA, CALIFORNIA

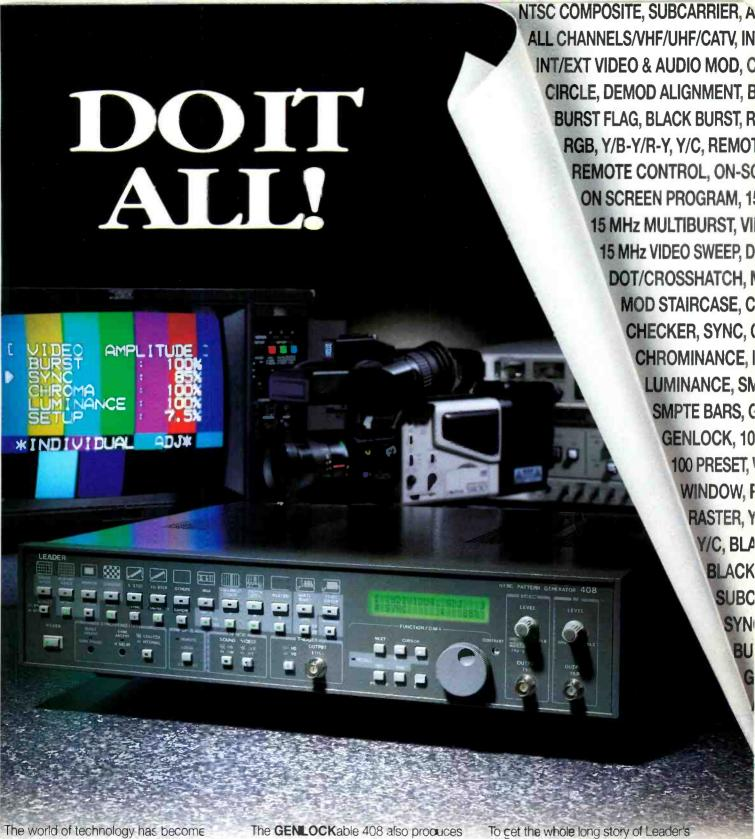
Herbert A. Schiff Telephone: (213) 393-9285 Jason Perlman Telephone: (213) 458-9987 Kelly Daugherty Telephone: (213) 451-8695 Nancy Niver Telephone: (213) 395-8004 Schiff & Associates 501 Santa Monica Blvd, Ste. 401. Santa Monica, CA 90401 Telefax: (213) 393-2381

FREWVILLE, SOUTH AUSTRALIA

John Williamson Hastwell, Williamson, Rep. Pty. Ltd. 109 Conyngham Street Frewville 5063, South Australia Phone: 799-522 FAX: 08 79 9522 Telex: AA87113 HANDM

CLASSIFIED ADVERTISING OVERLAND PARK, **KANSAS**

Renée Hambleton P.O. Box 12901 Overland Park, KS 66212 913-888-4664



The world of technology has become much less simple than in times past. Equipment once run from a single composite feed may now be driven by S-VHS, Hi-8, or component signals, not to mention VHF, UHF, and CATV. To meet all these expanding signal source needs — and more — Leader introduces the Model 408 general-purpose video test generator.

The **GENLOCK**able 408 also produces **multiburst** and **video sweep** to 15 MHz, as well as many more **precision test signals**. And **on-screen programming** provides for easy signal creation for wideranging test situations. For routine testing, create up to **100 preset** test setups. And there's much more to this uniquely featurerich generator. There's even a PAL version

Circle (4) on Reply Card for product information. Circle (5) on Reply Card for product demonstration.

To cet the whole long story of Leader's amazingly versatile Model 408, call toll free: 1 800 645-5104. In NY, call 516 231-6900. See what our new do-it-all can do for you!

1800 645-5104

LEADER
FOR PROFESSIONALS WHO KNOW
THE DIFFERENCE

Leader Instruments Corporation, 380 Oser Avenue, Hauppauge, New York 11788 Regional Offices: Chicago, Dallas, Los Angeles, Atlanta. In Canada call Omnitronix Ltd., 416 828-6221.



NEWS & SPORTS - Catch Them Live!

Wheatstone's TV-600S offers new features allowing it to excel in live news and sports programming. Innovations include a Bus-Minus™ IFB system that provides a large number of IFB feeds with bilingual capability, as well as an emergency backup system. Our new Event Computer controls channel sources directly from your station's routing switcher or from the console's own onboard switcher.

The system can store hundreds of events that can be selected from the console or auto-sequenced. Alpha-numeric disp ays indicate channel sources above each fader. Sources can be changed during live events for those last minute updates. An optional eight input

pre-selector overbridge is also available. It can act as a stand-alone dry contact input selector or interface to the console Event Computer.

Two stereo master outputs are included for domestic and international feeds, plus two mono outputs for SAP and mono sum signals. The TV-600S is available in both mono and stereo subgroup formats, with or without VCA group masters. Mainframe systems and mocule complements are configured to client specifications.

Take advantage of Wheatstone's experience and reputation and call our application engineers.

