

Some Countries Have It ALL!



A-500 Studio Furniture delivered March 1993
A-500 Console S/N 20789 delivered April 1993
A-500 Console S/N 20792 delivered April 1993
A-600C Studio Furniture delivered March 1995
A-600C Console S/N 22536 delivered March 1995
R-16 Console S/N 22597 cel vered March 1995
SP-5 Console S/N 22593 delivered April 1995

1995 Academy of Country Music Award
1995 Marconi Country Music Award
1995 Billboard Country Music Award
1995 Country Music Association Award
1995 Country Music Association SRO Award
1995 Gavin Country Music Award
1996 Gavin Country Music Award
1996 Acacemy of Country Music Award

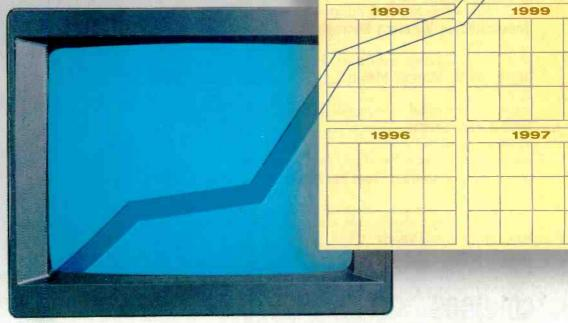
Wheatstone Model A-6000 Audio Console shown

Wheatstone Corporation tel 315-452-5000 / Syracuse, NY.

Circle (1) on Action Card

UHF TV TRANSMITTERS





and be ready for digital TV tomorrow.

The best of both worlds.

You want your transmitter to give you great performance, reliability and value now, and be able to make the jump to digital with minimum expense and no hassle. You'll find that Harris Sigma UHF TV Transmitters, from 20 to 240 kW, give you the best of both worlds. Superb analog today, with features



built in to make conversion to digital economical and easy.

Superior linearity.

For example, Harris feedforward correction provides a highly-efficient Class AB IPA that's more linear than Class A. This assures excellent performance with today's analog NTSC and PAL systems, and provides the linearity and headroom you will need for future digital transmission, including Grand Alliance 8-VSB and multi-carrier COFDM systems.

Unmatched long-term value.

Analog or digital, Sigma will give you the best value of any IOT transmitter. These exceptionally redundant systems avoid conditions which compromise reliability, by providing such features as Automatic Level Control circuitry, thyratron crowbar protection, and VSWR foldback. In addition, Sigma Trans-

mitters have 70% typical efficiency — the highest of any IOT transmitter.

You need the best UHF transmitter today. You'll need the best digital television system tomorrow. And you always need a top-quality signal, achieved with minimum investment of money and labor. To learn more about how Sigma Transmitters will provide superb performance and cost savings that can help push your profits right off the chart, call Harris.

HARRIS CORPORATION BROADCAST DIVISION

US and Canada TEL: +1 217 222-8200 FAX: +1 217 224-1439

Elsewhere TEL: +1 217 222-8290 FAX: +1 217 224-2764



Transmitters: Sigma™ IOT UHF – Platinum HT EL and Platinum Series® Solid State – UltraVision Solid State UHF – UM Series Depressed Collecto∉ Klystron • VHF, UHF and HDTV-Ready Antennas • Remote Control Systems – Digital HDTV/ATV Systems

BROADCAST® October 1996 Volume 38, Number 10 R October 1996 Volume 38, Number 10

features

From Single to Multichannel, Step by Step 26 By Michael Guess
Careful planning can help make the transition to multichannel smoother.
Understanding Wireless Microphones 48
By Skip Pizzi
Wireless mics are setting broadcasters free.
Digital Audio Storage Media 56
By Terry Skelton
Keeping up with digital audio recording formats is a full-time job.
1996 Salary Survey 74
By Dawn Hightower
Time for a raise? Find out what your peers are making.
WTHR-TV: Rebuilding From the Ashes 80
By Kenric B. Stone
Faced with a fire-damaged transmitter, WTHR undertakes major transmitter building renovation and installs a new transmitter.
Monitoring Video Feeds
By Jay McGaughey Dan't wait til it's too lots, manifer your vides foods now.
Don't wait til it's too late, monitor your video feeds now.

columns

FCC Update 10 DTV allotment rulemaking revisited	Broadcast 2000 92 New technology for computers goes home
EAS Update 12	Transmission 98
The sky is falling	Tower lighting and marking
Transition to Digital 14 Calculating the cost of ATV, part 1	SBE Update 100
	Maintaining a vibrant local chapter
Management 18 Stress busters	Applied Technology 102 Fibre Channel video servers in the
Production 20	modern broadcast facility
Using satellite services	Industry Briefs 110
Interactive 22	New Products 112
Sharing info: The new office etiquette	Digital Basics 124
ATV Update 24	Digital video transport technology
FCC assigns draft DTV channels	


<u>departments</u>

Editorial 04	Classifieds 119
Letters to the Editor 06	Advertisers' Index 123
News O8	

BROADCAST ENGINEERING (ISSN 0007-1994) is published monthly (except semi-monthly in June and December) and mailed free to qualified persons by Intertec Publishing, 9800 Metcalf, Overland Park, KS 66212-2215. Periodicals postage paid at Shawnee Mission, KS, and additional mailing offices. Canada Post International Publications Mail (Canadian Distribution) Sales Agreement No. 0956295. POSTMASTER: Send address changes to *Broadcast Engineering*, P.O. Box 12902, Overland Park, KS 66282-2902. CORRESPONDENCE: Editorial and Advertising: 9800 Metcalf, Overland Park, KS 66212-2215. Phone: 913-341-1300; Edit. fax: 913-967-1905. Advert. fax: 913-967-1904. ◎ 1996 by Intertec Publishing. All rights reserved.







ON THE COVER: The network master control room at AlphaStar, designed and built by A.F. Associates, is a complete digital direct-to-home satellite facility that provides basic, broadcast, premium, pay-perview and multicultural services. Photo courtesy of A.F. Associates, Inc. Photo by Andy Washnik, cover design by *BE* art director, Stephanie Masterson.

An Evolution In UHF Television Transmitters!



Now, Acrodyne delivers the benefits of tetrode technology for all UHF power requirements.

In 1980, Acrodyne pioneered UHF transmission by putting the first full service common amplification 5kW UHF TV Transmitter on the air. Since then, Acrodyne's tetrode-equipped UHF television transmitter product line has evolved to higher and higher power outputs. In 1995, we designed, introduced, and sold the first transmitter using the Diacrode®, a 60kW common amplification (80kW peak visual) double-ended tetrode device – the most powerful single-tube UHF transmitter available. Over the years, our users have logged over 2 million hours on these transmitters.

Acrodyne tetrode transmitters are high efficiency, high performance systems. The simple designs, combined with the tube efficiencies, long life (20,000 hours typical), and low costs, result in the lowest predictable transmitter operating costs compared to other technologies. And, the linearity of tetrodes also makes them ideal choices for future digital transmissions.

Evolutionary UHF television transmitters... transmitters whose time has come.

For complete details, contact Acrodyne today.

ACRODYNE

More Power To You.

@ 1995 Acrodyne Industries, Inc. All rights reserved.

Acrodyne Industries, Inc. 516 Township Line Road, Blue Bell, Pennsylvania 19422 • Phone: 800-523-2596 / (215) 542-7000 Fax: (215) 540-5837

Blueprint for the future

acing the challenges of an ATV-HDTV-multichannel-all-digital future is sort of like standing face-to-face with an angry bear. One wrong move and you're history.

To avoid disaster, you can't stand still, yet which way to move isn't always clear. Many technology managers at production and broadcast facilities feel these kinds of pressures. Add to this the issue of HDTV and

advanced television being approved this year and it's enough to give anyone a headache.

Balancing the risk of doing nothing against implementing a new technology can be scary. Do you go with the tried and true or risk adopting a new tape format or recording scheme that promises better performance and the advantages of digital?

The answer is usually a mix of both approaches. Few facilities are able to remodel

with a forklift — out with the old, in with the new. More often, legacy (read expensive) equipment must be retained because of the investment already made in it. This means that any new technology must be able to work with what you already have. The dilemma then becomes not just what technology to adopt, but how to properly interface it with what you currently have. What to do?

Well, hang in there Red Rider, help is on the way. Broadcast Engineering, in cooperation with Video Systems and Millimeter magazines, is sponsoring a technical seminar that will provide the answers to these and many other questions. By attending, you'll learn how to move your facility into the all-digital future and avoid expensive mistakes.

Our third annual Transition to Digital Conference will be held this November in Chicago. The conference will provide detailed answers for technology managers, directors of engineering and chief engineers who need to make intelligent decisions regarding ATV, HDTV and digital video implementation.

The conference is staffed with experts on installing digital video systems, compression, data transmission, building computer and video networks, testing digital video, storage and servers, dual NTSC/HDTV antennas and ATV transmitters. If you're planning on being in business beyond the year 2000, you need to hear what these experts have to say.

In addition, all attendees will be provided with a "blueprint" for building digital facilities. The conference papers have been combined into a large work-


> book that will provide examples and "how-to" answers to the issues in building digital facilities.

> Attendees will also take a field trip of their choice to either a major TV transmitter site or a large production facility. See up-close how these facilities have become successful in the "windy city." Take home some of the answers they've developed.

> And, if that's not enough, all BE readers and conference attendees have the chance to win

a Videotek SDC-101 digital color corrector plus an SDC-102 remote-control unit, an \$8,000 package. To enter, all you have to do is complete the entry card next to the conference ad on p. 104.

Don't miss out on this year's exciting program. The answers to making your facility (and you) a success are only a short flight to Chicago away. Call 800-288-8606 for more information. See you there.



Brod Dick Brad Dick, editor



Only one video server will put your broadcast facility on the road into the future.

Don't get caught going down the wrong road. Some video servers will work for you today, but not in the future. Television

THE STATE OF THE PARTY OF THE P

technology is changing rapidly, with new compression standards, increased storage needs, additional multi-channel feeds, new distribution technologies will impact your facility. Which video server will take you into the future?

Media Pool video server from Philips Broadcast Television Systems Company. The Media Pool's flexible and modular

Philips Broadcast Television Systems Company approach was designed to meet your growing needs today and in the future. Additional channels, more storage capacity, additional interfaces, and compression can all be added to the system so you can manage your capital cost and stay competitive.

For more information or a free demonstration, call: 1-800-962-4287.

Let's make things better.



PHILIPS

letters to the editor



More on "Buy this baby, and it'll last you a lifetime"

Dear editor:

You hit the nail on the head in your August Editorial, "Buy this baby, and it'll last you a lifetime." I agree with your assessment of the computer industry's motives. It is true that even though it may work perfectly, most computers are functionally obsolete in 18 months. I had to buy a new computer so my children could run some computer software borrowed from our library. My old 286-10 (!) with an EGA monitor just couldn't cut it. They can, however, watch the Disney Channel on a circa-1965 black-and-white TV! You can even tell Chip from Dale without color.

You were also on target with the cable TV industry, as well as the FCC, regarding standards and AM stereo.

While you're at it, why don't you go for the grand slam and include the Coalition of Film Makers? Their condem-



nation of the 16:9 aspect ratio (the only parameter of the ATV system that has world-wide acceptance) and 30/60Hz frame rates is way too late. Where have they been for the last 10 years? (Where were they in 1953?) Mark Schubin, a respected consultant and excellent researcher, has tried to determine if there

is a perfect aspect ratio. He cannot find any evidence of one, but does conclude that if you had to pick an aspect ratio based on historical data and what has been done in film over the past 100+ years, 16:9 is a good compromise. Besides, is the difference between 16:9 and 16:8 (2:1) really enough to scuttle the whole ATV system? I don't think so.

I think every congressional representative should read your editorial for a quick, concise and accurate view of a broadcaster's perspective on the new broadcast TV standard. I know mine will.

Regards, Ken Hunold hunoldk@abc.com

Dear editor:

Accolades and honors for your editorial in the August issue. The computer giants, not content with their phenomenal profits from their current planned obsolescence industry, now want to expand that industry so that every household in North America must pay and pay dearly for constant upgrades in order to maintain their ability to receive "free" television over the airwaves, which, they

say, the public already owns. In order to avoid the inevitable charges of collusion and antitrust, they justify these plans under the guise of innovation and market-place competition. Bull!

King Bill is not content with owning the consumer PC software market, he has already shown that he wants to own all of credit banking, now it appears he wants to own all of broadcasting, as well. I say it is time for the government to get involved, in antitrust litigation that is.

J. Carl Cooper, Pixel Instruments Corporation Los Gatos, CA

More on "Morse Code beats ISDN"

Dear editor:

In Dallas, SWB does not charge a per minute fee. Unless you Internet twits stop hanging up and dropping calls even voice users will pay a per minute. Get a life Brad. Do you have a problem with the free market?

Wayne or Wanda

Editor replies:

Wayne (or whatever your name is, since you weren't man or woman enough to fully identify yourself), you're the one who has a problem with a free market. Your attempt to justify high rates for us "Internet twits" is insulting and unjustified.

Providing Internet services is seen by many companies as a financial opportunity, and they've priced their products appropriately. Unfortunately, a few, like the one I mentioned, are hell-bent on keeping the competition out, thereby allowing them to charge exorbitant fees.

As my research shows, states with more than one supplier have lower prices for ISDN service. Here in the Midwest, SWB has a stranglehold on telephone service. Your friend (perhaps employer?) is, therefore, allowed to charge whatever it wants, forcing the customer to either pay up or do without.

It's exactly because there is no competition, that I'm forced to pay almost \$500 to get something I can get for as little as \$67 in states where there is a "free market."

I can hardly wait until the cable guys get their act together and begin providing data service. You, SWB and others like you will be left begging for ISDN customers and it'll serve you right.

Send your thoughts to the editor at CompuServe 74672,3124 or fax to 913-967-1905.

System Two

A New Standard For Audio Testing



Leading edge performance has been a defining feature of Audio Precision products since the inception of our company in 1984. Thousands of pur System One audio analyzers are in use worldwide, selected by design engineers for high performance and by test engineers for cur comprehensive programmable analog and digital audio measurement capabilities.

Now our System Two true Dual Domain audio analyzer joins the System One setting a new standard for performance and flexibility in audio frequency test & measurement.

System Two is a true Dual Domain analyzer. Other test instruments may have both analog and digital inputs and outputs ... but they're not true Dual Domain! They rely on performance-limiting converters to pass analog signals back and forth to a DSP core of digital-only hardware. Passing signals through a/d or d/a converters for every measurement robs the test instrument of performance. System Two includes

separate independent hardware for direct audio measurements in both domains, plus additional and extensive interface measurement capability including j tter measurements, eye patterns and all other parameters described in AES3, the serial audio interface standard.

The new standard of System Two is represented by performance specifications such as guaranteed analog generator and analyzer residual THD+N of -08 dB, guaranteed analog signal flatness of ±0.01 dB for the generator and analyzer; and 24 bit digital signal generation with 48 bit FFT dynamic range.

From aircraft to automobiles, satellites to cell phones, headsets to hearing aids, System Two represents a new standard for audio frequency test & measurement applications. Compare for yourself our worldwide force of representatives will be pleased to provide comprehensive specifications and a true Dual Demain on-site demonstration.



PO Box 2205
Beaverton, Oregon 97075-3070
Tel: (503) 627-0832 FAX: (503) 641-8906
US Toll Free: 1-80C-231-7350

INTERNATIONAL DISTRIBUTORS. Australia: IRT Electronics Pty. Ltd. Tel: 2 439 3744. Austrae: ELSINCO GmeH. Tel: (1) 815 cc 00 Bergium: Trans Europeen Music NV. Tel: 2 466 5910 Brazit: INTERWAVE LTDA. Tel: (21) 325-5351: Bulgaria: ELSINCO Rep. Olito: Eageria: ELSINCO Rep. Olito: Elsinco: Elsinco

WME partners will fly solo in '97

World Media Expo '96 participants have agreed to end their three-year partnership. This will allow the four individual associations, the Na-



tional Association of Broadcasters, the Society of Broadcast Engineers, the Radio-Television News Directors Association and the Society of Motion Picture and Television Engineers, more flexibility for planning future events and to solely focus attention on respective membership.

The decision to split up in 1997 will not affect this year's WME '96 that will take place from Oct. 10-12 in Los Angeles. This year, 325 exhibitors will participate in WME '96 and registrations are running ahead of the 1995 pace.

WavePhore licenses data broadcasting technology to Compaq

WavePhore has licensed its Windows-based Wave-Ceiver Lite Multimedia Datacasting software to Compaq Computer Corporation. The software will enable Compaq PC users to receive a variety of digital information in innovative ways by tapping into new data-delivery vehicles.

In addition, WavePhore has announced three new products to its family of real-time news-delivery solutions. Newscast/Intranet is an intranet product enabling end-users to view and quick search premium real-time news on corporate intranets using industry-standard browsers. Newscast/Multicast allows multiple workstations within an organization, connected via a LAN using TCP/IP protocol, to receive streaming real-time news, giving end-users the ability to see every news headline immediately as it arrives from the information provider. The Newscast/On Demand provides automatic replication of up-to-the-second news into Lotus Notes databases with customized profiles created to customer specifications.

UCCE offers courses on error-correcting codes

The University Consortium for Continuing Education is sponsoring a four-day course on "Error Correcting Codes for Communication Systems," Dec. 16-19, in Palo Alto, CA. The course will feature topics on Trellis-coded modulation and Reed-Solomon codes. It will also discuss error-correction for ATM/Sonet, digital cellular radio and digital broadcast satellite.

On March 24-27, 1997, UCCE also will be sponsoring a four-day course on "Error Correcting Codes with Applications to Digital Storage Systems," in San Jose, CA. The course will feature topics on PRML recording and Reed-Solomon Codes and error-correction for DVD disks and next-generation hard disks.

Call Joleen Packman at (818) 995-6335 for more information or visit the web site at www.ucce.edu.

FCC adopts new RFR guidelines

New Radio Frequency (RF) radiation guidelines have been adopted by the FCC, and are a modified version of a revised ANSI standard that was adopted in 1992. These guidelines are more stringent and are in accordance with the National Environmental Policy Act (NEPA) of 1969 and reflect more recent studies on the effects of RFR on the environment. This act requires federal agencies to evaluate the effects of their actions on the environment. The goal of the new guidelines is to ensure that the public and workers are protected from harmful radiation.

The new RFR guidelines are for evaluating the environmental effects of emissions from FCC-regulated transmitters, which include TV and radio broadcast stations and satellite communication antennas.

Focus on DTV strategy at CBA Convention

The 9th annual Community Broadcasters Association (CBA) Conference and Exposition Oct. 25-27, in Las Vegas, will focus on the FCC's new digital TV allotment table. The CBA is using the FCC's allocation program to create a new allotment table that will preserve as many stations as possible from displacement.

For more information, call Katie Reynolds, CBA convention manager at (414) 533-5573 for by fax at (414) 533-5647.





You deliver the story at the top of the hour. Period. The story is everything—and the tools you use to deliver it must be proven. Flexible. And fast.

Avid can help you beat the clock. Letting you air consistently high-quality broadcasts while the competition's still running around with tapes.

Our disk-based editing system, NewsCutter®, is, quite simply, a better way to edit news. Just like word processing for video. Cut and paste. Pinpoint shots frame by frame. Make copies without degradation. And no predigitizing. No other technology allows the control and flexibility that digital-on-disk does.

Avid's newsroom computer systems, Avid
NetStation™ and NewsView™, let your entire team
share wires, scripts, rundowns and assignments.
The latest graphical interface makes it fast and easy.
Imagine the impact on productivity and efficiency.

And our unique Digital News Gathering (DNG) system integrates our news editing and playback products into a complete server-based production

system. No more waiting. No more missing the deadline.

Avid's field-tested systems are scalable, modular and open. They can be integrated into your existing analog or digital facility and will grow with you.

Sci-fi? Look again. Avid's systems are in use in more than 900 broadcast facilities worldwide. Today. That's a lot of broadcasters who can react to late, breaking news faster—and better—than you can, if you're relying just on tape.

For more informat on on Avid disk-based news editing, newsroom computer systems or Digital News Gathering, call 800 949 AVID. You can't control time. But you can make better use of it.



NEWS SOLUTIONS

Circle (12) on Action Card

fcc update

DTV allotment rulemaking revisited

he FCC has released its Further Notice of Proposed Rulemaking (FNPRM) concerning digital television (DTV) and draft DTV Table of Allotments.

• Interim processing. The deadline for applications for new NTSC stations was set at Sept. 20. However, the FCC will continue to process applications for new NTSC stations that are currently on file. As it processes applications already on file, it will continue to consider requests for waiver of its 1987 ATV Freeze Order on a case-by-case basis.

When applications for NTSC stations are accepted for filing, the commission will continue to issue public notices announcing a "cut-off" date for filing competing, mutually exclusive applications. In connection with these cut-off notices, the FCC will allow additional competing applications to be filed after the Sept. 20 deadline. These applications for new NTSC stations on existing allotments will not have a significant negative impact on the development of the DTV Table of Allotments. Nevertheless, the FCC has reserved the right to determine that the public interest will be better served if certain applications are not granted, are granted only if they are amended to specify reduced facilities or are granted subject to a condition that limits the interference that the station would be allowed to cause.

- New allotments. The commission no longer will accept petitions for rulemaking proposing to amend the existing TV Table of Allotments. Any petitions that are on file and any rulemaking proceedings that are open will be addressed on a case-by-case basis, taking into account the impact on the draft DTV allotment table.
- Minor modifications. The FCC will continue to grant modifications of the technical parameters of existing full-service NTSC stations, but will condition such grants on the outcome of the DTV rulemaking proceeding.
- Costs. The proposed DTV Table of Allotments will affect commercial and non-commercial broadcast TV stations eligible for a DTV channel in the transition period, as well as a significant number of LPTV and TV translator stations. The affected stations will have to obtain new transmission facilities, and to a varying extent, production equipment necessary to operate on the DTV channels. The cost of equipment is expected to vary from \$750,000 to \$10 million.
- Service areas. The commission will attempt to provide all existing broadcasters with a DTV service area that is comparable to their NTSC service areas. FCC figures indicate that nearly half of all stations will have

a DTV service area at least equal to their NTSC service area, and only 2.1% are expected to lose more than 10% of their geographic area. (See "ATV Update," July p. 24.) The data concerning interference to NTSC stations also is encouraging. Approximately only 4.5% of NTSC stations will have more than 5% of their viewers experience new interference.

- Eligibility. With respect to the proposal to provide existing NTSC broadcasters with a second channel for DTV service, the FNPRM defines "eligible NTSC broadcasters" as: 1) all full-service TV broadcast station licensees; 2) permittees authorized as of Oct. 24, 1994; and 3) all parties with applications for a construction permit on file as of Oct. 24, 1991, who are ultimately awarded full-service broadcast station licenses. There is no guarantee that the second channel will be provided to eligible broadcasters at no expense.
- LPTV and translators. The proposed DTV allotment table will affect many LPTV and TV translator stations because there is not sufficient spectrum to accommodate all LPTV and DTV stations. Up to one-third of all LPTV stations and one-quarter of all TV translators may have to cease operation. In general, most LPTV stations in major markets will be affected, with rural LPTV operators being affected to a lesser degree.

The FCC would allow displaced LPTV stations to apply for a suitable replacement channel in the same area without being subject to competing applications, and will permit LPTV stations to continue to operate until a displacing DTV station or new service provider is operational. The commission also has proposed to allowing LPTV stations to file non-window displacement relief applications to change their operating parameters either to cure or to prevent interference caused to, or received from, a DTV station or other protected service.

Comments must be filed on these proposals by Nov. 22, 1996, and reply comments by Dec. 23.

Harry C. Martin is an attorney with Fletcher, Heald & Hildreth, PLC., Rosslyn, VA.

dateline

Dec. 2, 1996 is the renewal application filing date for TV stations in Alabama and Georgia. Commercial TV stations in the following states must file their ownership reports (Form 325) or report certifications by Dec. 2: Alabama, Colorado, Connecticut, Georgia, Maine, Massachusetts, Minnesota, Montana, New Hampshire, North Dakota, Rhode Island, South Dakota and Vermont.



Who Says It's Lonely At The Top?

Maxell is ALWAYS at the TOP with the Exacting digital performance of our D-2 and D-3, Digital BETACAM and BETACAM SP videocasseties. Using advanced magnetic tape technology, featuring Ceramic Armor Metal particles, Maxell has produced the perfect production tapes for every recording application from ENG/EFP to broadcasting. Maxell's "top line" videocassettes feature unmatched error rate and consistant quality, even under severe operating conditions. Add an incredibly strong binder system for increased durability and lower error rates, and you'll be using the superior digital videotapes that keeps Maxell creating innovative tape technology for demanding professionals.



In Your Hands, Our Science Turns To Art

maxell

22-08 Route 208, Fair Lawn, New Jersey 07410 1-800-533-2836

Maxell Canada - 111 Stiffern Drive Concord, Ontario, Canada L4K 2R2, (905) 669-8107

Circle (13) on Action Card

The sky is falling

When Jan. 1, 1997, arrives and the digital technology of the EAS is on-line, broadcasters, cable operators and the emergency management community will posses the ability to alert the public almost as quickly as a disaster is evident. Once originated, the notification can reach its destination without further human intervention. That's good, right?

Actually, it's good only if careful planning precedes implementation. A challenge to that planning is identifying how many sources in your local web are likely to activate the system for the same disaster. Anticipating those redundant sources is the first step in determining how to handle their messages.

Who's on first?

A phone call from a participant in the June 1996 FEMA Teleconference best revealed this potential problem. The caller described nearly simultaneous alerts from a sheriff's office, an emergency manage-

ment center and the National Weather Service, all prompted by the same tornado. The caller asked, "Would an automated or unattended station rebroadcast all three alerts?"

The answer lies in the programming of that automated station's EAS equipment. To understand how this works, review the contents of the EAS message header. Each EAS message includes this header, which contains embedded codes identifying the alert's event, its location and the originator of the message. In the caller's scenario, all three messages will carry the same "TOR" (tornado warning) event code and the same location code, but the originator codes will differ. Because the EAS decoder can differentiate originator codes, it is possible to program the equipment to relay only one of the messages and ignore the others. Here is how:

As the codes are now specified in the rules, the sheriff's office and the emergency manager's messages will carry the same originator code of "CIV" (Civil Authority). The National Weather Service message will carry the originator code "WXR." Thus, if the station's EAS decoder is programmed to relay a message with the event code TOR, only when accompa-

nied by an originator code of WXR, the station will retransmit only the National Weather Service message. If the station's EAS decoder is programmed to relay TOR messages when accompanied by *any* originator code, all three messages will be re-transmitted.

There is one more consideration in this scenario: Which message will arrive first? Don't assume that the weather service's message always will be the first to arrive. If, over time, you find that alerts from a source other than the one you've selected are consistently arriving first, you might consider changing your EAS decoder programming in the interest of getting the alert to the public in the shortest time. The accumulated printouts from the EAS unit will make this determination easy.

Manual transmission

Will an automated or unattended

station re-broadcast redundant alerts?

The problem of who's first is much more manageable in a non-automated situation. With an operator

on duty, all three messages can be programmed for manual forwarding. The operator will then forward the first message received (wherever it comes from) and none of the others.

Nevertheless, after you've run the EAS in manual mode for a while, you might also analyze the station's alerting history to see if the time taken by human intervention results in a consistently slower delivery of the alert than automating one of your sources would require.

Remember these important issues when the time comes to program your EAS equipment. Like any other computerized technology, it will only operate as well as its programming tells it to.

Leonard Charles is an engineer at WISC-TV, Madison, WI, and chairman of the SBE's EAS Committee.



Make headlines make deadlines



Serving the news journalist

Clipbcx means journalists can view and even edit video alongside text on their own terminals.

Serving the news director


Clipbox means instant running order changes, graphics integration, re-edits playout, re-cues, skips and freezes.

Serving the news engineer

Clipbox means total integration with news and automation systems - and high reliability, low maintenance.

Serving the news editor

Clipbox means powerful, interactive non-linear picture and sound editing with pen and tablet.



CLIPBOX



The world's most advanced video server

Quartal Etd, Turnpike Road, Newbury, Berkshire EG14 2NE, England Tel: +44 (C)1635 48222 Fax: +44 (0)1635 31776 http://www.quantel.com

Calculating the cost of ATV, part 1

long with the completion of the advanced TV systems standard and anticipation of the FCC's rulemaking on ATV service, broadcasters are gearing up to plan their future — ATV service. Needless to say, the conversion to digital television will be a challenge to broadcasters in terms of technical and economical planning. Broadcasters need to plan their strategies

early to allocate or raise enough capital within the window of implementation mandated by the FCC. This article examines some of the various scenarios and cost estimates for building an ATV transmission facility.

Whatever local implementation strategy an individual station may take, the most urgent step is to secure tower space so that an ATV antenna can be mounted. Those stations that have not secured space should do so with all due speed.

The costs of building a new tower, purchasing land and constructing a new facility vary widely and cannot be determined in a generic format. For this article, it is assumed that no new transmission tower or construction is involved.

The cost of implementing ATV service will be determined primarily by an individual station's financial ability and the coverage desired. Depending upon

financial resources, broadcasters can implement ATV service either with minimal cost or a more forward thinking (and more expensive) approach.

Broadcast origination models

A minimum facility could be built to activate the license at lower cost (see Figure 1), with more elabo-

ITEM	FUNCTIONAL DESCRIPTION
MODULATION/DATA RATE	64 QAM/90Mbps
FORMAT	DS-3
FREQUENCY	7GHz BAND
WAVEGUIDE/MISC	250ft WAVEGUIDE, HANGING HARDWARE, CONNECTORS, ANTENNA SUPPORT, DEHYDRATORS
ANTENNA	8ft
MUX/DEMUX	MUX & DEMUX WITH NTSC AND HDTV DATA, DS-3 FORMATTING
INSTALLATION	ANTENNA SYSTEMS & TESTING

Table 1. Assumptions of the STL model.

rate capabilities added later. The pass-through station, using only a network feed for ATV programming with only the most basic local insertion capabilities, can be built for initial operation. All operations would be in the compressed signal domain. A broadcast routing system could be a complex routing switcher or as simple as a digital patchbay. An on-air switcher will also be needed, but may be something more akin

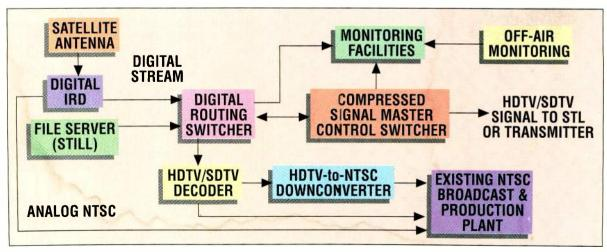


Figure 1. Block diagram of a minimal ATV implementation that provides for limited local insertion.

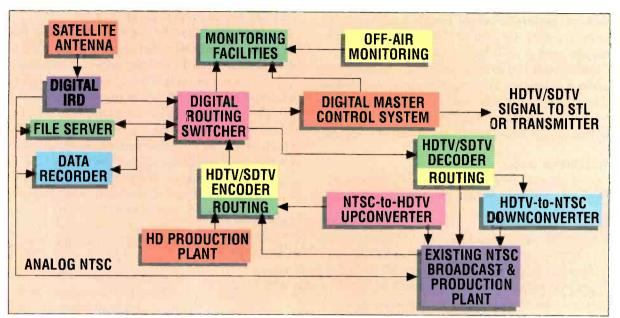


Figure 2. Block diagram of the transitional ATV model, which provides some local origination capabilities.

to a computer workstation than a traditional switcher. No production equipment is available in this model. HDTV production equipment can be added later to migrate the minimal facility to fully functional ATV operations.

Also shown in the model is downconversion of

signals from HDTV to NTSC. Either downconversion or a separate NTSC feed may be required to satisfy the FCC requirement on simulcasting. The exact requirements, however, are yet to be determined. The cost of providing downconversion at each station, plus the need for it in other local work, will be



'LOOK WILCOX, THE DIGITAL COMMUNICATIONS TREND IS CATCHING ON EVERYWHERE," WHISPERED SNELL.

transition to digital

balanced against the cost of satellite bandwidth needed for parallel NTSC and HDTV feeds. The latter may only be used as ATV facilities are built.

Stations will also require a minimum of monitoring and test equipment. New signal monitors and trouble-shooting techniques will need to be acquired and adopted. New test equipment will also be required as the basic signals change from predominately analog to digital.

Transitional model

A transitional facility (see Figure 2) includes ATV playback, storage, format conversion and limited

ITEM	FUNCTIONAL DESCRIPTION
PRECISION DEMOD/DECODER	HD DEMODULATION & DECOMPRESSION
TEST EQUIPMENT	POWER METER, SPECTRUM ANALYZER
HDTV VIDEO MONITORING	HIGH-END HD VIDEO MONITORING
HDTV AUDIO MONITORING	5.1 MULTICHANNEL AUDIO MONITORING

Table 2. Assumptions of the monitoring/testing model.

ATV production capabilities. Compressed signals are used for interstudio distribution. Sophisticated switchers and control systems can provide such functions as real-time bitstream switching and insertion. An HDTV/SDTV encoder can support local programming. Local insertion is not limited to stills, but can handle motion through the use of a video file server.

STLs and monitor/test requirements


It is anticipated that the studio-to-transmitter link (STL) for ATV will be a challenge for those stations without a co-located transmitting site. If additional spectrum is not available, the solution is to digitize and compress the NTSC signal and multiplex it with an ATV datastream for a single STL transmission. Here it is assumed that the compressed digital NTSC is fed from the network, therefore, encoding capability is not required at location stations (for minimal broadcast origination model). Due to the bandwidth constraints, and for transmission robustness, digital radio

will be used for ATV STL transmission. The assumptions of a digital STL model are summarized in Table 1.


A minimum of monitoring and testing equipment is required even for the minimal broadcast origi-

nation model. The basic equipment is listed in Table 2. Next month, we will examine ERP requirements for ATV, as well as cost estimates for implementation.

William Y. Zou is a communications systems engineer for the Public Broadcasting Service, Alexandria, VA.



"CLEARLY THE RESULT OF AN EARLY EXPERIMENT IN COMPRESSION..." MUSED WILCOX.






<u>management</u>

Stress busters

where the recently received a letter from a woman who's husband was an engineer under a great deal of stress. He didn't know who to turn to, and his boss wasn't aware of the pressure his subordinate was under. The engineer's wife tried to contact personnel, but to no avail. In the end, the man committed suicide. Hopefully, this is a rare case in broadcasting. Nonetheless, it points out that managers need to be observant and sensitive to their workers' welfare. This column is dedicated to the wife and family that were left behind.

Stress signs

With staff downsizing, job security, company politics and emotional turbulence are high. These factors contribute to job stress and can lower productivity. For managers,



lowering their own stress, as well as their workers' stress, is essential for maximizing productivity.

First, you must locate where job stress exists. Then you must decide how to deal with it. Look for signs of job stress in your workers, which may include visible irritation to extreme outbursts. If an employee has been around for some time,

look for abnormal behavior from facial and body movements to erratic speech patterns. Also, look for employees who negatively criticize projects or individuals that become easily agitated for no apparent reason. Another stress indicator is a decrease in an employee's performance or an increase in mistakes from a top worker.

Controlling pressure points

If you notice a worker suffering from stress, what do you do? The first step for the supervisor may be to ask if there is a problem. You could say, "I perceive a problem with your performance in these areas and wonder what the cause might be?" By combining your professional management skills with empathy, compassion, sensitivity and patience, you may be able to draw out the person.

As an employee, you should also seek available avenues to help resolve your stress. This is true when you have to wear multiple hats with too many tasks and time is critical for a project's success. People take great pride in their work, but sometimes don't take steps to resolve impending disaster for fear of being perceived as a failure. The reality is that you're no good to anyone if you're too pressured to do your job. Inevitably, you wind up making mistakes or compromising your performance. Know when to seek help before the ditch you are digging becomes too deep.

As the manager, you might want to approach the troubled person to see if there is anything that you can do. You might also suggest that your employee talk with personnel if you think his troubles may escalate over time where he might put himself or the company at risk. Don't cross the line if you receive a negative response for your offer to help. But do let the person know that you are concerned about his welfare and that you will be available if he wants to talk. If the problem persists, you may have to call the person in and set short-term performance goals. Remember, your job is to create a cohesive functional work unit where each worker has a certain degree of autonomy, but also has the responsibility to work as a team member.

Reducing stress

A manager can help reduce work stress in many ways. Make sure that some work each person does is challenging and fun and keep long-term repetitive tasks to a minimum. Distribute the work load so that no one individual has to carry the burden for a whole group. Unfortunately, this is not always possible, so seek a balance and set goals that are attainable. Find creative ways to break the monotony and be observant and sensitive to your staff's needs.

Don't forget your own needs. Get involved in activities that will help you relieve stress. Physical activities allow your body to expel toxins and release stress. Picking a hobby that stimulates your physical and mental states is a must. If you're married, spend more time with your family.

For more esoteric remedies, meditation, yoga, martial arts, a good massage and other new age cure-alls may provide distractions from the workplace. Of course, you can partake in the latest trend and sit down with your favorite book, a cognac and a fine cigar.

Whatever you do, the goal is to know when you and your staff are stressed and then take action.

Curtis Chan is president of Chan & Associates, a marketing consulting service for audio, broadcast and post-production, Fullerton, CA.

Author's note: I would like to extend an invitation to all of you to submit any management topics, ideas or unique situations that you might find useful for the community at large and would like to share with your peers. E-mail me at: cjchan@ix.netcom.com.

THE NAME YOU'LL FIND ON THE WORLD'S BEST LENSES.



CANON'S IFplus LENSES: J15aX8B IRS/IAS • J9aX5.2B IRS/IAS J20aX8B IRS/IAS • J33aX11B IAS • J33aX15B IAS



Emmy winner for "Implementation in Lens Technology to Achieve Compatibility with CCD Sensors."

Canon's IFplus lenses take our great IF technology and makes it better, giving users more of what they want. More quality and more select on. This includes the J15aX8B IRS/IAS multipurpose lens; the J9aX5.2B IRS/IAS widest angle; the J20aX8B IRS/IAS with large magnification ratio for ENG, sports and production; the J33a×11B IAS telephoto portable EFP style zoom; and the J33aX15B IAS longest portable style zoom.

IFplus means wider angles at shorter MOD's and the widest angle lens available. It means higher MTF performance (corresponding to 6MHz) an advance that is consistent with the needs of I6:9 formats, where the density of the scanning lines are 20% greater than 4:3. It means reduced chromatic aberration, the result of a new glass material Hi-UD. IFplus also features an ideally angled "Ergonomic Grip" allowing the user to enjoy fatigue-free shooting even over a long period of time. A special protein paint even absorbs perspiration.

When you want the best family of lenses, be sure to look for the IFplus name. We'd like to tell you more. For information, please call 1-800-321-4388. (In Canada call 905-795-2012)

The Number One Lens

Circle (8) on Action Card

Web site @ http://www.usa.canon.com

production

Using satellite services

s ince the dawn of the domestic satellite market only a quarter of a century ago, satellite technology has proved to be a highly effective means of moving video and other information from point to point or from one location to thousands. The simplistic concept of the satellite transponder as a "highly polished signal reflector" or "bent pipe" is still valid and, with few exceptions, the limitations in system performance will usually be found in the earth-station equipment.

This technology is still evolving, however. New uses and services are creating a changing marketplace for the satellite industry. Digital advancements, improved satellite performance and a relaxed regulatory environment



The antenna farm at Group W Network Services' Teleport Minnesota in Minneapolis.

are providing new opportunities for service providers and users. Not so many years ago, the transponder market seemed to be the sole province of TV program distributors. Today,

economies and service efficiencies are opening new markets — most notably private satellite systems and business TV (BTV) networks.

Hardware improvements

Digital compression technology permits transmission of video in a fraction of the bandwidth required for comparable analog service. The digital approach reduces the cost of transponder time while providing program security and receiver addressability (key issues for programmers who need to control the receiver environment, protecting against unauthorized reception).

New digital receiver designs extend threshold performance margins, so that in effect, less satellite power is needed to deliver satisfactory signals. Today's satellite transponders also deliver more than twice as much power to the ground as the satellites deployed in the early 1980s. This means better performance into the same size downlink or alternatively, a smaller downlink antenna can be used.

Uplink technology is improving as well. The "smallantenna" digital video uplink is a practical reality. Advancements in system performance make it possible to uplink broadcast-quality digital video from qualified antennas as small as eight feet.

New system architectures

Uplinkers are developing economies of scale and opening new service markets by selling "hubbed" services (combining several programs into one uplink signal). The key to the cost-effectiveness of hubbed service is the ability to use low-cost receivers. The disadvantage is that program content must be delivered to the hub site to be combined for uplinking. The hub approach has been used for nearly a decade for radio, music and data service. DBS operators also use the hub approach, and their services are in rising demand, especially by distributors willing to pay for the power needed to reach the new "pizza-sized" antennas.

Satellite operators have implemented another change by offering transponder capacity in fractional segments (or *partial transponders*). This may seem to be an attractive alternative to full-transponder use, but associated equipment costs can be significant and the problems associated with accessing these fractional transponders can be burdensome.

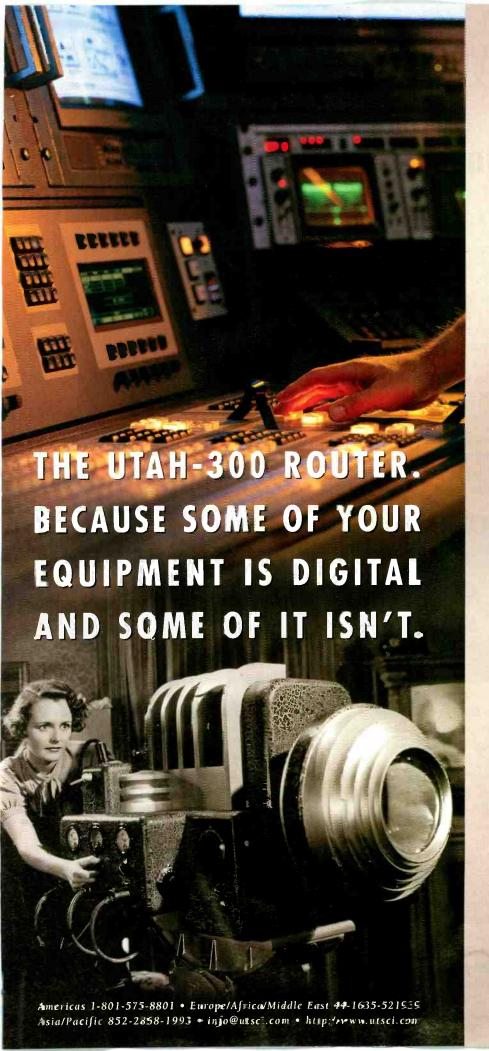
Regulations have also changed. Until recently, the U.S. satellite industry's regulatory structure mandated a clear distinction between domestic and international satellite usage. Those lines are now blurring, and as a result it's becoming easier to access international satellites for overseas traffic and even for domestic use.

Increased flexibility

The design of satellite-based networks can now accommodate a client's specific needs. New architectures and hardware allow network designers to make tradeoffs between the number and cost of downlinks and the cost of the necessary satellite power. Simply put, the more dollars spent on the space segment, the less expensive the receive-site equipment. Conversely, the more sophisticated the receive-site equipment, the cheaper the satellite time.

The role of the service provider also is evolving. A dozen years ago the uplinker played a more or less passive role, transmitting a customer's signal to a transponder and monitoring a downlink for quality control. Today's providers may offer integrated services ranging from network system design to installation and control of receivers and technical support. These services can be packaged with transponder reservations, uplinking, quality control and "help-desk" support for the net-

Continued on page 118



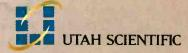
At Utah Scientific, we recognize that you need to approach the digital future one step at a time. That's why we designed the UTAH-300 routing switcher. The UTAH-300 handles analog, digital or both in the same frame. Combine this with our new SC-3 Control System and you have a routing system that's powerful and flexible enough to take on today's realities while preparing you for tomorrow's challenges. That means you can upgrade to a digital routing system without retiring your equipment prematurely. It means you have the assurance the UTAH-300 solution will be there to provide the switching and control requirements of the future.



Utah SC-3 Control System

- · Analog and digital in the same frame
- · Backward compatibility
- · Windows programming screens
- Open control protocols
- Ethernet control port
- Third party control capability
- Two level tie line option
- · Real Time Switch TM

Call your Utah Scientific representative at 1-8C0-246-6744 ext. 5016 for your free UTAH-300 Planning Book. The UTAH-300. So advanced it actually works with your old stuff.



Circle (14) on Action Card

© 1996 Urah Scientific, Inc.

Sharing info: The new office etiquette

futurist is someone who claims to know where we're going while a technologist is supposed to know how we'll get there. The future is coming faster and faster, and we're having to make quick and agile adjustments with increasing regularity.

Even though many of us are confronted with far more information than we can process, engineers are often expected to know it all. Yet, it is an impossible task to keep up on all the technologies we are expected to be an expert on and thus retain the title of Wizard or Guru.

Open up

As a group, engineers are often not effective communicators. We like to keep information close to the vest, believing that this amounts to job security. Sometimes this may be correct, but it also makes it hard for us to



share and gain information from others. Information hoarding is something we should avoid — it's far better to share so we can all learn and make better use of this resource.

Recently, Mark and I participated in a project where the lack of information sharing had terrible consequences. We spent 13 months flying around the country evaluating various technologies to forge a common strategy across several departments and business units. We were a group of 12 coming together from different areas of expertise. After eight months, a member of the team was reassigned and pulled from the task force. Because this person had not been communicating freely and held much of the information in his head, we were set back months as the remaining team members scrambled to make up the deficiencies.

To avoid this situation, some companies have tried to institutionalize information sharing by making it mandatory. But, monthly reports can take more time to

prepare than the work took in the first place. Though this formal business school approach can work, informality can work better. Many Silicon Valley hi-tech firms have institutionalized Friday pizza parties instead of progress reports. These occasions are used to let off steam, to bond with fellow employees and to communicate about work and new ideas.

Last month, we were invited to one and were amazed at the high level of technical information being passed around the table in this informal atmosphere. The management, being concerned about intellectual property and secrecy, rents a back room at the local pizza parlor every Friday evening. This process began after one of their key engineers left the company. With him went a lot of specific knowledge that had to be relearned at a high cost or could not be replaced at all. The company learned an important lesson.

Delegate information

There are many small steps each of us can take on a daily basis. For example, we interact and share information during informal lunch meetings — not just during formal brainstorming and strategy meetings. We make an effort to E-mail "check this out" memos to colleagues on a regular basis. Our staffs are accustomed to receiving reports, newsletters and magazine articles and asked to report back to the rest of us if there is something we need to know. This downward flow of information and ideas has lessened our information overload and prepared the group to be better technology thinkers.

Give your staff permission to read on the job. Share industry magazines with your colleagues and set time aside to discuss important articles. You will find that everyone looks at the same information differently, and by sharing, the group will begin to assimilate the information in new and different ways. This also helps the newer staffers begin to understand the various technologies that must be mastered. In an environment like ours, the amount of lingo and abbreviations can be daunting to a newcomer.

If this is beginning to sound a little bit like those days back in engineering or graduate school, well, you're right. Only this time, each one of us is a student and a teacher — and your report card is a paycheck.

Steven Blumenfeld is vice president of technology and studio operations, and Mark Dillon is vice president, on-line services, with GTE, Carlsbad, CA.



TO YOUR VIEWER IT'S A COMMERCIAL. TO YOU IT'S REVENUE. TO US IT'S OUR PROFESSION.

That's why for over a decade Odetics Broadcast has had a single focus, to provide the highest quality and most reliable on-air presentation systems available. At the heart of our focus is an understanding that no two broadcasters are alike, each requiring a unique solution.

Odetics' created Hierarchical Video Management (HVM) to maximize efficiencies in every installation, whether it's an automated video management solution for a single channel system or a complex multichannel system. Our newest HVM solution is the world's most sophisticated multichannel video management software, SpectrumTM, maximizing the benefits of video tape and digital disk storage.

We are providing scalable system solutions, today and into the 21st century. Contact us now, and see how our video management solutions will help your bottom line.



Since our beginning, we have constantly looked for better ways to manage on-air pre-

sentations. With the advent of the digital disk recorder, multichannel systems became feasible. The challenge was to make the solutions seamless, automated, and very cost effective. In 1994 Odetics did just that, and introduced the concept of Hierarchical Video Management (HVM). HVM is a system architecture that combines the archival advantages of tape libraries with the speed and immediacy of digital disk. Today, Odetics Broadcast is recognized around the world as a leading supplier of multichannel on-air presentation solutions.



The Video Management Solutions Company

USA (714) 774-2200 EUROPE +44 (0) 118 956-0564 ASIA +65 324-0636 WWW http://www.odetics.com/ E-mail broadcast-sales@odetics.com

atv update

The FCC assigns draft DTV channels

nce again, the FCC is on the move. The third FCC action on the digital second channel for DTV (digital or high-definition television) has been released. The FCC submitted for public comment an allocation/assignment table for a second channel for every TV station to allow the introduction of a DTV broadcast service while stations maintain their current NTSC broadcast services. In the future, the FCC will withdraw the current NTSC licenses so that stations will be required to broadcast only a DTV service.

The entire FCC item is more than 100 pages and includes a new draft assignment table, as well as technical annexes and comments by FCC chairman Reed Hundt. This action is the beginning of the final step in implementation of digital television.

According to the FCC, the goal of the Notice of Proposed Rulemaking (NPRM) is to ensure that the spectrum is used efficiently and effectively through reliance on market forces. In addition it should and to ensure that the introduction of digital television fully serves the public interest by fostering the competitive provision of new and innovative DTV services and by promoting economic growth and the creation of jobs in the telecommunications industry. The table is a much better table than the one the commission proposed in 1992. Many of the improvements are the result of discussions between the commission technical staff and broadcasters.

The channel assignment table

The table is based on the principles of full accommodation for all eligible, existing broadcasters and replication of existing broadcast service areas. Stations will be allowed to maximize or increase their service areas by increasing power and/or antenna heights to maximum facility levels if such increases will not create additional interference to DTV or NTSC stations and will not create service areas that exceed the largest in the market. The plan would use sound spectrum management to allow for spectrum "reclamation." This may not prove to be in the best interest of broadcasters, who require interference-free contours.

The key to the FCC's approach to spectrum management is its core spectrum proposal, which would assign DTV channels primarily between Channels 7 and 51, with as few assignments as possible outside this core spectrum region. The FCC approach uses the technical and interference characteristics of the ATSC DTV standard.

Broadcast analysis

The newly released FCC channel assignments have been analyzed carefully for their NTSC paired station replication. One of the primary driving forces behind the FCC DTV assignments is Spectrum Reclamation — the "giving back" of the previously reserved broadcasters spectrum, for auction and use by another service. The FCC table reclaims 138MHz of spectrum nationwide; this translates into 23 channels, each 6MHz wide. According to the FCC, there is no substantial increase in interference in spite of the spectrum reclamation. The plan may call for the upper UHF spectrum, as well as the VHF spectrum, Channels 2-6.

Does the FCC table hold up?


The preliminary results of the broadcaster analysis indicate that the primary goal of the FCC action of spectrum reclamation does to some degree adversely affect service area replication. The broadcasters' caucus approach has less impact on LPTV and translator stations.

By using language, the FCC attempts to mitigate these possible adverse affects by contending that increased interference will occur at the edge of the Grade D service areas where viewers could experience degradation in picture quality, not loss of service.

The FCC appears to have come to some conclusions on Continued on page 119

DTV channel assignment unknowns

- How much new interference would be created?
- Where will new interference be?
- How will early spectrum reclamation affect DTV implementation?
- Are Channels 2-6 really unsuitable for digital broadcasting?
- Are Channels 52-69 really unnecessary for broadcast operation?
- What is the status of pending NTSC applications?
- · How will the final DTV channels be selected?
- How will stations move to the core bands?
- Who will pay for the core band moves?
- Are "outside core" band assignments much less desirable?
- How does the core spectrum approach affect LPTV and translator stations?
- What is the true status of Mexican and Canadian border allotments and assignments?



The HK-377 Ultra-wideband Studio/Field CCD Camera System has the highest resolution, sensitivity and pixel count of any NTSC camera currently available. The camera employs newly-developed 2/3" FIT CCDs, each with more than 600,000 pixels. An ultra-wideband triax system with 10MHz bandwidth for each RGB channel delivers an unprecedented 900 TV Lines resolution at the base station output. The new base station has provisions for digital signal output (optional)

to accommodate the demands of high-quality production.

Unique features of Ikegami's

Unique features of Ikegami's new high-end camera also include extensive remote control of detail functions, including the Skin Detail to soften the complexion and to give your stars a more youthful appearance. A high-resolution viewfinder has its own VF DTL (Viewfinder Detail) and PIP

(Picture-In-Picture) circuits. The HK-377 has an AHD (Auto Hue Detect) circuit for "skin tone capture." Master Control Panels are equipped with memory card I/O Ports. A "Snap Shot File" permits control and scene file data to be written into, and read quickly, for shooting parameter replication.

Current users include: ABC (20/20, World News Tonight, Good Morning America, All My Children, Loving, and all shows shot in NY), CBS (Late Show with David Letterman, 60 Minutes, CBS Evening News, and Sunday Morning),

Disney/MGM, MTI, TNN, Turner Entertainment Network, WBNS-TV, Goodyear Blimp, Unitel Mobile Video, Channels 2 and 13 Buenos Aires, and TV Globo, Brazil.

Shoot your stars, with the HK-377. Call the nearest Ikegami Regional Office.



The HK-377P portable companion offers the same performance characteristics as the HK-377 and operates through the same Base Station or can be configured for stand-alone operation.



The HK-377/377P cameras have the Skin Tone Detail feature which received the Engineering Emmy Award for technical achievement.

THE PROFESSIONAL'S CHOICE


lkegami Electronics (U.S.A.), Inc. 37 Brook Avenue, Maywood, NJ 07607 East Coast: (201) 368-9171 West Coast: (310) 534-0050 Southeast: (305) 735-2203 Southwest: (214) 869-2363 Midwest: (708) 834-9774



From single to multichannel,


Careful planning can help make the transition to multichannel smoother.

By Michael Guess



THE BOTTOM LINE:

As ATV moves closer to reality, outputting a single NTSC program stream is unlikely to meet future needs. Separate NTSC and ATV streams may only be the beginning. Compression systems allow multiple NTSC streams to be broadcast using the same spectrum as a single uncompressed stream. Properly implemented, multiple channels can be cost-effectively handled. Getting the most from multiple streams requires careful planning, coordination and some level of automated operation. \$



The Broadcast Operations Control area of the DIRECTV Castle Rock Broadcast Center.

ith Microsoft's foothold in TV news and the Baby Bells erecting microwave transmission towers for wireless cable (MMDS), it's clear that TV broadcasting is in the midst of a radical transformation. In the process, multichannel facilities promise to become the norm, relegating single-channel broadcast operations to quaint reminders of "the good old days."

Several developments are encouraging the growth of the multichannel concept. The most influential may be the regulatory changes at the heart of the Telecommunications Reform Act. These changes relaxed network and station ownership standards. In the first half of 1996 alone there were a total of \$39.6 billion in high-profile mergers and acquisitions. Among them were Disney's \$19 billion acquisition of CapCities/ABC and Time Warner's \$7.5 billion purchase of Turner Broadcasting. At the same time, an increasing number of local

From single to multichannel, step by step

stations are adding new revenue streams by entering into local marketing agreements (LMAs) and programming cable operations.

The new program delivery systems that continue winning acceptance among the viewing audience also promise to feed the proliferation of multichannel facilities. Subscriptions to direct broadcast satellite services are expected to double by the end of 1996. Cable networks such as Discovery, MTV and



One of the master control rooms at ABC Singapore, a stateof-the-art multichannel facility.

TNN are creating regional channels throughout the world and uplinking them to satellites for direct broadcast. Meanwhile, many in traditional broadcast television are pinning their hopes on HDTV and ATV to help maintain market share. The ATV standards addressed in the Telecommunications Act call for the FCC to temporarily provide a second channel so broadcasters can run an ATV channel in parallel with

their current service. If the FCC follows through on this announcement, stations will have to grapple with the intricacies of moving from a single channel to at least two channels.

The process of defining, designing and deploying a multichannel facility introduces a host of new challenges for broadcasters including regional spot insertion. It's a process that can't be underestimated. Craig Porter, CE at KRON-TV in San Francisco, an NBC affiliate that also operates a cable channel serving 30 head-ends, sums up the challenge this

way: "If you treat your second channel as anything less than another TV station, you're going to have problems." This article provides an overview of the most critical factors to take into account when going from a single channel to multiple channels.

Facility infrastructure

Most TV stations still have analog infrastructures that are not ready for retirement. However, video servers and much of today's video equip-

ment are already digital.

By doing a straight economic analysis, stations can determine the residual value in existing analog equipment and compare that to the cost of necessary conversion equipment. If the residual value is lower than the cost of the conversion equipment, it may be cost-effective to replace existing equipment with digital systems.

Audio presents a special dilemma. Sta-

tions can choose to handle audio separate from the video as AES/EBU or embedded in the serial digital video datastream. In either case, most facilities have found it best to completely move away from analog audio for new systems.

Using digital audio does have its own set of problems. For example, with embedded audio, there is the complicated process of extracting audio, providing separate distribution and routing, and finally re-embedding it into the serial datastream; all without allowing the audio to get out of sync with the video.

Obviously, equipment decisions are easier when building a multichannel facility from the ground up. For most, the answer is to go 100% serial component digital. There are still some product and interface issues to deal with, but they are more manageable.

A multichannel facility implicitly means that there will be multiple distribution and routing paths for each channel. Other than adding additional equipment for distribution, you should pay special attention to signal routing. Routing systems are available that can easily accommodate the complex routing required in a large multichannel and multiformat facility. Through careful planning, signal routing and automation systems can be integrated seamlessly.

Redundancy and fault tolerance

In broadcasting, eliminating single points of failure is critical. This is even more critical in multichannel operations. A fault that might have taken down a single channel may now obliterate several.

MATCH IT! IF YOU CAN

- Top Quality Specifications
- Bi-directional Interface
- Front Panel Gain Adjustments and Power Indicator
- Rugged, All Metal Enclosure
- Single or Dual Rackmount
- Internal Power Supply

Audio Level and Impedance Interface











PRACTICAL SOLUTIONS SINCE 1971

142 Sierra Street, El Segundo, CA 90245 ● (310) 322-2136

Video necessity ... not "accessory" INTER

POWER/CHARGER

The *NEW* Anton/Bauer InterActive 2000 PowerCharger system redefines performance and value in video power. This totally new mocular power system can be economically expanded with a wide range of options never before available. Each PowerCharger is an advanced charging system and a DC power supply for camera power from any AC mains source.

InterActive 2000 PowerChargers are fully compatible with all Anton/Bauer Logic Series batteries utilizing an enhanced program of InterActive charge technology. Both the two and four position base PowerChargers can be expanded to charge up to six or eight batteries. An LCD display, standard on all models, provides instant access to all critical battery data. The modular design provides for addition of an internal battery diagnostic module as well as the selection of a 40 or 70 watt power supply.


The PowerCharger can perform the functions of up to three conventional devices at a fraction of the cost. Its sleek, lightweight design makes it possible to carry a PowerCharger and batteries in a notebook computer case. And upgrades are easy as adding a peripheral or memory to a computer.

Today a portable power source is not an accessory. Its selection requires the same careful evaluation of operational features, performance and value as every other primary equipment investment

Anton/Bauer InterActive 2000 PowerChargers. Necessities for video power.



For information call (203) 929-1100 or fax (203) 929-9935 Circle (9) on Action Card



What do you get when you cross the legendary performance of the Sony BVP-700/750 Studio/OB/EFP cameras with the quality and affordability of the new BVP-500/550 cameras? A sibling rivalry where you come out the winner. That's because each studio camera shares accessories not only with its companion portable, but every camera in the

family as well. Which means you can adapt, adjust, customize, configure, modify, mix and match your way to a whole new level of flexibility, efficiency and economy in both the technical and creative aspects of your program origination. By mixing and matching lenses, CCD imaging blocks, video control panels and camera control units, you can create









They're

always

using

each

other's



















the camera that best suits your particular production. From top-of-the-line, feature laden, "gotta be perfect" studio cameras, to the "how did he keep his feet inbounds on that catch?" portables. And since everything is modular (and upgradeable) it's a future-proof system that will keep you on the cutting edge with advancing technologies. For more infor-

mation about all eleven of the Sony BVP Studio/OB/EFP family, from our renowned BVP-700/750 to the BVP-500/550 workhorse, give us a call at 1-800-635-SONY, EXT. Mix & Match. And find out more about the most functional family you'll ever meet.

SONY

From single to multichannel, step by step

Power systems should be redundant and, where practical, be combined with uninterruptible power supplies (UPS). This can be done with two separate feeds from the local electric utility company, having the entire facility on a UPS and including a generator system capable of powering the entire system.

Asia Broadcast Centre, which transmits signals owned by such clients as Discovery Channel and Sony Entertainment Television, took these steps to guard against outages. Its Singapore headquarters receives two main power inputs from the local utility with switch gear to transfer the load. The backup system includes three 75kVA UPS systems to carry critical loads across the time gap between a mains failure and the run up, stabilization and switch over to

three 500kVA diesel generators. It typically takes less than seven seconds to go from mains failure detection to automatic transfer to generators.

If the entire facility cannot be protected, then place computer systems and file servers on UPS-protected mains feeds. In some instances, minor disruptions in the program service may be tolerable, however, if a video server's file system becomes corrupted or disk drives crash during a power failure, the effects could be catastrophic. Additionally, the time required to reboot systems can turn a minor power glitch into major downtime. Two minutes of boot time can cause an entire station break to be lost if the system loses power close to the break.

Another way to guard against problems is to avoid consolidating automation control on a single computer. Use separate computers for each channel to guard against a single point failure. If it is possible to delegate control, then a supervisory or hot stand-by system could act as a backup for an on air computer system. Servers should be equipped with mirrored disk drives or be part of totally mirrored systems to minimize the risk.

Scaleable and extensible systems

Multichannel systems need to be sized such that they can meet long-term requirements. Immediate needs may be as simple as adding programming for a local cable channel. However, this may be the precursor to additional channels so plan accordingly.

New channels should be added as an extension of the existing system without taking it off-line. A system that accommodates future growth would have a common database for all commercial

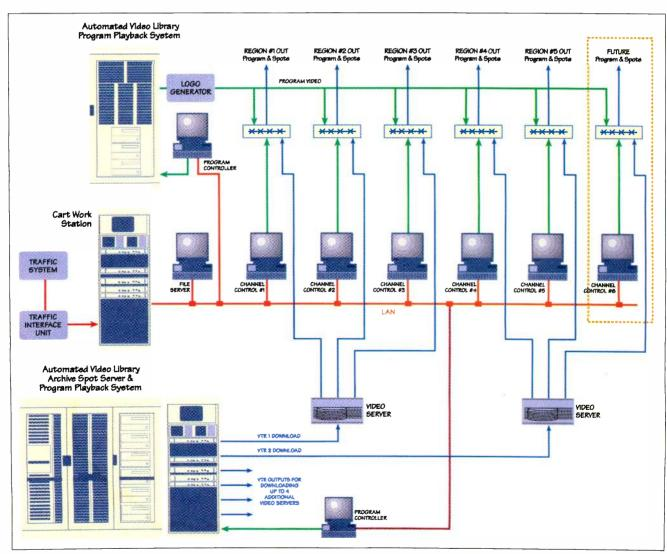


Figure 1. Multichannel playback requirements vary from facility to facility. The diagram depicts one possible implementation for multichannel operations.

INTRODUCING THE EASIEST WAY TO MONITOR

TRANSMITTER SITES...



WITHOUT TAKING ONE STEP AWAY FROM YOUR COMFY

LITTLE DESK RIGHT HERE. With the introduction of the GSC3000, you can now control from one to 256 transmitter sites while barely moving a muscle. What's more, if you decide you've had enough of the office and would rather monitor your sites from



home, the GSC3000 can be controlled from a network - either local or wide area. Heck, you can even control them from your laptop, on a beach in the Bahamas. The GSC3000 simply brings you more transmitter site control and expandability than you've ever seen before. And no, it's not expensive and it's not complex. Because the system is modular. each site can be set up to control from 8 to 256 channels of metering. status, and command. So it can meet the needs and budgets of a single site radio operation or be expanded for the most complex television broadcast company.

The GSC3000 also features automatic and time of day commands, and macro command functions. Plus, the friendly Windows interface makes the whole thing as simple as point and click. For more information on specs and features, please give us a call.




1 - 8 0 0 - 9 4 5 - 7 7 3 0 0 R 1 - 8 0 1 - 9 7 5 - 7 2 0 0

Circle (20) on Action Card

Windows is a registered trademark of Microsoft Corporation.

Your company will take either one road or the



Our VideoStore™ Multichannel Video File Server: This solution is ideal for broadcasters, telcos, cable systems and interconnects who are looking for a cost-effective, stand-alone, complete commercial insertion package.

And it is, indeed, a complete package. The VideoStore System has the capacity to offer hundreds of hours of storage

and hundreds of channels of programming. Not to mention MPEG-2 Main Profile at Main Level (MP@ML) for the outstanding picture quality that you've come to expect from Sony.

It's also entirely broadcast ready, with support of closed-captioning and expanded motion

estimation, four channels of audio, and instant access to all video clips in your library.

Yet its highlights don't stop there. There's also our Predictive Maintenance™ feature. Its built-in redundancies offer maximum protection against mishaps while letting you know of virtually all potential problems before they become real ones.


Plus, with the VideoStore System's open protocol, even third party automation vendors can use any control platform to operate the VideoStore System. In other words, you get the flexibility that you want, that you require, and that is so necessary to integrate the automation software package that's best for your station.



One Road For Digital Ad Insertion.

Our VideoStore file server is a complete cost-effective package for automated broadcast master control

other. Which explains why we've taken both.



The Sony Transmission Automation System (STAS): Our STAS System is modular, making it well suited for broadcasters of most any size, network control environments, cable networks and programming originators.

That's especially true if you consider configurability, growth and comprehensive management of both program and commercial material into a plant-wide digital format to be important requirements.

With hundreds of hours of storage capacity, STAS is more than capable of handling all your long- and short-form programming needs. You can use it for the origination, contribution and distribution of all your transmission materials. And with its MPEG-2 4:2:2 profile compression technology, our STAS System consistently delivers superior signal quality, enhanced chroma, full VBI support, frame accuracy and minimum degradation during subsequent recompression.

What's more, with its Component Serial Digital outputs, STAS offers complete digital signal integrity while being the transmission component of your digital environment.

Another Road For Digital Ad Insertion.

STAS is a modular system for integrating commercial and program material into a plant-wide digital solution.

For additional information on our VideoStore and STAS Systems, simply call us at 1-800-472-SONY, ext. INSERT. Or you can visit us on the Internet. Our address is http://www.sel.sony.com/SEL/bppg/videostore/index.html.

SONY

From single to multichannel, step by step

media and material and a single network to tie all the equipment together. Sharing of data, storage and operation is paramount to ensure a cost-effective multichannel operation.

On-air — videotape, video server or hybrids?

On-air presentation systems are evolving from videotape recorders to digital disk recorders and video servers. In deciding which storage medium to use consider cost, system redundancy, material migration and longevity.

Although videotape is the most costeffective way to store video, it carries costs that aren't borne by video servers, including ongoing machine maintenance and replacement tape stock.

Video servers aren't without maintenance issues; entire disk drives may need to be replaced, but unlike videotape, the media on a disk drive isn't prone to wearing out. Also, unlike a VTR, the heads in the disk drive don't need to be replaced after 2,000 hours.

It costs about \$.05 per megabyte to store video on tape making this the most efficient means to store long-form material. The cost to store video on disk drives runs from about \$.70 to \$3 per megabyte depending on the size and architecture of the video server.

Expenses aside, video servers have significant advantages over tape machines for multichannel operations. These include random access to the material stored on the disk drives, multiple simultaneous outputs, and the ability to record and playback at the same time. Taking these factors into consideration, it becomes apparent that a hybrid system provides the most economic solution. Because videotape is best for longform program playback and

video servers are best for random access and repetitive playback, you can use an automated video library for program playback and spot archive. In such a system, the contents of the spot archive are downloaded to a video server, prior to use on-air. Because the video server has simultaneous record and playback and has multichannel output, it can be used to feed multiple channels. Furthermore, the spot archive in the video library provides a level of redundancy in the event of a catastrophic failure. Relegating the spot playback to the video server takes about 80% of the load off an automated video library, allowing it to service more than one channel.

In those cases where a video library is cost-prohibitive, manually loaded tape



Videotape libraries combined with multichannel video servers provide the on-air programming for ABC-Singapore's Broadcast Center.

machines under automation control can provide program playback, with spot playback from a stand-alone video server-based spot insertion system. Some video server spot insertion systems include a spot archive dub application that speeds the loading of spots into the server by automating the process. This also provides protection in the event that the video server should need to be reloaded after a failure. Because a standalone spot insertion system uses the same video servers, multichannel spot insertion is possible with a single system.

Storage and operational benefits of a central spot library

Storage requirements increase every time another output channel is added to

Video compression: How much is too much?

Without the enabling technology of video compression, the cost of putting together multichannel systems would be prohibitive. Video compression allows video servers to provide extended storage time and reduces bandwidth requirement to allow for multiple record and playback channels. Because of these reduced bandwidth requirements, a single satellite transponder can carry as many as 12 channels of video.

Now that compressed digital disk recorders and satellite transmission systems have been in use for some time, it's possible to determine what level of compression is acceptable. Most broadcasters find little fault with compression ratios of 7:1 for motion JPEG and 20:1 for MPEG-2. This equates to a data rate of 24Mb/s for motion JPEG and 8Mb/s for MPEG-2. Even greater compression ratios are possible with MPEG-2 for more tranquil program material. According to Tim Jackson, director of Discovery Channel's technical operations outside the U.S., "We can use low bit rates and get six channels per transponder. But MTV or ESPN, which have fast-moving, high-action scenes, can't use the lower bit rates and get the same quality. They may have to go with four or five channels in a transponder. Before you assume you're going to save millions, do some tests and look at the quality to see if it's worthwhile."

IPEG was originally designed for still photography, and was

adapted for video. Because audio was not a part of the original standard, manufacturers found proprietary methods to include audio in the datastream. Hence there are no interchange standards for motion JPEG. Algorithms used by one server manufacturer are not usually compatible with other systems, making each server a closed system. This is not the case with MPEG-2. The specification for MPEG-2 includes a defined transport layer that makes it possible for data file transfer amongst different storage systems. This also provides the means to distribute compressed datastreams within a multichannel broadcast facility. Among the advantages of compressed datastreams are the ability to pass multiple compressed channels through existing bandwidth and faster than real-time copying of files through existing channels.

It should be apparent that if motion JPEG requires storage at 24Mb/s and MPEG-2 only burns storage at 8Mb/s, the result is a threefold improvement in storage utilization. While storage improvement does have a cost, MPEG-2 is not readily editable and requires more time to provide a decompressed output from a dead start. Motion JPEG can be frame-accurately edited and decompresses more quickly. Each application is unique — weigh the issues carefully before deciding which is best for your facility.

Telect's Series 2000 Modular Frame*

8-Watt Stereo Power Amplifier

- Volume & equalization control for stereo monitorina
- Balanced stereo input



Audio & Video Distribution Amplifiers • Stereo 1x6 or mono 1x12 configurations

- per module
- Video DA available with differential inputs & EQ
- Individual output gain control on front panel





- analog or digital signal
- Monitoring, equalization, video gain & genlock

included



"Compatible with most Software Controller Systems

Video Routing Switchers

- Single & multi-level switching systems
- · Multiple configurations available
- Expandable systems
- up to 72x128
 YC, RGB, RGB/S, RGB/HV, YUV, NTSC and PAL signals
- User gain control from front panel



- IMMI Bus Converter & Memory Backup
 Provides computer access to IMMI Bus for command & monitoring communication
- Automatic updating of selected systems
- Maps routing configurations up to 256x256 interface RS-232 & RS-422
- interface






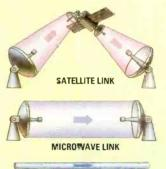
http://www.telect.com

For more information & FREE product literature on our entire PRO A/V line call us at 800.551.4567 • 509.926.6000 • FAX 509.926.8915 E-mail: pro-a/v@telect.com





Who else can talk about
the speed of a complete system
designed around MPEG-2
4:2:2 P@ML besides Sony?
After all, who else has it?



TELCO LINK

twice real time or two channels simultaneously in real time, this is the algorithm built for abuse. No more worrying about breaking up or going down.



Field-to-station
transmission up to

2x real time.



The story breaks at 10:21, the news starts at 11. Hey, you've got plenty of time.

Only Betacam SX™

MPEG-2 4:2:2 P@ML

technology doubles your

transmission capacity.

SX tape-to-hard-drive and machine-

to-machine transfer at up to 4x real time.

That's

right, the

Betacam SX

Hybrid Recorder

transfers digital



DNW-A100/A50/A45/A30/30/A22
Video Hybrid Recorders
The industry's first hybrids: hard drive editors with tape capabilities.

Saving transponder time and

BETACAM -

footage from SX tape to its hard

money. Whether you transmit one channel at

drive or from another hard drive to its SX

REASON WHY WE'RE THE ONLY ONE FASTER FIELD-TO-STATION TRANSMISSION SPEED.



DNW-7/90/90WS Betacam SX One-Piece Camcorders Full bandwidth digital 4:2:2 acquisition.

hard drive at up to 4x

capture and

Quick scene

selection.

With the Betacam SX "Good Marker"

feed while you're still recording.

MPEG-2 4:2:2 P@ML compression

for superior

picture quality.



Betacam SX

picture quality and

DSM-T1/R1 Digital Satellite Modulator/Demodulator

Designed for high speed transmission through a narrow tunnel.

system, you can pre-select scenes in-camera before you begin editing.

Then with the DNE-50 and the Hybrid

Recorder you can shuttle through

your footage at 20x real time for

a high speed review of your

"picture stamps."

DNE-50 Field Editor The world's only laptop that can edit video.

detail hold up to the rigors of broadcast because it is the only system designed around an algorithm that can do it at 18 mbps.

Don't be left behind as the

Betacam SX system goes on air.

Call 1-800-635-SONY, ext. SX for more

information.

SONY

What's more, you can review incoming

EVERYBODY'S TALKING UP THE BENEFITS OF BUT WITH TAPE CAPABILITIES? TAKE

There's never been a piece of equipment like this before.

bilitie.

DNW-A100/A50/A45/A30/30/A22 Video Hybrid Recorders The industry's first hybrids: hard drive editors with tape capabilities. digital cuts and a/v split capa-

tilities simple enough to handle from

Convenient drag-and-drop Graphic User

Interface (GUI) editing with the DNE-50.

the front panel.

Add the DNE-50 Field

Editor to the Hybrid Recorder

for easy GUI drag-and-drop

package with features like

editing in a small, light

Hard drive and 1/2" tape

in the very same box.

Now all the benefits of non-linear editing

and tape are at your fingertips at the same time.

That's tape and disk in a single unit that slides

into the rack space



time line edit-

DNE-50 Field Editor
The world's only laptop

that can edit video.

you already have for your Betacams.

Hard Drive

On-line, non-linear editing from the front panel.

The Hybrid Recorder has the look and feel of the tape machine you're using now, but with


ing with independent control of 4 channels of audio.

Simultaneous live action editing and video

transfer with the DLE-110 Editor.

With instant tape archiving there's always

A HARD DRIVE. A LOOK.





DLE-110 Live Edit Controller Start editing before you finish recording.

access to a complete copy of your original footage. While vou're in the

digital edit, you

at twice real time. Tape-to-harddrive at up to 4x real time. And machine-to-machine at up to 4x real time. With outstanding 4:2:2 broad-

cast quality.



DNV-5 Dockable VTR Extends high quality component digital recording to the field.

can mark highlights and output faster than real time. What's more, you can play back while you're still recording.

On-air playout from an extended RAID.

For increased functionality and capacity, add an external drive for an additional 6.4 hours of recording time.

Record MPEG-2 4:2:2 P@ML for faster than real time upload and download.

Now you can transmit from field-to-station



DNW-7/90/90WS Betacam SX™ One-Piece Camcorders


Full bandwidth digital 4:2:2 acquisition.

Betacam compatibility.

With existing analog Betacam oxide or metal tape playback compatibility, SX makes the changeover to

digital hassle-free.

Don't be left behind as the Betacam SX system goes on air. Call 1-800-635-SONY, ext. SX for more information. SONY



LET'S TALK SYSTEM TO

You can't afford to ignore your investments in SP. But the future is definitely digital. So where are you going to start?







Betacam SX makes news. And every other kind of production from documentaries to commercials to episodic television.

Your migration path starts anywhere. Anytime.

With the Betacam SX™ system, the question is not really where or when to start, but how big an investment to start with. Because the Betacam SX system

integrates smoothly with

BETACAM =

your news operation at any level of investment.

Start with a Betacam SX one-piece camcorder with high quality 4:2:2 digital acquisition. Or start with the Betacam SX Hybrid Recorder for the flexibility of transmis-

sion to mas-

to editing

ter control

to satellite

recording to



DNW-A100/A50/A45/A30/30/A22 Video Hybrid Recorders The industry's first hybrids: hard drive editors with tape capabilities.

studio recording to magazine news to ENG to

non-linear editing. The Betacam SX system makes news for everybody.

ABOUT GETTING FROM THE BETACAM SP™ THE DIGITALLY NETWORKED NEWSROOM.

Mix for

Mix and match SP and SX

for as long as you want.

With Beta-

cam SX equipment

DNW-7/90/90WS Betacam SX One-Piece Camcorders

Full bandwidth digital 4:2:2 acquisition. You can add digital

SX to your existing SP newsroom operation or

go fully digital while maintaining established analog acquisition

and archives.

Compatible with tape,

parts and operations.

DLE-110 Live Edit Controller
Start editing before you finish recording.

try the new Betacam SX Hybrid Recorder
to replace the Betacam SP player in your edit
system or in

on-air playback.

Because

even the inter-

DSM-T1/R1 Digital Satellite Modulator/Demodulator Designed for high speed transmission through a narrow tunnel.

SX. Hybrid Recorder are the same as

Don't be left behind as

the Betacam SX system goes on

How easy is your conversion to an all-


digital newsroom going to be? For starters, just

air. Call 1-800-635-SONY, ext. SX for

more information.

SONY

WHILE SOMEONE IN YOUR OFFICE IS ADDING UP THE COSTS OF MIGRATING TO DIGITAL, WE'RE REDUCING THEM.



The robust algorithm

MPEG-2 4:2:2 P@ML

helps you do things faster and reduce operating costs,

making Betacam SX™ the

DNVF-A100/A50/A45/A30/30/A22
Video Hybrid Recorders
The industry's first hybrids: hard drive
editors with tape capabilities.

Mix and match SP and SX for as

long as you want.

Add digital SX to your existing SP operation or go fully digital while maintaining established analog acquisition and

most cost efficient product that Sony has made for archives. What's more, broadcast systems. about the same as ana



Merge digital with the tape world without

paying a penalty.

DNW-7/90/90WS Betacam SX One-Piece Camcorders Full bandwidth digital 4:2:2 acquisition. To begin

with, SX

camcorders are almost half the cost of the last camcorder you bought. They have better video, better audio and record 60 minutes on your current 30 minute tapes.

archives. What's more, metal digital SX tape costs about the same as analog oxide.

Cost of tape, parts and maintenance drastically reduced.

In the Hybrid Recorder, that tape travels less distance at a slower speed. Causing less friction and breakdown on heads. And parts are less expensive as well. The upper drum in the recorder, for instance, is half the cost of your current drum.

Don't be left behind as the Betacam SX system goes on air. Call 1-800-635-SONY, ext. SX for more information.

a multichannel facility. On a three- or four-day weekend, can the system continue operation with minimum manual assistance? This could be an expensive proposition using a video server.

A large automated video library can hold upward of 18,000 30-second spots using multicut videotapes. A central spot archive that serves spots to video servers streamlines operations. First, the traffic department needs only one copy of any spot. Once this is logged in and dubbed into the automated library, it is hands off by traffic and on-air operation. The spot will be automatically downloaded to the video server(s) as required by the playlist, eliminating the need for duplicate copies of a spot in the library.

Facility automation

The question of whether to opt for a centralized mainframe client/server system or a PC-based distributed system is partly answered by the level of redundancy required. The decision is actually made easier if the operation is multichannel. Consolidating the automation system into a single central system is practical and easy to accomplish for a single channel. However, it becomes a difficult and risky proposition as channels are added because the centralized facility automation can become a single point of failure for multiple channels. In contrast, a distributed facility automation system provides redundancy that protects each channel.

A distributed automation system must be able to network at the local and wide area levels. This will become more important as multichannel systems spread across nations and continents.

Unlike the automation system itself, the database should be centralized. Operating a multichannel broadcast system with multiple databases is certain to drive up operations costs and lead to onair errors. Instead, the automation system should have a common database that serves the entire multichannel broadcast operation. This master database contains a record of all the spots, programs and other material in the facility that can be played out. This valuable repository of data should be carefully protected with mirrored disk drives on the master database file server or completely mirrored file servers.

Traffic system interfaces

A comprehensive closed loop between the traffic department computer system and on-air automation is absolutely mandatory for multichannel operations. The bridge between the traffic system and on-air automation provides the ability to download program logs and return as-run logs. This leads to the seamless scheduling of programming, automated playback, and reconciliation for the accounts receivable system. It's easy to see how quickly this important link in the system can become a millstone that weighs down the facility if not properly addressed. Interestingly, this is one of the most overlooked areas for efficiency improvement in a broadcast facility.

The traffic system has traditionally been purchased independently of the on-air automation system, with traffic software suppliers designing their products to be compatible with the major on-air automation systems. With these functions so closely linked, it was inevitable that they would be combined into a single system. At least one product on the market handles traffic and on-air automation. Another firm is set to introduce a product that manages traffic, as well as program scheduling, ad sales, account management and videotape tracking.

Preparing for digital transmission

For this article, analog or digital transmission means the broadcast transport of the video itself, not just the video format. Because the existing broadcast infrastructure is analog, broadcasters who are adding channels today have to use analog transmission. However, that will change when the FCC adopts a transmission standard.

This is not the case for direct broadcast satellite systems, which already deliver compressed digital signals. Nor will it be the case for the new players like telephone companies building MMDS systems. Because the home viewer still has an analog receiver, the set-top box providers will bridge the gap between digital and analog.

Compression for satellites

Satellite transponder channels stand to gain from digital compression. Satellites are expensive to launch and once in

From single to multichannel, step by step

position, are not easily upgraded. Adding more satellites to increase capacity is becoming less feasible as geostationary positions in space threaten to reach their limits. That leaves video and audio data compression, which can provide as much as an eightfold increase in satellite transponder capacity.

The Discovery Channel, for instance, added several new networks at 20% of the cost of a typical analog signal by using a digital compression system to transmit three program channels. The Discovery Channel owns a 27MHz transponder allotment on the satellite used to uplink its programming to Latin America, Spain, Portugal, Argentina and Brazil. Historically, this 27MHz allotment would only carry one analog channel.

Another advantage of digitizing video information: it becomes less difficult and costly to apply encryption to the data to protect it from piracy.

Other transmission systems

Two wireless cable technologies, multichannel multipoint distribution system (MMDS) and local multipoint distribution system (LMDS), may eventually go head-to-head with direct broadcast satellites. MMDS is currently operating in Brooklyn, NY, and other locations, while LMDS will become commercially available soon.

Although satellite and wireless cable transmission are making headlines, cable is still a viable long-term candidate for video program delivery. While a significant number of cable multichannel operations are retransmission, services that include commercial insertion and program replay are coming on-line.

As new transmission systems gain market acceptance and federal regulations encourage consolidation of TV station ownership, broadcast equipment manufacturers will respond with advanced technologies that streamline multichannel operations. To remain competitive, broadcasters may be turning to multichannel operations in the near future. Running these operations cost-effectively will be critical to their success. Careful research, planning and implementation will all be required.

Michael Guess is director of marketing at Odetics Broadcast, Anaheim, CA.

From single to multichannel, step by step

Broadcasters always need more

By George Maier

Prior to the ENG revolution, most broadcasters required little more than an STL and a network feed for video connections to and from the studio. The occasional feed from the big event (i.e., sports venue, political event, road race, golf match, etc.) was often handled by a local exchange carrier, which used large bulky portable microwave systems. Those that remember the Raytheon KTR-1000, RCA TVM-6 and M/A-COM MA-7B portables, also remember that it took a substantial (and muscular) crew one to two days to install

and align these behemoths.

Through the seventies and the eighties, news became big business in TV broadcasting. The requirement for additional feeds grew with ratings and expanded news budgets. Another major change was the networks' shift from terrestrial to satellite delivery systems. Approximately 70% of the affiliates were able to locate their satellite receiving antennas at their studios. Those that didn't, needed one or more feeds from the downlink site. By the mid-'80s, it was obvious that microwave frequencies were becoming exhausted.

During this time, several manufacturers (including Artel) introduced broadcast-quality fiber-optic video transmission systems. As more fiber became available, and digital technology matured with respect to speed, price and performance, Artel and others developed digital video fiber transports.

Today's highest-quality digital transports do not use any type of compression, employ 12-bit encoding and offer at least six channels of video on the same fiber. Systems using 10-, 9- and 8-bit encoding schemes are also available. Although they may offer higher-channel density per fiber, there are trade-offs in performance, the most significant of which is video signal-to-noise ratio. The advantage is that digital fiber transport performance and video channel capacity significantly ex-

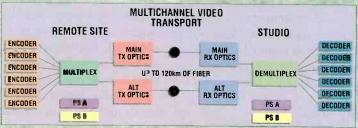


Figure 1. Typical block diagram for multichannel video transport using fiber.

ceed analog fiber or microwave systems. A current 12-bit fiber transport, such as the SL-4000, can deliver six channels of virtually transparent video over a 120km path. Although no one makes a totally redundant multichannel fiber system, all of the failure-prone common modules are duplicated and automatically switched.

The figure is a representative block diagram of a typical multichannel video system showing the redundant features. As the need for high-quality video channels increases, doubling system capacity is simply a matter of combining two systems on the same fiber using simple wave division multiplexing. For added redundancy, dual combiners and diverse fiber routing could be used. The advantage is in survivability; if one video shelf totally fails, the other is still available.

If more high-quality channels are required, a new technology known as DWDM or dense wave division multiplexing, allows up to 32 optical transports to be combined on the same fiber. This technology takes advantage of refinements in laser, optical mirror and filter technology, and closely relates to the old microwave combining networks, which used waveguide filters and circulators to combine multiple carriers on one transmission line.

For broadcasters, this means there can be plenty of non-compressed video feeds that easily exceed EIA/ANSI RS-250C short-haul video requirements. For wide area transmission, the use of compression is presently mandatory because of the imbedded carrier infrastructure, but most people are willing to accept one pass through compression as a means to an end.

As it stands now, the U.S. fiber infrastructure is at a point where most broadcasters still have little access to dark fiber. As deregulation deepens, some experts predict that excess dark fiber will have to be made available to whomever can pay the price. Meanwhile, the LECs are making major investments in multichannel digital video equipment to offer competitive non-compressed video loop services to broadcasters. On a global scale, fiber availability is growing quite nicely, deregulation is setting in, and in some instances, advanced forms of TV transmission are already in service.

George Maier is vice president of marketing for Artel Video Systems, Incorporated, Marlborough MA.

LIGHTHOUSE DIGITAL SYSTEMS

Featuring The...
Lighthouse "Navigator" Control System
Supports All Industry Routers

- Matrix Mapping & Destination Blocking
- Multiple GPI Interface Support
- System Wide Messaging
- Individual I/O Switching
- System Wide Viewing
- TCP/IP Novel Backbone Support
- Drag & Drop Graphics
- Tie Line Configurations

- Device Lockouts
- Configuration Printing
- Exportable SQL Format Database
- Salvos
- Rack Mount Panels or CRT Touch Screen
- Multi Table Data Based Management
- Distributed Switching Networks


Lighthouse Also Manufactures...

Fiber Optic & Coaxial Serial Digital Routers

- Speeds To 1.5 Gpbs Mix Coax & Fiber Within The Same Chassis
 - Multiple Speeds Within The Same Chassis
- Video, Audio, Time Code & Data/Machine Control Sizes: 8X-1000X

Lighthouse Digital Systems Grass Valley, California LIGHTHOUSE 800-577-9562

Circle (18) on Action Card



MAKING A SPLASH IN UHF BROADCAST Introducing UHF-TV Klystrons From Litton

Litton Electron Devices, Williamsport, PA, a leader in the manufacture and repair of vacuum tubes, is now rebuilding and repairing tubes for the UHF-TV Broadcast Industry.

Litton has been designing and producing high performance, cost effective microwave power devices for over 40 years. Magnetrons, cross-field amplifiers, klystrons, traveling wave tubes and thyratrons are all designed to meet strict military and commercial specifications. This background provides Litton with the expertise and technical capabilities to rebuild and repair UHF-TV klystrons.

LITTON ELECTRON DEVICES
1035 Westminster Drive / Williamsport, PA 17701

Litton

Consider the following list of capabilities:

- Complete rebuild or repair of Series 89X, 95X, and 755X UHF-TV Klystrons
- Prompt inspection and return of Evaluation Report
- Quick turnaround of repairs
- Rebuild/repair to specification standards
- ACE gun provided on all rebuilds
- Tubes fully tested to assure performance
- New tube warranty

- Tuned to specific channel frequency
- Shipment from stock in many cases
- · Cash/credit for DUDS
- Technical back-up and service
- 800 number for easy access to service
- Also prepared to provide the L-4945A deuterium filled, double gap ceramic crowbar thyratron (equivalent to the EEV CX-2708)

Call our UHF-TV HOTLINE at **800-861-1UHF** for pricing, stock availability, DUD purchase, questions, technical service, data sheets and tube information. Or fax us at 717-326-5816.



Understanding wireless microphones

At the receive end, a number of different physical arrangements are possible. The most common is an AC-powered, single-channel (usually rack-mounted) receiver, with antenna(s) mounted directly onto the back panel. Mic- and line-level outputs are usually provided on XLR connectors, allowing the receiver to be connected to a mixer just like any mic or other wired audio source. A number of manufacturers now offer half-rack receivers or combine two receivers into a single rack unit, in some cases sharing antenna(s).

In larger systems, multiple wireless microphones may be used. Naturally, each wireless mic in such a system requires its own RF channel, and if multiple mics are to be used simultaneously, then multiple receivers are required to capture each signal independently. This can amount to a veritable forest of an-

tennas, so master antenna systems have been devised for such applications. These use either active or passive RF splitters to allow connection of multiple receivers to a single antenna system.

A final class of receiver is the portable, battery-powered type. This approach allows both ends of the wireless link to be mobile. It has become quite popular

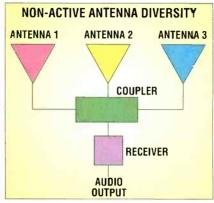


Figure 1. Non-active antenna diversity uses widely spaced antennas that are passively mixed by the receiver.

among two-person ENG crews, allowing a reporter to move freely with a hand-held wireless mic, and a camcorder operator to easily follow with a portable wireless receiver mounted on the camcorder, feeding the received mic signal to the camcorder's audio input.

Diversity reception

Wireless mics in the United States operate in a number of spectrum bands. Most professional systems use transmission frequencies in or near either the VHF or UHF TV broadcast bands. Lowpower (in the milliwatt range) narrowband, analog, monophonic FM transmission is used by practically all systems today.

Like any RF transmission system, reception problems can be caused by fading or interference. Because the distances between wireless mic transmitters and receivers are usually short, fading from lack of overall signal strength is



usually not a problem. If transmission frequencies are properly chosen (more on this later), interference from other sources can also be avoided in most cases. The most commonly encountered problem in using wireless microphones is fading from multipath — which could be considered a "self-induced" form of interference. With wireless microphones, multipath is usually caused by reflected energy from room boundaries, sets or columns, particularly those near the mic or the receive antenna. For this reason, it is far less of a problem when wireless mics are used outdoors. In outdoor applications, interference from other RF sources can be more problematic.

Because of their shorter wavelengths, UHF systems can exhibit more instances of multipath than VHF systems might have within a given space, but the area affected by each UHF null is typically smaller. Conversely, VHF systems may encounter fewer multipath locations,

but the effective area of any null will likely be larger.

The solution to both systems' multipath problems can usually be found in the technique called *diversity reception*. Multiple receive antennas (typically just

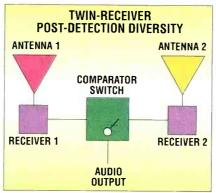


Figure 2. This approach switches between duplicate receiver sections to obtain the better-placed antenna's signal.

two) are placed at different locations, and connected to the receiver. This allows a variety of transmission paths to be established, which statistically reduces the possibility of a deep fade caused by multipath interference. Diversity antennas for VHF systems should generally be spaced somewhat further apart (a few feet) than UHF antennas (a few inches is usually adequate).

How wireless microphone receivers accept and process the signals from diversity antennas varies widely. The simplest, generally referred to as passive or non-active diversity, uses widely separated antennas (sometimes three or more) and combines them passively to a single receiver. (See Figure 1.) While this reduces the possibility for total fading, all antennas are feeding the receiver at all times, and their combined signal is almost never as good as a single, unimpaired path would be.

A more common approach among diversity receivers today uses an active switching approach. One way to do this uses two RF sections, each con-



Understanding wireless microphones

nected to its own antenna. (See Figure 2.) Both detectors' outputs are fed to a single demodulator, which chooses the better RF signal via a comparator. (Other systems add redundancy by using two complete receivers, placing the diversity switch downstream of the audio sections.)

A less-expensive variant simply switches between incoming RF signals from two antennas, ideally feeding the stronger signal to a single receiver. (See Figure 3.) In practice, however, some of these systems only monitor the active antenna, and when its signal begins to fade, the system switches to the other antenna — which may have an even worse signal at the moment. Generally, this will cause the receiver to quickly switch back to the first antenna, but an additional degradation of the output signal may have been caused in the process.

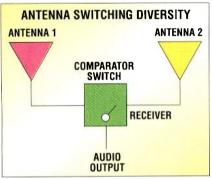


Figure 3. To reduce cost, this method tries to switch the stronger signal from two isolated antennas to a single receiver input.

To solve this problem while keeping costs reasonable, a more sophisticated style of single-receiver design monitors both antennas' signals continuously. In one system's case, instead of simply switching between antennas, the two incoming RF signals are combined with continuous phase correction. (See Figure 4.) Although this places some limits on how far apart the receive antennas can be spaced (to remain within the range of the phase correction circuitry), it can successfully optimize reception conditions where other single-receiver systems might have difficulty.

Note that the use of a single receiver allows some manufacturers to keep their systems' costs low, while others apply the method's efficiency toward the creation of a single, high-quality receiver.

Incidentally, multimic systems using master antennas can (and typically do) take advantage of diversity reception by using dual master antennas and dual RF dividers to feed each receiver's diversity inputs. The distance between these (or any wireless mic system) antennas and their receivers should always be minimized to avoid excessive cable losses. When cable distances of longer than 25 feet for UHF or 50 feet for VHF systems are required, a low-loss cable should be used.

Signal quality and interference

The use of narrowband FM channels has an impact on the fidelity of wireless mics. In the past, even the best systems were noisy and limited in high-frequency response. Today's top performers use companding and other complementary signal-processing techniques to improve S/N and audio bandwidth. It is not uncommon for even mid-priced wireless systems of recent vintage to rival the audio quality of typical wired mics.

The popularity of wireless mics has created some new problems, however. Their ever-expanding use means more potential for interference. Therefore, proper channel selection has never been more important.

Frequency coordination for shareduse channels, along the lines of what broadcasters do with RPUs today, may be warranted in major markets. Many theaters have permanent installations or touring shows that use wireless systems. If your studio happens to be adjacent to such a facility, or if you're doing an ENG shoot in the vicinity, interference between wireless microphone systems may result without proper frequency coordination.

A related problem occurs when multiple wireless mics are used on a project simultaneously, such as is common in today's Broadway-type shows. In these cases, not only must each mic have its own channel, but the channel spacings must be adequate and harmonic multiples (2A-B and the like) must also be avoided. Touring shows (or traveling broadcasters) must also cope with the differing broadcast TV channel allocations in each market they visit. For the

20+ wireless-mic shows that are commonplace today, it's easy to see why computer programs have been developed to determine frequency selections.

A related development in wireless mic technology is the frequency-synthesized oscillator, which allows tech crews to change wireless mic and receiver frequencies in the field with the flick of a switch, instead of exchanging hardware or plugging in crystals.

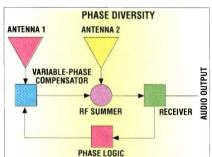


Figure 4. Active phase diversity keeps both antennas active for a stronger signal, with continual adjustment of the phase relationship between antennas via microprocessor control.

Even when all these practices are observed, intermodulation can still occur in multimic systems when miked talent approach one another and two active transmitters are placed only a few inches apart. In this case, the intermodulation takes place in the *transmitters*' final stages.


Distance between transmit and receive antennas can also have an unexpected impact. With some of today's more powerful wireless-mic transmitters, too close a placement of receive antennas can cause overload in the receiver (or active antenna distribution system). This can result in non-linear behavior (typically intermodulation) or desensitizing of receivers.

The future

Wireless mics are one area where digital audio has yet to find a warm welcome. Yet the digital future may affect wireless mic systems via the entrance of digital *television*.

Note that if current plans advance to reality, a portion of the VHF TV band will be reallocated to non-broadcast applications. Although wireless mics have always shared the band on a secondary basis, this coexistence was possible because the two services were populated by a few fixed, high-pow-

Telemetrics Goes The Distance.



Several feet to several miles. It's the range of distance Telemetrics delivers to turn your ENG cameras into full featured EFP cameras for the field and the studio. With direct docking camera adapters -- factory set-up ready to plug and play. And the compatibility to interface with virtually any video format including digital. It's the level of performance you would expect from the people who invented triax and coax camera control technologies.

For composite video, there's the Telemetrics TM-925C triax system. It maintains signal integrity over the longest cable runs (5000 feet*). And offers comprehensive camera set-up and adjustment capabilities, along with video, return video, microphone audio, intercom, tally, and genlock -- plus power. It's the industry standard for quality and performance. For component video, Telemetrics TM-9660 Triax System offers all the same functionality. With all the benefits of component video transmission to a distance of 4000 feet.

If you're working with coax, the Telemetr cs TM-9255A Ccax System delive's cost-effective camera remote control capabilities at distances of 1500 feet. Plus power for the camera and a large studio viewfinder. Telemetrics also offers the TM-9525 Dual Coax/Fiber System. This highly versatile system employs dual coax cables up to 500 feet and can be cost-effectively interfaced with 15MHz unidirectional fiber optic transceivers for long distance camera control without the use of repeaters.

Get more mileage from your ENG cameras. With Triax and Coax camera control systems from Telemetrics. They go the distance. For more information call 201-848-9818, or fax 201-848-9819.

Telemetrics Inc.
CAMERA CONTROL SYSTEMS

Telemetries Inc., 6 Leighton Place, Mahwah, NJ 07430, U.S.A.

Circle (28) on Action Card

Understanding wireless microphones

ered transmitters (television) and many mobile low-powered transmitters (wireless mics). If the VHF band is reallocated to personal communications services, then both of the services sharing the band will use many low-powered mobile transmitters — a far less desirable arrangement for peaceful coexistence.

Today's lower interference potential

in the UHF band has already prompted many manufacturers and users to move there for their wireless mic applications. But the UHF situation will also change due to ATV — and even sooner in the process — as new ATV stations sign on, mostly in the UHF band. New PCS allocations are also moving into the UHF wireless mic spectrum.

Time will tell whether either of these ATV-related issues become real mat-

ters of concern for wireless mic users. In the meantime, broadcasters will continue to unfetter themselves from their audio cables and use wireless mics to help them get more mobile.



Circle (105) on Action Card

In-ear monitoring

By Skip Pizzi

A new form of stage monitoring for performing musicians is replacing traditional wedge and sidefill stage monitor speakers with high-quality earphones. Referred to by a variety of names — earphone monitoring, personal monitoring or *inear monitoring* (IEM) — this relatively recent innovation has been embraced by the concert music industry.

The equipment used for IEM is available in a variety of forms. Both wired and wireless systems are in use, as well as single earpiece and double earpiece units. Most musicians prefer double earpiece systems because of their greater isolation and their ability to provide a stereo mix.

Wireless monitoring systems use some of the same frequencies allocated to wireless mics. Because these frequencies differ around the world, it's important to verify that any wireless monitoring system is legal where you're using it. This will keep you out of trouble with the authorities and minimize your chances of being interfered with by other incompatible

To maximize isolation and comfort, some IEM system manufacturers offer custom-molded earpieces. The user is generally fitted by an audiologist who makes wax impressions of the ears, a quick and painless process. The impressions are sent to the IEM manufacturer who assembles the custom earpieces. In some cases, the earpiece color can also be matched to the user's skin tone, with matte finishes applied to reduce reflections. This makes the earpieces less visible to audiences.

Most systems allow the user to adjust his or her own volume, typically on a beltpack unit. Some earpieces also offer adjustable porting for tailoring of frequency response by the user. It's also important to guard against hearing dam-

age from IEM. Most systems include protection limiting in their transmitters for this reason. Wireless receivers should also include adequate muting so that no loud pops or noise bursts occur when the RF signal is lost.

Because each IEM wearer has a personal monitoring system, separate monitor mixes — and separate RF channels for wireless systems — are required. This requires a multi-output mixer and makes multiple wireless monitoring systems subject to the same harmonic interference problems as multiple wireless microphones (see main article). Some high-end wireless systems offer the ability for transmitters to automatically program receivers to selected frequencies.

Applying these advantages to broadcasting

Recently, some broadcasters have begun to adapt IEM for use with *interruptable foldback* (IFB) systems of wired and wireless designs. The high-quality, stereo audio that IEM systems provide to musicians fits in nicely with the improvements in aural fidelity that the latest generation of IFB systems are delivering to broadcast talent and crews.

As a result, some new IEM features directed at broadcast IFB applications have been introduced. These include greater immunity to RF interference, products designed for permanent rather than touring applications and increased flexibility for placement of transmit antennas for wireless IFB. The latter involves the use of an active transmit antenna that incorporates the transmitter stage. This allows it to be placed inside a venue near the receivers, which may be at some distance from the truck or control room where IFB signals originate. Without this capability, RF losses in the cable between the wireless IFB


transmitter and its antenna might be excessive.

For on-camera (as opposed to on-stage) use, even more effort has been placed on making the earpieces less visible. First, a single earpiece is often acceptable to broadcast talent because isolation from on-stage sound is generally not a problem, and a stereo IFB mix is usually not required. The latest systems have also involved miniaturization. One receiver looks like something straight out of *Mission Impossible* — the single-piece unit is the size of a pencil eraser that includes antenna, receiver, battery and earpiece and simply pops into the user's ear canal.

IEM systems also can be used by broadcast crews when they require more isolation or higher-quality, stereo audio

than traditional headsets can provide (such as on-field boom or parabola mic operators at sporting events).

The combination of today's new IFB technology (including wireless systems) with IEM can add significant additional flexibility and quality to broadcast monitoring systems, for fixed and remote applications.



The Radio Station I.D.S. is a UHF wireless IEM system from Garwood Communications that can be used internationally.





Cable Control Frame

Clear Sailing. Now is the time for system operators to set a course for Panama. Motorola's new Panama™ Chip Set has been created exclusively for the cable industry to provide a reliable, efficient link from broadband networks to the world of telephony and beyond. An integral part of CableComm technology, the Panama Chip Set clears the communication passage to system operators and establishes a new route filled with oceans of untapped revenues.

This advanced Panama Chip Set, embedded in CableComm Cable Access Units, provides operators cost efficiency through unprecedented spectrum and power management. Developed from the ground up by Motorola, this new component combines all of the company's core competencies. With their unmatched RF expertise, their position as the world's largest manufacturer of modems and industry Jeading semiconductor technology all integrated into one product family, Motorola's CableComm technology will take your system right into the land of opportunity. Now, with the incredible efficiency and reliability of the Panama Chip set, Motorola has contributed yet another of its core competencies to this next wave of advanced service offerings.

System operators your ship has come in. Once again Motorola's foresight has brought forth a new generation of revolutionary and reliable technology. So steer clear of other systems' dire straits and focus on THE total system solution. Motorola's CableComm technology; now featuring the Panama Chip Set.

http://www.mot.com/multimedia • 800-2WAY-HFC • 847-632-3409

🔌 and Motorola are registered trademarks of Motorola, Inc. CyberSURFR" and Panama" are trademarks of Motorola, Inc. ©1996 Motorola, Inc.



What you never thought possible. 184

Digifiel audio Siverys medic

Keeping up with digital audio recording formats is a full-time job.

By Terry Skelton



THE BOTTOM LINE:

New recording media and their increased storage densities have prompted manufacturers to launch a variety of new systems for digital audio storage. As this occurs, broadcasters' need to maintain compatibility and easy interchange of audio media among facilities is becoming more difficult. \$

n the past, audio recording media choices were relatively simple for the broadcaster. Quarter-inch tape was the standard. You could even play a two-track stereo tape on a full-track mono machine. The only real variable was which one of two tape speeds you used. To be completely exhaustive, the only other audio decks that a typical (non-multitrack) broadcast facility needed were audio cartridge and cassette machines. Coping with multiple formats was generally more of a problem on the video side of the operation.

In the digital age, all that has changed. Now the industry is filled with many different media (both for audio and for video, but lately with audio taking the lead in digital media types). What's more, a given physical media may be used with different and incompatible recording formats.

Today, many different devices vie for the same job in the broadcast facility, each using different media and approaches. Not only is this complicated, but it seems to be changing almost daily as companies improve their products. Some pieces of digital audio equipment are already into their fourth or fifth generation of software.

Formats du jour

Table 1 is a scorecard of today's audio storage media. Note that the video cassette, open reel tape and DAT are the only media that were not designed as computer products. The "general-purpose" nature of the computer-peripheral systems has allowed different manufacturers to develop independent applications for them,

Above: The Sony MDM-X4 represents a new generation of inexpensive, integrated portable studio systems, using MD-Data media for four-track digital audio recording.

FFVs IOT installed base grows weekly!

Over 300 EEV IOTs are in operation, with more on order. EEV IOT equipped transmitters are operating in more than 20 countries throughout the world.

EEV IOTs have proven lifetime!

EEV IOTs have provided more than 4 million hours of service since their introduction in 1991. Individual tube lives well in excess of 20,000 hours have already been achieved and are increasing daily.

EEV

Energy Savings

With more than 4 million hours of operation, EEV IOTs have already saved UHF broadcasters more than \$12M in energy costs.

Cost of ownership

Based on known device lives, IOT technology provides the lowest cost of ownership for UHF transmitters at all powers from 10kW and above.



Substantial family growing all the time!

Whatever power you want between 10 and 60kW. EEV has an IOT to meet your needs.

There are others. but can they match EEV?

Check the achieved lifetimes of EEV IOTs.

Check the product support EEV provides to its customers.

Check EEV's track record.

Contact EEV today for an infopak.

EEV POWER

USA: FEV Inc. 4 Westchester Plaza Elmsford NY 10523 Tel: (914) 592 6050 or 'Toll Free' 1-800-DIAL-EEV Fax: (914) 682 8922 CANADA: EEV Canada Ltd., 6305 Northam Drive, Unit 3, Mississauga, Ontario L4V 1H7 Tel: (905) 678 9811 Fax: (905) 678 7726

UK: EEV Ltd., Waterhouse Lane, Chelmsford, Essex CM1 2QU, England Tel: (01245) 493493 Fax: (01245) 492492

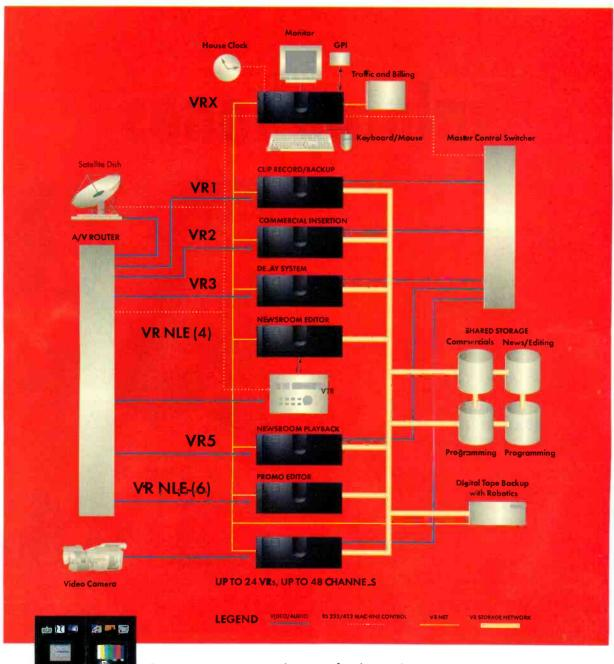
Subsidiary of the General Electric Company plc of England 88C

Circle (30) on Action Card

HIGH QUALITY DIGITAL EDITING IS FINALLY WITHIN YOUR GRASP.



WHY TOTAL REDUNDANCY? WHY TOTAL REDUNDANCY?



Because you can never be too safe. The VR disk-based broadcast system incorporates multiple redundancy strategies – including RAID fault tolerance technology – which eliminate any single point of failure. And that means an integrated digital solution with total redundancy and absolute reliability. Is it possible to have too much of a good thing? Choose a VR system and you won't ask twice.

What digital ought to be.

Understanding Wireless microphones

Wireless mics are setting broadcasters free. By Skip Pizzi

THE BOTTOM LINE:

For broadcast crews interested in going mobile, the wireless microphone is a welcome tool. Once considered so problematic as to be rarely worth the trouble, today's wireless systems are being used in the studio and the field almost as commonly as their wired brethren. \$



Wireless microphones allow ENG crews to move freely and independently.

A

s their prices drop, reliability improves and audio quality increases, wireless mics are finding increasing applications for broadcasters. They have helped TV talent and techs increase their mobility, eliminating yet another of the boundaries that previously tethered TV production. To best understand their use, a review of the basics is a good place to start.

Physical designs

Wireless mics come in two basic physical varieties: hand-held and lavelier. A hand-held wireless mic incorporates its transmitter into the body of the microphone, operating as a single unit. A lavalier system uses a standard lavalier mic, which connects to a separate bodypack transmitter. (The transmitter is usually concealed in a pocket or worn inconspicuously by the talent.)

An alternative to the hand-held mic is the transmitter pod. It is a small wireless transmitter with an integral XLR connector that simply plugs into the end of any microphone, turning it into a one-piece wireless system for hand-held, boom or mic-stand use.

INTRODUCING DIGITAL-S FROM JVC.



In the race to satisfy the demands of the digital age, IVC finishes

first with Digital-S - the first affordable, high-quality, digital video recording and editing system.

How affordable is Digital-S? It's comparably priced to the lowest cost component analog system. But that's where

the similarities end. Because when it comes to high-end performance, Digital-S produces an image that is far superior to any analog system, any 4:1:1 digital format, and rivals the

highest priced digital systems. It achieves and sustains this astounding picture quality even through multi-generation dubbing by utilizing 4:2:2 8-bit component processing, and Completing the line is the BR-D50 Player, and flexible BR-D51 Player with S-VHS playback.

When it comes to flexibility, Digital-S reins supreme. For starters, Digital-S is the first and only system in its price range to offer video pre-read*, an incredible feature which enables layering and A/B roll editing with only two VTRs

> instead of three. Equipped with RS-422A congrol interface, it provides seamless integration with computer editing, graphic tools, plus S-VHS or Betacam systems. The system's

BR-D51 Player boasts S-VHS playback capability so you can utilize your present tape library. Plus, the Digital-S system is also applicable to disk-based, non-linear editing systems

> of the future. Complete with analog inputs/outputs: zomposite, Y/C, Y, R-Y, B-Y and XLR audio, as well as digital inputs/outputs: SMPTE 259M and AES/EBU, Digital-S lets you take advantage of maximum performance with the minimum amount of degradation in either digital or analog environments.

Whether it's a high-end broadcast environment or a budget-conscious corporate setting, the picture quality and affordable price of Digital-S make it the perfect

choice for any application. The revolutionary Digital-S from JVC. Today's most aggressively-priced, high-quality, digital recording and editing system. For more information, visit our Internet web site at http://www.jvc.ca/jvc/ or call

1-800-JVC-5825 and mention

Product Code 187 () . PROFESSIONAL (* Pre-read is only available on the BR-D85.)



a very mild 3.3:1 compression ratio that yields a 50Mbps data

rate. And these technological advancements have been applied equally to both acquisition and editing. For acquisition, Digital-S introduces the extremely versatile BR-D40 Dockable Recorder. For super high-end editing of tapes, you have a choice of two powerful Editing Recorders, the BR-D85 with pre-read and digital I/O, and the very economical BR-D80.

Digital audio storage media

which has added to the current lack of standardization. In many cases these manufacturers felt they could move into the relatively small and "closed"

professional market without waiting for an industry-wide standard format to develop a different strategy than they might have taken for the much larger and "open" consumer market.

Other manufacturers have stuck with well-established media or they have formed alliances with other vendors to offer some level of compatibility. In another growing trend, formats originally intended for consumer use have been redirected or adapted for professional applications (for example, DAT, CD-R and MiniDisc).

In the case of computer peripherals, even the use of the same media (such as magneto-optical [MO] discs) by two different manufacturers does not imply compatibility between their systems due to differing file formats. This is akin to the difference between PCs and Macs, which can both use 3.5-inch floppy disks, but usually not in an interchangeable fashion.



The Studer D424-2 is an example of a two-track disk-based mastering recorder that uses standard 5.25-inch MO media. but a proprietary recording format.

Of the audio media products that are interchangeable, DAT is certainly found in greatest proliferation today, and is the current de facto exchange format of the professional audio industry. CD-R is a fast-rising second, with MiniDisc (MD) a distant third. Among multitrack formats, two different modular digital multitrack (MDM) systems each

> enjoy wide-ranging interchange, with multiple manufacturers producing equipment for each format. The ADAT format is now supported by Alesis, Fostex and Panasonic, with the DTRS format supported by TASCAM and Sony.

> Some products enjoy a more limited form of interchange, allowing transfer of basic audio data from one company's machine to another, but losing other identification, editing and cuing ("auxiliary") data.

> This creates an environment that gives users three choices: 1) Buy from a company that unilaterally offers all the different

products you'll need (such as field recorders and control-room playback machines); 2) Buy systems that use interchangeable media and formats (such as

MEDIA	FORMATS	TRACKS	COST (per track-minute)*	COMMENTS
Video cassettes (S-VHS, Hi-8)	ADAT, DTRS	8 per tape; can be linked up to 128 max.	\$0.01 - 0.05	Linear access, widely available, inexpensive; limited archival life; extended-resolution adapters available
Open reel tape	DASH	2 to 48	\$0.07 - 0.09	Physically large, tape easily damaged, expensive, linear access; low error rate, relatively robust archive extended resolution available
DAT	Nagra-D	2 to 4	00.04 0.04	
DAT	DAT (audio), Data-DAT	2	\$0.01 - 0.04	High capacity, widely available, inexpensive; limited archival life; linear yet fast access; extended record-time option
CD-R	Red book, Orange book II	2	\$0.05 - 0.07	Random access, but somewhat slow; playback (Red book) possible on any CD player; good archival robustness
Hard disc	.WAV, .SND, .AIFF, .AU, others, and many proprietary file formats	Essentially unlimited; typically 2 to 8 per drive	\$1.40	Fast random access, large capacity; limited life span; fixed and removable types available; expensive as permanent storage
MO (ISO standard)	Same as hard disc	Same as hard disc	\$0.20	Robust, easily transportable, two-sided, high density; reasonably fast random access; relatively expensive system
MO (Sony)	MS Disc (Sony proprietary format)	2	\$0.40	Same as ISO-std MO, except one-sided and allows up to 2.5x real-time operation for simultaneous rec+play
Magnetic disc cartridge	Bernoulli, ZIP, JAZ	typically 2; up to 16	\$0.50 - 0.75	Fast random access, robust, relatively inexpensive and high-capacity removable format
Floppy disc (3.5 inches)	DCR 1000 (Fidelipac proprietary format)	2	\$0.50	Mandatory apt-X100 data compression; typically one-cut-per-disc application; random access
PCMCIA cards	I, II, III; RAM or hard disc	1 or 2	\$6.00	Small, robust media; limited capacity and expensive systems; fast random access; mandatory data compression
MiniDisc (audio)	MD standard (ATRAC coding)	1 or 2	\$0.08	Small, robust, inexpensive; ATRAC data compression mandatory; random access
MiniDisc (data)	TASCAM; Sony	4, possibly 8 in future	\$0.15	ATRAC compression; limited interchange between formats

Table 1. A list of current digital audio storage media and formats.

NETWORKABLE

EXPANDABLE

BULLETPROOF



Looking for a broadcast server to get you on air today and keep you there? You should give the HP MediaStream broadcast server a shot.

Our bulletproof architecture is engineered to maximize dependability today. And minimize problems adapting to a changing industry. A single server provides 6 channels and nearly 50 hours of storage. And HP servers can be easily networked — allowing you to add even more channels and storage as you go. Plus, our opensystems approach ensures compatibility with a wide variety of third-party hardware and software vendors.

Combine all that with HP's 24-hour service and support, and you're looking at the most reliable server money can buy.

But don't just take our word for it. Ask the

engineers at KCRA in Sacramento. Or MTV Europe in the U.K. Because from Arizona to South Africa, broadcasters around the world count on HP's broadcast server every day. And it hasn't let them down.

It's engineered to meet your broadcast needs well into the future. But at \$100,000, it's priced to fit your budget today.

For free product literature with more information, call 1-800-FOR-HPTV, Ext. 1632 today. You'll find out what HP's broadcast server can bring to your station, both now and in the future.

If you're looking to invest in a server you can count on, take a look at the HP MediaStream broadcast server. Then give it your best shot.

There is a better way.

\$\frac{Starting at}{100 K}



©1996 Hewlett-Packard Co. TMVID617/BE



Digital audio storage media

DAT); or 3) Buy multiple, incompatible systems and be prepared to cope with real-time transfers and loss of auxiliary data.

Most of these choices will be predicated on the specific application that the user has in mind for a recording device. Putting aside the general-purpose computer-based products and full-blown digital audio workstations (DAWs) — which are easily the subject of an entire separate study — this analysis considers only audio media that reasonably allow

transport of equipment and recordings. These types of systems can be applied to all areas of audio that involve acquisition, storage or editing.

Field acquisition

Until recently, digital field acquisition of audio was essentially limited to DAT. This is still a good choice, especially considering the costs. The medium is physically small, reasonably priced and has a high capacity. For voice work, the half-speed feature offered by some machines (32kHz sampling, 12-bit resolu-

tion, stereo) allows four hours of stereo on one \$7 cassette. Portable DAT recorders are available in a wide range of sizes, types and price ranges, including some with SMPTE time-code capability. The primary drawbacks are access time (somewhat long when compared to discbased systems), transfer time (generally limited to real-time at present) and battery life (fairly short on some portable units). There are also some nagging questions about the archival longevity of DAT.

A few manufacturers are trying to apply computer memory devices to the acquisition process. These include use of PCMCIA cards and removable hard drives. Two European manufacturers, Maycom and Nagra, have introduced portable PCMCIA RAM-card recorders, while Studio Audio's SADiE Mobile uses a removable hard drive. After returning from the field, the RAM cards or removable hard discs from these systems can be connected directly to computer-based studio production equipment via a parallel interface or docking port, allowing instant editing access with zero upload time. Alternatively, the portable units' data can be file-transferred to the fixed computer system at a faster than real-time computer bus speed.

Removable hard drives may exhibit some ruggedness limitations under stressful field conditions, while the RAM card may be practically indestructible. Cost and size per minute of storage for both of these media types are still relatively high as well.

Another approach toward solving the shortcomings of DAT comes from Denon, which makes a portable pro MD recorder, the DN-80R. In addition to the standard RAM playback buffer intrinsic to all MD machines (which allows uninterrupted playback when the unit is moved, bumped or otherwise subjected to physical shock), the DN-80R includes another, larger RAM buffer for similar protection during recording, the only MD machine to offer such a feature. (It also includes additional physical shock protection, adding some size and weight to the unit.) At a lower price point and smaller size, Sony offers an MD deck designed for reporter's use, but without the record buffer or extra shock protection, and is equipped with consumertype connectors.



If You're Getting Bad Reception, the Answer Is Clear.



Before imageLock

Your TV picture can sparkle without double images, shadows or ghosts.

There's nothing more frustrating. You're curled up on the couch with your favorite snack as you turn on a great show or movie...only to be met with a blurry, distorted picture. You can fiddle and fuss with the controls, wiggle the antenna... but the problem won't go away. Now, there's finally something you can do about it: imageLock™, the simple solution to the oldest of TV reception problems — ghosting.




imageLock is Emmy® Award-Winning Technology.

In 1995, imageLock technology won an Emmy® Award for its effectiveness in restoring picture clarity. Now you can put this award-

winning technology to work in your own home to improve the quality of almost everything you watch on TV.





imageLock solves bad reception from antenna and cable.

Yes, even cable subscribers can experience poor reception, as some of you well know. But imageLock is designed to decode the Ghost Cancellation Reference (GCR) signal sent by broadcast and cable networks throughout the U.S. This eliminates signal contamination from cable and antenna by digitally restoring your picture to optimum clarity. So put this advanced Emmy® Award-winning technology to use in your own home. The result will be the sharper, clearer picture you've always wanted. And we back this promise up with our no questions asked 30 day return policy. Your satisfaction is always completely guaranteed.



After imageLock

Easy to install and use.

Easy to follow instructions will come with your shipment showing you how to hook **imageLock** to your TV through your VCR. Plus, you'll have a toll-free hotline to call with any questions or problems. Magnavox is committed to helping you every step of the way.

Once **imageLock** is installed, you will see an end to blurring, ghosting, color distortions and most other reception problems forever...or your money back.

AVAILABLE EXCLUSIVELY FACTORY DIRECT FROM

MAGNAVOX

Your satisfaction quaranteed.

There may be reception problems in your area that imageLock cannot overcome. If that proves to be the case, simply return it within 30 days for a full refund, including shipping and handling. But chances are excellent that imageLock can give you the clear, clean picture you've longed for. You're invited to put imageLock to the test for 30 days without risk or obligation.

CALL NOW TO ORDER:



1-800-446-7860

Six Easy Payments of \$32.95

Ext 10

Plus \$7.95 Shipping and Handling and any applicable tax. VISA and MasterCard accepted.

Performance may vary according to broadcasting and ghosting conditions. Requires transmission of the GCR signal by broadcast and cable networks. Television images are simulated.

Digital audio storage media

There is also one open-reel, four-track digital recorder made by Nagra (the Nagra-D) that is gaining popularity for high-quality, on-location music recording or film and TV dialog recording.

On the air/master control

Broadcasters have probably been using digital audio storage systems in the on-air and master control areas longer than in any other application. Here again DAT has been the most common, often

used for time-shift recording and playback of musical themes or other audio spot announcements. DAT machines have been known to mute during on-air playback, however.

Broadcasters also have been getting good use out of the recordable compact disc (CD-R, also known as CD-WO for "write-once"). It's now affordable, easier to use, and can be played back on even the cheapest of consumer CD players (see notes below). Blank CD-Rs are available in 63- and 74-minute lengths

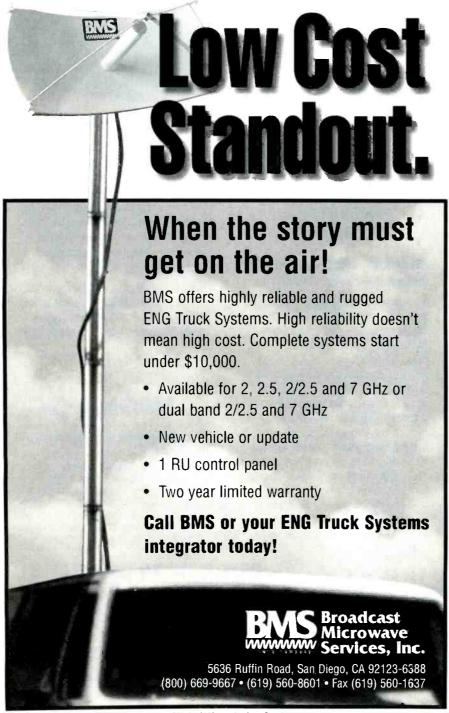
(550MB and 650MB respectively), and you can put up to to 99 cuts on them. Under the Orange Book II specifications (the latest standard for CD-R), it is no longer necessary to record the entire CD and its permanent table of contents (TOC) in one pass. Cuts can continue to be added until either the 99-cut limit or recording-time capacity is reached. A recorded CD-R cannot be played on a standard CD player until the permanent TOC is added, which makes the disc "Red Book-compatible" (the original standards document for audio CDs).

There are a few ways around this rule, however. Some professional CD players will play CD-Rs without permanent TOCs. Alternatively, some CD recorders can write a *pre-TOC*, whereby time-based "sectors" (of 10, 30 or 60 seconds) are used to pre-format the disc. This allows the CD-R to be immediately playable on any CD player, and audio cuts can continue be added to the disc by any CD recorder until time or sectors run out.

Another benefit of the CD-R is that it is easy to make as many copies as you need of announcements, bumper music, promos and the like for all your control rooms, production suites, trucks and sister stations. CD-Rs can also be used for LP dubs, archival recordings, demos and vanity copies of guest-artist appearances.

Several companies have introduced two-track audio mastering recorders using removable MO discs. The advantages with these include fast access time, a non-contact medium and long archival life. High-resolution recording (up to 24 bit) is also offered. Medicosts are high compared to DAT, however, and the recorders are somewhat expensive. Each of these systems is proprietary, so no exchange between different manufacturer's products is possible. Some systems even use proprietary MO media.

Also in use in control rooms for five or six years has been the digital cart machine, such as 360 Systems' DigiCart. Using a removable Bernoulli computer disk and/or a non-removable hard disc, the DigiCarts offer instant start, high-fidelity and random access, plus simple editing and sequencing capabilities. Dolby AC-2 data compression is optional.




Covering
thefield
Swith
Sony's
new
Betacam SX
DIGITAL
VIDEO
equipment



Betacam equipment proves a Winner at the 1996 Summer Cames

CBC Newsworld relies on new Sony equipment



For two weeks this summer, CBC Newsworld provided nearly 17 hours a day of Summer Games coverage to Canada with Sony Betacam SX equipment.

SXTM

HE 1996 Summer Games saw some spectacular successes for Canada. And, to bring the Games to the Canadian public, the Canadian Broadcasting Corporation's Newsworld, Canada's 24-hour cable news network, utilized the Sony Betacam SX system for its ability to handle the immense workload with speed, flexibility, efficiency and power. The Sony Betacam SX system got a punishing workout at the Games: CBC Newsworld, Canada's leading supplier of live news programming, was onair about 17 hours a day for two weeks, with the Betacam SX equipment in constant use.

"The Sony equipment performed beautifully," says Clive Valentine, CBC's manager of operations for TV News, from Atlanta. "Most of our 15-minute, hourly highlights package *Atlanta This Hour* is fed directly from the SX machines."

CBC Newsworld went full tilt, using Betacam SX equipment in Atlanta. Ten Sony Betacam DLE-110 Live Editors, each with a dedicated Betacam SX DNW-A100 Hybrid Recorder with five hours of hard-drive storage, were used to create "hot highlights" packages of events that were fed to air almost immediately after they took place.

CBC Newsworld also used four other DNW-A100 Hybrid Recorders in configuration with "quick cuts" and serial digital edit suites, and a fifth Hybrid Recorder for playback. In the field, CBC Newsworld used three DNW-7 Betacam SX camcorders to shoot backgrounders and interviews.

The speed and flexibility of the Betacam SX DLE-110 Live Editor and DNW-A100 Hybrid Recorder were a perfect match for CBC Newsworld's mandate at the Summer Games. As Canada's exclusive cable TV network for the Games, CBC Newsworld was not allowed to compete with host CBC-TV's own "live-to-air" feeds and was limited to playing to air only delayed material. But, with the speed of the Betacam SX equipment, sometimes the delay was measured in mere seconds. That speed was one of the main factors behind CBC Newsworld's decision to go with Betacam SX equipment.

"CBC Newsworld wanted a transition from traditional editing into the nonlinear world that would

be intuitive for their operators and that would be fast for news and for live events and information gathering," explains CBC Newsworld senior system technologist Eric Milotzki. "A fast turnaround time was one of the bottom lines. And the Betacam SX format allowed us either to simultaneously record and play back or record and edit from the same Hybrid Recorder on a single workstation. This allowed us to package highlights of events as they occurred and then immediately play them to air."

An example of this kind of speedy turnaround took place on the evening of Day Five, during the thrilling women's 200-meter individual medley. Using the Betacam SX equipment, CBC Newsworld got the event to air 15 seconds after it occurred.

In addition to generating 15-minute highlight packages every hour throughout the day from 9:45 a.m. to 1:45 a.m., the Betacam SX DLE-110 Live Editor and DNW-A100 Hybrid Recorder also gave CBC Newsworld the speed and flexibility to react quickly to big events or unexpected incidents, without waiting for the 15-minute highlight window. That's how CBC Newsworld was able to respond promptly to the Canadian gold-medal win in the 100 meters and, again, when they won the 4x100 meter relay.

It was already a pressure-cooker with the stress of putting together the highlight packages every hour," says Milotzki. "All of the edit suites were working like crazy. But we knew this race was going on, so we were recording the feed on the Hybrid Recorder and editing it at the same time.

"It was tense, because it was a major world competition and the single largest track event at the Games. So it was a big deal when a Canadian won it...and we had the highlights right away. Because the Sony Betacam SX system was so flexible, with all that going on, we were still able to put out truly important events, right after they happened"

CBC Newsworld also produced the flagship *CBC*Morning News live from Atlanta and numerous onehour programs, including a nightly news special,
phone-in show, and interviews with athletes and their
families.

"The Betacam SX equipment allowed us to use our time efficiently," says Milotzki. "Because of the simultaneous record/playback and record/ed t, Betacam SX equipment freed our operators to do other things. You could have one editor driving a couple of workstations — editing on one and recording on others."

According to Jean-Paul Creignou, Sony Electronizs* product development manager for Betacam \$X products, CBC Newsworld's use of the DLE-110 Live





The Betacam SX DLE-110 Live Editor (top) gave CBC Newsworld personnel the opportunity to do digital nonlinear editing within moments at the Summer Games. Meanwhile, Hybrid Recorders worked side by side throughout many long days in Atlanta.

Betacam SX is "an excellent stepping stone to an all-digital facility and an excellent integration point for existing tape stock."

Eric Milotzki | CBC Newsworld senior system technologist

Editor and DNW-A100 Hybrid Recorder was a perfect example of the power, flexibility and speed of the equipment.

"The DLE-110 can record a feed onto the hard disc drive of the Hybrid Recorder, and it is able to play out, at the same time, some of the highlights that are still being recorded," says Creignou. "While you're still watching the live feed, you can mark some highlights or cue points. The system then lets you go back to the beginning of the highlights and replay it immediately, even with dynamic motion control, such as slo-mo effects."

Editors also took the tapes recorded on the Hybrid Recorder into a linear editing station, where they could use the unedited feed to prepare other programs. CBC Newsworld then archived the edited highlight packages for the entire Summer Games.

"Daily archives of the edited packages were made very easy by the fact that you could get so much information on a Betacam SX tape," says Milotzki. "You can get three hours on a 90-minute tape, and that was a huge benefit. It was a very economical way to archive."

Another feature of the Hybrid Recorder was its multiformat input and output: The Hybrid Recorder allows serial digital in and out, NTSC in and out, component analog in and out, and boasts a serial digital data interface (SDDI) at 4X normal speed.

"I called it the 'mix master' of broadcast television," notes Milotzki. "All of these I/Os were available simultaneously, so we fed our routing switcher NTSC, we fed our digital edit suites serial digital, and we fed our monitors component analog. It's any standard in, any standard out. And you don't need any outboard or external conversion hardware.

"The benefit was cost and real estate. We didn't have to buy the hardware and, because you pay for every square foot, we saved space."

With such intense usage at the Summer Games, CBC Newsworld editors became familiar with the Hybrid Recorder features — and liked what they learned.

"The machine is intuitive," says Milotzki. "It looks like a DVW-A500 Digital Betacam machine and it acts like one. The editors liked the GUI and the timeline, which was very intuitive. And it has one great feature that every editor loved: the un-do button. You don't redo it or scrub over it; you just undo it."

"The fact that we could get five hours' hard drive storage was also great," he adds. "That gave us the time to record longer events like marathons and still have plenty of room on the disc to edit multiple items or package multiple highlights."

Another benefit of the Hybrid Recorder was its ability to input up to four audio channels, with flexibility for assigning and mixing the channels.

"You can mix any one of those four channels in any combination you want," explains Milotzki. "And when you archive that information, you have four discrete audio channels that aren't mixed. So when you recycle it later, you're not going to lose anything."

Ruggedness and durability were other features of the Betacam SX equipment at the Atlanta Games. Milotzki cites the "nice, solid transport mechanism and nice solid chassis" that "can stand the abuse of a remote broadcast and the wear and tear of travel."

Also important in CBC Newsworld's program creation was the ability of the Betacam SX equipment to play back Betacam SP® tapes. Numerous CBC Newsworld camera operators roamed the floor with Betacam SP camcorders, and brought back SP tapes which could be played back on the Hybrid Recorder, for digital nonlinear editing with the DLE-110.

Supplementing CBC Newsworld's many Betacam SP camcorders were three new DNW-7 Betacam SX camcorders, which were used for live feeds of interviews with athletes in the locker room or down on the field or with an athlete's parents in the stands. The DNW-7 offered a host of features that made it an ideal choice for the Summer Games, says Milotzki, including its "excellent low-light capabilities, long battery life, double normal record time, and compatability with Betacam SP tape stock." A feature that proved very useful at the Games was the camcorder's built-in wireless microphone, offering 94 discrete channels in the UHF-TV spectrum.

"In a show this big, you can be put in a difficult position if your microphone's frequency has already been registered by someone else," says Milotzki. "This gave us the flexibility to come in at the last minute and offer them 94 distinct frequencies they could choose from."

The DNW-7 also allowed the CBC Newsworld videographers to play back the tape in full color to the broadcast center, a speedier and more efficient solution than a slow physical delivery through heavy traffic and tight security.

"We had full color playback out of the camcorder to our location, without having a VTR out there," reports Milotzki. "It saved us from trucking out a tape machine and saved us the time of running the tape back. And we had two channels of audio, so we could send split tracks of IS on one channel and the commentator on the other. A year from now, when we go to edit another show, we'll be able to keep the ambiance and put in a new narrator."

Other DNW-7 features that shone under the pressures of the Games were the double volume of material that could fit onto each tape and Sony's lithium ion batteries, which were "extremely lightweight and rapid charging no memory and long-lasting," Milotzki says. Calling the Betacam SX camcorder "well balanced and ergonomically designed," Milotzki also notes that its "clear scan feature allowed them to shoot computer screens, supporting scan rates up to 80kHz with no loss in light and providing clear, non-rolling images. For a live Internet chat program, for example, CBC Newsworld was able to focus the DNW-7 on the computer screen, without losing a single f-stop.

Taking all of the features of the DLE-110 Live Editor, the DNW-A100 Hybrid Recorder, and the DNW-7 camcorder into account, Milotzki concludes that Betacam SX is "an excellent stepping stone of an all-digital facility and an excellent integration point for existing tape stock."


"The whole concept of how we simultaneously recorded and edited would have been impossible in the analog world," he says. "As a result, we couldn't have turned out anywhere near the volume of mater al in anywhere near the same time frame for that cost. We pulled off something that wasn't technically and logistically feasible and wasn't cost effective in analog."

Or, as CBC Newsworld's Valentine puts it: "We did things that were literally impossible without Betacam SX technology."

Other family members of the Betacam SX line (from the top) are the DNE-50 News Editor; DNW-A45 Hybrid Recorder; and DNV-5 Dockable Recorder.







CNN sports channel purchases 29 Betacam SXTM SYSTEMS



The Sony Betacam SX DNW-A50 Hybrid Recorder will be a mainstay in the production of CNNsi, a joint-venture sports network between CNN and Sports Illustrated.

NN's Sports Illustrated Channel (CNNsi) purchased 29 of the new Betacam SX DNW-A50 Hybrid Recorders for use in CNNsi, its new sports network. CNNsi is a joint venture with Time-Warner's Sports Illustrated and is scheduled for a December launch. The CNNsi facility will use all-digital server technology and will be fed by Betacam SX Hybrid VTRs.

"Sony's reputation in the digital arena, and CNN's experience with our SX camcorders and hybrid recorders during the Republican and Democratic conventions, interchangeability with Betacam SP videotape, as well as demonstrated performance of SX compression helped solidify their decision to make a purchase of this magnitude," says Dick Walters, Sony's senior account manager for Turner Broadcasting System.

Removable magnetic disc recorders may soon begin to implement the next generation of removable magnetic disc cartridges from Iomega. These include the 100MB ZIP and 1GB JAZ products, which offer high capacity, fast operation and low cost.

Fidelipac's Dynamax DCR1000 digital cart machine also has been on the market for about five years, using 3.5-inch computer floppy diskettes or a hard drive, with mandatory *apt X-100* data compression. In its high-density form, the floppy provides only 63 seconds of stereo audio, but it works for the operators who prefer the "one spot, one disc" concept, just like operating with carts.

Denon, Sony and Otari have developed several devices based on the Mini-Disc (MD) format that are also aimed at direct replacement of the audio cart machine. Denon claims the MDs can be re-recorded a million times and should last 50 to 100 years. All MDs use Adaptive Transform Acoustic Coding (ATRAC), a 5:1 perceptual data-compression coding process, now in its fourth version. Denon also makes an MD "replicator," which duplicates one MD at a time, operating at 3.5x speed and bypassing the ATRAC decoding.

Most of the "digital cart machines" can be run by station automation or editors via serial interfaces.

Broadcast production

One of the most successful recent advances in the production and multitrack-recording area has been the *modular digital multitrack* (MDM), available in two different tape-based formats: ADAT and DTRS. They each provide eight tracks of digital recording, with the ADAT using S-VHS tape and the DTRS using Hi-8 tape. Multiple machines can be locked together to provide up to 128 tracks. The tape is inexpensive, but it is a contact format and there is a tape transport and spinning head system to be maintained.

MDMs are already fairly widespread and the machines can be synched via the common time-code formats to video editors. They are also being used for film dubbing, location film work and location music recording.

More recently, *disc-based* MDMs have been introduced, using hard drives, re-

movable MO discs and JAZ cartridges. Some are intended to be direct replacements for the ADAT and DTRS machines, right up to plugging into their remotes and cables. The benefits of these systems are their almost instantaneous random access and lower maintenance. In addition, some machines of both tape and disc formats offer extensive editing right in the machine, while others offer external keyboard and SVGA monitor outputs to fully access all the editing and mixing features. Costs are much higher than tape for the removable disc storage, but disc media will probably last a long time.

The drive toward higher sampling rates and resolutions is also evident among MDMs. Several disc-based MDMs offer up to 24-bit resolution, and a few outboard adapters (like the Rane PAQRAT or Prism Sound MR-2024T) allow similar performance to be achieved on tapebased MDMs, albeit at the expense of track capacity on the tapes.

In most of the post-production field, the trend is toward removable discs.

TASCAM and Sony have recently introduced inexpensive 4-track portable studios (which include effects, EQ, mic pre-amps, a mixer and a digital recorder that can sit in your lap), using the data version of the MD. These typically offer 37 minutes of four-track recording, and a unique read-before-write operation allows bouncing of four tracks, internal mixing and recording back onto two of the same tracks in a single operation. Once again, the standardization problem rears its head, however. While audio should be playable between systems, cues and edit information are not compatible. Roland offers a unit with similar functions that uses a built-in hard drive (JAZ drive optional), allowing 891 track minutes compared to the MD's 74.

Otari has handled the RADAR harddisc 24-track recorder for about two years. Like digital multitrack tape decks,

Digital audio storage media

this unit can accommodate video rates and SMPTE time code. It is also available in eight- or 16-track versions.

Open-reel multitrack digital recorders have been used for years for post-production, and have been undergoing continual improvements (including up to 48 tracks on a single tape). They are commonly employed on major TV programs, especially those with live musical content that want the opportunity to re-mix in post.

In most of the post-production field, however, the trend is away from tape-based systems and toward removable discs, either MO or magnetic. What slows the process down is that almost anything on a tape is a standard format and almost anything on a disc isn't. So for the moment, it looks as if the audio storage media wars shape up like this:

- 1. For field: DAT, if you want highest linear quality, reasonable cost and/or need SMPTE time code, or MD, if you can live with the data compression and want a smaller, possibly longer-lived medium.
- 2. For the on-air/master control room: DAT for highest linear quality at a reasonable cost with SMPTE time code, or one of many removable-disc systems for instant access. Remember that as storage costs come down and capacity goes up, equipment makers are leaving data compression (and older removable-disc formats) behind.
- 3. For post-production: As storage costs go down, it's going to be hard to beat removable disc media. They support instant access, long operating and storage life, multiple sync formats and linear recording.

Overall, the decisions are difficult, and there's no shortage of choices. Your challenge is finding the best format for your application, while keeping compatibility and longevity in mind.

Terry Skelton is an audio consultant and trainer based in Bucks County, PA.



Circle (104) on Action Card. See also 'Recording and Playback Products," p.70 of the *BE Buyers Guide.*



THE BOTTOM LINE:

It's review time and you're ready to ask for that muchdeserved raise. Hold it. Don't make a move without arming yourself first with Broadcast Engineering's annual Salary Survey. This information is invaluable in finding out where you stand with others in like positions, salary-wise, in the industry. \$

an you justify a request for a raise? Just look to the tables. This year, job levels have been broken down into an easier-to-read format. Look for your job title to find out what the estimated median salary is for TV Top 50, Below TV Top 50, Cable and Production job titles.

Executive/General Management

This year's salary levels for the TV Top 50 category remained the same as last year at \$75,000+. The Below TV Top 50 category showed a slight decrease of less than 2% this year, from \$52,500 to \$51,666. For Cable and Production salaries, there was a more dramatic decrease compared to 1995. In cable, there was more than a 10% decrease from \$53,570 to \$48,333. Production salaries dropped even lower this year, by more than \$13,000 from \$61,667 to \$48,333; more than a 27% decrease.

VP/Director of Engineering

Salary levels were less this year across the board for the TV Top 50, Cable and Production categories. Salaries in the TV Top 50 decreased by \$4,167





D-2800 Series, systems 32x32 to 1024x1024



D-26C0 Series, systems 16x8 to 32x32

No system too small... No system too large.

Datatek's Routing Switchers.

Meeting the needs of every broadcaster...and every budget

At Datatek, we've been supplying leading-edge routing switchers for large and small broadcast systems for over 25 years. That tradition continues with our newest additions, the D-2800 and D-2600 series. These new switchers support all signal formats: serial digital video, AES/EBU digital audio, data, analog v deo, analog audio, and time code. The D-2800 and D-2600 also deliver a number of other advantages:

- Total Upgradability—Each switcher uses a common control system, so the smaller D-2600 can be integrated into the larger D-2800 system...when you're ready
- You can mix formats and levels...in the same rack frame
- An advanced virtual tally system
- Serial digital video to 400 Mb/s with auto equalizing and reclocking

- Tie-line control management, your gateway to mixed digital/analog facilities
- Certral control panel management with no system interruption
- No external common control system is required
- A full line of control panels is also available with your choice of 4 to 8 character alphanumeric displays

Datatek. The routing switcher company that's been ahead of the pack for 25 years.

For more information, please call or Fax;
Datatek Corporation
112 | Bristol Road, Mountainside, NJ 07092
Tel: 908-654-8100 • 1-800-882-9100 • Fax: 908-232-6381

DATATEK

	IAGEM	V
SALARY LEVEL	TOP 50	BELOW TOP 50
Less than \$15,000	2.2%	5.4%
\$15,000 to \$24,999	0%	10.8%
\$25,000 to \$34,999	0%	18.9%
\$35,000 to \$49,999	13.3%	13.5%
\$50,000 to \$74,999	24.4%	24.3%
\$75,000 or more	60%	27%

SALARY LEVEL	TOP 50	BELOW TOP 50
Less than \$15,000	0%	0%
\$15,000 to \$24,999	0%	7.1%
\$25,000 to \$34,999	5%	19%
\$35,000 to \$49,999	7.5%	33.3%
\$50,000 to \$74,999	42.5%	35.7%
\$75,000 or more	45%	4.8%
Estimated		A ARTON
median salary	\$70,833	\$47,000

CHIEF	ENGIN	NEEK
SALARY LEVEL	TOP 50	BELOW TOP 50
Less than \$15,000	0%	0%
\$15,000 to \$24,999	0%	2.7%
\$25,000 to \$34,999	1.7%	20.5%
\$35,000 to \$49,999	23.3%	47.9%
\$50,000 to \$74,999	55%	27.4%
\$75,000 or more	20%	1.4%
Estimated median salary	\$62,727	\$43,076

STAFI	ENGIN	NEER
SALARY LEVEL	TOP 50	BELOW TOP 50
Less than \$15,000	0%	2.6%
\$15,000 to \$24,999	9.1%	31.6%
\$25,000 to \$34,999	15.2%	39.5%
\$35,000 to \$49,999	39.4%	26.3%
\$50,000 to \$74,999	33.3%	0%
\$75,000 or more	3%	0%
Estimated median salary	\$44,999	\$31,000

OPERATION	NS MAN	IAGEMENT
SALARY LEVEL	TOP 50	BELOW TOP 50
Less than \$15,000	2.3%	3.7%
\$15,000 to \$24,999	0%	7.4%
\$25,000 to \$34,999	18.2%	29.6%
\$35,000 to \$49,999	20.5%	46.3%
\$50,000 to \$74,999	31.8%	11.1%
\$75,000 or more	27.3%	1.9%
Estimated median salary	\$59,999	\$39,999

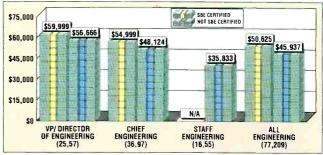


Table 1. The difference in salary levels for those who have SBE certification vs. those who are not SBE certified. The base for each segment is shown in parenthesis beneath the segment title. The first number in parenthesis is the SBE Certified base, and the second is the Non-SBE Certified base.

from \$75,000+ last year to \$70,833 this year (less than 6%). Cable salaries were less this year by more than 13% at \$47,083 compared to \$53,333 last year. Production salaries dropped only slightly less than Cable salaries. There was more than a 12% decrease over 1995, from \$53,750 to \$47,857. TV Below Top 50 actually saw a slight increase of \$1,000 at \$47,000 up from \$46,000 last year.

(Chief Engineer salaries for Cable and Production are part of the VP/Director of Engineering category.)

Chief Engineer

Staff Engineer

Good news. Chief Engineer salary levels increased this year. TV Top 50 showed a positive jump of \$4,156, up from \$58,571 to \$62,727 this year. TV Below Top 50 had a modest increase of \$349, up from \$42,727 last year to \$43,076 this year.

Compared to last year, Staff Engineer salary levels were only down by \$1 from last year's \$45,000 range to this year's \$44,999. The TV Below Top 50 showed a slight decrease of \$1,333 from \$32,333 in 1995 to \$31,000 this year. Cable salaries showed an appreciable increase of more than 18%, up from \$36,000 in 1995 to \$42,500 this year. Production salaries dropped from \$45,000 to \$43,888 --- less than a 3% decrease.

Operations Management

The Operations Management salaries was the only cate-

THE

ONE

You've

BEEN

WAITING

For



Shure UHF Wireless

This is as good as it gets.

The new Shure UHF Wireless delivers everything you'd expect from a premium-quality UHF system. And then some.

Like programmable LCD displays on both transmitters and receivers. A generous 191 channels of frequency-agility. The flexibility to perform flawlessly in practically any application. And the built-to-last reliability you expect from Shure. All at a fiercely competitive price. You patiently waited for it. Now it's waiting for you.

To learn more about the new Shure UHF Wireless System, call 800-25-SHURE.

Circle (43) on Action Card



EXECUTIVE/GENERAL MANAGEMENT

SALARY	L	EVEL	CABLE	PRODUCTION
Less tha	n \$	15,000	3%	6.3%
\$15,000	to	\$24,999	6.1%	15.6%
\$25,000	to	\$34,999	12.1%	9.4%
\$35,000	to	\$49,999	33.3%	25%
\$50,000	to	\$74,999	24.2%	25%
\$75,000	or	more	21.2%	18.8%
Estimate median		гу	\$48,333	\$48,333

VP/DIRECTOR OF ENGINEERING & CHIEF ENGINEER

SALARY LEVEL	CABLE	PRODUCTION
Less than \$15,000	1.8%	1.5%
\$15,000 to \$24,999	1.8%	6.2%
\$25,000 to \$34,999	19.6%	13.8%
\$35,000 to \$49,999	41.1%	33.8%
\$50,000 to \$74,999	30.4%	29.2%
\$75,000 or more	5.4%	15.4%
Estimated median salary	\$47,083	\$47,857

STAFF ENGINEER

SIAI	LIACHA	ELD
SALARY LEVEL	CABLE	PRODUCTION
Less than \$15,000	0%	0%
\$15,000 to \$24,999	13%	7.9%
\$25,000 to \$34,999	13%	18.4%
\$35,000 to \$49,999	39.1%	42.1%
\$50,000 to \$74,999	34.8%	18.4%
\$75,000 or more	0%	13.2%
Estimated median salary	\$42,500	\$43,888

OPERATIONS MANAGEMENT

SALARY LEVEL	CABLE	PRODUCTION
Less than \$15,000	0%	0%
\$15,000 to \$24,999	9.1%	7.7%
\$25,000 to \$34,999	43.6%	30.8%
\$35,000 to \$49,999	23.6%	34.6%
\$50,000 to \$74,999	21.8%	17.3%
\$75,000 or more	1.8%	9.6%
Estimated median salary	\$34,582	\$42,000

ABETTER

BETTER DE-ESSER with ratio control.

BETTER input section with both mic and line (wireless) inputs that can be summed together

COMON COMON

BETTER Signal-To -Noise Ratio: 97dB.

VOICE PROCESSOR

BETTER mic preamp utilizing the SSM 2017 chip

gory that increased across the board this year. The TV Top 50 had the biggest increase, by almost \$15,000, up from \$45,000 last year to \$59,999 this year. The TV Below Top 50 rose to \$39,999 from last year's level of \$33,125; a \$6,874 difference. Cable salaries increased nominally from this year's \$34,582 over last year's \$33,500, a difference of \$1,082. Production salaries increased by \$4,778, up from \$37,222 in 1995 to \$42,000 this year.

SBE certification

Once again, as you can see in Table 1, SBE certification does make a difference in what you can command in salary. In every salary level across the board for broadcasters, salaries had increased.

Editor's note: The complete results of the Salary Survey are available for \$75 each. Contact Debbie Bounds at 913-967-1970. Or contact the BE FAXback line at 913-967-1905 for more information.

HELP WANTED

Do you qualify for today's jobs in the broadcast industry? Whether you are in operations or maintenance, continuing training and education and hands-on experience are essential. Following are some sample job descriptions of different engineering positions:

Position: Electronic News-GatheringTechnician

Position summary: Operate the ENG van for live remotes; operate technical equipment used inTV broadcast system; run audio and video cables; maintain daily fluid levels in generator and truck engines; operate videotape machines, satellite dish controllers, microwave receiving equipment; master control switching center and TV transmitters; videotape recording, duplication and playback, coordination and reception of live signals from the field; reception of satellite signals and coordinating, switching and controlling the quality of the on-air signal.

Position: Engineering Maintenance

Position summary: Maintain all aspects of TV station equipment; install equipment for TV operations; operate remote truck, work with departments to ensure smooth, timely technical

operations; operate videotape machines, satellite dish controllers, microwave receiving equipment, master control switching center and TV transmitters; videotape recording, duplication and playback, coordination and reception of signals from the field; reception of satellite signals and coordinating, switching and controlling the quality of the on-air signal.

Position: Operations Technician

Position summary: Operate technical equipment used in TV broadcast system; operate videotape machines, satellite dish controllers, microwave receiving equipment, master control switching center and TV transmitters; videotape recording, duplication and playback, coordination and reception of live signals; reception of satellite signals, and coordinating, switching and controlling the quality of the on-air signal.

Position: Studio Maintenance Engineer

Position summary: TV maintenance experience; knowledge of TV electronics; design technical systems; create documentation to put design into practice, install equipment and perform corrective and preventive maintenance.

MOUTHTRAP

BETTER EQ section with each band covering 20-20K with filters in series.

BETTER output section with main and aux to feed 2 devices or a stereo input.



Rane Corporation 10802 - 47th Ave. W. Mukilteo, WA 98275 (206)-355-6000 Fax (206) 347-7757



BETTER THD+Noise spec: 0.009%.

BETTER Equivalent Input Noise spec: -130 dBu.

BETTER Price (Really!)

BETTER contact your local RANE dealer and check one out

Circle (44) on Action Card

D E S

S I G

 N^{TM}

WTHR-TV Rebuilding from the ashes

Faced with a fire-damaged 25-year old transmitter, WTHR undertakes major transmitter building renovation and installs a new transmitter in just five months. By Kenric B. Stone



WTHR's new Harris HT 70HSP transmitter.

THE BOTTOM LINE:


Last October, WTHR-TV 13 was knocked off the air by a transmitter fire. Following an allnight effort, the station was back on the air at 50% power. After working several days around-the-clock, the station was broadcasting at 100% power. However, the problem was not over. Inspection during rebuilding and cleaning revealed that the fire had shortened the remaining life of the 25vear-old transmitter. The fire also had released environmental contaminants that had spread throughout the equipment and the transmitter building. The decision: order a new transmitter, begin decontamination and initiate a renovation program to accommodate the transmitter. Four months later, the transmitter was delivered, and on March 21, five months after the fire, WTHR's new transmitter went on-line. \$

transmitter fire is a broadcast engineer's worst nightmare. Shortly after 8:00 p.m. on Oct. 16, 1995, the nightmare became a reality for the engineers at WTHR-TV 13 in Indianapolis, as oil in an electrolytic capacitor within the power supply section of the RCA-TT50FL VHF-broadcast transmitter leaked out and dripped onto a high-voltage transformer. Minutes later, with smoke filling the building, the station was off the air.


A prime-time transmitter fire

Fortunately, the RCA-TT50FL transmitter consists of two sections and only one section had been physically damaged by the fire. However, the remaining section also had suffered considerable contamination.

Executives from the station's owner, Dispatch Broadcast Group of Columbus, OH, arrived on the scene within hours to provide assistance. Working through the night and into the morning hours, the WTHR/Dispatch team readied the "undamaged" section of the transmit-



No matter where you are on earth, or what you do, there is one thing you can count on: Sennheiser Wireless It delivers the most natural and transparent sound ever transmitted. Phase-locked loop (PLL) frequency synthesis provides frequency agility and stability, so that you can easily adjust your equipment to local RF conditions. Advanced transmitter battery management systems even allow remote status indication. And, our HiDyn Dius acide reduction system yields tremendous signal-to-noise ratios. Only Sennheiser offers real-time computer monitoring and remote control of all receiver functions. Only Senmeiser provides service facilities worldwide. Free yourself with confidence. Count on Sennheiser_



RF Wireless Systems



6 VISTA DRIVE, P.O. BOX 987, OLD _YME, CT 0€371 * T = : 203 -434-9190 FAX: 203 -434
CALIFORNIA: 411e WEST MAGNOLIA BLVD., 9UITE 100, BURBANK, CA 915C5 * T =: 818-845-7366 FAX: 818-84
MEXICO: PALENQUE NO. 663, COL. NARVARTE, 03600 MEXICO, D.F. M. XICO * TEL: (5)-605-7686 FAX: (5)-60

Manuf-cturing Plant: Am Labor 1, 30900 Wedemark, Germany

WTHR-TV: Rebuilding from the ashes

ter for return to operation. At 4:30 a.m. on Oct. 17, WTHR was back on the air at 50% power.

The next day, WTHR purchased a used power supply section for the transmitter from a TV station in Pennsylvania. Working on a 24-hour basis



WTHR transmitter building.

over the next several days, WTHR installed the used parts and completed the rebuilding and cleanup of the fire-damaged section. Within a few days, WTHR was back on the air at 100% power.

There was more serious damage, however, as careful inspection of the transmitter components during cleaning revealed that the fire and resulting interaction of chemicals contained in the smoke had most likely significantly shortened the service life of the 25-year-old transmitter. Reliability was now a serious concern. The fire had also released environmental contaminants that had spread throughout the equipment and building by the HVAC system.

The decision

WTHR was considering purchasing a solid-state VHF transmitter from the Harris Corporation Broadcast Division's Platinum Series. Of particular interest was the 60kW HT 60HS.

Following discussions with Harris, it was concluded that WTHR required more redundancy than the standard HT 60HS provides. WTHR wanted a transmitter capable of maintaining full-power operation (46.8kW) even if an entire RF amplifier cabinet is removed from service.

Harris engineers developed a new model configuration that would provide the station's desired level of redundancy. The result: a 70kW transmitter with independent RF paths and a new high-power combining system — the HT 70HSP.

The new transmitter

The new transmitter's modular design ensures that full-power (46.8kW) operation is maintained when an RF amplifier cabinet is taken off-line for service or in the event of a complete

cabinet failure. The transmitter is comprised of parallel and redundant control systems, dual-combination visual/aural exciters and seven identical RF power amplifier cabinets. Each of the cabinets contains visual and aural drivers and visual and aural power amplifiers. Each solid-state RF power amplifier module

uses four identical Class AB push-pull FET amplifiers to produce 1,050W of peak visual or average aural power. The modules feature built-in protection from six fault conditions, a "hot pluggable" design for safe insertion and removal during transmission and requires no tuning.

Two identical linear power supplies are used in each amplifier cabinet. Fault-protected power supplies are regulated to handle voltage variations of ±10% in the incoming AC power, as well as changes in load currents. Each cabinet is also protected by separate external AC breakers, ensuring that an AC fault within an amplifier cabinet will not take the entire transmitter off the air.

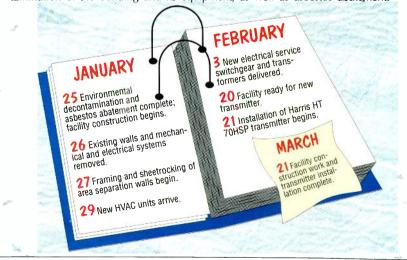
Isolated HVAC distribution and air handling ensures consistent and independent cooling to each power amplifier module, even while a module is off-line for service. Positive air pressure minimizes build-up of dirt and other contaminants.

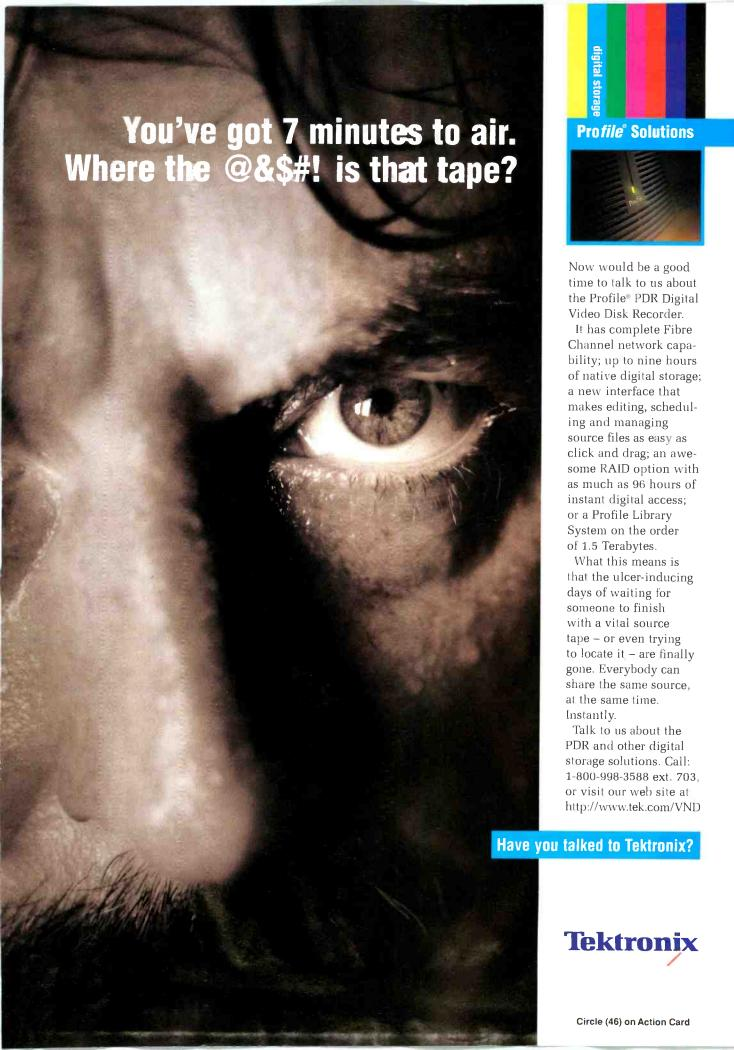
The transmitter features a distributed control system, which enables each amplifier cabinet to be independently controlled. To ensure seamless and continuous full-power service should any amplifier cabinet need to be removed from operation, Harris provided a new combining system. The seven-way system is based on a new high-power Geysel combiner. Harris had already been using a Geysel unit to combine RF module output within the amplifier cabinets. Therefore, the new high-power version simply extended a proven design principle, allowing output of the seven separate 10kW amplifier cabinets to be combined externally.

The Geysel high-power combiner is simpler than a traditional system. A

Construction and installation timetable

Concurrent with the design and engineering of the transmitter, WTHR authorized The Austin Company to proceed with architectural and engineering design to renovate the existing facility to accommodate the new transmitter. The Austin and Harris teams defined and coordinated specific electrical service, HVAC and space requirements. Roy F. Weston, Inc. of Concord, CA, began environmental decontamination of the building and its equipment, as well as asbestos abatement.





WTHR-TV: Rebuilding from the ashes

traditional system would have been an RF plumbing nightmare for a system as complex as WTHR's. The Geysel system simply feeds amplifier cabinet output into the combiner via phased transmission lines, and does not require any reliability-degrading RF switches in any path. In addition, the Geysel system requires less space than a conventional system.

Fast-paced transmitter building renovation

Concurrent with the ordering of the transmitter, The Austin Company of Cleveland, OH, was hired to plan, design, engineer and construct a fast-paced renovation of WTHR's transmitter building to accommodate the new transmitter installation, four months away.

An area of the transmitter building that had once held the station's origi-

nal transmitter, and which now housed a workshop and equipment storage area, was selected to become the new transmitter equipment room.

Concerned with scheduling and de-

livery of new electrical service switchgear, transformers HVAC equipment, Austin engineers quickly completed sizing and specifications for purchase of this equipment. Because the transmitter was being designed and constructed for complete redundancy, building support systems were designed for redundancy as well.

Building and technical equipment support systems include new 1,200A service feeder duct bank; new electrical distribution equipment switchgear; dedicated and independent grounding and bonding systems; new redundant 208V step-down transformers; and a new dedicated HVAC system, which provides fully automatic and redun-



New Harris seven-way, high-power Geysel combiner.

dant capabilities in maintaining a 70°, 50% relative humidity environment, year-round.

The end result

On Feb. 20, three weeks after the start of construction, the building was ready for the new transmitter. Final construction and installation activity continued virtually around-the-clock for the next 30 days. On March 21, installation and testing of the HT 70HSP transmitter was complete.

WTHR and its owner, Dispatch Broadcast Group, were able to replace the old transmitter with state-of-the-art equipment. This was achieved through teamwork among WTHR engineers, corporate management, Harris Corporation Broadcast Division's engineers and technicians and The Austin Company's architects, engineers and construction personnel.

From concept to completion in just five months, WTHR's new Harris transmitter and transmitter facility are state-of-the-art, setting a new standard within the broadcast industry for functionality and reliability.

Kenric B. Stone of The Austin Company is manager of business development for the broadcasting, communications and entertainment industries.

Photos courtesy of The Austin Company.

Limiting your risk

Evaluate your transmitter facility for possible contaminants, such as PCBs and asbestos. Even if it is not feasible to remove them, knowing that they are there is important in case of a fire

Identify or provide fire-rated separations within the facility to isolate fire damage to limited areas. Try to protect space that could be used for the installation of a new, replacement or emergency-loan transmitter.

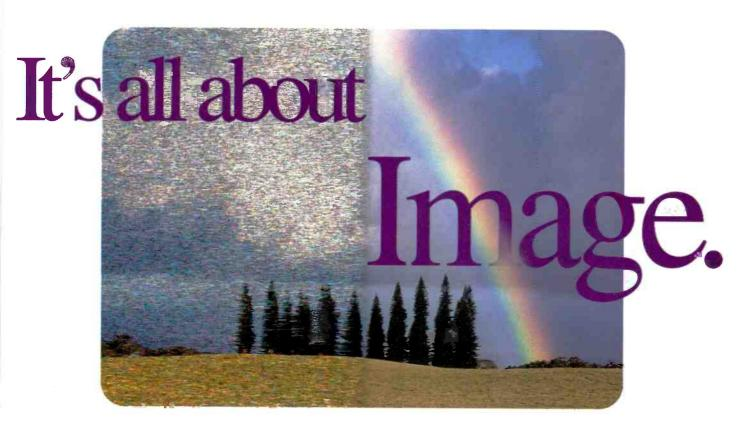
Install smoke detectors for early warning in the event of fire. Tie smoke detectors to a monitoring company, your master control at the station and, perhaps most important, an Emergency Power Off (EPO) system for the transmitter power and HVAC system.

Provide a central location at the transmitter facility for control of all power by fire fighters, as well as your engineering personnel. Be certain that transmitter/technical power is controlled separately from HVAC, lighting and convenience power. It is extremely important to be able to maintain lighting when transmitter power is cut (emergencies never occur in the daylight).

Review access to your transmitter facility for emergency personnel and equipment, including roadways, driveways, etc. Can emergency vehicles make the turns? Can fire fighters gain quick entry to the building? (You want fire fighters to be able to put out a fire as quickly as possible to contain equipment and building damage.)

Review HVAC systems. Are systems separated to minimize the spreading of smoke? Are the return air ducts equipped with smoke detectors to shut down the air-handling units? Consider redundancy of HVAC systems, with automatic transfer, to avoid problems with unit failures.

Most important, develop a Disaster Plan. Review the "What if" questions and have a strategy (in your mind, on paper, approved by management and known by your engineering staff) to respond to the various disasters or emergencies that can strike your transmitter.



Improve Yours with the 800A Series UHF Transmitters from ITS

ITS, the market leader in low and medium power television transmitters, introduces the *new* ITS-800A series of solid state UHF transmitters. The 800A series offers the design, performance, and operational features you require for your broadcast installations. With years of experience in the broadcast industry, ITS has the expertise to engineer, manufacture and install the highest performance transmitter systems available today.

Superior design. Utilizing 100% solid state design and surface-mount technology, the 800A series provides you with outstanding reliability and is compliant to the most stringent performance specifications. Our enhanced design minimizes the transmitter size, fitting into standard 19" racks and providing efficient use of space and easier integration. With the ITS-800A series transmitters, you can enjoy all the benefits of full service broadcast quality for any new installation.

Superior performance. The 800A product series combines the proven performance and operational features that are most desired by station engineers and general managers. Enhancements include:

- Full product offering of transmitters and translators from 10 watts to 5000 watts.
- Broadcast quality, ITS built modulators for exceptional signal performance.
- Extensive internal product protection to reduce downtime and minimize maintenance costs.
- Configurations with parallel high-gain power amplifiers provide redundant, fail safe operation.

Superior customer support. Our efforts don't stop with our products. ITS offers a comprehensive range of support services. Our sales engineers are ready to assist you in planning and implementing your broadcast system. Additionally, expert technical support from ITS is available 24-hours a day to meet your product and system needs.

Superior design, performance and customer support. Our image is on the line every day, and so is yours. With the ITS-800A series of UHF transmitters, we provide the reliability, performance and customer support you and your station can depend on, everyday.

It's what you expect from ITS. Now bigger and better as a subsidiary of ADC Telecommunications, Inc.


For more information, call 412.941.1500

Circle (36) on Action Card

ITS-830A 1 kW UHF Transmitter



Monitorin du feeds



Don't wait til it's too late, monitor your video feeds now.

By Jay McGaughey

THE BOTTOM LINE:

Because facilities now must monitor dozens of video feeds, knowing when one fails is of paramount importance. The author has built an inexpensive device that monitors video feeds. Now, if a problem occurs, the device will warn of a failure that otherwise may not be discovered until it's too late. \$

requently in a broadcast facility there are video paths that are important, but are not constantly monitored. In cases where the path is not frequently used, a failure may go undetected until it is needed. In this situation, a means of detecting the failure of video and indicating an alarm would be useful.

This article will describe an inexpensive device that will continuously check for the presence of video on a loop-through connector pair.

How the monitor works

On detection of a failure with a duration set by the user, a piezoelectric device will sound an alarm and a front-panel LED will flash. Included is a failure memory to remember a failure occurred but video has returned. A rear panel contact closure is also provided to indicate the failure to external devices. This could be used to have a PC log failure times or automatically switch to another source.

In use at the University of Georgia are two units that are placed at each end of a 70-mile multiple hop bidirectional microwave path. In this way, an alarm is initiated at each end corresponding to a failure of the path in that direction. The entire unit cost was less than \$150 and can be wirewrapped in about four hours.

The system provides for choosing two time thresholds called fail delay

Even if the newscaster can't keep his head in a crisis ...





... your camera won't bat an eyelid.

With 9 levels of drag in both pan and tilt, the new Video 60 Plus gives you even more cortrol. The light, compact design carries heavy loads and tilts them upto 90°.

Even the judder-free pan and tilt brakes can be used on-air.

So make sure you turn heads in a crisis – not lose them.

Weight: 8,4 Kg (18,5lbs) (max 9,4 Kg (21lbs)) Max load: upto 60 Kg (132lbs) at 150mm centre of gravity Counterbalance: 18 steps upto 137 Nm Tilt angle: +90°/-75° Tripod fitting: 150mm bowl with integrated flat base for all EFP/OB and studio applications Camera fitting: optional -Sachtler Touch & Go with camera plate 35 or V-shaped wedge plate Pan bars: 2 Self-illuminating Touch Bubble

Sachtler AG, Germany, Gutenbergstr. 5, 85716 Unterschleißheim, Tel.: (0 89) 32 15 82 00, Fax: (0 89) 32 15 82 27

U.S.A.: sachtler® corporation of America, New York office: 55, North Main Street, Freeport N.Y. 11520,

Phone: (5 16) 8 67-49 00, Fax: (5 16) 6 23-68 44

アミック ザハトラー株式会社 Japan Amic Sachtler Corp. 東京郡世田谷区三軒茶屋 1-2-21 〒154 電話 (03)3413-1212 Fax: (03)3413-0888



Circle (37) or Action Card

Monitoring video feeds

and acquisition delay. These are used to give control over how long video must be missing or present before an alarm will sound or be cleared. These two times are variable from zero to 7.5 seconds in one-half-second intervals.

In cases where the path is not frequently used, a failure may go undetected until it is needed.

Each is set by four dip switches according to Figure 1. Figure 2 is a schematic of the unit. The presence of video is determined by looking for the regular occurrence of separated vertical sync pulses. U1 is an LM1881 sync separator integrated circuit. At pin 3, a low

pulse should occur once each field of incoming video. If video begins to get abnormally low or noisy, the vertical sync will get more difficult to find. This will result in more than one pulse per field until video drops out entirely. At that point, the pulses will stop and the vertical sync pin will go low.

Control system

The central system control is provided by a Motorola 68HC811 microcontroller. This is a complete 8-bit microprocessor system on one integrated circuit. In order to make construction easier, a complete ADAPT-11 module containing

the microcontroller and its support circuitry was purchased from Technological Arts Inc. (1644 Bayview Ave., Suite 1704, Toronto, Ontario M4G3C2; phone 416-963-8996).

This module can be mounted on a PC board and wire-wrapped with little ef-

51-4 (8)	51-3 (7)	51-2 (6)	51-1	DELAY (SECONDS)
С	С	С	С	NONE
С	С	С	0	.5
С	С	0	С	1
С	С	0	0	1.5
С	0	С	С	2
С	0	С	0	2.5
С	0	0	С	3
С	0	0	0	3.5
0	С	С	С	4
0	С	С	0	4.5
0	С	0	С	5
0	С	0	0	5.5
0	0	С	С	6
0	0	С	0	6.5
0	0	0	С	7
0	0	0	0	7.5

O = OPEN C = CLOSED

Figure 1. Each unit at the end of a 70-mile hop is set by four dip switches.

fort. In addition, a serial port is provided on the module. This is used to download from a PC the program that runs the microcontroller. The program operates as a loop 30 milliseconds long. It checks to see that either one or two vertical sync pulses occur within that



period. If not, then this is treated as a video absence to be time qualified by the delay interval selected. Use of a microcontroller greatly minimizes the amount of integrated circuits that would otherwise be required and gives timed intervals that are not dependent on resistor-capacitor time constants.

U4 is a retriggerable one shot that is used to give a front-panel indication of the health of the system. Once each pass through the program loop, the microcontroller triggers the one shot. As long as this continues regularly, the one shot never times out and the green LED stays on. This gives a much better indication of system activity than a power-on light would.

U3 is an open collector buffer used to drive the piezoelectric alarm device and the relay coil for K1. Jumpers J1 and J2

On detection of a failure with a duration set by the user, a piezoelectric device will sound an alarm and a front-panel LED will flash.

allow configuring each of these device's actions. In position 'B' to 'C,' the device will activate only during a current failure. In position 'A' to 'C,' it will activate on a remembered failure. In addition, there are two front-panel alarm LEDs. One flashes on a current failure only while the other flashes on a remembered failure.

A push-button switch allows for resetting the failure memory once the current alarm condition is clear. An eight-section dip switch S1 is present to allow setting of the delay intervals mentioned earlier. This will set the system to alarm or clear on variable intervals of video presence. The program also initializes the system so that power outages to the unit are not remembered as video absences.

After construction, the ADAPT-11 module is connected to a serial port of a PC to download the object code from

IS EVERYTHING



You invest a lot in digital graphics equipment for your image.

Don't forget the workstation it sits on.



Your work creates a more professional image when it's produced with the right equipment. And that includes a Digital Desk™ designed specifically for multimedia equipment. Ideal for both linear and nonlinear systems, it's ergonomically designed for operator comfort and efficiency. When it comes to graphics, image is everything. Enhance your graphics - - and your image - - with a Winsted Digital Desk.

800-559-6691



10901 Hampshire Ave. So., Minneapolis, MN 55438-2385 Fax: 612-944-1546 • Web site: www.winsted.com • email: racks@winsted.com

Preferred by Professionals Worldwide™

Circle (38) on Action Card

Monitoring video feeds

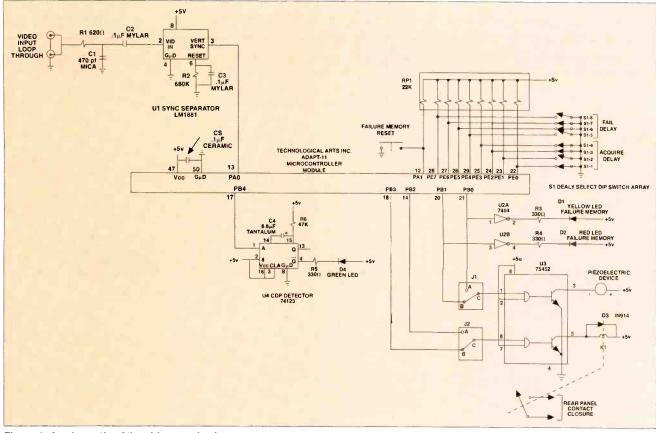


Figure 2. A schematic of the video monitoring system.

F-Connector Breakthrough!

■ Designed with the installer in mind.

Westlake Village, CA...Trompeter Electronics has made the "impossible" possible with the introduction of a breakthrough one-piece, reliable, field terminable F-connector for rugged broadband applications.

According to Trompeter engineers and designers, the new onepiece body and integrated center contact pin on its PL130C Fconnector provides high performance two-way transmission for all indoor headend applications.

For the first time, installers not only have an easier installation, but also a solution to serious return loss problems at the head end. The return loss of the PL130C is -23dB at 2GHz compared to the standard -18dB at 1GHz.

Built to comply with both Bellcore GR1503 and SCTE indoor specifications. The PL130C's unique single piece design, with its integral center pin contact and crimp sleeve, accommodates standard strip dimensions and existing industry crimping tools.

An insertion notch

time and true separation is provided between dielectric and

guarantees a per-

fect mate

braid.
For pricing and availability,
contact your local representative or
call the factory.

Quality doesn't cost...it pays!

31186 LaBaya Dr., Westlake Village, CA, U.S.A. 91362 (800) 982-COAX • (818) 707-2020 • Fax (818) 706-1040 http://www.trompeter.electronics.industry.net the disk to the microcontroller's EE-PROM. This is a 2K electrically erasable programmable read-only memory. The object code is serially downloaded and simultaneously programmed into this memory. The EE-PROM can be erased and reprogrammed up to 10,000 times. Strategically placed, this system can warn of failures that may otherwise only be discovered after it's too late.

Jay McGaughey is an electronics engineer at the University of Georgia Telecommunications, Athens, GA.

Editor's note: A disk is available free-ofcharge with the source and object code along with the downloading utilities. A complete parts list also is included. Contact Jay McGaughey at the University of Georgia Telecommunications, Room 167 Georgia Center Building, Athens, GA 30602; or by phone at (706) 542-6732; or by E-mail at mcgaugheyj@gacsrv.gactr.uga.edu.



Circle (34) on Action Card

Putting you in the picture...



...with our range of converters and interfaces!

Tekniche now provides the most comprehensive range of conversion products worldwide, and is converting some of the world's leading broadcasters and video companies.

Genesis - an advanced technology modular system providing video, audio and fiber optic interfaces and converters for digital and analog systems

TACS - a universal system for status monitoring and control of the Tekniche range of products, using SMPTE 273 protocol.

Standards Converters - a comprehensive range of motion-compensated and linear converters to suit all applications.

DX Translators - Encoders, decoders and format translators for composite D1 and D2 applications.

Circle (39) on Action Card



TEKNICHE, INC.: 100 STONEHURST COURT • NORTHVALE, NJ 07647

J.S. Tel: +1 201-784-2288 • Fax: +1 201-784-8860 • E-Mail: Tekniche@AOL.com

U.K. Tel: +44 (0) *483 728006 • Fax: +44 (0) 1483 770195 • E-Mail: 72052,211@Compuserve.com

Hong Kong Tel: +852 2776 0628 • Fax: +852-2776 0227 • E-Mail: 100125,2724@Compuserve.com

Brazil Tel: +55 (0) 21 622 1536 • Fax: +55 (0) 21 622 1825




Tekniche - the digital solution!

BROADCAST 2000

New technology for computers goes home

In addition to laptops, still cameras and portable storage successors are making their way into the consumer market.

By Marjorie Costello



n the last column, we discussed Sony's entry into the home PC arena. This month, in addition to reviewing loaded laptops, we will look at still cameras and portable storage.

When Sony eventually enters the note-book arena, the company will be competing with some familiar names from the video world, now filling the pipeline with dozens of new models. The list includes Toshiba, Sharp, Panasonic, Hitachi, Samsung and NEC — among others. Toshiba, the notebook leader, is facing feature and price competition from Compaq, which just launched its new Armada notebook line. Compaq, the desktop leader, is battling it out with Toshiba, now that Toshiba has entered the home desktop PC market.


For professionals using notebooks for road work and presentations, the good news is the gap between desktop and portables is nearly closed. Although portables usually cost more than desktop models, notebooks with crisp color displays, 100MHz+ microprocessors, 8MB+ of RAM, 1GB+ hard drives and longer-lasting batteries are available for less than \$3,000 list prices. Another important trend is the availability of CD-ROM drives — either integrated or as modular add-ons — for multimedia playback, along with zoom video, for full-motion video playback.

For those who want the ultimate in display quality, Sharp now offers a notebook with 16:9 display. Slated for introduction in October, the model's widescreen 16:9 aspect ratio LCD will make it possible — among other benefits — to view two web pages simultaneously. With its SVGA resolution, the WideNote line, starting at \$3,000, could gain a huge following among professionals involved in portable presentations and mobile desktop video.

Digital still cameras focus on more for less

The digital still camera has become one of the hottest computer content creation tools for adding images to online text and CD-ROM projects. The product's rebirth as an electronic publishing tool is ironic, since still cameras were originally introduced as a quick, cost-effective replacement for chemical-based "hard-copy" photography.


The other significant trend is that still camera prices are coming down, with Kodak now offering the DC20 at less than \$350 for the consumer market. The model can be connected by a serial cable to a computer for downloading images, making it possible for anyone to illustrate a web site or send pictures along with E-mail. Before Kodak's DC20, most other consumer digital still cameras — such as models from Casio and Epson — carried suggested



Ponta



AIV Delay



Model 5011



Xpon



Four ways to fix your video.

And there are more where these came from.

rime Image offers a full line of digital video processing equipment. So, if your video is in one standard and you want it in another, one of our standards converters—like the Penta, with five-field interpolation—will fix it. If you need to delay audio-or video-or both—to make things work, you need Prime Image's AIV Delay. Out of sync? A time base corrector/synchronizer like the Model 50II will make sure all your video plays from the same page. And if you want to mix component and composite sources, the Xpon—an inexpensive plug-in board for any AT bustranscodes, synchronizes, and time base corrects to make it all work together. If what's on this page won't fix your video, don't worry call Prime Image for information about our other fully digital video processing products.



Prime Image, inc., 19943 Via Escuela, Saratoga, California 95070, (408) 867-6519, Fax:(408) 926-7294, Service: (408) 926-5177

National Sales: (217) 787-5742, Fax: (217) 787-3587

Circle (47) on Action Card

list prices of \$499.

The new 4.2-ounce Kodak digital camera, which fits in a shirt pocket, can store eight to 16 color pictures, depending on the image resolution. It operates like a simple pocket camera with three buttons: a power button to turn the camera on and off; a shutter button to take pictures; and another

The DKC-ID1 is a professionally featured digital still camera with a near-consumer price, including functions associated with 35mm cameras. At \$1,795, the model delivers full-color, high-resolution 768x576 images, complete with a built-in color LCD view-finder that lets users review stored images. From a recent demo, the model

vides another way to download images.

Other DKC-ID1 features include a 12X zoom lens with macro, a 450K-pixel progressive scan CCD for speeds from ¹/₁₅ to ¹/_{1,400} of a second and a built-in flash guide. The DKC-ID1 offers two storage modes: fine, for storing 40 images on a 10MB PCMCIA; and normal, which permits 140 to be stored.

Although this model doesn't incorporate FireWire, Sony says it's considering support for the digital transfer protocol in the future. Also expected in the future from Sony is at least one model aimed at the consumer market.

For professionals using notebooks for road work and presentations, the good news is the gap between desktop and portables is nearly closed.

button to erase all the pictures.

Although professional digital still cameras deliver resolution and features far surpassing Kodak's DC20, these highend models — often priced at \$10,000 and up — have been beyond the budgets of many production operations and consumers with high-quality standards. Sony's new DKC-ID1, sold by the company's Business and Professional Products Group, represents the breakthrough in price and performance many have been awaiting.

displayed image quality usually only found in more expensive electronic still cameras.

Weighing 26 ounces, the DKC-ID1 is designed to be hand-held and can store up to 140 images on a 10MB PCMCIA card through standard JPEG compression. Images can be downloaded directly from the Sony unit to a PC through a SCSI port, delivering a faster transfer rate than serial port connections. An optional PCMCIA card reader — that also connects to the PC's port — pro-

The battle to succeed the floppy heats up

Another computer product taking the industry — and Wall Street — by storm is Iomega's Zip drive. The Zip provides a solution to the portable storage problem posed in today's new media world of mega-megabyte Windows 95 and Internet files: How do you store and transport giant files on mere 1.44MB floppies?

Although hundreds of computer models have come and gone since Sony introduced the 3.5-inch diskette in the



The DS4200 Frame Synchronizer and Processing Amplifier from Pixel Instruments synchronizes "601" serial digital signals to a composite analog or a digital reference signal. The built-in digital processing amplifier provides local or remote control of video levels, output timing, presets and freeze functions.

- · Auto standard detection for input video and reference
- Auto equalization and reclocking
- Transparent to embedded audio and ancillary data
- Freeze or cut to black with loss of input
- Output timing infinitely variable over 7 line window relative to reference


To learn more about the DS4200, or our complete line of video and audio processing products for digital and analog systems, call Pixel Instruments today.

718 University Avenue, Suite 210, Los Gatos, CA 95030 Phone: 408-354-9122 Fax: 408-354-0122 INSTRUMENTS CORPORATION





RED " MOSES THE SEA. TONIGHT 10.



DIGICART/II. THE VOICE OF MASTER CONTROL. No wonder it's used by virtually every

major television network in the world. Fact is, DigiCart /II is the industry standard for playback of bumpers, voice-overs, stingers, and effects. Nothing else organizes, archives,



and instantly retrieves more than 10,000 sounds with digital quality and precision. It's networkable, uses both hard disks and removable media, and supports both fully linear digital audio and Dolby® compression. With programmable playlists, full GPI, and serial control, DigiCart/II is your best insurance against dead

air, missed cues, and make-goods. So test drive a

DigiCart/II in your facility at our expense. Call today and we'll send you one tomorrow.

See us at AES Booth #416



If you're a call-letter station, you can try DigiCart/II for 10 days with no obligation. If you decide to buy it, we'll arrange your purchase through one of our authorized dealers. Call (818) 991-0360 or fax (818) 991-1360 today. early 1980s, up until the Zip, the conventional floppy ruled as the primary portable storage media for PCs.

First introduced as a stand-alone peripheral in 1995 — that could be easily connected to a PC or Mac — the Zip drive stores 100MB of data on a new type of floppy. Slightly thicker and larger than a 1.44MB unit, the 3.5-inch Zip's magnetic media was developed with Fuji. With millions of Zip drives and disks grabbed up at retail and the company holding rights to the drives and the blank media, it's no wonder Iomega's stock has soared during the past year. A major reason for Zip's popularity is its price: the drive costs \$199 (\$150 through a current rebate), with the 100MB floppies often selling at a \$15 street price.

The appeal and practicality of the Zip Drive — also handy for backing up on systems without tape drives has led Hewlett-Packard, Packard Bell, IBM, NEC, Acer, Unisys and Micron to incorporate the drive in some desktop models. Sony, while not offering the drive in its new home PC line, has indicated plans to add some Zip (drives) in the future, with the company currently joining Iomega, Fuji and TDK in marketing blank Zip disks.

At PC Expo, Iomega announced an internal version of the Zip for laptops. Designed to slip into the modular bay available on many notebooks, the lowprofile Zip will be available at the beginning of 1997.

However, Iomega is facing competition from another company, once a mainstay in the pro video business, with its own challenge to replace the floppy. Although many of us miss the name "3M" in our own industry, the company will be making a comeback — but not in audio- or videotape or even under the 3M name. In July, 3M's data media division was officially spun off as Imation, a publicly traded company, marketing its own entry to replace the floppy, the LS-120.

Developed by 3M with Matsushita-Kotobuki and Compaq, the LS-120 taps magnetic and optical technology to deliver a compelling advantage over the Zip drive: it is backward compatible with conventional floppies. LS-120 drives can write and read not only its 3.5-inch floppies, but also conventional 1.44 MB and 720KB diskettes.

Compag — the only PC brand at this point supporting the new drive — is incorporating the LS-120 as a replacement for the conventional floppy drive on its business-oriented Deskpro PCs. Another difference between the Zip and the LS-120 — as its sometimes difficultto-remember-name suggests — is that the LS-120 stores 120MB of data, with its blanks selling for about the same as Zip disks. Maxell recently announced it would also market LS-120 disks, with the primary supplier 3M (a.k.a. Imation).

On the other hand, the Zip's main advantage, besides arriving first, is its price, a situation likely to continue. Because of its dual-format, read-and-write feature, the LS-120 will probably always cost more to manufacture. Zip drive kits can be added to PCs for \$99, with the LS-120 drives running at about the LS-120 are here, priced for professional and consumer budgets. And they are ready to store and transport all those desktop videos, digital audio projects, PowerPoint presentations, web pages and other mega-megabyte files common in the world of new media.

Trade shows converge in '97

As technologies converge, so do trade shows. In some cases, to everyone's delight, they are meeting at the same place and time. However, in two cases, unfortunately, popular shows will be convening at the same time in different cities.

Next year, for the first time, spring CES and spring COMDEX will colocate in Atlanta from June 2-5, adding a new show called Interactive Content World, focusing on products at the convergence. Two other shows also planned for the same venue are Windows World, which has been part of spring COMDEX for many years,

For those who want the ultimate in display quality, Sharp now offers a notebook with a 16:9 display.

double the price. External LS-120 drives, when they arrive later this year, will probably cost nearly \$300, at a time when the Zip's price could be cut to below \$150.

This price difference for the external drives could prove to be decisive at retail, which is selling to the huge installed base of computer owners who already own a PC with a 1.44MB drive. Another factor going in the until-recently-unknown Iomega's favor is the growing list of big name companies — including Apple and Bandai (for its upcoming Pippin) — incorporating built-in Zip drives.

LS-120's backers are promising more announcements from computer brands planning to offer the drive in new models. And there is also a low-profile version for laptops slated for introduction. Still yet to be introduced is an LS-120 version for the Mac.

Regardless of which of the successors to the floppy actually becomes the new defacto standard, until low-cost optical storage becomes a reality, the Zip and and Expo Comm, focusing on telecommunications. The combination plans to move to Chicago in 1998 for a 10-year run.

For professional video hardware companies that have started exhibiting at COMDEX, the bad news is that Infocomm is also scheduled next year from June 3-7, but in Los Angeles. And for anyone who is interested in the latest in computers and electronic entertainment products, next year's PC Expo in New York will run June 17-19, overlapping with the Electronic Entertainment Expo, slated for Atlanta from June 19-21.

We have to say it: That's show business.

Marjorie Costello is a broadcast and video industry consultant and Broadcast Engineering contributing editor based in New York. Respond via E-mail: MACostello@aol.com.



CompuServe: 74672,3124 Internet: be@intertec.com FAXback: 913/967-1905

WOULDN'T IT BE GREAT IF TASCAM MADE A PORTABLE-DAT RECORDER WITH THE SAME DURABILITY AND SOUND QUALITY AS THEIR STUDIO DECKS?

It's here. The TASCAM DA-P1. The ideal portable DAT for field recording in broadcast applications.

You need a durable and high-quality DAT recorder for your team to take into the field. You'll get higher quality digital audio, plus be able to dump it to a digital audio workstation for quick and easy editing. That's why TASCAM makes the DA-P1. It has the features demanded by broadcast professionals. Things like XLR-type MIC/LINE inputs with phantom power so you can use a wide range of microphones and input devices. A 20dB pad, and a versatile, easy-toread display. But field reporters and production personnel will love the DA-P1's extended life

2-hour battery that recharges in just 11/2 hours.

If you can get the DA-F1 back from your field personnel, you'll pocument #2150 find it performs outstanding in the studio, too. With a built-in S/PDIF direct digital I/O, it integrates with DAWs, and other digital gear. Also, it supports multiple sample

rates (48, 44.1 and 32 kHz) and utilizes next-PORTABLE DAT generation A/D and D/A converters delivering studio-DAT quality sound.

Standard accessories include a shoulder belt, AC adapter and battery — carrying case optional.

So if you're torn between a new recorder for the field, or a DAT for the "B" suite, think no more. Pick up a DA-P1. You get the best of both worlds. In fact, once you

get your hands on a DA-PI,

you may want to buy two. So get to your dealer today and order your new portable DAT from TASCAM.

MSRP \$1,899. For complete specs and information via TASCAM FaxBack. © 1995 TEAC America, Inc. 7733 Telegraph Road, Montebello, CA 90640 (213) 726-0303. TEAC CANADA LTD., 340 Brunel Road, Mississauga, Ontario L4Z 2C2 Canada (905) 890-8008

transmission technology

By Don Markley

Tower lighting and marking

ne of the more ignored areas of broadcast engineering is that of the lighting and marking of towers. Usually, the station's consulting engineer will deal with the FAA in determining the manner in which the tower will be lighted and painted. The station staff then simply tries to maintain the prescribed system. However, new construction and new regulations can throw the staff into the fray.

The basics of marking and lighting

A tower can be lighted in three basic ways:

- 1. Red lights with paint;
- 2. White lights (strobes); and
- 3. A mixture of the two (dual lighting).

Unfortunately, some engineers have taken the position of strobes-only without regard to anything else. Their rationale is that strobes are cheaper in the long run because they avoid the problem of having to periodically consider repainting the tower. This position, if always applied, is much like the old position of industry where all unwanted liquids were simply dumped into the nearest river or sewer. Strobe lights are not environmentally friendly, especially in residential areas.

Many zoning codes have become restrictive with regard to strobes. Although there seems to be no significant problem during daylight hours, many people find the white flashers objectionable at night. As a result, the FAA and the FCC have become reluctant to specify only strobes in order to avoid public comment (which can be read as nasty letters from members of Congress.) The FCC may require justification concerning the use of strobes, especially if the structure is in a build-up area.

Filing forms

The station can get trapped in the middle of a nasty power fight, depending on the state. Some states pay no attention at all to towers, allowing the FAA to guard the navigable airspace within its boundaries. That works because the FAA has a good professional staff that makes sure that any new structure doesn't create a hazard. Other states do their own studies and may specify how a tower is to be marked or lighted. This is a problem because the state boards are often appointed and vary widely in the way in which they evaluate towers. The decisions are too often based on personal opinions and preferences that have little relationship to the FAA rules.

The scenario goes like this. First, FAA Form 7460-1 must be filed with the FAA. It identifies the structure, its location and the proposed use. The FAA will then perform a study to see if the proposed structure complies with its rules. If the tower exceeds any of the standards, which is always the case with towers more than 500 feet AGL, an additional study will be performed that includes calling for comments from interested parties in the area of the tower. If all goes well, a "No Hazard" determination will be issued and the FCC will be notified. As part of that notification, the FAA will "recommend" how the tower is to be marked and lighted. This is important — the FAA does not issue the directions on lighting, but only recommends a preferred method to the FCC, which usually concurs with the FAA.

The FCC, when it grants a permit for construction, which includes a tower, will specify how the tower is to be lighted and marked. As an FCC licensee, the FCC is the final decision maker in this matter, which is where the power play problem originates. The state agencies sometimes feel that they are the final authority, and the regulations in individual states may try to support that position. So who does the individual station listen to? The usual approach is to go back to the FCC with the state decision and request that the construction permit be modified. As long as that request is properly supported and the environmental concerns are addressed, a modified CP is usually granted. If that doesn't work, get the lawyers involved and appeals are in order.

Clearing with the FCC

The important point is that the station cannot simply comply with the state directive without clearing everything with the FCC. The commission expects the lighting and marking to comply with the CP and license. Otherwise, nasty fines will follow along with rather pointed comments from the station management.

Next, everyone is or should be familiar with the need to monitor the tower lights and to notify the FAA of any irregularities. In the past, the commission has required everyone on a tower to be responsible for maintaining the lights. They have finally changed that policy to one that makes much more sense. If a tower exceeds standards for FAA notification, it now must be registered with the FCC. If there is any question about whether a tower must be registered, the criteria is available on the Internet at www.fcc.gov/wtb/antstruc.html.

If a tower must be registered, it can be done on FCC Form 854, which can be obtained from the Internet address, from the forms distribution center at 800-418-FORM, the FCC Office of Operations at 800-322-1117 or from Fax-On-Demandat 202-418-0177. To get the form in that manner, use the handset on your fax machine and request the index to find the document number for Form 854.

Something to remember — the coordinates of each tower, along with the height above ground and mean sea level, should not simply be copied from the license. Part of the purpose of the tower registration is to clean the errors out of the FCC database. The height values should be determined to the nearest foot and the coordinates to the nearest tenth of a second. To do this, you will need the services of a registered land surveyor. Contrary to popular folk theory, a GPS receiver does not meet that accuracy, even with a differential receiver attached. Surveyors do have sophisticated GPS systems that will give you submeter accuracy, but they are extremely expensive (\$20,000+) and are complex to use.

Tower owner responsibilities

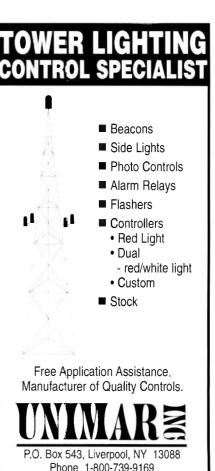
Once each tower is registered, other users of that tower are not primarily responsible for maintaining the lighting. That duty lies with the tower owner. Just to be safe, it still would be advisable to monitor the lighting. Notify the FAA of any problems and notify the owner at the same time. Remember, if a plane hits your antenna on a tower, you can expect to see lawyers all over the place without regard to who owns the tower. If you see a light out, cover your appendages (or something like that).

A major problem that may arise occurs when a change is made in the tower - for example, if an increase is made in the height by adding a pylon for an FM antenna. It is not enough simply to add on the new section and move the light to the top. The tower regulations state that the paint, if used, is to be in seven equalwidth bands with the top and bottom band being aviation orange.

Therefore, if the height is changed, the tower must be repainted to even up the bands. For minor changes, it is possible to have the strict requirements of this rule waived by contacting the appropriate FAA office.

A related problem concerns old intermediate beacons. The FAA rules have been changed and a single beacon at the intermediate levels is no longer satisfactory. Older lighting systems are grandfathered until a change is made. Then, the lights have to be modified to bring them into compliance with the new rules. On old towers, the condition of the lighting conduits and wiring, as well as the fixtures, may make a new lighting system necessary. That is the time to consider the various systems for initial costs and upkeep. If you decide to change the lighting, remember that you have to go back to the FCC for approval and modification of any construction permits before making any changes.

Don Markley is president of D.L. Markley and Associates, Peoria, IL.



Fax 315-622-5746 Circle (50) on Action Card



Circle (51) on Action Card

sbe update

Maintaining a vibrant local chapter

ongratulations. You've won the election. You are now the chairperson or an officer of your chapter. How do you structure your chapter to ensure that it will become a thriving organization that will offer meetings and programs that people will want to attend? Here are some ideas from the national office:

1. Don't try to do it all yourself. You'll burn out and the



A delegation of Russian broadcast engineers addresses Seattle SBE Chapter 16.

job will be so monumental that no one will want to take over the reins when your term expires. The most successful chapters divide the duties into as many small functions as possible. In this way, the responsibilities are not so

daunting. Also, when someone must resign from a position, the impact to the organization is not as great. It also allows more members to be actively involved,

creating a larger pool of workers to draw from when a key position becomes vacant.

- 2. Rotate people through the positions, culminating in the chairman's post. Your chapter will keep its best workers longer. By the time they reach chairman, they will know all aspects of the operation. This will help prevent the chapter from making the same mistakes due to excessive turnover.
- 3. Hold monthly board meetings outside your regular chapter meetings. Don't bore the rank and file with the minute details of operating your chapter.
- 4. Schedule a regular meeting time and place each month.
- 5. Offer informative, interesting programs. This is one of the toughest jobs. Assign the job to at least two people, preferably one radio and one TV person. Give them the responsibility of scheduling alternate months so they don't feel the pressure of having to start looking for another program as soon as the last one is completed. Keep a good balance of topics.

John Schneider is president of RF Specialties of Washington, Inc. He is an SBE board member and the past chair of Chapter 16 in Seattle.

Program topic ideas

The easiest way to find a program is to invite the local equipment salesman to pitch his or her latest product. One of the SBE's foremost goals is to provide continuing education for its membership. The most successful chapter programs present technology, as well as products, so listeners will come away with new knowledge that they can apply in their profession.

If you want to go beyond the basic sales pitch, following are some idea starters that might be helpful in locating your next program.


- Select an important technology and ask someone who is an expert on the subject to give a mini-course. This could include long-established fields, such as antenna theory and wiring techniques, or could delve into the emerging fields, such as digital audio broadcasting and high-definition television. Don't limit yourself to broadcast technologies there are many parallel communications disciplines that people have a curiosity about, such as cellular and satellite communications. Don't limit yourself to looking for a professional from the industry in question. You will probably find expertise on a number of topics within your own
- The broadcast industry is a highly regulated industry on the local and state, as well as national level. Select an area of regulation and ask a regulator to explain it. This can go beyond the FCC, delving into UL approval, ANSI standards, PCBs and your state's new EAS plan.
- No one knows all that they need to know about computers. These increasingly complex devices are finding their way into every aspect of broadcasting and it usually falls upon the engineer to keep them running. Why not present a class on PC troubleshooting or on computer network basics? Demonstrate software applications that

can make an engineer's life easier or demonstrate useful web sites.

- Tours are always a popular attraction. Instead of going to the same old restaurant or TV studio, visit an interesting local site where your members can see technology in action. These include local broadcast facilities or tower sites; manufacturing facilities; local centers of the public infrastructure, such as telephone or power switching centers; a satellite uplink facility or a CATV distribution center.
- Have one of your members describe a particularly challenging or interesting remote broadcast.
- Ask a member to describe his or her visits to the broadcast facilities of another country. Or, invite visiting broadcasters from another country to describe how things are done in their country.
- Have the project engineer describe the construction of a major new local broadcast facility.
- Arrange for a panel discussion of a general-interest topic using either your own chapter members or outside professionals. One example would be a panel of advisors for independent contract engineers, including an attorney, a CPA and an insurance agent.
- Provide training for your members in emergency preparedness. Give a class in CPR or emergency first aid, with emphasis on steps to follow in the event of electrocution. Or, review fire prevention for broadcast facilities.
- Discuss local broadcast station history. Invite an "old-timer" in your chapter to describe broadcast engineering as "it used to be." Or tell the history of your chapter and recognize its founding members.

Hopefully, these few ideas will start you thinking about others. A complete list of suggested topics is available for downloading from the SBE's web site at **www.sbe.org** or on the SBE's computer bulletin board at (317) 253-7555.

Switch With Confidence...



CNN, CBS, HBO, AT&T and Universal Studios, depend on their Sierra Video Systems' routing switchers year after year, with the confidence that they bought the best routing switcher available. Designed for the most demanding applications these routers have a long history of reliability and broadcast performance.

- ❖ With thousands of sizes available, choose from a single channel 5 x I to an 8 level 144 x 144. Analog or serial digital video or audio in any combination. NTSC/PAL or wideband RGB versions.
- Sturdy modular construction. Designed with the highest quality components, extensive burn-in and testing for the best reliability record in the industry, backed by our exclusive seven year warranty.
- ❖ Flexible control system. We offer a wide variety of low cost programmable party line control panels. You can control any of our routing switchers with the same easy to use RS-232 / RS-422 protocol, supported by many third party controllers. Free PC and MAC software with every system.
- Applications include: Broadcast, Post Production, Corporate Video, Presentation/Multi-media (video walls and stage shows), Distance Learning, DTV Hubs and many more.



P.O. Box 2462 Grass Valley, CA 95945 USA (916) 478-1000 & FAX (916) 478-1105 E-mail: info@sierravideo.com

Fibre channel video servers in the modern broadcast facility

t is no surprise that broadcasters and cable operators worldwide are using computer-based technologies to increase productivity and reduce operating costs. Stations have embraced computer-based systems for most of their operational, administrative and accounting tasks; but it's only been in the last few years that computer-based video-handling systems, i.e., digital disk recorders and video servers, have become prevalent in broadcast facilities.

Fibre Channel solution

Up until now, the major missing piece of hardware has been the networking and storage interface capable

of supporting the high bandwidth needed for virtualization across the entire broadcast facility. A new serial interface called Fibre Channel (FC) goes a long way toward alleviating the bandwidth dilemma. FC supports the high bandwidth storage required by broadcast video servers. In fact, FC is the fastest interface avail-

able, supporting a net bandwidth of 800Mb/s (Mb/s = 1,000,000 bits per second, or 125,000 bytes per second.) FC offers differing topologies: 1) point-to-point, a

basic topology in which a link is dedicated to transferring video data between two devices; 2) arbitrated loop (AL), which allows up to 126 devices to be connected to a single FC loop; and 3) fabrics, a switching interconnection, similar to a telephone switching scheme.

Fiber channel arbitrated loop

Many disk drive and adapter vendors will support arbitrated loop topology. For broadcasters and cable operators, the typical FC-AL implementation connects RAID storage systems to broadcast video servers. (See Figure 1.)

FC is a hierarchical, multilayered interface. These layers are called services and range from FC-0, the physical interconnection, which can be copper or optical, to FC-4, the upper-level protocol layer where different software command sets can be mapped. The lowest (FC-0) and uppermost layers (FC-4) are the most intriguing when considered as part of a server-based broadcast.

FC-0 allows for a combination of optical and copper interconnections within a facility. This allows the use of

low-cost copper connections for distances of up to 25M. The cabling is simply two video coax pairs using a combination of BNC and TNC connectors. This interconnection method supports the full bandwidth of FC and is ideal for short distance requirements.

FC-4 standards allow network and channel (typically storage) protocols to coexist and be concurrently transmitted over the same physical interface.

This high degree of compatibility with new and existing standards gives FC the framework and infrastructure to allow for high levels of integration among varying equipment provided by different vendors.



Video servers: An FC-AL application

ASC has adopted the arbitrated loop topology for use with its VR line of video servers. FC-AL can deliver multiple streams of broadcast-resolution video, in real time and without interruption, for instant random access to thousands of commercials, bumpers and news stories.

The typical VR system using FC-AL consists of two main components: 1) one or more VR video servers and 2) a central bank of shared RAID storage. This configuration allows all users in the facility to have simultaneous access to any piece of video data.

The VR advanced video server

VR video servers support single- and multichannel operations. RAID storage can be configured to meet the individual needs of the customer. The VR video server is the basic building block of a VR system and features PCI bus motherboards with Intel Pentium Pro processors and run under the Windows NT operating system. VR supports dual compression/decompression channels and can be integrated together in a shared storage environment.

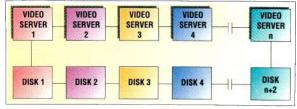


Figure 1. Fibre Channel Arbitrated Loop Implementation multilayered interface.

Standard hardware includes analog component, composite and Y/C inputs/outputs. CCIR-601 serial digital component inputs/outputs with embedded audio are optional. VR video servers support RS-422 (Sony, Odetics, Louth and Pioneer protocols) and TCP/IP system control. ASC's Brilliant Image Compression supports 1.6:1 (mathematically lossless) to 20:1 Motion JPEG.

Features include:

- Full CCIR resolution (including the vertical interval);
- Split audio and video, supporting "scattered" record (with no fragmentation issues);
- 0 109 IRE video response;
- 10-bit internal video resolution;
- NTSC/PAL compatible;
- Half-line shifter for smooth and stable slow-motion/variable speed playback;
- Four main and two monitor audio channels per video channel (balanced, +4dBu); and
- VITC/LTC reader/generator with character generator output per video channel.

RAID fault-tolerance technology

The number of VR channels that can share common storage is equal to the storage bandwidth (less overhead) divided by the video data rate (determined by user-selected compression ratio) of a channel.

VR systems are configured with an FC-AL storage system. By taking advantage of Fibre Channel's 800Mb/s (approximately 680Mb/s after overhead) bandwidth and ASC's patent-pending Offset Data-Striping technology, VR systems can support up to 12 channels (at 3:1 compression). FC increases VR's storage capacity to 126 devices, allowing more than 40 hours of video to be shared among 12 channels using current disk-drive density (at 3:1 compression). Due to the nature of this architecture and the capabilities of the Pentium Pro processor, RAID can be supported without any additional hardware controllers.

Virtual Access Architecture

Virtual Access Architecture is ASC's patent-pending storage tech-

nology that allows multiple VR disk recorders to share RAID storage, making the entire media bank accessible to every video channel si-



ASC's Recorder System, a VR disk-based broadcast system.

multaneously. This technology eliminates the need for local buffers or data transfers from one set of storage to another.

VR storage features include:

- Fibre Channel storage platform;
- ASC's Virtual Access Architecture for true multichannel access to common or "shared" storage;
- Multiple redundancy strategies including RAID fault-tolerance technology;
- Up to 40 hours of on-line capacity (at 3:1 compression);
- Support for removable media; and
- Support for digital tape backup systems including robotics libraries.

The future of Fibre Channel

ASC is one of the first vendors to offer FC-AL storage for use with broadcast video servers. However, as the advantages of Fibre Channel and arbitrated loop topology become better known in the broadcasting and cable fields, others will rush to incorporate FC-based storage. One thing remains clear: The future of Fibre Channel for use with video servers and broadcasting applications looks bright, well into the next millennium.

Todd Roth is vice president, research & development, ASC Audio Video Corporation, Burbank, CA.

HDTV

LET US SHOW YOU HOW WE "STACK" UP!

From transmitter output through the antenna, one company continues to provide more solutions to custom antenna and RF requirements.

Looking to replace your antenna system?

Call Today and put our expertise to work for you!



RAYMOND, ME

207-655-4555

Circle (41) on Action Card

3rd Annual Conference & Workshop November 20-22, 1996 • The Westin Hotel O'Hare • Chicago, IL



DON'T BE LEFT

On May 9th, the FCC accepted
the Grand Alliance standard for broadcast
TV. Advanced TV is almost here. What
should technical managers do?

Attend Advanced Television '96: Building for ATV and learn how to make the right equipment and design choices to bring your station or production facility into the 16.9 production and multichannel broadcast arena

Yes, the transition to digital technology has been slow, but the approval of a new ATV system is sure to shift the process

*Please include your city code and country code

into high gear. Broadcasters and production facilities will need to move quickly to Implement digital systems

Digital technology offers many advantages including the ability to upgrade to an ATV operation.

The forefront of this movement starts at **Advanced Television '96: Building for ATV.** Mark your calendars today for November

20-22 and send this coupon in for complete information about attending this leading-edge conference

MAIL OR FAX TO:

: FIRST NAME	
. LAST NAME	
TITLE	
. COMPANY	
· ADDRESS	
: CITY	STATE/PROV
· COUNTRY	ZIP
PHONE*	FAX*

Advanced Television '96 Intertec Presentations 6300 South Syracuse Way Suite 650 Englewood, CO 80111

CALL: 1-800-288-8606 FAX: 303-770-0253 OUTSIDE THE U.S CALL: 303-220-0600

BROADCAST engineering

Together with World Broadcast News, Video Systems & Millimeter magazines

FOR REGISTRATION INFORMATION AND PROGRAM UPDATES AS THEY OCCUR, CALL FAX ON DEMAND AT 1-800-601-3858.

WIN A VIDEOTEK SDC-101 COLOR CORRECTOR WITH REMOTE CONTROL!

HOW TO WIN:

Submit an entry form (see facing page), letter or e-mail describing how you would (or do) use the Videotek SDC-101 color corrector, Rescue "bad" video in the serial digital component domain Correcting or changing video furninance, chroma, black levels and hue, enhance scene lighting, black and white stretch, gamma adjustment, monitoring for Illegal levels and EDH errors are but a small sample of what this product can do. You tell us how you'd use It in your environment and you're automatically entered in the contest. The winner will be selected by the editors of Broadcast Engineering magazine and announced at the 1996 Advanced Television Conference in Chicago, Friday, November 22, Entries may be mailed or faxed, but must be received by 5:00pm CST, Wednesday, November 6, 1996

Be innovative and creative in the ways you would use the Videotek SDC-101 and you may be the winner. Enter today!

SEE ENTRY FORM ON THE FACING PAGE.

LIGHTING DIMENSIONS INTERNATIONAL



Surf by ETEC W3 on the World Wide Web and get the latest word on LDI 96.



For registration information and program updates as they occur, call FAX ON DEMAND at:

1-800-601-3858.



NOVEMBER 22-24 (Workshops November 21-24) ORANGE COUNTY CONVENTION CENTER • ORLANDO, FL

Join us and more than 8,000 of your colleagues at LDI96 for the most informative four days you'll spend this November. It's THE professional forum for lighting and sound designers, technicians, engineers, architects, facility managers, manufacturers, distributors and dealers from all over the world.

EXPLORE CUTTING EDGE TRENDS & TECHNIQUES

Over 30 professional workshops and hands-on tutorials explore the art of design and the science of lighting and sound technology.

- · entertainment technology (theatres, cruise ships and the Atlanta Games)
- · sound systems design
- · themed environments
- club & concert design
- · architectural lighting
- · film & video lighting

EXPERIENCE TECHNOLOGICAL BREAKTHROUGHS

More than 300 exhibitors with new developments in lighting, sound, staging, lasers, software and special effects in over 200,000 square feet of exhibits at the Orange County Convention Center.

BACKSTAGE ORLANDO: CUTTING EDGE APPLICATIONS

A special, two-day extension of LD196... discover the inner world of Orlando's major theme parks and find out how entertainment technology works in the most challenging applications. Limited to 100 participants! Monday and Tuesday. November 25 & 26.

CONTACT US TODAY FOR COMPLETE INFORMATION!

Return this coupon today or call 1-800-288-0606 for more details. Outside the U.S. call 303-220-0600.

YES! Please send me additional information about LDI96:
☐ EXHIBITING ☐ ATTENDING
NAME
TITLE THE STATE OF
COMPANY
ADDRESS
CITY & STATE
ZIP & COUNTRY
PHONE
FAX
E-MAIL_
Mail to Interter Presentations . 6300 South Surgaus Win Suite 65

Englewood, CO 80111 • 1-800-288-8606 • Fax: 303-770-0253 Outside the US call: 303-220-0600

industry briefs

Business

Sony, Park Ridge, NJ, announced the sale of 29 Betacam SX DNW-A50 hybrid recorders to CNN's Sports Illustrated channel (CNNsi).

Also announced was a \$1 million purchase of Betacam SX equipment by WCYB-TV, Bristol, VA, for the station's all-digital newsroom.

The Genie 3D digital video effects technology from Pinnacle Systems, Sunnyvale, CA, was chosen by JVC Victor Company of Japan for incorporation in its nonlinear editor systems, currently under development.

Philips BTS, Simi Valley, CA, announced the sale of its Quadra CCD Telecine to the Atlanta film laboratory CineFilm.

Tektronix, Inc., Beaverton, OR, and Matsushita Electric Industrial Company, Secaucus, NJ, announced they are cooperating on a 4x faster real-time DVCPRO interface to the Tektronix Profile Professional Disc Recorder.

Panasonic Broadcast Europe, London, announced the development of two proposed industry interface

standards for distribution of compressed signals.

The first, DVC Serial (DVCS), allows distribution of compressed signals of up to 200 meters at 36Mb/s. The other, Compressed Serial Digital Data Interface (CSDI), allows distribution of DVCPRO compressed data in an existing 270Mb/s serial digital infrastructure.

JVC, Elmwood Park, NJ, announced that its Digital-S has been chosen as the house videotape format of FOX Sportsnet, a joint venture between FOX Sports and TCI/Prime Sports.

Acoustics Company, New York, has installed an Accu-Tone video studio suite at the National Gallery in London.



Farewell to a Friend

On Sept. 5, 1996, Jason Perlman died. If you are an advertiser in this magazine, you probably knew Jason. If you are a reader, you probably did not. Either way, Jason's contributions to *Broadcast Engineering* over the many years he was associated with the magazine were far reaching. He made a positive difference in what you read and see each month. He worked tirelessly to improve the magazine for readers and advertisers. He was a hard worker and a good friend.

Jason served for the past 12 years as the marketing representative for *Broadcast Engineering* in the Western states. In that capacity, he worked with advertisers to showcase their products, technologies and ideas. He was far more than simply a salesman. He understood that selling a product or service is the art of communication and cooperation. He knew that the best way to sell a product is to improve and refine that product. In the end, everyone wins: the publisher, the advertiser and — certainly — the reader.

Jason, although an easygoing and outgoing individual, was also quite private. He was dedicated to the publishing business and to his job, but not obsessed or consumed by it. Jason was convinced of the need for a clear differentiation between business and personal lives. You could have an honest disagreement with Jason over some business decision and, after 5 p.m., be discussing vintage automobiles.

Jason's ability to forge compromises to complex situations earned him the respect of his fellow workers at

Intertec. No business runs perfectly. No business is without its share of conflict. Jason was a master at finding a middle ground that all parties could accept.

As a marketing representative for *Broadcast Engineering*, Jason provided an important bridge between management and customers — both advertisers and readers. Being on the front lines of the business, he offered valuable and welcomed input to the editorial department.


Business aside, Jason was a good friend. His association with Intertec goes back more than a decade. And though his death left us shocked and saddened, we are also left with a rich inventory of memories. Jason was a world-class storyteller, virtually without peer. He was always a pleasure to see and always upbeat. No one could liven up a business gathering better than Jason. When we think of Jason Perlman, it is most often with a smile or a laugh.

Time will surely dim our sense of loss, but it will not dim our appreciation for having known Jason Perlman.

Cam Bishop Senior vice president Intertec Publishing Corporation

Jason's family has requested that all personal notes and contributions in his memory be sent to the Juvenile Diabetes Foundation, 1030 S. Arroyo Parkway, Ste. 204, Pasadena, CA 91105.

The GALLERY







Circle (55) on Action Card



Circle (54) on Action Card



Circle (57) on Action Card



- 3 LED VU meters and 12 W audio power amplifier to drive speaker for audio monitoring.
- Chop feature to compare video level and phase.
- Loop-through video inputs, 4 video outputs and XLR interface for audio. Gang together for 10 by 3 operation.
- Remote control panel operates from up to 3000 feet with no external power.



In the U.S. and Canada call 1-(800)-4TV-TEST 191 Forest Avenue, Locust Valley NY 11560-2132 USA 1-(516)-671-727B, FAX 1-(516)-671-3362 E-mail: multidy@village.ios.com

Web Site: http://www.zstarr.com/multidyne

Circle (58) on Action Card

new products

By Deanna Rood

Windows-based interface for iNFiNiT! Chyron

• WiNFiNiT!: a graphical user interface that provides a Windows NT frontend for the iN-FiNiT! family of character generators; Chyron offers a new key-



board, keyPC with WiNFiNiT! that incorporates a Pentium-based CPU and has direct connections for an SVGA color prompt monitor and SCSIbased peripherals.

Chyron, 516-845-2182; www.chyron.com Circle (264) on Action Card

Serial digital sync generators Videotek Inc.



•VSG-201D & VSG-202D: serial digital sync generators that provide the same basic features required in digital, analog or

hybrid analog/digital facilities; the high stability temperature-



controlled crystal oscillator makes either unit ideal for use as a master sync generator; by using either sync generator as a slave, the four blackburst outputs that follow the infinite timing range of the gen-lock, provide an easy and affordable way to deal with difficult system timing issues when interfacing digital equipment.

Videotek, 243 Shoemaker Rd., Pottstown, PA 19464; 800-800-5719 or 610-327-2292; fax 610-327-9295 Circle (267) on Action Card

Stills & graphics system Quantel

• Combo: a unique still-store with built-in graphics facilities capable of handling every aspect of graphics production and transmission from creation to on-air presentation; Combo is designed for maximum productivity at minimum cost; a three-channel machine, it has a dedicated graphics channel and two transmission channels that allow simultaneous graphics production and transmission.

Quantel, 85 Old Kings Hwy. N, Darien, CT 06820; 203-656-3100; 203-656-3459; www.quantel.com; quantel@quantel.com Circle (265) on Action Card



The second secon

Range of modules for interfacing Snell & Wilcox

• Kudos IQ modular range: a complete modular system developed to solve multiformat interface problems and facilitate the transition from analog to digital; all modules are designed to a uniform size and fit into a common 3RU or 1RU enclosure, using a common power supply and delivering high packing density; the system also allows any combination of analog, digital, video or audio modules to be fitted into the same enclosure.

Snell & Wilcox, 6 Old Lodge Place, St. Margaret's, Twickenham TW1 1RQ, UK, +44 (0) 181 607 9455; fax +44 (0) 181 607 9466 Circle (256) on Action Card

ют

Thomson Tubes Electroniques

• TH 760: a high-gain IOT that delivers up to 60kW in vision-only amplification and 40kW in common amplification mode; it features a simple plugin design so that its I/O circuits are easy to install; the input circuit has a tetrode-like cavity that eliminates spurious resonance; also, the tube-and-cavity roll-in rack unit is interchangeable with other models.

Thomson Tubes, +33 (1) 3070 3643; fax +33 (1) 3070 3650 Circle (266) on Action Card





A/D and D/A converter Harris Broadcast Division



• A2D2A: an A/D and D/A converter that can perform A/D and D/A conversions simultaneously; while providing superior stereo imaging and clarity, the A2D2A's oversampling 20-bit delta sigma technology gives 100dB of A-weighted dynamic range in analog-to-digital and digital-to-analog signal paths; when connecting to digital gear, the A2D2A supports AES/EBU and S/PDIF formats.

Harris, 800-622-0022 or 317-735-1704 Circle (252) on Action Card

THE NEW STANDARD IN DIGITAL RECORDING MEDIA

ADVANCED MEDIA PRODUCTS

MO 2.6GB

National Value of Proceedings of the Proceedings of the Procedure of the

2.6GB PROFESSIONAL

OPTICAL DISKS

If you work with digital audio, video or

multimedia, you already know the

importance of reliable, high quality recording

media. At HHB, we've drawn on 20 years

of professional recording

experience to specify the highest possible levels

of performance and long term security across the entire HHB

Advanced Media Products range. It's therefore no surprise that HHB DAT Tape is

PEOFESSIONAL CD-R DISC

CDR74

(PRINTABLE ALS

MD74

AVAILABLE

BROMB

independently proven to be the best that money can buy*. Or that the archival security of our new improved CDR74

recordable CD is unsurpassed, thanks to an uprated Phthalocyanine Gold

PROFESSIONAL DAT TAPE IN 15, 35, 50, 65, 95 & 125

recording layer and a revolutionary matt coated protection layer. Or

MINUTE LENGTHS

SVIS

ROFESSIONA

MINUTE

APE

that our ADAT® tape is fully approved and recommended by the Alesis Corporation.

And as the random access formats of the future emerge, HHB is there already with a MiniDisc that

sets new standards of performance and a range of MO disks so reliable, that we're confident to

74 MINUTE

MD74

PROFESSIONAL

MINIDISC

back them with a lifetime warranty.

Don't take chances with digital recording media. Make sure it's HHB.















*Studio Sound 'DAT On Trial'

HHB Communications Inc · 43 Deerfield Road, Portland, Maine 04101 1805, USA Tel: 207 773 2424 · Fax: 207 773 2422 · E-Mail: 75671.3316@compuserve.com

HHB Communications Ltd · 73-75 Scrubs Lane, London NW10 6QU, UK
Tel: 0181 962 5000 · Fax 0181 962 5050 · E-Mail: sales@hhb.co.uk

Studer Canada Ltd \cdot 1947 Leslie Street, Toronto, Ontario M3B 2M3, Canada \cdot Tel: 416 510 1347 \cdot Fax: 416 510 1294

Visit HHB on line at: http://www.hhb.co.uk

ADAT® is a registered trademark of Alesis Corporation

Circle (59) on Action Card



new products

Video server with Fibre Channel technology ASC

• VR 300: a video server that features Fibre Channel Arbitrated Loop (FC-AL) as a storage option; when configured with an FC-AL storage system, the VR 300 takes advantage of Fibre Channel's 800Mb/s (720Mb/s after overhead) bandwidth and ASC's patent-pending Offset Data Striping technology to support up to 35 chan-



nels; VR's storage capacity is increased to 127 devices, allowing up to 120 hours to be shared among 35 channels. ASC, 3816 Burbank Blvd., Burbank, CA 91505; 818-843-7004;

fax 818-842-8945. Circle (253) on Action Card



Pedestal Vinten

 Quattro: a four-stage studio/ OB pedestal with a low height of 41cm for lower camera angles and tight shots; the unique ergonomic and triangular structure of the column is designed to provide maximum rigidity, stability and robustness while minimizing torsional twist.

Vinten, Western Way, Bury St. Edmunds, Suffolk, UK, IP33 3TB; +44 (0) 1284 752 121; fax +44 (0) 1284 750 560 Circle (254) on Action Card

Computing systems Silicon Graphics Inc.

• O2: a family of desktop workstations designed for high-end video and graphics applications; the systems are based on a new architecture that



uses 64-bit, 180MHz, R5000 and R10000 MIPS processors.

• Onyx: a range of systems that provide a scaleable architecture; each module consists of R10000 CPUs, graphics and I/O systems; multiple modules can be combined into a single computer system; the systems can handle simultaneous streams of uncompressed digital video as well as digital audio.

Silicon Graphics Inc., 2011 N Shoreline Blvd. MS 2L-455, Mountain View, CA 94039-7311; 415-390-5016; fax 415-960-2457 Circle (250) on Action Card

Embedding/extracting products for serial digital interface video applications



MetaWave

• MW21 is a digital audio extractor that extracts 20-bit AES/EBU digital audio signals within the SDI video path; the unit conforms with SMPTE 272M-A and features exceptionally high density design — up to 16 MW21 cards can be contained within



a single 2RU rack-frame.

- MW25: an advanced digital audio embedder; the MW25 embeds 20b AES/EBU digital audio signals within the SDI video datastream; the complementary MW21 extractor reverses the process by separating the embedded audio signals from the SDI path.
- MW31: an analog audio extractor designed to simplify complex broadcasting applications by extracting 20-bit AES/ EBU digital audio signals from within the SDI video path finally converting them into analog audio.

MetaWave Limited, 11 Kingsclere Park, Kingsclere, Hampshire RG20 4SW, UK; +44 1635 299 000; fax 01635 299 299 Circle (268) on Action Card

EN450 MULTIFORMAT ENCODER



ACCURATE • STABLE • RELIABLE • RUGGED • AFFORDABLE **EVERYTHING A BROADCAST ENCODER SHOULD BE**

- DRIFT FREE, TWEAK FREE, PRECISION ENCODING UNDER ALL CONDITIONS
- ON BOARD RGB COLOR BAR GENERATOR STURDY MECHANICAL CONSTRUCTION
- RGB, R-Y/B-Y/Y LOOPING INPUTS
 - SIMULTANEOUS NTSC, Y/C, R-Y/B-Y/Y OUTPUTS
- GENLOCKS TO COLOR BLACK REFERENCE
- 5µ8 ADJUSTABLE HORIZONTAL PHASE ADVANCE AND DELAY
- AVAILABLE IN NTSC OR PAL

broadcast video systems

40 West Wilmot Street, Richmond Hill, Ontario L4B 1H8 Fax: (905) 764-7438 E-mail: bvstor@neocom.ca Tel: (905) 764-1584

Circle (52) on Action Card



"THE PROFESSIONAL'S SOURCE"

FOR ORDERS CALL:

800-947-9928

212-444-5028

OR FAX (24 HOURS):

800-947-9003 212-444-5001

OVERNIGHT AND RUSH SERVICE AVAILABLE

E-Mail at 76623.570@compuserve.com

QUICK



Logic Series DIGITAL Gold Mount Batteries

The Logic Series DIGITAL batteries are acknowledged to be the most advanced in the rechargeable battery industry. In addition to the comprehensive sensors integral to all Logic Series batteries, each DIGITAL battery has a built-in microprocessor that communicates directly with Antov/Bauer InterActive chargers, creating significant new benchmarks for reliability, performance, and life. They also complete the communications network between battery, charger and camera. With the network in place, DIGI-TAL hatteries deliver the leavier most camerated by commences a clieble and acre. TAL batteries deliver the feature most requested by cameramen: a reliable and accu rate indication of remaining battery power

DIGITAL PRO PACS

The Digital Pro Pac is the ultimate professional video bat-tery and is recommended for all applications. The premium heavy duty Digital Pro Pac cell is designed to deliver long life and high performance even under high current loads and adverse conditions. The size and weight of the Digital Pro Pac creates perfect shoulder balance with all

- DIGITAL PRO PAC 14 LOGIC SERIES MICAD RATTERY
- DIGITAL PRO PAC 13 LOGIC SERIES NICAD BATTERY 13.2v 55 Watt Hours. 4 3/4 lbs. Run time: 2 hours @ 25 watts, 3 hours @ 17 watts

GOLD MOUNT BATTERIES

Logic Series Gold Mount batteries are identical to the respective DIGITAL versions with respect to size, weight, capacity, IMPAC case construction, and application. They are similarly equipped with micro-code logic circuits and comprehensive ACS sensors. They do not include DIGITAL microprocessor features such as the integral diagnostic program. Fuel Computer", LODIAED Jisplay and InterActive viewfinder fuel gauge circuit.

-PRO PAC 14 NICAD BATTERY (13 4 V 60 WAIT Hours)
-PRO PAC 13 NICAD BATTERY (13 2 V 55 WAIT Hours)

- TRIMPAC 14 NICAD BATTERY (14.4v 40 Watt Hours)
 TRIMPAC 13 NICAD BATTERY (13.2 v 36 Watt Hours)
- COMPAC 14 NICAD BATTERY (14.4v 40 Watt Hours)
- . COMPAC 13 NICAO BATTERY (13.2v 36 Watt Hours)







VIDEO 14/100 FLUID HEAD

- Sachtler Touch and Go System Integrated sliding battery plate
- Strengthened dynamic counterbalance in 2 steps
 Frictionless leak proof fluid damping with
- three levels of drag

 Vibrationless vertical and horizontal brakes
- . Built in bubble for horizontal leveling

Especially developed for use in ENG, the Hot Pod tri-pod is the fastest in the world. The central locking system is activated on all three legs at the same time, while the pneumatic center column easily makes it possible to have the lens at a height of over 10st. The expectation force of the post leading of the post 10st. The production force of the post leading feet. The elevation force of the center column is factory set and doesn't require any setup. When moving to another location it can be carried by its handle located at the center of gravity.



ENG TWO-STAGE TRIPOD SERIES

Sachtler two-stage tripods have an enlarged height range (lower bottom and higher top position) so they are more universal. Legs car be locked in seconds with Sachtler's quick clamping. There are also heavy duty versions for extra stability. The heavy duty aluminum has a 20mm diameter tube vs. 16mm and the heavy duty carbon fiber has a 24mm diameter tube vs. 22mm. All heavy duty two-stage tripods have a folding tripod handle

NEW! Sachtler CADDY Systems

Now Sachtler quality is available to low budget users. The price of a CADDY system includes the new 7-step dampened CADDY fluid head, ultralight but rugged carbon fiber tripod, lightweight spreader and either a soft bag or cover.The CADDY fluid head features an adjustable pan arm, 7 step adjustment for quick counter balance and the selflocking Sachtler Touch and Go System.

CAD 01 Single-Stage ENG Carbon Fiber System:

- CADDY Fluid Head
- ENG Single-Stage Carbon Fiber Tripod
 SP 100 Lightweight Spreader
 Transport Cover 100

CAD 2A

- 2-Stage ENG Carbon Fiber System

CADDY Fluid Head

CADDY Fluid Read
 ENG 2-Stage Carbon Filter Tripod
 SP 100 Lightweight Spreader
 Soft padded ENG Bag

Vision SD 12 and SD 22 Pan and Tilt Heads with Serial Drag

The Vision SD 12 and SD 22 are the first heads with the "Serial Drag' pain and lift system. The system consists of a unique, perma-nently-sealed fluid drag and an advanced flubricated friction drag. Now you can achieve the smoothest pains and filts regardless of speed, drag setting and ambient temperature.

- Patented spring-assisted counter-balance system permits perfect "hands-off" camera balance over full 180° of tilt.
- Instant frag system breakway and recovery overcome inertia and friction for excellent "whip pans".

 Consistent drag levels in both pan and tilt axis.
- Flick on, flick off pan and tilt caliper disc brakes.
 Greater control: precision, flexibility and "touch"
- Touch activated, time delayed illuminated level bubble.

 Working conditions from as low as -40° up to +60°C.

 SD 12 weighs 6.6 lbs and supports up to 35 lbs.

 SD 22 weighs 12.7 lbs and supports up to 55 lbs.

Vision Two Stage ENG and LT Carbon Fibre ENG Tripods

The ultimate in lightweight and innovative tripods, they are available with durable tubular alloy (Model #3513) or the stronger and lighter availably and spirally wound carbon fiber construction (Model #3523). They incorporate torque safe clamps to provide fast, safe and selfadjusting leg clamps

- "Torque Sale" requires no adjustment. Its unique design adjusts itself when required, eliminating manual adjustment and maintenance and making for a much more reliable clamping system.
- New hip joint eliminates play and adds rigidity. They both feature 100mm levelling bowl, fold down to a compact
- 28" and sunnort 45 lbs #3513 weighs 6.5 lbs - #3523 CF (Carbon Fibre) weighs 5.2 lbs



Vision 12 Systems

All Vision 12 systems include #33643 SD 12 dual fluid and lubricated friction drag pan/tilt head, single telescoping pan bar and clamp with 100mm ball base.

SD-12A System

- · 3364-3 SD-12 Pan and tilt head
- 3518-3 Single stage ENG tripod with 100mm bowl
 3363-3 Lightweight calibrated floor spreader.

SD-12D System

- 3364-3 SD-12 Pan and tilt head
- 3513-3 Two-stage ENG tripod with 100mm bowl
 3314-3 Heavy-duty calibrated floor spreader

Vision 22 Systems

All Vision 22 systems include #3386-3 SD-22 dual fluid and lubricated friction drag pan and tilt head, single telescoping pan and clamp with dual 100mm/150mm ball base.

SD-22E System

- 3386-3 SD-22 Pan and tilt head
- 3219-52 Second telescoping pan bar and clamp
 3516-3 Two-stage EFP tripod with 150mm bowl
 3314-3 Heavy-duty calibrated floor spreader

WE BUY, SELL AND TRADE USED VIDEO EQUIPMENT



announces...

Now, you can instantly reach a professional sales associate in our Order Department to assist you with your specific needs. This new feature will speed you through the Information and ordering process, making your communications with B&H a more pleasurable experience.

Simply look over the chart below to see the QuickDial codes for each department. Call B&H, then dial the corresponding department code at any time during our welcome message, to instantly connect you to the department you need

QuickDial Options for • VIDEO • PRO-AUDIO MENU

	QuickDial		QuickDial
Industrial/Broadcast Equipment	72	3D Animation	732
Pro Video Equipment & Accessories	74	Pro Audio Equipment	8
Non-Linear Editing & Computer-based Vi	deo 731	Used Video Equipment	75







AG-DP800H WUPERCAM S-VHS 3-CCD Digital Signal Processing Camcorder



- Three high-censity 38,0,000 pixel CCDs with art-pixch pixel offset achieves over 750 lines of horzontal resolution, a S/N ratio of 60dB and remarkable sensitivity of 18 at 2000 lux. Additionally the Frame Interline Transfer (FIT) CCDs minimize vertical smear, so you maintain impressive picture quality even in very bright illumination. Some of the DSP circuits and their functions:

 CHRCMA DETAIL—This function compensates for poor resolution in the high chroma areas of the picture.

 DARK DETAIL—Determines optimum degree of contour enhancement in dark areas to deliver crisp, natural-looking images.

 HIGH_IGHT COMPRESSION—Expands the dynamic range of the highlighted on circuit allows a wide dynamic range producing detailed images even

areas and prevents halation. The highlight compression circuit allows a wide dynamic range producing detailed images even areas and prevents estation. The ringing in compression circuit allows a wide dynamic range producing detailed images even against bright backlight or dayling. The properties of unsteady black caused by light or by a subject's movements. For Scene File modes. There are two user modes for custom digital parameter settings including Horizontal Detail, Vertical Detail, Chroma and Dark Detail, and Color Correction. The four preset modes are normal, fluorescent, special and sparkling in addition to regular ASC (Automatic Gain Controll), Suprecan has a Super High Gain mode. At F1.4 this enables shooting under illumination as low as 2 lux while retaining detail and color balance.

Synchro Scan function allows flicker-free shooting of computer monitors. Electronic shutter increments can be set variably from 1/61 seconds to 1/253 of a second.

1/61 seconds to 1/253 of a second.

Built-in internal time code generator lets you record with SMPTE LTC/VITC (Longitudinal/Vertical Interval) time code.

Built-in internal time code generator lets you record with SMPTE LTC/VITC (Longitudinal/Vertical Interval) time code.

Two hi-li sterie audio channels with a dynamic range of 80 dil; as well as two linear audio channels with Dolby NR. Normal/Hi-Fi recording is selectable. Uses XLR connectors to further ensure high-quality sound.

Has a 26-pin connector on the back that outputs a composite or component video signal. This enables convenient backup recordings using an additional VCR equipped with a 26 or 14-pin connector.

Phantom power can be supplied to an optional microphone. Power can be switched off to prevent battery drain when not in use.

COLOR MONITORS

PVM-1350 13 Presentation Monitor

- Employs a P-22 phosphor fine pitch CRT to deliver stunning horizontal resolution of 450 horizontal lines
- Beam current feedback circuit eliminates white balance drift
- Deam current reedback circuit eliminates white balance drift for long term stability of color balance.
 Has analog RGB. S-videe and two composite video (BNC) inputs as well as 4 audio inputs.
 Automatic Chroma/Phase setup mode facilitates the complex, delicate procedure of monitor adjustment. Using broadcast slandard color bars as a zeference, this function submissible leading the setup.

- standard color bars as a reference, this function automatically calibrates chroma and phase:

 Chroma/Phase adjustments can also be easily performed with the monochrome Blue Only display.

 Factory set to broadcast standard 6500K color temperature

 On power up, auto deguassing is performed. There is also a manual degauss to demagnetize the screen. Subc control mode allows fine adjustments to be made on the knob control for contrast, brightness, chroma and phase.



Has all the features of the PVM-1350 PLUS
A multisystem monitor, it accepts NTSC, PAL and NTSC vides signals. NTSC 43 can also be reproduced.

Equipped with a SMPTE 259M Serial Digital Interface. With optional serial digital interface kit BKM-101C for video and

the BKM-102 for audio the PVM-1351Q can accept SMPTE 259M component serial digital

accept SMP1E 25BM component serial digital signals.

• Equipped with RS-422 serial interface. With optional BKM-103 serial remote control kit, all of the monitor's functions can be remotely controlled.

• Inputs include analog RGB, S-wideo, component, 2 components wideo (RMC) and A continuent.

nent, 2 composite video (BNC) and 4 audio for complete flexibility.
Aspect ratio is switchable between 4:3 and

Aspect ratio is switchable between 4:3 and 16:9 simply by pressing a button.
 Underscan and H/V delay functions
 Color temperature switchable between 65:00K/9300K/User preset. 65:00K is factory 3200K to 10,000K.

ness, chroma and phase PVM-1354Q/PVM-1954Q 13" and 19" Production Monitors All that leatures of the PVM-1351Q PLUS:

SMPTE C standard phosphor CRT is incorporated in the PVM-1354Q/1954Q. SMPTE C phosphors permit the most critical evalua-

Some To Statistics processing of the supportation in the PVM-135-04. Ment to principlinis permit the most critical evaluation of any color subject. Provides over 600 lines of horizontal resolution.

The PVM-135-04 mounts into a 19-inch ElA standard rack with the optional MB-502B rack mount bracket and SLR-102 side and ikit same as PVM-13510. The PVM-13540 mounts into a 19-inch ElA rack with the optional SLR-103 slide rail kit.



"THE PROFESSIONAL'S SOURCE

FOR ORDERS CALL: 800-947-9928 212-444-5028

800-947-9003 212-444-5001

OR FAX (24 HOURS):

ALL ORDERS SHIPPED WITHIN 24 HOURS OVERNIGHT SERVICE AVAILABLE

E-Mail: provideo@bhphotovideo.com

Visit our Video Store and our Computer Video Showroom



NIGITAL

PROCESSING SYSTEMS INC.

PVR-2500 'Perception'

Digital Video Recorder The Heart of an Advanced Digital Audio/Video Workstation

The PVR-2500 offers powerful features for awesome animation, morphing and rotoscoping capabilities. With features like 720 x 480 resolution, 10-bit 2x over-Trouscoping Capations - White leaves like Feed Proof resolution, To the A violetic sampled video encoding, better than D1 scaling, component and S-Video outputs, multi-processor support and integrated FAST SCSI-2 controller, it empowers your computer to rival the finest professional production studios

- The PVR-2500 is a full-length PCI card with a FAST SCSI-2 controller which connects to one or up to seven dedicated hard drives. Because the SCSI controller is integrated with the PVR-2500, video data never has to go over the PCI bus during
- playback. This avoids the bottlenecks found in systems which use the computer's hard drive for video storage. Perception gels animations out of your computer tast and easy Its exclusive multi-tormal virtual file system ensures complete Its exclusive multi-tormal virtual file system ensures complete integration with your Windows IT applications, Any acquired video or computer generated Perception video oclips appear simultaneously in many different file formats including TARGA. SQL BMP and IFF. Perception is compatible with Lightwave 3D, Autodesk 3D Studio Max, Crystal Graphics TOPAS 5.1 PRO. Microsoft Softlinage. Elastic Reality and others.
- Runs under Windows NT 3.5 on computers with Pentium, DEC Alpha or MIPS processors. Perception's software utilizes NT's native support for multitasking and multiple processors, allowing use with the most powerful computers.
- Perception performs real-time interpolation of 30 fps video to 24 fps film rates or vica versa. This means that it is also at home on the Hollywood movie set as well. Bundled plug-in for Kinetics 3D Studio MAX

Frame buffer device rendering mode enables unlimited test renders without having to delete files.
 Easily control PVR parameters like preview sizes and pencil test options from within 3D Studio MAX. Device level support

automatically sets screen size, aspect ratio, gamma, and other related PVR adjustments. Video, animations and stills on the PVR SCSI drive show up as PVDs or PST's within MAX dialog boxes.



- Video output section utilizes 10-bit 2x oversampled encoding and provides broadcast quality CCIR-601 (720 x 480) resolu-tion. Oynamic range is in excess of D1 scaling so images are brighter, have more color and greater spatial resolution than ever before. Component, composite and S-Video outputs are provided via the included breakout cables
- Also control BVU protocol VCRs for video acquisition. VCR-like controls on the Perception's GUI simplifies the task of batch digitizing and recording. In this mode, the PVR-2500 can read SMPTE time code from the source deck
- Can be used with any Windows NT compatible sound card while synchronization of audio and video is maintained by the PVR software. Captured audio is stored on the computer's system hard drive, not on the dedicated drives. This approach provides maximum flexibility for manipulating audio and video
- during editing.

 Can be used with third party editing software such as Adobe Premier or in.sync Speed Razor MACH III. In fact, a system equipped with the PVR-2500, AD-2500 capture card, a sound card, editing software & one or more SCSI drives becomes a non linear editor of unparalled performance — at an unbeatable price

Every PVR-2500 Includes DPS Lockstep software to provide signi icant control over 3D Studio MAX

- PVR Image sequences show up in the viewports and shuttle with the frame selector bar in MAX. Offset and editing tools work natively.
 No more jumping out to the PVR Player or file manager.

- Lockstep provides direct support for selecting, playing, delet-ing and managing the PVR disk and files.

 By setting one check box in the rendering dialog, all net-work rendering machines can render directly to the PVR-2500 while maintaining the correct frame order. It couldn't be any easier.

Image selection, background and video post lools in MAX AD-2500 Component Video Capture Card

work like standard video streams.

Coupled with the AD-2500 live video capture daughter card, the Coupled with the Archard report and the appear and the PMR-2500 becomes a broadcast-quality digital disk recorder. It delivers unsurpassed picture quality and storage capacity is limited only by the size/number of attached SGS hard drives - Has component, composite and S-Video inputs for real-time

recording. Captured video can also be exported as sequential RGB files for rotoscoping and other compositing applications incorporates a sophisticated automatic entropy prediction time cult that analyzes the content of incoming video and dynami-cally calculates the optimum amount of compression on a field-hy-field hasis-even during real-time recording. You also ave complete manual control over compression level/quality

FX-2500 Perception Effects Accelerator

The FX-2500 significantly reduces the time required to render complex non-linear transitions. Although it doesn't deliver real-time transitions, it significantly improves the productivity of non-linear editing systems by dramatically speeding up the rendering

innear editing systems by dramatically speeding by the relieveling time for many effects and transitions

• A stand-alone PVR-2500 provides real-time cuts between video clips, but other transitions such as dissolves and wipes, substantial deay can occur. A 30 frame dissolve can take minutes to render, even with the fastest PC, because the host CPU processes source frames on a pixel-by-pixel basis. The Perception F/X reduces the waiting to time to under 10 seconds.

DAR-2500 Digital A4V Recorder
Featuring comprehensive audio post-production capabilities, the
A4V (Audio for Video) board provides perfect video/audio synchronization when used with the PVR-2500, A full-length PCI chronization when used with the PVR-2500 A full-length PCI card, the A4Vs input and output connections are made via the supplied breakout cables while digital audio is stored on the system hard drive. And to ensure compatibility with third-party audio editing software, it plays and records standard uncom-pressed WAV files. It can also be controlled directly by video editing software like in:sync's Speed Razor Mach III

- · Non-linear, non-destructive audio editing. No waiting for edits to compile

real-time

- · Simultaneous record/playback. Play up to three stereo tracks while recording one stereo track
- · Mix four stereo source tracks down to two output channels in
- . Four-hand Parametric EQ for each channel (assignable by
- Real-time reverb and compressor/limiter. Additional effects
- can be easily added via software upgrades. Built-in LTC/VITC time code generator/reader/inserter lets you create window dubs with time code information superimposed over composite or S-wideo signals.
- · Unlimited audio editing capabilities with third party software

H@ll\m@D

Uncompressed 10-Bit D1 Video Disk Recorder

Hollywood is a PCI and ISA-based three card set that provides a D1 video recording solution for high-end animation, rotoscoping, and video/graphics compositing. Because such operations can require many passes, Hollywood avoids the use of any video compression which can progressively deteriorate images

- Pression Which can progressively become an images.

 Hollywood dramatically reduces the cost per immule for uncompressed video recording. Equipped with 4GB hard drives, typical Hollywood recording times range from 7 to 10 minutes. Compare the cost of Hollywood against competitive products which provide mere seconds of capacity.

 Equipped with serial D1 and component analog video. (Betacam/MII) inputs as well as composite and 5-Video. Optional SD-2500 Serial D1 (VO option list Sp. voi interface the PVR-2500 directly to Hollywood. The SD-2500 provides one
- serial D1 input and two outputs plus a composite input.
- · Can also function as a digital test signal generator, providing 20 different 10-bit digital test patterns

PVR-2500 Digital Recorder	1599.00
AD-2500 Video Capture Card	
FX-2500 Effects Accelerator	
DAR-2500 Digital A4V Recorder	
Hollywood 10-bit Video Disk Recorder	
SD-2500 Serial I/O Card	



TRUEVISION TARGA1000/2000

Digital Video Capture Boards for Windows, Windows NT and Macintosh PCI

The TARGA 1000 and 2000 are an easy and affordable way to transform your computer into a powerful digital editing system. Along with their high-speed PCI interface, both the TARGA 1000/2000 incorporate all you need to create spectacular multimedia content. They support NTSC and PAL standards and let you capture, edit and playback full-motion, full-resolution digital video with fully synchronized CD-quality audio. Designed for high performance IBM compatibles and Power Macs they deliver incredible processing speed for video and audio effects, titling and compositing.

TARGA 1000/2000 PCI for Mac is the premier open systems (QT 2.1 Native) video capture/playback and effects acceleration board on the market. They provide a flexible "plug-and-play" solution for video authoring, 3D animation and multimedia applications. Work on animation projects with software like Strata Studio Pro or Specular Infiniti-D and video or CD-ROM authoring with Adobe Premiere and After Effects 3.0.



Advanced DVR (Digital Video Recording) Technology:

The TARGA 1000/2000 employ advanced DVR technology to deliver superior video performance. Unlike other systems the treat each frame of video as a block of data tied to a specific order of steps such as decompression-resize -compress-write to disk. DVR writes an entire frame of uncompressed video to the huge on-board 20 MB RAM buffer of the TARGA 2000 (8 MB RAM buffer of the 1000.

This is a "memory-centric" approach, in which all board functions share access to the video buffer. For example, a DSP (digital signal processing) chip can scan for additional data, such as matching audio samples to video frames to help maintain lip.

the highest resolution for each format (768 x 576 x 24 bit -PAL, 640 x 480 x 24 bit -NTSC). Compression can be

processing is done by on-board DSPs, you are assured of

applied while the uncompressed frame is in TARGA memory. The final output is then compressed and written to disk. Video data only crosses the bus twice -both times in compressed form. On other systems, the video data path is longer and more complicated. Video crosses the bus-twice uncompressed and

complicated. Video crosses the bus—twice uncompressed and twice compressed.

The DVR architecture can access information in its memory buffer at a speed of 230MB per second. Video runs only at 2 to 7 MB per second, so the TARGA boards have all the time need-ed to decide what to do with each frame. And because uncompressed data is never sent across the bus, bottlenecks that plague other systems are eliminated.

TARGA 1000/2000 Features: Record and playback video directly to/from hard drive at full motion, full frame rates (50 fields/sec –PAL, 60 fields/sec–NTSC). Video is stored and played back at

- Equipped with composite and S-video inputs/outputs. Also available with component input/output (TARGA 1000 PRO).
 Genlock using separate sync input for working in professional.
- video suites
- Optimized to work with Winsows NT-based software (Adobe Premiere 4.2, in:sync Speed-Razor MACH III)

adjusted on the fly to optimize for image quality and/or minimum storage space. Audio is digitized at 44 1 KHz or 48KHz sampling rates, for professional quality stereo sound. Since all audio and video Macintosh version only:

- Video capture plug-in for Adobe Photoshop
- . Quicktime 2.1 compatible, can be used directly out of the box with many applications

TARGA 2000 Additional Features:

Accelerated Windows 3.11 and Windows NT 3.51 display drivers offer integrated, true-color (24-bit), non-interlaced desktop up to 1152 x 870 pixels.

perfectly synchronized sound and images.

- View your desktop and video-in-a-window on your non-interlaced monitor while the processed video is output at NTSC or PAL to a video monitor and/or a VCR.
- · Provides a large work area for displaying video, as well as editing application controls. Any part of the display (or even the whole image) can be recorded to tape (video-out-of-a-window). Equipped with composite and S-video inputs/outputs Also available with component input/output (TARGA 2000 PRD)

TARGA 1000 for Windows or Macintosh PCI (specify) TARGA 2000 for Windows or Macintosh PCI (specify) Special! TARGA 2000 for EISA (PC) or Nubus (Macintosh) (specify) 3995.00 2495.00

TARGA2000

NEW! TARGA200

Truevision's most advanced digital solution, TARGA 2000 RTX features a breakthrough architecture to deliver broadcast quality video and real-time breakthrough architecture to deliver broadcast quality video and real-time effects processing on the desktop If provides input and output connections through an advanced breakout box, works in Windows NT or Mac OS environments and can drive an 21-inch RGB monitor at 24-bit color. It also supports full-motion previewing on both RGB and video monitors. The 2000 RTX installs in a single PCI slot, and it plugs directly into the breakout box. The box can be rackmounted or utilized as a stand-alone device on your desktop, It allows easy connection to your input and output cables for composite, component and S-video as well as XLR balanced audio, genlock and alpha, channel

- QuickTime and Video for Windows Native lets it work with a large number of off-the-shelf video applications Dual Motion JPEG Codec Architecture processes 2D digital effects in real-time

and alpha channel

- Breakout box with component I/O and balanced XLR audio for integration into post-production environments

supports downstream luminance and chrominance keying

output supports downstream luminance and chrominance keyin

- Delivers near lossiess broadcast quality video to your desk top (up to 9 MB's per second (300KB per frame)

- CCIR 601 and Square Pixel support

TARGA 2000 RTX boards are only available outside of N.Y. area in complete turnkey systems. See next page.

While other off-the-shelf video authoring applications can be used with the TARGA 2000 RTX, only one takes advantage of its two streams of video and only one performs effects in realtime......



It empowers your TARGA 2000 RTX to do exactly what it's meant to do.

Working in perfect harmony with the RTX hardware. SPHEREOUS software takes your video productions to new heights. It lets you see your creativity the minute it strikes. In fact, everything SPHEREOUS does is realtime.

• The RTX dual codec provides SPHEREOUS with two

• The easy-to-use SPHEREOUS interface will have you and

- The RTA dual codec provides SmitherCod with rule simultaneous streams of video. So all the value-adding effects that are spinning and swirling in your mind can come to life-immediately.

 Realtime effects include wipes and fades, dissolves and digital video effects. There is also realtime audio pan-
- ning and mixing, plus the ability to create unlimited custom effects. The sky is the limit.
- The easy-to-use op-reference will nave you and up and running right away. Many functions are completely intuitive so there is no need for lengthy training courses. Just plug it in and start editing. Readily available on-line help further simplifies the process.

 SphereQUS gives the ability to access and exchange.
- media freely— allowing members of a creative team to realize the full potential of the digital convergence.









TO INQUIRE ABOUT YOUR ORDER:

800 221-5743 • 212 807-7479 Circle (61) on Action Card OR FAX 24 HOURS: 212 366-3738 119 WEST 17TH STREET, NEW YORK, N.Y. 10011

Store & Mail Order Hours:

Sun 10-4:45 • Mon & Tues 9-6 • Wed & Thurs 9-7:15 • Fri 9-1 • Sat Closed

BUSINESS LEASING AVAILABLE



A note about our turnkey systems:

In addition to the systems listed on this page, we can further customize any system to fit particular needs. You can choose faster display cards, bigger hard drives, more memory, larger monitors, better speakers, etc. We also carry a large variety of 2X and 4X CD-ROM writers (HP SureStore 40201, Sony Spressa, FWB Hammer CD-Rs), RAID subsystems (Optima, FWB), portable storage devices (Iomega, Syquest) to name a few. Tell us what you need and our salespeople will custom-design a system for you. And if you happen to be in New York, please come and .

Visit our expanded Video Store and Digital Video Showroom



Digital Video Editor for Windows NT

The ultimate digital video editing software, Speed-Razor MACH 3.5 allows you to edit full screen, 60 fleids per second, CCIR 601 broadcast-quality video. Designed for the DPS PVR-2500 Perception and Truevision's TARGA 1000/2000 video capture cards, Speed-Razor MACH 3.5 is the fastest and most powerful tool for editing and compositing video clips, animations, stills, music and sound effects. Experience straight cut editing in real time and effects which fly on the fastest machines out there: Alpha.Intel, MIPs-based and PowerPC-based workstations, making this the fastest, most flexible software you've ever seen. Running under Windows N1, in offers three times the speed of Windows 3.1 on the same machine and up to ten times speed when used on Alpha-based systems.

Speed-Razor features Infinite video, audio, transition and effects tracks and comes with Razor Blades-transitions and effects to enhance your production. There are preset tumbles, fades and wipes which you can easily customize and save as new presets. In addition, there are special image effects which are unquestionably the highest quality of any system-analog or digital. Speed-Razor sports anti-aliased 3D DVEs, an Inflinite channel chroma keyer and an excellent character generator. Use the included effects or transitions, layer them to create new ones, make your own grayscale bitmaps to use as transitions, or use 3rd party plug-in effects-the flexibility is yours

final) to facilitate editing. The thumbnal mode allows you to use Speed Razor in the field on a laptop then transfer the pro-ject file back at the edit suite and automatically recapture and re-render the entire project at final resolution.

RS-422 control and batch capture module allow you to auto mate video capture via SMPTE time code, so digitizing video and audio is simple and painless. In fact, with the innovative "virtual Editing" function you can actually did your project, complete with effects and transitions—before you've digitized a single frame of video

- Real-time straight cut editing (this doesn't require a new file
- The only video editor with the ability to cut to the field

 Work in Thumbhail or Final Output resolution mode (you set the resolution for each)

COMPOSITING:

- Infinite number of layers of video clips, still and animations an be composited together

 - Handles any resolution from Betacam (720 X 480) up to
 Omnimax film (4000 X 4000)

 - Video clips can be combined using an alpha channel, key
- color transparency, still or traviling mattes

Reads and writes ANI files (created by DPS' PAR), PVD files

- (Perception), DVM files (TARGA 1000 and 2000) and reaction, DWn ines (TANON 1000 and 2000) and sequences of TARGA files • Convert files between any of the following formats: ANI, PVD, DVM, AVI, BMP, TGA, FLC, FLI, WAV • Project-based Library for organizing your work

- Handles audio up to DAT (48 kHz) quality
- · Infinite number of audio tracks for multi-layer audio mixing EFFECTS:

Blur (circular, gaussian, fast), tint, brightness adjustment, chroma key, crop, displacement, emboss, freeze frame, glass texture, greyscale, invert, loop, matte, pixelate, repeat fields,

- scale, transparency, strobe, turn red/green/blue . 3D DVE (translates and/or rotates an image in three dimen-
- Solve (translates and/or rotates an image in three differences sions on the X, Y and Z axis)
 Sets a color channel to an assignable value)
 Titles (full blown CG using any Windows font in any color
- with automatic drop shadow)
- Sub-pixel rendering for incredibly smooth motion
 Effects can be applied to infinite sources

TRANSITIONS:

- Includes over 100 grayscale image transitions, crossfades, luminance tades, fade to/from black, fade to/from white, push, twirl, twist in/out tumbles, flip, turn, scale (zoom)-Transitions can be applied between inflinite imputs

in:sync	Speed Razor MACH III for DPS PAR-2100 and PVR-2500	CALL
in:sync	Speed Razor MACH III for Truevision TARGA 1000 and TARGA 2000	CALL

TARGA 1000/2000 and DPS PVR-2500 Windows NT 3.51 Turnkey Systems:

- · Video capture board (specify)
- · 220-watt, 6-bay midtower case
- PCI motherboard with 512K pipelined burst cache
 Pentium 166 MHz processor
- 9FX Motion 771 2MB VRAM PCI display card
- (TARGA 2000 Systems only)
- 9FX Motion 771 4MB VRAM PCI display card (DPS and TARGA 1000 Systems only)
- . 32MB of EDO (Extended Data Out) RAM (Premiere systems only) 64MB of EDO RAM (Real Impact and Speed Razor systems only)
 Quantum 1.28GB IDE system drive
- Seagate (Barracuda) 4.2GB SCSI-2 FAST/Wide hard drive
 Adaptec AHA-2940UW FAST/Wide SCSI-2 controller card

- Adapter RnA-2-9-00W FAST wide 3CST2 controlled card
 Media TRIX Audio TRIX Pro DSP-equipped 16-bit audio card (for DPS systems only)

 3.5" floppy drive Teac CD-58e 8X EIOE Internal CD-ROM drive

 Altec-Lansing 300.1 three-piece deluxe speaker system

 Princeton Ultra 17-high resolution 17-inch multiscan monitor

 Focus 2001A keyboard Microsoft MS mouse Windows NT 3.51 operating system software.

TARGA 1000/Adobe Premiere 4.2\$7495	TARGA 1000 PRO/in:sync Speed-Razor MACH 3.5\$92
TARGA 1000 PRO/ Adobe Premiere 4.2	TARGA 2000/in:sync Speed-Razor
TARGA 1000/in:sync Speed-Razor MACH 3.5\$8995	TARGA 2000 PRO/in:sync Speed-Razor

*PVR-2500/A0-2500 w/Adobe Premiere 4.2.....\$7495 *PVR-2500/AD-2500 w/in;sync Speed-Razor. \$8695

*PVR-2500 System Notes: 1) Does not include Adaptec SCSI-2 controller card (has built-in SCSI-2 port)

2) Includes Seagate Barracuda 4.2GB Narrow hard drive (doesn't accept Wide drives)

Expansions and oppraires for an systems:	
Full Tower Case (10-bay) add 100.00	
Pentium Pro motherboard and Pentium Pro 200 MHz processo	
9FX Motion 771 4MB VRAM PCI Display Card (for TARGA 2000) systems onlyadd 200.00
Seagate Elite 9.1GB Narrow drive (for DPS)add 1000.00	Seagate Elite 9.1GB Wide driveadd 1000.00
MAG Innovision MXP-17F 17" multiscan monitor add 225.00	MAG MXP-21F 21-inch multiscan monitoradd 1100.00

DATA TRANSLATION

BROADWAY MPEG-1 Encoder

Broadway is a low-cost, real-time capture, edit and compression solution that makes adding video to your desktop applications a snap. Broadway seamlessly supplies MPEG-1 digitized video and audio to any Windows presentation, animation or multimedia authoring package. A true plug-and-play solution, you need no prior experience with digital video to install or use. Plus, its an all-in-one package so no additional boards, playback cards, monitors or sound cards are required beyond those standard in your multimedia PC.

Usa With/Witbin

video at 30 fps (frames per second) with synchronized audio. Video can be viewed in real time on your existing monitor and then digitized in real time, compressed to MPEG-1 I frame only and stored on your hard drive in editable MPEG-1 format There are no dropped frames and no undesirable artifacts. Compression:

Compression:

A robust implemention of the MPEG-1 standard for digital video compression, Broadway includes three levels of encoding—intraframe (I), predictive (P) and bi-directional (B)—to achieve the highest quality video in the smallest possible file size (up to 2001 compression). Video is compressed into the MPEG-1 standard at about three times real time or 3 minutes for every one minute clip. Systems which use software compression can take thirty to sixty minutes per one minute clip. In addition, Broadway can compress existing uncompressed avii files from any video source without having to capture it. Video Editlino.

Incorporating hardware acceleration, Broadway allows you to cut, paste, save selection, replace audio, etc. in almost real time. You can also combine several video clips in one sequence and Include simple transitions. For complex video editing and sophisticated transitions. Broadway is VfW (Video for Windows) compliant so you can use Software like Adode Premiere or Ulead MediaStudio.

Existing Software:

Existing Softwere:

Take advantage of Broadway's full-motion video capture and MPEG-1 compression from within your favorite application environment. Roadway is accessed within packages such as Premiere and Media Studio by using Broadway's Capture and Compression dialog boxes. In addition, you can easily insert compressed video and audio into popular Windows presentation and multimedia authoring packages. Broadway provides seamless integration with PowerPoint, Astound, Persuasion, Harvard Graphics, Compel, Director, Digital Video Producer, Action1, Adobe Premiere, Razor Pro and MediaStudio.

Bring Your Message To Life:

Use Broadway to welcome visitors to your Web site with a

- bring rour message to Lite:

 Use Broadway to welcome visitors to your Web site with a
 video clip. MPEG-1 is ideal for the Web since its compressed
 to a size required by travel over low bandwidth channels

 Web surfers won't have wait a long time for video to appear.
- Use the power of full-motion video for sales and corporate presentations, deliver exciting presentations in the field on our notebook
- Enhance your kiosk message by replacing text and still photos with MPEG video with MPEG video

 Add excitement to your CD-ROM by using high-quality video and sound. MPEG-1 delivers VHS-quality at
- Also ideal for video arcades and computer-based training.

MEDIA WEDIA 100 QX

Media 100 qx is a high-performance digital viceo system that lets users of OuickTime-based applications create professional broadcast-quality video programs. It combines industry-leading Image and audio quality with the industry's most popular editing program-Adobe Premier. The result is proadcast-quality programs indistinguishable from Betacam—at an affordable price. Media 100 qx lowers the cost traditionally associated with digital video systems. Plus is offers an easy, software- only upgrade path to the advanced features and real-time functionality of professional Media 100 systems.

BROADCAST-QUALITY VIDEO

BROADCAST-QUALITY VIDEO:
Media 100 q. is based on Vincent, the same digital engine used in the proflessional Media 100. Vincent is a single-card designed specifically for Power Macintosh systems with PCI bus. In fact, by using Vincent, Media 100 qx delivers image and audio qualify indistinguishable from what thousands of professional Media 100 users get everyday. True broadcast qualify not available with any other QuickTime-based video editing product.

OPERATES IN YUV COLOR SPACE:

When It is a true video processing card that processes video sig-nals in YUV color space avoiding the quality degradation inherent in RGB conversion. Media 100 gr also supports component video (Media 100 gx Component). This version brings broadcast-quality Y, R-Y, B-Y video input and output to Media 100 gx

Power of the Vincent board increases your productivity by accelerating the rendering of 20 of the most popular effects.

OPEN SYSTEM FOR UNLIMITED OPTIONS:

An open system Media 100 qx is fully compatible with Power Macintosh hardware and off-the-shelf software. Open system design also means that you have a common interface and trans esign also means that you have a commarent access to QuickTime applications.

SPECIFICATIONS:

- PPELIFICATIONS:
 All digital, on-line video quality with data rates up to 200
 KB/frame -equates to 6,0 MB per second
 Full-screen, full-motion video capture and playback at 30 fps
 (60 fields) NTSC and 25fps (50 fields) PAL
 Composite and S-video input and output. Also available with
 component input and output (Media 100 gx Component)
 Uses standard high-performance Mac SCSI drives

WORK WITH QUICK-TIME APPLICATIONS:
Media 100qx runs seam-lessly under OulcitTime,
providing communication
between Media 100 qx and hundreds of QT applications such as
Adobe Premiere and After Effects 3.0, Specular Infini-D, Strata
StudioPro and Macromedia Director, OT integration lets you
"drag and drop" files between multiple applications with no loss
in qualify.

MEDIA 100 COMPATIBILITY:

Provides a software-only upgrade to the real-time editing func-tionality of the high-end Media 100. Clip media and programs authored on Media 100 gx can be used directly by any Media 100 system with no data loss. Drag and drop files from one system

PLATINUM ONE-STOP SUPPORT SERVICE:

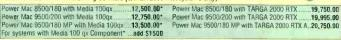
The most comprehensive service and support offerings in the industry. Choose from a full range of options including, unlimited toll-free telephone support, exchange loaner program, extended warranty and All-in-One Protection.

- Genlock output for integration with pro systems
- · Clips compressed at different rates within a single program

- Unips compressed at dimerent rates within a single priview or record 32-bit animation to tape in real time
 Playback of eight tracks of real-time audio
 16-bit CD/AT-quality audio input/output
 Balanced XLR connectors (with component version)
 Audio simultaneously capitured and synched to video
 20 accelerated wipes and dissolve effects

Media 100qx and TARGA 2000 Power Mac Turnkey Systems

- Power Mac 8500 (256K cache) or 9500 (512K cache)
 2MB of VRAM 32 MB of RAM Apple 8X Internal CD-ROM Player 2GB FAST SCSI-2 System Hard Drive
 Optima DisKovery 8200 8.2 GB Dual Channel Disk Array
- AppleVision 1710AV 17-Inch monitor with built-in speakers
 Adobe Premiere 4.2 (Media 100 qx systems only)
 Scitex ShereOUs Realtime Editing Software (TARGA 2000 RTX systems only)



Purchase a Platinum One-Stop Technical Support contract for the Media 100 ox until 10/23/96 and receive a free soft-ware upgrade to the new Media 100 le. A feature set below the full-blown Pro Media 100, the new Media 100 le offers realtime non-linear editing, realtime editing of 4-track CO-quality audio, realtime audio node adjustment during playback and single-track audio cross dissolves, alpha channel support and FastFX: accelerated dissolves and wipes. 399.00





production


Continued from page 20

work downlinks. Other value-added services may also be available, such as interactive communications and on-line viewer polling. The old rap about satellites being a one-way service has gradually disappeared, as providers and clients adopt interactive support systems.

Finally, it's also become easier for clients to access satellite providers. Full-service communications facilities offer uplinks that are integrated with the "local loop" (or "first-mile") component, so it's not necessary for the client to worry about getting programming to the uplink location. The local transmission element may include fiber and fixed or portable microwave service from the client's location or the provider may offer transportable uplink service. In some cases, the client may purchase studio/production support at the service provider's venue.

While improved system performance remains a primary goal, satellite service providers also are adopting new ways to compete with alternative delivery technologies in an expanding communications market. As long as these trends continue, program distributors and BTV clients will consider satellite delivery as a serious option when they seek the best mix of performance, reliability, flexibility and value for the backhaul and distribution of their programs.

Mark Durenberger is general manager of Group W Network Services/Teleport Minnesota, Minneapolis.



Synchronize DAT players and VTRs from your PC with the Sealevel AV-COM, a Sony 9-pin RS-422 serial interface card for the ISA bus.

Satellite control

Use our optically isolated relay I/O cards in your PC to monitor and control dish positioning, frequency monitoring, and alarms

Cart deck automation

Automate the playing of prescheduled ads from multiple cart decks. Our COMM+ products provide 2, 4, or 8 ports. GPI boards with 8, 16, or 32 relays are also available.



Sealevel Systems, Inc. P.O. Box 830, Liberty, SC 29657 (864) 843-4343, Fax (864) 843-3067



Circle (53) on Action Card

new products

Rack-mountable computer monitor Barco

• CBM 5051: a computer monitor for a variety of broadcast applications requiring the cisplay of high-resolut.on images from computer sources; the unit has been especially designed to be used



in combination with Barco's Vivaldi 2x2 digital video disp ay system; the CBM 5051 fits into a 19-inch rack for integration of the display in studio monitor walls or CB-van racks; equipped as standard with multisync circuits, the monitor automatically accepts incoming signals from most common computer platforms.

Barco, Th. Sevenslaan 106, B-8500 Kortrijk, Belgium; +32 56 386 493; fax +32 56 386 293 Circle (251) on Action Card

Desktop VTR for desktop video



• A -D230: a compact **DVCPRO** VTF.: with RS-232 interface for PC control and a future Firewire interface (IEEE 1394), the system is designed for




non-linear editing and multimedia applications; the unit is less than half the width of normal rackmounted VTRs allowing use on desktops alongside PCs or two can fit side by side in a standard 19inch rack.

Panasonic, 800- 524-0864 or +44 (0) 1344 853870; 100427.1536@compuserve.com Circle (259) on Action Card

Editing system **Tektronix**

 Lightworks V.I.P. 4500: an editing system aimed at replacing conventional multiple-VTR online tape-based editing sys tems; it pro-



vides users with significant productivity and efficiency benefits for typically less than one half the cost of conventional tape-based systems; the system features recording and playback configurable via multiple fully-assignable broadcast-quality video channels; real networking, suitable for most applications, is available using CCIR-601 serial digital video and digital or analog audio.

Tektmonix, 14180 SW Karl Braun Dr., MS 50-216, Beaverton, OR 97077; 800-426-2200 or 503-627-4697; fax 503-627-5593;

www.tek.com/measurement Circle (260) on Action Card

atv update

Continued from page 24

issues of great importance to broadcasters. For example, are digital signals in the lower VHF band more susceptible to degradation due to man-made and atmosphere noise? No formal study has been presented with proof of this fact, and yet the FCC says it has reached a tentative conclusion affirming this proposal.

How should you react?

Remember that the original purpose behind the FCC assigning the second channel is to allow broadcasters to "jump-start" the HDTV market. We must continue to ensure that we don't get shortchanged on our DTV assignments and potentially reduce our NTSC service area.

There are ongoing battles for our spectrum being waged in Washington. The affect of these battles can be found in the new FCC DTV assignment table. Broadcasters cannot attack the commission's goal of spectrum reclamation; in fact, there may be business reasons for some broadcasters to support the commission's goals. The broadcast community, as well as individual broadcasters, must evaluate the FCC plan based on its own merits, including the ability of the DTV channel to one day fully replace the NTSC channel without audience loss. The FCC is giving us another channel so that in the future, when our existing NTSC channel is "returned" to the FCC, we have a service area we can live with for many years to come.

Participate in the process

The final FCC plan must be embraced by the majority of broadcasters. This draft table is a good beginning, but by no means should we be satisfied until our questions are answered. In principle, we all agree with the FCC that it is important to use spectrum that is the most appropriate and technically suitable for DTV operation. We must bear in mind that any new interference is audience and that is our only

Louis Libin is director of technology for NBC, New York.

professional services

NETCOM

STATE OF THE ART ENGINEERING FOR AUDIO AND VIDEO

ENGINEERING DESIGN • CAD DRAFTING SERVICES ABLE FABRICATION • PRE-WIRED PATCH PANEL RACKS SYSTEM INSTALLATIONS • EQUIPMENT SALES

(201) 837-8424

FAX: (201) 837-8384 1465 PALISADE AVE, TEANECK, NJ 07666

video, audio, & automation electronics serving manufacturers, facilities, and integrators

R&D / custom products

phone (905) 479-0148 / fax (905) 479-0149

ASSOCIATES CHAN

Strategic Marketing • Public Relations • Advertising 1307 Shadow Lane, Suite C P.O. Box 5509 Fullerton, CA 92838-0509 Phone: (714) 447-4993 Fax: (714) 578-0284 Pager: (714) 506-1357 Curtis Chan

Email cychan@ix netcom corr CompuServe 74601,2707



HAMMETT & EDISON, INC.

CONSULTING ENGINEERS RADIO AND TELEVISION

DANE E. ERICKSEN, P.E.

Box 280068

San Francisco, CA 94128 707/996-5200 707/996-5280 Fax

D.L. MARKLEY

& Associates, Inc. **CONSULTING ENGINEERS**

2104 West Moss Ave.

Peoria, Illinois 61604 (309) 673-7511 FAX (309) 673-8128 Member AFCCE

JOHN H. BATTISON P.E. CONSULTING BROADCAST ENGINEER,

FCC APPLICATIONS AM, FM, TV, LPTV Antenna Design, Proofs, Fieldwork 2684 State Route 60 RD *1 Loudonville, OH 44842 419-994-3849

classified

FOR SALE

President

ITENNA BANDS

Identify your TRANSMISSION LINES and on busy tennant towers with ID-ER cable bands



Bright yellow locking band with your black letters

UWCHLAND, PA

Television broadcast transmitter General Electric 23.5 KW UHF transmitter with klystrons, waveguide, diplexers, cooling system and cabinets. Currently on channel 34, 10,000 00 O.B.O. (310) 902-7691.

SONY VIDEO DISC PLAYER VDP-2000, with computer interface, RD-232, serial port if you need it. Also plays through normal TV set, like new \$500.00. (602) 272-5007.

FIX RF ON HEADSETS, HANDSETS & PHONES. Filters Tuned for AM, FM & CB. Modular, for Handset or Base Cords. Even if you've tried others...Ours WILL Work! 30 Day Moneyback Guarantee. Call for 4 Page RFI Tech Bulletin & Catalog, or on the web at http://www.sandman.com. Mike Sandman...Chicago's Telecom Expert. 708-980-7710.

STOCK ANSWERS.

For video duplication, demos, audition reels, work tapes, our recycled tapes are technically up to any task and downright bargains. All formats, fully guaranteed. To order call:

(800)238-4300

* Studio Exchange * Burbank

(818) 840-1351 Fax (818) 840-1354

New and Used Video Equipment

Audio/Video Dealer Starring

Panasonic & Sony

CALL NOW FOR CURRENT **SPECIALS**

BUY, SELL, TRADE & CONSIGN 1419 N. SanFernando Blvd. Burbank, CA 91504



TBC-RMT (TBC Remote Control Unit)

Remote control of up to 3 TBC's. For use with internal TBC's on BVW, DVW. PVW. UVW, and BVII Beta machines or any machine using Sony BVR-50 controller. Purchased with 1, 2, or 3 modules. With 3 modules. \$960



SCR-4X8 (Serial Machine Control Input/Output: Twelve rear Router) mounted DB9-F connectors (four controllers, eight devices). EIA RS-422 send and Controls: Twelve lighted push-

buttons for channel assignment. \$980



SCP-10 (Serial 422 Patch Panel) passive non-normalling serial data patch panel. Two rack units high. Legend strips and 10 patch cords included. \$350

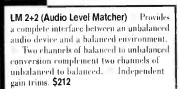


VU2-P (VU/Peak Meter with Phase Indicator) Simultaneous peak and VU Solid state phase indication. display. Adjustable Highly readable LED acrays. headphone output. Hi-impedance looping inputs. \$890



SPK-2 (Two Channel Audio Monitor)

Two channel audio confidence monitoring. Accepts both balanced and unbalanced Five switchable listening modes Headphone output with speaker mute. \$650



LM VCA (Audio Level Matcher w/Remote Two channels of independent

voltage controlled gain with gain trims. Balanced or unbalanced inputs and out-100 dB range with 0 to +5V control. True logarithmic response. Used for remote gain riding, remote monitor gain, \$255

STG (Stereo Tone Generator) simultaneous, unbalanced and balanced outputs, digital precision and crystal controlled Provides a source of digitally accuracy. generated 400 Hz and 1kHz tone for any consumer or professional input. \$305

Beck Associates Inc 1-800-728-3725

2403 Howard Lane Austin, TX 78728 Phone 512-388-9777 Fax 512-388-1833

FOR SALE

When You Buy Used, Don't Get <u>Abused!</u>

BCS Buys, Consigns, Sells, Trades & Services Professional New & Used Video Equipment ****** now featuring our ****

90 Day Warranty on Labor & 1 Year on Parts

Thousands of brand name items to choose from including:

PINNACLE® **IIIFFST**







and more...


The Broadcast Stores 2 locations to serve you: 500 West 37th St. Second Floor

New York, NY 10018 (212) 268-8800 Glendale, CA 91201 (818) 551-5858

advertising dollars in Broadcast Engineering Classifieds!

Invest your

Model 191 Fiber Optic Video Link



- Celebrating our 10th anniversary.
- Meets RS250C short-haul requirements.
- Link performance certified with VM7COA.
- Singlemode laser video link at \$1400/ pair.

In US and Canada call: 1-800-DATA-LEE

Lee Data Communications

2501 Technology Dr., Hayward, CA 94545



Glare-Free Viewfinders!

Hoodman guarantees glare-free monitor images in any environment. Hoods sized to fit 2-inch through 21-inch monitors, viewfinders and teleprompters can be shipped to you today! For more information, call

(310) 379-6391

P.O. Box 816, Hermosa Beach, CA 9025



Circle (101) on Action Card

FACTORY NEW EQUIPMENT AT WHOLESALE!

Bogen-Cartoni-Eiki-Frezzolini-IDX-Inline-Mackie-Maxell-Nady-Panasonic-Ramsa-Ross-Shure-Tascam-Technics-Vega. Advanced Video Systems 800-233-2430.

SERVICES

SNG-RF-TELEPORT ENGINEER: Available for consulting, temporary staffing, special projects, vacation relief, etc. Experienced with SNG/ENG trucks, flyaways, teleport operations and maintenance. Domestic/International. Day-Week-Month. (307) 638-2394.

FULL-TIME TRANSPONDER SPACE AVAILABLE ON SATCOM C3

Full-time transponder space available on SatCom C3 Transponder 20. Located at 131W using General Instruments Digicipher I Video Compression System. Will be converted to MPEG2 Video compression Digicipher II in the second quarter of calendar 1996. In addition to transponder space, uplinking and playback services are also available from an uplink facility located in Englewood, CO.

Coll Doug Greene @ 303-784-8809

PRODUCTION MUSIC

Chaneleon Muster

Royalty-Free Music & SFX \$30.00 Per Disc. All Styles Of Music Free Demo 413.789.1917 MC/Visa Fax 413.789.1917 • Quarterly Updates

Circle (102) on Action Card

EQUIPMENT WANTED

WANTED: USED VIDEO EQUIPMENT Systems or components. PRO VIDEO & FILM EQUIPMENT GROUP: the largest USED equipment dealer in the U.S.A. (972)869-0011.

Circle (100) on Action Card

classified

HELP WANTED

KPTM FOX 42 is currently accepting applications for Maintenance Engineer. The successful candidate should have an educational background in Broadcasting and five years Broadcast Maintenance experience. Duties include maintaining and trouble shooting transmitter and studio equipment. This includes computers, building equipment and proprietary broadcast equipment. The ability to work across departmental lines as well as working with minimal supervision is a must. Please send applications or apply in person to: KPTMFOX 42, Attention: Personnel, 4625 Farnam Street, Omaha, Nebraska 68132. No phone calls please. KPTM FOX 42 is an equal opportunity employer. M/F/H.

KFXK FOX 51 is seeking an assistant chief engineer. Duties include chief operator transmitter, Studio, microwave. Associate or equivalent degree in electronics, FCC LGRT or SBE CBETV preferred. Send or Fax resume to Ted Small, DOE, 701 N. Access Road, Longview, Texas 75602, 903-753-6637.

ASSISTANT CHIEF ENGINEER Looking for ACE with hands on experience, qualified in all areas of TV broadcast engineering transmitter and studio maintenance; SBE certified, FCC general license required. Send resume w/salary requirements to Classified Ad Coordinator, Broadcast Engineering, Dept. 780, 9800 Metcalf, Overland Park, KS 66212-2215. EOE.

DIRECTOR OF ENGINEERING. New network television facility in Janesville, WI has a unique opportunity for an out-of-the-box thinker to develop new state of the art operation. Solid background in UHF, digital, computer, studio and RF systems. Competence in personnel, budgeting, and strategic planning. Knowledge of FCC, FAA and EBS regulations. Send resume to Media Properties Inc., 483 N. Mulford Rd., Rockford, IL 61107. EOE.

CATV/VIDEO TECHNICIAN Responsibilities include the maintenance and some operations of the University's two Cable-TV systems along with maintenance in other video and audio areas of WKU's Educational Television Service including WKYU-TV, Ch-24. Qualifications: Good organizational, communication, and writing skills; the ability to work independently; working knowledge of DOS/ Windows, 1BM compatible PCs, two years of format training in electronics or equivalent experience in electronics. Experience with Data Networking and the Internet preferred. Applications for this position are available at the Department of Human Resources, Wetherby Administration Building, Room 42, Western Kentucky University, 1 Big Red Way, Bowling Green, KY 42101-3576. Applications must be received by November 5, 1996. Women and minorities encouraged to apply. Western Kentucky University is an Affirmative Action/Equal Opportunity Employer.

ENGINEERING TECHNICIANS Keystone Communications, the largest provider of international satellite transmission services, has immediate openings in New York and Los Angeles for RF and audio/video systems engineering technicians. SBE certificate and broadcast industry experience a plus. Fax resume plus salary req. to 801/595-6023. No phone calls please.

CHIEF ENGINEER: KNOP-TV is seeking a hands on leader with strong maintenance background. Primary responsibilities include installation and maintenance of video, audio, and computer equipment to include Odetics Spotbank at growing Midwest NBC affiliate. Experience in television and previous experience with RF equipment, U-matic/ Sony 1", Beta/SVHS, Grass Valley production equipment is a must. Must be energetic, and capable to troubleshoot technical problems throughout facility. We offer the latest test equipment, an excellent benefit package to include an aggressive Profit Sharing Plan and Medical ben-Salary is negotiable. Fax resume to Station Manger 1-308-532-9579 or call KNOP-TV 1-308-532-2222. Mail KNOP-TV, Box 749, North Platte, NE 69101. This is an immediate opening. KNOP-TV is an Equal Opportunity Employer.

SATELLITE UPLINK ENGINEER - Sure Shot has immediate openings for candidates with 2 years uplinking experience or related Television Production/News Operations experience. Must be willing to travel with good driving record. Please fax resumes to (330) 542-1020.

BROADCAST ENGINEER: Installation, maintenance, repair of UHF TV transmitter, translators, U-Matic tape deck and broadcast equipment. Two years experience required. EOE. Send resumes to: WUBI-TV, Attn.: Beth, PO Box 1080, Baxley, GA 31513-7080 or Fax to (912) 367-5299.

VIDEO TECHNICIAN/MASTER CONTROL OPERA-

TOR Duties include evening/night master control operation; maintenance/repair of production equipment. Associates degree in electronics or related field required with 1-2 years experience in equipment repair/maintenance. Applications available from the City of Irving, 825 W. Irving Blvd., Irving, TV 75060. Call (214) 721-2532 for more information. Closing date: October 30, 1996

MAINTENANCE ENGINEER -Well equipped Texas NBC Affiliate is looking for an experienced maintenance engineer. Must be proficient with Sony equipment including Betacam decks, cameras, and Betacart. The successful candidate will be a professional who takes pride in his/her work. Females and minorities are encourage to apply. Send resumes and salary requirements to Chief Engineer, KAMR-TV, P.O. Box 751, Amarillo, TX 79189. NO PHONE CALLS PLEASE. KAMR-TV is an Equal Opportunity Employer, M/F.

ASST. CHIEF ENGINEER: Opening for an assistant chief engineer with an eye on the future. RF background needed. Extensive studio maintenance experience a requirement. Send resume to: Dave Hendricks, ACE1-BE, Box 44227, Shreveport, LA 71134-4227. EOE.

VIDEO MAINTENANCE ENGINEER: Rainbow Network Communications, a division of Rainbow Programming, is seeking an experienced Maintenance Engineer with the ability to troubleshoot and repair analog and digital equipment down to component level. A solid knowledge of video and audio signals, betacam VCRs, monitors, switchers, routers, digital paint boxes and still stores necessary. This is an ideal opportunity for a self-starter who requires minimal supervision and has the flexibility to work all shifts and weekends. Competitive compensation commensurate with experience. Please send resume and salary requirements to: PO Box 999-VM, Woodbury, NY 11797. We are an equal opportunity employer.

BROADCAST ENGINEERS CAREER OPPORTUNITY

Bloomberg Financial Markets, a pioneer in multimedia news operations, is seeking television and radio engineers to join its team on evening and weekend shifts. The positions involve providing support and assistance to operations staff, troubleshooting and correcting equipment failure and/or system outages. Candidates who understand that in broadcasting, "getting the spare" is good troubleshooting and "pulling out the scope" is not, are invited to apply. Requirements include:

- Familiarity with television and radio equipment including cameras, robotics VTRs, digital recorders, routing equipment and/or production switchers and mixers, computer control and automation systems and power distribution systems.
- Knowledge of the maintenance and construction of wire and cable assemblies
- Thorough understanding of PC equipment and operations
- Ability to work independently in high-pressure situations

Please forward resume to: Howard Horder, Human Resources, Bloomberg L.P., 499 Park Avenue, New York, NY 10022, or fax: 212-940-1954.

Qualified candidates will be contacted. Equal Opportunity Employer EOE/M/F/V/D

WE PLACE CHIEF ENGINEERS



KEYSTONE INT'L, INC. 16 Laflin Road, Suite 900 Pittston, PA 18640. USA

Fax 717-654-5765 • Phone 717-655-7143 E-Mail: keyjobs@keystone.microserve.com

TELEVISION ENGINEERS

Turner Broadcasting System, the leading News, Sports, and Entertainment system in satellite communications, has career opportunities for engineers with broadcast maintenance experience. These positions demand an extensive background in television engineering and at least two years of training in electronics technology. Turner Broadcasting System offers an excellent benefit and compensation prograin.

Send resumes to:

Mr. Jim Brown, Corp. Engineering Turner Broadcasting System, Inc. One CNN Center P.O. Box 105366 Atlanta, GA 30348-5366 (404) 827-1638 office (404) 827-1835 fax

TBS is an equal opportunity employer

classified

HELD WANTED

TELEVISION ASSISTANT CHIEF ENGINEER

Responsibilities include supervising the technical operations relating to all studio functions. Responsible for supervising the maintenance and repair of all studio related equipment. Must participate in establishing technical needs and crew requirements for programming and news related events. Oversee various technical and operating procedures to troubleshoot and solve potential problems prior to air. Serve as Engineering Department liaison between the Sales, Traffic, Programming and Promotion Departments.

Associate Degree or equivalent in Engineering or Communications. Five years television and technical operations experience required. Three to five years of management experience and strong interpersonal skills a must.

Submit Resume To:
Dale Werner
Director of Broadcast
Operations & Engineering
KPRC-TV
8181 Southwest Freeway

Houston, TX 77074



No phone calls please.
An Equal Opportunity Employer

POST-NEWSWEEK

PENSACOLA JUNIOR COLLEGE, Pensacola, FL Assistant Director of Engineering and operations. Job #0665, \$22,000 - \$43,000. A bachelor's degree with major course work in electronics, and four years full-time experience in a broadcast television facility, of which three years must have been performing maintenance of sophisticated broadcast quality equipment; at least two years supervision of personnel required; OR graduation from high school or GED and eight years of fulltime experience in a broadcast television facility, of which four years must have been performing maintenance of sophisticated broadcast quality equipment, and at least two years must have been in supervision of personnel required. Possession of a current Federal Communication Commission General Radiotelephone Operator License required. Prefer knowledge of Broadcast automation systems, computer operating systems, word processing skills, non-linear editing systems and video disk servers and basic knowledge of KU-Band uplinking and SNG truck operations. Open until filled. PJC - An Equal Opportunity Institution. Minorites are encouraged to apply. For official application material please call (904) 484-1799

TELEVISION: ASSISTANT CHIEF ENGINEER Experienced in UHF Transmitter maintenance. Strong in Studio System design, video tape repair. FCC General License. Management skills helpful. Excellent opportunity for rapid advancement in growing operation to qualified person. Send resume to: Chief Engineer, WICD 250 S. Country Fair Dr., Champaign, IL 61821, EOE.

CHIEF ENGINEER

Encore Media is seeking a seasoned, motivated Chief Engineer to lead its engineering department. Responsible for the engineering and maintenance of Encore's all digital post production facility consisting of five component digital On-Line edit bays; AVID media composer, Audiovision, and Air-Play edit systems; Quantel Henry and Hal graphics systems; Digital Betacom (VTR's), digital audio mixers, video production switchers and editors; digital and analog routing switchers, and related video production equipment. Also responsible for the design and project management of the installation of video production equipment and systems, the generation and maintenance of accurate documentation of the technical facilities, supervision of the technical maintenance staff, budgets and capital planning and construction scheduling of future facilities expansion with an emphasis on operational efficiency and productiv-

Candidates must be current on new technologies in production, post production, video tape operations, graphics platforms, playback and uplink. Also, successful candidates require a minimum of 5 years experience as an executive supervising the design, documentation and technical maintenance of broadcast systems and equipment, along with hands-on experience in technical maintenance of broadcast video, audio, and automation equipment Candidates must have good written and oral communication skills and be multi-task oriented with the ability to crisis manage. An understanding of digital compression technology including MPEG1, MPEG2 is a plus. College degree required. Please send resume and salary history to: Chief Engineer, #182, P.O. Box 4917, Englewood, CO 80155. Drug test required for successful candidate. EOE.



Don't Be Left Behind ranced Television 1996

Advanced Television 1996 Building for ATV

3rd Annual Conference & Workshop November 20-22, 1996 The Westin Hotel O'Hare Chicago, IL

For more information about attending call 800-288-8606.
Outside the U.S. call 303-220-0600.

BROADCAST MAINTENANCE ENGINEER

Thirteen/WNET seeks an individual to repair 1" Betacam SP, D-2 machines, and maintain editing (linear & non-linear) and broadcasting systems. Knowledge of studio equipment with extensive experience in component level trouble-shooting a must. Qualified applicants must have an Associate's degree in Electronics or the equivalent, 2+ years of experience in broadcast maintenance, and be PC and MAC computer literate. FCC or SBE certification a plus. For consideration, please send/fax resume and salary requirements to:

Thirteen/WNET

Attn: Manager, Compensation & Staffing PSCH-0316 356 West 58th Street New York, NY 10019 Fax: 212-582-3297 No phones. No agencies, please. EOE.

CUSTOMER TECHNICAL SUPPORT SPECIALIST

(1 position): Support Latin American sales and marketing effort by providing technical interface between field sales representatives, customers, and distributors. Advise customers on product and system configuration, specifications, and applications. Provide equipment demonstrations and technical maintenance training at customer and/or distributor sites. Works independently to provide mainly pre-sales support to monolingual Spanish-speaking engineers in Latin America. Travel to customer sites in Latin America approximately 12 times per year for duration of 1-2 weeks. Require: Bachelor's degree in Electronics or Electrical Engineering, with 2 years' experience in the Job Offered or 2 years' experience as an Electrical Engineer in television broadcast equipment industry. Fluent in oral and written Spanish to communicate with monolingual technical personnel at customer and distributor sites in Latin America. \$60,000/Year. Hrs: 9AM to 5PM. Submit resume to: Job Service of Florida, 701 S.W. 27th Ave. Rm. 47 Miami, FL 33135-3014. Re: Job Order No. FL-1474483.

CHRISTIAN TELEVISION NETWORK seeking qualified Chief Broadcast Engineer with experience in Transmitter and RF system, Production and Transmitting video systems, and Component level repair of all electronic equipment involved in TV production and broadcasting. The Network is seeking individuals who are goal oriented, quality minded and self-motivated. If you meet our criteria and share our vision and purpose, send your resume to: Tri-State Christian TV-Employment, P.O. Box 1010, Marion, IL 62959. An Equal Opportunity Employer.

MAINTENANCE ENGINEER KNXV-TV, Phoenix, Arizona seeks an individual with repair and installation skills of television broadcast and computer equipment. Should have three years experience in maintaining audio, video, computer and RF broadcast equipment and systems. This position requires a two year electronic technical degree or equivalent, and experience with Beta and CCD ENG camera equipment. Fax resume to Engineering Manager at (602) 304-3000 or send to KNXV-TV, 4625 S. 33rd Place, Phoenix, Arizona 85040. EOE.

AD INDEX

Page	Reader
Number	Service Advertiser Number Hotline
Acrodyne Communications Inc 3	5 800-523-2596
Anton/Bauer 29	9 800-422-3473
ASC Audio Video Corporation 47	22 818-843-7004
Audio Precision 7	11 800-231-7350
Avid Technology 9	12 800-949-2843
Beck Associates 120	100 512-388-9777
B&H Photo - Video 115-117	60-61 800-947-9928
Broadcast Microwave Services 64	19 619-560-8601
Broadcast Video Systems Ltd 114	52 905-764-1584
Canon USA Broadcast Lens 19	8 201-816-2900
Chameleon Music 120	102 413-789-1917
Clear-Com Intercom Systems 111	55 510-527-6666
Communications Specialties 99	51 516-273-0404
Datatek, Inc 75	65 800-882-9100
Dielectric 103	41 207-655-4555
DNF Industries 111	54 818-252-0198
Duracelf USA 50-51	24 800-548-5489
EEV, Inc 57	30 800-DIAL-EEV
ESE 28	17 310-322-2136
Gentner Communications 33	20 800-945-7730
Harris Corp./Broadcast Div	4 606-282-4800
Hewlett Packard Vid 61	25 800-452-4844
HHB Communications Limited 113	59 +081-960-2144
Hoodman Corporation 120	101 310-379-6391
Ikegami Electronics Inc	16 201-368-9171
ITS Corp 85	36 412-941-1500
Intertec Presentations 104	35 800-288-8606
Intertec Presentations 109	64 800-288-8606
JVC Professional Products Co 58-59	21 800-JVC-5825
Leightronix Inc	56 517-694-5589
Leitch IncorporatedBC	3 800-231-9673
Lighthouse Digital	18 800-577-9562
Litton Electron Devices	23
Magnavox 63	26 615-521-4316
Maxell Corp. of America11	13 800-533-2836

Page Number	Reader Service Advertiser Number Hotline
Multidyne Electronics 111	58 800-4TV-TEST
Myat 111	57 201-767-5380
Odetics, Inc 23	15 800-243-2001
Opamp Labs, Inc 90	34 213-934-3566
Panasonic Broadcast & TV 62	800-524-0864
Philips Broadcast Television Systems Company 5	10 800-962-4287
Pioneer New Media 88A-B	63 310-952-2111
Pixel Instruments Corp 94	31 408-354-9122
Prime Image Inc	47 801-272-5352
Quantel Inc 13	6 203-656-3100
Rane Corporation 78-79	44 206-355-6000
Sachtler Corp. of America	37 516-867-4900
Sealevel Systems Inc 118	53 803-843-4343
Sennheiser Electronics Corp	45 203-434-9190
Shure Brothers Inc 77	43 800-25-SHURE
Sierra Video Systems 101	40 916-478-1000
Snell & Wilcox Ltd 15-17	7 408-260-1000
Sony Business & Professional 30-31	800-635-SONY
Sony Business & Professional 34-35	800-635-SONY
Sony Business & Professional 38-44	800-635-SONY
Sony Electronics Inc 65-72	408-955-5493
Steadi Systems 88	42 800-451-6920
Tascam/Teac America, Inc 97	49 213-726-0303
Tekniche	39 201-784-2288
Tektronix Inc./Profile	46 800-998-3588
Telect Inc 37	27 509-926-6000
Telemeters, Inc 53	28 201-848-9818
Trompeter Electronics	32, 33 818-707-2020
Unimar	50 315-622-5745
Utah Scientific21	14 800-453-8782
Videotek, IncIBC	2 800-800-5719
Wheatstone CorporationIFC	1 315-452-5000
Winsted Corporation 89	38 800-447-2257
360 Systems 95	48 818-991-0360

BROADCA

Brad Dick, Editor Skip Pizzi, Technical Editor Steve Epstein, Technical Editor Dawn Hightower, Senior Associate Editor Deanna Rood, Associate Editor Jim Saladin, Editorial Assistant Tom Cook, Senior Managing Editor Carl Bentz, Directories Manager

Stephanie L. Masterson, Art Director

BUSINESS

Raymond E. Maloney, President Cameron Bishop, Senior Vice President Dennis Triola, Publisher Judson Alford, Marketing Director Annette Hulsey, Classified Advertising Coordinator Kathy Volkland, Advertising Coordinator Doug Coonrod, Corporate Art Director Barbara Kummer, Circulation Director Meghan Wright, Circulation Manager Customer Service: 913-967-1711 or 800-441-0294

TECHNICAL CONSULTANTS

Jerry Whitaker, Contributing Editor Eric Neil Angevine, Broadcast Acoustics John H. Battison, Antennas/Radiation Dennis Ciapura, Radio Technology Dane E. Ericksen, P.E., Systems Design John Kean, Subcarrier Technology Donald L. Markley, Transmission Facilities Harry C. Martin, Legal Curtis Chan, Audio/Video Technology Marjorie Costello, Contributing Editor, New Media

MEMBER ORGANIZATIONS

Sustaining Members of:

- · Acoustical Society of America
- Society of Broadcast Engineers
- · Society of Motion Picture and TV Engineers
- · Society of Cable & Telecommunications Engineers

Member, American Business Press



Member, BPA International

Affiliate Member, International Teleproduction Society



BROADCAST ENGINEERING is edited for corporate management, engineers/technicians and other management personnel at commercial and public TV stations, post-production and recording studios, broadcast networks, cable, telephone and satellite production centers and networks. Qualified persons include consulting engineers and dealer/distributors of broadcast equipment.

SUBSCRIPTIONS: Non-qualified persons may subscribe at the following rates: United States and Canada: one year, \$55.00. Qualified and non-qualified persons in all other countries; one year, \$70.00 (surface mail); \$130.00 (air mail). Subscription information: P.O. Box

12937, Overland Park, KS 66282-2937.

Authorization to photocopy items for internal or personal use, or the internal or personal use of specific clients, is granted by Intertec Publishing, provided that the base fee of U.S. \$2.25 per copy, plus U.S. \$00.00 per page is paid directly to Copyright Clearance Center, 222 Rosewood Drive, Danvers, MA 01923. The fee code for users of the Transactional Reporting Service is ISSN 0361-0942/1996 \$2.25+00.00. For those organizations that have been granted a photocopy license by CCC, a separate system of payment has been arranged. Prior to photocopying items for classroom use, contact CCC at (508)750-8400. Organizations or individuals with large quantity photocopy or reprint requirements should contact Chris Lotesto, (312)435-2359. Microfilm copies of Broadcast Eugineering magazine are available by calling or writing UMI, 300 North Zeeb Rd., P.O. Box 1346, Ann Arbor, MI 48106-1346. Phone: (313)761-4700 or (800)521-0600.

©1996 by Intertec Publishing All rights reserved.



SALES OFFICES

Motorola-Multimedia Group 55 29

AGOURA HILLS, CA Duane Hefner 5236 Colodny Ave., Suite 108 Agoura Hills, CA 91301 Telephone: (818) 707-6476 Fax: (818) 707-2313 E-Mail address: dnhefner@aol.com Susan Simon 3046-3 Lakemont Drive San Ramon, CA 94583 Telephone: (510) 735-7616 Fax: (510) 735-7626

NEW YORK, NY Gordon & Associates Josh Gordon 335 Court Street, Suite #9 Brooklyn, NY 11231 Telephone: (718) 802-0488 FAX: (718) 522-4751

Joanne Melton 1775 Broadway, Suite 730 New York, NY 10019 Telephone: (212) 641-5270 Fax: (212) 459-0395

LOS ANGELES, CA Sue Horwitz: (213) 933-9485 809 South Orange Drive Los Angeles, CA 90036 Fax: (213) 965-1059

OXFORD, ENGLAND Richard Woolley Tony Chapman Intertec Publishing Corporation P.O. Box 250 Banbury, Oxon OX16 8YJ U.K. Telephone: +44 (0) 1295 278407 Fax: +44 (0) 1295 278408 Telex: 837-469 BES G

TOKYO, JAPAN Orient Echo, Inc. Mashy Yoshikawa 1101 Grand Maison Shimomiyabi-Cho 2-18 Shinjuku-ku, Tokyo 162, Japan Telephone: (3) +81 3235-5961 FAX: (3) +81 3235-5852 Telex: J-33376 MYORIENT

CLASSIFIED ADVERTISING OVERLAND PARK, KS Matt Tusken P.O. Box 12901 Overland Park, KS 66282 (800) 896-9939 (913) 967-1732 Fax: (913) 967-1735

LIST RENTAL SERVICES REPRESENTATIVE Lori Christie 9800 Metcalf Overland Park, KS 66212-2215 Phone: 913-967-1875 Fax: 913-967-1897

digital basics

Digital video transport technology

r. Edward Fink, assistant professor of communications at California State University, Fullerton, teaches courses in television and film. At Viscom 96, he presented a paper on the impact of digital technology on TV production. As part of the study, he followed "American Gothic," produced by Renaissance Pictures and Gothic American Productions, with Universal TV.

The program is shot mostly on 16mm film with some 35mm. The film is telecine-transferred to Digital Betacam, with audio added, at Anderson Video. Dubs (3/4-inch) are edited off-line on Avids at LA Digital Post and then on-lined back at Anderson. Digitized images are also sent over ISDN circuits to Northwest Imaging (Vancouver, BC) for special effects and returned via ISDN for approval. The final Digital Betacam tapes are shipped from Vancouver to Los Angeles. Audio follows similar paths, although in this case, the original is analog, on Nagra, Foley is at Universal and Digital Sound and Picture does the on-line edit. Additional dialog lines are "looped" in North Carolina on DAT, while the music is scored and recorded on DAT. Michigan, with approvals again via ISDN.

Not an unusual cornucopia of players with a highprofile production (and even then one was missed: the Merlin images are rendered at Vision Art in LA), but it is a scenario that required some enabling technologies. Perhaps more important, it would have taken more overnighting of tapes for approvals, leaving less time for flexibility and creative editing. Avid, Digital Betacam and Adobe Premiere all play an important part.

Dr. Fink concluded his paper, "Digital technology is a tool: a device that assists in creating a program. It can offer more visual and aural options than other technologies, and it can do so more quickly, and sometimes more cheaply, thereby offering its users greater creative flexibility. Digital technology takes second place to creative thought, but as a tool to assist the creative thinker, it affords more choices in less time with relative ease and often with less expense."

This is something that the engineering community sometimes forget; there is no place in the production and post-production fields for technology that cannot do the job easier, quicker, more reliably and cheaper. Digital technology for technology's sake does not cut it. But, we have a partial technological "out" when it comes to transport. There is no single best solution that will win. We all have our biases and this is an area where we can justify negative comments about any of the systems proposed.

Moving pictures

Last month, this column expressed concern about the possibility of Asynchronous Transport Mode (ATM) carrying digital video. Since then, we have had discussions with developers of 1GHz-capable Ethernet. A distribution standard, particularly on switching to and from lower-grade branches, seems to be extremely close to decision. The association making the decisions wants to get the architecture questions behind it. Several manufacturers could move fast enough and have products available by next year's NAB.

Also, there are strong indications that Synchronous Optical Network (SONET) will be capable of moving upward from its present 1GHz to 2.5-3GHz as new semiconductors get on-line within the next six months; it now appears that the limiting factor in deployment may not be the devices, but the test equipment. As it is, the manufacturers invo d are working with their own homemade setups.

If these bandwidths sound outlandish, remember that if advanced television is going to get off the drawing board and into homes, there must be the means to carry it between studio centers, from remotes, to the transmitters (terrestrial and satellite) and to the cable head-ends.

ATM and SONET are for contribution and delivery circuits. Within a facility there are several choices for distribution, from coax to fiber to twisted pair (for 1GHz Ethernet). Routing switchers will be needed in all the standards if they are to do more than just couple equipment islands. Within a few weeks of this issue hitting your mailbox, there will be a player in the high-frequency crosspoint business. In November, Combinear (a National Semiconductor company in Colorado) will announce its CLC018 8x8 digital crosspoint switch. The switch is capable of operating at data rates in excess of 1.2Gb/s and has excellent channel-to-channel crosstalk and jitter numbers. It will see service in serial digital video switchers (with expansion to larger arrays), and in many telecommunications/SONET switching areas.

This battle for transport is hardly over, maybe there will be a combination of technologies involved, even in our tiny broadcast niche. But they are core to any progress with digital video. Dr. Fink may never see them discussed in a report with production personnel, but they are, literally, the backbone of our future.

Paul McGoldrick is a freelance writer and consultant based on the West Coast.

Basic In-Sync.



DOTICE DISTRICT CONTOURS

The VSG-201D and VSG-202D: Features you need... prices that won't sting you!

You'll appreciate a duo that's in sync with your needs and won't eat up your budget!

Whether you're upgrading an analog system, building a new hybrid facility or planning an all-digital plant, both of these sync generators give you killer features: genlock, four analog black burst outputs, digital black, digital color bars

and stereo analog tone.

The VSG-201D and VSG-202D are designed and built to exacting standards. A high stability TCXO provides

±1Hz accuracy making either unit perfect for use as a master sync generator. The infinite genlock adjustment range also makes them

ideal for use as slave sync generators.

This provides an easy, affordable way to deal with system timing issues when interfacing digital equipment.

The VSG-201D and VSG-202D are user selectable for 525 or 625 line standards making them suitable whether your facility is NTSC, PAL or both.

your facility is NTSC, PAL or both.

The VSG-202D also includes embedded and AES/EBU audio tone with front panel level adjustments and channel selection.

As you're making the move to digital, get right to the basics with our new serial digital sync generators, the VSG-201D and VSG-202D.

Premium Quality, Intelligent Design, Smart Prices... That's Videotek.




Five Year Warranty



A Digital System Integration Product

UNBEATABLE SOUND



Digital Audio Champion

he winning Digital Glue team now includes The winning Digital Grac team Indigital audio. The range consists of AES/EBU distribution, audio synchronization, audio multiplexing and analog to digital and digital to analog

> conversion. And all for the same convenient frames as the Leitch digital video products.

Check into Leitch's Digital Audio Glue. Now that's sound advice!





Canada / International Tel: + 1 (416) 445-9640 Fax: + 1 (416) 445-0595

Tel: + 1 (800) 231-9673 Fax: + 1 (757) 548-4088

Europe +44 (0) 1256 880088 Fax. +44 (0) 1256 880428

Eastern Europe Tel: +49 (89) 4900-2042 Fax: +49 (89) 4900-2043

Japan Tel: +81 (3) 5423-3631 Fax: + 81 (3) 5423-3632

Austr Tel . 011-61 Fax: 011-F

-2366 Fax: + 55 (11) 867-0408

Brazil Tel : + 55 (11) 867-0218

http://www.leitcn.com