



# The New *TV-1000*

# **Audio Console**

LIVE TV - The Way It Has to Be



## SATELLITE NEWS GATHERING SYSTEMS



#### S-15 4x4 DSNG Because the road to a hot story may not be a road.

Digital satellite news gathering has risen to new heights with the introduction of the Harris S-15 DSNG Vehicle. Built on a versatile 4x4 sport

utility chassis, the S-15 can take your news crew virtually anywhere, in any weather, rapidly and securely.

An under-the-hood 5 kW generator gives them the power to

set up on the run, so you can be on the air moments after arrival, and long before your competition.

An S-15 DSNG Vehicle contains everything you need, including a Kuband uplink, satellite monitoring and control, switching and monitoring systems, audio and video equipment,

and videotape units. The lightweight, high-performance, 1.2 meter antenna folds behind an aerodynamic cowling for high-speed highway travel, and

raises automatically on command.

The on-board, DVB Interoperable, Harris DSE1400 Digital Satellite Television Exciter provides money-saving broadcast efficiencies

which may make the S-15 the most economical choice of all.

With a low height of just over 8 feet, this standard weight-class passenger vehicle can carry a crew of three without needing a special motor vehicle license.

Over 500 years of Harris team

experience in design and integration, with unrestricted customizing as the rule, means that your S-15 DSNG system can be anything you want it to be, as it takes you anywhere you want to go.

Harris offers the broadest selection of electronic equipment, backed by the industry's finest warranty and 24hour support, worldwide.

To find out how you can do more for less, and do it first, contact Harris.

### HARRIS CORPORATION BROADCAST DIVISION

7920 Kentucky Drive Florence, KY 41042 USA TEL: +1 606 282-4800 FAX: +1 606 283-2818



Systems: Electronic News Gathering – Flyaway Satellite – Mobile Production – Radio Studio – Satellite News Gathering – Satellite Uplink Television Production – Television Transmission

# BROADCAST May 1997 Volume 39, Number 5 R engineering

**features** 

# Facility Design Showcase

- The state of the	
◆ Building MSNBC ◆ GPTV Goes Digital and Multichannel	44
◆ The Fox Broadcasting Center	62
Digital Archives: Speer Communications	76
◆ The How-To in Facility Design and Ungrade	84
◆ The How-To in Facility Design and Upgrade	92
Videotape Recorders	100
By Kenneth Hunold	
Videotape recording is not dead, nor does it sleep.	
Selecting an Audio Console	104
By Skip Pizzi	104
Digital or analog? The decision is getting harder.	
Still-store Technology	106
By John Shaw	
Don't underestimate the necessity of your still-store system.	
The Importance of Cable Shielding	110
By Marty Van Der Burgt	
Cable is key to proper wiring in a facility.	
Special Report: Cable TV — An Industry in Metamorphosis  By Dr. Joseph Schatz	114

## columns

FCC Update 1 2	DTV Update 38
Transition to Digital 14	Cabletec 42
Computers & Networks 18	Transmission 118
Management 28	New Products 120
Production Clips 30	Digital Basics 142
Interactive36	

# <u>departments</u>

Editorial06	Industry Briefs 128
	Classifieds 137
News 1 0	Advertisers' Index 141

**BROADCAST ENGINEERING** (ISSN 0007-1994) is published monthly (except semi-monthly in June and December) and mailed free to qualified persons by Intertec Publishing, 9800 Metcalf, Overland Park, KS 66212-2215. Periodicals postage paid at Shawnee Mission, KS, and additional mailing offices. Canada Post International Publications Mail (Canadian Distribution) Sales Agreement No. 0956295. POSTMASTER: Send address changes to *Broadcast Engineering*, P.O. Box 12902, Overland Park, KS 66282-2902. CORRESPONDENCE: Editorial and Advertising: 9800 Metcalf, Overland Park, KS 66212-2215. Phone: 913-341-1300; Edit. fax: 913-967-1905. Advert. fax: 913-967-1904. © 1997 by Intertec Publishing. All rights reserved.










**ON THE COVER:** The new Fox Broadcasting Center is the crowning jewel of a seven-year project to restore the historic Twentieth Century Fox Studios complex in Los Angeles by HLW International, LLP, headed by architect Michael J. White. Cover design by Doug Schwartz Photography and National TeleConsultants.

# GET BEHIND THE LEADER.





to the Super Bowl, the name on the 70X liens is Canon. It's not surprising.

Suber Bowl XXXI Director, Sandy Grossman calls Canon's 70X, a territic tool, adding "It gave us the opportunity to capture the emotion of players and coaches by literally looking into their eyes from across the field."

The D gi-Super 70 (PJ70x9.5BIE) provides the ongest telephote and widest angle combination of any lens, expanding the director's production capabilities and allowing them to get "up close and personal." The Digi-Super 70 provides extremely high performance without regard to object distance and incorporates Canon's Emmy-Winning IF+ technology. Rally on Canon's Digi-Super 70 and stay alread of the game.

For More Info:

70X

Call 1-800-321-4388

(In Canadæ 905-795-2012).

http://www.usa.canor.com

Emmy winner fcr "Implementation in Lens Technology to Achieve Compatibility with CCD Sensors."

Canon The Number One Lens



Circle (5) on Free Info Card

## The Granny Factor

headline in the recent Los Angeles Times reads: "FCC's digital channel allotments may leave 2 million out of (LA) picture." The article discussed the millions of Los Angeles viewers that will be left without TV service in Reed Hundt's shell game.

The *Times* article noted that the commission's own estimates predict that KCBS-TV will lose 19% of its current audience when it moves to Channel 60 in 2006.

Station KTLA-TV stands to lose almost a million viewers. And, the numbers continue to grow for other LA stations.

Keep in mind that we're talking about only one city. Multiply this tragedy by hundreds and you'll then begin to understand the impact a short analog-to-digital conversion time frame will have on American society. Consider the societal impact of entire sections of cities without TV service. How many disadvantaged

populations will soon be without access to any local TV service for news, public affairs and lifesaving weather information?

Is access to American airwaves going to be limited to the rich? I ask, who among you is willing to turn off your grandmother's or parent's TV set? At what point will you tell your grandmother or parents that they can no longer watch their favorite TV programs because the digital nuts in Washington want to play money games with the analog spectrum? Are you going to be the one to tell granny she can't have her TV anymore?

I've called this the "Granny Factor" and Washington has severely underestimated its power in their equation to balance the budget on the backs of these people.

Last month, at my 1997 NAB presentation, I predicted that the scheduled time frame for dismantling the analog TV industry wouldn't hold up to real-world scrutiny. That viewpoint is increasingly being shared by others. Articles from the Dow Jones news service, the Associated Press and others are pointing out the

holes in Mr. Hundt's 'trust me' plan to trash every analog television in America — primarily to balance his boss's budget.

We've been tilting at Reed's windmill for years. But now, the mainstream media and elected politicos are finally awaking from their Potomac naps and discovering the same thing. As viewers begin to wake up to the realities (read that as costs) of the FCC's fast-track

> schedule, the wisdom of cramming digital television down the throats of American consumers on a bent-for-hell pace will be questioned.

What looked good on paper in Washington smells like TP everywhere else. It's not just broadcasters that have to shell out big bucks to keep their televisions. There are real consumer costs to this conversion and bureaucrats and politicians are trying to pretend it's not true.

tend it's not true.

Wake up Washington. The battle for viewers' eyeballs (and pocketbooks) isn't over yet. Despite your claims to the contrary, analog doesn't cause acne. And (unfortunately) digital doesn't cure arrogance. Your actions prove it.

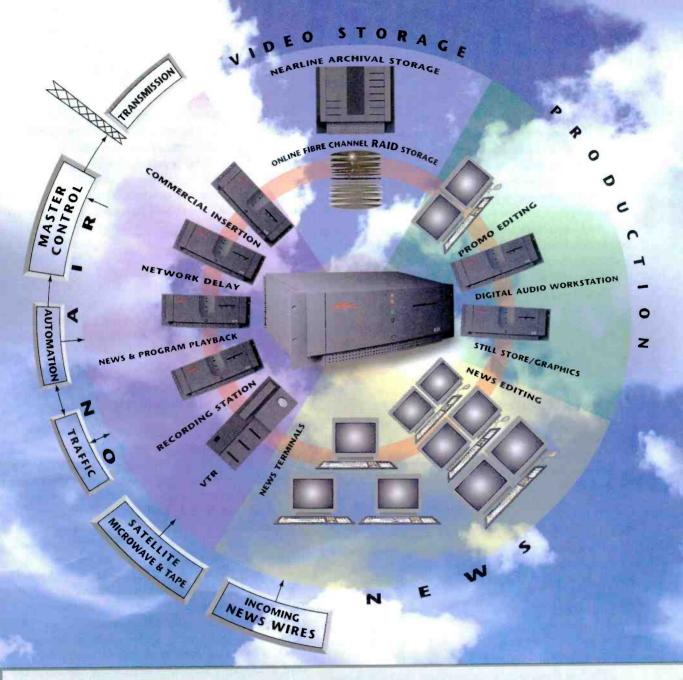


Brow Drick

Brad Dick, editor



## NO OTHER BROADGAST VIDEO SERVER DELIVERS MORE.



ASC's VR300™ Broadcast Video Server is more flexible, more scalable, and more reliable. With 1,066 Mb/sec available bandwidth, it provides up to 24 simultaneous channels and 96 hours of online digital storage.

VR300's building-block approach makes it easy to expand channel capacity without purchasing unneeded storage. ASC's open systems design ensures compatibility with leading automation and newsroom systems.

VR300 features hardware redundancy, software RAID technology, and *FibreDrive*,™ ASC's exclusive Fibre Channel architecture.

FibreDrive incorporates high-bandwidth Fibre Channel RAID storage to eliminate bandwidth restrictions, SCSI bottlenecks, and single points of failure. Direct access to digital storage means last minute changes can always be made easily and instantly.

With no tapes to transport and no data files to transfer, VR300 takes integrated digital

operations to new heights.

For more information, call 818-843-7004 for a free white paper, "The FibreDrive Difference."



# letters to the editor



#### **Unions want DTV**

Today, it makes perfect sense for the IBEW to support DTV because its members will spend years installing, operating and overhauling new generations of transmitters and studio consoles even more complex than the hardware replaced. Digital audio and video chains will no doubt need regular service and upgrades, which means good jobs for many people.

And why worry about the TV industry turning off its NTSC transmitters? In the event of this unlikely scenario, some entrepreneur will offer the disenfranchised a DTV-to-NTSC converter for \$29.95. I expect that "old" TV sets will continue to operate satisfactorily so long as there is anyone around still willing to look at them.

DON MENNIE TECHNICAL EDITOR MENDHAM, NI

Don:

If you think there's gonna be a \$29.95 DTV-to-NTSC converter in five or six years, you've been smelling too much correction fluid. As far as still being able to fix "old" televisions... have you tried to get your Beta VCR fixed lately?

Brad Dick

Nice editorial. I agree that DTV replacing NTSC will not wash down the American political throat as easily as the broadcasters hope. To my mind, messing with the American people's television is like messing with their currency. Sure fire way to get them in the streets with torches marching to the local affiliate.

JERRY BABER

Hey Jerry:

The last thing we want is to blame the local station. If we're going to hold anyone responsible for the problems being created, it's Washington. Let's keep the fire to the right feet — politicians.

Brad Dick

#### Sticker shock

I agree with the points that you made in your March '97 editorial ("DTV: A new saddle on an old horse"), however, all I ever hear about is the expense to the consumer to purchase a new television. I think that the real sticker shock for the consumer is going to come

when they go out to purchase a recorder for the highdefinition signals. Making a television with a different aspect ratio, scan rate, resolution, etc., is nothing compared to making a recorder with enough bandwidth to tape the digital signals. Hopefully, the consumer hasn't been too comfortable purchasing VHS VCRs for \$129. This should bump the price of a video recorder back up to the \$1,500 range.

> Mark D. Bulla Chief engineer University of Maryland ITV

Great point Mark. I can hardly wait to spend \$3,000 to replace my television and VCR just so I can continue to receive and record free over-the-air broadcasting. Did I say free?

Brad Dick

#### **More on Frankenstein TV**

was gratified to see a sane voice regarding this PC/TV controversy. My sense is that this notion was embraced by a cadre of candy bar munching, Coca Cola drinking, loner computer types. Their idea of a good time is using their computers to watch The X-Files, while sending Email, playing an "interactive" computer game and chatting with their fellow travellers at the same time.

Personally, I cannot think of anything that would send me up the wall faster than to have to watch someone else "surf the net." I assume that most people watch television in a community environment. Imagine going to a movie theatre, for example, and having other people in the audience be able to stop the action of the movie to replay a part, or perhaps view an alternative scene. Who would sit still for that? I certainly wouldn't! And, I sure don't want anyone bringing text up on the television while I am watching.

My point is that "interactive" media is primarily a "lone" activity. I certainly hope this is not the wave of the future. I spend a fair amount of time on the computer, particularly the Internet, but I make a strong distinction between that activity and watching television.

Once again, thanks for taking a stand on this subject.


ALAN S. BINUS

NORTHEASTERN UNIVERSITY

HEASTERN UNIVERSITY Boston, MA

Send your thoughts to the editor at CompuServe 74672,3124 or fax to 913-967-1905.

# Digital Dynamo.



## IKEGAMI'S HL-59 DIGITAL PROCESSING CAMERA

Ikegami's HL-59 digital processing CCD Camera with 16-bit Digital Signal Processing (DSP) and 10-bit Analog-to-Digital Processing represents a giant leap in digital technology. Featuring newly developed Application Specific Integrated Circuits (ASICs) and improved CCDs, the HL-59 means exceptional quality, improved functionality and reduced power consumption.

The HL-59 employs three 2/3" 520,000-pixel FIT CCDs, which deliver over 850 TVL, and a S/N ratio of 62dB or more. The camera is also available in a switchable aspect version—the HL-59W, with 2/3" 520,000-pixel FIT CCDs, for instant switching between 4:3 and 16:9.

The HL-59 is a true field production camera, and can be docked to a variety of 1/2" VCRs. Triax operation can be

achieved, and a variety of control panels are available including: Digital Remote Control, Digital Remote Set-up, Maintenance Control (with memory card) and a joystick Operating Control Panel.

Popular Ikegami features, including "Fountain of Youth" Skin Tone Detail with AHD (Auto Hue Detect), are digitally generated along with Diagonal DTL, Slim DTL, DTL Boost Frequency and Black Stretch. The HL-59 also features a new high-performance viewfinder.

Production companies will enjoy the versatility and quality of the HL-59, while rental houses will have more to offer their high-end customers: A Digital Dynamo...the HL-59.

For more information, contact your Regional Sales Office or the Ikegami dealer nearest you.

THE PROFESSIONAL'S CHOICE

lkegami Electronics (U.S.A.), Inc. 37 Brook Avenue, Maywood, NJ 07607 East Coast: (201) 368-9171 West Coast: (310) 534-0050 Southeast: (954) 735-2203 Southwest: (972) 869-2363 Midwest: (630) 834-9774



# Rushed deadline may raise the price of ATV rollout

Now that stations are rushing to meet the 18- to 24-month ATV rollout, they may have to make do with interim solutions to get on the air. Because of this, it may cost stations up to \$3 million to make the conversion instead of the estimated \$1 million. This push to accommodate the deadline could result in underdeveloped products rushed to the marketplace to meet an artificial deadline.

The stepped-up ATV schedule will force broadcasters to make decisions before all of the technological facts are in. Several aspects of ATV service implementation need more work and specification, including the ability to smoothly incorporate local ads into the MPEG-compressed network stream, and right now, there is no standardized approach for this. Other issues include closed-captioning and the V-Chip.



#### NBC and Microsoft launch MSNBC

As the latest joint venture between NBC and Microsoft, the web site MSNBC Business Vid-

eo has been launched that offers live streaming audio and video and multimedia archives of unfiltered coverage of business news worldwide. MSNBC Business Video (www.businessvideo.msnbc.com) is part of the new company, MSNBC Desktop Video, formerly known as NBC Desktop Video.

MSNBC Business Video will offer key news events in several formats, including live, unfiltered audio and video coverage; on-demand multimedia reports; full-text transcriptions and an on-demand archive.

# A cheer goes up for FCC's flagging auction bidding

TV broadcasters are cheering the fact that the latest federal auction of licensees to use the public airwaves has fallen flat. The current wireless auction brought bids totaling \$13.6 million, which was a long shot from the \$1.8 billion projected in this year's budget.

According to a letter from NAB president Eddie Fritts, which was sent to key lawmakers, the spectrum

auctions have reached the point of diminishing returns. Broadcasters are pointing to the fact that because of low auction bidding, Congress should scrap plans to auction some of the broadcasters' existing rights to use the airwayes.

The FCC is in the process of giving broadcasters a free second channel to use during the transition to digital television, and by 2006, broadcasters will have to give back their existing analog licenses. Broadcasters oppose setting a definite date, however, for the analog auction or the give back because it's not clear if most of the consumers will have switched to DTV sets by 2006.

# Sony, Panasonic and BTS agree on SDI transport layer

The Society of Motion Picture and Television Engineers (SMPTE), Sony, Panasonic and BTS have forged an agreement where manufacturers, system integrators and users of digital video facilities will have only one transport layer to contend with instead of two.

The companies have been pitching their own versions of the SMPTE Serial Digital Interface (SDI or SMPTE 259M), leading to the possibility of another layer of incompatibility in the digital infrastructure.

The agreement comes down to a decision on how to divide the digital bitstream with regard to where to put the header information, the packets containing the actual data and other components. The agreement will allow devices within a facility to talk the same language when it comes time to deliver a video file from one machine to another.


Right now, there is contention surrounding the transport's common name, but the European Broadcast Union wants to designate it as the Serial Data Transport (SDT). Panasonic is enthusiastically in favor of the new name.

# Comark awarded damages in infringement lawsuit

Comark has been awarded \$7.7 million after a federal jury found that Harris Broadcast Division willfully infringed on a Comark aural carrier corrector patent for 3½ years. Harris has included the infringing technology in its TV transmitters marketed under the Sigma and the Sigma Plus brand names.

Now, a federal judge will have to decide what additional damages will be awarded to Comark for the "knowing and intentional infringement of the company's intellectual property."

# Make headlines make deadlines



Serving the news journalist

Clipbox<sup>™</sup> means journalists can view and even edit video alongside text on their own terminals.


Serving the news director

Clipbox means instant running order changes, graphics integration, re-edits, playout, re-cues, skips and freezes. Serving the news engineer

Clipbox means total integration with news and automation systems - and high reliability, low maintenance.

Serving the news editor

Clipbox means powerful, interactive non-linear picture and sound editing with pen and tablet.



**CLIPBOX** 



The world's most advanced video server


Call our 24 hour Clipbox Hotline now: 1 800 218 0051 Ext.467

Quantel Inc., 28 Thorndal Circle, Darien, CT 06820 Tel: (203) 656 3100 Fax: (203) 656 3459 http://www.quantel.com

# fcc update

# FCC adopts rules for digital TV

he FCC has concluded its proceeding on DTV, which will permit the delivery of high-definition pictures, multiple digital-quality program streams, as well as CD-quality audio programming and advanced digital services. Affiliates of NBC, ABC, CBS and Fox in the top 10 markets will be required to begin airing a digital signal by May 1, 1999. Many broadcasters in these markets have



committed to begin digital operations within 18 months. Affiliates of these networks in markets 11-30 must begin digital operations by Nov. 1, 1999. The top 10 markets cover 30% of all TV households and the top 30 markets cover 53% of TV households.

If a licensee cannot meet the buildout requirement, but has taken reasonable steps to resolve the problem, the FCC will grant extensions. Broad-

casters will be required to return their analog spectrum at the end of the DTV transition period. Existing NTSC service is scheduled to cease in 2006. Reviews will be conducted every two years, however, to evaluate DTV progress and make any necessary changes in its rules.

Broadcasters' public-interest obligations extend to DTV. The FCC will issue a notice seeking views on public-interest obligations in the digital world. The existing public-interest requirements will continue to apply to all licensees, and the FCC may also adopt new public-interest rules.

#### Table of allotments adopted

The FCC also adopted a DTV table of allotments, rules governing initial allotments, procedures for assigning frequencies, and plans for spectrum recovery. The table provides broadcasters with a new channel that will allow them to provide DTV service to areas that are comparable to their existing NTSC service areas. During the transition, more than 50% of all broadcasters will receive a DTV channel that provides 100% replication, and more than 93% of all broadcasters will receive a channel that provides at least 95% service-area replication.

The table plans for the eventual location of all DTV channels in a core spectrum of VHF and UHF channels that are technically most suited to DTV. The plan is based on the use of Channels 2-51. At the end of the transition, a core DTV spectrum of either Channels 2-46 or 7-51 will be specified.

The table minimizes unavoidable interference between

analog and new DTV service. In this regard, 99% of NTSC stations should receive less than 10% new interference from DTV operations. The table is based on a minimum power level of 50kW and a maximum power level of 1MW. The 50kW minimum powerlevel is designed so stations will have a sufficient service area to compete in providing DTV services and is consistent with the maximization concept supported by the industry. The 1MW level should be enough to provide a high degree of service replication for stations. It should also allow for a more equal distribution of opportunities to maximize service areas to full-service DTV stations of all sizes.

Although LPTV and TV translator stations continue to maintain secondary status, many administrative and technical measures have been adopted to minimize the impact of DTV implementation on low-power operations. The FCC also removed the conditions that applied to applications for modification of existing NTSC stations that were granted subsequent to July 25, 1996, the date of the NPRM addressing DTV allotments. The table also provides interference protection for more than 100 new stations for which applications have been filed, and provides 30 new DTV allotments for stations that have begun operation or received CPs since it issued its draft DTV table.

Harry Martin and Andy Kersting are attorneys with Fletcher, Heald & Hildreth, P.L.C., Rosslyn, VA.


#### TV auxiliary spectrum reallocated

A total of 70MHz of spectrum has been reallocated to the Mobile Satellite Service (MSS), including the 1,990-2,025MHz band, which is allocated to the Broadcast Auxiliary Service. To maintain auxiliary operations, 20MHz of spectrum has been added for use at the 2,110-2,130MHz band and reallocated to the 2,165-2,200MHz band, which is currently allocated to the fixed service.

The frequencies affected are those used by TV stations. The result is that many STLs, remote pickups and relays will be forced to relocate to the new spectrum. The costs of the relocations will be borne by MSS licensees. The timing and procedures for the transition haven't been established.

#### dateline

TV stations in Michigan and Ohio must file their renewal applications on or before June 2. Commercial TV stations in the following states must file their annual ownership reports on or before June 2: Arizona, Idaho, Maryland, Michigan, Nevada, New Mexico, Ohio, Utah, Virginia, West Virginia, Wyoming and Washington, DC. Tower owners in Colorado and Minnesota must register their towers between June 2 and June 30.



The UTAH-300 Routing Switcher with the new SC-3 Routing Control System will make your facility soar, now and well into the 21st century. The UTAH-300/SC-3 system easily meets the challenges of post production, broadcasting and even telecom applications, with the most powerful feature set on record.

omorrow

The SC-3 Advanced Control System maintains compatibility with all previous Utah routers, and can even control new and older routers from other manufacturers. It features Ethernet and open control protocols, and works with PAL and NTSC. Choose from a variety of panels as well as easy-to-use Windows programming screens. You also get remote control capability through RS-232 and RS-422 ports.

The UTAH-300 Routing Switcher is small enough for mobile truck applications, yet powerful enough for even the largest satellite uplink facilities. A 128x128 video system (analog and/or digital) uses just 12 rackunits of space. It's also designed to expand: start as small as 32x32 and build to 512x512. Don't forget, you can change from analog to digital by simply swapping boards. The UTAH-300 is the one system that easily handles all your format needs in the analog and digital worlds, video and audio. There are even power supply options for all applications, including a -48 V DC supply option.

All Utah Scientific routers come with reliability you can depend on. They're backed with an extended warranty and round-the-clock support.

Call Utah Scientific now for your free Technical Planning Guide. 1-800-453-8782




Circle (14) on Free Info Card

## The problem with concatenation

f you're not quite sure what is meant by concatenation, don't feel left out. First of all, the word means different things to different people. Second, a check of the "IEEE Standard Dictionary of Electrical and Electronics Terms" (an ANSI standard, no less) defines concatenation only from the standpoint of optical fiber cables: "The connection of optical fiber elements end-

to-end." Clearly, there is more to concatenation than that.



Broadcast Engineering's "Information Age Dictionary" is more helpful, defining concatenation as "to connect together as in a chain." Both of these dictionaries are comprehensive and well-respected in their various disciplines. The problem is that concatenation as it relates to chained video and/ or audio compression schemes is a

relatively new problem. It is, however, a problem we'll all be dealing with sooner or later.

One of the issues of concatenation that we face is a lack of knowledge about just what the problem is — or will be. As part of researching this article, I did an exhaustive search of the proceedings of the spring NAB Convention engineering conferences and the fall World Media Expo shows for the last few years, looking for background information. I didn't find any; not one paper addressed concatenation. This tells me: 1) either the problem doesn't really exist, or 2) nobody knows what do about it, so why bring it up? (Most likely it's the latter.) Undaunted, let's push ahead.

#### Compression

The next key technology issue that broadcasters will face in piecing together their digital future is the various compression schemes being used in differing, often interconnected, products. The issue is not whether these schemes work, but whether they are best-suited to the specific applications under consideration and then — if used — what effects result from chaining them in a signal path.

When trying to answer these questions, the solutions and answers will be based upon a number of factors, not the least of which are coder costs, bit rates, latency and the ability to switch and manipulate the input pictures and sounds. These factors are important because television isn't just a continuous flow of data.

Rather, it is switched and manipulated regularly. The production sequence of a commercial, public service announcement or news program is a serial process. A single scene may go through four or five different stages before it's sent to the transmitter. At each stage, the sequence may be manipulated in some form or fashion.

This serial production process demands many steps where compression and decompression could take place. Compression and decompression within the same format isn't normally considered concatenation. Concatenation, rather, is where the values of the data are changed, forcing the compression technology to once again recompress the signal.

The compression of a video signal is not, generally speaking, the same as compressing a word-processing file. If you take an Excel spreadsheet, for example, compress it with PKZIP, then decompress it, then use another compression utility (let's say, WINZIP), then decompress it again, the end result will be identical to the original. Each step in the process returns the data file to its original collection of bits and bytes. For video signals, such lossless bit-rate reduction is practical only at the lowest compression ratios. Lossless compression is possible and is used for such applications as medical imaging. Such systems, however, are less than efficient in terms of bit usage.

For common video applications, concatenation results in artifacts and coding problems when several compression schemes are cascaded and/or when recompression is required. Multiple generations of coding and decoding are practical, but not particularly desirable. In general, the fewer generations, the safer you will be. It should be noted, however, that if the signal was taken back to analog for switching, distribution or other functions, these multiple generations would likely result in some measurable degradation. Each time an analog signal is digitized and thereby coded, something is thrown away. The portion that is discarded may not be noticeable or significant, however, given the right set of conditions, noticeable artifacts will usually surface.

When the same compression algorithm is used repeatedly (MPEG-2, for example) within a chain, multiple generations — if you will — should not present problems, so long as the pictures are not manipulated (which would force the signal to be recompressed, as noted previously). If, on the other hand, different

compression algorithms are cascaded, all bets are off. A detailed mathematical analysis will reveal that such concatenation can result in artifacts ranging from insignificant and unnoticeable to considerable and objectionable, depending on a number of variables, including the following:

- The types of compression systems used;
- The compression ratios of the individual systems;
- The order or sequence of the compression schemes;
- The number of successive coding/decoding steps; and
- The input signals themselves.

At another level, an argument can be made against using the same algorithm multiple times. If, for instance, a compression algorithm was to result in a particular artifact, using the same algorithm repeatedly could result in that artifact becoming more and more noticeable with each successive use. Conversely, if different algorithms were used, the artifacts could likely be more random, making their presence less noticeable in the final images.


Stepping back for a moment to the input signals, artifacts from concatenation are most likely when viewing scenes that are difficult to code in the first place, such as rapid movement of objects or noisy signals. Almost everyone is familiar with test tapes containing scenes that are intended specifically to point out the weaknesses of a given compression scheme or a particular imple-



As part of many compression processes, images are first decimated, depending on the compression scheme, various amounts of data are simply thrown away. During decompression, pixels that were thrown away are regenerated using interpolation. If, for any reason, an image is shifted by a single pixel, the next decimation could remove all that is left of the original data.

mentation of that scheme (usually developed by a competitive vendor). To the extent that such scenes represent real-world conditions, such "compression-killer" images represent a real threat to picture quality when subjected to concatenation of systems.

In the TV facility of the future, and even in the facility of today, it's conceivable that the signal will go through at least five codecs between network acquisition and delivery to the home. In reviewing compression technologies, therefore, it's important that the selected bit



"LOOK WILCOX, THE DIGITAL COMMUNICATIONS TREND IS CATCHING ON EVERYWHERE," WHISPERED SNELL.

## transition to digital

rate is compatible with the storage availability, transfer rates of the format and bandwidths on the network.

#### Compression artifacts

Eliminating redundant data for transmission and then regenerating most of it on reception is a lossy process. For mathematicians, the trick in writing the algorithms lies in making the best compromise between preserving the perceived original scene detail and reducing the amount of data actually transmitted. At the limits of these compromises lie artifacts, which vary depending upon the compression scheme employed. Quantifying the degradation is difficult because the errors are subjective. What is obvious to a trained observer may be unnoticed by a typical viewer or by a trained observer in less-than-ideal conditions. Furthermore, such degradation tends to be transient, whereas analog system degradations tend to be constant. As yet there is no single method of objectively measuring compression artifacts, although work is in progress to develop one, or at least a family, of measurement techniques.


This discussion invariably brings up the topic of just what is "broadcast quality," and how important is it today? As computer-based digital images become more commonplace in the broadcast industry, vendors are increasingly touting their ability to use compression technologies to achieve a quality level comparable to Betacam SP, a reasonable benchmark for broadcasting.

To maintain image quality in computer-based imaging systems, bottlenecks must be eliminated throughout the signal path. In any system, the signal path is only as good as its weakest element or its worst compression system. It is a logical assumption that the lower the compression ratio, the better the image quality. In fact, however, there is a point of diminishing return, with the increased data simply eating up bandwidth with no apparent quality improvement. These trade-offs must be made carefully because once picture elements are lost, they cannot be recovered.

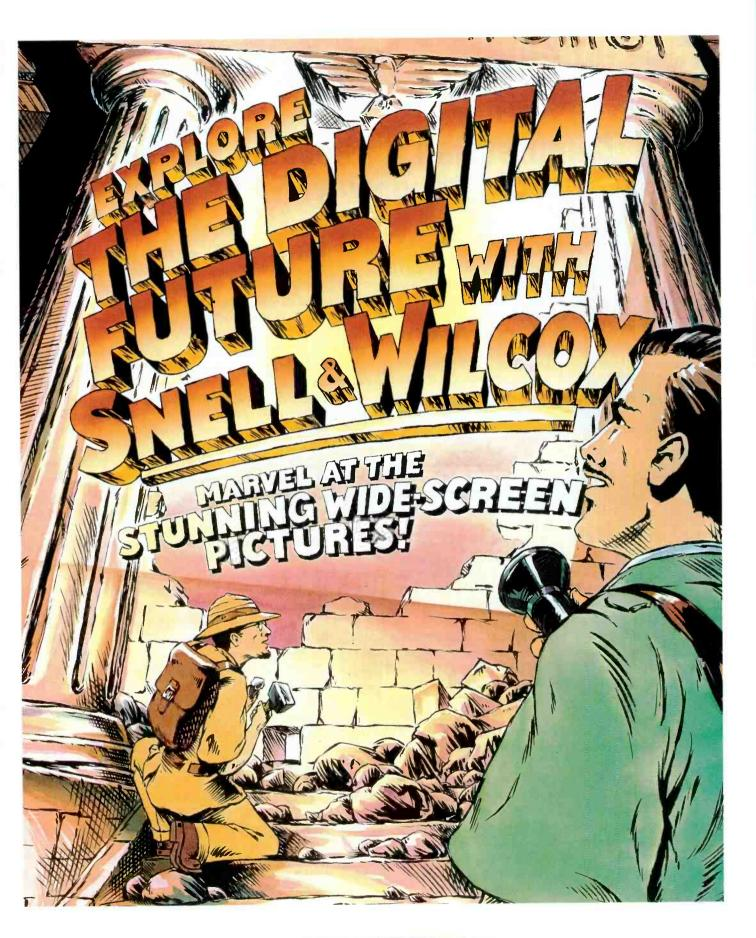
Furthermore, what looks good for one program may yield results that are nothing short of embarrassing for another. Take, for example, a compression chain that works fine for typical news and entertainment programs, which probably account for 90% of the broadcast schedule. What happens, however, on Monday Night Football? Does the system still perform or does it simply fall apart, with wide-shot pans looking like a multicolored quilt?

Viewers have come to expect a certain level of quality from television. They don't like to be disappointed.

Jerry Whitaker is a consulting editor for Broadcast Engineering magazine.



"CLEARLY THE RESULT OF AN EARLY EXPERIMENT IN COMPRESSION..." MUSED WILCOX.



See us at NAB 5 SNELL & WILCOX O Booth #8849

Engineering with Vision

# computers & networks

By Brad Gilmer

# Compression for desktop computers: An interview with Phil Katz

ong before there was MPEG, JPEG and AC-3, computer programmers were trying to figure out how to put more data on a disk. Phil Katz, one of the foremost authorities on the subject and a true pioneer in the field, invented the program PKZip. It, and other data compression utilities from PKWare, have allowed millions of desktop computer users to fit more data into

less space.



I caught up with Phil at a trade show in Washington, DC, and asked him about the history of desktop compression, and about his vision of the future.

**BG:** You have been in the compression software business for quite some time. Can you give us a brief history of compression as it relates to desktop computers?

PK: PKWare was incorporated 10 years ago, so we are celebrating our tenth anniversary this year. Compression has actually been around for a long time. In fact, some of the algorithms that are part of the compression used in PKZip were invented in the 1940s and 1950s.

The technology really has come a long way. Computers have become more powerful and sophisticated — more memory, faster processors and larger disk drives. This has allowed the algorithms to become more powerful and more sophisticated too. There are more things you can do in terms of the compression.

BG: What was the initial drive behind PKWare? Why were people originally interested in your product, PKZip?

PK: People were interested in compression then for the same reasons they are interested in it today; the need to store more information on a hard disk or a diskette, the need to reduce the transfer time when downloading or uploading a file, the same things that people use PKZip for today. Even as modems and networks get faster and hard disks get bigger, the data tends to get bigger with it.

BG: What kind of changes have occurred in the field of data compression? In the early days, there was Run Length Limited (RLL) and other technologies. What is new?

PK: Nearly all compression algorithms rely on there

being some kind of pattern in the data. In the English language for example, certain letters, certain words, certain phrases appear more often than others. So, those can be encoded in less space. Least-occurring words or phrases can be encoded in more space. The result is data compression.

You mentioned RLL. This is a technique that simply says, rather than encode 10 spaces or some other repetitive string of characters, let's put in a special character followed by the number 10. This means that there are 10 spaces following. Rather than encoding the original 10 characters, you can do it in two or three.

Another method of data compression, Huffman coding, has been around since World War II. It assumes that certain letters in the English language appear more often than others. R, S, T, L and E — all the letters you see on the Wheel of Fortune, appear more often than other letters.

Currently, the algorithms that are used in PKZip assume that entire words, phrases, sentences or patterns of data in binary files, spread sheets and databases repeat. If there is a pattern of bytes that starts occurring frequently, the program checks to see if that pattern has occurred before. Then, rather than storing the next 100 bytes, it says go back 1,000 bytes and copy the data that occurs there.

BG: The whole basis is repetition. Is that what enables compression?

**PK:** If you have a file that is completely totally random, or any datastream that is totally random, no compression can be achieved whatsoever. There has to be some kind of repetition or pattern, something that occurs more often than others to be able to compress the data.

In video compression, for example, you will have areas of the video frame that are the same color. Or between frames, there is little difference in the pixels, so if you just record the difference between each frame, rather than the entire frame, you can achieve compression. There is always the assumption that there is some pattern within the datastream.

BG: You mentioned video compression — this has been a big topic in the broadcast industry over the last few years. Efficient video compression algorithms enabled computers to handle high-quality video, where they never really could before. Do you see PKWare

Continued on page 27

# Next?

Who will be the next users?

What will be the next breakthrough?

Who will be the next leader?































Already over 12,000 DVCPRO\* units have been delivered worldwide. The question is not whether DVCPRO will be universally accepted in the marketplace, but rather who will be the next DVCPRO users.

Current customers range from international



networks like the BBC, CBC and Televisa to U.S. network O&O groups like CBS Inc.'s 13 television stations; from dedicated news operations at NY-1 and WFXT/FOX Boston to broadcast groups like the Ackerley Group, Pappas Telecasting, Shockley Communications and Sinclair Communications.

In addition to broadcasters embracing DVCPRO, independent producers and major productions like WNET's "Going Places," the popular syndicated series "Bay Watch," and "Could It Be A Miracle" have chosen DVCPRO. And, the list of television production facilities and corporate users of all sizes is growing daily.































Why select DVCPRO? Because it is the vision of video professionals everywhere for the

next generation of video: a hybrid system that maximizes the virtues of both tape and disk; provides highly affordable

next?

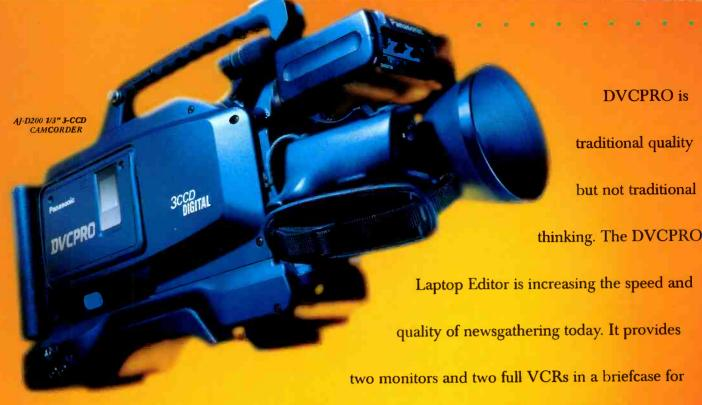
highly affordable component digital acquisition; fully

supports traditional recording and editing on tape and opens the door for nonlinear editing and server-based release.

DVCPRO is open technology, providing the benefits of component digital quality with precisely tailored features and performance for your application and budget. The next

DVCPRO user may come from any part of the video industry. We're ready for you.





# what's

"Anywhere, Anytime" battery-operated editing with component digital video. After seeing astounding new equipment like the DVCPRO Laptop Field Editing System, it's

only natural to ask, "What's Next?"

NewsByte<sup>™</sup> is next, a 4X fast trans-

news 3 1 E

fer, VTR-to-hard disk, editing workstation in a tower-type personal com-

puter. It's the world's first nonlinear system to integrate a digital tape drive

for four times faster than real

time transfer.



NEWSBYTE NONLINEAR EDITING SYSTEM

For standard 4X transfer within the facility or system, there's also the new AJ-D780 4X transfer recorder/player.

Next is the economical DVCPRO 200 Series, designed



for a broader range of professional users, from multimedia producers to educators and event videographers. The 200 Series features the compact AJ-D230 desktop VTR and the AJ-D200 1/3" 3-CCD camcorder that are "multimedia-ready" with digital interfaces.

The migration to DVCPRO has reached critical mass. Bold new products are introduced



regularly by Panasonic and other leading companies who are DVCPRO Partners. For example,

DVedit is an affordable, all-digital DVCPRO-based nonlinear editing kit. It features the DVCPRO

version of Truevision's TARGA 2000 RTX video engine,

powerful POSTBOX editing

software, jog island edit controller

and RS-422 VTR control...

all working on a Windows

NT platform.



AJ-D230/AJ-D220 DESKTOP



While a principal goal of DVCPRO is its affordability for broad-based applications, it is equally designed to meet the needs of customers requiring higher video quality and

improved chroma resolution for high-end post-production. The new AJ-D800 adds a 2/3" CCD camcorder for EFP to the DVCPRO family.

For 1997, there's Panasonic's new DVCPRO 50" with 4:2:2 signal processing. This compatible extension of DVCPRO uses a data rate of 50Mb/s to produce virtually transparent 3:3:1 compressed DV-based intra-frame video and four 16-bit, 48 kHz sampled channels of uncompressed audio.



The 1997 products in the Panasonic DVCPRO 50 line are the AJ-D950 VTR (switchable between the original 25 Mb/s 4:1:1 signal and the 50 Mb/s 4:2:2 signal), and the AJ-D900 2/3" Camcorder, which records 4:2:2 and is 16:9/4:3 switchable.

With products like these and many more to come, there is only one limitation on the next

DVCPRO innovation. Your imagination.





## computers & networks

Continued from page 18 developing products in the future to compress video and audio?

PK: There are two classes of compression. One is the area where PKWare has focused, and that is called

lossless compression. If you compress something with PKZip or other desktop compression products, and you extract it, the extracted file or datastream is exactly like the original — there is no loss. If someone compresses their darabase, and extracts it, and a few bits are changed, that would not be a good thing.

On the other hand, for video and audio compression, most of the algorithms, such as JPEG and MPEG are losy algorithms. In these compression systems, if a fev pixels or a little bit of the sound has a few bits that are in error, as long as it is not perceivable to the human eye or human ear, it really does not matter. By allowing some error into the data, you are able to achieve better compression. Using this technique, you would say that there is a pattern in the data that is not identical to what you have seen before,

but it is similar. You can say that they are identical. If

a few bits are off in this environment, it will not be perceivable to the human eye, depending on where the error occurs.

I think in the future, we will expand into lossy compression. I cannot say exactly what area, whether

we are talking software drivers or working with hardware companies, but that is a big area of data compression, as you know. Our primary focus right now, and I think for some time, will be lossless compression, and continuing to improve that type of technology.

We are working with Intel for example. We are also working with board manufacturers to integrate

compression into hard disk drives, LAN, WAN, Internet connection hardware — all of these, using lossless compression.

Whatever direction Phil Katz and PKWare decide to take, it is sure that broadcasters will have a lot of uses for desktop computer compression programs for many years to come.

Brad Gilmer is director of advanced network operations & technology for Turner Entertainment Networks.



Nearly all compression


algorithms rely on there

being some kind of

pattern in the data

# **Developing your staff**

like management strategies that provide multiple benefits. I get pleasure from practicing a management style that facilitates staff development, makes work more interesting, and helps builds an environment where people can work and grow in harmony—all while I'm getting my work done. OK, this may sound a bit touchy-feely, but it can be accomplished.



The first step is to recast how you view yourself as a manager. Yes, you control, coordinate, direct, evaluate, analyze and report. But that's only half of what you do and it should only be half of how you view yourself. The other half of you is mentor, coach and teacher. You can blend both of these halves into the well-integrated manager who gets better performance and more productivity out of your staff,

while at the same time enjoying your job more.

#### Your role as mentor

Once you have accepted yourself as mentor, coach and teacher, it's time to take the second step. You need to know your staff and understand their skill levels, ambitions, inhibitions and self-imposed obstacles, how they work with others, how they view themselves and how they view you. Taking notes on each staff member and keeping a file is a good place to start.

This may sound like a lot to internalize, but there is an easy way to go about it, which is part of your next step. As you're performing your control, coordinating, directing, evaluating, analyzing and reporting functions, you're also interacting with your staff. During this interaction, pause and think about how you're involving them and what you can teach them.

When you think of your role as teacher, you start to integrate your two halves and move toward the goal of developing your staff. As your two halves meet, accomplishing your daily functions will yield multiple results. You will get your job done while simultaneously developing the skills and abilities of your staff.

Translating this goal into daily practice is easier if you focus on how you delegate work and assign duties and responsibilities. This is your third step. During the course of a week or a month you are constantly forming teams, assigning projects or directing staff to accomplish specific tasks. It's during this process that you get

to exercise your development sole by assigning work to your staff that will help them larn and develop their skills.

This is not difficult. As you are assigning jobs, just stop and think about the big picture and how all your staff fits into that picture. Most of the time, you will see an opportunity to develop one or more of your staff.

Sound good? Give it a try, but there are a few things that will stand in your way.

#### **Obstacles**

One obstacle is old habits. Many managers assign work based on the existing skills and abilities of their staff with one goal in mind — get the job done as soon as possible. There are situations where this may be necessary, however, it should be avoided when possible.

A second obstacle is the staff member that you want to develop. Sometimes, your staff may resist doing new things because they fear something will go wrong and they will look bad. This can happen, but this is where you get to use your coaching and mentoring scills. You need to let your staff know that you understand that they are taking on something new and that you are there to help them. You can also assign another senior staff person to act as a resource for them.

A third obstacle is resistance on the part of some of your staff to let new people into their area of responsibility. This may be the toughest of obstacles. Some of your staff may never change. However, you shouldn't react negatively in these situations. It's your chance to be a role model.

Take a stand with the resisters. Let everyone on your staff know your philosophy and that one of your primary goals is to develop your staff. Let everyone know that whenever possible you will take steps to develop your staff and that you expect your senior staff to do the same. This makes you look good. You may also want to note resistance on the performance evaluations of the culprits.

Stay steadfast. You may be surprised at what happens. Your staff wants to learn. They will be willing to take on new tasks and expand their contribution, all because they feel that you're a good mentor, coach and teacher and that you will help them learn and grow.

Michael Erbschloe is a management consultant, author and technical editor and teaches management courses at Oklahoma State University.

#### AUTOMATION





Video Server

EDITING SYSTEMS

AJ-LT75 Laptop Editor

NewsByte Nonlinear Editing System

#### CAMCORDERS



AJ-D200 1/3" 3-CCD Camcorder



AJ-D700 1/2" CCD Camcorder



AJ-D900 2/3" 4:2:2 Camcorder



AJ-D800 2/3" CCD Camcorder


# 

Family

#### VTRS



AJ-D780 4X Transfer Recorder/Player





AJ-D750 Studio VTR





AJ-D640 Recorder/Player



AJ-D950 4:2:2 VTR



AJ-D650 Editing VTR



AJ-D230/AJ-D220 Desktop Recorder/Player






As surely as the television industry is transitioning to digital (DTV), the next industry leader must offer a Total Systems Solution, one that addresses all video user needs...from acquisition and post to archiving and automation. In order to offer customers the best technology at every level, the next leader must provide an Open Systems approach that encourages the full commitment from a host of partners who are also industry leaders.

DVCPRO was created as a high-performance, cost-effective 525 digital component field acquisition format with an eye towards tomorrow. Its high resolution, low artifact, frame-by-frame

## who will be the next leader?

signal is ideal for up conversion. For high-end post-production, DVCPRO 50 delivers 4:2:2 signals with less compression, and switchable 16:9/4:3 camcorders. DTV was part of the original DVC charter and Panasonic DVCPRO provides you with an easy path to DTV systems implementation.

For high-end and network production today, Panasonic delivers the D-5 component digital VTR. This 10-bit video format is recognized as the highest performance digital format available. With its companion HD processor, Panasonic HD D-5 already offers the most cost-effective, full production quality HDTV recording system on the market. By recognizing that there will be customers for digital video equipment at many levels of price/performance and at various signal structures, Panasonic offers a full range of innovative technology and products. Our goal? To lead you comfortably into the world of Next Generation Video.



## **Understanding ISDN**

he Integrated Services Digital Network (ISDN) is a telephone service capable of sending voice, video, audio, data and control signals on a single digital dial-up subscriber loop — a circuit from the telephone company's central office to the customer. ISDN is a worldwide standard used in more than 100 countries to date with more than eight million channels in use. About 75% of the U.S. population can now access ISDN, which is expected to be a greater than \$600 million dollar business in 1997.

ISDN is centered on an intelligent central office switch — a large mainframe computer with many input/output ports routing signals to and from phone system customers. Of course, so is the standard analog or POTS (Plain Old Telephone Service) system. Today, nearly all voice switching in the United States is digital within the telephone network. ISDN simply carries the digital part of the network all the way to the customer in a standardized fashion.

#### Demystifying the acronym

"Integrated" service obsoletes the use of separate coax for video, balanced pairs for audio and twisted pairs for voice and data. These signals are all available on a single circuit over the same network and through

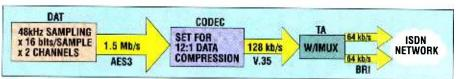


Figure 1. Conceptual block diagram of transmit site for a typical broadcast audio ISDN feed, showing data rates and interconnection standards. Equivalent equipment at receive site(s) reverses the process back to full data-rate digital or high-fidelity analog audio. Only one direction of audio flow is shown (bidirectional operation is possible at the same data rates). Codec and TA are often integrated into a single device.

the same cable facility. ISDN also allows on-demand networking with automatic bandwidth-adjustment capability and on-the-fly connectivity.

ISDN is a digital network that doesn't stop at the local station, announcer's home studio or even national boundaries. You can think of it as a continuously reconfigurable wide area network (WAN), offering connectivity from down the block to across the world.

#### Ordering the service

The most popular ISDN service is the basic rate interface (BRI). It consists of two bearer (or "B")

channels operating at 64kb/s each, plus a single *delta* (or "D") channel — used for call direction and other telco overhead — at 16kb/s. (Unlike POTS, in which dial pulses or DTMF tones travel on the same circuit as the program audio, ISDN's use of a separate D channel for call direction — called *out-of-band signaling* — allows the on-demand bandwidth and connection/routing flexibilities alluded to earlier.)

ISDN BRI is brought into the facility on a standard copper pair. It connects to the customer's terminal adapter (TA), a device that interfaces the customer's data to the digital network, and serves as the "telephone instrument" of ISDN. The TA takes the single twisted pair and establishes the three separate circuits described above. It also selects and manages the particular network services you require for a call. Multiple B channels or BRIs can be ordered and combined for wider bandwidths, using a technique called inverse multiplexing (IMUX), also typically implemented in the TA.

All ISDN circuits and hardware operate bidirectionally, meaning that the connectivity established to transmit from an ISDN-equipped site is also available for receiving there. In broadcast applications this means that high-fidelity return or foldback is included with the program circuit at no extra expense. Speaking of

dollars, ISDN costs vary among local telephone companies, but most price the service fairly close to their POTS schedules. You will pay a one-time installation fee (ranging from \$50 to \$500), plus a monthly service charge (\$30 to \$100 a month per BRI). Most phone companies offer different business and residential rate plans,

and all rates continue to drop as ISDN deployment progresses.

Some phone companies also charge a per-minute fee for local connect time, while others offer flat fees (like POTS) or include a certain number of free minutes (like cellular rate plans). Again like POTS, long-distance ISDN connections are always billed on a per-minute (or per-tenth-minute) basis, with rates about the same as or slightly higher than POTS. Note that all timed charges are levied *per B-channel*, so IMUX calls are billed at a multiple of the call time.

Be aware that ISDN connectivity is not always "plug-



Quartz

Vinten's Quartz Pedestals are designed to transport studio applications into the future.

In answer to the increasing use of lightweight digital cameras in today's studio, Vinten designed the **Quartz** pedestals in single and two-stage versions. The fully-skirted base incorporates a new and innovative cable guard system along with a single foot brake for perfect control at all times. The light and sensitive feel of the steering enables fine and precise movements, allowing **Quartz** to accelerate smoothly and rapidly to reposition shots, even in the tightest of sets.

Let the Quartz take you into the next millennium...

# Vinten

Vinten Inc.

709 Executive Blvd. Valley Cottage, NY 10989 Phone: 914-268-0100

Fax: 914-268-0113

Toll-Free Sales: 1-888-2-VINTEN

Sales offices in UK, USA, Japan, France, Germany & Singapore plus worldwide distribution.

Circle (15) on Free Info Card
www.americanradiohistory.com

## production clips

and-play." A variety of TA settings and network configurations must be set compatibly, and this can be a frustrating exercise when establishing service. Confusion in this area is abating, however, as phone companies and hardware manufacturers are cooperating to produce more friendly interconnection.

#### Typical applications

ISDN is often used for real-time

transport of broadcast-quality audio today. In such cases, the TA sets up the required amount of bandwidth based on type of audio transmission (i.e., whether stereo or mono, the desired frequency response and S/N). The TA also dials or receives the call(s) (a separate call is activated for each B channel), then sets up the IMUX (if required), maintains the calls and hangs up after transmission is completed.

Note, however, that even ISDN's wide bandwidth is inadequate to carry broadcast-quality audio in any economic fashion without some data compression. This function is provided by a coder/decoder or codec. Its primary job is implementing the coding algorithms that reduce bitrich digital audio signals from any PCM source (e.g. 1.5Mb/s for CDquality stereo) or from a standard analog audio source, to a data rate suitable for ISDN (e.g., 128kb/s via two 64kb/s B channels). A codec on the receive end reverses the process. (See Figure 1.) These devices use socalled perceptual coding to provide this data compression without significant audible penalty. But it's critical that the transmitting and receiving codecs share a compatible algorithm (several different systems are in use today).

Today's ISDN audio equipment often combines codec and TA, and may include optional IMUX capabilities or audio mixing/monitoring for single-box remote solutions.

ISDN applications reach farther than just this audio example. Internet connectivity or video file transfer is at least 4x faster than with today's typical POTS modems. Future data-compression schemes may allow real-time, broadcast-quality video, exceeding today's limitations of teleconference quality. With all this capability, the telephone system we're used to will definitely have a different ring to it.

Jim Starzynski is a project engineer at NBC headquarters in New York.

Acknowledgment: The author wishes to thank Digifon and Bell Atlantic for their contributions to this article.



Circle (16) on Free Info C≥rd

Mormation

Circle (201) on Free Info Card. See also "Audio Compression Equipment," p.10 and "Telco Interface Equipment," p.44 of the 1997 BE Buyers Guide.



LOOKING FOR A SYSTEM THAT DOES IT



Telect's VersaFrame™ 2000 is your all-in-one modular frame for professional audio and video signal management. The uniquely flexible VersaFrame supports analog and digital audio and video equipment, all with "hot swapping" capabilities to



#### **MODULARITY** YOU CAN MIX AND MATCH.

- Routing
- Control
- Audio
- Analog

- Distribution
- Conversion
- Video
- Digital

allow reconfiguring without shutting down the system. Individual Pro A/V modules dock in the VersaFrame for easy custom system configuration.



Only one audio/video frame does

it all-Telect's VersaFrame. For


more information, call today: 509.926.6000 or


800.551.4567. Or visit our web site:

www.telect.com.

Circle (17) on Free Info Card







been looking for. The FlexSys system combines high quality MPEG-2 4:2:2 P @ ML compression and RAID disk storage with Sony's leading VTR and Flexicart® technology. And the familiar user interface ensures your transition will be as painless as possible. To find out what FlexSys system configuration is best for your transmission

D R E A M

needs, just call 1-800-635-SONY, ext. FLEXSYS. We'll put you

on the one path to digital transmission that leads to success.

SONY

©1997 Sony Electronics Inc. All rights reserved. Reproduction in whole or part without written permission is prohibited. Sony, FlexSys, Fexicant, the Sony logo and the Digital Dream Kids logo are trademarks of Sony.

# interactive

## **Beware of Internet TV**

he focus of this month's column is on a new class of device. It has been claimed that this device will take over your television and reduce the time you have for watching broadcast. Another claim is that there will be more than five million of these devices by 1998. This has already happened with video game boxes, and now broadcasters have to be aware of this new device — it

is the Internet television.



#### Information please

These pseudocomputers are being marketed as appliances that connect directly to your television and give you access to a wealth of information. They come with everything you need to get on-line, in-

cluding wireless keyboard, wireless remote control, all the cables you need and easy-to-follow instructions.

A message on the information card states, "You are now just one click away from a medley of on-line information, entertainment and communications. In fact, we have made it easy for you to start on your Internet journey. Now you can have Internet access wherever you have a television and a standard phone line. No special computer skills are needed to get you up and running and enjoying your access to the world's greatest information source, The Internet."

Anything that is available on the Internet is available to these new devices — but wait, is that true? Of the various boxes that I have seen, they all deal with the Internet in a slightly different way. Some have open access to all Internet content, while others limit the kind and type of information the box can acquire. As it stands today, the only commercial readily available Internet TV set-top box is the WebTV brand, which is in the process of being purchased by Microsoft; but watch, there will be a lot more.

Can these new boxes display all that the Internet has to offer? The answer is no. Units are limited in many ways. First, there is a need to control downloads and plug-ins. We do not want the user to have his or her television crash, then not know how to get out of it, so it is important for the system to control what can and cannot run on the Internet set-top boxes.

Next, is viewing static graphics on a television acceptable entertainment or is it just not desirable? We could

go on about the pros and cons of Internet television, but the truth of the matter is that Internet appliances are here to stay, and as broadcasters, we actually have a major leg up on the competition. WE KNOW TV. We have been designing and perfecting television for five decades. We know what can and cannot be done on the display device. Let's not get hung up on the transmission; yes it is different, but users will see this stuff on their televisions and we know that.

Broadcasters know about title safe, lower thirds, NTSC color spectrum, saturation, 7.5 IRE, ghosting, anti-aliasing, text readability and all the other things we have had to deal with using the television as our display device. Now let's put it to good use. Broadcasters should have Internet television's premier sites.

How do you go about it? First, you need to make sure your web artists are working with a computer monitor and a TV display (just like in your graphics rooms). Make informed decisions about what works and what does not. Just like broadcast, single-pixel vertical lines flicker, small text is hard to read and extremely busy graphics can be confusing. Make graphics/hot spots large enough to be able to navigate to them with a remote control from across the room. Make sure they adhere to all the color and saturation rules that they already know. In other words, start treating your Internet site just like you would your production graphics for the 6:00 news.

#### **Experience counts**

While we are talking about the news, another advantage you have over other web sites is the trend toward local information on the web. As these devices begin to infiltrate into the mass market, there will be a need for more local information. Already companies are spending a lot of time and money developing local services.

Broadcasters already know about local information — we have been doing it for years; who better to claim the right to local Internet information over the television. The time to start putting this in motion is now. The competitors are lining up: Microsoft, the newspapers and a whole slew of city guides. Let's not allow these newcomers to take over our domain — the living-room television.

Steven Blumenfeld is general manager for GTE Internet Television, and Mark Dillon is vice president, on-line services with GTE, Carlsbad, CA.

#### Our Systems have earned their reputation for a very good reason...



#### ...each component is strong enough to stand out on its own.

Philips Broadcast Television Systems Company has become famous for producing innovative products, offering major advances in technology and providing a unique set of advantages for addressing today's complex operating challenges.

When you combine these products into a Philips BTS system solution, you are getting the most powerful system available--a fully integrated package with the features you need today and the flexibility to adapt to the changes that will come tomorrow.

Find out yourself why Broadcast, Cable Origination, and Satellite Programming facilities around the world have chosen Philips BTS for their on-air systems requirements.

For more information call us today at: 1-800-962-4287 or visit us at: www.philipsbts.com.

Let's make things better.

Philips Broadcast Television Systems Company



PHILIPS

# dtv update

# Microsoft and Co. continue their assault

any in the computer industry want badly to be the only ones to define the entertainment media of the future. If the computer industry has its way, television as we know it will only be a small part of the whole entertainment picture.

Was it just a coincidence that in the middle of the NAB convention in Las Vegas, Microsoft, Intel and Compaq brazenly announced their long-touted spec-



ifications to make future digital TV broadcasts more compatible with personal computers? The recent Microsoft purchase of WebTV Networks, Inc. for \$425 million could play an integral part in the computer industry's attempt to break into the TV business. The WebTV acquisition is clearly designed to place Windows technology into every TV set. Such a move would surely capture all future revenues from programming

guides, targeting advertising and specialty programming subscriptions. Broadcasters would be left "in the dark" with few options.

#### Interlace vs. progressive

The computer industry wants broadcasters to switch from the interlace format to the progressive scan format currently used in PC monitors. The computer industry argues that new revenue streams are possible for broadcasters who adopt the new computer industry standard because those broadcasters will provide programming to devices with the processing power and storage capabilities of PCs.

With the acceptance of digital television, there will be a paradigm shift in the way television is viewed. However, consumers will have to be "won over" in order for the technology to be widely accepted. The TV industry wants to minimize the transitional impact by lessening the changes from the analog viewing experience.

Now that the FCC has assigned TV stations a second channel, the next step is DTV implementation. To a great degree, the future of broadcast television will be in the hands of the TV manufacturers. The broadcast TV industry would like to be in charge of the conversion process, instead of handing off control to the manufacturers of personal computers.

#### The controversy

Late in 1996, representatives of the broadcasting, consumer electronics and computer industries reached an agreement on technical standards for advanced television. As with any new technology, the DTV system needs to be fully implemented before all of its characteristics can be fully documented and the set of rules finalized. An agreement was sought because the computer industry and the FCC were positioned to delay the standard-setting rulemaking. Delays in embracing the DTV standard would have negatively impacted the industry in three ways. First, there would be confusion in the marketplace. Second, the reassignment of spectrum for other uses would be delayed. And third, the major investments leading to DTV would have been severely damaged.

The FCC adopted the ATSC standard, except for the video formats. This means that full flexibility is available to broadcasters on video formats, all the way from high-definition pictures to multichannel broadcast.

#### It's all about data

Broadcasters will now be able to transmit data services by devoting portions of the 6MHz channel to other uses. The computer industry believes that mixing TV signals with traditional computer information does not work well. The computer industry's position is that moving to high-resolution progressive scan formats of 720, and ultimately 1,080 lines, of resolution is the best way to implement DTV. The compromise agreement signed last December called for adoption of the Grand Alliance HDTV standard, without specification of any of the picture standards that divided broadcasters and computer manufacturers.

#### The format selection


The coverage of different events and different TV programs have different performance requirements. Combining their requirements with the fact that the transmission will be digital means there will be space available for other data and provides the great appeal of multiple formats. The choice of multiple formats allows trade-offs specific to each family of program material. All the while, interoperability can be facilitated among the formats and different video services

Continued on page 136

#### We have a fixed budget... how can we afford a Media Pool?

#### **Media Pool XL**

(starting from \$69,995)



Introducing the Media Pool™ XL series video server. The Media Pool XL is the most cost effective Media Pool video server yet. The Media Pool XL has all the power, features, scalability, and applications of a Media Pool MPS system, but with a very attractive price tag.

The XL supports all Media Pool applications including DiskCart<sup>11</sup>, Stream<sup>11</sup>, DiskCache, Splash, and Archive Manager. In addition, the XL can be easily integrated into your broadcast facility's automation system or edit controllers via standard industry protocols.

The XL series includes three models: XL-2100, XL-3100, and XL-4100. With prices starting at \$69,995, you can't

afford not to give us a call. You have waited long enough for a Media Pool video server at a price you can afford. Broadcast Questions. Media Pool Answers.

For more information or demonstration call us today: 1-800-962-4287 or visit us at: www.philipsbts.com

Let's make things better.



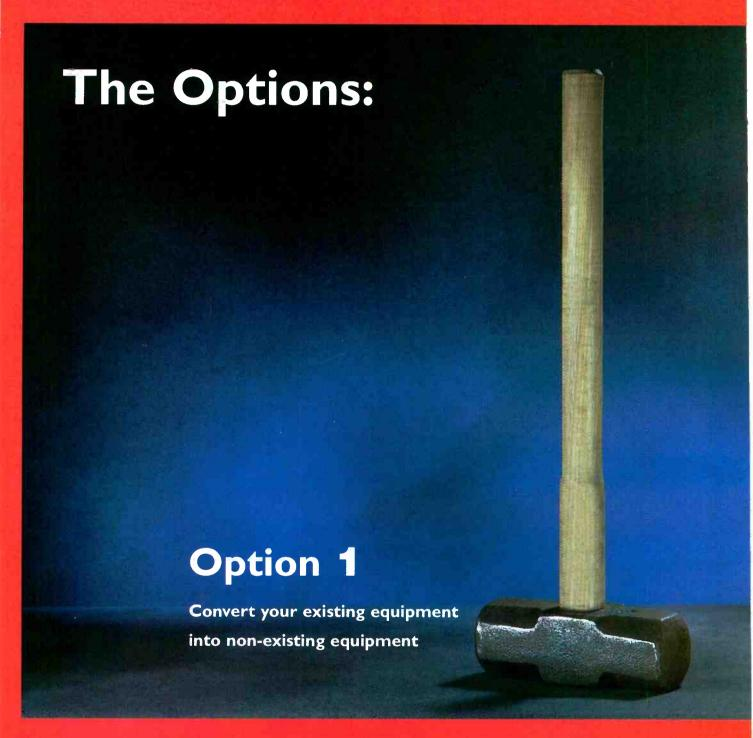
**PHILIPS** 

Philips Broadcast Television Systems Company

Circle (9) on Free Info Card

© 1997 Philips Electronics North America Corporation

# The Good News: The US HDTV The Not So Good News: You



The HD6000, with serial digital I/O and a data rate of I.5Gbps, is one of a range of ten HDTV processors from Snell & Wilcox designed to provide a seamless transition between all conventional and high definition standards.

# tandard has been agreed existing equipment is incompatible





For more information please contact us at:

USA Tel: +1 408 260 1000 Fax: +1 408 260 2800 UK Tel: +44 (0) 181 607 9455 Fax: +44 (0) 181 607 9466

France Tel: +33 | 45 28 1000 Fax: +33 | 45 28 6452 Germany Tel: +49 611 99 08 40 Fax: +49 611 30 57 36

India Tel: +91 +1 641 2609 / 622 8014 Fax: +91 11 621 8777 Japan Tel: +81 3 3446 3996 Fax: +81 3 5449 7392

Russia Tel: +7 095 248 3443 Fax: +7 095 248 1104 Singapore Tel: +65 332 5455 Fax: +65 332 5466





# Digital ad insertion: The promise meets reality

nywhere, anyplace, anytime. That's the promise of digital ad insertion. Point to multipoint. Point to point. Multipoint to point. Name any demographic or other profile factor and an on-line ad buyer can generate a digital-to-digital or digital-to-analog order to reach an audience with a taste for your advertisers' products.

The dream is insertion of interactive advertising for



"impulse purchase-on-demand." The technology is available, but the chief challenge is driving down costs. Digital ad insertion must be cheap enough to deploy anywhere.

Vendors offering enhanced video and audio functionality claim their equipment can meet the demands of digital ad insertion. Yours for the asking are multichannel encoders and decoders backed by video server networks. Products are priced for a

variety of cable head-ends and other multichannel operations. The emergence of branded servers has a de facto standardizing influence toward interoperability.

Many core issues wait to be settled. Digital ad insertion invokes the dispute between centralized and decentralized network topologies, an argument that transcends system architecture.

#### **Network topologies**

Examples of centralized digital ad insertion are found on cable systems in Boston, Pittsburgh, Atlanta and other metro areas. A "superhead-end" server inserts ads into as many as 400 channels at 20 or so local and regional head-ends, each head-end averaging 20 "ad-insertable" channels. A centralized system for tracking where space is allotted for automated inserts has its attractions.

A decentralized solution is automatically mirroring all ad-insertion content on a cluster of servers with one extra server in the loop. Select channels may be assigned to specific servers for routine ad traffic, yet that free server could take over playback almost seamlessly if any node fails.

Digital ad insertion in multichannel applications happens too fast for human hands to handle. How much automation is enough or too much? What best enables you to market reliable and effective insertion services to your advertisers? How narrow do you want to go with your narrowcasting? When the network goes to

break, for instance, wealthy suburbs can get ads for luxury cars as their working class neighbors in another zip code get ads for used cars on bad credit.

#### Targeting your needs

Targeted ad insertion requires scalable digital video servers with enough inputs and outputs to do the job. Every server needs a backup, yet is RAID the only path for play-to-air? In case the server goes down, perpetually updated external storage is worth the risk of redundancy.

Compression is the secret to digital ad insertion. MPEG-2 satcasts of premium and pay-per-view channels to local cable head-ends are not "ad-insertable." The datastream can't be interrupted. A solution may be 4:2:2 Studio MPEG-2, which supports manipulation of single channels within the multiplex, but all MPEG is not created equal.


Matching compression rates is critical for channel-bychannel ad insertion on cable and other multichannel operations. A solution may be to use a variable-rate encoder and multiplexer to mix ads and interstitials into separate channels with varying bit rates. The longerterm solution, especially for ad insertion on satellite feeds, is "digital splicing" of MPEG-2 video into the datastream of any selected channel, assuming the SMPTE digital splicing working group reaches accord.

Still missing is a standard for how systems trigger the act of digital ad insertion. Old analog ad insertion systems use audio dual tone multiple frequency (DTMS) to identify an ad-insertion event. Why do we still lack an agreement on a digital equivalent?

The advertising industry is floating a proposal for all channels to automatically switch to one standard bit rate whenever their ad-insertion tone arrives in the datastream. A sturdy statistical multiplexer could do the trick, however, no bit rate has been fixed.

While we wait for technology to catch up with our visions, consider that insertion of interactive advertising already is possible. The latest generation of analog settops support VBI authoring tools for interactive graphical overlays or full screens of seamlessly branching video. You can ask for what you want. Just press that button on the remote. And what if viewers have a choice about having no ads at all?

Ken Freed is a technical writer specializing in cable and interactive television, and is based in Denver.



# GOOD NEWS TO THOSE WARMING UP TO THE INEVITABILITY OF BROADCAST AUTOMATION

Systems, strategies and sweating bullets. Let's face it, keeping your cool in the fiery transition to video servers and broadcast automation takes more than just a seat-of-your-pants approach. It takes the people, products, vision and experience of Louth Automation.

From satellite control through traffic integration, our proven track record makes Louth the worldwide leader in broadcast automation systems.



ABC · American Move
lassics · CBS News · CFCN
cinemax · Country Music T
curoSports · Disney Channe
a · FOX · Galaxy · HBO ·
KDFW · KING · KTLA ·
KTTV · KTVU · KWGN ·
MTV · Warner Brothers ·
WBAL · WETA · WSVN ·
WNYW · WPIX · WSVN
Weather Channel

Our growing client list is a who's who of leading-edge broadcasters. Since 1988, Louth has set the benchmark for scalable station automation. So, whether you're moving from tape to disk, or facing a mega multi-channel expansion, it's no wonder why hundreds of successful broadcasters partner

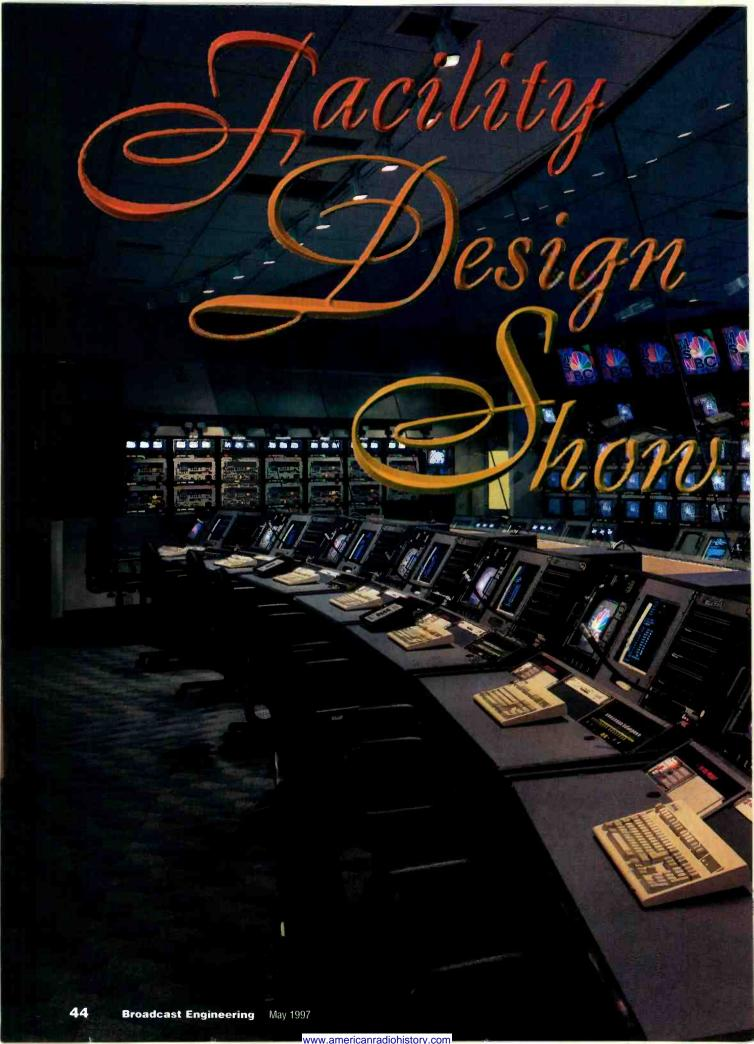
with Louth to get them on the air. And keep them on the air.


Feeling the heat? We'd be happy to help you take the next step. No matter where you're at in the process of transitioning your station to a new era of automation, we can help. With people. With experience. With solutions. Call us today at 415/843-3665 for more information or a demonstration of our flagship ADC-100 and the new entry-level ADC-50 System. Broadcast automation from Louth. It's the best answer to keeping your cool.






Circle (19) on Free Info Card







# Building MSNBC

## News-gathering for the 21st century. By Bud Rigley

#### THE BOTTOM LINE:

MSNBC, the 24-hour cable news channel, combines the worldwide news-gathering ability of NBC News with Microsoft's software development and Internet capabilities. The partnership is one example of the convergence of leading-edge technologies in the cable and computer industries. By the time you read this, MSNBC will have just moved into its new facility. \$

he first order of business for MSNBC was a search for a suitable facility. The prerequisites for such a technically demanding project were specific. In conceiving the facility, there were three goals:

- 1. To allow for the integration of new and emerging technologies for enhanced speed and production capabilities.
- 2. To find new and creative synergies between cable and Internet products.
- 3. To provide the infrastructure for MSNBC's future expansion.

The site had to be in close proximity to NBC's Network News headquarters in Manhattan. Because of the timing of multiple on-air assignments for NBC talent, proximity had to be combined with quick and easy access to the facility.

Despite considerable experience building facilities in traditional office

Photo: Wide angle view of the set and main production studio at the MSNBC facility in Secaucus, NJ.



Sencore/AAVS has the instrument to make your video troubleshooting journey easier and faster than ever before. Whether you're working with analog, CCIR601 composite or serial digital, or MPEG-2 compressed digital video — we offer unique and specialized instruments with exclusive tests and analyzing capabilities that will simplify your life — and ultimately make your customers happier.

Circle (31) on Free Info Card

We are your complete video analyzing connection.

For more information on Sencore or AAVS's complete product line, simply call 1-800-SENCORE (736-2673), or 1-800-769-AAVS (2287) today.



"You ask, what is our aim? I can answer in one word: It is victory video."



## When it's video, Vyvx it.

Your aim is getting video to just about anywhere. So is ours. Because Vyvx means video by whatever route: Fiber or

satellite. Land, sea, or air.

In transmitting video, there is no single solution for every situation. So count on Vvvx to find the best solution for each situation.

> When you need an immediate uplink. Vyvx it. Need the quality and security of fiber-optic transmission? Vyvx it. Need a short lead time? Vyvx it.



NEWS, SPORTS, SPECIAL EVENTS

ADVERTISING DISTRIBUTION

TELEPRODUCTION

CABLE VIDEO

SYNDICATION

Whatever the situation, don't concern yourself with scheduling transponders, teleports, or local loops. Just remember one thing: Make one simple phone call to Vyvx to get your video where it needs to go. Without blood, tears, toil,

bution of TV spots. Vyvx it. Vyvx it. Vyvx it.

International routing. Fail-

safe connectivity for a major

event. Direct fiber service

to hundreds of teleproduc-

tion firms. Or national distri-

For more information contact us toll free at 1-888-vyvx it (898-9048) ex 111. www.vyvxinfo.vyvx.com.

and sweat.

SATELLITE



## **Building MSNBC**

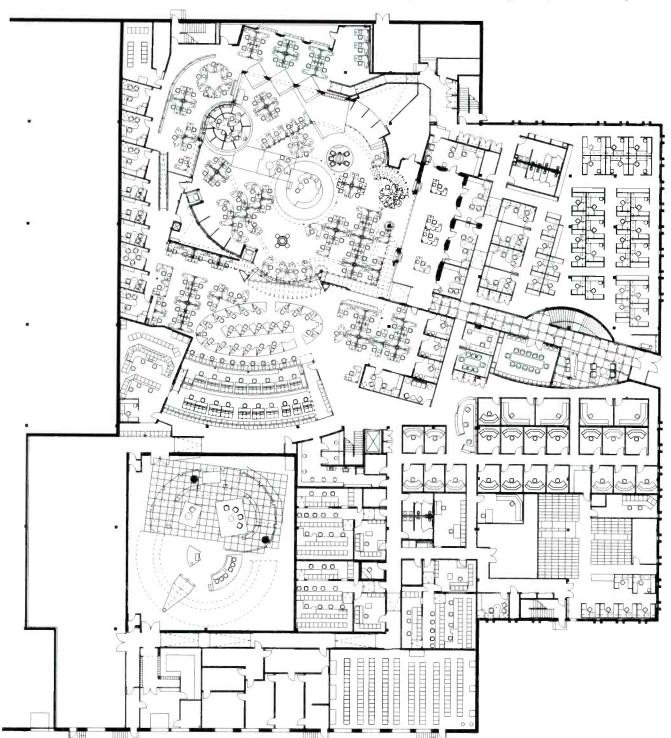
buildings, Randel Falco, NBC's president of broadcast and network operations, decided early on to use a warehouse instead. The need for traditional production studios, combined with an on-air newsroom, accommodating more than 200 employees required a floor plan in excess of 100,000 square feet, with the flexibility for expansion.

Because the on-air newsroom was also a complete TV studio, high ceilings and wide column spacing were also required. Warehouses could easily accommodate these but generally are located in less than desirable areas.

An additional challenge was the site's suitability for an extensive satellite antenna farm, with requirements that included adequate space, good reception

and isolation from outside frequency interference. Finally, the site needed 4,000 amps of reliable electric service and close proximity to fiber loops.

From more than 100 sites, 40 Hartz Way in Secaucus, NJ, was chosen. The location had the ceilings and wide column spacing that were desired, great proximity to New York and a pleasant, industrial park-type surrounding. NBC



Floor plan of the first floor of MSNBC. Equipment racks and power conditioner are near the bottom, the main production studio is just above. The acquisition control room and news studio are near the top.

## From the dominating force in low-light cameras comes a digital duo that rules.

#### JVC's new KY-D29 digital camera and Digital-S BR-D40 dockable recorder.



The raw power of JVC's ground-breaking video technology has been harnessed once again. The KY-D29 digital camera with three, all-new 2/3" CCDs and superior 3-D DNR is one of the most sensitive cameras ever developed. • It delivers the highest possible production quality, achieving a

phenomenal F11 at 2,000 lux, a signal-to-noise ratio of 65 dB, 850 lines of horizontal resolution, negligible vertical smear, and

offers the industry's best 760,000 pixel CCDs. • By mixing multiple frames to cancel noise, then using motion detection to eliminate any lag, JVC's 3-D DNR produces dramatic results. Just compare it against any other camera with DNR and you'll find JVC's KY-D29 provides noise reduction you can clearly see.

By utilizing JVC's next generation

Super LoLux technology, the KY-D29 can shoot at 0.35 lux with minimal noise. This is the lowest level ever achieved by a camera a level of darkness where the KY-D29 can see far better than the naked eye. And for optimum flexibility, JVC offers a complete line of studio accessories, including Triax.

You can now acquire the highest quality raw footage, and do so affordably, by mating the KY-D29 with JVC's Digital S BR-D40 dockable recorder. Incomparable acquisition quality is made possible by the key features of Digital-S: 4:22 8-bit component

processing and an extremely mild 3.3:1 compression ratio, yielding a data rate of 50 Mbps. • And, when you begin editing with the absolute best raw footage, you're ensured of outstanding picture quality right down to your final edit

So, whether you're in the field or the studio,

broadcast, cable, co-porate, education or event videography, only the digital duo of the KY-D29 and the BE-D40 can provide this striking level of performance and affordability.


• For more information, visit our web site at www.jvcpro.com or call 1-800-JVC-5825 and mention Product Code 1910





Circle (33) on Free Info Card

#### Your company will take either one road or the



Our VideoStore™ Multichannel Video File Server: This solution is ideal for broadcasters, telcos, cable systems and interconnects who are looking for a cost-effective, stand-alone, complete commercial insertion package.

And it is, indeed, a complete package. The VideoStore System has the capacity to offer hundreds of hours of storage

One Road For Digital Ad Insertion.

Our VideoStore file server is a complete cost-effective package for automated broadcast master control.


and hundreds of channels of programming. Not to mention MPEG-2 Main Profile at Main Level (MP@ML) for the outstanding picture quality that you've come to expect from Sony.

It's also entirely broadcast ready, with support of closed-captioning and expanded motion estimation, four channels of audio, and instant access to all video clips in your library.

Yet its highlights don't stop there. There's also our Predictive Maintenance™ feature. Its built-in redundancies offer maximum protection against mishaps while letting you know of virtually all potential problems before they become real ones.

Plus, with the VideoStore System's open protocol, even third party automation vendors can use any control platform to operate the VideoStore System. In other words, you get the flexibility that you want, that you require, and that is so necessary to integrate the automation software package that's best for your station.

#### other. Which explains why we've taken both.



FlexSys™: Our FlexSys System is modular, making it well suited for broadcasters of most any size, network control environments, cable networks and programming originators.

That's especially true if you consider configurability, growth and comprehensive management of both program and commercial material into a plant-wide digital format to be important requirements.

With hundreds of hours of storage capacity, the FlexSys System is more than capable of handling all your long- and short-form programming needs. You can use it for the origination, contribution and distribution of all your transmission materials. And with its MPEG-2 4:2:2 profile compression technology, our FlexSys System consistently delivers superior signal quality, enhanced chroma, full VBI support, frame accuracy and minimum degradation during subsequent recompression.

What's more, with its Component Serial Digital outputs, the FlexSys System offers complete digital signal integrity while being the transmission component of your digital environment.

Another Road For Digital Ad Insertion.

Our FlexSys System is a modular system for integrating commercial and program material into a plant-wide digital solution.

For additional information on our VideoStore and FlexSys Systems, simply call us at 1-800-472-SONY, ext. INSERT. Or you can visit us on the Internet. Our address is http://www.sel.sony.com/SEL/bppg/videostore/index.html.

#### SONY

### **Building MSNBC**

took possession of the building in May, 1996.

NBC contracted with the team that helped to build the "Windows on the World" *Today Show* studio to help design the space: The Phillips Janson Group Architects, P.C.s Broadcast Division, headed by principal Dennis Janson and project director James Lee, and Edwards and Zuck MEP engineers

environment.

For effective operation, the newsroom had to be surrounded by its technical support spaces to allow ease of communication among the varied staff. Immediately adjacent to the newsroom is the satellite operations and acquisition center. Edit and control rooms radiate out from this core. Production studios are positioned out of the main flow of daily operations, close to the loading docks

to approximately 115,000 square feet.

There are many challenging design issues in converting a warehouse into a broadcast facility. The main physical challenge was making the newsroom column-free. The structural engineering firm M.G. McLaren P.C. was retained for this task. Three 120-foot roof-mounted trusses now carry the load of the six columns that were removed from the newsroom area. The

ceiling/roof system was then literally hung from the trusses. Because the trusses are 15 feet high, they were placed above the roof to avoid any interruption of an otherwise clean, 24-foot ceiling height.

The new trusses were designed to accommodate the additional loads imposed on the newsroom roof structure for lighting grids, scenic elements, ductwork and robotics camera tracks. Additional structural modifications provided for a 500-ton roof-mounted chiller plant above the main mechanical room and the removal of one additional column in the larger production studio.



One of the two production control rooms currently installed. Provisions exist for a third control room if needed.

led by Arthur Metzler. NBC's internal architectural management team included Stan Walczak, John DeSoto and Buddy Young, with real estate negotiations by Frank Lazzaro, Frank Marrano and Michael Sherlock.

#### On-air newsroom is core of facility

The MSNBC newsroom is not only the network's primary visual hallmark, but it's also the daily workplace for most of the news staff. The set was designed by the Production Design Group Limited's Eric Ulfers and James Fenhagen. The newsroom was envisioned as being loaded with technology: robotics cameras designed by Edge & Co. hanging from the ceiling, moving set pieces and four video projectors provide an edge to an already exciting

for ease of set movement.

Outside the building's southern wall was the ideal location for the satellite antennas. This dictated placement of the generators, which would backup the entire facility, on the north side of the building. The electrical core and equipment room were then located nearby to minimize cable runs.

The requirements of the technical spaces left only a small portion of the first floor for key administrative staff office space. To accommodate the rest of the program requirements, an additional 16,000 square feet was added to the second floor that now comprises an extensive graphics suite, a complete cafeteria, a health and fitness area and additional mechanical spaces. This brought the entire interior project space

#### Project schedule

For scheduling purposes, MSNBC's goal was to complete the facility by April 7—just 11 months from pos-

session. NBC's project team led by Mel Weidner, VP, technical operations MSN-BC, and Larry Thaler, NBC's director of news studios and project director for this facility, set an aggressive completion schedule.

Typically, NBC uses 'design-build' schedules, designing architecture while the construction is already in progress to speed the completion of the facility. Because of the complexity of the newsroom, we created a new process, 'design-build-dress.' The scenery, which is applied directly to the architecture, was designed and built simultaneously with the rest of the facility. It was fast, but difficult. A single mistake in one area could ripple through seven or eight other designs.

In parallel with the other design pro-

# MOBILE DIGITAL TV PRODUCTION ACCELERATING AHEAD-OF-THE-ART

Floor it! That's the attitude our engineers had when conceiving, designing and building our mobile digital video production vehicle. We found a place for every piece of high-tech gear that could

possibly be placed on board. And then we found room for more. Consider: 18 camera-capability, 96 audio channels,

10 Digital Beta record/players, 2 Beta SP record/players,

4 VHS machines, 2 video servers and 4 quad splits. You can find lots of smaller, older, slower production vehicles. But you can only get the best



photo Bud Shannon Phot

from one place. The National Digital Television Center (NDTC). Berthed in Los Angeles and operational anywhere in the continental United States, our mobile vehicle provides the utmost in advanced digital audio/video production services. When it comes to technology, we're the ones who put the pedal to the metal.




Get rolling into the 21st century, call: 303-486-3800




4100 East Dry Creek Road, Littleton, Colorado 80122

© 1997, NDTC, INC

Circle (20) on Free Info Card





# The feel good button.

It's that moment of truth, isn't it?
Hitting the "Air" button and knowing that everything is working perfectly.
For more than fifty years that feeling of confidence has been our ultimate criterion. Whether you're using our switchers, routers, file servers, or any of our products, in fact, you always know you've got the best.

Now there's a new reason to feel good:
The Grass Valley M-2100 master control system. Digital, Multipanel. Multichannel. The M-2100 is the focus of a true revolution in broadcast systems.

You'll now have integrated Squeezeback effects, Profile clip stacking, extensive keying capability and flexibility, and seamless interface with other broadcast equipment. It will take your operations into a level of efficiency you never thought possible.

For more information about Master Control and all of our broadcast solutions, call:

1-888-TEK-VIDEO dept. 603 www.tek.com/VND

Let's talk master control.

Come see Master Control in setion at our booth 9914 at NAB.

Circle (21) on Free Info Card

Tektronix

TEKTRONIX AUDIO Metering GRASS VALLEY

### **Building MSNBC**

cesses, NBC began its electronic systems design and retained The Systems Group (TSG), Hoboken, NJ, to manage all phases of the technical systems design and integration. Duties were split among TSG's three partners as follows: Scott Griffin directed all engineering, design and documentation efforts; Chris Mehos was responsible for technical project management and construction coordination and Alan Rudolph directed all project planning and project management tasks regarding equipment, materials and subcontractors.

As a first step, technical teams were created each tasked with design, documentation and implementation in each of seven operational areas:

- architectural support;
- core systems;
- production systems;
- satellite operations and news acquisition;
- graphics and editing systems;
- master control; and
- custom systems and set electronics.

Each team was directed by an NBC engineering manager assigned to coordinate each area and formulate the operational philosophy with MSNBC operations. Each corresponding TSG team consisted of a systems engineer and a systems technician tasked with the duties of design, documentation and installation. Coordination meetings were held daily.

Systems formats, new technologies, proven methods, operational requirements, ease of operation and designing for the future were all discussed and evaluated. As design decisions were finalized, implementation began immediately. Consistency and coordination throughout this rapid design process was critical. With a facility this large and complex, tight controls over the various design teams were crucial to remaining on schedule and ensuring clean hand-offs between the various systems facility-wide.

Once design decisions were clear, TSG moved rapidly to the document and build-to stage. In the early documentation stage, large cable cut lists were generated and subcontracted out to cable manufacturers allowing TSG to get a leap on fabrication. The majority


of systems design and documentation, over 350 drawings, was completed in eight weeks.

A logistics and coordination team was set up, dedicated solely to equipment configuration and selection, as well as equipment and materials handling, inventory, tracking and shipping. NBC's corporate sourcing department, headed by Craig Glaser, was responsible for all equipment procurement and TSG purchased all system materials, includ-

LAN, control and triax cabling and more than 675 combined facility jackfields. All systems prefabrication occurred at TSG's facility.

#### **Technical systems**

Basic systems concepts were discussed between the NBC and TSG design teams. One of the early decisions was making the facility serial component digital video with four channels of AES/EBU audio (non-embedded). For com-




The view from the mezzanine of a portion of the newsroom/studio areas.

ing cabling, connectors, racks and consoles.

Scheduling, logistics and planning were critical. The project included more than 2,500 line items of equipment, 370 equipment racks, more than 85 combined operational consoles and monitor walls, more than 2.6 million feet of audio, video, MATV, intercom/

patibility with NBC's existing news archives, the tape format selected was analog Betacam with outboard Tekniche 601 to YUV D/A and A/D conversion.

Four Tektronix/GVG 7000 routers were defined to support the operation. A 256x256 core router integrates all of the operational areas, a 128x128 ac-



### **Building MSNBC**

quisition router to process the 86 simultaneous remotes, a 64x64 graphics router supports an expansive production capability and a 64x64 Interactive router provides real-time connection to the interactive component of the facility. All routers are linked through a common control system and include active trunking between frames.

The incoming feed capabilities are impressive. Seven satellite dishes feed

The end result of 10 months of long days and hard work is a state-of-the-art production facility unlike any other.

54 receivers and ultimately 84 Leitch Digibus frame syncs where signals are remotely adjusted to facility standard. Digital outputs are delivered to the acquisition router, which feeds 24 VTRs, a disk-based server and trunks to the control and edit rooms. McCurdy has provided the automation for this system, which enables each of eight acquisition operators and eight satellite operations managers to preschedule and record in-bound material, much the way commercials can be scheduled in a typical master control operation.

The acquisition process, typically a multiperson operation, has been streamlined by giving all the responsibilities and controls to each of the operators. This serial process has been converted to parallel, speeding throughput. By adding frame syncs to every receiver, we've reduced one major scheduling component, again speeding throughput. All inbound remotes feed one of two in-house MATV systems totaling almost 200 channels.

Two production control rooms support a studio, as well as the newsroom. Each control room contains a GVG 4000 digital production switcher, six Sony CCUs, a 96-input Neve Libra audio console, a Scitex DVEous DVE, Quantel Picturebox, Chyron MAX! and

15 dedicated router buses. Along with the traditional operator positions found in most broadcast applications, the interactive element is represented by a web browser control position. This position allows on-line media to be used as an element for production. The key location in the control room underscores its importance. The facility has space for a third identical control room and a second production studio.

Post-production is supported by nine analog cuts rooms, three Quantel Edit-box non-linear rooms, seven Avid non-linear rooms, two on-line edit rooms with GVG 2200 switchers and an SSL Sceneria room. Each room is self-contained and ties to the core facilities via reference, intercom and router I/O. The graphics suite contains six Quantel Paintboxes, one Picturebox, two Hal systems, two Chyron INFiNiT!s and WSI.

Communications for the facility are provided by RTS with a 448x448 single intercom system. This intercom is tied via T-1 data lines into NBC's network of trunk intercoms. MSNBC will also be the first operation to use RTS's virtual communications panel, which works on a PC desktop. MSNBC's connection between NBC and Microsoft is tailor-made for a virtual panel of this type.

#### The final days

As the wiring was completed, testing began. This immediately became a team effort between TSG's project engineers and MSNBC's maintenance staff. Having the maintenance staff actively participate in the systems test not only speeds the process, but familiarizes all engineers with the systems.

The end result of 10 months of long days and hard work is a state-of-the-art production facility unlike any other. A high-quality flexible infrastructure and cutting-edge technology combine to provide MSNBC's production community with tools to bring the viewer the news first, while adding a unique value through its interactive component.

Bud Rigley is director of sales and marketing with The Systems Group, Hoboken, NI.

#### MSNBC PROJECT TEAM

NBC project team: Mel Weidner, vice president, technical operations, MSN-BC; Larry Thaler, director of news studios and project director; Chris Lizza, director, engineering, MSNBC

Project managers: Ron Schiller, Frank Rasor, Ken Fuller, Bob Streeter, Chris Dee, Randy Boutin

Broadcast systems integrator: The Systems Group, Hoboken, NJ

Architect: The Phillips Janson Group, New York City

Mechanical systems engineers: Edwards and Zuck, New York City

Structural engineers: M.G. McLaren,

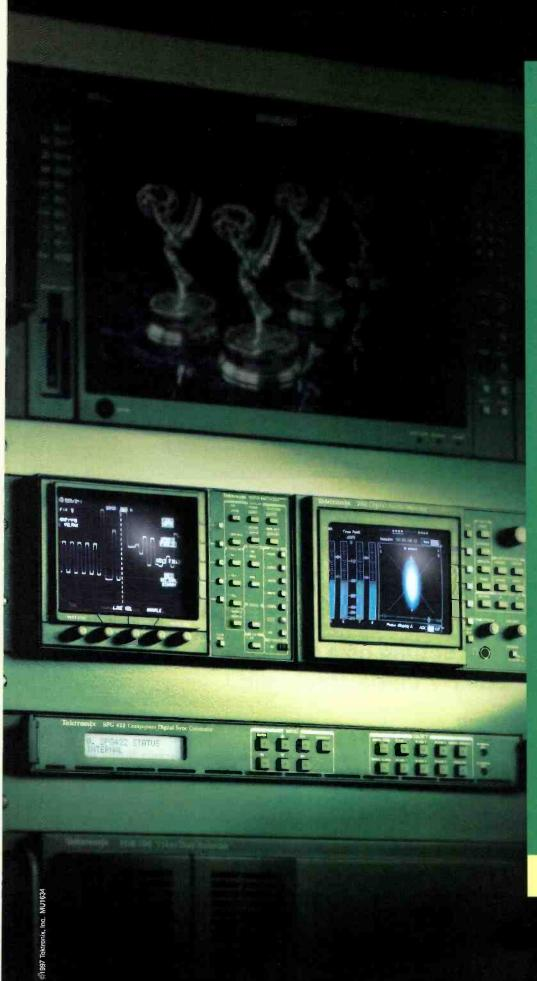
P.C., West Nyack, NY Acoustical consultant: Robert A. Hans-

en Associates, New York City Newsroom set design: Production Design Group, Ltd., New York City Interactive systems integrator: Synergistic Technologies, Pittsburgh, PA

#### **EQUIPMENT LIST**

The project included more than 2,500 line items of equipment, 370 equipment racks, more than 85 combined operational consoles and monitor walls, more than 2.6 million feet of audio, video, MATV, intercom/LAN, control and triax cabling, and more than 675 combined facility jackfields.

- Four Tektronix/GVG 7000 routers
- Seven satellite dishes
- 54 satellite receivers
- · 84 Leitch Digibus frame syncs
- 120 Sony BVW-75s
- Tektronix Profile commercial playback system
- McCurdy automation system.
- Two production control rooms each contain: GVG 4000 production switchers, six Sony CCUs, a 96-input Neve Libra audio console, a Scitex DVEous DVE, a Quantel Picturebox and a Chyron MAX!
- Nine analog cuts rooms
- Three Quantel Editbox non-linear rooms
- Seven Avid non-linear rooms
- Two on-line edit rooms with GVG 2200 switchers
- One SSL Sceneria audio post suite
- The graphics suite contains six Quantel Paintboxes, one Picturebox, two Hal systems, two Chyron INFINIT!s and WSI
- RTS 448x448 intercom system




# Not every Emmy winner gets a big, spacious trailer.

No, some get the rack. But then that's where they do their best work. making sure programming appears exactly the way it's supposed to. Tektronix analog and digital test equipment has supported television for as long as television has been around. Today, our serial digital test equipment offers the highest quality. accuracy and repeatability available. No surprise, then, that when it comes to broadcast, production, post production and uplink systems needs. most people choose Tektronix. Test equipment that regularly wins Emmys. Though you wouldn't know it by the way it's treated.

Call 1-800-426-2200, press 3 and request code 3006 today, or visit us at www.tek.com

Video at its best.

**Tektronix** 



# GPTV goes digital and multichannel

Betting on a winner.

By Linda Mastaglio

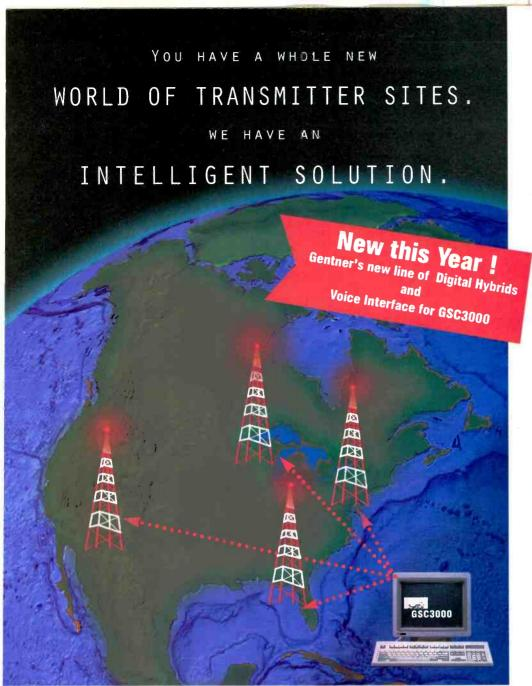
#### THE BOTTOM LINE:

Georgia Public Broadcasting is ready to unveil the first fully digital public broadcast TV and radio network in America. Located in an area that is fast becoming the "Telecommunications Center of the Southeast," the facility begins broadcasting in August. \$

hanks to proceeds from the Georgia State Lottery, Georgia Public Broadcasting (GPB) is preparing to move into its new broadcasting complex. GPB is one of the largest PBS organizations in the United States. The new facility will serve as headquarters for Georgia Public Television, which includes a nine-station public TV network, a 12-station radio network and a statewide distance learning center. In addition, completely digital video and audio production capabilities will attract corporate and individual producers, providing an additional revenue stream through facility and production service usage fees. It will provide the nation's first all-digital public broadcasting network, as well as America's first fully digital radio network.

The broadcasting agency began 30 years ago with one TV station. The existing,

Photo: New Georgia Public Broadcasting complex will house a nine-station public TV network and a 12-station radio network. (Inset) The 240,000-square-foot facility will be one of the largest facilities of its kind in the Southeast.



THE BUILDING BLOCK
APPROACH TO SITE CONTROL
The GSC3000 is flexible enough
to meet your needs whether you
are a single station site or a
multi-station network. You
get from 8 to 256 channels of
metering, status, and command
per site at as many as 256 sites.

MANUAL, AUTOMATIC OR
TIME-OF-DAY FUNCTIONS
Program the GSC3000 to make
automatic corrections when
problems arise. Program
it with time-of-day
commands to do
specific things at
specific times on
specific days.
Then waik away.
Of course, wherever
you might find yourself, you can
access the system via PC or laptop.

You have three transmitters in New York, four in Chicago, two in Orlando and one in Albuquerque. With GSC3000 site controllers from Gentner, you can keep tabs on all of them from a single screen on your Windows® PC. You can execute commands or just let the GSC3000 at each transmitter site handle the decisions and report back at your convenience. The GSC3000 has enough on board intelligence to function without a connection to a PC. Download a free copy of GSC3000 software at http://www.gentner.com.

COMPLEX AUTOMATION THROUGH MACROS
The GSC3000 lets you create macros allowing the system to do complex control tasks, like automatically switching from the main to the standby transmitter.
Virtually any event can trigger a macro allowing automation of your system.

WINDOWS® BASED APPLICATION SOFTWARE Operating in Windows® 95, Windows® NT or Windows® 3.1 the GSC3000 software provides point-and-click convenience while you monitor, program, and operate your site or sites. Plus, you can access the system anywhere you have a PC.



FREE SITE
CONTROLLER
GUIDE
Featuring the


GSC3000, VRC2000, and all the accessories, this guide will walk you through the decision-making information you need to design or upgrade your site control system. Just call and ask for Gentner's free Site Control Guide.

1.800.945.7730



1.800.975.7200

Windows is a registered trademark of Microsoft Corporation



When first compressions count, you can count on Snell & Wilcox.

It takes a whole stack of black boxes to convert analog signals for compressed satellite transmission.

Or rather, it used to.

Now we have integrated all these functions into a single 2U box, cutting down on cost, real estate and the potential for connector glitches.

The unique PROFIX draws on our award-winning compression pre-processing technology. It employs sophisticated Snell & Wilcox decoding and noise reduction. And, for ultimate signal handling convenience, it also incorporates embedded audio.



For more information please contact us at:

USA Tel: +1 408 260 1000 Fax: +1 408 260 2800 UK Tel: +44 (0) 181 607 9455 Fax: +44 (0) 181 607 9466

France Tel: +33 | 45 28 1000 Fax: +33 | 45 28 6452 Germany Tel: +49 611 99 08 40 Fax: +49 611 30 57 36

India Tel: +91 | | 641 2609 / 622 8014 Fax: +91 | | 621 8777 Japan Tel: +81 3 3446 3996 Fax: +81 3 5449 7392

Russia Tel: +7 095 248 3443 Fax: +7 095 248 1104 Singapore Tel: +65 332 5455 Fax: +65 332 5466



Circle (35) on Free Info Card

## GPTV goes digital and multichannel

age-worn facility was built in the late 1960s and became physically inadequate to support the multiple stations that today comprise complete TV and radio networks. In addition, the burgeoning staff outgrew the building and overflowed into two on-site trailers.

GPB management responded to the challenge by planning a facility that would not only solve its space and infrastructure problems, but would be one of the premier broadcasting production facilities in the nation. It is one of the largest facilities of its kind in the Southeast and offers high-definition capabilities and multicasting. It was designed by Rees Associates, Inc., a Dallas-based architecture, interiors and facilities planning firm that has designed more than 150 broadcast production facilities worldwide. GPB broke ground in 1995. Staff will begin moving into the new facility this month, with broadcast operations commencing in August.

The facility is a 240,000-square-foot building. It is adjoined to an 800-vehicle parking garage and the 165,000-square-foot Georgia Center for Advanced Telecommunications Technology. The campus is located on a four-acre site just outside of downtown Atlanta. The total



Nearly 70,000 square feet of the building was constructed beneath the parking deck.

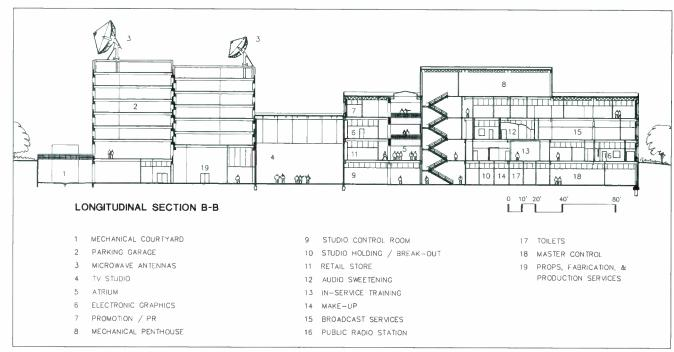
budget for facilities and equipment is approximately \$45 million.

The overall project master plan required the building to fit on 1.6 acres—allowing for just 70,400 square feet. Because facility needs dictated more than three times the available space, the building rises four stories, plus a basement. In addition, the architects worked closely with the master planner to define space in the lower levels of the parking garage to house several remote TV vehicles and to add needed building space. As a result, 69,000 square feet of the building was constructed beneath the parking deck.

#### Making a grand entrance

Georgia Public Broadcasting anticipates up to 300 visitors daily. As a result, GPB wanted a distinctive entry that would clearly point visitors to the public areas. The result is a dramatic, three-story, glass-encased atrium that crosses the building's east-west axis. The 5,500-square-foot atrium is designed as a multipurpose, community-use space. It not only serves as a breakout room for studio audiences, but will also provide an ideal layout for public and private receptions, art exhibits and special events.

The building exterior is composed of



Artifact-free Compression **Hours of Digital Storage** 4-channel 24-bit Audio Real Time D-1 Recording Scalable Video Quality Single/Dual Serial Digital I/O **RS-422 Protocols** Built-in 20GB Tape Drive **Multi-format Support Total Connectivity** 

## Introducing QuBit

#### The most phenomenal digital recorder-server on the planet.

And just maybe, the universe. This ultrahigh quality digital recorder-server combines powerful digital signal processing, artifact-free QuVIS compression and open networking standards in a single, scalable device. QuBit delivers the high-quality digital video you want and the versatility you need.

QuBit is networkable for instant access and expandable for virtually unlimited digital storage. With both disk and tape storage you can record and play back simultaneously – perfect for tape delay situations. QuBit is also a cost-effective replacement for any VTR you own. It can record better than D-1 quality in real time and features a dozen industry-standard connections.

QuBit – there's no digital recorder-server this advanced, this versatile and this affordable anywhere. Even if you're not from this planet.

To learn more about QuBit call 800-554-8116, 913-272-3656 or fax 913-272-3657. Circle (36) on Free Info Card

QuBit
Not Made by Aliens



www.quvis.com

## GPTV goes digital and multichannel

gray precast concrete that is accented by lighter gray concrete strips running lengthwise across the structure. As visitors approach the facility, white concrete pillars provide a dramatic visual identity that frames the atrium area.

#### The ultimate studios

The facility contains three major production studios ranging in size from 5,400 square feet to 2,400 square feet. The largest studio can accommodate a theater audience of 250 people. The

duction suites required complete acoustic isolation. This was accomplished by providing concrete masonry walls that are grout filled and isolated from the slab by one- to two-inch neoprene pads. This allows the walls to 'float,' assuring that no structure-borne vibration can penetrate the room. In addition, sound isolation flooring was constructed using eight-inch concrete slabs that rest on neoprene pucks and are undergirded with two layers of plywood. Between each of the pucks is a filling of fiberglass insulation.

Sound isolation ceilings were placed in all studios and are composed of three



GPB broke ground in 1995 and will begin moving into the facility this month.

theater seating is fully retractable, fitting tightly to one wall when the entire studio space is required for major performances, such as live theater or orchestral concerts.

"The studios have Super Flat floors," explains Ralph Blackman, AIA, the project director for Rees Associates. Super Flat floors are primarily found in PBS studios and the technology is used to ensure that cameras will not roll from a stationary position. "The technology involves determining the flatness and levelness of the floor surface," explains Blackman. "Typically, a 2'x2' grid is chalked onto the floor and a laser scan determines whether the surface is concave or convex. This level of precision assures that we have a surface that is virtually flawless."

#### Creating dead air

All studios, edit suites and post-pro-

layers of taped and bedded drywall on a metal suspension system. Above the drywall are six-inch acoustical batts. A dead air space above each ceiling serves to dampen and isolate sound.

The HVAC system must provide maximum cooling to offset the significant level of heat that is generated by quartz lighting and large electrical loads. This requires the movement of 300 to 400 cubic feet of air per minute. To counter the potential noise that this motion could generate, the air is moved through extra-large ductwork at minimal speeds.

#### Mounting dishes

The facility's multiple satellite dishes, ranging in size from 4m to 6.1m, are mounted on top of the six-story parking deck. This location offered a particular design challenge, because the potential is great for dish vibration in a cast-in-place parking structure. To as-

sure that satellite dishes would not lose signal, Rees Associates designed steel framing systems to anchor the dishes. The framing allows for no less than one degree of inflection.

#### **Production precision**


According to Al Korn, GPB's director of engineering, it was a planning priority to "diligently assure that, once video and audio were produced in digital format, all processes would be digital so transcoding would be kept to a minimum." The TV, radio and education services are integrated into one network. Programs will be produced in digital format in nine studios, six of which will have interactive capability to allow viewer participation. All tape will be digital, using a Panasonic DVCPRO digital serial component system with AES/EBU distribution systems. Broadcast animation will be served by a Louth automation system, which provides recording and playback capability.

The facility will incorporate Tektronix PDR 100 video servers and Philips Media Pool 30-hour disks for production recording and play back. The master control room will use Leitch SDV processing equipment and a Philips digital and analog routing system. The two production control rooms will incorporate an Abekas DVEOUS digital video effects system, Chyron MAX! graphic systems, Philips DD-30, 32input digital production switchers, Pinnacle FlashFile Turbo still-store systems and an Enco digital audio storage system. Camera equipment will include six Philips LDK-10 digital output cameras and two LDK-10P portable digital units.

#### Multichannel broadcasting

"When the facility goes on-line, GPB will broadcast four channels full time and anticipates expanding to seven channels within a year," explained Korn. The system is designed to accommodate a potential of 16 total channels. An MCPC Digicipher II digital encoder will provide multichannel transmission and download to 2,200 antennas in statewide and interstate locations. The teleport system will include two Vertex 6.1m Ku-band uplink systems, two Vertix 4.5m C/Ku-band downlink sys-

# The New Matrix Plus 3 digital intercom system



- Variable listen levels from all stations
- 200 x 200 full-duplex crosspoints in 9 RU
- DDSP<sup>™</sup> distributed digital processing
- Full-bandwidth audio
- Seamless interfacing
- Link up to eight systems



Everything about Matrix Plus 3 is new! It begins with our advanced DDSP™ distributed digital signal processing technology\* that yields virtually instantaneous response times, complete control over all audio levels, full-bandwidth audio, multiple onboard configurations, and compact system size. Our System 200 offers 200 communications ports plus main and redundant power supplies in only 9 RU! Individually variable listen levels are controllable from all stations, and attenuation is adjustable on each IFB interrupt.

Matrix Plus 3 integrates seamlessly with telephones, IFB's, camera and party-line intercoms, two-way radios, and other communications systems. The system is designed and built for failsafe operation. And it is backwards compatible with existing Matrix Plus II stations.

Matrix Plus 3 – the best and most reliable matrix intercom system available – meets the challenge of the most complex event coordination and production communications.

\* Patent Pending

945 Camelia Street, Berkeley, CA 94710 Tel: (510) 527-6666 Fax: (510) 527-6699 www.clearcom.com International Sales: PO Box 302 Walnut Creek, CA 94597 Tel: (510) 932-8134 Fax: (510) 932-2171

#### **GPTV** goes digital and multichannel

tems, Comtech 3.8m C/Ku downlinks, Scientific Atlanta Ku-band digital upconverters and Norsat Ku- and C-band LNBs. Two existing Harris transportable satellite uplink units will also be incorporated, one of which will be designated for the Georgia emergency broadcasting system.

#### Planning for the future

The facility's entire technical core is located on the lowest level of the facility and placed on computer access flooring for ease in switching out technical equipment and for running cabling to accommodate emerging and future technologies. In addition, the facility was designed with minimal ceilings to allow for ease in pulling cable at any time throughout the entire facility.

#### Caring for the community

GPB has historically shown great support to its local community. Evidence of its consideration is the integration of

Radio Reading Services for the Blind. This is the only program of its kind that is located in a broadcast facility that is not state funded. Volunteers, located in a 2,200-square-foot studio, are scheduled throughout the day to read newspapers and other materials. Their readings are taped and aired over a 24-hour period on all of GPB's radio stations.

#### Changing the face of public broadcasting

GPB's progressive program to fully digitize its program production is a step toward bringing public broadcasting to a new level of sophistication and evolution. The foresight and vision provided by the GPB management team will serve as a model for other PBS stations and networks and will serve the residents of Georgia by offering exceptional quality in audio and video production and transmission. GPB's goal is to be a full-service information and program provider, capable of taking a project from initial concept through program production, distribution and transmission. The new state-

of-the-art facility is the stepping stone leading the company to its vision.

Linda Mastaglio is the owner of Thoughts, Words & Images, a communications consulting firm in Irving, TX.

#### THE DESIGN TEAM

Client: Georgia Public Telecommunications Commission: Werner Rogers, executive director; Frank Bugg, deputy director; Al Korn, director of engineering

Architects: Rees Associates, Inc., and CGLS+ Associates Ralph S. Blackman, AIA, project director; Kimberly Schnell, RID, interior design; Chris Johnston, project coordinator; David Lanier, AIA, architect

Broadcast systems integration: Harris Broadcast; JayAdrick, product line director Mechanical and electrical engineers: Hibble, Peters and Dawson, Inc.

Structural engineers: Brittingham

Associates

Civil engineers: Bailey Engineering Acoustics: Russ Berger Design Group, Inc.

Contractor: Beers Construction Project development: Cushman Wake-

field Client representative: Seefried Properties, Inc.



1-800-559-6691 Fax: 612-944-1546 • Web site: www.winsted.com • email: racks@winsted.com



Preferred by Professionals Worldwide®

10901 Hampshire Ave. So., Minneapolis, MN USA 55438

Circle (23) on Free Info Card

## BE A PART OF THE FUTURE OF BROADCASTING

DIRECTY International, Inc. is seeking a skilled professional to wark in its California Broadcast Center (CBC) located in Long Beach. The most sophisticated facility of its kind in the world, the CBC is the uplink center delivering DIRECTV<sup>IM</sup> to Latin America and Brazil. If you have relevant experience, you could become part of the future of broadcasting in this

#### PROGRAM PREPARATION EDITOR

Supporting QA, Programming, Training and related areas, you will perform corrective and creative video editing within our state-of-the-art component digital facility. To qualify, you must possess a BA/BS in a relevant field (Communications, Radio/TV) or industry experience. Requires 5+ years of proven editing experience within a mid-high end automated on-line suite and extensive technical knowledge of digital and analog audio, videa and tape formats and NTSC video. You must have the ability to operate the following equipment: Sony Edit Controller BVE-9100, Sony Digital Betacom VTRs, Sony Digital Switcher DVS-6000, Sony Digital Multi-effects DME-3000, Digital Saund Mixer DMX-E3000, Chyron Maxine Character Generator and Leitch Still File Still Store. Excellent public relations skills and fluency in Portuguese are essential. SBE certification preferred. Must be able to work all shifts, including weekends.

We offer a highly competitive compensation and benefits package and the opportunity to make a significant impact in our new venture. Far prompt consideration, please forward your resume to: DIRECTV International, Inc., Human Resources, Job Code TPR/BE, 1500 Hughes Way, Mail Stop 404, Long Beach, CA 90810. Equal Opportunity Emplayer M/F/D/



Circle (24) on Free Info Card

# "Today, TV Stations Have To Be Future-Proof."


Full digital transmission system

4:3 aspect ratio easily switchable to 16:9 at the touch of a button

> Single LSI processor

13 to 18 bit digital processing

Hitachi



### Hitachi Digital Cameras Help Maryland Public Television "Stay Ahead Of The Curve."

Tom Bohn feels the change from 4:3 and og to 16:9 digital technology "will be a revolution every bit as big as black-andwhite to color. And since we don't know what the standards will ultimately be, we must start to future-proof now."

SK-2600 As he invests in new technology, Bohn looks for upgradeability on each piece of equipment. That's one reason he purchased eight Hitachi digital cameras. The SK-2000 Series has four built-in upgrade paths, from the single LSI processor, and A/D converter, to the newest CCD block technology.

"As the fourth largest producer of PBS shows, MPT creates programs with very long shelf lives-v:hich makes 16.9 digital capability crucial. So we needed a camera that was digital from the head all the way through the CCU. I personally visited all the factories and trade shows, and I found Hitachi to be two years ahead of the competition.

"Today, we use Hitach digital cameras for all our studio productions. We're very pleased-we believe this is the best purchase for MPT today and well into the next century."

Not just digital, Hitachi digital.

Hitachi Denshi America, Ltd. Hitachi Denshi, Ltd.

New York (516) 921-7200 Atlanta (770) 242-3636 Los Angeles [310) 328-6116 Ch cago (70E) 250-8050 Dallas (817) 488-4528 Canada (4 6) 299-5900

Circle (27) on Free Into Card

www.americanradiohistory.com

HITACHI

Six-vector color corrector and true linear matrix operating

Built-in upgrade

paths

Precision digital

file transfers

simultaneously



## DIGITAL-S FROM JVC.

For years, it existed only in your head. But now, whether you're in broadcast, post production or corporate video, Digita -S brings to life your concept of the ideal digital video recording and editing system.

Since you're a discerning professional, your dream system requires THE LLTIMATE IN PICTURE QUALITY. That's why we equipped Digital-S with 4:2:2 8 bit component processing and a very mild

3.3:1 compression that yields a 50 Mbps data rate. P.u., it utilizes a robust and reliable 11/2-inch metal particle tape. These technological achievements enable Digita-S

to reprocuce an image far superior to any analog system, and rivaling that of the highest priced digital systems

For the first time ever, INTEGRATION
IS BOTH EASY AND PRACTICAL because
of video pre-read. A key feature of our BR-C35
Editing Recorder, pre-read enables multi-format

digital edizing through your S-VHS, Betacam or UManc system with the addition of just one VTR. More impor-



tantly, it retains the quality of your original footage, generation after generation, ensuring phenomenal results.

As if that weren't enough, pre-read also allows you to perform complex layering effects and A/B roll editing with only two VTR's instead of three. And, by incorporating both analog and digital inputs and outputs, Digital-S delivers the optimum performance level in either the digital or the analog environment with virtually no degradation.

Finally, YOUR DREAM SYSTEM WOULD BE AFFORDABLE. By pricing Digital-S comparable to the lowest priced component analog systems,

JVC makes going digital a truly affordable reality.

Digital-S from JVC. Your dream system brought


to life. The Digital-S system includes: the BR-D85 Editing Recorder with pre-read and digital I/O, the BR-D80 Editing Recorder, and the BR-D50 Player.

For more information, visit our web site at www.jvc.ca or call us at 1-800-JVC-5825 and simply mention

Product Code 187 O.

PROFESSIONAL

Circle (29) on Free Info Card





#### RE COMPONENTS

- Transmission Line Rigid/HELIAX®
- Waveguide
- Filters/Combiners UHF/VHF



# TV ANTENNAS

- UHF . LPTV
- · VHF · Dual mode



- Sidemounts
- Panels
- Combined Systems



PANEL ANTENNAS FM • UHF • VHF

# You Want More Than <u>Just</u> An Antenna



USA

#### JAMPRO ANTENNAS/RF SYSTEMS, INC.

P.O. Box 292880 Sacramento, CA 95829 USA Phone (916) 383-1177 • Fax (916) 383-1182

www.jampro.com . E-Mail: jampro@ns.net

**HELIAX®** is a registered trademark of Andrew Corporation

# **GPTV** goes digital and multichannel

# **EQUIPMENT**

#### Master control room:

- · Chyron Maxine! graphics systems
- Leitch SDV processing equipment
- Philips Saturn master control switchers
- · Philips serial digital and analog routing
- · Tektronix test and signal monitors

#### Master control technical core:

- Nvision AES/EBU converters & distribution systems
- · Philips Jupiter file server
- Philips Media Pool
- Pinnacle still-store system
- Philips Venus video switching systems

#### Production control rooms:

- Abekas DVEOUS digital video effects systems
- Chyron MAX! graphics systems
- Enco Systems digital audio storage system
- Philips DD-30, 32-input digital production switchers
- Pinnacle FlashFile Turbo still-store systems
- Zaxcom ARRIA AES digital audio consoles

#### Post-production technical core:

- · Philips digital and analog distribution system
- Nvision AES/EBU converters and distribution system
- Philips DVCPRO tape decks
- Philips serial digital video routing system, AES/EBU switching system and 64-port RS-422 switching system

# **Electronic graphics:**

- Accom RTD 4224 digital disk recorders
- Chyron INFiNiT! graphics system
- Discrete Logic FLINT 4.0 graphics workstation, SGI Indigo2
- Philips DVCPRO tape deck
- Pinnacle FlashGrafix Composer still-store system
- Softimage 3-D compositing and paint system, SGI Indigo2

# Audio sweetening/edit rooms:

- · Enco Systems Pentium audio workstation
- Philips DVCPRO tape deck
- Studer Dyaxis PostTrio audio console

#### Teleport system:

- Comtech 3.8m C/Ku downlinks
- Harris transportable satellite uplink units
- Norsat Ku- and C-band LNBs
- Scientific Atlanta Ku-band digital upconverters
- Vertex 4.5m C/Ku-band downlink systems
- Vertex 6.1m Ku-band uplink systems

# Radio technical core:

- Enco Systems digital audio network file server
- Nvision digital audio routing
- Nvision AES/EBU digital distribution system, A/D-D/A converters
- Philips VENUS stereo audio switching system

# Radio production control:


- Auditronics 900-series audio console
- Enco Systems digital audio delivery system
- Orban DSE7000 digital audio workstation

#### Radio talk control/news control:

- Enco Systems digital audio delivery system
- Harris DRC-1000 audio console
- Otari DTR-8 RDATs
- Studer D-732 CD players

# Radio edit rooms:

- Electro-Voice RE-20 microphone
- Enco Systems digital audio delivery system
- Mackie 12-input audio mixer
- Panasonic RDAT



#### CBS USA

equipped two new remote units with CS2000 systems to broadcast live sports and entertainment programs.

# Lin **Productions**

provide exclusive live remote broadcast for a major league baseball team, and other independent broadcast projects.

# CCTV

uses Euphonix consoles in five studios across China for music recording and live broadcasting.

#### **Channel 7** Australia

uses eight Euphonix systems throughout their network for studio and remote, broadcasting and production.

# **Q:** Why Are **Euphonix Consoles** the Choice of More **Broadcasters Worldwide?**

# A: Because they...

# ...eliminate down time.

The Euphonix CS2000 Digital Control Audio Mixing System is the only broadcast audio console that can be completely reset in less than 1/30 of a second with the push of a button. Use it directly On-Air for multiple sets, as presets for back-to-back live or taped shows, or to instantly reset for a recurring show.

# ...require less space.

The CS2000's compact digital control surface fits into the tightest control rooms and remote trucks. A 40 fader console with full facilities is less than 5 ft. / 1.5 m. long! The audio electronics can be remotely located to keep the audio control booth cool and quiet.

# ...are prepared for the future.

Ready to meet the audio demands that HDTV will create, Euphonix HyperSurround™ provides stereo and surround panning from every channel for all surround sound formats - which can be added even after installation, "future proofing" your investment.

# ...deliver the best sound quality and highest reliability.

The CS2000 has superior sound quality with its analog signal paths, and complete reliability with the combination of analog circuitry, mature software and modular hardware.

For more information on Euphonix digital-control audio mixing systems for On-Air, Remote, Production, and Production, contact the Euphonix sales office nearest you.

Circle (38) on Free Info Card

**Broadcast On-Air and** Production mixing with the



(Palo Alto, West US) (West US & Int'l) 220 Portage Avenue Palo Alto CA 94306 Tel: (415) 855 0400 Fax (415) 855 0410

Los Angeles 11112 Ventura Blvc Studio City, CA 9: 604 Tel: (818) 766 1666 Fax (818) 766 3401

New York (East US) 2 West 45th St Suite 605 New York NY 10036 Tel: (212) 302 0696

Fax: (212) 302 0797

**Nashville** (Central US) 1102 17th Ave Suite 202 Nashville TN 37212 Tel: (615) 327 2933

London (Europe) 6 Berghem Mews, Blythe Rd London W14 OHN Tel: (171) 602 4575 Fax: (615) 327 3306



Fax: (171) 603 6775 Web site: http://www.euphonix.com



Suppliers of digital audio workstations

Toll Free: 800 407 5832 Web site: http://www.spectralinc.com



# The Fox Broadcasting Center

The Fox Broadcasting Center shows how nothing has to be sacrificed for speed with the right teamwork.

By John Aalto and Jim Schoedler

## THE BOTTOM LINE:

Broadcast engineering projects today are designed not so much to last as they are designed to change. Durability is no longer about rigidity and immutability, but about flexibility and adaptability. Next January, when Fox Broadcasting inaugurates its new broadcast operations center, it will be the most advanced facility of its type. It will achieve that distinction by dint of the thought and energy that has gone into its choice of advanced technologies. It will retain that distinction by the force of its vision. \$

ox, in its relatively brief broadcast network history, has changed the face of the industry. It became the fourth network just when everyone said the first three were on the brink of extinction. Now there are six competitive commercial networks. Whenever Rupert Murdoch announces the "next thing Fox will do," the cynics no longer wonder "if" he can do it, but rather "how" he will do it.

From our vantage point, as the broadcast engineering design and integration firm that Fox has selected to work on its new Fox Broadcast Center (FBC), the Fox approach involves a bold vision; a penchant for detail and a deep conviction that the "process" must incorporate the same ideals as the outcome.

The new Fox Broadcast Center is designed to accomplish a number



"MOSES PARTS THE RED SEA. TONIGHT AT 10."

**DIGICART/II.** THE VOICE OF MASTER CONTROL. No wonder it's used by virtually every

major television network in the world. Fact is, DigiCart®/II is the industry standard for playback of bumpers, voice-overs, stingers, and effects. Nothing else organizes, archives,



and instantly retrieves more than 10,000 sounds with digital quality and precision. It's networkable, uses both hard disks and removable media, and supports both fully linear digital audio and Dolby® compression. With programmable playlists, full GPI, and serial control, DigiCart/II is your best insurance against dead

air, missed cues, and make-goods. So test drive a DigiCart/II in your facility at our expense. Call today and we'll send you one tomorrow.





If you're a call-letter station, you can try DigiCart/II for 10 days with no obligation. If you decide to buy it, we'll arrange your purchase through one of our authorized dealers. Call (818) 991-0360 or fax (818) 991-1360 today.

# The Fox Broadcasting Center

of objectives: to consolidate various Fox operations from around Los Angeles onto the campus of the historic Twentieth Century Fox Studios; to provide facilities for new Fox operations; and to establish a community of enterprises that will enliven and stimulate the fundamental creative energies on which these enterprises depend.

#### A Fibre Channel core

The FBC will be the first large-scale implementation of Fibre Channel, the high-speed, high-performance interconnect standard backed by an increasing number of manufacturers. The design calls for a distributed architecture of Tektronix PDR-200 digital servers for on-line recording and playback supported by Ampex DST recorders to meet nearline requirements operating over Fibre Channel.

Video, audio, control and communications signals are all encoded into a single data structure with unique frame headers. Each device connected to the system has a Fibre Channel encoder/decoder that can send or receive data. When a particular buffer detects a frame header addressed to it, it then reads the data in the following packet and performs the actions called for. As a result, a great many devices, even ones requiring differing protocols, can be interfaced to the same physical medium whether it's fiber or copper.

Although Fibre Channel is hardware intensive, it greatly simplifies cabling and connector requirements. The use of a consistent encoding technique makes the bandwidth of the medium the only overall limiting factor for the bandwidth of the I/O. These characteristics make Fibre Channel highly adaptable to new technologies.

The FBC will initially use 16 to 20 Grass Valley M2100 digital master control switchers. On-air playout from the facility will be under the control of Louth automation using new software modules and techniques.

# Logistics management

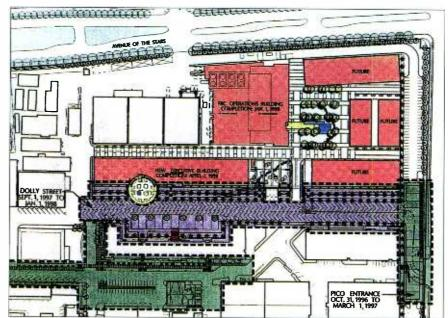
One of the keys to success in large

fast-track projects is getting the long lead time items ordered early and making sure the sufficient quantities of the commodity-type items are on hand when construction begins. With many manufacturers adopting just-in-time manufacturing strategies, ahead-of-time ordering practices are necessary.

One of the first procedures used here is a quantity estimate for the commodity products like jacks, connectors, DAs, DA frames and so on. About the time we have the functional design work done, we start estimating how many of those items will actually be used. Throughout the project, we monitor the inventory and re-order as necessary. These items fall largely into the

facility in Glendale, CA. Pre-building is a major opportunity for advancing the schedule. Sometimes, entire systems can be pre-built, tested, disassembled and shipped to the site. In other instances, key equipment or components may not arrive until late in the cycle so only some aspects of the systems, such as racks, jackfields, DAs and frames are built up, tested and shipped to the site for installation.

Cabling at the site begins as soon as it is clean and safe enough to lay cable without worrying about it being damaged by continuing construction work. Next, the pre-built systems are put into place and other installation begins as equipment arrives.



A map of the 20th Century Fox lot showing the location of the FBC, as well as the other buildings that are part of the overall renovation.

"for want of a nail..." category.

At the point that the bill of materials is approved, we start managing the procurement process. In this case, Fox does the purchasing, so we work with them and maintain an up-to-date spreadsheet on items that have been ordered, delivery schedules and progress of the project.

# Pre-building and site management

Another key technique employed for the Fox project is pre-building. Because the site is a new building, access to the site for installation of subsystems is not always possible due to ongoing construction. Early on, we identify those systems that we can pre-build — layout, assemble, wire and test — at our

Overseeing the pre-build phase is an installation supervisor and an assistant project manager. As the action moves to the site, a site engineer operates as the representative of engineering and project management, interpreting drawings and operating as the interface to the client, our own installation teams and other project teams.

# Testing and cut-over

Testing the installed systems is also an important part of the job. In the FBC case, testing and subcontracting some of the "copper testing" is being handled by another firm. "Copper testing" assures that all the cables have continuity and are terminated correctly.

# In the professional MiniDisc market, there are the haves. And the have-mores.

Next Track Select during playback Single Play

Cue Tally Point: up to 255 cue points stored on disc Vari Speed: + or - 12.5%

A MODE: Front-panel switching of auto pause/ auto cue

Nondestructive RAM editing

> BSL Motor for high reliability

Rehearsal

IBM® keyboard plug-in port



4X speed audio and title duplication

Mono REC/PLAY

Multi Access Memory: up to 10 "Instant Start" tracks

UNDO: One level of undo

Allow us to state the obvious. The new MDS-B5 Digital Pro MiniDisc Recorder/Player has more high-end features than any other MiniDisc cart available today. And they all come standard, not as costly options. The MDS-B5 is the smart choice for radio, television, theater, and other applications requiring professional sound quality.

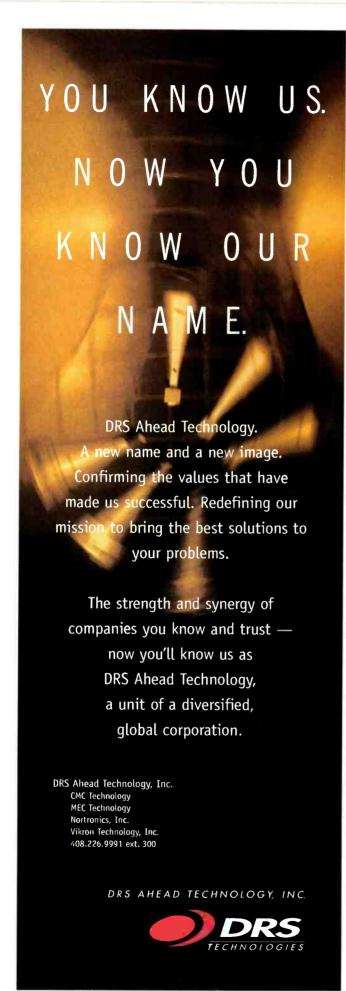
Its flexibility and easy operation make it ideal for sound effects, commercial messages and station promos. And high speed disc cloning is perfect for program distribution or safety back-ups.

To learn more, call 1-800-635-SONY, ext. MDS. And remember, the MDS-B5 doesn't just have what you need. It has more.

THE MDS-B5 DIGITAL PRO MINIDISC RECORDER/PLAYER



SONY



# The Fox Broadcasting Center

Commissioning is another part of the testing process that demonstrates to the client that the system is functioning properly and performing as designed. This is often a shared responsibility with the equipment manufacturer. As the system integrator, we develop a test plan. The plan spells out what is to be tested, how it will be tested, what equipment will be used to perform the tests, what the anticipated results will be and who will participate in the testing.

Once testing is successfully concluded, the client (typically) runs a month-long training and rehearsal period. During this period, Fox will shadow the operations of its existing on-air facilities from the new FBC facility. If all goes well, the actual on-air operations will be cut-over to the new facility in stages. It is anticipated that the first cut-over will be network operations for Prime Time, then children's programming followed by post-production, Sports Net and finally, NFL Sports.

# The project scope

By late January 1998, every aspect of the new FBC will be built, tested, tried and operating. The original project was to design some 80 unique technical spaces in an eight-month period and, in an overlapping eight-month period, implement those designs. The FBC will require some 55,000 unique cables. As a point of comparison, a typical TV station might only require 10,000 to 15,000 unique cables.

Despite the fast track and the short time frame, when completed, the Fox Broadcast Center may well be the crowning achievement in a seven-year project to restore the historic Twentieth Century Fox Studios complex in Los Angeles.

The project has already won recognition and praise from local civic and architectural communities. The pre-existing sound stages and other buildings have had their famous stucco facades restored. The new buildings reflect that heritage in varying degrees through the use of stucco, glass and polished steel to echo the modern deco style of the famous Twentieth Century Fox logo. The FBC, with its predominantly glass and polished steel facade and advanced technology contents, demonstrates how technology, art and business can fashion a new era from the past, present and future.


John Aalto is vice president and Jim Schoedler is project director with National TeleConsultants, Glendale, CA.

# THE DESIGN TEAM

Architect: HLW International, Michael J. White Systems Integrator: National TeleConsultants; John Aalto, vice president and Jim Schoedler, project director Key Fox personnel: Andy Setos, senior vice president, broadcast operations; Hal Reynolds, coordinating consultant

# UNCOMPROMISING. UNCOMPRESSED. UNTOUCHABLE.

ADC DV6000™. THE MOST WIDELY USED UNCOMPRESSED DIGITAL VIDEO TRANSPORT SYSTEM IN THE WORLD.



Live broadcast events. CATV supertrunking. Post production. Distance learning. High quality backbone transport. Cable headend consolidation. Just some of the ways the DV6000 video transport system delivers multiple channels of high resolution, 2.4 Gb/s video over fiber. Using an uncompressed digital format, the DV6000 moves more channels, with higher quality, over longer distances than any other transport system.

The DV6000 is a highly versatile fiber optic transport system offering:

- Transport of QAM, MMDS, HITS™ and other digital video services
- Compatibility with all video standards (NTSC, PAL, SECAM, MPEG, JPEG, CCIR-601, etc.)
- Centralized scrambling, VBI insertion and subscriber control
- Dense WDM, embedded switching and single channel options


So why compromise the quality of your digital broadband transport by using anything other than the best. To find out more, call us at 800 366-3891 for a free paper on SONET vs. DV technology.



DV6000 is a trademark of ADC. HITS is a trademark of TCI.



www.americanradiohistory.com



# To help you go digital we've racked our brains.

The advent of digital television calls for new interface solutions. If you're going digital, this is the modular system you need to make the transition as painless as possible.

Kudos IQ provides a flexible, controllable, I 0-bit digital system, ideally suited to automated environments.

It offers all the performance of dedicated units, but in ultra-compact rack-mountable form.

For more information about Kudos IQ and our ever-expanding range

of modular functions, please contact us at: USA Tel: +1 408 734 1688

**UK** Tel: +44 (0)181 607 9455 Fax: +44 (0)181 607 9466 E-Mail: Info@Snell.co.UK

France Tel: #33 J. 45 28 10 00 Germany Tel: +49 61] 99 0840

India Tel: +91 11 6481740 Italy Tel: +39 6 66 38 594 Japan Tel: +81 3 3446 3996

Russia Tel: +7 095 1926992









# Digital archives: Speer Communications

# Building the world's largest digital vault.


# By Al Evans

### THE BOTTOM LINE:

As stations face millions in costs to install digital transmission equipment, re-examining how studio operations are handled may be especially timely. Although the current model calls for every TV station to have huge video servers on site, there is an alternative. And, while off-site storage of a station's resources may raise many questions, it also offers as many advantages, not the least of which may be cost savings. \$



rom the perspective of a station owner, general manager or director of engineering, the 155,000-square-foot Speer WorldWide digital transmission and vaulting facility in Nashville appears to function just like the ideal digital library management system they might install in their own facility sometime in the near future, only much bigger. Operationally, Speer has designed an integrated network of digital and analog transmission systems that deliver content playback to any station just as reliably as if the station had its own equally complex system. The real differences are that the advanced systems required for digital near-line and on-line storage, retrieval, manipulation and transmission are already installed and operating at Speer. The cost of the hardware and software development is on Speer's books instead of the station's, and the top-notch broadcast, digital and software engineering people needed are on someone elses' payroll instead of the station's. And, the



# Why Comark should be your digital partner.

Only Comark has a complete family of products and services ready for the digital age. UHF and VHF. Tube and Solid State. High and Low power. Analog and Digital.



The IOX DUAL USE system, pioneered by Comark, broadcasts analog today and digital tomorrow.

It's happened—DigitalTV is here. To make a painless transition, you need more than a new transmitter—you need a strong systems partner.

Count on Comark. As the dominant UHF transmitter supplier and founding member of the DTV

research team, we're the only

company that can meet your requirements for the digital age. Whatever your needs, UHF or VHF, our systems are designed for ease of use. low cost maintenance and no-hassle installation.



Unparalleled quality and service.



The new Optimum fine of VHF transmitters are the first VHF systems designed for all digital standards.

Comark offers comprehensive installation, support and maintenance services—around the clock, and around the

world. Based on an independent survey, Comark is consistently rated by broadcasters as having the best after sales support in the industry.

# Shouldn't Comark be your digital partner?

Our vision is being shared. NBC, Paxson and several major groups have recently selected Comark to

provide digital systems and engineering services to all of their owned-and-operated stations.



Want the answer? Get our free guide.

call us today at **(800) 688-3669** and see the innovative ways Comark can get you up to digital speed. Or you can request it via e-mail from erainey@comarkcom.com.



500 Horizon Drive • Suite 503 • Chalfont, PA 18914 TEL: (215) 822-0777 • FAX: (215) 822-9129 www.comarkcom.com





Stay tuned for our third in a series of DTV updates, a new suite of DTV Transitional Services.

# Digital archives: Speer Communications

physical facility is, in fact, in Nashville and not down the hall.

It's this last point, the location of the facility (hundreds, maybe thousands, of miles from the local broadcaster's facility) that causes some broadcasters to flinch. But hold on. Digital technology, like any good innovation, of-

ble, one can be stored in Nashville while the other is stored locally, greatly reducing the risk of catastrophe. The exact duplicate of each day's broadcast can be digitally fed to a station in real-time or as a compressed transmission, as close to air time as the local station wants.

The materials sent to the station fit perfectly with the schedule because the station prepares the schedule as normal with the Nashville center acting as a terminal to its own individual fingerprint-specific network access key make certain only individuals authorized by the station can access the files through the network.

## A huge bit bucket


From the standpoint of archive storage, the local broadcaster gains a number of advantages. First, all the inventory is stored digitally for near-line access on StorageTek Powder Horn media vaults. The facility currently operates two such vaults, each with the capacity to store more than 50,000 hours of Motion-JPEG files at 8:1 compression. Alternate compression levels can be used at the client's discretion.

Digital technology, like any good innovation, offers at least as many solutions as it presents problems.

Anything housed in the vaults is automatically backed-up. The current nearline facility will ultimately house eight vaults, providing more than 200,000 hours of storage. The Powder Horn media vaults record data on 50GB tapes and can play video real-time at compression levels of 4:1 or higher.

The facility is wired for serial digital distribution at data rates sufficient to support component digital video at a CCIR-601-quality level. A Philips wideband serial digital Venus router interconnects all the video and audio devices in the facility. An on-line database keeps track of the current location and characteristics of all stored elements. If a schedule calls for a specific story or commercial, the system determines whether it is already stored on-line or whether a duplicate will have to be made from the distribution master stored in near-line.

The near-line digital vaults are connected through the router to on-line Philips Media Pool video servers and a DEC Alphastudio, which handles the commercial insertions. We are currently operating an eight-channel Media Pool and a seven-channel Me-



In the Speer facility, a seven-channel and an eight-channel Media Pool store content required for real-time playback.

fers at least as many solutions as it presents problems. Properly implemented, a digital approach like that used here should actually be more secure and less failure-prone than a locally housed archive. Let's see why.

An advantage of digital is that it's possible to make an exact duplicate of a stored program every time. In fact, as long as the process goes from one digital storage device to another, and stays in the digital domain, every copy ought to be indistinguishable from the original.

Because exact duplicates are possi-


traffic system. All of the house IDs and contract information remain intact and controlled by the station.

Tactically, a station will transfer as much of the long- and short-term inventory as practical to the central storage facility in Nashville. Here it is digitized and stored at a level of security unavailable at the local level. All files are automatically backed up. Extensive automatic fire-protection systems and electronic security measures physically protect the archives. Sophisticated software firewalls and a

dd oo honte Per hoone

# "the TIME MACHINE"

# Create Commercial Time



The Time Machine is a new, technological break through product, which reduces program time, to create commercial insertion time. it is a self contained, small 3U rack mountable unit which requires no data compression.

The Time Machine is capable of changing time without changing the pitch (frequency) of the video or audio programming. The Time Machine consists of a main frame which houses the memory and all of the electronics necessary for control of the video and audio-Time Machine storage. A maximum of

30 seconds of video and two channels of time reduction audio is available.

# "the TIME MACHINE" features include:

- Edit down long programs
- Emergency news break with no program loss
- Adjustable time reduction
- No data compression
- Fully digital
- Solid State

Circle (41) on Free Info Card



The Digital Video People

Prime Image, inc., 19943 Via Escuela, Saratoga, California 95070 (408) 867-6519, Fax:(408) 926-7294, Service: (408) 926-5177

# Digital archives: Speer Communications

dia Pool. The content required for realtime playback is stored on the Media Pools. Content for transmission is played back from the multichannel Media Pools via a dedicated Philips BTS digital Saturn master control switcher controlled by Philips Alamar automation. The facility has three fully equipped master control positions with provisions for adding several more.

# Transmission and redundancy

Two OC-192 fiber gateways provide almost instant access to content. The lower-bandwidth applications can be met through a variety of terrestrial or satellite links. Currently, the Speer facility operates four C-band and two Ku-band uplinks, as well as several TVROs. The site is designed to ultimately accommodate up to 18 uplink antennas. A 474-foot tower supports

39 microwave links.

The facility is already capable of switching between 4:3 and 16:9 aspect ratios. The system is prepared to dis-


Speer has designed an integrated network of digital and analog transmission systems that deliver content playback to any station just as reliably as if the station had its own equally complex system.

tribute in any of the compression formats, such as MPEG, JPEG, fractal and any future compression format. As designed, the facility will be able to distribute up to 20 network feeds simultaneously over the air, via satellite or by fiber. Speer Communications is already building a sister facility to the Nashville facility, in Las Vegas and another such installation is on the drawing boards for Europe. Ultimately, each facility will be joined by a global digital satellite network.

Custom network monitoring software constantly monitors data traffic at local and remote sites, and will automatically initiate the switch to a backup system the moment it detects any trouble. If a station has a local server, it can designate either the local server or the one in Nashville as the primary or backup.

The Speer teleport has access to the entire U.S. domestic and European satellites' arcs. The transmitters operate with one-for-one protection for transmission and one-for-five protection for maintenance. The entire uplink facility is on a UPS, backed up by generators that can meet the power requirements of the facility for up three days without refueling.





We heard you.

**公TDK** PRO

# PRECISION

TOK PROPERSIONAL P

TDK Professional Series Recording Media were not created in a vacuum. They're the products of years of collaboration with engineers and studio professionals.

Experts who take nothing for granted and leave less to chance. This is the

audio, video, optical and digital media line you asked for.

The most innovative technology.

The finest quality.

The highest reliability.

Enough said.

www.tdkonline.com
Circle (42) on Free Info Card

For more information on our complete line of professional recording products, please call 1-800-TDK-TAPE or check out our Web site on the internet.

# Digital archives: Speer Communications

# Operating options

The facility also runs the complete master control operations for WNAB TV, Nashville, a WB affiliate, and MOR Music Television, a 24-hour satellite programming and Internet transactional service being delivered to about 12 million homes in North and South America. Both are Speer Communications companies. The Media Pool meets the complete playback requirements for these two program streams.

Although both of these organizations rely totally on the system for on-air operations, most remote clients will, initially, continue to rely on their own master control facilities for actual on-air operation. Most stations will use their own local server to buffer the schedule by daypart.

Stations will transfer their archives to the storage system where they will be digitized and stored near-line. Speer's computers will become terminals to the station's traffic system and are compatible with any of the traffic and billing systems commonly in use. As the day's schedule is built, the software will determine the location of the requisitioned media and transfer it as appropriate between near-line and online storage.

Once all the appropriate elements are stored on-line, it's ready to be transmitted to the client. How and when it's transmitted is determined largely by the station based on its own technical resources. Transmission can be in digital or analog formats.

Content can be sent to the station in real-time or faster than real-time depending on the type of compression used. Once MPEG-2 compression becomes more popular and stations have MPEG servers, a full-day's content, or even several day's content, could be sent in a matter of a few hours. Compressed transmission would allow a station to take advantage of the overnight period when satellite rates are lowest. And, of course, as long as the station is operating its own server, only

new elements need be transmitted.

On the other hand, if a station does not have a server, and needs to play back its schedule in serial form for significant blocks of time, the system can stream back those dayparts ready to air, complete with local commercials and network breaks. The station only needs to handle its local news and network rejoins.

# Asset management

The Speer facility is fully integrated with the Philips Venus routing system with the co-located resources of Speer Professional Video Services International (SPVSI). The Media Pool multichannel video servers make any archive potentially available in real-time to any of the production and postproduction resources of SPVSI. Discreet Logic's Flint, running on a Silicon Graphics Indigo2 system, provides users with a powerful range of tools for buffing and updating the look of archives and incorporating them with new elements using the powerful compositing software.

In reality, stations and even large content owners like studios and syndicated program distributors, are not likely to begin by converting all of their existing archives to digital storage.

Post-production resources include CMX Aegis editing, as well as Avid off-line editing and the Zaxcom DMX-1000 digital audio mixer. Production control rooms include Abekas A-83, 32-input digital switchers and A-57 digital effects with Super Warp and the Video Combiner, Chyron MAX graphics and a Pinnacle Flashfile still-store. Audio production is supported by a Wheatstone TV-600 audio production console. The production control rooms

command any of the four studios, which are equipped with the latest lighting equipment and Philips BTS LDK-10P CCD cameras mounted on TSM robotic bases.

# An open systems approach

In reality, stations and even large content owners like studios and syndicated program distributors, are not likely to begin by converting all of their existing archives to digital storage. Indeed, most content will move to digital as it's called for by current program needs. Over time, however, more and more of these resources will be converted to digital, and in a sort of natural selection, the most valuable and most frequently used assets will be converted first.

Once digital TV broadcasting is fully implemented, however, new content will be digital from the beginning, so digital archives will build quickly. This means broadcasters must begin dealing with the issues of how they will store and manage these future assets, as well. Speer has adopted an open architecture approach so that clients are free to choose whatever hardware they want and update it as warranted without worrying about incurring unexpected archive storage or retrieval costs due to obsolete or proprietary technology.

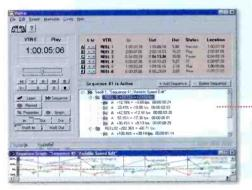
At a time when broadcasters are faced with potentially huge investments in digital transmission equipment, it seems a natural evolution to seek some way to use the same technology to restructure the business and strike a new posture. The traditional notion that each and every station needs to have a self-contained storage system that seals all activities in a closed environment needs to be re-examined. Success for broadcasters in the age of DTV will depend on what new content, new viewer services and expanded news operations they can handle, not on what they spend for vast new digital archive and playback infrastructures, which viewers will never see and never care about.

Al Evans is executive vice president, chief operating officer and chief technology officer of Speer WorldWide Inc.

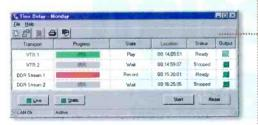
# VIP Suite™ **Applications**



Nonlinear/Linear Video Editing



Variable Speed Control



**Network Delay** 



Clip Logging





Videomedia's new dual-channel digital disk recorder

The 2Xstream<sup>™</sup> is designed by a company with over 20 years experience developing reliable and compatible innovations for the video industry. 2Xstream and VIP Suite™ provide a powerful path to a new generation of digital video production.

DDR CAPABILITIES:	ALLOW YOU TO:
Simultaneous Play/Record	Simultaneously Digitize While Editing
Dual-Stream Record	Digitize Two Reels Simultaneously
Dual-Stream Playback	A/B Roll Transitions & Effects with DVEs
Network Ready	Ethernet, Fibre Channel, ATM
Operates using MetaClips™	Perform Nonlinear Playlists and Mastering
Lossless JPEG Record/Play	Lossless 1.7:1 to 2.5:1 or Lossy 2.5:1 to 20:1
Internal RAID Array	Get Highest Data Rates from multiple 9GB Drives


**ITVS Montreux** BOOTH B411











# The how-to i facility d and upgra

The clock is ticking and the countdown is on to make sure your facilities can handle your operating needs now and in the future.

By Kenric B. Stone

#### THE BOTTOM LINE:

Now is the time to evaluate the impact of upcoming changes in technology on your facilities. Many stations will require some modification or upgrade to electrical. mechanical or auxiliary support systems. Advance planning will help head off a crisis or support-system failure, and will save significant dollars in the long run. If your facility is more than 30 years old, your support systems may be beyond their useful life. DTV brings a new thought process to planning a facility; the picture is larger with different ratios and the studios and control rooms will also need to be larger. The industry is undergoing significant change, and chances are your facilities will need to change as well. \$

or the first time since the advent of color broadcasting nearly 40 years ago, TV stations must evaluate how well their facilities will be able to support a major change in technology - in this case, the transition to digital technology. Whether your station will require renovation, expansion or the construction of a new facility, the planning issues will be similar. Following are the key planning steps for a successful project.

Photo: A leading network incorporates advanced technology imagery into the design of its broadcast facility. (Munhwa Broadcasting Corporation, Seoul, South Korea.)

# System Two

# A New Standard For Audio Testing



Leading edge performance has been a defining feature of Audio Precision products since the inception of our company in 1984. Thousands of our System One audio analyzers are in use worldwide, selected by design engineers for high performance and by test engineers for our comprehensive programmable analog and digital audio measurement capabilities.

Now our System Two true Dual Domainaudio analyzer joins the System One, setting a new standard for performance and flexibility in audic frequency test & measurement.

System Two is a true Dual Domain analyzer. Other test instruments may have both analog and digital inputs and outputs ... but they're not true Dual Domain! They rely on performance-limiting converters to pass analog signals back and forth to a DSP core of digital-only hardware. Passing signals through a/d or d/a converters for every measurement robs the test instrument of performance. System Two includes

separate, independent hardware for direct audio measurements in both domains, plus additional and extensive interface measurement capability including litter measurements, eye patterns and all other parameters described in AES3, the serial audio interface standard.

The new standard of System Two is represented by performence specifications such as guaranteed analog generator and analyzer residual THD+N of -108 cB, guaranteed analog signal flatness of  $\pm 0.01$  dB for the generator and analyzer; and 24 bit digital signal generation with 48 bit FFT dynamic range.

From aircraft to automobiles, satellites to cell phones, headsets to hearing aids, System Two represents a new standard for audio frequency test & measurement applications. Compare for yourself our worldwide force of representatives will be pleased to provide comprehensive specifications and a true Dual Domain on-site demonstration.



Audio Precision PO Box 2209 Beaverton, Oregon 97075-3070 Tel: (503) 627-0832 FAX: (503) 641-8906 US Toll Free: 1-803-231-7350

INTERNATIONAL DISTRIBUTORS: Australia: IRT Electronics Pty, Ltd.. Tel: z 439 3744; Austria: ELSINCO Gmbh, Tel: (1) 815-64 00 Selgium: Trans European Music NV. Tel: 2 466 5010 Brazil: INTERWAVE LTOA.
Tel: (21) 325-5351; Bulgaria: ELSINCO Rep. Office Splia. Tel: (2) 958 12 45: Canada: GERRAUDIO Distribution, Tel: (416) 696-2779; CPlaa: 4-org Kong: A C E (Intil) Co. Ltd., Tel: 2424-0387; Croatia: ELSINCO Rep. Office Splia: Tel: 16 20 40 66 89 Denmark: npt 16 65 71 511; Finandi: Genelee CV, Tel: 77 813 311; France: ETS Mesureur. Tel: (1) 45 85 64 41: Germany:
RTW GmbH & Co. KG. Tel: 221 70913-0. Greece: KEM Electronics Ltd., Tel: 1 57 485143; Hungary: ELSINCO Budapest KFT. Tel: 1 269 18 50 India: Electro Dynamics. Tel: 512 364713; Israel: Dan-El Technologies, Ltd., Tel: 27670; Indiy: Audio Links s.n.c., Tel: 521 648723; argan; TOVO Corpicatabin, Tel: 3 (568) 68910; Kozera: 1889 International Co... Lt. Tel: 2 546: 1457. Bel (Kum) Glicio); Tel: 546 537-5478; Malaysia: Tels Measurament & Engineering Scin. (Selangor), Tel: 3 734 1017; Tels Measurament & Engineering Scin. (Selangor), Tel: 3734 1017; Tels Measurament & Engineering Scin. (Selangor), Tel: 374050; Polandi: ELSINCO Bolske sp. z. o... Tel: (2) 369 679; Portugal: Action Electrocoustical DA. Tel: 1 9140887 939882; Singapore: TME Systems Pie Ltd., Tel: 747-7315, Singar: Telso Electronics. S. A. Ell: 1 531-710; Sweden: Tali & Ton Studioteknik AB. Tel: 31 52 51 09. Switzerland: ELSINCO Soversko, S. J. Tel: (27) 784 165; South Africa: SOUNDFUSION NFG., Tel: 1 477-1315, Spenia: Reloc Electronics. S. A. Ell: 1 531-710; Sweden: Tali R Tel: 1 1000 142615.

# The how-to in facility design and upgrade

# Define operating requirements and review operating philosophy

The first step is to define your station's operational requirements and the operating revenues that will be required to support the capital investment.

Operating philosophies are unique to individual stations. You and your architect/planning team need to discuss your station's operating philosophy and longrange goals with respect to changes in technology and equipment.

This first step in the planning process allows you to assess the relationship between operating philosophy and facility requirements, separating the wants from the needs and establishing priorities.

# Set a budget and timetable

Budget is one of the most important criteria in defining the scope of the project. If the budget is understood by



Site planning is an important part of the overall facility design, especially when new facilities are added to an existing site. (WSB-TV Channel 2, Cox Broadcasting, Atlanta.)

everyone from the outset of the planning effort, decisions can be made and direction set in balance with the budget. The planning team needs to know your scheduling requirements from the beginning

because this will affect the range of alternatives that can be considered. A new facility on a grass-roots site often requires approval through a lengthy community planning process that may also affect the project schedule.

# When does experience count?..



In television technology, as in life, experience counts. And IMMAD has demonstrated over 20 years of excellence as a systems integrator for the broadcast industry.

We have significant experience in implementing analog and digital television, production, post-production. transmission/distribution facilities and communications systems.

Put this experience to work for you today.

**ALWAYS** 

Head Office: 3235 14th Avenue Markham, ON Canada L3R 0H3 Tel: (905) 470-2545 Fax: (905) 470-2559 From the US: 1-888-69-IMMAD

www.immad.com

Circle (54) on Free Info Card

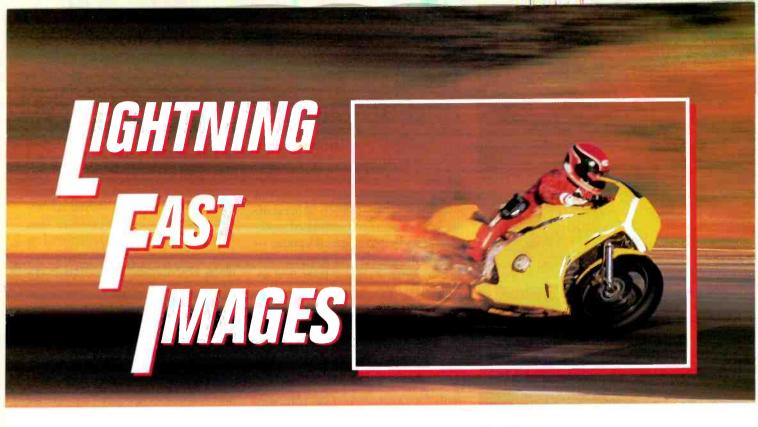
# Define technical equipment and systems requirements

An analysis of technical equipment and systems needs to be conducted concurrently with the preparation of an architectural program. Because technical equipment and systems form the core of the operations, their requirements establish the basis for the overall building plan. An overall master plan for technical equipment and systems must be developed that reflects your strategy. It should address the impact of second-channel digital, as well as the requirements of your planned technology infrastructure.

Once you have established a technology master plan, then equipment and systems that can be reused (at least temporarily) can be identified. The plan can then identify new equipment requirements.

# Develop a facility requirements program

A broadcast facility is one of the most complex facilities to plan and design. There is no single facility layout or plan that will work equally well for every station. The best plan is one developed



# **Pinnacle Systems Introduces**



# **Image Storage for News and Sports**

# LIGHTNING FAST

The Lightning Video Image Storage System recalls and plays images in less than 1/2 second. And you can add our ShotBox for your most demanding on-air applications.

# **BUILT-IN 3D DVE**

Our unique built-in DVE lets you instantly size and rotate an image, add borders, a drop shadow, and 3D perspective.

# **OPEN NETWORKING**

© 1997 Pinnacle Systems

Lightning lets you browse and move images on all your network drives. You can even convert images to and from TGA, TIFF, BMP and JPEG formats in order to import and export images to and from graphic design and paint programs.

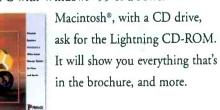
Call 1-800-4PINNACLE ext. 56 for a Brochure or CD-ROM.

#### INCREDIBLY EASY IMAGE MANAGEMENT

Use our picture-based database to view over 100 thumbnail images at a time, or search by number, date, title, user, subject, and other fields. And you can drag-and-drop any image directly from the picture database into preview or on air.


# SEE FOR YOURSELF

Call Pinnacle Systems today for a Lightning brochure. Better yet, if you have a PC with Windows® 95 or a Power



Pinnacle Systems, Inc. • 280 N. Bemardo Avenue • Mountain View, CA 94043 Phone: 415-526-1600 • Fax: 415-526-1601 • Fax Back: 415-237-1973 • BBS: 408-933-8630 • Web Site: http://www.pinnaclesys.com Europe: 44-1895-442003 • Latin America & Caribbean: 954-349-6745 • Asia Pacific: 65-3243207 • N. E. Asia: 81-3-3221-9710

TMLightning is a trademark of Pinnacle Systems, Inc. ®Windows is a registered trademark of Microsoft Corporation, and Macintosh is a registered trademark of Microsoft Corporation, and Macintosh is a registered trademark of Microsoft Corporation, and Macintosh is a registered trademark of Microsoft Corporation, and Macintosh is a registered trademark of Microsoft Corporation, and Macintosh is a registered trademark of Microsoft Corporation, and Macintosh is a registered trademark of Microsoft Corporation, and Macintosh is a registered trademark of Microsoft Corporation, and Macintosh is a registered trademark of Microsoft Corporation, and Macintosh is a registered trademark of Microsoft Corporation, and Macintosh is a registered trademark of Microsoft Corporation, and Macintosh is a registered trademark of Microsoft Corporation, and Macintosh is a registered trademark of Microsoft Corporation, and Macintosh is a registered trademark of Microsoft Corporation, and Macintosh is a registered trademark of Microsoft Corporation, and Microsoft Corporation (Microsoft Corporation).



# After you buy this year's hottest new equipment, you're going to need to connect it.

And after you've made the investment to be the best of the best, you're going to insist on quality cabling.

At Clark, quality is our number one concern, along with stocking the products you need. All standard cables and accessories are on hand, including a wide range of Composite Cables to eliminate multiple cable runs. And we specialize in digital products - like audio and video digital cabling, complete digital assemblies and digital patchbay systems.

And when you need more than the standard product, the Clark Custom Cable Shop is ready to provide custom cable assemblies that meet your exacting standards and your exact needs.

When it comes to cable, we get you connected. Call us at 1-800-CABLE-IT. See Us At NAB'97 Booth #7871.



**Quality products for quality customers** 

(800) 222-5348 · Fax: (847) 949-9595 email: sales@clarkwc.com

www.clarkwc.com Circle (43) on Action Card

# The how-to in facility design and upgrade

in response to your station's specific needs. This process begins with a facility requirements program, which documents your current staffing levels and building areas and projects future staffing requirements and associated workstation and office space allocations — usually at move-in and five years following move-in. It also takes into account near-term and long-term requirements for technical operations, production and other support spaces.

# Adjacency planning

Identifying required space and necessary equipment is just part of the formula for a successful facility plan; success comes with getting it all in the right place. This is where understanding your station's operating objectives comes in. It's beneficial to have an architect/planner who understands the broadcast business and the impact that coming technologies will have on all aspects of your operation.

Adjacency requirements need to be defined for each of the three main components of the facility — technical, production and administrative. Next, a layout needs to be prepared that accommodates these requirements, as well as adjacency requirements for the individual functional areas within each of these main components. Good adjacency planning results in optimum operating efficiencies, ease in expansion and in many cases, smaller and less costly facilities.

The probable life span of a new facility or a major renovation is about 30 years. Planning must provide the flexibility to accommodate future technical requirements, as well as internal growth.

# Don't underestimate buildingsupport systems requirements

The transition to digital technology brings equipment that is compact, lighter, uses less power and produces less heat than ever before; however, the reality is that more and more technical equipment is needed to provide the capabilities required to respond to increasingly complex presentation formats. These high-density installations

require building systems that deliver enhanced power and cooling.

Many stations are operating in facilities that are at least 30 years old. At that age, electrical and HVAC systems are at or beyond their useful life. Those that have been upgraded or replaced were probably not planned to accommodate today's demands. In planning renovations, expansions or new construction, many factors need to be considered related to electrical, communications, auxiliary, HVAC and fire protection systems

Electrical: If your service entrance and distribution systems are more than 10 years old, plan on major upgrades. Remember, that one of the least-expensive aspects of an electrical system is capacity. In designing main switch gear and distribution systems, provide excess capacity over your present or calculated move-in load. Make sure provisions are made to easily expand the main switch gear. This includes physical space, the means to bring the gear in, and the ability to get it in operation with minimum downtime or service interruption.

New equipment using switching-power supply technology can create excessive currents through the building feeder neutrals that can be dangerous to the building electrical infrastructure. In order to safely and effectively operate this equipment, a new breed of electrical service system (panel boards, transformers, switch gear, etc.) must be designed and installed. Special isolation transformers in the technical core can have a significant impact on structural and space requirements. This can be particularly challenging in existing facilities that are being renovated or expanded. Your architect/engineer will need to assess the capability of your facility to accept this equipment.

Make sure that critical systems are redundant, but design for redundancy in all systems wherever possible. Many times, this can be accomplished without adding much cost. Have your architect/ engineer run the numbers and you will be surprised at how inexpensive redundancy is, especially in new facilities. Carefully evaluate requirements for standby power and uninterruptible power supply (UPS) systems.

In technical areas, correctly designed

# WOULDN'T IT BE GREAT IF TASCAM MADE A PORTABLE DAT RECORDER WITH THE SAME DURABILITY AND SOUND QUALITY AS THEIR STUDIO DECKS?

# It's here. The TASCAM DA-P1. The ideal portable DAT for field recording in broadcast applications.

You need a durable and high-quality DAT recorder for your team to take into the field. You'll get higher quality digital audio, plus be able to dump it to a digital audio workstation for quick and easy editing. That's why TASCAM makes the DA-P1. It has the features demanded by broadcast professionals. Things like XLR-type MIC/LiNE inputs with phantom power so you can use a wide range of microphones and input devices. A 20dB pad, and a versatile, easy-to-read display. But field reporters and production personnel will love the DA-P1's extended life 2-hour battery that recharges

in just 1½ hours.

If you can get the DA-P1

back from your field personnel, you'll
find it performs outstanding in the studio, too.

With a built-in S/PDIF direct digital I/O, it integrates with DAWs, and other digital gear. Also, it supports multiple sample rates (48, 44.1 and 32 kHz) and utilizes next-

generation A/D and D/A converters delivering studio-DAT quality sound.

Standard accessories include a shoulder belt, AC adapter and battery — carrying case optional.

So if you're torn between a new recorder for the field, or a DAT for the "B" suite, think no more. Pick up a DA-P1. You get the best of both worlds. In fact, once you

get your hands on a DA-P1, you may want to buy two. So get to your dealer today and order your new portable DAT from TASCAM.

TASCAM<sub>®</sub>

\_\_\_\_\_

Circle (55) on Free Info Card

MSRP \$1,899. For complete specs and information via inscentification via

# SURPRISE!

# The how-to in facility design and upgrade

grounding and bonding systems are essential to reliable operations, especially in locations prone to electrical storms.

Communications: Communications is the backbone of the station. This includes satellite, microwave, fiber, cable and telecommunications systems. Most existing operations are overrun with wiring and cable. Develop a cable management plan. In renovation and expansion projects, plans need to be developed to allow interfacing between new and old systems. Never underestimate the requirement for cable travs and management systems. Plan for space to install new cabling while keeping the old cabling in place.

Auxiliary: Auxiliary systems include

video distribution, fire alarm, security systems, technical clock systems, broadcast panels, intercom and IFB. At a minimum, put in conduit to accommodate future installations. Adding these systems later, without conduit in place, can be a costly and challenging under-

HVAC: Like electrical, if your HVAC systems are at least 10 years old, anticipate major work. If they are directexpansion type, they probably already require a lot of service and are at the end of their useful life. If they are chilledwater-based, you are in better shape, unless they are more than 20 years old. In either case, remember that use of freon refrigerant is being phased out. The cost to modify older systems to use ozone-friendly refrigerant may make replacement a more reasonable option. especially when the lower operating costs of new energy-efficient systems are also considered.

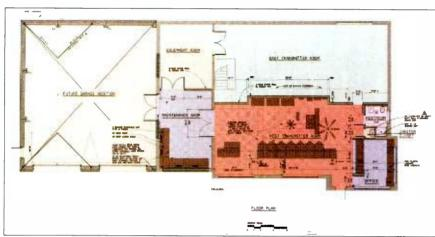
In planning new systems or upgrades, calculate loads and include provisions for added capacity. Consider installing redundant or backup systems to serve strategic areas. If your cooling demand is large enough, chilled-water-based systems provide flexibility in expansion, respond easily to load diversity and are significantly more economical in operation; however, the initial cost is higher. Systems must be specified to maintain humidity control, provide good filtration and operate within desired noise levels, especially in studios.

Fire protection: Fire protection systems are a necessary evil. Designed primarily to protect the structure in the event of a fire, they can be devastating to equipment. Use dry-type or pre-actiontype systems in technical areas whenever possible. The cost will be slightly higher, but you will feel more secure. Although halon fire suppressions are no longer available, there are new, but more expensive, substitute products. Using sprinklers in a dry-type or pre-actiontype system should meet your requirements most of the time.

# Structural design considerations

Equipment loading is an important design consideration. Make sure that your facility planner and structural engineer understand the loads that you

Continued on page 129



In technical area design, such as for transmitter facilities, planning to accommodate additional and/or replacement equipment is required. (WTHR Channel 13, Dispatch Broadcast Group, Indianapolis.)

# Get the 'Spectrum'' camera cable technology – throughout the studio – and

be sure?

You know the downside...if your primary camera cable doesn't come through, now with digital fidelity, you don't get the picture. That's why Mohawk/CDT camera cable technology has been virtually unchallenged for 45 years.

But what happens in the studio and control rooms? Shouldn't your equipment and interconnects maintain that fidelity? Hitachi, Ikegami, Panasonic and Sony think so. That's why they specify Mohawk/CDT for their own equipment.

And now we've got the full line of digital signal processing cables and assemblies - video, audio, coax, triax, even the only UL-recognized Fiber Optic cable for HDTV – so you can maintain that camera cable performance throughout the studio.


Why not assure top fidelity all the way...with Mohawk/CDT? Just call our Broadcast Cable Division, at 1-800-422-9961, and get the picture.





9 Mohawk Drive, Leominster, MA 01453 Email: info@mohawk-cdt.com

1-800-422-9961 / FAX 508-537-4358



# THE RIGHT VIDEO MANAGEMENT COMPANY MAKES EVERY SECOND COUNT.

And every dollar, franc, pound, or peso too! That's why you need a company that offers more than just shrink-wrapped software and board sets. One that has an ongoing history of customer satisfaction and

field-proven system solutions. A company like Odetics Broadcast. We understand your station automation needs and have systems to meet those requirements. Like SpotBank, a complete on-air automation system that provides smart management of video server storage. SpotBank is a flexible system that supports multiple on-air channels. And SpotBank uses RAID servers for maximum data protection, so you can count on every spot.

To assure a smooth transition, Odetics includes system installation, training and round-the-clock customer support. Clearly, the SpotBank family makes every second count.



# Odetics SpotBank<sup>™</sup> family, a plug and play automation solution.

The SpotBank family of format-independent disk-based disk automation

systems covers all your on-air needs. From single-channel MicroSpot™ to multichannel SpotBank configurations, the SpotBank family includes a configuration that will meet your on-air requirements. SpotBank systems can be expanded to control up to 24 external devices including a variety of VTRs, routing switchers and master control switcher. SpotBank is compact, affordable, field-proven and available today.



# The Automated Storage Management Company

USA Tel (714) 774-2200 EUROPE Tel +44 (0) 118 927-4600 ASIA Tel +65 324-0636 WWW http://www.odetics.com/ E-mail broadcast\_sales@odetics.com

® ODETICS, INC 1996 11067



# Videotape (E)()()()

# Videotape recording is not dead, nor does it sleep. By Kenneth Hunold



## THE BOTTOM LINE:

In the rush toward the perceived "holy grail" of nonlinear editing and video servers, you must not lose sight of the needs and realities of today's broadcasters. The last three NAB conventions have heard the proclamation "Tape is dead." However, during those same three NABs more than half a dozen new tape formats were introduced. Although reasonable people continue to disagree over the future of video recording, nearly everyone agrees it will be digital. \$

or broadcasters, videotape is the most economical method of storing long-form programming. Even with the multitude of videotape formats in use today, tape is still the most common interchange format for the distribution of programming. Tape also offers an attractive means of archiving programs and commercials, with the lowest cost per unit of measure (hours, megabits, square foot, etc.) of any storage method. Lest you believe that this article will be completely anti-server, rest assured, it is not. Video server systems are ideal for multichannel systems, frequent playout of commercials and interstitial segments, program delay and editing. Hybrid tape-disk systems are popular today, and represent an appropriate use of both technologies.

# Digital recording

The first commercially successful digital VTR was standardized by SMPTE as D-1. Strictly speaking, D-1 refers to the digital tape format (i.e., physical dimensions, track layout, channel coding, etc.) Unfortunately, the term is also commonly, although incorrectly, used to describe the type of digital video signal that the recorder processes. A D-1 recorder processes digital component video. This is a signal where the components, luma (Y), and the two color-difference components, red minus luma (R-Y) and blue minus luma (B-Y), are individually digitized.

Digitizing refers to the sampling and quantizing of the video (or audio) signal. The video signal is sampled according to the ITU-R (formerly CCIR) Recommendation 601 that specifies, among many other things, that the luma signal should be sampled at 13.5MHz, and the color-difference signals should be sampled at 6.75MHz.

Photo: Sony's HDW-500 is part of its HDCAM format, which offers high-definition video and audio recording on a  $^{1}$ /<sub>2</sub>-inch cassette.

Chroma signals are sampled at half the luma sample rate because the human visual system cannot discriminate color changes as well as it can changes in brightness. ITU-R Rec. 601 has also been called 4:2:2 sampling. This notation dates to when multiples of the color subcarrier were being suggested as sampling rates. As such, 525-line systems would use 14.3MHz as the luma sample rate (four

times 3.58) and 625-line systems would use 17.7MHz (four times 4.43). Thankfully, the CCIR recommended an international sampling rate of 13.5MHz for both systems, but the 4:2:2 nomenclature lives on.

In D-1 VTRs, video is sampled according to ITU-R Rec. 601, and then quantized to eight-bit values. Error correcting codes are inserted to detect and correct recording and playback data errors, and the data is recorded onto 19mm (3/4-inch) oxide tape. Four digital audio channels are included, which



Digital-S, from JVC, is the only format currently in production that is based on the DV consumer format and using 4:2:2 sampling methods.

are sampled at 48kHz and quantized to 16 bits. Separate cue audio, time-code and control tracks are also included.

The second digital recording format standardized by SMPTE was a composite digital format and designated, appropriately, D-2. Again, the D-2 designation refers to the tape format and not the video signal format. The unique part of the composite digital signal is that the entire composite signal is sampled, including sync, color subcarrier and color burst. The NTSC signal is sampled at four times the color sub-

carrier frequency or 14.3MHz and the samples are quantized to eight-bit values. Four digital audio channels are included, with analog audio sampled at 48kHz and quantized to 20 bits.

The next two digital formats were D-3 and D-5. D-4 was omitted, most likely because the number four is considered unlucky in Japan. D-3 and D-5 are 1/2-inch tape formats. The smaller tape size

and associated transport allowed for digital camcorder development. D-3 is a composite digital format sampled at 4fsc and quantized to eight-bit values, four digital audio channels are included. D-5 is a component digital format with video sampling per ITU-R Rec. 601. A unique feature of the D-5 format is that it allows video samples to be quantized to 10-bit values.

D-3 and D-5 VTRs allow for some limited compatibility between formats. With the proper options, a D-5 VTR can play back a D-3 format tape and could



# MONTREUX INTERNATIONAL TELEVISION SYMPOSIUM AND TECHNICAL EXHIBITION

Montreux, Switzerland - June 12-17, 1997

If your business is television, you cannot miss THE WORLD'S PREMIER INTERNATIONAL TELEVISION SYMPOSIUM. Montreux offers a unique and vital update on the digital revolution's impact on

Broadcasting, Cable, DBS.

Opening Keynote:

# **Crossing the Digital Frontier**

by **Michael Jordan,**Chairman and CEO, Westinghouse Electric Corp.

Hear world industry leaders defining the digital future of television, the opportunities and the challenges in 50 sessions.

See the Technical Exhibition of Equipment for the ALL-DIGITAL World



# A MANAGEMENT FORUM June 13-14

For management and business executives: a nontechnical overview of the business opportunities as the digital revolution sweeps through the television industry worldwide.

See live digital terrestrial transmissions of HDTV and SDTV.

See the future of television and interactive media at the **Future Technology Forum** 

Learn what digital television can do for your business in programming, production, transmission, and the home receiver.

Speakers include: Adri Baan, Chairman and CEO, Philips Business Electronics; Charles E. Sherman, Senior Vice President, TV, NAB.

For information and registration, call Renee Crawford, 41-21-963-32-20; Fax: 41-21-963-88-51. E-mail: message@symposia.ch

Address: ITVS, Rue du Theâtre 5, CH-1820 Montreux, Switzerland.

Your TV Business Is Going DIGITAL: MONTREUX Will Be Vital In Planning Your Future

Circle (51) on Free Info Card

# Videotape recorders

provide either a composite or component digital signal. A D-3 VTR cannot, however, play back D-5 format tape. This "backward compatibility" concept has been applied by many other manufacturers to various product lines.

# Compressed digital videotape formats

For this category, we will ignore the fact that NTSC encoding is actually a type of compression. Many of the new tape formats that have been introduced in recent years use data compression or



Panasonic is adapting its high-end D-5 recorder for use in HD applications. The AJ-D2000 recorder uses 4:1 intraframe compression for eightor 10-bit HD digital recording on ½-inch metal particle tape.

bit-rate reduction. Digital Betacam uses a DCT-based compression algorithm with a compression rate of approximately 2:1, allowing 10-bit component digital signals to be recorded on 1/2-inch metal particle tape. Four audio channels are included. Both camcorders and stand-alone portable recorders are available. A properly optioned Digital Betacam can play back Betacam-format tapes. These digital VTRs cannot, however make analog recordings.

The consumer video industry recently agreed on a digital home VCR standard. Originally known as DVC, this 6mm (1/4-inch) tape format has been renamed DV. The reason we will discuss a consumer format here is that DV forms the base for several professional extensions made by the broadcast manufacturers. Also, who can say that consumer video will never be used at their station?

The DV format accomplishes an initial data reduction by subsampling the two color-difference components (R-Y and B-Y) at one-quarter the luma rate.

This type of sampling has been dubbed 4:1:1 sampling as 13.5MHz is still used for luma sampling. This 4:1:1 subsampled video is quantized to eight bits per sample and applied to an intraframe compression system. Intraframe means that all the compression is based on the current frame, as if it were a still image. Treating each frame as a unit simplifies the editing process. The subsampled video data is compressed approximately 5:1 to a data rate of about 25Mb/s.

The consumer DV format allows for either two channels of audio sampled at 48kHz and quantized to 16 bits or four channels sampled at 32kHz and quantized to 12 bits. The consumer format can record 60 minutes of video and audio on a tape much smaller than an audio cassette. The tiny size of the tape and transport allows for a complete camcorder with dimensions only slightly larger than a standard VHS cassette. Even the most finicky chief engineer or director would be impressed by the video quality of this system.

As mentioned, several products have been developed that offer enhancements and/or modifications to the consumer DV format. The DVCPRO format increases the distance between the helical tracks and adds an analog control track to increase the durability and reduce editing lock-up time of the system. To do this, and also to add an analog cue track, requires the use of metal particle tape instead of the metal evaporated tape used in the consumer format. Because of the increased track pitch, the tape speed is almost doubled. A larger cassette is used to increase play time. Consumer DV recordings can be played back using a mechanical adapter (similar to the type used to play VHS-C tapes in standard VHS players).

The DVCPRO format is currently being considered for standardization by SMPTE as D-7. At NAB, a new 50Mb/s version of DVCPRO was announced that uses 4:2:2 sampling and increases the number of audio channels to four.

Another professional extension to the DV format is DVCAM. The track pitch (distance between tracks) is increased, but metal evaporated tape is retained from the consumer format. This means there is no separate control track or cue

track. Time-code information is extracted from the insert and track information (ITI) portions of the track, which is common to all DV formats. Camcorders and dockable VTRs are being developed, in addition to desktop and rack-mount editing VCRs. 4:1:1 sampled eight-bit video with two- or four-channel audio is available.

Although not technically an enhancement of the consumer DV format, Digital-S does use the DV compression algorithm. The video is sampled according to ITU-R Rec. 601 (full 4:2:2 sampling) and is less compressed than the other DV extensions (approximately 3.3:1), resulting in a higher data rate (about 50Mb/s). Digital-S uses ½-inch metal particle tape in a shell similar to S-VHS. This allows a control track and cue audio track to be added to aid in editing. Even though the Digital-S format includes space for four audio tracks,



This D-6 recorder from Philips offers uncompressed high-definition recording on a D-1-sized cassette.

current machines only use two. At NAB, it was announced that new machines will allow access to all four audio channels. Digital-S is currently being considered for standardization by SMPTE as D-9.

Along with Digital Betacam, another compressed digital VTR format for the Beta family is called Betacam SX. This format uses a higher compression ratio (lower data rate) than the Digital Betacam line, and is unique in that it uses

MPEG-2 compression.

Although a thorough discussion of MPEG (Moving Picture Experts Group) compression is beyond the scope of this article, this brief explanation should be helpful. MPEG is often described as a "tool kit" with many choices of algorithm "profiles" and resolution "levels." Betacam SX uses the "4:2:2" profile and "main" level. The 4:2:2 profile retains the full chroma resolution of the ITU-R 601 recommendation and applies DCT-based compression to the data samples.

The resultant video data rate is about 18Mb/s. MPEG describes three picture frame types — I, P and B — that are used to increase compression efficiency. I frames are intrafield compressed frames (as in the DV standard), P frames are predicted frames that compare the data in the current frame with the data in the previous frame and B frames are predicted frames that compare the data in the current frame with the data in the frame before and the frame after. Betacam SX uses an I, B, I, B,... frame structure to make the B frames easier to decode and thereby make the video easier to edit.

Current SX products feature four 16-bit audio channels and record on 1/2-inch metal particle tape. Time-code, analog cue and control tracks are also provided. One SX product is a hybrid recorder that combines a tape and disk drive into a single unit. Tape data can be transferred to the internal disk drive where non-linear-style editing can be performed. Once edited, the information can be played back from the disk or dubbed back to tape for later playback or archive.

### The future


High-definition television will require a new generation of recording and/or compression technologies to store the increased amounts of video and audio data.

The first digital VTR capable of recording full-bandwidth, uncompressed HDTV was the Sony HDD-1000, an open-reel recorder that used one-inch tape (similar to the one-inch C format recorder). The data rate is approximately 1.2Gb/s. A frame of video is recorded over many adjacent tracks, and tape speed is just over 30 inches/sec. It can also record eight digital audio channels and an analog cue track.

Another full bit-rate HDTV recorder is available, and has been standardized by SMPTE as D-6. D-6 is a cassette-based VTR using 19mm (3/4-inch) metal particle tape, similar in size to D-1. Significant features of this format include multiple standard HD recording, 1,125/60 and 1,250/50 (Europe), and the ability to handle 1,080 active lines.

HDCAM has been developed to support a new HDTV camcorder. The camcorder and the companion editing recorder/player use a combination of subsampling and compression to allow HDTV recording on <sup>1</sup>/<sub>2</sub>-inch metal particle tape. In the camcorder, the data coming from the camera is arranged in a 1,920-pixel by 1,035-line array structure. The VTR sub samples this video to 1,440 samples per line. This 1,920:1,440 (4:3) subsampling can be represented by changing the familiar 4:2:2 shorthand to 3:1:1. This subsampled video can be compressed to fit on a <sup>1</sup>/<sub>2</sub>-inch videotape. Even though the camcorder and VTR are based on the Digital

Continued on page 128



Circle (59) on Free Info Card

# Join the world leader on the trail of intelligent system design

- Avoid Design Pitfall
- Keep off Poor Planning Precipice
- Soar over Organizational Obstacles
- Ride around Budget Rock
- Bypass Specification Swamp



# ...Or eat dust!!

# **VidCAD Documentation Programs**

749 Carver Road • Las Cruces • NM 88005 USA (800) VidCAD-6 • (505) 524-8959 Fax: (505) 524-9669 • sales@vidcad.com

Circle (58) on Free Info Card



# ADDOCONSOLE

Digital or analog? The decision is getting harder.

By Skip Pizzi, technical editor

A

# THE BOTTOM LINE:

New offerings at new price points are making digital audio mixers more attractive. This competition has moved analog mixer manufacturers to improve their products' quality, flexibility and costeffectiveness, along with the addition of digital control on some designs. Selecting a mixer has, thereby, become a more complex process than ever, requiring precise understanding of mixer features and application needs. \$

s digital evolution has progressed in the broadcast and post-production industries, the mixing console has represented analog audio's last stand. Recently, however, digital mixers have made significant inroads at both ends of the pricing spectrum.

At the high end, pioneers in this area like Sony and AMS Neve continue to excel with their post- and music-production digital boards, joined by more broadcast-specific products from Graham-Patten Systems, Studer, Zaxcom and more recently, Calrec. At more modest price points, Yamaha is moving into its third generation of digital mixing, with new competition coming from Mackie Designs.

A number of digital audio mixers primarily targeted toward the radio industry may also be useful for some production or on-air applications in television. These include products from Wheatstone, Auditronics, Pacific Research & Engineering, Logitek and Fidelipac.

Overall, the middle class of audio mixers for television seems to remain a safe haven for analog technology, but many of the more sophisticated units in this area have already succumbed to the lure of digital in their *control* circuitry. The hybrid that results is a *digitally controlled analog* (DCA) console, the style currently preferred by such manufacturers as Euphonix and Solid State Logic, joined by other offerings from some of the fully digital mixer manufacturers mentioned earlier.

Meanwhile, the inroads made by digital and DCA mixers have caused analog mixer manufacturers like Otari, Soundcraft, Ward-Beck Systems, TASCAM and

Photo: This post room at Novastar Digital Sound Services in Los Angeles offers surround mixing on two Yamaha 02R digital mixers.

Panasonic/Ramsa to press their product lines toward better quality and value. As a result, many new products offer extremely low cost and high specs.

## Integration

For studio applications, an important new trend in digital mixing hardware is its incorporation with storage systems. A number of high-end digital audio workstations (DAWs) — such as those from Solid State Logic, Studer Editech and AMS Neve - include fully digital mixers in hardware form as an integral

(or, in some cases, optional) part of their audio storage, editing and production architectures.

This movement also has a low-end component, populated by companies like J.L. Cooper and more recently, Mackie Designs, that supplies hardware peripherals for use as mixing control surfaces with various DAW software systems. A few lowerpriced DAWs using dedicated (i.e., non-PC or Mac-based) platforms also include integrated or

optional digital mixing hardware, such as those from Roland.

Of course, in the workstation world, the option exists to forego the audio mixer and produce a finished mix entirely on the screen using the DAW software's "virtual" mixing desk (or "cartoon console"). Yet, while most users are happy to replace the physical vestiges of audio editing — like tape and razor blades — with their virtual counterparts in the DAW, many still prefer a tactile hardware approach when it comes to mixing on workstations.

The reasons behind this are made abundantly clear the first time anyone tries to do a simple crossfade (let alone a complex, real-time, multifader mix) using a virtual mixing process: How many controls can you manipulate at once using a mouse, touchscreen or QWERTY keyboard? Generally, only one, making even that simple crossfade a non-real-time or two-step process (or perhaps a selection from a set of pre-set crossfades from a menu, in which none may be exactly right for the current need). The limit to control manipulation with a "real" mixer is typically set by the number of faders or fingers, whichever is fewer — a far more powerful and ergonomic arrangement.

# Benefits of digital mixing

It is well-known that digital audio technology has had more to offer to storage and transmission systems than to routing and mixing systems. In the last few years, however, 20-bit analogto-digital converters have become commonplace, with 24-bit conversion on



At La Chapelle studios in Belgium, a Euphonix CS2000 provides digital control of analog audio signals.

the horizon. Digital signal processing (DSP) power has also increased, such that adequate manipulation of these higher-resolution audio samples is now possible, as well — typically with 32bit DSP. These developments have metamorphosed digital audio mixers from the exotic to the mainstream.

Note that these higher processing resolutions are required so that operations can be performed on audio samples of a given resolution without loss of those samples' resolution in the process. For example, a 20dB attenuation applied to a 16-bit input sample will produce an output sample of less than 16-bit resolution unless the operation is undertaken in a processing domain of greater-than-16-bit resolution. This was the primary source of weakness in earlier generations of digital consoles. They were largely unsuccessful as products because they cost more than their analog counterparts and exhibited more noise and distortion due to the loss of resolution in the digital signals passing through them.

Today's higher-resolution processors have essentially solved the dynamic range problem, although a cost increment above analog equivalents remains for some digital mixers. Yet, the sonic qualities of today's best digital mixers still do not exceed state-of-the-art analog consoles. Instead, the real attraction of a digital console is its elimination of the "analog island" that a traditional mixer represents in many facilities, where digital devices predominate at all other points. Allowing the complete audio path to remain in the digital domain via


AES3 interconnections while still retaining the ability to fully manipulate the signal is - and will remain — a digital mixer's primary value.

A secondary benefit of digital mixers - which also applies to some digitally controlled analog consoles — is the assignability of the work surface. Many of these units provide one or two hardware controllers for audio processing functions that can be assigned to any input or output, thereby reducing

the size and clutter of a large-capacity console. For example, a 96x64 mixer may have only two equalizer modules, two dynamics modules and one reverb/ delay module. (Of course, most of the mixer's electronics are housed in separate rack-mount panels, but these can be placed wherever it's convenient, often at some distance from the console.) Once the processor settings are made for the selected channel, they are stored, and the control panel is then free for assignment to another channel.

The advent of digital mixers at this relatively late point in the digital audio transition also provides another serendipity. If all or most of the devices that the digital mixer connects with are also already digital, the need for analog-todigital and digital-to-analog converters is reduced or eliminated, thereby greatly reducing the potential cost of the mixer. (These converters are among the most-expensive circuits in the console.) The fully digital I/O interface also minimizes the vagaries of interconnec-

105



# Still-store [EG]0[0]

#### THE BOTTOM LINE:

Judging by the wide variety of graphics packages now in existence, the creation and handling of TV stills is easy. It is not. Professional TV broadcasting demands the same high standards of performance from the stills system as from the remainder of the production chain. The stillstore must be accurate, reliable and perform as needed 24 hours a day, seven days a week. \$

# Don't underestimate the necessity of your still-store system.

By Jon Shaw

tills are one of those areas of television that can look deceptively easy. But consider for a moment the level of scrutiny each still receives. While any frame of video will only be visible for a thirtieth of a second, a still, as likely as not, will be on air for at least 100 times as long. Consider also the type of information that that frame is likely to be used to convey. It could be detailed and critical information — a chart in a news bulletin, a map, a diagram or a close-up of some highly significant moment. Or it might be a station ID, a rundown of upcoming programs, a sting, a bumper or some other application with direct impact on the look, image and reputation of the station. Anything that is going to be scrutinized as carefully, for so long, must be good.

Photo: Still-stores can be used in a variety of live settings including sports and news.

And if the still-store is to meet the demands of live television, it will also have to work to the same rules as all the other images used in the profession — it will have to be available at a moment's notice. Although the computer user has learned to accept it, the TV viewer is not used to seeing a little egg timer rotating quietly in the corner of his screen while a new image is being loaded. By the same token, neither is the producer used to being asked to wait while the picture source drags the relevant picture onto his screen. He is used to a steady flow of 30 new frames every second of every minute of every day.

# No surprises

For television, a precise sequence of images needs to be available shot-byshot on a next-frame basis. Achieving this level of performance in an environment in which any mistake, any failure, is immediately seen by millions of people, demands a system of the utmost reliability. No TV station can contemplate the number of software bugs and hardware crashes that seem to characterize the commercial computer industry. In other words, the only way to be certain that the program director is not faced with any unpleasant surprises is to make sure that everything is designed and built for the one dedicated purpose.

Stills systems are rarely used on their own. Operating within the TV environment they will, de facto, be required to include ITU-R 601 inputs and outputs. Increasingly, with the growing automation of TV stations, they will also be required to accept control inputs from station management and automation systems.

# Fast changing

But TV environments require more than just digital video ports. Particularly in news and current affairs, where stills systems are likely to be used, every system must be so quick and so easy to use that its operation becomes second nature. As the news program goes to air, so the stills system must be able to keep pace, not just with every story as it progresses up the running order, but also with every change in the running order, every new shot inserted, every shot dropped as the news of the day changes. And as satellite feeds and elec-

tronic newsrooms appear in more stations, so the rate at which the news itself, and consequently the programs that report the news, will have to change just to stay in touch.

To match this ever-increasing speed, not only will the stills systems have to be fast, so will the means the operator uses to control them. While, in the less-pressured atmosphere of the graphics suite the various combinations of a mouse, a keyboard and a menu provide an adequate solution, it is well accepted that dedicated controls are faster. With two separate aspects to the business of the still-store — stack creation and play to air — there are two distinct needs for control.

## Search speeds

The process of preparing stacks for transmission usually involves the operator in some sort of search for existing material. The more material there is available, the more likely it is that suitable stills can be found from store. However, the larger the store, the more complex can be the search.

If, as the stills library grows, it is not to fall into chaos, it will require two things: first a sophisticated database and second a powerful search engine. Although the database will be all but invisible to the operator, the search facilities will not. Make them too complex and time will be wasted filling in the necessary information. Make them too simple and they won't achieve the necessary accuracy.

To be effective the search engine must allow multiple search criteria, and preferably, enable search parameters to be added or dropped independently as the search develops. It must also enable the results of a search to be presented and selected pictorially, either as a combination of images and data or as multiple images on a page. Search speeds would certainly be improved if the images brought up by the search engine were stored as reduced-size thumbnails, rather than created from the original at the time of the search.

Except where the number of stills is small, and the workload of the store is minimal, it's unlikely that a single search station will be sufficient. However, because browsing isn't particularly timecritical, nor is the data-content of text



# Still-store technology

or thumbnail images particularly large, this is a task that can be handled by conventional network computers.

Computer networks already well-established in business environments, can also be used to pass images between graphics stations. Because the data content of images is large, and there tends to be little commonality between image data formats, such networks can be relatively slow, many taking seconds to transfer a complete TV image. However, with careful design, transfer rates can be improved considerably when working between systems that have the same data structure.

## **Presentation**

Taking a wider view, it's obvious there is more to the use of stills than merely switching the video feed to a new fullframe still. While the dramatic effects of the pop promo might not be appropriate to the more serious business of news and current affairs, some form of

image manipulation would be useful, particularly if it could be achieved without involving another system, a DVE for example.

The ability to size and position a shot prior to putting it to air is probably the most useful option a stills system could include. Full-frame, over-the-shoulder and lower thirds can then all be created and stored, giving complete confidence they can play to air exactly as required. Just as in editing, where transitions other than cuts can add extra interest, so stills presentation can be enhanced with a range of dynamic effects, such as pushes, wipes, slides and dissolves. As with the ability to size and position a still, so the option of simple transitions, which can be set up and rehearsed within the stills systems itself, can add considerably to its flexibility, while maintaining the independence of the system.

### Use of keys

Having moved firmly into the business not just of storing fixed still images, but of manipulating them dynamically, it seems logical to ask whether it

might be possible to overlay one image on the next and so build a montage. The answer is, of course, yes. Conventionally, this would require a considerable array of facilities including a downstream keyer (DSK) and two sets of independent outputs from the still-store.

The creation of a montage, where one layer only partially obscures another, requires a separate piece of information — a key — to define which parts of the second image should replace the original. Handling keys usually requires the extra facilities of a DSK, but building this into the still-store has the advantage of keeping the pressure off other capital equipment. However, because the keyer would be working directly with its own sources, it might also offer other benefits.


For example, it might be possible to find a way to dissolve from one cutout to another over a live background with just one external DSK rather than two DSKs and two banks of the production switcher.

Such close integration would also mean that storing keys with their respective fills would become a relatively trivial matter and might also make it easier to ensure that the key edges remain clean and anti-aliased - no matter how the images were manipulated.

# Captions and cutouts

One significant use for the keyer is in the addition of captions to the on-air feed. They could, of course, be included in the still as part of the origination process, but live keys remain considerably more flexible. The addition of a library of typefaces to a stills system that already included sizing, positioning and key facilities would offer huge

Many of the stills generated in a graphics suite start as full-frame images from which the desired objects have been cut. Simply removing the graphic from its original background — a head-and-





Circle (61) on Free Info Card

object - can give the resulting cutout considerable extra impact. Keying the cutout over another background, perhaps with its own identity, can enhance the message of the original material or give it a treatment that is in keeping with the preferred style of the program.

It is an unfortunate fact of life that to look their best cutouts need far more treatment than a quick whiz-round with the electronic equivalent of a scalpel. Fine detail, such as hair, transparent elements and

reflective surfaces, each may well require a little cosmetic help if they are not to look false, forced or unreal. The ability to soften edges, to add or remove a highlight, to match colors and to blend objects into their backgrounds, are all tools that the graphic artist would normally expect to have to handle. Because such tools are considered essential in the graphics suite, they also make considerable sense within a dedicated stills system.


#### Frame grabs

Surrounded as it is by moving images, the stills system remains constrained to frozen images as the source of its working material. Because it is highly likely that relevant source material will be found within the program stream itself, the ability to grab a frame from a live video feed has obvious advantages. And as a video frame comprises two distinct fields, which can differ considerably where they include rapid motion, a frame-grab facility should include some means of dealing with the resulting motion dither.

Clearly, the concept of a stills system has expanded from a mere store to a complete production package, and its effectiveness as a complete and fully integrated system has expanded enormously. So too have the needs for it to work in a more distributed manner and to integrate with other creative tools.

#### **Networks**

The inclusion of network capabilities




With cut-and-paste graphics capability, a still-store can be used to composite new stills quickly and easily.

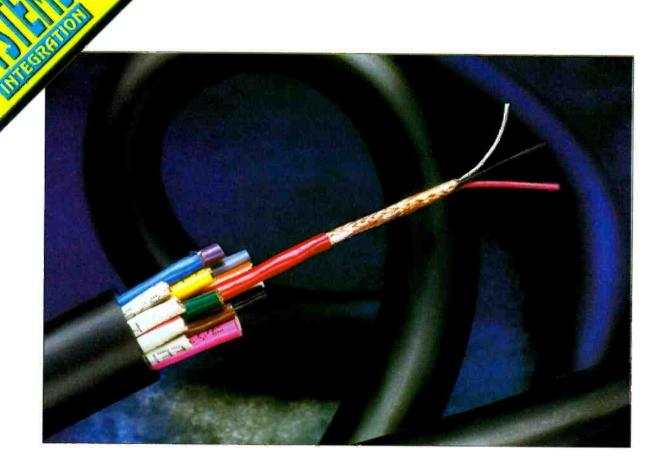
in a stills system opens the door to a number of possibilities that include local database searches and file exchange within the TV station, and even, given the appropriate lines, remote searches and file transfer to other, more distant, users. On a more immediate level a network can also enable stack preparation to be separated from decisions on content. Because a stack may be no more than a numbered list of stills, it is possible to create the list of numbers before the stills are identified, effectively leaving identified spaces in the list into which the appropriate stills can be posted as they become available. With the play-out system satisfied that it has the appropriate number and sequence of stills, the files need only be transferred into the stack moments before each is due on air, adding precious minures to the time available to find or create those stills.

Networks also provide an effective way to add extra storage, both permanent and removable, to the system. With multiple storage devices available on one system, it is easy to develop a sophisticated mix of local and remote storage, with backups recorded onto physically separate drives, to add capacity and integrity to the still-store.

The use to which stills systems are put probably depends as much on the history of the particular station as on the market it is trying to serve. Although some might be content with a system that is little more than an electronic means of storing slides, others will insist on equipment that can handle the full spectrum of stills preparation and on-air functions within the deadline-driven confines of a transmission environment.

Ion Shaw is product manager, transmission systems, for Quantel, Newbury, Berkshire, England.





## The importance of CADLESTIELDING

#### THE BOTTOM LINE:

EMI and RF interference have a negative impact on broadcast cable performance and reliability. Effective shielding can protect cables from signal ingress or egress, as well as triboelectric or other mechanical noise. New shielding technologies and advanced cable testing procedures are the keys to finding the right shielding solution for each application. \$

### Cable is key to proper wiring in a facility. By Marty Van Der Burgt

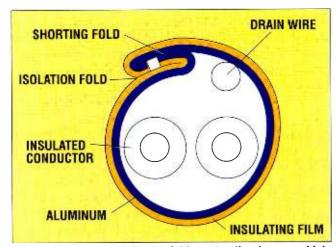
here is, perhaps, no other industry that values reliable cable performance as highly as broadcasting, for the failure of broadcast cable often produces immediate, far-reaching and embarrassing results. From outdoor newsgathering, to studios and control rooms, to post-production, the broadcast industry faces critical challenges from EMI/RF interference. Since broadcast systems were launched, system engineers have been in perennial pursuit of shielding that would effectively ensure signal integrity, prevent downtime, maintain sound and picture quality — and provide a high level of confidence in audio and video transmissions.

Photo: Belden Brilliance AudioFLEX snake cable features French braid, double spiral (double serve) bare copper shield tied together by one braided strand.

Cable shielding has proved to be an effective strategy for dealing with problems of signal ingress and egress caused by electromagnetic interference (EMI). And, today, with the FCC's Cumulative Leakage Index (CLI) standard, maximizing cable shielding effectiveness is even more critical.

#### Signal problems

EMI was first recognized in the early 1960s as interference problems broadened to encompass the entire electromagnetic spectrum. Prior to that time, most interference problems were experienced with radio signals, and hence, were referred to as radio frequency interference (RFI). Today, EMI refers to electromagnetic interference in its broadest sense. Thus, within the non-ionizing portion of the electromagnetic spectrum, all emitters, receptors and frequency bands are part of the EMI definition.



The Z-fold, an enhanced shorting fold construction, improves highfrequency performance by maintaining metal-to-metal contact.


For this reason, such diverse problems as interference from ground loops, common impedance paths, direct magnetic/ electric field coupling (AC hum), electrostatic discharge (ESD), power-line conducted emissions or radiated emissions from all sources fall under the umbrella category of EMI.

In broadcasting, there are mechanically induced noise interference problems, as well. Triboelectric noise is generated by movement in the cable's components, resulting in a static or piezoelectric effect. Mechanically induced noise is a critical and frequent concern in the use of guitar cords, microphone cables and other cables that may be flexed while in use.

Fortunately, EMI/RFI and noise problems can be solved with the right cable shielding solution. Let's take a closer look at how cable shielding works and the different types available on the market for various applications.

#### **Shielding solutions**

A cable shield is placed between the core or components of a cable and the outer jacket or over individual components within a cable to contain the RF signal or keep out unwanted interference. Cable shielding is offered in a wide range of designs and configurations. Each type of shielding has its own distinct advantages and disadvantages that



Circle (26) on Free Info Card



Circle (25) on Free Info Card

See us at INFOCOMM Booth #2547



#### The importance of cable shielding

need to be considered when selecting the best and most cost-effective option for a given application. Shields available on the market today include:

• Braid shields: Braid shields provide superior structural integrity while maintaining good flexibility and flex life. These shields are ideal for minimizing low-frequency interference and have lower DC resistance than foil. Braid shields are effective in audio, as well as RF ranges. Generally, the higher the percentage of braid coverage, the more effective the shield.

> A relatively new development in cable shielding technology, especially suited to audio and RD cable applications, is an ultraflexible double spiral shield.

• Foil shields: Foil shields consist of aluminum foil, typically laminated to a polyester or polypropylene film. Foil shields provide 100% cable or component coverage, improving protection against radiated emission and ingress at audio and radio frequencies.

Because of their small size, foil shields are commonly used to shield individual pairs of multipair cables to reduce crosstalk.

Foil shields may also be bonded to a coaxial cable insulation or cable jacket with a layer of adhesive, allowing for faster, easier and more reliable termination.

Foil shields have less weight, bulk and cost less than braid shields and are generally more effective at higher frequencies. Foil shields are also more flexible than braid, but have a shorter flex life. Drain wires are generally used with foil shields to ease termination and ground electrostatic discharges.

The shorting fold construction technique in foil shield design helps improve high-frequency performance by maintaining metal-to-metal contact, thereby increasing the foil shield's range of effectiveness to higher frequencies. This is achieved by folding one edge of the shield tape back upon itself. Thus, when the tape is wrapped around the cable, there will be metal-to-metal contact along the seam or edges of the shield tape, better approximating the performance of a seamless tube. Without the shorting fold, a slot is created through which signals can leak and cause interference.

- Combination foil/braid shields: Combination shields consist of more than one layer of shielding and provide maximum shield efficiency across the frequency spectrum. The combination foil/braid shield combines the advantages of 100% foil coverage with the strength, flexibility and low DC resistance of a braid. Typical braid coverages range from 60% to 95%. Other combination shields available include various braid/braid, foil/braid/foil and foil/braid/foil/braid designs.
- Double spiral shields: A relatively new development in cable shielding technology, especially suited to audio and RF cable applications, is an ultraflexible double spiral shield. This design consists of dual spirals of bare or tinned copper conductors, with the two spirals tied together by one weave.

The double spiral shield construction provides longer flex life than standard spiral shields and greater flexibility than conventional braid shields. It produces a much lower level (up to 50% less) of microphonic and triboelectric noise than either spiral or conventional braid shields. In addition, because it's not fully woven, the double spiral shield is easier to terminate than a standard braid. It also provides for lower DC loop resistance than a single spiral, resulting in improved performance.

#### **Testing methods**

Securing reliable and comprehensive test data is the surest and most effective way to select cable shielding that will protect against the kind of interference anticipated. Several questions need to be asked: What kind of interference is anticipated? What frequency range? Is ingress or egress the primary concern? Is triboelectric or other mechanical noise likely to occur?

The transfer impedance test is the most widely accepted non-relative or absolute measure of a shield's performance. It is used to evaluate

The evolution of broadcast technology, and its resulting regulations, has created a growing need for more sophisticated cable shielding and reliable testing methods.

cable shield performance against ESD and radiated emissions coupling at a frequency range of DC to 1,000MHz. This testing method is recommended by the International Electrotechnical Commission, as well as the military.

The transfer impedance value is dependent upon the sample cable's shield construction. The lower the transfer impedance value, the more effective the shielding. Theoretically, the absolute interference level of a cable can be determined using the transfer impedance value. Typically, measured in a triaxial fixture, the transfer impedance takes into effect the relationship between the signal-carrying region of a coax cable and the surrounding detector. The shield separates these two regions. Therefore, the transfer impedance test is a true measure of the shield effectiveness of the cable.

Another method is the absorbing clamp. The absorbing clamp is an accurate, portable testing device that is effective at detecting radiation directionally, as well as locally. It has a great capacity for electromagnetic compatibility cable measurements in the frequency range of 30 to 1,000MHz. It is also non-destructive to the sample.

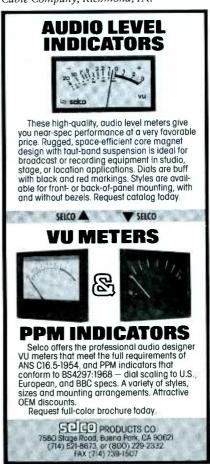
The test fixture clamps over the shielded sample cable and inductively detects signal leakage. The radiation values are then compared to those of an unshielded sample of the same length. Shielding effectiveness is defined as the difference between the two values.

The GTEM cell is a rectangular transmission line segment that operates in the Gigahertz Transverse Electromagnetic Mode (GTEM). Cables, cable/ connector assemblies and/or electronic devices are placed inside the chamber. The item under test can be subjected to a known field intensity provided by powering the cell or, alternately, the cell can be used as a detector to measure radiation emitted by the cable or device inside the cell. Frequency range covered by this method is DC to 1GHz.

Flex testing is another effective method. Shield performance during the life of the cable is an important consideration, especially in field or stage cables. Flex testing is performed on these cables because vibration, sway, continuous movement or coiling and uncoiling can cause degradation of shield performance over a prolonged period of time. Testing before and after flexing may be of value for cables used in these applications.

Cable technology has become increasingly more complex since EMI problems were first discovered. The evolution of broadcast technology, and its resulting regulations, has created a growing need for more sophisticated cable shielding and reliable testing methods. For these reasons, it's more critical than ever for system designers to evaluate, right from the outset, the conditions of each application in order to specify the most appropriate shielding option.

Martin J. Van Der Burgt is a senior product development engineer with Belden Wire & Cable Company, Richmond, IN.




Circle (64) on Free Info Card



Circle (63) on Free Info Card

www.americanradiohistory.com



# Special Report: CABLETY - ANIMOUSTRY IN METAMORPHOSIS

#### By Dr. Joseph Schatz

The year is 2050. The scene is the 50th anniversary of the TelCat Corporation. Chairman Roger Thurgood is addressing the press while standing under a re-creation of the corporate symbol, a blue-and-white butterfly taking flight. He is describing TelCat's corporate lineage and is pointing to logos on the side walls. "In the year 2000, a number of cable TV and phone companies merged to form what is today the world's second largest multimedia communications and internetworking company. We have grown dramatically and today our revenues exceed \$175 billion. . "Excuse me," shouts a reporter from the audience, "what is a cable TV company? Weren't they the predecessors of Multimedia Producers International?"

Today, cable television (CATV) produces entertainment content and distributes communication signals. Not surprisingly, these companies are beset by a number of structural and competitive problems that are more related to those found in the communications industry than the entertainment industry. To survive, they must address these issues head on. Most likely, they will either evolve into communications companies or entertainment content brokers.

n the past two decades, the face of the entertainment content and communication industries has changed dramatically. Customers have become more sophisticated and demand higher quality and a greater array of services. In particular, if the quality of service is not

met, they often seek the help and intervention of governmental agencies. The most recent example of this phenomenon is the response of the state judicial systems to the service problems of America Online.

Technology has also advanced and empowered the forma-

tion of many new and competing companies. The range of entertainment and communication services has also expanded. Customers have responded by splitting their disposable income between a large number of competing services rather than supporting the few that previously existed.

New services have stretched the capability of the CATV companies' service delivery systems and, in some cases, have made them inappropriate. Finally, and most importantly, to the CATV corporate headquarters, Wall Street has become much more intrusive into its strategic direction, valuation and daily operation.

As these conditions evolved over the last two decades, CATV companies have in many instances focused on the production of entertainment and content and not on their traditional roots of technical service delivery. Thus, many were not ready to deal with these competitive challenges.

reaction to the dissatisfaction of CATV customers with these conditions was illustrated in the early 1990s when Congress regulated CATV rates.

Advanced technologies have empowered many new services. One of the most important of these technologies is the direct broadcast satellites that beam high-quality programming directly to a customer's location, thereby eliminating many service problems.

The traditional telephone companies are also beginning to provide entertainment services. Almost every RBOC has announced plans to provide interactive video services or is actively buying cable franchises. The most visible company in this regard is Ameritech, which has purchased a number of cable franchises in its Midwestern franchise area.

Finally, the broadcast industry is also entering the fray with new technologies, such as Multipoint Multichannel Distribution Service (MMDS) and Lo-



In the near future, cable companies will have to choose whether they will be communications companies or entertainment content brokers.

In the area of customer service, CATV companies have long been benchmarked against the service provided by the Regional Bell Operating Companies (RBOCs) and other telephone companies. Almost universally, customer surveys indicate that CATV subscribers are unhappy with the quality of service provided by their suppliers. The connection or installation of new service is often late not by hours, but by days.

Furthermore, when a cable subscriber has a problem with reception, the quality of a connection or billing, they often have major difficulties getting their problem resolved. The quality of service provided is also not high. In large part, this is due to aging infrastructure. Many of these problems have been addressed by telephone companies that have already invested heavily in network modernization, customer facing and customer care systems and advanced billing systems. Government

cal Multipoint Distribution Service (LMDS), which hold the promise of providing high-quality digital cable-like signals to each subscriber's premises over the airways.

In terms of infrastructure, the coaxial cable networks that were originally put in place by CATV companies are old. Because of lack of maintenance and heavy churn associated with moving subscribers, these current networks are not capable of providing the kind of high-quality services CATV companies need to stay competitive.

Furthermore, the billing and operational support systems are not suited to supporting this new competitive environment. For example, a billing system designed to provide a bill that reflected a fixed monthly fee and limited pay-per-view service is not suitable for more advanced services, such as impulse pay-per-view, telephone services, PCS wireless services and Inter-

net connectivity.

Finally, existing craft people who normally maintain the older systems do not have the skills for operating newer systems. Soldering irons are being replaced by epoxy glues, analog meters by digital test sets and lightly trained craft people by advanced digital network technicians.

The result is that CATV companies have a large revenue stream that is vulnerable to competing technologies and companies. This situation comes at a time when they may be ill-prepared to cope with many of the above issues.

#### The response

To increase revenue opportunities, the CATV industry has started to introduce new entertainment services. These are epitomized by the services provided by TCI's Head-End-in-the-Sky (HITS). Using HITS, a subscriber not only is provided analog television and many digital TV channels, but also access to more advanced services, such as impulse pay-per-view, pay-per-day and digital music. Continental Cablevision and Time Warner are introducing similar type services to their subscribers.

CATV companies are also planning to provide advanced communication and information services. These services include high-speed interconnectivity through such programs as @Home, RoadRunner and Highway-1, as well as shopping services, such as Time Warner's DreamShop upscale mall web site.

Telephone companies are entering the entertainment business. CATV companies are entering the telephone business. Cox, Comcast and TCI entered the wireless Personal Communications Services (PCS) marketplace in consortium with Sprint (Sprint Spectrum). Finally, the most traditional response to lagging revenues is to increase rates. The government rate regulation of the last several years has been recently lifted and many of the companies have aggressively increased their basic rates and fees for advanced services.

To support new services, as well as reduce the operational costs associated with their aging infrastructure, all cable companies are undertaking an aggressive program to update their inplace cable facility and replace it with

#### Special Report: An industry in metamorphosis

advanced hybrid fiber coax technology that will support a frequency spectrum of at least 750MHz.

These upgrades permit the delivery of advanced pay-per-view services, high-speed data connectivity services and, in some areas, even telephone service. They are also installing advanced billing and operational support systems; recognizing that these systems not only reduce the cost of providing service, but also provide a competitive advantage. Billing systems, such as Cable Data's IntelliCable product and TCI's SummiTrack, provide competitive direct and regular methods for maintaining contact with each subscriber.

CATV companies are also hiring from the retailing and airlines industries where quality customer service systems have been in place for years. Companies are also engaging in aggressive skills upgrade programs. These programs include retraining installers and technicians who already work for the company, as well as hiring new staff that are capable of dealing with an infrastructure that is heavily software-defined and digitally focused.

Finally, the whole industry is going through an image-rebuilding phase. Promotions have been introduced, special buying incentives are being offered, and the public image and representation of the CATV companies are being changed. The face of the CATV company is changing from that of an unresponsive giant represented in the movie *The Cable Guy* to one that is concerned with subscribers and interested in providing them with high-quality, on-time service.

#### The dilemma

Unfortunately, a number of these initiatives are facing major obstacles. Price increases have forced consumers to look at the quality of service, as well as the choices and consider alternatives. Many subscribers have switched to the direct broadcast satellite competitors, despite the fact that these competitors

cannot provide local programming and local channels. A large number of subscribers view the responsiveness of these satellite carriers, coupled with the high quality of the digital signals, to be far superior to anything they can get from their local CATV franchise operator.

The costs associated with upgrading in-place infrastructure are high, more than \$1,000 per household passed, and must be born by the cash flow generated by current business, as well as by issuing debt. The need to retrain and hire new staff with the skill levels necessary to deal with satellite systems, high-speed fiber optics, software-controlled networks and Internet connectivity increase operational costs further.

These increased costs coupled with loss in market share have caused Wall

CATV is changing from an unresponsive giant to one that is concerned with subscribers and interested in providing them with high-quality, one-time service.

Street to downgrade CATV company bond ratings. For example, TCI is no longer considered an investment-grade security. These barriers make it even more difficult for CATV companies to acquire the capital required to meet the competitive challenges. Some CATV companies are selling their assets to obtain the cash to invest in their core content delivery business rather than entertainment production.

The CATV industry's move into the communication and information services business has also resulted in another investment challenge. In both of these industries, quality and service is paramount, particularly in the provision of telephone services. The benchmarks in these industries for quality and responsiveness are much higher than might logically be anticipated for the cable industry. However, as the cable conglomerates enter these are-

nas, they are being held to standards that were originally set by the RBOCs and AT&T over the last 75 years. This industry standard increases the investment in new infrastructure, customer facing systems and trained technicians.

The final dilemma faced is one of focus, culture and personality — being an entertainment content company is a different organization than a communication and information delivery company. The former focus was on producing content: movies, music, TV programming and the artistic rendition of web sites. Typical examples of companies in this class include Turner Broadcasting, Fox and Columbia Pictures.

Communication and information delivery companies focus on the transmission and routing of signals. Typical services provided include telephoning, Internet access and video-on-demand (VOD). These are provided by the RBOCs, the cable operating divisions of TCI and Time Warner, BBN and AT&T.

Entertainment companies must be artistically creative, have the ability to deal with a continually changing business environment and to structure novel business alliances. On the other hand. communications and information delivery companies depend heavily on technology, must know how to use it to facilitate the provision of high-quality customer service, and have the critical mass and financial muscle (also known as staying power) to provide them over the long haul. Cable companies may have to choose between entertainment and content or communication and information delivery because companies in one of these segments have traditionally not been successful in the other.

#### What the future will hold

"The only thing that is sure is that the future is unsure." The market demand for new entertainment, communication and information services will continue to skyrocket. Our society and its industries have proved, particularly over the past few years, to have the capability in technology and innovation to supply what is required. An example is the on-line services information industry. Fifteen years ago, consumer use of the Internet was hardly even thought of. Today, we have a large

number of Internet access providers who are satisfying the demand for a service that was not even conceived of then.

New information and communication services will also require a different and more flexible communication bandwidth delivered to the home. Currently, there are two communication and information pipes coming into each household. A pair of copper wires provide telephone service and a coaxial cable provides video and broadband entertainment services. In the future, it is highly likely that these two communication mediums will be merged. Either there will be a fiber-optic cable entering the home, a coaxial cable or a pair of copper wires making use of advanced digital technology, such as asymmetric digital subscriber line (ADSL). Whichever of these technologies is used, it is clear that they are expensive — at least \$1,000 per household passed. The future winners in the information and communication industry must have deep pockets and easy access to capital markets.

In addition to this financial muscle, successful players must also be able to spot new market needs early, quickly respond with new services, and have the infrastructure to operate and maintain the advanced technologies, such as hybrid fiber coaxial cable, switched

The future winners in the information and communication industry must have deep pockets and access to capital.

digital video, ADSL and wireless cable. The challenge CATV companies must meet to survive is focus. They must either take on the characteristics of a communications company or become entertainment and information brokers. In the process of choosing one of these paths, the communications portion of CATV companies will probably be acquired. This trend has already started. US West has bought Continental Cablevision in the United States, and in the United Kingdom, Cable and Wireless has just bought a number of CATV companies, including the holdings of NYNEX, Bell Cablemedia and Videotran.

The future clearly will not be like the past or even the future as the competitive environment continues to evolve. Technology has become highly flexible and customer expectations have increased dramatically. The competitive terrain is changing so quickly that the industry and the players will be significantly different 10 years, five years or even one year from now. In 2050 when the TelCat Corporation celebrates its 50th anniversary, Roger Thurgood will be standing over an empire that is much different from the one that exists today.

Joseph Schatz is vice president of Telecommunications Engineering Services for Logica, Inc.



- ► 20++ educational workshops and roundtables
- ▶ 100++ exciting exhibits featuring the latest satellite technologies and services
- 1000++ new ideas and solutions for the technical & engineering management professionals



Managed and produced by Interted Presentations, a division of Interted Publishing. With support from these other INTERIEC/K-III Media Publications: Telephony, Global Telephony, Broadcast Engineering, World Broadcast News, Cellular Business, WirelessWorld, RF Design, Mobile Radio Technology. and Cellular & Mobile International

Circle (74) on Free Info Card


conference, exhibitors, hotels, special events and more, call FAX-ON-DEMAND at 1-800-601-3858. Questions? Call Intertec Presentations at 1-800-288-8606 or 303-220-0600.

### transmission technology

By Don Markley

#### **Transmission line measurements**

rying to check out transmission lines poses one major problem. Unless you can climb or have a rigger available, your work is all done on the ground at the input end. This is like trying to determine how long a road is by standing at one end and gazing down it as it disappears over the horizon. Luckily, new technology has been developed to address this problem.



#### **TDRs**

The first was time domain reflectometry (TDR), which works by applying a pulse or a step of voltage to the input end of the transmission line. The idea is that any change in the impedance of the line, as from a dent in either the inner or outer conductor, for example, will cause a change in impedance. The larger the impedance change,

the greater the percentage of the applied signal that will be reflected. The ultimate is either an open or short circuit for which all of the signal is reflected. Because the TDR is a DC device, the phase will only be shown by the sign of the reflection. An open or an increase in the line impedance will appear as a positive reflection, while a short or decrease in impedance will be a negative reflection.

The TDR can be invaluable for problems in the cable. An accurate measurement of the time required for the signal to travel to the discontinuity and back to the source, combined with the velocity of propagation, allows the distance to the problem to be calculated. Problems on cables can be determined to within a foot or two. However, TDRs aren't the total fix-it device because two small problems exist. First, TDRs aren't much help in identifying problems that are frequency sensitive. For example, antennas will look like either an open or short, which means that the TDR cannot tell you if the antenna is shot. Also, they cannot be used for troubleshooting waveguide systems.

The second area where TDRs fail is in identifying gradual problems. An example is an air dielectric line that has a slight slope and is filled with water. The distance from the inner conductor to the outer wall or the water surface will change slowly. This tends to look like a smooth transition to the TDR and there won't be any indication of the problem. The only thing that gives this problem away is that the other end of the cable won't be

visible. The line will appear to be infinitely long and in good shape. Unfortunately, you may only realize this after you've told your boss that everything is great.

#### Vector network analyzers

The tool du jour for transmission line and antenna work is the vector network analyzer, which is an RF device that applies stepped frequencies to the transmission line and antenna system. The magnitude and phase of the returned signal is measured and analyzed by a microprocessor. The output can be shown as magnitude and/or phase of the return loss (difference between the forward and reflected signals), VSWR, Smith Chart plot, polar plot, input resistance, input reactance and input impedance. Any of these provide much of the same basic information, just in different output forms.

By recording the magnitude and phase of the returned signal over a wide range of frequencies, a mathematical operation called the Inverse Fourier Transform can be used to convert this information into the time domain. You can determine the distance along the line to irregularities and how bad those problems are. You can look at a system and determine if your problem is in the line or the antenna and then correct the problem at that point without ruining the rest of the system. This may seem a bit like being able to tell how long the road is by measuring the bumps, but it works well. Because only RF signals are used in the process, it also works on waveguide systems. Unfortunately, these devices are expensive. A complete system that includes calibration loads, cables, adapters, hardware and a plotter will run from \$30,000 to \$50,000, so it's essentially limited to manufacturers, groups or consultants.

Finally, stations should purchase a DC bridge. Those devices measure DC resistance down to a milliohm or so. Because most TV and FM antennas look like a short to DC, measuring the DC resistance will give a good indication of the condition of sliding inner connectors, whether they're bullets or "watchband" springs. By checking once or twice a year and recording the readings, the CE can tell when or if things start changing. A quick service call at that point can prevent the expense and off-the-air time of the burnout that will soon occur.

Don Markley is president of D. L. Markley and Associates, Peoria, 1L.

#### It's DTV-Conversion Crunch Time.

### FIRST THINGS FIRST

The DTV clock is ticking. Your stations will need new transmitters for sure. New antennas also. Plus, there's new studio and master control equipment to specify, acquire and install. LDL Communications Inc. is one of only a few leading companies that can deliver all of these critical

DTV components.

But there's one other critical part of the equation that makes LDL unique. In fact, it's where you really need to start: The tower. Whether it's strengthening existing towers to handle additional antenna bays, or erecting new facilities, the



odds are almost certain that you'll need tower work. And site surveys, local ordinances, FCC and possibly FAA approvals, custom fabrication, erection crews and weather all

require the most specialized know-how and the longest lead-times in the DTV conversion process.

Other companies you could talk to about transmitters and studio gear might be happy to introduce you to a tower company. But can they offer you **single source responsibility** for the entire job, including the tower? Most won't. But LDL will. We provide single source responsibility for **everything** you'll need, including towers, DTV transmitters, antennas and studio gear.



You may know us best for LARCAN transmitters. Our new LARCAN Landmark™ series DTV transmitters debuted to great acclaim at the '97 NAB show. In fact, Fisher Broadcasting bought the first two units for KOMOTV, Seattle and KATUTV, Portland, OR. — right on the NAB show floor.

But did you know that the corporate umbrella of our parent, the LeBLANC Group of Companies, includes not only LDL and LARCAN but also the world's #1 custom tower manufacturer? We design, manufacture and — with our own crews — erect



more custom towers than any other company. LDL specifies, sells and installs RFS antennas. And we provide design, supply and installation of studio equipment and facil-

ities through our affiliation with IMMAD, whose recent work includes NBC Olympics facilities, KHOU-TV, Houston and satellite uplink facilities for Echostar.

For single source responsibility for every phase of your DTV upgrade, from the tower, transmitter and antenna to the studio and master control, there's just one phone number to know —

Call LDL Communications today at 303-665-8000.







### new products

By Deanna Rood

#### Disk recorder Hewlett-Packard

• MediaStream: a digital storage and playback solution that provides smaller stations with an affordable, easy-to-use entry into multichannel, disk-based technology;



the MediaStream can also serve as a cache to a cart machine for spot insertion; featuring high functionality in a small space, the MediaStream offers up to five channels and 18 hours of integrated RAID-protected storage, MPEG-2 video compression and Fibre Channel networking.

Hewlett-Packard, 5301 Stevens Creek Blvd., Santa Clara, CA 95052-8059; 800-452-4844; fax 408-553-3001; www.hp.com/info/forhptv/; forhptv@vid.hp.com Circle (260) on Free Info Card

#### Clipbox facility

#### Quantel

•Highlight: a development for the Clipbox video server that provides more efficient ways to capture and present sporting drama; key sequences from simultaneous sporting events or feeds from multiple cameras at a single event are grabbed as the live action unfolds; the material is automatically saved into predefined categories, then action highlights are combined into an instant highlights package.

Quantel, Turnpike Rd., Newbury, Berkshire, England RG14 2NE; (01635) 48222; fax (01635) 46361 Circle (259) on Free Info Card

#### DVCPRO recorder/player Panasonic

• AJ-D780: a 4X special-purpose DVCPRO recorder/player designed for the rapid, cost-effective transfer of DVCPRO recordings into non-linear editing, video server or archiving systems; RS-422 control allows the AJ-D780 to batch digitize multiple clips from VTRs and also to be controlled for playback from remote consoles; it provides two hours of



component digital recording and VITC/LTC time-code recording/playback; the VTR offers composite monitor video output and audio monitor output and fits in a 19-inch rack; it will be available in the first quarter of 1998.

Panasonic, One Panasonic Way, Secaucus, NJ 07094; 800-524-0864 Circle (255) on Free Info Card



#### One-piece camera/recorder using DVCPRO format Hitachi Denshi America, Ltd.

• Z-V1: this product represents Hitachi's first one-piece camera/ recorder, as well as the first Hitachi camera to use the DVCPRO format; designed for ENG applications, the Z-V1 is smaller and lighter in weight and consumes less power than previous one-piece camcorders; the camera uses <sup>2</sup>/<sub>3</sub>-inch CCDs and digital image processing, and its sensitivity level is among the highest of today's cameras, allowing shots where minimum lighting is available.

Hitachi, 150 Crossways Park Dr., Woodbury, NY 11797; 516-921-7200; fax 516-496-3718 Circle (254) on Free Info Card

#### Portable Betacam SX field editing system Sony Electronics

• DNW-A220: this portable Betacam SX field editing system adds powerful portable editing features to the Betacam SX system, providing tape-to-tape assemble/insert news editing simply and quickly in the field; it delivers superior digital picture quality of the Betacam SX format, and records 4:2:2 digital component signals using an advanced compression algorithm; the system combines two VTRs, two LCDs and built-in speakers and works as a compact stand-alone editor; the DNW-A220 operates on batteries by attaching Sony BP-L60/L90 Lithium-ion batteries via V-shoe attachments or AC-powered operation is available through a plug-in adapter (BP-90 is also attached by using an adapter).

Sony, Sony Dr., Park Ridge, NJ 07656; 800-SONY-022 or 201-930-7834; fax 201-358-4058 Circle (250) on Free Info Card

#### Digital video recorder


#### Pluto Technologies

• SPACE: a full-bandwidth, CCIR-601, eight- or 10-bit digital video recorder that combines high quality, speed and reliability; SPACE is designed to work 24 hours per day with no downtime, providing a full-bandwidth component video signal without compression; it handles 525 and 625 formats and can be strapped allowing 4:4:4, 4:2:2:4 or 8:8:8:8 recording; if a drive should fail, SPACE provides automatic rebuilding of data in the background reducing risk by minimizing rebuild time; hot swap drives allow you to replace drives with the system live and operating.

Pluto Technologies, 2511 55th St., Boulder, CO 80301; 303-402-9000; 303-541-9343; www.plutotech.com Circle (257) on Free Info Card



#### Java system open for programming **Quantel**



Quantel, Turnpike Rd., Newbury, Berkshire, England RG14 2NE; (01635) 48222; fax (01635) 46361 Circle (258) on Free Info Card

#### Digital camera system Philips BTS

• LDK-20 series: a high-resolution digital camera system that combines versatility with superior performance and picture quality; featuring 12-bit A/D video conversion, with the power to handle 14-bit A/D in the future, the series offers 24-bit HiRes digital internal processing; the LDK-20S and the LDK-20PS feature Philips' Dynamic Pixel Management, which allows remote switching between 4:3 and 16:9 and back again.

Philips BTS, 94 West Cochran St., Simi Valley, CA 93065; 805-584-4700; fax 805-584-4750 Circle (265) on Free Info Card

#### Digital video gateway for Silicon Graphics O2 workstation

#### Miranda Technologies

• VIVO: a compact CCIR-601 interface designed to provide users of the Silicon Graphics O2 workstation with real-time serial digital 4:2:2 input and output; VIVO was developed in collaboration with Silicon Graphics and features one



4:2:2 input and one 4:2:2 output, GPI I/O, signal presence indicator and complete software integration with IRIX 6.3, including automatic detection and configuration; powered directly by the workstation, VIVO plugs easily into the O2 system's digital video I/O port connector.


Miranda, 2323 Halpern, St-Laurent, Quebec, Canada H4S 1S3; 514-333-1772; fax 514-333-9828; www.miranda.com Circle (263) on Free Info Card

#### Test and measurement solution

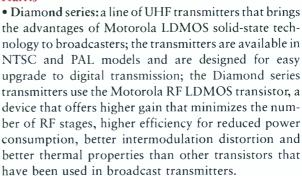
#### Snell & Wilcox

•MSA100: an MPEG-2 waveform monitor/vectorscope for MPEG-2 encoders and bitstreams that solves the problems of analyzing the compressed digital transport stream and assessing whether the coding device is delivering a valid and compliant MPEG-2 transport stream; the compact rack-mounted unit is designed to work with any level, any profile MPEG-2 and performs detailed monitoring, recording and analysis of MPEG-2 transport stream information in real time.

Snell & Wilcox, Durford Mill, Petersfield, Hampshire GU31 5AZ, U.K., +44 (0) 1730 821188; fax +44 (0) 1730 821199; www.snellwilcox.com Circle (261) on Free Info Card



#### Solid-state UHF TV transmitters Harris



Harris, 3200 Wismann Ln., Quincy, IL 62305-4290; 217-221-7627; fax 217-222-0581; www.broadcast.harris.com Circle (264) on Free Info Card

#### new products

#### Digital production switcher Sony Electronics

• DVS-7200: a two-mix/effects digital post-production switcher designed for migration to DTV, with optional dual-downstream keyer; designed specifically for post-production applications, the compact control panel can be configured



with an integrated DME control module, keyframe/time-line control module and a 32-button instant recall shot box; it can store and recall up to 99 snapshot memories; featuring multi-aspect ratio, the DVS-7200 meets 4:3 and 16:9 aspect ratio production requirements.

Sony, Sony Dr., Park Ridge, NJ 07656; 800-SONY-022 or 201-930-7834; fax 201-358-4058 Circle (251) on Free Info Card

#### **DVCPRO50** for high-end production Panasonic

• AJ-D950 (photo) & AJ-D900W: for higher video-quality performance and improved chroma resolution for high-end acquisition and post-production, Panasonic has unveiled the AJ-D950 studio editing VCR and the AJ-D900W 16:9/4:3 EFP camcorder; the AJ-D950 dual-standard studio VTR offers compatibility between the 25Mb/s 4:1:1 and the 50Mb/s 4:2:2 DVCPRO signal structures and is switchable between 525 (NTSC) and 625 (PAL); the VTR also provides RS-422, RS-232C, parallel remote control and an SDI



Editing recorder and

• BR-D750U editing recorder

and BR-D350U feeder/player:

these two products bring the high-

end performance of the Digital-S

format to a broad spectrum of

users by providing high-quality

4:2:2 component digital perfor-

mance at a low cost; both models

are scheduled for delivery in

JVC, 41 Slater Dr., Elmwood Park, NJ 07407; 800-582-5825; fax 201-523-2077;

www.jvcpro.com

Circle (268) on Free Info Card

feeder/player

**IVC** Professional

interface; the AJ-D900W DVCPRO camcorder features three <sup>2</sup>/<sub>3</sub>-inch (520,000 pixels in 16:9 and 400,000 pixels in 4:3 aspect ratios) M-FIT CCDs, 30 minutes of recording, 10-bit digital processing, a signal-to-noise ratio of 62dB and minimum illumination of 2 lux; both products will be available in the first quarter of 1998.

Panasonic, One Panasonic Way, Secaucus, NJ 07094; 800-524-0864 Circle (256) on Free Info Card

#### Heavy-duty racks Winsted

• VRx series: a line of heavy-duty vertical racks designed for top-ofthe-line performance; the racks have front and rear rack rails that adjust front to back to accommodate electronics of any depth; the rails are tapped (10-32) for equipment mounting and meet EIA standards; both the top and bottom of the rack are open for cable management and venting: other features include independent lift-off side panels, large corner uprights for cable management, conduit knock-outs top and bottom, two grounding lugs and mounting holes in the top for eve-bolts.

Winsted, 10901 Hampshire Ave. South, Minneapolis, MN 55438-2385; 612-944-9050; fax 612-944-1546; www.winsted.com; racks@winsted.com Circle (273) on Free Info Card



 Transphix: a computer-to-broadcast converter that transfers computer-generated animations and other moving images to video at a quality level previously available only with dedicated systems attached to high-end workstations; Transphix accepts all popular computer video outputs automatically sensing the input standard; it features 4X zoom with pan and tilt, in addition to a freeze function that allows you to maintain an output image while using the computer for another purpose; the standard Transphix produces analog composite signals to full broadcast specification in PAL/NTSC/PAL-M and PAL-N, as well as a Y/C output for best results with SVHS recorders.

Snell & Wilcox, Durford Mill, Petersfield, Hampshire GU31 5AZ, U.K., +44 (0) 1730 821188; fax +44 (0) 1730 821199; www.snellwilcox.com Circle (262) on Free Info Card

#### Disk-based broadcast system ASC Audio Video Corporation

• VR300: an advanced disk-based broadcast system that uses FibreDrive technology to enable multiple servers to have instant, simultaneous, random access to all Fibre Channel RAID storage; access to every server is achieved at 1,066Mb/s (sustained rate of 720Mb/s), and up to 24 streams of video can be manipulated at once; the need to transfer and transport data files is eliminated and RAIDsoft software does away with controller hardware thereby removing the vulnerable, single-point failure that is inherent to many server systems; offset data striping distributes data among the drives.

ASC, 3816 Burbank Blvd., Burbank, CA 91505; 818-843-7004; fax 818-842-8945 Circle (270) on Free Info Card



#### new products

#### New version of Chyron's Liberty

Chyron

• Liberty version 6.0: version 6.0 for the Liberty paint and animation software for Silicon Graphics platforms provides superior performance and enhanced interface to IMAGESTOR!; using Silicon Graphics Impact and Octane models, real-time performance has been achieved for many critical painting and color correction operations; using Silicon Graphics' Impact, 02 and Octane workstations, Liberty now has direct digital video input and output and real-time video display with correct 3:4 aspect ratio; the new version also allows you to preview warping effects in real-time by using the texture memory of the workstations.

Chyron, 5 Hub Dr., Melville, NY 11747; 516-845-2026; fax 516-845-3895; sales@chyron.com; www.chyron.com Circle (269) on Free Info Card



• StrataSphere: a platform for broadcast-quality, real-time program finishing system that is the only non-linear editing system featuring real-time dual-stream video with full-motion alpha channels; the alpha channels provide StrataSphere with the equivalent of four real-time channels of video and the system offers non-destructive compositing of up to 50 layers of video in a single generation while maintaining full key signal integrity. Scitex, 101 Galveston Dr., Redwood City, CA 94063; 415-369-5111; fax 415-369-4777 Circle (271) on Free Info Card

#### Multiformat onscreen monitor Videotek

• VTM-200: this multiformat onscreen monitor offers a new way to monitor and measure video signals with a display that provides quad-split output on an SVGA monitor, and optionally, a composite analog or serial digital monitor; this unique display provides high-quality video pictures, waveform monitor and vector displays,



plus an audio level display with IEC 268 ballistics; the VTM-200 features four video inputs, two composite analog (NTSC or PAL independently) and two serial digital input (525 or 625 independently), plus four analog stereo inputs and optionally, four AES/EBU stereo pairs.

Videotek, 243 Shoemaker Rd., Pottstown, PA 19464-6433; 610-327-2292; fax 610-327-9295 Circle (272) on Free Info Card

#### **High-resolution video monitor** Toshiba



• CM1900A: the Imaging Systems Division of Toshiba America Information Systems has added this affordable 19-inch color monitor with audio to its product line; the monitor incorporates some of the latest technology, such as a glass comb filter, to ensure more than 400 lines of horizontal resolution and lifelike color reproduc-



tion; with BNC and S-video (Y/C separated) inputs, the CM1900A can be integrated with a variety of imaging devices; the BNC video output provides loop-through capabilities, and an onscreen function display makes adjustments quick and easy.

Toshiba, 9740 Irvine Blvd., Irvine, CA 92713; 800-550-8674; www.toshiba.com.taisisd Circle (277) on Free Info Card



#### Profile PDR family expands

**Tektronix** 

• Profile PDR200: a two- or fourchannel, highly configurable, network-ready video file server with increased storage capacity, higher internal bandwidth and digital audio; compared to the PDR100, the PDR200 features larger 9GB Ultra-SCSI disk drives, 24-bit AES/EBU digital or analog audio, 30MB/s internal bandwidth, increased external storage and RAID data protection options; the PDR200 also has the ability to share digitally compressed video over a Fibre Channel network and is designed for MPEG upgradability; it can be configured with a wide range of options.

Tektronix Video and Networking Division, P.O. Box 500, Beaverton, OR 97077; 800-547-8949; fax 503-627-7275; tekxpress@vnd.tek.com; www.tek.com/vnd Circle (267) on Free Info Card

#### Video server Philips BTS

• Media Pool XL: the XL series offers all the power, features, scalability and applications of the Media Pool MPS system at a reduced price; supporting all Media Pool applications, including DiskCart, Stream, Splash and Archive Manager, the XL can easily be integrated into a broadcast facility's automation system or edit controllers via standard industry protocols; the three models in the series include the XL-2100 twochannel system, the XL-3100 three-channel system and the XL-4100 four-channel system.

Philips BTS, 94 West Cochran St., Simi Valley, CA 93065; 805-584-4700; fax 805-584-4750 Circle (266) on Free Info Card

### industry briefs

#### **BUSINESS**

Canon USA, Englewood Cliffs, NJ, and CBS, New York, have reached an agreement that will make Canon the official

lens supplier to CBS and its 14 owned TV stations.



Under the agreement, Canon will supply CBS with hundreds of IF+ broadcast-quality H15Ax6BIRS¹/2-inch lenses for use with its Panasonic AJ-D700

DVCPRO camcorders. The H15Ax will become the standard ENG lens for the CBS stations.

The purchase represents the largest single sale of ENG broadcast lenses in history.

In further news from CBS, Harris Corporation, Quincy, IL, has entered into an agreement to provide analog and digital TV transmitter equipment for the 14 CBS-owned TV stations. The exclusive master purchase agreement also allows CBS-affiliated stations to participate.

MountainGate, Reno, NV, announced an agreement with Gefen Systems, Woodland Hills, CA, by which Gefen will use MountainGate's CentraVision Fibre Channel network and storage systems for its new sound effects library systems. The CentraVision system will replace CD changers, providing instant access to all sound effects in a library and providing shared access by multiple users.



The BBC has purchased one of the world's largest audio routers as part of an order for a 1,600x1,400 mono MADI audio router from Pro-Bel, Reading, UK. It will be used in the new bi-media news facility at Television Centre in London.

Belden Wire & Cable Company, Richmond, IN, has been selected by CBS to become its exclusive supplier of wire and cable products for a wide range of CBS operations. Product lines expected to be included in the agreement are Belden audio, video, data and multimedia cables.

Artel Video Systems, Marlborough, MA, has acquired the assets of Utah Scientific, Salt Lake City. The terms of the agreement haven't been disclosed, but Utah Scientific will operate as a division within the Artel organization.

Tektronix, Inc., Beaverton, OR, has acquired a 10% holding in the UK-based AVS Graphics Limited. The minority acquisition of AVS Graphics, which does business as OmniBus Systems, by Tektronix comes after three years of close cooperation between the companies during a series of TV station installations.

Avid Technology, Tewksbury, MA, has selected the 7000 series of Fibre Channel disk arrays manufactured by Ciprico, Inc., Plymouth, MN, for use in its MediaServer product line

Additionally, 24 of Avid's Media Composer 4000 disk-based editing and finishing systems have been leased by Westinghouse/CBS for use in its new entertainment and information network, CBS Eye On People.

#### **PEOPLE**

Dwight Duke has been appointed president of transmission businesses for Scientific-Atlanta, Norcross, GA.

Also from Scientific-Atlanta, Perry Tanner has been named president of the Satellite Television Networks Division.

Dr. Benjamin A. Pontano has been elected president of COMSAT Laboratories, Clarksburg, MD.

#### Videotaperecorders

Continued from page 103

Betacam form factor, Digital Betacam tapes will not play in these machines.

Compression adapters have also been developed to allow HDTV and other formats to be recorded on a standard D-5 VTR. One adapter compresses the 1.2Gb/s 1,125/60 signal by a ratio of about 4:1 to allow it to be recorded on a D-5 VTR. The D-5 VTR is used primarily as a "bit bucket," and the output of the adapter is formatted so the data can be transferred using the D-5's 360Mb/s interface connection. Four channels of audio are also preserved in the conversion. Other adapters have been developed to allow progressively scanned 525- and 720-line images to be recorded on a D-5 VTR using a similar "bit bucket" approach. The 525P system is currently being used in Japan, and the 720P system is being developed for TV applications.

A version of the DVCPRO 50 (50Mb/s) VTR is being developed for the 525P system also. The doubling of the data rate from 25Mb/s to 50Mb/s and the addition of another DV compression system should allow for a fairly straightforward upgrade to a progressively scanned 4:1:1 sampled video format.

Videotape recording continues to evolve as the video production industry evolves. Other storage media will continue to be developed to serve the needs of certain applications. Hybrid storage systems now exist that exploit the benefits of these different storage media. Understanding the technology of videotape recording will help broadcasters make intelligent, informed nd responsible decisions about the future of video and audio storage in their facilities.

Kenneth Hunold is an audio/video project engineer at the ABC Engineering Laboratory in New York.

#### The how-to in facility design and upgrade

Continued from page 98

will be placing in equipment rooms. If you are planning a renovation, consider load issues early to ensure that structural modifications are feasible, especially on upper floors. In addition, be aware that robotic cameras have little tolerance for floors with imperfections. Superflat floors must be specified and designed to ensure proper operations in the studio. Structural separation and isolation of studios and technical-support areas from adjacent functional spaces is critical for maintaining optimum acoustical conditions.

#### Architectural planning and design

Architecturally, facility design must address image, functionality, ergonomics, equipment requirements and sound isolation, along with code compliance and construction cost. A successful plan recognizes the interrelationships among these considerations and achieves a balance that ensures the priorities of each are satisfied. Several key architectural provisions are often not given enough attention when planning for the future.

First is providing adequate space, in the right location, for mechanical and electrical support equipment. Space requirements must be considered in detail from the beginning of the programming process. Next, is remembering the impact of multiple channels, digital and widescreen formats on the size of technical areas. Because the aspect ratios are significantly different, the monitor sizes, viewing angles and distances are different. This will affect the overall dimensions and layouts of rooms within technical areas, including control centers. The new format will also affect the size and dimensional ratios (height to width to depth) of studios.

Finally, an overall integrated solution must be achieved that will serve the station for the life span of the facility. The interrelationship between the broadcast technical systems and the space that houses them has a significant impact on functionality, flexibility and adaptability, as well as ergonomic issues.

As technology and equipment evolves, so will the requirements of the facility and its support systems. Architectural planning and design must be undertaken with a thorough appreciation of the impact of changes in technology on the overall facility. A successful design ensures an efficient and effective long-term balance between broadcast technical systems and all other facility compo-

The planning process provides the opportunity to develop many alternatives. Explore and evaluate as many options as you can. The final solution is frequently developed as a spin-off of an alternative that may not work well overall, but contains one really good idea. Start the planning process as early as you can so that you have plenty of time. Remember, it is much less expensive to make changes on paper than with concrete and steel.

Kenric B. Stone is manager of business development for the broadcasting, communications and entertainment industries for The Austin Company, and is based in Irvine, CA.

### The GALLER



Circle (68) on Free Info Card

Choosing equipment means trekking thru mountains of spec sheets. But no more!

Now you can find it fast with

A comprehensive catalog of video, audio and multi-media equipment specifications on CD ROM

- Descriptions
- Specifications · CAD images
- · Quarterly disks
- · Options lists · Hi-res photos
- · Thousands of products
- · Weekly Web updates

VidCAD Documentation Programs • 749 Carver Road • Las Cruces • NM 88005 USA (800) 949-SPECS • specs@vidcad.com • (505) 524-8959 • Fax: (505) 524-9669

Circle (78) on Free Info Card



Circle (67) on Free Info Card

## 7he GALLERY



CALL NOW TO SPEAK WITH OUR BROADCAST SPECIALISTS!

PH: 800 • 938 • 4376

Ext. 335 a 336

TELEX & MUCH MORE!

FAX: 305 • 392 • 3377

Circle (73) on Action Card

7350 Herman Way Miami, FL 33122



CapTech CT90 Battery (Replacement for Sony BP90)

Features:

12V 5AH Auto-Reset Circuit Breaker

Only \$129.95

30 Day Money-Back Guarantee 1 Year Limited Warranty

> CALL TOLL FREE: 1-888-CAP-1-TOL (1-888-227-1865)

CAPITOL TECHNOLOGIES, INC. WASHINGTON, DC

Circle (71) on Action Card



Circle (66) on Action Card





ST300-S/SM Slow Motion Controller

All the features and functions you would expect to find on an

- S8,000 to \$10,000 slow motion controller for less than \$3500!

  Simple and easy to use with a small space-saving footprint.
- Powerful set-up menu—configure the slow motion controller for the way you work.
- Quickly and easily store and recall up to 100 cue points. Cue points are retained when power is turned off.
- Slow motion from -100% to +200% of play speed.
- Can be customized for your specific application.
- T-Bar or detented wheel provide fast & easy slow motion control

PHONE: (818) 252-0198

FAX: (818) 252-0199

Another Control Solution From ...

DNF

Circle (72) on Action Card



SNV, ENG, EFP, Radio ENG/SNV Vehicles ....... (800) 633-8223 ADDRESS 314-316 Northstar Ct., Sanford FL 32771 Local (407) 324-8250 FAX (407) 324-7860 E-MAIL baf@gate.net web http://www.bafcom.com

**European Sales** +44 1789 765 850 ADDRESS Unit 2, Tything Park; Arden Forest Industrial Estate; Alcester, Warwickshire, B49 6ES UK FAX +44 1789 765 855







Circle (70) on Action Card

## SPLIT IT!!

#### HENRY ENGINEERING

503 Key Vista Drive Sierra Madre, CA 91024 USA TEL (818) 355-3656 FAX (818) 355-0077 FAX-on-Demand Doc #103 (818) 355-4210 http://www.henryeng.com



USDA is a handy 2-in, 4-out stereo "mini-DA" that can combine or split audio signals for distribution. Mix stereo to mono, get both stereo and mono outputs from a stereo source. Gain trims for each output. Great specs with lots of headroom. Keep one on hand!



We Build *Solutions*.

Circle (69) on Action Card

## The GALLERY



Settina the industry standard.



Considering the sophistication and cost of today's digital production studios, making the right connections is more important than ever. With so much at stake, why cut corners when it comes to patch bays and connectivity products? Get connected with ADC, the recognized leader in digital video, digital audio, BNC and fiber optic connectivity products. Call us at I 800 726-4266.

Circle (75) on Action Card



"a combination digital video recorder and network server"

- 12-bit Recorder
- Video, HDTV, and Film
- Artifact-free Compression
- Ethernet 10Base-T/100Base-T
  - 4-Channel, 24-bit Audio
  - Expandable (1 to 24+ Hrs)



"a powerful new breed of digital recording equipment"



2921 Wanamaker Dr., Ste 107 Topeka, Kansas 66614 800-554-8116 913-272-3656 Fax 913-272-3657 www.quvis.com

Circle (77) on Action Card

Your complete resource for all the newest Consoles, Vertical Racks, Tape Storage and Desks for video production.



- Multimedia Desks
- Vertical Equipment RacksEditing and Video Consoles
- Tape Storage Systems

**Call Toll Free** 1-800-559-6691

Fax: 612-944-1546 • Web site: www.winsted.com • email: racks@winsted.com



10901 Hampshire Av. So., Minneapolis, MN 55438 Preferred by Professionals Worldwide™

Circle (79) on Action Card

Compression Decompression Noise Reduction

Broadcast contribution quality video



- Supports main level/main profile and main level/professional
- Real-time encoding/decoding of CCIR601 resolution in 4:2:2 chroma format
- · Selectable parameters of bit rate (2 to 45 Mb/s), profile and GOP structure

#### LEITCH

http://www.leitch.com

U.S.A. (800) 231-9673 • Canada (800) 387-0233

Circle (76) on Action Card



#### THE PROFESSIONAL'S SOURCE FOR PHOTO,

**FOR ORDERS CALL:** 800-947-9928 212-444-5028

800-947-9003 212-444-5001

OR FAX (24 HOURS):

**ALL ORDERS SHIPPED** WITHIN 24 HOURS **OVERNIGHT SERVICE AVAILABLE** 

On the Web: http://www.bhphotovideo.com

### Fluid Heads and Tripods

The silky, smooth action of each Miller Fluid Head is the product of the finest quality cast and machined parts functioning together in a fluid environment. They are engineering masterpieces, built to operate under extreme conditions. They're engineered to exceptionals framework. tionally fine tolerances and their mechanisms are protected effec-tively against ambient moisture and dust.

#### Miller 20 -Series II Fluid Head

- Dynamic fluid drag control
   Sliding/quick release camera platform
   Weighs 4 lbs. handles up to 22 lbs.
   Counterbalance system compensates for nose heavy or tail heavy camera configurations and permits fingertip control of the camera throughout the tilt range.
- control of the camera ....
  tilt range.
  Includes independent pan and tilt
  locks, bubble level, dual pan handle
  carriers and integrated 75mm ball lev-



- \*\*\*Iller Z->-Series II Fluid Head
  \*\*\*100mm ball level fluid head \*\*\*Obous. lightweight, low profile design
  \*\*\*Duick release camera platform \* Weighs 7/bs.-handles up to 25 lbs.
  \*\*\*Multi-step fluid drag system and integrated counterbalance system provide ultra-smooth, repeatable pain-and-list fluid control and finger-tip camer balance for ENG cameorders, industrial CCD cameras or small studio, cameras
  \*\*\*#601-Lightweight Tripod
  \*\*\*\*Meishe 4.5 lbs. equested to 3.00 lbs.\*\*

- Weighs 4.5 lbs. supports up to 30 lbs.
  Minimum height down to 24\*, maximum height to 57\*.
  Extremely portable, folds down to 33\*.
  Engineered from thermoplastic moldings,

- diecast alloy and hard anodized tubular alloy
  Fast, one turn, captive leg locks
  Includes 75mm (3') ball levelling bowl

#### #649-2-Stage Tripod

- Two extension sections on each leg. Operates at low levels as well as normal heights without the use of mini legs.
- High torsional rigidity, no pan backlash
   Weighs 6.6lbs., supports 50 lbs. Very portable, folds to 27\*
   Includes 75mm (3\*) ball levelling bowl

System 20 #338-Miller 20 Head, 601 Lightweight Tripod

System 20 ENG #339-Miller 20 Head, 649 2-Stage Aluminum

System 25 #500 Miller 25 Head, 611 Lightweight Tripod,

On Ground Spreader
System 25 ENG #502—Miller 25 Head, 641 2-Stage Aluminum,

#### Vinten Vision SD 12

#### Pan and Tilt Head with Serial Drag

The Vision SD 12 head features "Serial Drag" pan and ult system. System consists of a unique, permanently-sealed fluid drag and an advanced lubircated friction drag. You achieve the smoothest pans and flits regardless of speed, drag setting and ambient temperature.

- Patented spring-assisted counter-balance system permits per-fect "hands-off" camera balance over full 180° of tilt.
- tect "hands-off" camera balance over full 180° of till.

  Instant drag system breakway and recovery overcome inertia
  and friction for excellent "whip pans".

  Consistent frag levels in both pan and tilt axis.

  Flick on, flick off pan and tilt caliper disc brakes.

  Greater control, precision, liexbility and "rouch".

  Touch activated, time delayed illuminated level bubble.

  Working conditions from as low as -40° up to +60°C.

  SO 12 weighs 6.6 ibs and supports up to 35 ibs.

#### Vision Two Stage ENG and

Vision Two Stage ENG and LT Carbon Fibre ENG Tripods
The ultimate in lightweight and innovative tripods, they are available with durable tubular alloy (Model #3513) or the stronger and lighter, axially & spirally wound carbon fiber construction (Model #3523). They incorporate torque safe clamps to provide fast, safe self-adjusting leg clamps.

- Torque Safe requires no adjustment. Its unique design adjusts itself when required, eliminating manual adjustment and maintenance and making for a much more reliable clamping system. New hip joint eliminates play and adds rigid down to a compact 28°, and support 45 lbs.

#3513 weighs 6.5 lbs - #3523 CF (Carbon Fibre) weighs 5.2 lbs.

Wision 12 Sustams

Vision 12 Systems
Vision 12 Systems
Vision 12 Systems
Vision 12 systems include #3364-3 SD 12 dual fluid & lubricated friction drag paintill head, single telescoping pan bar & clamp with 100mm bail bare.

- SD-12A System
  SD-12 pan and tith head
  3518-3 Single stage ENG
  tripod with 100mm bowl
  3363-3 Lightweight
  calibrated floor spreader.

#### SD-12D System

- SD-12 pan and tilt head
   3513-3 Two-stage ENG tripod with 100mm bowl
   3314-3 Heavy-duty
  - 3314-3 Heavy-duty calibrated floor spreader

#### VIN-5ST and VIN-10ST

- Compact & lightweight, they maintain Vision performance and quality.
  Provide total stability and durability with payloads up to 33 lbs. Ideal for the latest generation of dockable and
  - one-piece camcorders.

    Compatible with all Vision accessories.

VIN-5ST includes Vision 5LF head, single stage toggle clamp tripod, spreader and soft case VIN-10ST includes Vision 10LF head, single stage toggle clamp tripod, spreader and soft case.

### JVC DIGITALS BR-D80/BR-D85

#### Digital Editing Recorder / Digital Editing Recorder with Pre-Read

Affordable, broadcast quality digital video is here. Digital-S reproduces images that not only are superior to any analog or digital 4:1:1 format but rival even the highest priced digital systems. It combines the robustness and reliability of a 1/2-inch format with 4:2:2 component processing and very mild compression to achieve and sustain excellent quality through multi-generation dubbing.

#### **Broadcast Quality Digital Video**

- 4.2:2 digital component processing adds richness and warmth unobtainable with lesser systems. Plus, only 4:2.2 stands up to the rigors of sophisticated chroma-keying. multi-generational editing, special effects, blue-screen com-positing, matting, ATV up/down conversion, and multiple transconversion between compression systems
- Mild 3.3.1. compression reproduces the finest colored details while minimizing artifacts. Digital S pumps out horizontal resolution of 540 TV lines. S/N ratio is 55dB.
- Audio is recorded by 2-channel, 16-bit PCM signals with a sampling frequency of 48kHz. PCM audio channels can be
- edited independently. Standard analog inputs/outputs provide outstanding performance for most applications. When virtually perfect dubs are required, the BR-D85 offers a serial digital interface. The one true digital video standard today, SMPTE 259M permits long cable runs and is used for direct connection to digital switchers, disk-based recorders and digital tape recorders. (Optional with the BR-D80).

#### Robust 1/2-inch Format

- They achieve super-high image qualify using a robust, 1/2-inch metal particle cassette tape. The cassette housing has a dust-proof structure to increases tape life as well as your images, 1/2-inch format also offers an extra wide track-width of 20. microns for improved stability and reliability.
- Has powerful error correction circuitry that not only replaces
- His powerful error correction circuitry that not only replaces data in the unlikely event of a tape dropout but continues to play back a picture even with a clogged heat play back a picture even with a clogged heat play back a picture even with a clogged heat play back and picture even with a clogged heat play back and search a clog did not play back and is available within a range of ± 1/3X.

  Longitudinal tracks include two auxiliary audio (cue) tracks and a control track for tracking purposes. Cue tracks provide easy tocation of edit points which can be heard at any tape speed.

  Because of its linear control track, Digital-S has a short lock-up time which eliminates long per-ciols. This feature achieves a stable picture faster, saving precious editing time.

  Auxiliary wideo (sub-code) area stores two selectable uncompressed lines of video. Sulfable for recording closed caption or other information located in the vertical blanking interval.

PRE-READ EDITING (BR-D85 Dnly) Previously an exclusive feature of very high-end digital systems, video pre-read enables the recorder to first play back the digital signal on the tape, before recording a new signal in its place. Operable with either digital or analog signals, pre-read lets you perform layering and A/B roll editing with only two VCRs, instead of three

### **GY-X2B** 3-CCD S-VHS Camcorder Newly designed three 1/2" CCD image sensors deliver 750 lines of horizontal resolution and superb signal-to-noise ratio of 62d8 Micro-lens technology provides exceptional sensitivity of F8.0 at 2000 lux and LOLUX mode lets you shoot with almost no light! Shoot superb footage with excellent color balance at a mere 1.5 lux Parable Scan allows flicker-free shooting of a computer screen Full Time Auto White circuit lets you move from incandescent to flioriescent to outdoor lighting without changing white balance or the filter wheel. Outch Record Mode - when turned on the camera is set to the auto firs even it lens set at manual. Also activates Automatic Level Control and Extended Electronic Iris which provides both variable gain and variable shut-load output system allows camera output to be connected directly to an external recorder

#### Y-27C 3-CCD Color Video Camera

- New 2/3-inch broadcast-quality 380,000 pixel CCDs with advanced electronics deliver resolution of 800 horizontal lines and reduced smear.

  High sensitivity of F9.0 at 2000 tux allows a truly usable minimum illumination of 1 lux with

- High sensitivity of F9.0 at 2000 tax allows a truly usable minimum illumination of 1 lux with JVCs exclusive Lotux dual pitel readout sampling technique.

   Lotux mode allows shooting scenes that were previously impossible due to Insufficient lighting. CCDs are maximized for low light sensitivity equivalent to an electronic gain of 24dB, then the dual pixel readout system is added which provides an additional 6dB. Together they provide 30dB without the noise and picture degradation normally associated with this much gain.

   Signal-to-Noise ratio of 63dB assures virtually "noise free" images.

   Auto knee circuitry extends a scene's light to dark dynamic range reproduction by up to five times without overexposure.

   Has large 1.5-inch vewfinder with 500 lines of resolution and SMPTE color bars. Status system provides audio levels, accumulated or remaining recording time. VTR operation, battery voltage and camera setup. Zebra pattern indication and safety zones with a center marker are also provided.
- Nariable scan function enables a precise shutter speed from 1/60.2 to 1/196.7 of a second in 256 increments to be set, matching a
- computers scan rate. Almost any computer display can be clearly recorded

  Camera head allows direct input of genlock signal and timing adjustment. A wide range optional remote controls, RS-232 interface.
- multicore and triax CCU's are available.

  Docks directly to the JVC BR-S422U, BR-S411UB and BR-S420CU professional S-VHS recorders. Optional adapters for docking to Hi-8 and Retacam SP are also available





AG-DP800H **UPERCAM** 

#### S-VHS 3-CCD Digital Signal Processing Camcorder



- seconds to 1/253 of a second.

  Built-in Internal time code generator lets you record with SMPTE LTC/VFTC (Longitudinal/Vertical Interval) time code

  Two hi-fi stereo audio channels with a dynamic range of 80 dB, as well as two linear audio channels with Dolby NR. Normal/Hi-Fi recording is selectable. Uses XI.R connectors to further ensure high-quality sound.

  Has a 26-pin connector on the back that outputs a composite or component video signal. This enables convenient backup recordings using an additional VCR equipped with a 26 or 14-pin connector.

  Phantom power can be supplied to an optional microphone. Power can be switched off to prevent battery drain when not in use.

- DP-800H "LS" Package:

  OP-800H Supercam 3-CCD camera head with
  1.5" electronic viewfinder and Anton Bauer Gold
- Mount battery
   Fujinon S14x7.5 BRM 14:1 servo zoom lens
- CC-S800 soft carrying case
   WV-QT700 tripod mounting plate

#### OP-800H "XL" Package:

- DP-800H Supercam 3-CCC camera has with 1.5° electronic viewfinder and Anton Bauer Gold Mount battery Fulinon S144.75 BRM 141; servo zoom lens CC-H800 Thermodyne hard shell carrying case WW-07700 Injod mounting plate

  Two Anton Bauer Digital Trimpack 14 batteries

  Anton Bauer 2-constign quick backer.

- · Anton Bauer 2-position quick charger

#### VIDEO 14/100 FLUID HEAD Sachtler Touch and Go System

- Integrated sliding battery plate Strengthened dynamic counterbal-
- ance in 2 steps

  Frictionless leak proof fluid damping with three levels of drag

  Vibrationless vertical and horizontal

#### brakes Built in bubble for horizontal

HOT POD TRIPOD SERIES Especially developed for use in ENG, the Hot Pod tripod is the fastest in the world. The central

lastest in the world. The central looking system is activated on all three legs at the same time, while the pneumatic center column easily makes it possible to have the lens at a height of over 7 feet. The elevation force of the center column is factory set and doesn't require any setup. When moving to another location it can be carried by its handle located at the center of gravity.

#### **ENG TWO-STAGE TRIPOD SERIES**

Sachtler two-stage tripods have an enlarged height range (lower bottom and higher top position) so they are more universal. Legs can be locked in seconds with Sachtler's quick clamping. There are also heavy duty versions for extra stability. The heavy duty aluminum has a 20mm diameter tube vs. Gimm and the heavy duty carbon fiber has a 24mm diameter tube vs. 22mm. All heavy duty two-stage tripods have a lolding tripod handle

#### **NEW!** Sachtler **CADDY** systems

New Sachtler quality is available to low budget users. The price of a CADDY system includes the new 7-step dampened CADDY fluid head. ultra-light but rugged carbon fiber tripod lightweight spreader and either a soft bag or cover. The CADDY fluid head seatures an adjustable pan arm. 7 step adjustment for quick counter balance and the self-locking Sachtler Touch and Go System.

CAD 01 Single-Stage ENG Carbon Fiber System.

CADDY Fluid Head - ENG Single-Stage Carbon Fiber Tripod

SP 100 Lightweight Spreader - Transport Cover 100

CAD 2A 2-Stage ENG Carbon Fiber System.

CADDY Fluid Head - ENG 5-Stage Carbon Fiber Tripod

SP 100 Lightweight Spreader - Soft padded ENG Bag



#### P100 Portable Pneumatic Pedestal

The P100 is a small size pedestal that offers great flexibility without taking up too much space. Featuring an advanced air pressure
system, the P100 smoothly handles loads up to
66lbs, easily accomodating professional cameras
used in a studio. Ideal for CATV, small studios,
event and wedding video as well as all kinds of
industrial and institutional applications. Air Pressure System:

Industrial and institutional applications.

Air Pressure System.

Air pump attached to the main body frame allows air to be pumped into a column anywhere and anylime – even while a camera is mounted on the pedestal. This allows you to check and adjust the air pressure while using the pedestal and adjust the air pressure while using the pedestal and avoid over-filling of air:

Air pressure can be gradually adjusted by discharging air through a bleed valve when too much air has been pumped into the column. There is also a relief valve that automatically lets air out when air pressure inside the column exceeds the uniform value, bringing in below the uniform value. Large double wheel 5' casters allow the P10' to move smoothly and quickly. Wheels and caster axiles are easily fixed by the double stopper system.

A track lock mechanism locks the wheels of the pedestal so that it only moves in a desired position.

Cable guards prevent the casters from rolling over and becoming tangled in camer actiles when the rippod is moved around in a studio.

Large steering wheel affords greater ease in handling when shifting columns up and down or when moving the pedestal.

Maximum and minimum height is 31' to 61'. By attaching the optional LA-10 Low Angle Adapter to the doubly for shorting at low angles. (Height from the ground to mount is only 10').

- low angles. (Height from the ground to mount is only 10").

   The column and dolly can be quickly disassembled for convenient transport. The column weighs 18 lbs. and the dolly 16 lbs

#### H80 Professional Fluid Head



slow movements. stow movements.

Continuous Counter Balance Control System provides optimum camera balance with till angles of + 90° or -90°

- Designed to withstand the most demanding environments, the

H80 is fully operational even in temperatures as low as -22°F.

- H80 supports up to 37 lbs, and has a 100mm claw-ball to simpli

H70 Professional Fluid Head H70 Professional Fluid Hear The H70 parenter decounter blance mechanism supports various operating configurations including stand-aione cameras, camnordres and studio cameras with large viewfinders. Perfect balance can be obtained with settings from 0 to 3, depending on camera weight (from 15 to 33 lbs.) and fill angle.

- Sliding balance plate features a locking mechanism and allow a total of 4" (100mm) of travel for camera balance. Has a 100mm claw ball.



www.americanradiohistory.com

#### 









PHOTO - VIDEO - PRO AUDIO

TO INQUIRE ABOUT YOUR ORDER: 800 221-5743 • 212 807-7479

OR FAX 24 HOURS: 800 947-2215 • 212 366-3738

#### 119 WEST 17TH STREET, NEW YORK, N.Y. 10011

Store & Mail Order Hours

Sun 10-4:45 • Mon & Tues 9-6 • Wed & Thurs 9-7:15 • Fri 9-2 • Sat Closed

**BUSINESS LEASING AVAILABLE** 

#### **POWER VEST SYSTEM**

and convenience of a photo-journalist style vest with the power of NRG's style vest with the power of NRCs highest capacity power bett Available in two styles, the Field model is discovered to use in the two styles, the Field model is discovered to use in the Event model is for shooting events where style is everything. The Field model is trugged by constructed from black high density event weather and ballstic nylon and has an open-cut style that makes it comfort able to wear in a variety of climates. Also has a highly adjustable design to fit almost any physical proportion.



portion.

Internal and external pockets for blank tapes and accessories, a Internal and external pockets for blank tapes and accessories, a clear insert window for a press pass or business card, D-rings for cables and microphones, and an integral padded camera rest on the right shoulder. Cleverly concealed inside the yest is your choice of 12-volt 86

- Clevery concealed inside the vest is your choice of 12-volt 86 wat hour or 13-volt 95 wat thour incat cell packs.
- A control box on the front features dual power outputs (dual cigarette, dual KLR or mixed).
- 7-stage "fuel-quage", charge status indication and auto-reset short/overload protection.

The Event model is very similar to the Fleid except in place of urgget afbric and pockets it features shoulder to stemum black satin tux fabric. Worn under a suit coat, the Event model is indistinguishable from a formal dress vest and it still retains intierior and low exterior pockets. Both vests include 300-series charger (12 hrs.) and be used with the optional intelliquick Fast Charger (2 hrs.).

#### **POWER CAN SERIES**

For powering single or multiple pieces of 12v DC equipment for extended periods of time, nothing beats the power and convenience of NRG's Power-Can Series. It integrates an ultra-high capacity, high-discharge-capable UPS type lead acid power cell, a world-wide fast charger, and computer-controlled monitoring system with display—in a single, rugged package. Connect up to four pieces of equipment simultaneously. From a midnight emergency scene to a wedding reception in the park, the Power-Can delivers ample power for extended running time.

running time.

Recharge in 8-10 hours by simply plugging the Power-Can into any source of AC power (90-250v AC)

any source of AC power (90-250v AC)

• LCD display shows discharge/charge status, voltage etc.

• An optional "Power Dolly" allows the Power-Can to be rolled for

easy transport. Available in 18, 28 and 40 amp versions, each Power-Can h either four cigarette lighter connectors, four 4-pin XLR connec-

#### RITA **BSG-50** Blackburst/Sync/Tone Generator

The BSG-50 provides an economical means for generating the most common RS-170A video timing signals used to operate various video switchers, effects generators, TBCs, VCRs, cameras and video edit controllers

6 BNC Video/pulses

4 Sync, 2 subcarrier

6 BML violeopouse consists.
 Now available: 6 blackburst, 4 sync, 2 subcarrier.
 Each sync output individually settable for composite bync, composite blanking, H-drive, or V-drive.
 Separate buffer for each output-maximum signal isolation TMR1, d08 sinewave audio tone output, locked to video.
 Dutputs can easily be configured to meet executive river and equipment needs.

#### **CSG-50** Color Bar/Sync/ Tone Generator

 Generates full/SMPTE color bars, blackburst and composite sync signals. Built-in timer can



switch video outswitch video output from color bars to color black after 30 or 60 seconds. Easy
and convenient for producing tape leaders and striping tapes
with color bars and black
Front panel selection of full-field or SMPTE color bar patterns or
colorback (blackburst) video output.
Includes crystal-controlled, 174t2, 0dB audio tone output.
Dutputs: video, sync. ref frame. 1 KHz, 0dB
Audio tone switches to silence and color bars change to black
when using 30/60 second timer
Fully RS-1704 SCMP phased and always correct.
No adjustment required.

WE STOCK THE FULL LINE OF HORITA PRODUCTS INCLUDING: Window Dub Inserter

TG-50 Generator/Inserter TRG-50 Generator/Inserter/Search Speed Reader VLT-50 -VLT-50PC RLT-50 -

Hi8 (±V0-9800/9850)TC to LIC translator NTSC Tesl Signal Generator Serial Control Titler "Industrial" CG, Time-Date Stamp, Time Code Captioning Safe Area, Convergence Pattern and Oscilloscope Line Trigger and Generator

#### Generator/Inserter/Search Speed Reader Has all of the above plus RS-232 control. VITC Generator, LTC-VITC Translator VITC-To-LTC Translator VITC-To-LTC Translator / RS-232 Control Hi8 (EVO-9800/9850)TC to LTC Translator TSG-50 SCT-50

#### IF+ Series 1/2-inch and 2/3-inch Zoom Lenses

Canon's IF+ family of lenses are engineered to meet the needs of the next generation of broadcasting while meeting the standards of today. Besides having the widest wide angle lens available, the IF+ lens series have wider angles at shorter M.O.D. (Minimum Object Distance), provide higher MTF performance and incorporate Hi-UD glass for reduced chromatic abe addition to superb optics they're all designed with Canon's "Ergonomic Grip" for fatigue-free shooting over an extended time. IF+ lenses are your assurance of unsurpassed quality and performance for today and tomorrow

#### J15ax8B

A next generation internal focusing lens with the shortest MDD and widest angle of any standard lens, the J15aX8B IRS/IAS is a standard ENG lens that lets you shoot in tight or restricted areas at the closest mimimum object distance ever possible and capture more of the subject. It incorporates all the oreat features of IF+lenses including a built-in 2X extender, high MTF performance, Hi-UD glass, square lens hood and Canon's "Ergonomic Grip"

#### J20ax8B IRS/IAS

Excellent for ENG, sports and production, the J20aX8B IRS/IAS lets you squeeze in shots from 8mm and still take you all the way out to 320mm with its built-in extender. Incorporates all IF+ fea tures, plus is the only lens (besides the J9aX5.2B IRS/IAS) with aVari-Polar lens hood, enabling rotation of attached filters

### anton<sub>hauer</sub>



#### **Logic Series DIGITAL Gold Mount Batteries**

The Logic Series DIGITAL batteries are acknowledged to be the most advanced in the rechargeable battery industry. In addition to the comprehensive sensors integral to all Logic Series batteries, each DIGITAL battery has a built-in microprocessor that communi-Logic Series batteries, action District. Surfey has a summir microcessor has cates directly with Anton/Bauer InterActive chargers, creating significant new benchmarks for reliability, performance, and life. They also complete the communications network between battery, charger and camera. With the network in place, DIGITAL batteries deliver the feature most requested by cameramen; a reliable and accurate indication of remaining

#### **DIGITAL PRO PACS**

The Digital Pro Pac is the ultimate professional video battery and is recommended for all applications. The premium heavy duty Digital Pro Pac cell is designed to deliver long life and high performance even under high current loads and adverse conditions. The size and weight of the Digital Pro Pac creates perfect shoulder balance with all cameras/camcorders.

DIGITAL PRO PAC 14 LOGIC SERIES NICAO BATTERY 14.4v 60 Watt Hours. 5 1/8 lbs. Run time: 2 hours @ 27 watts, 3 hrs. @ 18 watts

• DIGITAL PRD PAC 13 LOGIC SERIES NICAO BATTERY 13.2v 55 Watt Hours. 4 3/4 lbs. Run time: 2 hours @ 25 watts, 3 hours @ 17 watts

#### **GOLD MOUNT BATTERIES**

Logic Series Gold Mount batteries are identical to the respective Logic Series Gold Mount batteries are identical to the respective DIGITAL versions with respect to size, weight, capacity, IMPAC case construction, and application. They are similarly equipped with micro-code logic circuits and comprehensive ACS sensors. They do not include DIGITAL microprocessor features such as the integral diagnostic program "Fuel Computer", LCD/LED display and InterActive viewfinder fuel gauge circuit.

\*\*PRO PAC 14 NICAB BATTERY (14.4 v 60 Watt Hours)

PRO PAC 13 NICAD BATTERY (13.2 v 55 Watt Hours)

\*\*TRIMPAC 14 NICAO BATTERY (14.4v 40 Watt Hours)

\*\*TRIMPAC 13 NICAO BATTERY (13.2 v 36 Watt Hours)

\*\*CDMPAC 14 NICAO BATTERY (14.4v 40 Watt Hours)

. COMPAC 13 NICAD BATTERY (13.2v 36 Watt Hours)

#### InterActive 2000 Power/Chargers

A new generation of portable power systems, the InterActive 2000 Power/Charger series was designed from the ground up to offer unprecedented flexibility and economic expansion capabilities. Fully compatible with all current and future Gold Mount batteries, the InterActive 2000 Power/Chargers deliver all the advancements and proven reliability of interactive charging plus the ability to power a camera from AC mains. They also offer a unique, totally modular design that allows economical expansion to meet future needs. Starting with a base model, upgrades can be easily added at any time. With an unparalled combination of value and features, the InterActive 2000 Power/Charger system redefines the standard of power for video applications.

#### Standard Features on all InterActive 2000 Power/Chargers

- Two or four position models each with the full complement of InterActive technologies (see previous page) including: Automatic balance and rejuvenation, Lifesaver Maintenance, Cold battery safety and Power Loss Memory modes
- Cold battery satety and Power Loss Memory modes. They have a slim, lightweight design for easy portability. The 2702 and 2401 Quad Power/Chargers fit easily in a notebook computer carrying case and the 2701 and 2401 Dual Power/Chargers weigh just 23 pounds. Plus, they include power supplies, so you can leave your AC supply behind!
- Built in regulated DC power supply outgut powers cameras from AC mains worldwide. Wide range (90-260 volts AC, 50/60 Hz)

QUAD 2702/2401

**Four-Position Power/Chargers** 

- Two power choices for optimized performance and economy
   LCD automatically displays critical battery and charger data.
   Expanded communications with Digital Batteries and new charg-
- ing protocols improve charge times and performance · Modular design allows addition or upgrades after purchase
- A charge position expansion port allows the addition of expansion charge modules to increase charge capability to four, six or eight batteries, including MP and BP-90 types.

  Dptional Diagnostic/discharge module featuring automatic cali-
- bration of digital batteries is available for each model. (stan dard on Quad 2702)
- Power supply upgrade allows 40 Watt (2400 series) to be upgraded to 70 Watt (2700 series) capability.





#### **Dual 2702/2401 Two-Position Power/Chargers**

The DUAL 2701 (70 wait) and 2401 (40 wait) are sleek, rugged and economical two position Power/Chargers that have all the features of Anton/Bauer InterActive 2000 technology including DC camera output and an LCD display that shows the status of each battery as well as the internal battery data communicated from Digital Batteries The high performance DUAL 2701 will charge any Gold Mount battery in one hour. the DUAL 2401 charges ProPac batteries in two hours and Trimpacs in one. Their compact, lightwelght package design makes them the utilimate travel Power/Chargers
They can also be upgraded with the Diagnostic/Discharge Module and/or with the
Expansion Charge Modules to charge up to six batteries of any type.





PG-30 2.29 PG-60 2 49 PG-120 2 69 Superior Grade Double Coated VHS 3.99 SG-120 H471S S-VHS Double Coated ST-30 ST-60 M221 Hi 8 Double Coated Metal Evaporated **Metal Particles** F630HMF PESON MP 4 99 8.39 6.49 E660HME E6120HME P6120HMP M321SP Metal Betacam (Box) 055 17.95 19 95 308 31.95 60L DVCPRO 23 M 12 M (Medium) 33M 63M 20.49 64L (Large)

#### maxell

			100 100	
1	/I PLUS Ex	pitaxial VI	HS .	
T-30 Plus1.69	T-60 Plus	1.99	T-90 Plus	2.09
T-120 Plus	2.19	T-160 Ph	18	2.69
HGX	-PLUS Expi	axial VHS	(Box)	
HGXT-60 Plus				2.99
HGXT-160 Plus				
RO Broade	ast Ouality	Expitaxia	I VHS (Box)	
T-30 BQ <b>5.49</b>				7.39
BQ Certif	ied Profess	ional S-V	HS (In Box)	
ST-31 BQ	7.19	ST-62 BC	1	8.09
ST-126 BQ				
	Betac	am SP		
B5MSP15.75			B20 MSP	19.75
B30MSP20.50				

#### Panasonic.

		и наре	
AY DVM-30	9.95	AY DVM-60	11.99
	BV	CPRO	
AJ-P12M (Medium)1	10.99	AJ-P23M	12.99
AJ-P33 M	15.99	AJ-P63M	29.99
AJ-P64L (Large)	29.99	AJ-P94L	49.95
AJ-P123L			64.95
		TITE	7

Hi-B Professional Metal Video Cassettes P6-30 HMPX P6-60 HMPX 4.59 P6-30 HMEX 15.49 P6-120HMPX 8.89 P6-120HMEX Hi-8 Metal Evaporated Editor (HMEAD) E6-30 HMEAD E6-60 HMEAD 14.89 PR Series Professional Grade VHS 2.39 PM Series Premier Grade Professional VHS

T-30PM BA Series Premier Hi-Grade Broadcast VHS (In Box) T-30BA 3 59 T-60BA .... ...3.99 T-120BA MQ Master Quality S-VHS (In Box) MQST-60 7.49 MQST-120 8.39 BRS 3/4" U-matic Broadcast Standard (In Box) KCS-20 BRS (mini). KCA-20 BRS KCA-60 BRS KCS-10 BRS (mini) KCA-10 BRS 8 29 8.99 KCA-30 BRS 9.69 13.39

10.19

11.59

XBR 3/4" U-matic Broadcast Master (In Box) KCS-10 XBR (mini) 8.79 KCS-20 XBR (mini) KCA-10 XBR KCA-20 XBR KCA-60 XBR KCA-30 XBR KSP 3/4" U-matic SP Broadcast (In Box) KSP-S10 (mini) .. KSP-S20 (mini) KSP-10 10.09 KSP-20

KSP-30 KSP-60 16.99 **BCT Metal Betacam SP** Broadcast Master (Box) BCT-5M (small). BCT-10 M (small) BCT-30M (small) 15 99 BCT-20M (smail). .17.99 18.99 BCT-30MI 21.49 BCT-60ML 27.99

**BCT Metal Professional Series** UVW-60MLA. .18.95 HVW-90MLA .39.95 Mini DV Tape 15.99 DVM-60ME 19.95 DVM-30ME

PVD Series Professional DVCAM Tape PDVM-12ME (Mini).....24.50 PDVM-22ME (Mini) PDVM-32ME (Mini)....29.50 PDV-64ME (Standard).39.95 29 50 PDV M-40ME (Mini) 31.95 PDV-94ME (Standard) ...44.95 PDV-184ME (Standard) .59.95 PDV-124ME (Standard) 49.95

ALL ORDERS SHIPPED WITHIN 24 HOURS



#### THE PROFESSIONAL'S SOURCE FOR PHOTO,

FOR ORDERS CALL: 800-947-9928 212-444-5028

800-947-9003 212-444-5001

OR FAX (24 HOURS):

**ALL ORDERS SHIPPED** WITHIN 24 HOURS **OVERNIGHT SERVICE AVAILABLE** 

On the Web: http://www.bhphotovideo.com

#### PROCESSING SYSTEMS INC.

#### PVR-2500 'Perception' Digital Video Recorder The Heart of an Advanced Digital Audio/Video Workstation

The PVR-2500 ofters powerful features for assessme animation, morphing and rotoscoping capabilities. With teatures like 720 x 480 resolution, 10-bit 2x oversampled
video encoding, better than D1 scaling, component and S-Video outputs, multiprocessor support and integrated FAST SCS1-2 controller, it empowers your comput
to rival the finest professional production studios.

\*\*PVR-960-16 is full floated FAST SCS1-2 purposes.\*\*

\*\*PVR-960-16 is full floated FAST SCS1-2 purpos

- The PVR-2500 is a full-length PCI card with a FAST SCSI-2 controller which connects to one or FAST SUSE-2 controller which connects to one or up to seven dedicated hard drives. Because the SCSI controller is integrated with the PVR-2500, wideo data never has to go over the PCI bus during playback. This avoids the bottlenecks found ir systems which use the computer's hard drive for video storage.

  Perception gets animations out of your computer.
- fast and easy. Its exclusive multi-format virtual file fast and easy. Its exclusive multi-format virtual file system ensures complete integration with you file system ensures complete integration with your Windows NT applications. Any acquired video or computer generated Perception video clips appear simultaneously in many different file formats including TARGA. SQI, BMP and IFF. Perception is compatible with Lightwave 3D, Autodesk 3D Studio Max. Crystal Graphics TOPAS 5 1 PRO. Microsoft Softmage, Elastre Reality and others. Runs under Windows NT 3 5 on computers with Pentium IDE 7 billion at Microsoft Soft Paths at MIBS progescer.
- Pentium, DEC Alpha or MIPS processors.
  Perception's software utilizes NT's native support for multitasking and multiple processors, allo use with the most powerful computers.

AD-2500 Component Video Capture Card bupled with the AD-2500 live video capture daughter card, the /R-2500 becomes a broadcast-quality digital disk recorder. It delivers unsurpassed picture quality and storage capacity is limited only by the size/number of attached SCSI hard drives.

• Has component, composite and S-Video inputs for real-time

- recording. Captured video can also be exported as sequentia
- recording. Laptured video can also be exported as sequential RGB files for rotoscoping and other compositing applications incorporates a sophisticated automatic entropy prediction circuit that analyzes the content of incoming video and dynamically cal-culates the optimum amount of compression on a field-by-field basis—even during real-time recording. You also have complete manual control over compression level/quality settings.

FX-2500 Perception Effects Accelerator
The FX-2500 significantly reduces the time required to render complex non-linear transitions. Although it doesn't deliver real-time transitions, it significantly improves the productivity of non-linear deliting systems by dramatically speeding up the rendering time for many effects and transitions
• A stand-alone PVR-2500 provides real-time cuts between video

clips, but other transitions, such as dissolves and wipes, substantial delay can occur. A 30 frame dissolve can take minutes to render, even with the fastest PC, because the host CPU processes source transes on a pixel-by-pixel basis. The Perception F/X reduces the waiting to time

Perception performs real

- time interpolation of 30 fps video to 24 fps film rates or video with the video output section utilizes 10-bit 2x oversampled encoding and provides broadcast quality CCIR-601 (720 x 480) resolution. Dynamic range is in excess of D1 scaling so images are brighter, have more color and greater spatial resolution than ever before. Component, composite and S-Video outputs are provided via the included breakout cables
- Also control BVU protocol VCRs for video acquisition. VCR-like controls on the Perception's GUI simplifies the task of batch digitizing and recording. In this mode, the PVR-2500 can read SMPTE time code from the source deck.
- Can be used with any Windows NT compatible sound card while synchronization of audio and video is maintained by the PVR software. Captured audio is stored on the computer's system hard drive, not on the dedicated drives. This approach provides maximum flexibility for manipulating audio and video dur-
- ong country.

  Can be used with third party editing software such as Adobe Premier or insync Speed Razor MACH III. In fact, a system equipped with the PVR-2500, AD-2500 capture card, a sound card, editing software & one or more SCSI drives becomes a non-linear editor of unparalled performance—at an unbeatable price

#### DAR-2500 Digital A4V Recorder

Featuring comprehensive audio post-production capabilities, the A4V (Audio for Video) board provides perfect video/audio synchronization when used with the PVR-2500. A full-length PCI card, the nization when used with the PVH-2500 A full-length PCI card, the AdV's input and output connections are made via the supplied breakout cables while digital audio is stored on the system hard drive. And to ensure compability with truth-garty audio editing software, it plays and records standard uncompressed WAV files. It can also be controlled directly by video editing software like in sync's Speed Razor Mach III.

- Non-linear, non-destructive audio editing. No waiting for edits
- Simultaneous record/playback. Play up to three stereo tracks while recording one stereo track
- · Mix four stereo source tracks down to two output channels in
- Four-band Parametric EQ for each channel (assignable by stereo pair)
- Real-time reverb and compressor/fimiter. Additional effects can be easily added via software upgrades
- Built-in LTC/ VITC time code generator/reader/inserter lets you create window dubs with time code information superimposed over composite or S-video signals.
- Unlimited audio editing capabilities with third party software

#### The Art of Digital Video

#### Video Machine

editing. It controls any VCR with Control-L or Panasonic 5-pin edit protocol. With optional interface it provides RS-232/RS-422 machine control as well. Controls 3 VCRs with no other hardware. It also features EDL export, alpha wipes, test pattern generator. Editing Panel, and more than 400 digital effects

- Bundled VM-Studio software uses a graphical timeline interface for editing You can work with all available material at the same time, and all objects the timeline can be edited and moved to any position, any time.
- During previews and recording uses time code (VITC, RC, Control Track) to accurately due the VCRs to the in/out points of individual clips. Graphics, titles and effects are automatically inserted at the point specified.
- Over 400 digital video effects (dissolves, wipes, tumbles flips, picture-in-picture, fly-ins, fly-outs, zoom etc). With the DVE Editor, create an unlimited number of 2D effects All effects are performed in real time.

  Supports composite and S-Video signals in PAL and NTSC.
- Up to six video inputs (two of which are controllable) can be connected, and any two can be assigned to the two video channels. Video standards can be mixed in real time.
- we integrated frame synchronizers eliminate the need for TBCs (Time Base Correctors). Also provides two 32-bit framestores and a built-in background color generator.



· VM-Titler lets you create titles, logos and graphics in Windows application such as Corel DRAW or Photoshop Use any font, size and color. Graphics produced in standard word processing or graphics applications are imported via the VM-Titler software module. Scanned pictures or images can even be imported from Photo CDs. Titles and graphics can be manipulated with any of the effects available. Functions such as scroll and crawl titling are off and run ning within a matter of seconds. Has complex filters for anti-flickering, scaling etc. Produces text without "stair-stended" offers stepped" effects

#### VIDEO MACHINE + DPR = HYBRID EDITING

#### Linear and Non-Linear Editing in a Single System for Maximum Flexibility

Video Machine with DPR (Digital Player/Recorder) is the only system which offers real-time mixing haalog and digital sources. Video Machine with DPR integrates two complete editing systems under one interface, thus ensuring the optimum balance of cost, performance, training, and maintenance. It executes both tape- and hard disk-based edits effortlessly, and its simply a matter of preference whether you work in analog or digital, or both — all on the same system Only the FAST hybrid system gives you the best of both worlds. Instead of being stuck with an inflexible system, you can select your method to suit your circumstances. For example, viewing and logging your tape lootage can be tedious enough without having to face the next step. But imagine instructing the system to copy selected scenes onto the hard disk, while you take a coffee break. When you come back, you're ready to enjoy the creative freedom of non-linear. And once the creative decisions are made, you can either have the system perform the on-line edit for you, from tape or hard disk, or you can choose to go with an EDL export. No other system gives you this much flexibility.

\*\*DRY (Initial Player/Reporter)\*\*

#### DPR (Digital Player/Recorder:

- With DPR Video Machine becomes a state-of-the-art digital editing system. In addition DPR executes effects and transitions in real time. True M-JPEG compression enables every frame or field to be accessed individually.

  Compresses and decompresses video (software-selectable)
- from 200:1 to 2:1. At 2:1 DPR delivers broadcast, on-line quality allowing for mastering directly from the hard disk. Video Machine system treats the DPR just like any other
- "normal" video source. The DPR is enabled by a single mouse-click in the VM-Studio software. The edit sulte instantly converts to nonlinear and allows you for example. to execute an offline edit in real time. A second click changes the editing suite back to analog. You can now edit the project using tape source material from your VCRs. Whether working on- or off-line linear or non-linear-all four editing modes are available on one complete system
- . Integrated digital eight-channel mixer allows audio to be edited in real time in standard WAVE format. The audio is synced to video and recorded in full 16-bit, 48 kHz sampling. It is easy to split the digital audio and video signals, and the waveform display helps to precisely position edits.
  All eight online tracks can be monitored simultaneously.

  DPR is an ideal solution for animation. It offers broadcast
- quality while reducing recording time to a fraction of what is required with single-frame capable VCRs. Scene logging and batch digitizing are also automatically integrated via the
- connection of the edit control functions of Video Machine.

   Video Machine is based on an open architecture design and is almost infinitely expandable as far as storage. Up to 29 hard disks can be daisy-chained directly to the DPR. Using 9 GB drives, up to 260 GB is available on the system -enough for 15 hours of 5:1 or 300 hours of 100:1 video

#### DPTIONAL ACCESSORIES:

Video Machine is designed to interface perfectly with traditional broadcast equipment. These rack-mountable accessories integrate Video Machine into a professional video studio environment.

#### Studio Control (SC)

Connects video, audio, sync, machine control and TC cables from VCRs to Video Machine. With built-in LTC reader/generator, additional preview outputs, balanced XLR audio and reference in/out, the SC Box offers a simple way to interface with studio equipment

19-inch terminal box connects to the internal YUV board. Enhanced analog bandwidth, 2X oversampling and a bal-anced signal filter guarantee excellent quality. Included calibration software lets you adjust volume and timing Digital signal passes directly without generation loss

The GPI box provides control of external DAT recorders, CD players, video mixers and effect generators. As a master, Video Machine can sync control of up to four devices with pulse signals and has tally support for live cameras. In slave mode, Video Machine serves as the player for

titles, graphics and digital video effects.

#### Jog/Shuttle Wheel:

An alternative to the mouse and keyboard, the physical Jog/Shuttle wheel offers a bette "feel" for the edit and during preview.

#### ANTEX ELECTRONICS **StudioCard**

#### 4-Channel Digital Audio Card for Windows

The next generation in digital audio for the desktop, StudioCard is a premium-quality digital audio adapter with advanced fea-tures, studio-quality specs and professional connections. Unmatched in quality, flexibility and expandability, it features 4 tracks of audio sound and real-time digital mixing capability,making it the ideal board for musicians who want digital multitracking and mixing on their PC, or producers looking for a versatile board for post-production digital audio editing and uncompro-mised audio quality. StudioCard is Windows 95' plug and play compatible plus includes drivers for Windows NT as well

- . Key to StudioCard's amazing sound is the marriage of a low noise analog I/O section and high quality A/D and D/A converters. A PCI-based 32-bit memory mapped board, it delivers less than 0.003% total harmonic distortion and 92dR dynamic range. Plus, a PLL-based sample clock generator that can be locked to an assortment of clock sources.
- Incorporates a programmable 32-bit 40 MHz DSP and proconnections like 4 independent balanced analog I/Os (+4dBu or -10 dBV) and AES/EBU or S/PDIF digital I/O. It also offers a MIDI port with deep buffers and time stamping. No matter which type of equipment you have StudioCard will integrate into standard studio environments

www.americanradiohistory.com

- Compatible with film, video or MIDI. StudioCard offers synchronization via SMPTE, MTC, word and pixel clocks, and composite video. Plus, the StudioCard not only reads SMPTE timecode, but generates it as well.
- Unique to the Antex design is StudioCard's multiple adapter capability. This means you can install multiple StudioCards in a single computer for up to 16-track recording. Start with one StudioCard today - add more StudioCards tomor row. Also included is an on-board SPx expansion connector for plugging in optional daughtercards for compression or enhanced DSP operations.

#### Scitex

### Software for Macintosh

Working in conjunction with the Apple PowerMac 9500 and Truevision's TARGA 2000 RTX board. SphereDUS provides two simultaneous channels of CCIR 601 high resolution video, key-traneable effects control and four channels of stereo audio. An editors dream, dual streams of video eliminate waining for transitions to render and enable a still alpha channel to be superimposed without rendering. Who says the pros get to have all the fun? Now, sophisticated, realtime video editing capabilities are yours thanks to the industry-rocking punch of SphereOUS.

- Variable video compression ratios as low as 3.1 (user-selectable up.)
- Variable video compression ratios as low as 3 1 (user-selectable up to 18-1) translates into excellent picture quality. PlusSphereQUS offers extremely clean input and output (CCIR 601, 720 x 486 pixel MTSC, 720 x 576 pixel PAI) electronic video paths, with results that are virtually indistinguishable from the original source. Two simultaneous streams of broadcast-quality video allow special effects to take immediate shape on your monitor, instantFX. Realtime. All the Time. InstantFX means your fingers fly across the keyboard, and as soon as you enter an idea POW there it is on the screen. Want for modify something? Another POW The minute you think of it, there it is moving from concept to reality in the blink of an eye. SphereOUS fully leverages the dual realtime video stream capability of the TARGA 2000 RTX.
- Realtime audio mixing with four Coquality, stereo audio tracks, as well as independent channel gain, pan, and phase invert for maximum realtime flexibility And remember: all audio effects are keytramable, inviting you to customize to your heart's content.

  SphereOUS' QuickTime-native Motion JPEG file format can be freely exchanged with compatible applications, enabling you to work with a variety of third-party animation and effects programs to create precisely the look you want.

### **DveousFX and AdvancedFX Options** ancedfX Options For maximum impact, the AdvancedfX mezzanine board takes you a step further with the addition of a pallete of unique warps including page turns, rolls ripples and spheres. The board also adds chroma keying, lighting and color correction controls that make you the master of leatures like luma and chroma gain, he rotate, black level, and posterization. Dual color light source can be positioned in 30 space with a choice of bar, flood or spotlight effect to produce extremely realistic highlights and shadows. These can interact with page turns and ripples to pack your production with a realistic punch. With SurfacefX, you can even add surface textures for a completely new dimension. Vaurp shapes include: Cylinders, rolls, wave, bartel, circle, bowtle, helix, twist, wrap, ripple. 2igzag, pager fold, lace, interiace, split, shred, pipe organ, burst, liare, quad page turn, quad page roll, lens, swill, rings, melt, qaud page split and multi-picture. AlfFYCD audio file import and export

The DveousFX and y The DveousFX and a dove what is possible with the RTX atone. This option allows you to rotate an image — with perspective — on an X. Y, and Z axis. You can also play with an extensive array of wipe patterns such as diamonds and hearts, and experiment with capabilities like soft edges, borders, drop shadows, blurs, and pattern repeat and rotation. There's even a luminance keyer on the overlay track with variable softness and position drop shadows.

- shadow.

  \*Wipe patterns include: Clock, heart, diamond, circle, box, left-right, center-split, 2-V point, square, triangle, pentagon, hexagon, 5-6-10-point stars, envelope, snowflake, hyper-hexagon, rounded hexagon, ellipse.

  \*Timecode support \* Batch digitizing

  \*Unlimited custom effects creation capability

  \*Realtime video transitions; dissolves, wipes, pushes, zooms

  \*Realtime video special effects: crop, 2D DVE (size, position, XY rotation)\*

- multiple layers of video.
- 'rotation')
  Powerful Keyframer Control palette provides keyframe control of
- Tools for organizing and managing source material
   PICT file import/export
   CMX compatible EDL output/input
  - Control panel operation: Audio Sliders (record and playback)
     Mode switches (Loop, Preview), VU Meters, VTR Controls

· AIFF/CD audio file import and export

#### SphereOUS Control Panel

The optional SphereOUS Control Panel is ergonomically designed ume, mute, marks, and forward and rewind. faders for control of stereo audio level, master

#### VIDEO and PRO AUDIO 🚾 🥥 📖











PHOTO - VIDEO - PRO AUDIO

TO INQUIRE ABOUT YOUR ORDER: 800 221-5743 • 212 807-7479

OR FAX 24 HOURS: 800 947-2215 • 212 366-3738 119 WEST 17TH STREET, NEW YORK, N.Y. 10011

Store & Mail Order Hours:

Sun 10-4:45 • Mon & Tues 9-6 • Wed & Thurs 9-7:15 • Fri 9-2 • Sat Closed

**BUSINESS LEASING AVAILABLE** 





#### **udioFrame** Modular Video Processing System

The Nova StudioFrame Series is a modular, flexible, digital/analog signal processing system. It is designed to efficiently and effectively combine a wide variety of individual function (or processor) boards such as A-D and 0-A converters, video signal encoders and decoders, audio and video distribution amplifiers and frame synchronizers into more complex function groups, all in one equipment mainframe. The scalable nature of the StudioFrame design allows it to be easily reconfigured and/or upgraded as today sivideo standards and requirements continue to evolve. The system is based on two rackmount frame models (the SF-3 and SF-1) allowing up to thirteen front loading processor boards and thirdeen rear mounted passive interface cards to be accommodated in a single chassis. Both the StudioFrame SF-1 and SF-3 chassis are designed to meet the most stringent broadcast requirements. The SF-3 is a limiteen stot, 3RU chassis while the SF-1 is a 4 stot, 1RU chassis. All studio cards as well as the two chassis are backed by a two year warranty on parts and labor with quaranteed 24-hour turnaround service. The units are ruggedly con-The Nova StudioFrame Series is a modular, flexible, digital/analog

structed to endure studio rackmount production van and DB (Outside Broadcast) mobile applications. A universal power supply operates at either 110 or 240 VAC, 50/60 cycle. OC opera-tion is optionally available as is a redundant supply with automatic switchover.

## sa a leutindam supprish and automatic switchows: Dual exhaust fars maintow and cooling. Hot swappable front card loading allows power-on removal/insertion of individual processing modules without disturbing others in the system. All cabling can remain in place while you service\* any module. An intelligent \*centerplane\* provides ower, sync, liming and data distribution, faciliating expansion to more complex, more cost-effective signal processing functions.

#### NovaASD/NovaSDA

Analog to Serial Digital & Serial Digital to Analog Converters

Components of the Nova StudioFrame series, the NovaASD and the NovaSDA incorporate the latest digit video processing techniques for high speed A-D and D-A signal conversion. They are designed to meet the most stringent broadcast requirements and their "hot swapapable" front card loading facilitaties servicing without disturbing other cards in the system. The NovaASD is ideal for for interfacing analog signals with digital video formats and the NovaSDA for interfacing serial digital signals with existing analog video systems as well as for signal monitoring applications.

#### SDA-1 Serial Digital Component to Analog Component Converter • SMPTE 259M 4:2:2: Serial Digital

- Component (D1) input . Equalized and reclocked serial digital
- Equalized and reclocked serial digital component output
   Analog component video (Y. R-Y, B-Y/YUV), RG8 or RGB/S outputs
- 10-bit D/A converters
- · Output level control
- NTSC and PAL compatible

#### **ASD-1 Analog Component to Serial** Digital Component Converter

- Y/YUV), RGB or RGB/S input

   Dual SMPTE 259M 4:2:2 Serial Digital
- Component (D1) outputs 10-bit D/A converters
- Picture positioning control
   NTSC and PAL compatible

#### SDA-2 Serial Digital Component to SDA-3 Composite and S-Video Converter • SMPTE 259M 4:2:2: Serial Digital

- Component (D1) input . Equalized and rectocked serial digital
- component output
   Dual composite & dual S-Video outputs
   Color bar output selectable

- 10-bit D/A converters
- · Output level control . NTSC and PAL compatible
- ASD-2 Analog Composite and S-Video to Serial Digital

### Component Converter Analog composite and S-Video input Dual SMPTE 259M 4:2:2 Serial Digital Component (D1) outputs 10-bit DiA converters NTSC and PAL compatible

#### Converter • SMPTE 259M Serial Digital Composite (D2,D3) input, • Equalized and reclocked serial digital

Serial Digital Composite to

- Color bar output selectable 10-bit D/A converters ASD-3 Analog Composite to Serial

#### Digital Composite Converter

- Analog composite video input
   Dual SMPTE 259M 4:2:2 Serial Digital
- Composite (02/D3) outputs 10-bit D/A converters
- . Input gain adjustment

#### **NOVAMNR** Median Noise Reducer

The NovaMNR is a StudioFrame card that eliminates impulse and transmission noise, cleans up satellite, microwave and fiber feeds and filis in CODEC and time-based corrected videotape drop-outs. It features full bandwidth, uncompressed 10-bit digital processing for ultimate video transparency as well as analog composite inputs and outputs.

- Fliminates "Sparklies", those black and white dots that sometimes appear on remote video teeds. The NovaMNR incorporates a proprietary adaptive three-dimensional median filler that analyzes pixels from several fields of video and replaces the impulse noise with uncontaminated, clean video.
- Universal drop-out compensation replaces missing video information, whether it is from a time-base-corrected VCR source or the decoded output of a CODEC feed. The NovaMNR effectively fills in drop-outs with replacement video from the surrounding pixels and previous video field.
- . Control's are accessible locally or Control's are accessible locally or remotely. A three position threshold switch (off/low/high) adjusts system noise sensitivity while a bypass/operate switch is also included. Both switches are remoteable via RJ-11 jack.

   Also available in PAL and PAL-M versions.

#### NC-8 RGB/Component to Composite/S-Video Encoder

The NC-8 processor module is a 10-bit digital encoder that converts analog RGB or component video input sources into Y/C and composite video. Designed to facilitate multi-format interface requirements, the module incorporates the latest digital video processing techniques along with luminance and chrominance pre-comb filtering to assure the highest quality encoding. A frame of memory is utilized to provide an effective zero insertion delay.

- 10-bit processing 8-bit D/A conversion
- · Zero insertion delay, frame of memory
- . Two composite and one S-video output Not composite and user-view output.
   Analog R6B (Sync on Green or all three), R6B/Sync and YUV (Betacam) inputs. Also available with looping inputs.
   Variable luminance notch filter
   Y and C pre-comb filtering for maximum encoding performance.
- Remote serial control
- Output level control
   Color bar output selectable
- Designed to meet the most stringent broadcast requirements. . "Hot swappable" front card loading facilitates servicing without

#### **NOVAROUTER** Intelligent Matrix Routers

NovaRouter is a series of serially controlled audio and video matrix routing switchers. These intelligent routers are available in 8x6. Tox16 and 32x82 matrices. They are capable of up to five switching levels to support unlimited combinations of Stereo Audio, Composite Video, YfC Video, Component Video (Beta or Mill), RGB/S and VSA Graphics. Audio follow video or breakaway routing is controlled by very intuitive computer software or optional XY control panels.

The computer software and VGA display provides quick visualization of all crosspoints and facilitates routing operations. An unlimited number of switching configurations may be stored and recalled at the click of a mouse. User defined labels for all sources and destinations provide positive identification of the matrix status. One computer can control several NovaRouter Systems for multiple studio or large presentation system applications.

The optional, easy to use, XY control panels provide routing functions for basic systems without the use of a computer interface. All video, audio and audio follow video switching functions are confloided by source select and destination select switches. Chanqing and verifying the matrix configuration is simple and clear. The XY control smay be front panel mounted or are available as a remote control unit.

Broadcast quality audio and video processing and microprocessor control ensure superior quality and performance. Yet, the simplicity and modular configurations of NovaRouters' make the meconomical for broadcast, production, cable TV, graphics, presentation, teleconference and educational applications.



- · 8x8, 16x16 and 32x32 switching matrices
- . Stereo audio, composite video, Y/C, component video, RGB/S
- · Audio follow video and audio break-away Serial control via intuitive computer software or optional XY
- control units
- Computer VGA monitor display provides quick visualization of all crosspoints

   Easy single "click" mouse switching control
- . User labeling of sources and destinations
- Store system configurations in memories
   Multiple locations can be controlled from one computer
- · Push-button XY control options, front panel mount or remote
- · Audio and video modules provide easy system upgrade

#### and Graphics Generator

The most advanced character generator ever designed for video production, multimedia and industrial applications, PowerScript delivers the huge range of titles and graphics supported industrial applications, PowerScript delivers the huge range of titles and graphics supported by PostScript display technology, plus animation, effects, transparency and color keying, It features two GPI inputs, anti-aliased, 17.5 ns (nanosecond) pixel resolution and 4:2:2 broad-cast-quality video. It also offers high-speed RISC processing to provide real-time Level 2 PostScript imaging and fast rendering—even with the most complex Images. The PowerScript works stand-alone or with a computer, has a bullt-in TBC, offers a powerful and intuitive interface, and is suitable for the desktop or can be rackmounted

- Powerful Character Generator

  Choose from 35 built-in fonts or download PostScript fonts from your PC. PowerScript's high-speed RISC processor provides rea time PostScript imaging.

  Characters can be rotated at any angle, scaled to any size, strateback protectable, or werficially.
- stretched horizontally or vertically.

  Styles include variable bold and italic, underline and shadow (drop shadow, variable displacement and opacity). Each charac-
- ter can be adjusted separately.

  Text can be positioned anywhere on the screen or automatically centered, vertically or horizontally. Left, right, top, bottom and
- center justification is also provided.

  Characters are automatically kerned, using the font's standard kerning information. Spacing is highly flexible with variable word. and letter spacing and line spacing (leading).

- Built-in real-time object-based drawing tool and text editor—no computer or software required. Design can be done ahead of time and displayed later, or can be done on the fly.

  Supplied keyboard and mouse are used with easy on-screen menus to place and modify graphics and text.

  Change fonts, colors, and other characters instantly.

#### Transparency and Colors

- Characters can be made transparent (9-100%) over video, other characters and graphics with 64 levels of transparency.
   Opaque characters can use over 4,000,000 colors, transparent characters can use over 8,000.
   Different colors can be used for fill and outline (variable width) as well as each letter and each graphic.

#### **▼VIDEONICS** Pdve **Animated Postscript Character**

Roll, Scrawl, Animation, Effects

- North Scrawl, Animation, Effects
  Variable speed roll, crawl and push (slide) in all directions.
  Every text object, graphic and logo can be animated. Complex animations include having elements follow paths, bounce, etc.
  Elements can change outline and/or fill color, transparency, position as they move and results are displayed in real time.
  Move individual characters in different directions, make colors change, flash words, make letters and words bounce, spin a letter across the screen. Use fades and wipes to transition between titles and video or between two pages of titles.
  Backgrounds and Graphics

  \*Titles can be placed on solid color grattering or graduated back.

- Titles can be placed on solid color, patterned or graduated backgrounds, or they can be genlocked to incoming wide clines, squares, rectangles, ovals and circles can be cred and placed anywhere on the screen. Each graphic object can use a different color, transparency, cration, size, fill and outline.

different color, transparency, rotation, size, fill and outline.

Imported Logos and Graphics

Accepts most PostScript or PCX format graphics without modification. Imported images can be any size and can be scaled. Skewed, and rotated when placed on screen Transparency and anti-aliasing can be defined when graphic is generated.

Expansion Capabilities
Although PowerScript operates on its own, you can still add
peripherals and connect to a computer or network. Two PC-card
slots allow the addition of non-volatile flash-RAM and Ethernet
cards. RS-232 port allows connection to desktop computers for
added storage and downloading of fonts or graphics from a PC



Manufacturing test and measurement equipment for over 40 years, Leader Instruments is the standard which others are measured against for reliability, performance, and most important-cost effectiveness. Before a product is brought to market, an exceptional degree of energy and effort go into its design. Prototypes are built and tested to withstand environmental and other factors far exceeding actual operating conditions. These include high humidity, extremes of heat, cold, shock and vibration. Manufacturing quality is built in every step of the way and only the finest parts are used. At each production run, subassemblies are separately tested before they are integrated into the fin ished product, then each product is tested again. This is why less than half of 1% of all Leader products are ever returned for warranty repair or adjustment

#### 5860C WAVEFORM MONITOR

A two-Input waveform monitor, the 5860C features 1H, 1V, 2H, 2V, 1 s/div and 2V mag time bases as well as vertical amplifier response choices of flat, IRE (low pass), chroma and DIF-STEP reapones collected on the manner (the passage monaide linearity using the staircase signal. A PIX MON output jack feeds observed (A or 8) signals to a joicture monitor, and the unit accepts an external syn reference. Built-in calibrator and on-off control of the DC restore! is also provided

#### **5850C** VECTORSCOPE

The Ideal companion for the 5860C Waveform Monitor, the 5850C adds simultaneous side-by-side waveform and vector monitoring. Featured is an electronically-generated vector scale that precludes the need for fussy centering adjustments and eases phase adjustments from relatively long viewing distances. Provision is made for selecting the phase reference from either A or B inputs or a separate external timing

#### 5100 4-Channel Component / Composite WAVEFORM

The 5100 handles three channels of component signals, plus a fourth channel for composite signals, in mixed component / composite facilities. Features are overlaid and parade waveform displays, component vector displays, and automatic bow-tie or "shark fin" displays to thiming checks, Menu-driven options select format (525/60, 265/50, and 1125/60 HDTV), tull line-select, calibration, preset front-panel setups and more. On-screen readout of scan rates, line-select, preset numbers, trigger source, cursor time and volts.

#### 5870 Waveform/Vectorscope w/SCH and Line Select

A two-channel Waveform/Vector monitor, the microprocessor-run 5870 permits overlaid waveform and vector displays, as well as overlaid A and B inputs for precision amplitude and timing/phase matching. Use of decoded R-Y allows relatively high-resolution DG and DP measurements. The 5870 adds a precision SCH measurement with on-screen numerical readout of error with an analog lipsipay of SCH. measurements. The 5870 adds a precision SCH measurement with on-screen numerical readout of error with analog display of SCH error over field and line times. Full-raster line select is also featured with on-screen readout of selected lines, a strobe on the PIX MON outputs signal to buildnoth the selected lines and occurred for the selection of the selected lines. output signal to highlight the selected line, and presets for up to nine lines for routine checks.

5872A Combination Waveform/Vectorscope

#### Models 5872A offers all the operating advantages of the 5870, except for the following: SCH is deleted from the 5872A (line select retained), making it ideal for satellite work.



IRE units, and a dashed graticule line at 30 units on screen facilitates easy setting of master edestal. Intensity and focus are fixed and automatic for optimum sipplay Supplied with an instruction manual and DC power cable.

#### 5854 Vectorscope

A dual channel compact vec-torscope, the 5854 provides pre-cision checkout of camera encoders and camera balance, as well as the means for precise genlock adjustments for two or more video sources. Front panel controls choose between A and B inputs



Designed for EFP and ENG (electronic field production and electronic news gathering) operations, they feature compact size, light weight and 12 V DC power operation. Thus full monitoring facilities can be carried into the field and powered from NP-1 batteries, battery belts and vehicle power. Careful though it has been given to the reduction of operating controls to facilitate the maximum in monitoring options with the operating simplicity demanded in field work.


#### dtv update

Continued from page 38 and applications.

The Grand Alliance system was designed to work well with the different format selections. The MPEG-2 syntax from the Moving Picture Experts Group (MPEG) is used, and the MPEG-2 tool kit supports most of the compression algorithms used by the system proponents. The video encoder supports the 1,080-line interlaced and the 720-line progressive formats. It was also designed for bidirectionalframe (B-frame) prediction, wide motion-estimation ranges, field and frame motion vectors, and adaptive field and frame DCT coding. The Grand Alliance system also supports forward analysis with localized quantization-level control and automatic film detection for high picture quality.

#### **Broadcasters** beware

You should be wary of the "bill of



The PC Theatre, recently unveiled by Compaq Computer Corporation and Thomson Consumer Electronics' RCA brand, combines a fully featured computer with a large-screen television.

goods" being sold to broadcasters. Even the innocent-looking December agreement has the potential to be used as an entry by the computer industry bringing incompatible viewing services. This agreement opened the door for access to our audiences by additional content providers and producers. Should the computer manufacturers be successful in their campaign, it will impact both receiver design and allow the computer industry to build new desktop computers and laptop computers optimized for their content.

On this issue, broadcasters must remain united; no one outside the technical TV industry should control their destiny.

Louis Libin is a broadcast/FCC consultant based in New York.

### Selecting an audio console

Continued from page 105

tion and interference, providing a consistent, clean and quiet signal path throughout a facility.

A further physical bonus that comes with any digital audio device (but which pays off with greater impact on a large mixer) is the reduction in cabling that the AES3 interface provides. Grouping a stereo pair (or two independent mono inputs) on a single wire can add up to a savings of many hundreds of feet of cable and dozens of connectors when installing a digital mixer.

#### Synchronization

The primary downside of the digital mixer involves its requirement for synchronization. (Video professionals will find this less disturbing than audio engineers because of its similarity to traditional analog video.) All sources that connect to a digital mixer's inputs must be locked to the same sampling rate, and the bitstreams must also be in

phase (i.e., the first bit of each sample on each input aligned in time with one another). To accomplish this, a common digital audio reference signal (DARS) — typically an AES11 signal — is sent to all source devices.

For studio applications, an important new trend in digital mixing hardware is its incorporation with storage systems.

Where this is not possible (due to the source having no reference input or being at a remote location, for example), the digital signal can be *reclocked* via a sample-rate converter (SRC) that is locked to the house reference. (Again, video engineers will recognize a similarity in concept to the video time base corrector.) The same applies for interfacing digital signals of differing sample rates, such as the digital output of a

CD player at 44.1kHz feeding the input of a digital mixer operating at 48kHz. In this case, the SRC works a bit harder, using buffers to change the signal's sampling rate instead of simply realigning existing samples.

When a digital audio mixer is used in an audio-for-video environment, the facility's DARS generator itself must be referenced to house video black. For pure audio applications, the DARS generator should be locked to any central source, typically the AES3 output of the digital mixer.

Multichannel audio, digital video and other developments in the TV industry will continue to challenge broadcasters and production facilities. The new class of sophisticated audio mixers will only become increasingly more comfortable and valuable in this environment.



Circle (200) on Free Info Card. See also "Audio Mixers - Studio," p.12 of the *BE Buyers Guide*.

### professional services

#### Tower Services Worldwide



- Testing & InspectionsStructural Studies
- Statictural studies
   Static/Dynamic Analyses
   Failure Analyses/Risk
   Assessments
   Location & Height
- Verification

Tel:(408)297-2700 Fax:(408)297-2766



#### DANE E. ERICKSEN, P.E.

Box 280068 San Francisco, CA 94128 707/996-5200 707/996-5280 Fax

#### Stainless, inc. 50 Years of Broadcast Tower Design - Fabrication - Construction

North Wales, PA 19454 Fax

Voice 215-699-4871 215-699-9597

#### East Coast Video Systems

consultants • engineers • systems integrators

3 Mars Court Boonton, N.J. 07005 201.402.0104 Fax: 201.402.0208 www.ecvs.com

on line <mark>in time</mark>

#### **ASSOCIATES**

Strategic Marketing • Public Relations • Advertising

Curtis Chan

nic Relations • Advertising 1307 Shadow Lane, Suite C P.O. Box 5509 Fullerton, CA 92838-0509 Phone: (714) 447-4993 Fax: (714) 578-0284 Pager: (714) 506-1357

#### D.L. MARKLEY

Associates, Inc CONSULTING ENGINEERS

2104 West Moss Ave.

Peoria, Illinois 61604 (309) 673-7511 FAX (309) 673-8128 Member AFCCE

#### WRAYTRANSR.F. SYSTEMS CONSULTING



Specializing in Transmitter/RFSvstem Training, Repair, Alignment

•RF/CATV • Distribution, Design/Installation

P.M. Program Development 306-545-6385

#### NETCOM

STATE OF THE ART ENGINEERING FOR AUDIO AND VIDEO

ENGINEERING DESIGN • CAD DRAFTING SERVICES
CABLE FABRICATION • PRE-WIRED PATCH PANEL RACKS SYSTEMINSTALLATIONS • EQUIPMENT SALES

(201)837-8424

FAX (201) 837-8384 1465 PALISADE AVE TEANECK, NJ 07666

### classified

TRANSMITTERS Pye TVT LDM1211 17.5kw VHF Channel 13, Marconi B7103 12kw VHF Channel 3, CSI FM-250E c/w exciters, Various Frequencies. 306-956-7456

COMPLETE REMOTE MULTI-CAMERA PRO-DUCTION TRUCK. 1989 Ford 350 Econoline, 15-ft, high cube box with roll-up rear door and walk-through doorway. Only 16,000 miles. Ready to do multi-camera production with Sony switcher, Ikegami ITC 735 cameras and Canon lenses, Chyron Scribe CG, color monitors, tape decks, audio mixers, DA's, intercom systems, headsets, cellphones, IFB and much more. Write, call, or e-mail for complete list. This truck cost well over \$100,000 but due to new satellite live truck, we will let this one go for only \$55,000. Contact M.D. Smith or Tom Stinnett at WAAY TV, 1000 Monte Sano Blvd., Huntsville, Alabama 35801, (205) 533-3131 or md@waaytv.com or stinnett@waaytv.com for complete list.

Want more information on advertised products?

Use the Reader Service Card.

TARGA 2000E video editor with 40mb memory with Adobe Premier and Video for Windows. 8X Cdrom \$4,950.00 - new. 804-525-0900.



#### NEW CATALOG

Audio/Video/Data Cable, Accessories, Tape

1-800-999-HAVE

HAVE, INC., Dept. BE Hudson, New York 12534

#### ANTENNA STRUCTURE REGISTRATION SIGNS

F.C.C. ANTENNA 1234567

Mall us your F.C.C. Registration numbe

12"X18" Sign \$75.00

610-458-8418 Call for information

Voice or Fax

ID-ER Antenna Products Thomas Moyer 22 Bryan Wynd Glenmoore, PA

Circle (100) on Free Info Card

May 1997 Broadcast Engineering



UVW, and BVH Beta machines or any machine using Sony BVR-50 controller. Purchased with 1, 2, or 3 modules. With 3 modules. Now availabale for JVC machines - Series 22, 80, 85. \$960



0000 0000000

mounted DB9-F connectors (four controllers. eight devices). EIA RS-422 send and receive. Controls: Twelve lighted pushbuttons for \$980 channel assignment......

#### SCP-10 - Serial 422 Patch Panel 10x10 passive non-normalling serial data patch

panel. Two rack units high. Legend strips and \$350 10 patch cords included.

#### VU2-P - VU/Peak Meter with Phase Indicator - Simultaneous peak and VU

display. Solid state phase indication. Highly readable LED arrays. Adjustable headphone output. Hi-impedance looping inputs...\$890



SPK-2 - Two Channel Audio Monitor Two channel audio confidence monitoring.

Accepts both balanced and unbalanced inputs. Five switchable listening modes. Headphone output with speaker mute \$650.

### classified

**FOR SALE** 





In US and Canada Call: 1-800-DATA-LEE or Fax at 1.888.328.2533

#### Lee Data Communications

2501 Technology Dr., Hayward, CA94545 Tel:(510)785-2900, Fax (510)785-3232. In Canda Call: Telonix at 1.888.835.6649

### \* Studio Exchange \* Burbank

\*\*\*

(818) 840-1351 Fax (818) 840-1354

New and Used Video Equipment

#### Audio/Video Dealer Starring Panasonic & Sony

CALL NOW FOR CURRENT SPECIALS

BUY, SELL, TRADE & CONSIGN 816 N. Victory Blvd. Burbank, CA 91502



#### Glare-Free Viewfinders!

Hoodman guarantees glare-free monitor images in any environment. Hoods sized to fit 2-inch through 21-inch monitors, view-finders and teleprompters can be shipped to you today! For more information, call

(310) 379-6391

P.O. Box 816, Hermosa Beach, CA 902



Circle (101) on Action Card

#### **SERVICES**

#### FULL-TIME TRANSPONDER SPACE AVAILABLE ON INTELSAT 709 C-BAND, 50° WEST

Excellent satellite coverage to distribute your network to head ends and private networks in Canada, US, and Latin America, using Divicom MPEG2-DVB compression (MCPC). Fiber, turn-around, playback, editing, and duplication services are also available from our facilities in New York City.

CALL ALICIA VASQUEZ
@ 212-966-5660
or e-mail at alicia@hitn.org

#### FULL-TIME TRANSPONDER SPACE AVAILABLE ON CABLE SATELLITE

located in the premiere cable neighborhood on SATCOM C-3 at 131 W, using General Instruments DigiCipher II (MPEG-2) video compression system. Your network could be seen using the new digital set-tap technology, improving your network's chance of cable carriage. In addition to transponder space, uplinking, playback, editing, and duplication services are also available from our new digital uplink facility located in Englewoad, CO.

Call Doug Greene @ 303-784-8809 or E-Mail at dougreene@aol.com

#### **EQUIPMENT WANTED**

WANTED TO BUY EQUIPMENT Used Vinten Fulmar Pedestals. Buyer will recondition and pay shipping. Contact Tom Edwards, National Digital Television Center, 4100 E. Dry Creek Road, Littleton, CO 80122. 303-486-3953 Fax 303-486-3891

#### **HELP WANTED**

TELEVISION ASSISTANT CHIEF ENGINEER WVNY-TV has an immediate opening for Assistant Chief Engineer. Candidate must have educational background in broadcast engineering and three years maintenance experience. Need strong interpersonal skills. Duties include: maintaining and trouble shooting transmitter, translators, microwave and studio equipment, including computers, building equipment and all broadcast equipment, ability to work with minimal supervision a must. Please send resumes to: Roland Martel, Chief Engineer, WVNY-TV, 100 Market Square, Burlington, VT 05401. EOE.

EQUIPMENT MAINTENANCE ENGINEER: Full service production/post-production facility seeks component level maintenance engineer. Minimum of three years experience maintaining and trouble shooting analog and digital tape machine, switchers, DVEs and systems. CG/Graphics Operator: Also seeking highly skilled and creative CG/graphics operator to operate Chyron Infinit! for live and pre-taped shows. PC or Mac graphics system knowledge helpful. Top pay and benefits. Mark Miller, TeleVideo Studios, 2040 Crooks Rd., Troy, MI 48084. 810-362-3335 810-362-0600 Fax 810-362-2803

DIRECTOR OF OPERATIONS NBC6 (WCNC-TV), a subsidiary of A.H. Belo Corporation and a growing station located in sunny Charlotte, NC, is currently recruiting for a Director of Operations to manage the station's studio operations, technical maintenance, building facilities, and information systems. We are looking for a hands on, highly motivated, proven leader with a minimum of 10 years news intensive experience in a large market broadcast environment. Microwave, transmitter, building and information systems planning and management knowledge is essential. Broadcast operations and capital budget experience is also necessary. position will also provide a technical and operational liaison with the NBC News Channel. A 4 year degree in Engineering, Business or Communications is preferred. A minimum of a two year technical school with a preference for an ASEE or BSEE is required. Qualified applicants need to send your resume and salary history to: (NO PHONE CALLS, PLEASE) NBC6, Human Resources Department, Re: 97-9, 1001 Wood Ridge Center Drive, Charlotte, NC 28217. EOE/M/F/V/H

ENGINEER/GAME PRODUCER NEEDED! Major College Radio Sports Network is seeking a qualified, full-time engineer/producer. Can you fix things? Maintain radio broadcast equipment? Build a studio? Use a digital editor? Do you have a good ear for production and mixing at game site? For the right person, this is a great job in one of the top places in America to live. Hard workers only please. Send resume to: Mick Mixon, Tar Heel Sports Network, PO Box 3300, Chapel Hill, NC 27515.

TV ASSISTANT CHIEF ENGINEER WHSV-TV, Channel 3, has immediate opening. Must have previous experience in the maintenance, trouble shooting and repair of broadcast television and/or related equipment. Experience with transmitters a plus. Good opportunity for upward mobility with Benedek Broadcasting, 22 station group. Send resume to Tracey Jones, WHSV-TV, P.O. Box TV-3, Harrisonburg, VA 22801. EOE.

### classified

#### HELP WANTED

WNIT-TV, MICHIANA Public Broadcasting Corp., is currently seeking to fill the position of Engineering Supervisor. This position requires 3 to 5 years of broadcast maintenance experience maintaining studio and transmission equipment. Expertise is required in component level repair of video, audio, rf and digital equipment. Knowledge of Macintosh and IBM computers is required. This position entails the supervision and training of engineering personnel. Please send resume and salary history to: Engineering Supervisor Search, WNIT Television, P.O. Box 3434, Elkhart, IN 46515-3434. WNIT is an Equal Opportunity Employer. Women and Minorities are encouraged to apply.

SENIOR BROADCAST ENGINEER extended. The Wright State University Television Center has an immediate opening for a Senior Broadcast Engineer. The individual will install, operate and maintain all video and audio equipment associated with the engineering service areas of the department. Additional duties include analyzing systems failures, diagnosing problems and isolating them to the component level, training staff and students in engineering operations. Requires an Associates Degree in Electronics or at least two years experience as an electronics technician, and 4 years of experience in broadcast engineer, maintenance and operations. Must have good human relations skills and a willingness to work occasional odd hours. Desired qualifications include SBE certification and an FCC license. Send letter of interest, resume, and the names, addresses and phone numbers of 3 professional references by May 31, 1997, to: Director, 104 TV Center, Wright State University, Dayton, OH 45435 EO/AA Employer.

WTMJ-TV, MILWAUKEE has an immediate opening for a broadcast engineer. Candidate must have solid background in electronics, experience with broadcast analog and digital studio and transmitter equipment and strong computer skills. A minimum of five years experience as a broadcast maintenance engineer in a television station environment required. SBE certification a plus. Send or Fax resumes to Randy Price, VP Engineering, Journal Broadcast Group Inc., 720 E. Capitol Drive, Milwaukee, Wisconsin 53212. FAX 414-967-5540. EOE

KNXV-TV/ABC 15 Maintenance Engineer. Start: Immediately. Salary: Commensurate with experience. Send resume to Human with experience. Send resume to Human Resources, 4625 S. 33rd Pl., Phoenix, AZ 85040. Duties: Preventative maintenance and emergency repairs of audio, video and radio frequency (RF), equipment and systems. Emphasis on Betacam SP equipment, Charged Coupled Device (CCD) cameras and miscellaneous News equipment. Install video, audio and RF equipment. Document and keep records of equipment repairs. Requirements: High School Diploma or Equivalent. Two year electronic technical degree or equivalent. Equipment: Familiar with various test instruments, alignment apparatus and knowledge of personal computers. License: Valid driver's license and provide proof of insurability. Skills: Ability to work well with other people. Possess skills of time management and self motivation. Comprehend schematics, mechanical drawings and technical manuals. Able to transport heavy equipment. TELEVI-SION STATION KNXV IS AN EQUAL OPPORTU-NITY EMPLOYER



Sony's Business and Professional Group is seeking the following broadcast professionals:

#### Senior Video Systems Design Engineers

We are looking for seasoned engineers to design large-scale digital audio/video facilities, including floor plans, equipment rack layouts and detailed signal flow diagrams. Candidates must have 5+ years' experience with state-of-the-art analog and digital A/V, production and broadcast facilities, and be especially strong in system-level engineering design and technical problem-solving. Fluency in MS Excel for Windows is required; AutoCAD, Word and Access knowledge is a plus. Team-building, communication skills and the ability to work with minimal supervision are also key. We have both regular and contract positions available, but all require full-time presence at our San Jose facility. Some travel during installation/testing will be required. (Job # CY-BE1)

#### **Project Managers**

Responsible for the management of resources to execute fully integrated broadcast systems. Must be able to complete projects on time and within budget. The ideal candidate will bring 5+ years of project management in broadcast or production systems. (Job # CY-BE2)

#### Senior Marketing Manager

Develop and direct marketing strategy for the broadcast industry. This includes video file server-based automation systems, master control routing switches and related products. Position requires 10+ years of extensive marketing experience in broadcast or other closely related industry. (Job # CY-BE3)

#### Engineering Instructor/ Trainer

Develop and present courses on repairing and maintaining state-of-the-art video equipment and systems. Courses will be constructed around focused objectives and concentrate on hands-on skills development. You must have strong computer skills, BSCS/BSEE with 5 years' experience in the broadcast/professional video industry. (Job# CY-BE4)

#### **Product Support Engineer**

Manage all technical support for products such as Sony's Integrated Duplication Operation, Video Store and Edit Station. You will review all technical documentation, actively problem-solve and act as a liaison between factory design and support, and marketing, field service and product sales. Position requires a BS in EE or CS with 7+ years of experience developing and supporting software-based products and 2+ years with servicing or designing Sony products. (Job # CY-BE5)

Please send your resume, INDICATING CODE OF INTEREST, to: Sony Electronics Inc., Attn: Professional Staffing, MS SJ-2C2, 3300 Zanker Road, San Jose, CA 95134-1901. Fax: (408) 955-5166. E-mail (in ASCII text): si\_jobs@mail.sel.sony.com. For more information, visit our Web site at: http://www.sel.sony.com/HR/ EOE.

SONY

STUDIO TECHNICAL ENGINEER: Installation and maintenance of all studio equipment including switchers, Betacam SP and microwave equipment. Two years of experience in broadcast television maintenance. Associates degree or Military equivalent in Electronics. SBE Certification preferred. 2nd shift position with weekends and overtime as needed. Send resume to: Edgar Woodfin, WSPA-TV, PO Box 1717, Spartanburg, SC 29304. EOE/M/F

BROADCAST ENGINEER Immediate opening in Pueblo, Colorado. Must have 2-3 years experience in television maintenance. Strong electronics background, good working knowledge of Video and MII format, and RF experience needed. Must have a General Radio Telephone FCC license or SBE certification. Send resume to: KOAA-TV, Attn: Chief Engineer, 2200 7th Avenue, Pueblo, CO 81003. EOE.

### classified

**HELP WANTED** 

#### WE PLACE ENGINEERS USA & WORLDWIDE



KEYSTONE INT'L., INC. 16 Laflin Road, Suite 900 Pittston, PA 18640, USA

Fax (717) 654-5765 • Phone (717) 655-7143 E-mail: keyjobs@keystone.microserve.com



#### MAINTENANCE ENGINEERS

QVC, Inc., the nation's preeminent electronic retailer, is looking for talented television broadcast engineers to maintain and support our fast-paced technical facility

QVC has excellent opportunities available for Maintenance Engineers with 2-3 years experience repairing Sony and Grass Valley Broadcast equipment. Detailed knowledge of serial digital systems, Digital Betacam, Graphics generators, Non Linear Editors and Satellite Uplink systems is a plus. Duties also include technical Support in a live show environment. FCC license and/or SBE certification preferred

QVC has initiated one of the most ambitious expansions in our history. If you fit the above description and are a self-starter, you owe it to yourself to contact us.

We offer a compensation plan befitting a company of our stature by including a very competitive salary and comprehensive benefits package. To apply, please forward your resume and salary requirements to: QVC, Inc. Human Resources - AMS/BE/BE 1365 Enterprise Drive, West Chester, PA 19380-0844. Fax. (610) 701- 1368 Equal Opportunity Employer. Drug Free/Smoke Free Work Environment Pre-employment drug screening required



Post a job opening and promote your company!

Advertise in the Help Wanted Section
of Broadcast Engineering!

Call Jeff at 800-896-9939

#### **Uplink Engineer**

TCI's Broadcast Satellite Uplink Center is growing from 275 uplinked services to 400. We need technicians to construct and operate this state of the art facility. Several positions available with responsibilities and compensation dependent on qualifications. Experience with digital video, computer based control systems, RF and broadcast operations desired. SBE, SCTE certification preferred.

#### **Uplink Draftsperson**

TCI's National Digital TV Center is seeking CAD draftsperson to set up and administer documentation and planning documentation. Experience with video and broadcast operations desired. SBE, SCTE certification preferred.

Drug and background check will be required for employment. Successful applicants needing an accommodation for the interview should inform manager at time of contact. Send resume with salary requirements to: TCI National Digital Television Center, Attn: Office 105, 4100 E. Dry Creek Rd., Littleton, CO 80122, fax 303-486-3891. EOE.



TELEVISION STUDIO MAINTENANCE ENGINEER KSTP TV is looking for someone to perform first line and final diagnosis and repair of Studio Television Equipment problems. Minimum of four years experience in the repair and maintenance of Television Studio Broadcast Equipment. Experience in the assembly, setup, and troubleshooting of MSDOS and/or Macintosh personal computers. Completion of a college or technical institute course of studies in Television Technologies or another related technical area or equivalent experience. Submit resumes to: Human Resources, KSTP TV Job #30-97, 3415 University Ave., St. Paul, MN 55114. Please include Job #. No Telephone Calls Please. AN EQUAL OPPORTUNITY EMPLOYER.

SAN DIEGO'S PUBLIC BROADCAST STATION KPBS, seeks a TV studio maintenance engineer for new state-of-the-art production and broadcast technical plant currently under construction. Candidate should be serviceoriented, self-starter, skilled and experienced in all aspects of television engineering including installation and maintenance of studio equipment, both analog and digital. High degree of computer literacy and proficiency in microprocessor and digital communications technologies is desired. Two years of maintenance experience in broadcast or high end production environment required. Salary commensurate with experience, knowledge and skills. Salary range: \$2840 - \$3757 per month. Applications and full position description are available: San Diego State University, Personnel Services, 3rd Floor Administration Building, 5500 Campanile Drive, San Diego, CA 92182-1625. Specify job: KPBS -Equipment Technician II. Recruitment closes on Friday, May 30, 1997. SDSU is an equal opportunity employer and does not discriminate against persons on the basis of race, religion, national origin, sexual orientation,

UPLINK ENGINEER TCI's Broadcast Satellite Uplink Center is growing from 275 uplinked services to 400. We need technicians to construct and operate this state of the art facility. Several positions available with responsibilities and compensation dependent on qualifications. Experience with digital video, computer based control systems, RF and broadcast operations desired. DBE, SCTE certification preferred. Drug and background check will be required for employment. Send resume with salary requirements to: TCI National Digital Television Center, Attn: Office 105, 4100 E. Dry Creek Rd., Littleton, CO 80122, or fax to 303-486-3891. EOE.

gender, marital status, age or disability.

CHIEF ENGINEER: Dominant Gulf Coast affiliate seeks a chief engineer who can lead us into the digital future. The successful candidate will have excellent technical and leadership skills plus a thorough knowledge of broadcast equipment, including RF transmission systems. Requirements are an FCC license, college or technical degree (or equivalent experience), plus at least 10 years broadcast engineering experience. Send letter, resume, references and salary requirements to Veronica Bilbo, EEO Officer, KPLC-TV, P.O. Box 1490, Lake Charles, LA 70602. EOE.

BENCH ENGINEERS/TECHNICIANS needed in Albuquerque and Burbank. Need 2 years video experience and be familiar with systems. Bench and Video engineers needed in Dallas. Bench engineer needs 1-2 years video experience, Video engineer needs at least 3 years video experience and must be willing to travel. Salary DOE. Benefits package. Send resumes to 200 Union Bower Court, Ste. 220, Irving, TX 75061.

TELEVISION CHIEF ENGINEER Growing NBC affiliate seeks qualified "hands on" engineer to assume the role of Chief Engineer. Requirements include: FCC General license, experience with UHF transmitter, studio equipment, and video tape maintenance. Excellent opportunity with growing, aggressive station. EOE. Resumes to David Boyer, WICD, 250 S. Country Fair Dr., Champaign, IL 61821.

### ad index

AAVSDiv of Sencore 47 31 800-769-AAVS MCG LUPS Systems 32 16 714-557-1636 ADC Telecommunications 81 49 800-366-3891 MohawA/CDT 98 56 500-537-9961 ADC Telecommunications 1031 15 9.7 8 800-281-266 Myat 129 67 201-767-5380 ASC Audio Video Corporation 71 11 818-843-7004 National Digital TV 55 20 303-486-3953 Audio Precision 93 47 800-231-7350 Nacomm Inc. 88.129 39, 68 908-852-3700 Audio Precision 93 47 800-231-7350 Nacomm Inc. 88.129 39, 68 908-852-3700 Cdetics, Inc. 99 82 800-243-2001 Beck Associates 137 100 512-388-9777 Opamp Labs, Inc. 108 62 213-934-3566 BekH Photo - Video 132-135 80, 81 800-947-9928 Panasonic Broadcast & TV 19-26 800-524-0864 Philips Broadcast Technology 77 7 Phinacle Systems Inc. 95 53 415-526-1600 Prime Image Inc. 87 41 801-272-5352 Capitol Technologies 130 71 202-723-2278 Quartel 111 13 203-656-3100 Clear-Com Intercom Systems 69 37 510-527-6666 Sanix Corporation 107 57 - 908-677-3000 Cormark Communications, Inc. 85 52 215-822-0777 SCEC Labs 113 64 800-229-2332 Communications Specialties 111 25 516-273-0404 Selco Products Co. 113 64 800-229-332 Corporation 107 57 - 908-677-3000 DNF Industries 130 72 818-252-0198 Snell & Wilcox Itd. 40-41 10 - 408-260-1000 DNF Industries 130 72 818-252-0198 Snell & Wilcox Itd. 40-41 10 - 408-260-1000 DNF Industries 130 73 305-47-7003 Snell & Wilcox Itd. 40-41 10 - 408-260-1000 DNF Industries 130 69 818-355-366 Technologies 20 2 8 800-548-5499 Snow Julia Scientific 203-24-2455 Snell & Wilcox Itd. 40-41 10 - 408-260-1000 DNF Industries 130 73 305-47-7003 Telefronics Inc. 203-27-2655 Herman Electronics Inc. 31 10 310-379-5391 Telefronics Inc. 203-27-2655 Pherman Electronics Inc. 31 10 310-379-5391 Telefronics Inc. 203-27-2655 Pherman Electronics Inc. 31 14 800-453-8782 Pherman Electronics Inc. 31 15 888-8819-17 Videotek, Inc. 113 15 888-883-885-600 Pherman Electronics Inc. 31 15 880-383-8800 Pherman Electronics Inc. 31 16 800-231-9673 Vivilent Inc. 31 15 880-383-883-800 Pherman Electronics Inc. 31 17 800-472-2655 Pherman Electronics Inc. 31 17 800-472-2655 Pherm	Page Number	Reader Service Advertiser Number Hotline	Page Number	Reader Service Advertiser Number Hotline
ADC Telecommunications . 103, 131 59, 75 800-726-4266 ASC Audio Video Corporation . 7 11 818-843-7004 National Digital TV . 55 20 . 303-4466-3953 Audio Precision	AAVS/Div of Sencore 47	31 800-769-AAVS	MGE UPS Systems32	16 714-557-1636
ASC Audio Video Corporation 7 11 818-843-7004 National Digital TV 55 20 333-486-3953 Audio Precision 93 47 800-231-7350 Naccomm Inc. 88,129 39, 68 908-852-3700 BAF Communications Corp. 130 70 407-324-8250 Octeics, Inc. 99 82 800-243-2010 BAF Communications Corp. 131 700 512-388-9777 Opamp Labs, Inc. 108 62 213-934-3566 Beck Associates 131 100 512-388-9777 Opamp Labs, Inc. 108 62 213-934-3566 Beck Associates 132-135 80, 81 800-947-9928 Panasonic Broadcast & TV 19-26 800-524-0864 Broadcast Technology 27 7 Philips Broadcast Elevision 37, 39 18, 9 800-962-4287 Broadcast Video Systems Ltd. 109 66 905-764-1584 Pinnacle Systems Inc. 57 13 14 52-26-1600 Prime Image Inc. 67 14 801-272-3532 Capitol Technologies 130 71 202-723-2278 Quantel 11 13 203-656-3100 Quivi & Garlia Capaba	ADC Telecommunications 81	49 800-366-3891	Mohawk/CDT98	56 508-537-9961
Audio Precision         93         47         800-231-7350         Nucomm Inc         88, 129         39, 68         908-852-3700           BAF Communications Corp.         130         70         407-324-8250         Odetics, Inc.         99         82         800-243-2001           Beck Associates         137         100         512-388-9777         Opamp Labs, Inc.         108         62         213-934-356           BRH Photo - Video         132-135         80, 81         800-947-9928         Panasonic Broadcast Ev         196         60         805-244-864           Broadcast Video Systems Ltd.         109         60         905-764-1584         Prinnacle Systems Inc.         95         3         415-526-1600           Canor USA Broadcast Lens         5         5         201-816-2900         Prime Image Inc.         87         41         801-272-5322           Capitol Technologies         130         71         202-273-2278         Quantel         111         13         6,77         913-272-3656           Clear-Com Intercom Systems         69         37         510-527-6666         Sanix Corporation         107         57         708-677-3000           Cornex Electro Systems         113         25         516-227-3040         Scicc Products C	ADC Telecommunications 103, 131	59, 75 800-726-4266	Myat 129	67 201-767-5380
BAF Communications Corp.         130         70         407-324-8250         Odetics, Inc.         99         82         800-243-2001           Bekh Associates         137         100         512-388-9777         Opamp Labs, Inc.         108         62         213-934-3566           B&H Photo - Video         132-135         80, 81         800-947-9928         Panasonic Broadcast & TV         19-26         800-524-0864           Broadcast Video Systems Ltd.         109         60         905-764-1584         Prinacle Systems Inc.         95         53         415-526-1600           Canon USA Broadcast Lens         5         201-816-2900         Prime Image Inc.         87         41         801-272-5352           Capitol Technologies         130         71         202-723-2278         Quantel         11         13         203-656-3100           Clark Wire & Cable         96         43         800-CABLE-IT         QuVis         67,131         36,77         708-677-3000           Clear-Com Intercom Systems         69         37         510-527-6666         Sanic Corporation         107         7         4         800-288-8606           Communications Specialities         111         25         516-2273-0404         Selco Products Co.         113	ASC Audio Video Corporation 7	11 818-843-7004	National Digital TV55	20 303-486-3953
Beck Associates         137         100         512-388-9777         Opamp Labs, Inc.         108         62         213-934-3566           B&H Photo - Video         132-135         80, 81         800-947-9928         Phanasonic Broadcast RTV         19-26         800-524-0864           Broadcast Video Systems Ltd         109         60         905-764-1584         Philips Broadcast Television         37, 31         18, 9         800-962-4267           Canon USA Broadcast Lens         5         5         201-816-2900         Prime Image Inc.         .87         41         .801-272-3532           Capitol Technologies         130         71         202-723-2278         Quantel         .11         13         .203-656-3100           Clark Wire & Cable         96         43         800-CABLE-IT         QuVis         67, 131         36, 77         913-272-3556           Clear-Com Intercom Systems         69         37         510-527-6666         Sanix Corporation         107         57         708-677-3000           Comark Communications Speciallies         111         25         516-273-0404         Selco Products Co.         113         64         800-229-2332           Conex Electro Systems         133         36         36-273-44323         Snell & Wilcox Ltd	Audio Precision	47 800-231-7350	Nucomm Inc 88, 129	39, 68 908-852-3700
B&H Photo - Video         132:135         80, 81         800-947-9928         Panasonic Broadcast & TV         19-26         800-524-0864           Broadcast Technology         27         7         Philips Broadcast Television         37, 39         18, 9         800-962-4287           Broadcast Video Systems Ltd.         109         60         905-764-1584         Pinnacle Systems Inc.         95         53         415-526-1600           Capitol Technologies         130         71         202-723-2278         Quantel         111         13         203-656-3100           Clark Wire & Cable         96         43         800-CABLE-IT         QuVis         67, 131         36, 77         913-272-3656           Clear-Com Intercom Systems         69         37         510-527-6666         Sanix Corporation         107         57         708-677-3000           Comark Communications, Inc.         85         52         215-822-0777         SCEC         117         74         800-288-8606           Comex Electro Systems         113         63         360-734-4323         Snell & Wilcox Ltd.         15-17         6         408-260-1000           DNF Industries         130         72         818-252-0198         Snell & Wilcox Ltd.         40-41         10	BAF Communications Corp 130	70 407-324-8250	Odetics, Inc	82 800-243-2001
Broadcast Technology         27         7         Philips Broadcast Television         37,39         18,9         800-962-4287           Broadcast Video Systems Ltd.         109         60         905-764-1584         Pinnacle Systems Inc.         95         53         415-526-1600           Canon USA Broadcast Lens         5         5         201-816-2900         Prime Image Inc.         87         41         801-272-5352           Capitol Technologies         130         71         202-723-2278         Quantel         111         13         203-656-3100           Clark Wire & Cable         96         43         800-CABLE-IT         QuVis         66,7131         36,77         913-272-3552           Comark Communications, Inc.         65         52         215-822-0777         SCEC         117         74         800-288-8606           Comex Electro Systems         113         63         360-734-4323         Snell & Wilcox Ltd.         151-17         6         408-260-1000           Direct TV.         70         24         Seco Products Co.         113         64         800-229-2332           Conex Electro Systems         130         72         818-252-0198         Smell & Wilcox Ltd.         404-11         10         408-260-1000	Beck Associates 137	100 512-388-9777	Opamp Labs, Inc 108	62 213-934-3566
Broadcast Video Systems Ltd.         109         60         905-764-1584         Pinnacle Systems Inc.         95         53         415-526-1600           Canon USA Broadcast Lens         5         201-816-2900         Prime Image Inc.         87         41         801-272-5352           Capitol Technologies         130         71         202-723-2278         Quantel         11         13         203-656-3100           Clar KWire & Cable         96         43         800-CABLE-IT         QuVis         67,131         36,77         913-272-3656           Clear-Com Intercom Systems         69         37         510-527-6666         Sanix Corporation         107         57         708-6677-3000           Comark Communications, Inc.         85         52         215-822-0777         SCEC         117         74         800-288-866           Comex Electro Systems         113         63         360-734-4323         Snell & Wilcox Ltd.         15-17         6         408-260-1000           Direct TV         70         24         Snell & Wilcox Ltd.         404-1         10         408-260-1000           DNF Industries         130         72         818-252-0198         Snell & Wilcox Ltd.         82-83         50         408-260-1000      <	B&H Photo - Video 132-135	80, 81 800-947-9928	Panasonic Broadcast & TV 19-26	800-524-0864
Canon USA Broadcast Lens         5         201-816-2900         Prime Image Inc.         87         41         801-272-5352           Capitol Technologies         130         71         202-723-2278         Quantel         11         13         203-656-3100           Clark Wire & Cable         96         43         800-CABLE-IT         QuVis         67,131         36,77         913-272-3656           Clear-Com Intercom Systems         69         37         510-527-6666         Sanix Corporation         107         57         708-677-3000           Comark Communications, Inc.         85         52         215-822-0777         SCEC         117         74         800-288-8606           Comex Electro Systems         113         63         360-734-4323         Snell & Wilcox Ltd.         15-17         6         408-260-1000           Direct TV         70         24         Snell & Wilcox Ltd.         40-41         10         408-260-1000           DNF Industries         130         72         818-252-0198         Snell & Wilcox Ltd.         64-65         35         408-260-1000           DRS Technologies         80         28         Sony Business & Professional 52-53,79         800-635-800           ESE         111         26	Broadcast Technology27	7	Philips Broadcast Television 37, 39	18, 9 800-962-4287
Capitol Technologies         130         71         202-723-2278         Quantel         11         13         203-656-3100           Clark Wire & Cable         96         43         800-CABLE-IT         Qu/vis         67, 131         36, 77         913-272-3656           Clear-Corn Intercom Systems         69         37         510-527-6666         Sanix Corporation         107         57         708-677-3000           Communications, Inc.         85         52         215-822-0777         SCEC         117         74         800-288-8606           Communications Specialties         111         25         516-273-0404         Selco Products Co.         113         64         800-229-2332           Conex Electro Systems         130         33         360-734-4323         Snell & Wilcox Ltd.         15-17         6         408-260-1000           Direct TV         70         24         Snell & Wilcox Ltd.         40-41         10         408-260-1000           DNF Industries         130         72         818-252-0198         Snell & Wilcox Ltd.         40-45         35         408-260-1000           DNF Industries         130         28         800-548-5489         Sony Business & Professional 5-25,379         800-60-260         400-242-203	Broadcast Video Systems Ltd 109	60 905-764-1584	Pinnacle Systems Inc 95	53 415-526-1600
Clark Wire & Cable         96         43         800-CABLE-IT         QuVis         67, 131         36, 77         913-272-3656           Clear-Com Intercom Systems         69         37         510-527-6666         Sanix Corporation         107         57         708-677-3000           Comark Communications, Inc.         85         52         215-822-0777         SCEC         117         74         800-288-8606           Communications Specialties         111         25         516-273-0404         Selco Products Co.         113         64         800-228-2332           Conex Electro Systems         113         63         360-734-4323         Snell & Wilcox Ltd.         15-17         6         408-260-1000           Direct TV         70         24         Snell & Wilcox Ltd.         40-41         10         408-260-1000           DNF Industries         130         72         818-252-0198         Snell & Wilcox Ltd.         64-65         35         408-260-1000           DWarcell USA         29         8         800-548-5489         Sony Business & Professional .52-53, 79         800-635-SONY           ESE         111         26         310-322-2136         Sony Electronics Inc.         39         42         800-TDK-TAPE <t< td=""><td>Canon USA Broadcast Lens5</td><td>5 201-816-2900</td><td>Prime Image Inc 87</td><td>41 801-272-5352</td></t<>	Canon USA Broadcast Lens5	5 201-816-2900	Prime Image Inc 87	41 801-272-5352
Clear-Com Intercom Systems         69         37         510-527-6666         Sanix Corporation         107         57         708-677-3000           Comark Communications, Inc.         .85         52         .215-822-0777         SCEC         .117         74         .800-288-8606           Communications Specialties         .111         25         .516-273-0404         Selco Products Co         .113         64         .800-229-2332           Conex Electro Systems         .113         63         .360-734-4323         Snell & Wilcox Ltd.         .15-17         6         .408-260-1000           Direct TV         .70         24         .5nell & Wilcox Ltd.         .40-41         10         .408-260-1000           DNF Industries         .130         72         .818-252-0198         .5nell & Wilcox Ltd.         .64-83         .50         .408-260-1000           DNF Industries         .80         .80         .800-548-5489         .5nell & Wilcox Ltd.         .62-83         .50         .408-260-1000           Duracell USA         .29         .8         .800-548-5489         .5ony Business & Professional .52-53, 79         .800-635-SONY           Estel USA         .75         .38         .415-855-0400         .7ascam/Teac America, Inc.         .97         .55	Capitol Technologies	71 202-723-2278	Quantel11	13 203-656-3100
Comark Communications, Inc.         85         52         215822-0777         SCEC         117         74         800-288-8666           Communications Specialties         111         25         516-273-0404         Selco Products Co.         113         64         800-229-2332           Conex Electro Systems         113         63         360-734-4323         Snell & Wilcox Ltd.         15-17         6         408-260-1000           Direct TV         70         24         Snell & Wilcox Ltd.         40-41         10         408-260-1000           DNF Industries         130         72         818-252-0198         Snell & Wilcox Ltd.         64-65         35         408-260-1000           DNF Industries         130         72         818-252-0198         Snell & Wilcox Ltd.         64-65         35         408-260-1000           DNF Industries         130         72         818-252-0198         Snell & Wilcox Ltd.         64-65         35         408-260-1000           DNF Industries         130         28         800-548-5489         Sony Business & Professional .52-53,79         800-635-5010           ESE         111         26         310-322-2136         Sony Electronics Inc.         34-34         360-63-55-5010         712-75-76-70         71	Clark Wire & Cable96	43 800-CABLE-IT	QuVis 67, 131	36, 77 913-272-3656
Communications Specialities         111         25         516-273-0404         Selco Products Co.         113         64         800-229-2332           Conex Electro Systems         113         63         360-734-4323         Snell & Wilcox Ltd.         15-17         6         408-260-1000           Direct TV         70         24         Snell & Wilcox Ltd.         40-41         10         408-260-1000           DNF Industries         130         72         818-252-0198         Snell & Wilcox Ltd.         64-65         35         408-260-1000           DNF Industries         80         28         Snell & Wilcox Ltd.         62-83         50         408-260-1000           DUracell USA         29         8         800-548-5489         Sony Business & Professional . 52-53,79         800-635-SONY           ESE         111         26         310-322-2136         Sony Electronics Inc.         34-35         408-955-5493           Euphonix         75         38         415-855-0400         Tascam/Teac America, Inc.         97         55         213-726-0303           Genther Communications         63         34         800-945-7730         TDK Electronics Corp.         89         42         800-TDK-TAPE           Harris Corp,/Broadcast Div.	Clear-Com Intercom Systems 69	37 510-527-6666	Sanix Corporation 107	57 708-677-3000
Conex Electro Systems         113         63         360-734-4323         Snell & Wilcox Ltd.         15-17         6         408-260-1000           Direct TV         70         24         Snell & Wilcox Ltd.         40-41         10         408-260-1000           DNF Industries         130         72         818-252-0198         Snell & Wilcox Ltd.         64-65         35         408-260-1000           DRS Technologies         80         28         Snell & Wilcox Ltd.         62-83         50         408-260-1000           Duracell USA         29         8         800-548-5489         Sony Business & Professional . 52-53, 79         800-635-SONY           ESE         111         26         310-322-2136         Sony Electronics Inc.         34-35         408-955-5493           Euphonix         75         38         415-855-0400         Tascam/Teac America, Inc.         .97         55         213-726-0303           Gentner Communications         63         34         800-945-7730         TDK Electronics Corp.         89         42         800-TDK-TAPE           Harris Corp/Broadcast Div.         .3         4         606-282-4800         Tektronix Inc./Profile         .59         22         503-627-2695           Henry Engineering	Comark Communications, Inc 85	52 215-822-0777	SCEC 117	74 800-288-8606
Direct TV         70         24         Snell & Wilcox Ltd.         40-41         10         408-260-1000           DNF Industries         130         72         818-252-0198         Snell & Wilcox Ltd.         64-65         35         408-260-1000           DRS Technologies         80         28         Snell & Wilcox Ltd.         82-83         50         408-260-1000           Duracell USA         29         8         800-548-5489         Sony Business & Professional 52-53, 79         800-635-SONY           ESE         111         26         310-322-2136         Sony Electronics Inc.         34-35         408-955-5493           Euphonix         75         38         415-855-0400         Tascam/Teac America, Inc.         97         55         213-726-0303           Gentner Communications         63         34         800-945-7730         TDK Electronics Corp.         89         42         800-TDK-TAPE           Harris Corp/Broadcast Div.         3         4         606-282-4800         Tektronix Inc./Profile         59         22         503-627-2695           Hemry Engineering         130         69         818-355-3656         Tektronix Inc./GVG         56-57         21         503-627-2695           Heman Electronics         130	Communications Specialties 111	25 516-273-0404	Selco Products Co 113	64 800-229-2332
DNF Industries         130         72         818-252-0198         Snell & Wilcox Ltd.         64-65         35         408-260-1000           DRS Technologies         80         28         Snell & Wilcox Ltd.         82-83         50         408-260-1000           Duracell USA         29         8         800-548-5489         Sony Business & Professional . 52-53, 79         800-635-SONY           ESE         111         26         310-322-2136         Sory Electronics Inc.         34-35         408-955-5493           Euphonix         75         38         415-855-0400         Tascam/Teac America, Inc.         97         55         213-726-0303           Gentner Communications         63         34         800-945-7730         TDK Electronics Corp.         89         42         800-TDK-TAPE           Harris Corp/Broadcast Div.         3         4         606-282-4800         Tektronix Inc./Profile         59         22         503-627-2695           Hemry Engineering         130         69         818-355-3656         Tektronix Inc./GVG         56-57         21         503-627-2695           Herman Electronics         130         73         300-762-6405         Telect Inc.         33         17         509-926-6000           Hoodman Corpo	Conex Electro Systems 113	63 360-734-4323	Snell & Wilcox Ltd 15-17	6 408-260-1000
DRS Technologies         80         28         Snell & Wilcox Ltd.         82-83         50         408-260-1000           Duracell USA         29         8         800-548-5489         Sony Business & Professional . 52-53, 79         800-635-SONY           ESE         111         26         310-322-2136         Sory Electronics Inc.         34-35         408-955-5493           Euphonix         75         38         415-855-0400         Tascam/Teac America, Inc.         97         55         213-726-0303           Gentner Communications         63         34         800-945-7730         TDK Electronics Corp.         89         42         800-TDK-TAPE           Harris Corp/Broadcast Div.         3         4         606-282-4800         Tektronix Inc./Profile         59         22         503-627-2695           Hemy Engineering         130         69         818-355-3656         Tektronix Inc./GVG         56-57         21         503-627-2695           Herman Electronics         130         73         300-762-6405         Telect Inc.         33         17         509-926-6000           Hoodman Corporation         138         101         310-379-6391         Trompeter Electronics         112         45, 46         818-707-2020           Ikeg	Direct TV 70	24	Snell & Wilcox Ltd 40-41	10 408-260-1000
Duracell USA         29         8         800-548-5489         Sony Business & Professional . 52-53, 79         800-635-SONY           ESE         111         26         310-322-2136         Sory Electronics Inc.         34-35         408-955-5493           Euphonix         75         38         415-855-0400         Tascam/Teac America, Inc.         97         55         213-726-0303           Gentner Communications         63         34         800-945-7730         TDK Electronics Corp.         89         42         800-TDK-TAPE           Harris Corp/Broadcast Div.         3         4         606-282-4800         Tektronix Inc./Profile         59         22         503-627-2695           Henry Engineering         130         69         818-355-3656         Tektronix Inc./GVG         56-57         21         503-627-2695           Herman Electronics         130         73         305-477-0063         Tektronix Inc./Measurement         61         503-627-2695           Hitachi Denshi America         71         27         800-762-6405         Telect Inc.         33         17         509-926-6000           Hoodman Corporation         138         101         310-379-6391         Trompeter Electronics         112         45, 46         818-707-2020	DNF Industries 130	72 818-252-0198	Snell & Wilcox Ltd 64-65	35 408-260-1000
ESE         111         26         310-322-2136         Sony Electronics Inc.         34-35         408-955-5493           Euphonix         75         38         415-855-0400         Tascam/Teac America, Inc.         97         55         213-726-0303           Gentner Communications         63         34         800-945-7730         TDK Electronics Corp.         89         42         800-TDK-TAPE           Harris Corp/Broadcast Div.         3         4         606-282-4800         Tektronix Inc./Profile         59         22         503-627-2695           Henry Engineering         130         69         818-355-3656         Tektronix Inc./GVG         56-57         21         503-627-2695           Herman Electronics         130         73         305-477-0063         Tektronix Inc./Measurement         61         503-627-2695           Hitachi Denshi America         71         27         800-762-6405         Telect Inc.         33         17         509-926-6000           Hoodman Corporation         138         101         310-379-6391         Trompeter Electronics         112         45, 46         818-707-2020           Ikegami Electronics Inc.         9         12         201-368-9171         Utah Scientific         13         14         800-4	DRS Technologies 80	28	Snell & Wilcox Ltd 82-83	50 408-260-1000
Euphonix         75         38         415-855-0400         Tascam/Teac America, Inc.         97         55         213-726-0303           Gentner Communications         63         34         800-945-7730         TDK Electronics Corp.         89         42         800-TDK-TAPE           Harris Corp/Broadcast Div.         3         4         606-282-4800         Tektronix Inc./Profile         59         22         503-627-2695           Henry Engineering         130         69         818-355-3656         Tektronix Inc./GVG         56-57         21         503-627-2695           Herman Electronics         130         73         305-477-0063         Tektronix Inc./Measurement         61         503-627-2695           Hitachi Denshi America         71         27         800-762-6405         Telect Inc.         33         17         509-926-6000           Hoodman Corporation         138         101         310-379-6391         Trompeter Electronics         112         45, 46         818-707-2020           Ikegami Electronics Inc.         9         12         201-368-9171         Utah Scientific         13         14         800-453-8782           IMMAD Broadcast Services         94         54         888-69-IMMAD         VDP Inc.         103,129	Duracell USA 29	8 800-548-5489	Sony Business & Professional . 52-53, 79	800-635-SONY
Gentner Communications         63         34         800-945-7730         TDK Electronics Corp.         89         42         800-TDK-TAPE           Harris Corp/Broadcast Div.         3         4         606-282-4800         Tektronix Inc./Profile         59         22         503-627-2695           Henry Engineering         130         69         818-355-3656         Tektronix Inc./Profile         56-57         21         503-627-2695           Herman Electronics         130         73         305-477-0063         Tektronix Inc./Measurement         61         503-627-2695           Hitachi Denshi America         71         27         800-762-6405         Telect Inc.         33         17         509-926-6000           Hoodman Corporation         138         101         310-379-6391         Trompeter Electronics         112         45, 46         818-707-2020           Ikegami Electronics Inc.         9         12         201-368-9171         Utah Scientific         13         14         800-453-8782           IMMAD Broadcast Services         94         54         888-69-IMMAD         VDP Inc.         103,129         58, 78         800-VIDCAD-6           ITVS         101         51         219-633-220         Video Media Inc.         91         4	ESE 111	26 310-322-2136	Sony Electronics Inc 34-35	408-955-5493
Harris Corp/Broadcast Div. 3 4 606-282-4800 Tektronix Inc./Profile 59 22 503-627-2695 Henry Engineering 130 69 818-355-3656 Tektronix Inc./GVG 56-57 21 503-627-2695 Herman Electronics 130 73 305-477-0063 Tektronix Inc./Measurement 61 503-627-2695 Hitachi Denshi America 71 27 800-762-6405 Telect Inc. 33 17 509-926-6000 Hoodman Corporation 138 101 310-379-6391 Trompeter Electronics 112 45, 46 818-707-2020 Ikegami Electronics Inc. 9 12 201-368-9171 Utah Scientific 13 14 800-453-8782 IMMAD Broadcast Services 94 54 888-69-IMMAD VDP Inc. 103,129 58, 78 800-VIDCAD-6 ITVS 101 51 219-633-220 Video Media Inc. 91 44 408-227-9977 Jampro Antennas, Inc. 74 30 916-383-1177 Videotek, Inc. 143 2 800-800-5719 JVC Professional Products Co, 51 33 800-JVC-5825 Vinten Inc. 31 15 888-383-6836 JVC Professional Products Co, 72-73 29 800-JVC-5825 VYXV 48-49 32 918-588-5760 Larcan 119 65 303-665-8000 Wheatstone Corporation 2 1 315-452-5000 Leitch Incorporated 131 76 800-231-9673 Winsted Corporation 70, 131 23, 79 800-447-2257 Leitch Incorporated 144 3 800-231-9673 Zero Stantron Enclosures 108 61 800-821-0019 Louth Automation 43 19 415-843-3665 360 Systems 77 40 818-991-0360	Euphonix75	38 415-855-0400	Tascam/Teac America, Inc 97	55 213-726-0303
Henry Engineering         130         69         818-355-3656         Tektronix Inc./GVG         56-57         21         503-627-2695           Herman Electronics         130         73         305-477-0063         Tektronix Inc./Measurement         61         503-627-2695           Hitachi Denshi America         71         27         800-762-6405         Telect Inc.         33         17         509-926-6000           Hoodman Corporation         138         101         310-379-6391         Trompeter Electronics         112         45, 46         818-707-2020           Ikegami Electronics Inc.         9         12         201-368-9171         Utah Scientific         13         14         800-453-8782           IMMAD Broadcast Services         94         54         888-69-IMMAD         VDP Inc.         103,129         56,78         800-VIDCAD-6           ITVS         101         51         219-633-220         Video Media Inc.         91         44         408-227-9977           Jampro Antennas, Inc.         74         30         916-383-1177         Videotek, Inc.         143         2         800-800-5719           JVC Professional Products Co.         51         33         800-JVC-5825         Vinten Inc.         31         15	Gentner Communications 63	34 800-945-7730	TDK Electronics Corp89	42 800-TDK-TAPE
Herman Electronics         130         73         305-477-0063         Tektronix Inc./Measurement         61         503-627-2695           Hitachi Denshi America         71         27         800-762-6405         Telect Inc.         33         17         509-926-6000           Hoodman Corporation         138         101         310-379-6391         Trompeter Electronics         112         45, 46         818-707-2020           Ikegami Electronics Inc.         9         12         201-368-9171         Utah Scientific         13         14         800-453-8782           IMMAD Broadcast Services         .94         54         888-69-IMMAD         VDP Inc.         103,129         58,78         800-VIDCAD-6           ITVS         101         51         219-633-220         Video Media Inc.         91         44         408-227-9977           Jampro Antennas, Inc.         .74         30         916-383-1177         Videotek, Inc.         143         2         800-800-5719           JVC Professional Products Co.         .51         33         800-JVC-5825         Vinten Inc.         31         15         888-383-6836           JVC Professional Products Co.         .72-73         29         800-JVC-5825         VYXV         48-49         32	Harris Corp./Broadcast Div	4 606-282-4800	Tektronix Inc./Profile59	22 503-627-2695
Hitachi Denshi America 71 27 800-762-6405 Telect Inc. 33 17 509-926-6000 Hoodman Corporation 138 101 310-379-6391 Trompeter Electronics 112 45, 46 818-707-2020 Ikegami Electronics Inc. 9 12 201-368-9171 Utah Scientific 13 14 800-453-8782 IMMAD Broadcast Services 94 54 888-69-IMMAD VDP Inc. 103,129 58, 78 800-VIDCAD-6 ITVS 101 51 219-633-220 Video Media Inc. 91 44 408-227-9977 Jampro Antennas, Inc. 74 30 916-383-1177 Videotek, Inc. 143 2 800-805-719 JVC Professional Products Co. 51 33 800-JVC-5825 Vinten Inc. 31 15 888-383-6836 JVC Professional Products Co. 72-73 29 800-JVC-5825 VYXV 48-49 32 918-588-5760 Larcan 119 65 303-665-8000 Wheatstone Corporation 2 1 315-452-5000 Leitch Incorporated 131 76 800-231-9673 Winsted Corporation 70, 131 23, 79 800-447-2257 Leitch Incorporated 144 3 800-231-9673 Zero Stantron Enclosures 108 61 800-821-0019 Louth Automation 43 19 415-843-3665 360 Systems 77 40 818-991-0360	Henry Engineering130	69 818-355-3656	Tektronix Inc./GVG 56-57	21 503-627-2695
Hoodman Corporation	Herman Electronics 130	73 305-477-0063	Tektronix Inc./Measurement 61	503-627-2695
Ikegami Electronics Inc.         9         12         201-368-9171         Utah Scientific         13         14         800-453-8782           IMMAD Broadcast Services         .94         54         .888-69-IMMAD         VDP Inc.         .103,129         56,78         .800-VIDCAD-6           ITVS         .101         51         .219-633-220         Video Media Inc.         .91         44         .408-227-9977           Jampro Antennas, Inc.         .74         30         .916-383-1177         Videotek, Inc.         .143         2         .800-800-5719           JVC Professional Products Co.         .51         33         .800-JVC-5825         Vinten Inc.         .31         15         .888-383-6836           JVC Professional Products Co.         .72-73         29         .800-JVC-5825         VYXV         .48-49         32         .918-588-5760           Larcan         .119         65         .303-665-8000         Wheatstone Corporation         .2         1         .315-452-5000           Leitch Incorporated         .131         .76         .800-231-9673         Winsted Corporation         .70, 131         23, 79         .800-447-2257           Leitch Incorporated         .144         .3         .800-231-9673         Zero Stantron Enclosures	Hitachi Denshi America 71	27 800-762-6405	Telect Inc 33	17 509-926-6000
MMAD Broadcast Services	Hoodman Corporation	101 310-379-6391	Trompeter Electronics 112	45, 46 818-707-2020
ITVS         101         51         219-633-220         Video Media Inc.         91         44         408-227-9977           Jampro Antennas, Inc.         74         30         916-383-1177         Videotek, Inc.         143         2         800-800-5719           JVC Professional Products Co.         51         33         800-JVC-5825         Vinten Inc.         31         15         888-383-6836           JVC Professional Products Co.         72-73         29         800-JVC-5825         VYXV         48-49         32         918-588-5760           Larcan         119         65         303-665-8000         Wheatstone Corporation         2         1         315-452-5000           Leitch Incorporated         131         76         800-231-9673         Winsted Corporation         70, 131         23, 79         800-447-2257           Leitch Incorporated         144         3         800-231-9673         Zero Stantron Enclosures         108         61         800-821-0019           Louth Automation         43         19         415-843-3665         360 Systems         77         40         818-991-0360	Ikegami Electronics Inc9	12 201-368-9171	Utah Scientific13	14 800-453-8782
Jampro Antennas, Inc.       .74       30       .916-383-1177       Videotek, Inc.       .143       2       .800-800-5719         JVC Professional Products Co.       .51       33       .800-JVC-5825       Vinten Inc.       .31       15       .888-383-6836         JVC Professional Products Co.       .72-73       29       .800-JVC-5825       VYXV       .48-49       32       .918-588-5760         Larcan       .119       65       .303-665-8000       Wheatstone Corporation       .2       1       .315-452-5000         Leitch Incorporated       .131       .76       .800-231-9673       Winsted Corporation       .70, 131       23, 79       .800-447-2257         Leitch Incorporated       .144       .3       .800-231-9673       .2ero Stantron Enclosures       .108       61       .800-821-0019         Louth Automation       .43       .19       .415-843-3665       .360 Systems       .77       40       .818-991-0360	IMMAD Broadcast Services 94	54 888-69-IMMAD	VDP Inc 103, 129	58, 78 800-VIDCAD-6
JVC Professional Products Co.         51         33         800-JVC-5825         Vinten Inc.         31         15         888-383-6836           JVC Professional Products Co.         72-73         29         800-JVC-5825         VYXV         48-49         32         918-588-5760           Larcan         119         65         303-665-8000         Wheatstone Corporation         2         1         315-452-5000           Leitch Incorporated         131         76         800-231-9673         Winsted Corporation         70, 131         23, 79         800-447-2257           Leitch Incorporated         144         3         800-231-9673         Zero Stantron Enclosures         108         61         800-821-0019           Louth Automation         43         19         415-843-3665         360 Systems         77         40         818-991-0360	ITVS 101	51 219-633-220	Video Media Inc 91	44 408-227-9977
IVC Professional Products Co.     72-73     29     800-IVC-5825     VYXV     48-49     32     918-588-5760       Larcan     119     65     303-665-8000     Wheatstone Corporation     2     1     315-452-5000       Leitch Incorporated     131     76     800-231-9673     Winsted Corporation     70,131     23,79     800-447-2257       Leitch Incorporated     144     3     800-231-9673     Zero Stantron Enclosures     108     61     800-821-0019       Louth Automation     43     19     415-843-3665     360 Systems     77     40     818-991-0360	Jampro Antennas, Inc	30 916-383-1177	Videotek, Inc 143	2 800-800-5719
Larcan     119     65     303-665-8000     Wheatstone Corporation     2     1     315-452-5000       Leitch Incorporated     131     76     800-231-9673     Winsted Corporation     70,131     23,79     800-447-2257       Leitch Incorporated     144     3     800-231-9673     Zero Stantron Enclosures     108     61     800-821-0019       Louth Automation     43     19     415-843-3665     360 Systems     77     40     818-991-0360	JVC Professional Products Co 51	33 800-JVC-5825	Vinten Inc 31	15 888-383-6836
Leitch Incorporated       131       76       800-231-9673       Winsted Corporation       70,131       23,79       800-447-2257         Leitch Incorporated       144       3       800-231-9673       Zero Stantron Enclosures       108       61       800-821-0019         Louth Automation       43       19       415-843-3665       360 Systems       77       40       818-991-0360	JVC Professional Products Co 72-73	29 800-JVC-5825	VYXV 48-49	32 918-588-5760
Leitch Incorporated     144     3     800-231-9673     Zero Stantron Enclosures     108     61     800-821-0019       Louth Automation     43     19     415-843-3665     360 Systems     77     40     818-991-0360	Larcan 119	65 303-665-8000	Wheatstone Corporation2	1 315-452-5000
Leitch Incorporated     144     3     800-231-9673     Zero Stantron Enclosures     108     61     800-821-0019       Louth Automation     43     19     415-843-3665     360 Systems     77     40     818-991-0360	Leitch Incorporated 131	76 800-231-9673	Winsted Corporation 70, 131	23, 79 800-447-2257
Louth Automation		3 800-231-9673	Zero Stantron Enclosures 108	61 800-821-0019
Matthey Electronics Ltd		19 415-843-3665	360 Systems 77	40 818-991-0360
	Matthey Electronics Ltd 130	66 914-763-8893		

### sales offices

WEST Duane Hefner 5236 Colodny Ave., Suite 108 Agoura Hills, CA 91301 (818) 707-6476 Fax: (818) 707-2313 E-Mail address: dnhefner@worldnet.att.net

Susan Simon 3046-3 Lakemont Drive San Ramon, CA 94583 (510) 735-7616 Fax: (510) 735-7626 E-Mail address: ssimon@pacbell.net

Sue Horwitz 809 South Orange Drive Los Angeles, CA 90036 (213) 933-9485 Fax: (213) 965-1059 E-Mail address: 76345,2624@compuserve.com Josh Gordon 210 President Street, Suite #4 Brooklyn, NY 11231 (718) 802-0488 Fax: (718) 522-4751

EAST/MIDWEST Joanne Melton 1775 Broadway, Suite 730 New York, NY 10019 (212) 641-5270 Fax: (212) 459-0395

INTERNATIONAL Richard Woolley Tony Chapman P.O. Box 250 Banbury, Oxon OX16 8YJ U.K. +44 (0) 1295 278407 Fax: +44 (0) 1295 278408

IAPAN Orient Echo, Inc. Mashy Yoshikawa 1101 Grand Maison Shimomiyabi-Cho 2-18 Shinjuku-ku, Tokyo 162, Japan (3) +81 3235-5961 Fax: (3) +81 3235-5852

**CLASSIFIED ADVERTISING** OVERLAND PARK, KS Jeff Utter P.O. Box 12901 Overland Park, KS 66282 (800) 896-9939 (913) 967-1732 Fax: (913) 967-1735

LIST RENTAL SERVICES Lori Christie 9800 Metcalf Overland Park, KS 66212-2215 (913) 967-1875 Fax: (913) 967-1897

### BROADCA

Brad Dick, Editor Skip Pizzi, Technical Editor Steve Epstein, Technical Editor Dawn Hightower, Senior Associate Editor Deanna Rood, Associate Editor Jim Saladin, Associate Editor Tom Cook, Senior Managing Editor Carl Bentz, Directories Manager

Stephanie L. Masterson, Art Director

BUSINESS

Raymond E. Maloney, President Cameron Bishop, Senior Vice President Dennis Triola, Publisher Judson Alford, Associate Publisher Eric Proffitt, Marketing Coordinator Kathy Volkland, Advertising Coordinator Annette Hulsey, Classified Advertising Coordinator Doug Cooncod, Corporate Art Director Barbara Kummer, Circulation Director Leann Sandifar, Circulation Manager Customer Service: 913-967-1711 or 800-441-0294

TECHNICAL CONSULTANTS

Jerry Whitaker, Contributing Editor Eric Neil Angevine, Broadcast Acoustics John H. Battison, P.E., Astennas/Radiation Dane E. Ericksen, P.E., Systems Design Donald L. Markley, Transmission Facilities Harry C. Martin, Legal Curtis Chan, Audio/Video Technology

#### MEMBER ORGANIZATIONS

Sustaining Members of:

Acoustical Society of America Society of Broadcast Engineers

Society of Motion Picture and TV Engineers

Society of Cable & Telecommunications Engineers

Member, American Business Press



Member, RPA International



Affiliate Member, International Teleproduction Society



BROADCAST ENGINEERING is edited for corporate management, engineers/technicians and other management personnel at commercial and public TV stations, post-production and recording studios, broadcast net works, cable, telephone and satellite production centerand networks. Qualified persons include consulting engineers and dealer/distributors of broadcast equipment.

SUBSCRIPTIONS: Non-qualified persons may subscribe at the following rates: United States and Canada; one year, \$55.00. Qualified and non-qualified persons in all other countries; one year, \$70,00 (surface mail); \$130.00 (air mail). Subscription information: P.O. Box

12937, Overland Park, KS 66282-2937. Authorization to photocopy items for internal or personal use, or the internal or personal use of specific clients, is granted by Intertee Publishing, provided that the base fee of U.S. \$2.25 per copy, plus U.S. \$00.00 per page is paid directly to Copyright Clearance Center, 222 Rosewood Drive, Danvers, MA 01923. The fee code for users of the Transactional Reporting Service is ISSN 0.361-0942/1997 \$2.25+00.00. For those organizations that have been granted a photocopy license by CCC, A separate system of payment has been arranged. Prior to photocopying items for classroom use, contact CCC at [508]750-8400. Organizations or individuals with large quantity photocopy or reprint requirements should contact Chris Lotesto, (312)840-8407. Microfilm copies of Broadcast Engineering magazine are available by calling or writing UMI, 300 North Zeeb Rd., P.O. Box 1346, Ann Arbor, MI 48106-1346, Phone: [313]761-4700 or (800)521-0600.

©1997 by Intertec Publishing All rights reserved



www.americanradiohistory.com

### digital basics

## Watch your back, the Europeans are coming!

here are at least two acronyms that have many broadcast engineers bewildered: *DVB* and *DAV-IC*. Both are intertwined for reasons that will become obvious. This month, I will deal with DVB.

#### DVB

The Digital Video Broadcasting (DVB) project was a fall-out in Europe of the failure of the multiplexed-



aul McGoldrick

analog component (MAC) systems in the satellite arena. As each MAC system developed, it was technically superseded almost immediately. The political noise drowned out even the most sensible engineering voices. By 1993, it was clear that the future of broadcasting in Europe was digital, either terrestrial, direct-to-home (DTH) satellite or cable.

The more than 200 constituents of the project are different from most

engineering standards groups. DVB doesn't consider itself a standards body, but a clearinghouse for technical solutions. These solutions are then passed on to a standards body for ratification. All the specifications have been developed around core market needs, creating new industries. The emphasis has been on multiplechannel service, not HDTV. However, HDTV can be carried on the DVB multiplex; which was demonstrated at the 1996 IBC.

#### **Broadcast containers**

The core of the DVB systems is that any of the media available can be thought of as containers in which a flexible mix of MPEG-2 audio, video and other data can be poured. The common architecture of the MPEG-2 transport stream holds them all together; they all use a common Service Information (SI) system that gives details of the transmission system and the services being carried. All the systems use a common Reed-Solomon (RS) forward error correction (FEC) technique, where, if needed, a common punctured convolutional code can be employed.

When the project started, the most urgent market need was to formalize systems for satellite and cable, where the technology was less disparate than the terrestrial systems, and where legislative oversight was less intrusive. A common standard for satellite, DVB-S was finalized in less than six months, and in 1994 and 1995, the

system was tested and characterized. A similar time pattern was followed for the cable system, DVB-C, which was important for users in Northern Europe.

In Southern Europe, many satellite master antenna TV (SMATV) systems allow a single antenna for apartment blocks rather than the town or city-wide cable system. DVB-CS was completed in 1994 allowing a mix of the satellite and cable systems for such SMATV arrangements. Following this, the terrestrial systems were developed as DVB-T and finalized at the end of 1995. The solutions for terrestrial were the most complex, taking into account the single-frequency complications of each country and interpreting the results of a number of pan-European development programs, including HD-DI-VINE, SPECTRE and dTTb. The results allow dual-modes with two possible types of receiver.

MDS is gaining importance in Europe and the DVB specifications are well under way to give a system similar to cable for under 10GHz and similar to satellite for the over 10GHz frequencies. (MDS in Europe is allowed on 2.5GHz, 28GHz and 40.5-42.5GHz.) Other solutions developed have been the service information system (DVB-SI), a teletext transport system (DVB-Text) and a conditional access common interface (DVB-CI) to allow access modules to be connected to a receiver or other units needing access to a multiplex level signal.

Want to know more about any aspect of the DVB project? Give us a holler.

Paul McGoldrick is a free-lance writer and consultant based on the West Coast.

#### Conditional access

The conditional access (CA) requirement is complex, Proponents say that a set of common piracy laws is needed that will allow any CA breach to be treated in a similar manner. In the meantime, the DVB project allows providers who need CA to provide it in one of two ways known as Simulcrypt and Multicrypt.

Simulcrypt allows a provider (No. 1) to expand coverage beyond the one where he has provided receivers with access to subscribers. He cuts a deal with another provider (No. 2) — with his own CA access system — to provide No. 2's CA messages on No. 1's transmissions. While it lasts, all of No. 2's subscribers can also demultiplex No. 1's programs. This could be used in either a promotion or as a permanent expansion of service without added receiver expenses.

Multicrypt receivers have a standardized physical and logical interface port on the multiplex level. A PCMCIA card, distributed by the provider, can systemize the CA so the receivers become universal. The arrangement is such that PCMCIA card slots can be daisy-chained for multiplex provider access.

## 601 Made Easy!



**13M** 61

VSM 61

TVM 621

TVM 675

TVM 710

TVM 720

TVM 730



#### 601 format waveform monitor TVM-821D.

Videotek's newest addition to the test instrument family is just what you asked for...easy & familiar.

Make your 601 production and post-production activities easier than ever with the new dual-channel TVM-821D waveform monitor and vectorscope. The newest scope in Videotek's line offers advanced features and convenience, including:

- Simultaneous d-splay of 2 digital inputs enables:
  - Parade view for signal comparison.
  - Overlay view for system timing.
- Dedicated buttons eliminate confusing menus and multi-function keys.
- 12-bit processing with 8x oversampling ensures accurate measurements.
  - Four **pr**ogrammable user memories allow one-touch recall of favorite settings.
- Analog audio display shows stereo amplitude, phase, and separation.

  A Digital System Integration Product

  A Digital System

  Integration Product

  A Digital System

  Integration Product

- 525/625 auto-select input and multivoltage power supply allow use around the globe.
- CE Certified.
- Variety of case options for field use or rack-mounting.
- Affordable price brings 601 measurement within reach.

Call today to find out more about this and other innovative 601 solutions that will ease your way into the digital revolution.

Premium **Q**uality, Intelligent Design, Smart Price...That's Videotek.



Five Year Warranty
ISO-9001 Certified

243 Shoemaker Road, Pottstown, PA 19464 Toll Free: (800) 800-E719 (610) 327-2292 Fax: (610) 327-9295 Visit us on the Worldwide Web: www.videotek.com Circle (2) on Free Info Card

# What Makes Stillfile. The Industry Standard?



- Price starts at \$12,9%
- It's compatible with prior versions and Abekas A42\* (streamer tape)
- It offers dual-standard (NTSC/D2 and D1) capability
- It's user-friendly control panel and software have a large base of trained operators

\* Abekas A42 is a product of Abekas Video Systems, Inc.



Announcing the new Gateway Object Server.
This hardware and software package allows you to build, view and send sequences from your desktop computer to the StillFile. In addition, you can import and export more than 32 different file formats.

### LEITCH

http://www.lejtch.com

Circle (3) on Free Info Card

U.S.A. (800) 231-9673 Fax: (757) 548-4088 Canada (800) 387-0233 Fax: (416) 445-0595

San ransisco, CA (800) 900-6413

Quebec (800) 909-3301 Los Angeles, CA (800) 380-1676

Indianapolis, IN (800) 861-9440

Europe

+44 (0) ¶256 880088

Dallas, TX (800) 401-3770

Brazil +55 (11)) 867-0218 New York, NY (800) 653-4824 Norfolk, VA (800) 665-5052 Atlanta, CA (500) 541-1277 Australia

#64 (2) 9999-2355

Japan +81 (3) 5423-3631