October 1998 Volume 40 Number 11



IN THIS ISSUE



Features

Graphics and effects technology 86

By Marc Boeddeker

Many of today's sohpisticated effects can be done on a wide range of platforms, but the age-old question of performance vs. cost remains.

92 **Digital audio routing**

By Kenneth Hunold Get ready to triple your audio capacity.

98 **1998 salary survey**

By Deanna Rood Tracking the trends.

Beyond the Headlines NEWS

- 14 Copy protection déjà vu
- 18 Remember the Krell?
- 18 What are his "stats"?
- 20 A wet remote
- 20 Is nothing sacred?
- 24 Cable gets a wake-up call
- 26 The pecking order
- 28 Starship engineer or snake-oil salesman?
- 28 Daddy, I want a new one
- 28 Tektronix provides format independence

FCC UPDATE

30 New studio and public file rules

DTV UPDATE

34 The impact of DTV implementation

EXPERT'S CORNER/VENDOR VIEWS

36 Tape-based editing lives on, part 2

Digital Handbook

TRANSITION TO DIGITAL

38 Digital 4:2:2 VTRs

COMPUTERS AND NETWORKS

46 Fibre Channel vs. SSA

ASK DR. DIGITAL

50 Twisted-pair or coax?



MAXIMZE YOUR CAMERA'S PERFORMANCE.

One of the most important decisions you'll make about your video camera is which lens to select. Because better technology and dependable service matter, you'll want to buy your lens from a company with the most extensive engineering resources in the world and service facilities nationwide. That company is Canon. Year after year. Canon distinguishes itself as a leader in issuing new patents. <u>setting the</u> <u>standards in optical technology that others follow</u>. Over the past few years. Canon Broadcast has introduced more new and advanced technology than any other lens company. These include:

- <u>HD-IF</u>, the first full line of "next generation" High Definition Television lenses:
- IFxs, the first lighter-weight, advanced-featured broadcast lens with enhanced design features;

Celloll

- <u>IFpro</u>, the first Pro-Video lens with Internal Focus technology for the professional user:
- Optical Image Stabilization lenses for maximum image stability;
- Crossover lenses for switchable cameras:
- The latest advances in <u>digital lens</u> <u>technology</u>.



More Info: Call 1-800-321-4388

(In Canada: 905-795-2012)

http://www.usa.canon.com e-mail: bctv@cusa.canon.com

Emmy winner for "Implementation in Lens Technology to Achieve Compatibility with CCD Sensors."



Circle (11) on Free Info Card





ON THE COVER: This month's cover design by Broadcast Engineering senior art director Stephanie Kastelan and art director Andrew Brown.

Systems Design & Integration

TRANSMISSION & DISTRIBUTION

64 So you want a roommate on your tower?

PRODUCTION CLIPS

68 Wireless mics and IFBs

SYSTEMS DESIGN SHOWCASE

72 Starting Anew: WNET gets to start anew with relocation

New Products & Reviews

APPLIED TECHNOLOGY

104 General Instrument DTV solution

TECHNOLOGY IN TRANSITION

116 Digital video recorders (VTRs)

NEW PRODUCTS

118 Videotek frame-capture unit, plus other new products

BUSINESS WIRE

132 Philips Digital Video Systems demonstration at IBC '98, plus other business news

Departments

- 10 Editorial
- 12 Reader Feedback
- 102 Management
- 143 Classifieds
- 145 Advertisers' index
- 146 EOM

WEB SITE DIRECTORY

www.broadcastengineering.com

Feature Articles

Reader Resources • Editorial calendar

Article archives

Departments

New Products & Reviews

Classifieds/Jobs

Marketing/ Advertising - Annois archives

Contact the Editors

Questions? Contact: Dana Githerie dana_gutherie@intertec.com 913/967-1905 fax


FREEZE FRAME

A look at the technology that shaped this industry.

Do you remember?

This October 1978 cover illustrating "Graphics and animation" was electronically created at Dolphin Productions in New York. The photo below shows the six racks of equipment needed to produce the image.







Conceived with a vision, the **Roswell**^{**} Facility Management System puts you in complete control of your digital future. Designed specifically for multichannel digital TV, the Roswell system provides complete workflow automation; from traffic scheduling to on-air operations.

The Roswell system will manage your metadata and electronic program guides, along with the material, media, and playback resources in your facility. And Roswell tightly integrates with our new Bowser[™] Visual Asset Manager to let you see and hear digital material from the convenience of any PC workstation.

To see the benefits of perfect vision, contact your nearest Odetics Broadcast representative today.



Your safe haven through the winds of change. The Americas (714) 774-2200 Europe +44 (0) 118 927-4600 Asia +65 324-0636 www.odetics.com/broadcast/ Email: broadcast-sales@odetics.com © Odeties.Inc. 1998 1059

Circle (12) on Free Info Card



W ashington bureaucrats have been hard at work again. The result is that they've taken another one of life's pleasures from us; this time it's peanuts. That's right — peanuts. The U.S. Department of Transportation recently issued an edict requiring airlines to provide *peanut-free buffer zones* on airplanes. In fact, if even a single passenger requests a peanut-free flight, some airlines will completely eliminate peanuts from that flight.

Uncle Sam is now telling us we can't even have peanuts on airplanes. From Kansas City to New York without peanuts? I can't stand it! Consider this scenario. You're on your way to the *Broadcast Engineering* DTV '98 seminar in Chicago. And, you just happen have a small package of those salted wonders in your briefcase and a Snickers candy bar in your coat pocket. You breeze pass check-in and



Editorial

approach the gate. Ahead of you are the metal detector and the carry-on baggage x-ray machine. You place your briefcase on the machine and walk through the metal detector. Alarms go off! The security guard accosts you and demands that you empty your pockets. You place your keys and coins in the little plastic tray. The old guy looks at you suspiciously then takes the tray. You again pass through the metal detector. The alarms go off! You're whisked away from the detector, and a second guard scans your body with an ominous black wand.

"Do you have any coins or metal objects in your pockets," he asks. "No," you reply.

Undaunted, he continues to sweep the wand across your body. Suddenly, the wand begins to chirp. He stops, moving the wand near your coat pocket. The wand chirps like mad. You look for a place to hide.

"Please empty your pockets on this table, sir," the guard says.

You pull out the Snickers bar. The guard glares at the Snickers bar. "Sir, don't you know that you can't take peanuts onboard a plane? That's a violation of federal regulations," he says.

"That's not peanuts, it's a candy bar," you shout.

"Doesn't matter, it *contains* peanuts," he replies. "It's against federal regulations to have peanuts on airplanes. You might make someone sick," he growls.

You surrender the candy bar and return to pick up your briefcase. There, next to the x-ray machine is your briefcase — and another guard. She asks you to open your briefcase. As you open it, you realize you're carrying more of the dreaded contraband — peanuts.

"I'll have to take those from you," she says as she removes your favorite snack from your briefcase. Embarrassed, you slink toward a chair, as far from the crowd as possible. All this embarrassment because of a few peanuts. Could this happen to you?

Out of 650 million airline passengers, there is not one documented case of a peanut-induced illness on an airplane. Yet, under the banner of the American with Disabilities Act of 1990, our government has banned peanuts from airlines. It turns out that the new anti-peanut regulations were based on complaints from three peanut haters. What's next? Chocolate?

I've had enough of these worthless Washington regulations, so I'm going to protest. I'll be bringing pounds of peanuts to give away at the *Broadcast Engineering* DTV conference in Chicago this December. I'll teach those dumb bureaucrats not to mess with a peanut lover. So come to the Digital Television '98 conference. You'll learn a lot of new technology while munching on an American snack tradition — peanuts! Together we'll be taking a stand for personal freedom and peanut lovers everywhere.

Brod Dick

Brad Dick, editor

direct: brad_dick@compuserve.com website: www.broadcastengineering.com

Broadcast Engineering October 1998



mikroport[®] **3000 Series** PROFESSIONAL RF WIRELESS AUDIO SYSTEMS Designed for the working professional, Sennheiser's 3000 Series UHF RF wireless systems offer rugged

reliability for the most demanding applications. National touring acts, broadcasters and rental houses have all come to recognize Sennheiser wireless systems as the most dependable in the world. True-diversity operation means unsurpassed audio quality and interference-free operation, and with its wide variety of configurations, including a superior in-ear wireless monitoring system, the 3000 Series is the best way there is to get professional wireless quality.

Will YOUR Wireless Mics Still Work When DTV Hits?

When DTV begins broadcast [late '98), the RF spectrum will become much more congested. Censequently, many wireless systems will be rendered obsolete. NOT SEMNHEISER! We offer the widest selection of frequency ranges, so we can easily returne your Sennheiser system over a large portion of the spectrum. Only Sennheisee provides this (lexibility in its RF circuit anchitecture. For questions, or your FREE DTV Compatibility chart, just give us a call, TOLL FREE at

1-877-SENNHEISER

Get the full story at our web site: http://www.sennheiserusa.com

Sennheiser Electronic Corporation, 1 Enterprise Drive, PO Box 987, Old Lyme, CT 06371 Telephone: 860-434-9190 • Fax: 860-434-1759 • TTY: 860-434-0509 Sennheiser Mexico: Av. Xola 613, PH6, Col. Del Valle 03100, Mexico, DF. Telephone: (525) 639-0956. Fax: (525) 639-9482 Sennheiser Canada: 221 Labrosse Ave, Pte-Claire, PO. H9R 1A3. Telephone: 514-426-3013. Fax: 514-426-3953 Manufacturing Plant: Am Labor 1, 30900 Wedemark, Germany



Circle (13) on Free Info Card

www.americanradiohistory.com

This month's winner

The question in the August Freezeframe (see Broadcast Engineering, Aug. 1998, p. 8) concerned the camera on the cover of the November 1976 issue of Broadcast Engineering. Only one person responded with the correct answer. Congratulations to Dale E. Smiley, CPBE, WTHR-TV, who had the correct answer: Norelco (North American Philips) LDH-1, complete with a Canon lens with mechanical zoom and focus. Dale wins a deck of BE playing cards.

You too could win prizes by answering Freezeframe questions, which appear on each issue's table of contents page. Or, check the BE web site, www.broadcastengineering.com and answer our monthly survey question.

Dale also wrote:

For a prize, how about *freedom from subscription audits*? As a loyal subscriber since 1963, I am sick and tired of being told every other issue (so it seems) that it is time to renew! I expect to receive *BE* until I fall over dead (20 or 30 years from now, I hope) and these renewals drive me nuts! Sorry, just my pet peeve about "free" subscriptions.

> DALE E. SMILEY, CPBE WTHR-TV SENIOR MEMBER, SBE

The BE circulation director replies:

Dear Mr. Smiley,

Once a year, we ask for an updated industry profile from each of our subscribers. As soon as we receive a completed form and it has been processed, no additional request is made of you until the following year. Our requests may seem more frequent, but they are really only annual.

Thank you for your continued loyalty to Broadcast Engineering magazine. If you have questions or concerns, please call customer service at 800-441-0294. LEANN SANDIFAR CIRCULATION MANAGER

Computer arrogance Brad,

Your comments on the computer industry's *arrogance* in your editorial "Letter from Camp" (See *Broadcast Engineering*, Aug. 1998, p. 10) reveal a profound misunderstanding of the software development process. When a piece of software is an *alpha* version, it generally means that the feature-set and underlying technology are still under development and may be added to or subtracted from at any point. Alpha is primarily a decision-making process.

Software such as NT 5.0 enters *beta* when the feature and tech decisions have been substantially completed and



the process has evolved making it all work. The so-called *Wintel* computing platform is an extremely diverse collection of hardware and software components in limitless combinations. Hardware manufacturers and software developers work through the beta process with Microsoft to resolve such things as driver conflicts and compatibility with existing software.

As bugs are found and fixed, an interim "build" of the operating system is issued for testing. These builds are distributed to the testers experiencing and reporting the problems that these fixes are meant to solve. Testing continues to determine if the fixes are complete and have not introduced new problems. Interim builds may be conducted in parallel, that is, a given interim build may or may not contain all the latest code in all the areas of the operating system.

Periodically, the beta process brings together all the fixes from all areas into a major beta release — a *refresh*. This second (or even third or fourth) beta release gets everyone involved in the process on the same page for continued testing.

The final phase of beta test is the distribution of release candidate. The operating system is now believed to be ready to ship to manufacturing, but testers are given a final opportunity to find and fix problems before general release.

The days of a single beta build before release, if they ever existed, are long gone. The testing of complex software is a complex process. A large high-profile company like Microsoft is no more or less capable of perfection on the first try than any other human enterprise. They just have to put up with more sniping from the sidelines.

> Robert O. Craig, Engineer WKRC-TV

Robert:

Being a beta tester must be like playing Russian roulette. Every time you press the enter key, you hope the damn thing doesn't blow up in your face. Concerning the correction of WIN 95 errors: cars, TV sets, even toasters are recalled for mistakes. So when will Microsoft recall my copy of WIN 95 to correct the mistakes?

> Brad Dick Editor

Send your comments to: brad_dick@compuserve.com or fax 913-967-1905. Also check out the BE web site at www.broadcastengineering.com

Tiernan produces the most comprehensive range of products for HDTV and SDTV:

- Modular, full-featured, MPEG-2 and ATSC-compliant encoders for 1080i, 720p, 625i, 525i and 480p
- "Plug-and play" multi-slot architecture supporting up to 160 Mbps digital payload
- Economical ATSC-compliant HDTV encoders with video rates from 10 to 20 Mbps
- Modular HDTV and SDTV receiver decoders that provide flexibility to network operations

Tiernan products <u>are</u> the leading edge of HDTV technology.

Contact us for an HDTV solution that can put you on the crest of the digital wave.

SOLESS WHORS HIW EVAN ELL SINGAEL CREDOBINE VAN ELL SINGAEL CREDOBINE VAN ELL SINGAEL CREDOBINE VAN ELL SINGAEL



Others promised. We delivered the THE-I Modular HDTV/SDTV Encoder, THE-TO HDTV-ATSC Broadcast Encoder and TDRS Modular Decoder and IRD. The first. The pest, Only from Hernan.



5751 Copley Drive, San Diego, CA 92111 USA TEL: +1 619 587-0252 • FAX: +1 619 587-0257 MAIL: info@tiernan.com • WEB: http://www.tiernan.com

CATCH THE WAVE WITH THE LEADER IN DIGITAL TELEVISION

Circle (14) on Free Info Card

Tiernan Communications Limited "Little Tilmore", The ore toad, Petersfield GU32 2HG, England TEL/FAX: +44 1730 231251 EMAIL: lambert@tilmore.demon.co.uk

News

Copy protection — déjà vu

BY LARRY BLOOMFIELD

A ccording to Joel Brinkley, author of *Defining Vision*, the outgrowth of the encryption work that General Instruments did led to our migration to digital television. It seems, though, that every attempt to define an encryption system or a copyright protection scheme has been met, head-on, by a basement savant's efforts at cracking the scheme and making public the results of his or her labors.

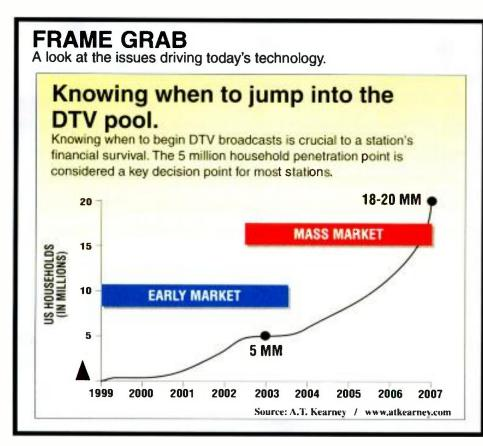
Just prior to one of the executive committee meetings of the Advanced Television Systems Committee (ATSC) in August, Fritz Attaway, senior vice president of government relations (and Washington general counsel) of the Motion Picture Association of America (MPAA) sent a *friendly* letter to ATSC chair Robert Graves.

The first part of the letter included the usual niceties about ATSC's work. This was really a cover for the second part of

the letter — the MPAA's concern about copy control, which included the following statement, "In order for DTV devices to respond properly to such copy control information, MPAA supports the standardization of the MPEG Copy Protection Descriptor tag. Without standardization, downstream devices cannot effectively recognize and interpret copy control information."

This raises several burning questions. It is unlikely that any of the new breed of DTV receivers will have any such capability when digital delivery of television signals begins on Nov. 1. Could these snivelers further delay the delivery of DTV receivers? I think not. But what happens if receivers come out that don't comply?

Keep in mind that the bulk of HDTV programming is expected, at least initially, to originate on film, and MPAA's members control the bulk of





U.S. feature films. Does that mean the possibility of no programming?

The letter goes on to read, "We expect on-demand premium movie services to require a high level of copy protection, whereas we anticipate that conventional advertiser supported broadcast and basic cable services would not require copy protection at all." It would appear that network and local broadcast programming is okay. But even if such programming includes movies? Or will the receivers need to be told it's okay? Conditional access has long been a feature of the software included in such services as DirecTV, PrimeStar and Echo-Star. If you didn't pay for it, you don't get to see it.

I've got the feeling that MPAA will be beside itself when Direct Cinema is a reality and movies are delivered to theaters via satellite. This project is moving right along and will eliminate the need to send heavy reels of film to theaters. The scan system is completely different than the system for HDTV, which does not measure up to the quality Direct Cinema demands in making the TV system it uses transparent to the viewer. Encryption will be a big factor in this system, to which I say good luck.

Reactions to MPAA are varied. One author described reactions in Washington as ranging from "I think we're okay" to "Aaauugghh!!" But no one said, "Attaway, Fritz!" It seems that everyone wants to put their fingers in the pie. According to a Consumer Electronic Manufacturers Association (CEMA) newsletter, on July 24, the MPAA asked the FCC to postpone the Nov. 1 date because of the problems mentioned previously. In the same report, it said the FCC declined, but quoted Attaway as saving MPAA wants to "create an environment where we can release copy-protected movies." He added, "Without that, studios are not

Down by the Bitstrean

Mention Oregon and most people visualize rugged Pacific coastline, whitewater streams, mountains and big trees. Yes, we do have timber (and spotted owls), but Oregon also has a "forest of silicon", where companies design everything from A to P ... that's audio to Pentiums".

Since 1984 Audio Precision has designed and manufactured advanced audio test equipment in Beaverton, Oregon. Our first product, the System One is now known as the recognized standard for audio testing, with many thousands in use worldwide.

System Two furthers this audio testing tradition with new features designed for testing the digital audio pulse stream, as well as higher audio performance specifications overall:

System Two

- Complete AES digital interface pulse stream measurements to AES3 spec
- Read and test AES interface control & status information
- Measurements of embedded audio
- **Analog THD+** $N \le 0.0004\%$ (-108 dB)
- Analog Analyzer residual noise $\leq 1.0 \mu v$ (-118 dBu)
- Digital analyzer noise ≤-140 dBFS wideband ≤-150 dBFS narrowband
- Digital analyzer residual THD+N ≤-130 dBFS
- J FFT analyzer residual -14

System Two... the New standard for Audio Testing. For further information and a demonstration contact any of our worldwide representatives.



PO Bax GT 97075-220 rton, Oregen, 37075-220, 641-8906 5031 627-0832 FAX: (503) 641-8906 I Free, 1-800-231-7350 He: www.audimprecision.com US to Web.

THE PARTICULAR STREET

3

0

OUT

Citcle (5) and The Info Card

NATIONAL DISTRIBUTORS: Australia: VICOM Australia Pry. 1943-2155 Bulgaria: ELSINCO Rep. Ofice Sofia, Tel: (2)958 1243 a: ELSINCO Rep. Office Zagrab Tel: 1615 34 50; Casch Ropublic) 45 83 66 41; Germany: RTW GmbH & Co KG, Tel: 221 709 Dan-El Technologies, LId. Tel 3-647 8770; Italy: Audio Linka, L., elangor), Tel: 3 734 1017. Test Mensurement & Engineering Sah, 1 (59):1780-50, Poland: ELSINCO Olokas sp. 2 do. Tel: (22):35 69 784 165; Slovenia: ELSINCO Olokas sp. 2 do. Tel: (22):35 69 784 165; Slovenia: ELSINCO Olokas, p. 2 do. Tel: (22):35 00, 12021





12,003 THINGS TO THINK ABOUT WHEN LOOKING FOR A VIDEO SERVER.

The first 12,000 are the number of Tektronix Profile server channels already installed – four times the installations of any other server. Number 12,001 is the Profile's ability to function as a workhorse server across a wide range of applications. Number 12,002 is our professional-quality PDR300 MPEG2 4:2:2 format. And number 12,003 is the leadership and experience Tektronix brings in delivering turnkey systems that move broadcasting technology forward.

For even more to think about, call 1-800-TEK-VIDEO, dept. 713 or visit www.tek.com/Profile/12,003



Tektronix[•]

likely to release movies [but] the studios make their own decisions."

Responding to Senator McCain's letter of inquiry about whether DTV receivers will work with cable, CEMA president Gary Shapiro said, "Early

adopters are willing to accept certain limitations." I hope not; now is not the time to compromise anything, or we won't have the fine system that was originally designed.

There doesn't seem to be a problem

with respect to signals delivered terrestrially. Most concern is over what cable is going to do, and the general opinion is that if DTV sets can't display HDTV programming received by cable, it will be cable's fault.

Remember the Krell?

Someone had to be first. Benjamin Krell has the distinction of being the first person in the nation to buy a digital, high-definition TV set. The HD-compatible television was sold to Krell at SoundTrack in Littleton, CO, on July 31. Another report says that Edward Davis of Claremont, CA, was first. They both bought Panasonic 56-inch widescreen rear-projection TV sets. But Krell has a time advantage, being in the Rockies. His new digital-format set was delivered to his residence in Golden, CO, at approximately 10 a.m. on August 6, 1998. Neither can watch DTV signals (or HDTV) on the sets, yet.



"Ultimate Electronics is very excited to have sold and delivered the very first HD-compatible television in the United States to one of our customers," claims David Workman, president and chief operating officer, Ultimate Electronics. "We are proud to be the first to make HDTV a reality for consumers. We have heard for years that digital is quickly approaching, and we at Ultimate Electronics are thrilled to be a part of such a historic point in the evolution of television. The future of television is here today in Denver."

The Panasonic television, which retailed at \$5,500, was brought to Krell's home via truck from the Ultimate Electronics headquarters in Thornton, CO. The television was first seen at an HDTV demonstration held in Denver. Krell was in attendance during the first public unveiling of digital TV in the Ultimate Electronics store. According to store executives, more than 2,000 people from around the state of Colorado stopped by to see what digital television had to offer. One customer reportedly said, "This is by far the most extraordinary thing that my senses have ever experienced."

What are his "stats"?

.

f you're like many Americans, Monday night football is a ritual. The guys get together at the pub or in front of someone's big screen to make sure each and every play is carried out to perfection. The discussion on the various players' abilities is often left to guessing and rusty memories. At the risk of reducing the number debates that can take place during a game, how about a way to immediately access information about the players and their teams rather than waiting for some errant director to flash the information up on the screen. Just click on a player to get his stats or bio? Well, it might not be too far down the road.

A group that calls itself the Advanced Television Enhancement Forum (ATVEF) recently announced that it is developing protocols for what might be described as HTML for video. The group and its supporters are a pretty impressive bunch: CableLabs, CNN, DirecTV, Disney, Intel, Microsoft, NBC, NCI (Network Computer), PBS, Sony, Sun-Up Design Systems, Tribune, Warner Bros. and in a supporting role, Wink Communications.

According to an industry financial analyst and venture capitalist, who wished to remain anonymous, "It will be impossible for any start-up not to support a standard from such a powerful series of market leaders." It would appear that the ATVEF has trumped any competing technical innovations that may be in the pipeline. One interested party said that, to remain competitive, purveyors of the electronic entertainment media must continually improve and enhance what they have to offer the public. It's obvious that this feature would be most beneficial and useful to all aspects of television and is a natural for the data aspects available in the bitstream of DTV. For further information see their web page at www.atvef.com.

The experts agree... the best image requires the best technology





On June 24, 1998 Yres Faroudja, founder and chief technical officer of Faroudja Laboratories, was awarded the prestigious Charles F. Jenkins Lifetime Achievement Award from the Academy of Television Arts & Sciences for the development of key patents in the area of video processing, encoding, decoding, enhancement and noise reduction.



WINDOWS NT CONTROL SOFTWARE

The award winning Digital Format Translator™ line from Faroudja provides the solution to broadcast studios and production houses that need HDTV-like images from interlaced analog and digital sources.

The Digital Format Translator applies patented Faroudja technology to produce HDTV-like images at 480P, 720P and 1080I rates plus complete aspect ratio and image scaling controls.

There is far more to HDTV than just scan rates. Only Faroudja's patented technology can match the stunning quality that HDTV offers.

Call today to arrange a demonstration.





750 Patomar Avenue Sunnyvale, California 94086 Tel: 408/735-1492 Fax: 408/735-8571 Email: sales@faroudja.com Web: www.faroudja.com

Circle (6) on Free Info Card www.americanradiohistory.com

A wet remote

In the old days of TV, a remote, or outside broadcast, wasn't as simple as driving a truck filled with cameras, cable, a switcher and a link to the remote site. You'd also hoped that the link would get your signal back to the studio. The



Support buoy connected by cable to the Aquarius undersea research laboratory.

world shrunk as satellites became available, but doing a remote from 60 feet below the surface of the ocean would still be a challenge that the most seasoned of remote engineers would cringe at taking on. Such were the circumstances when NBC did just that for a segment of the *Today Show* in August.

Six aquanauts were just completing their first six-day mission in and around the Aquarius undersea research facility located in the Atlantic Ocean off the coast of Key Largo, FL. To get the signal back, a continuous wireless data and voice communications link, designed and manufactured by Harris and In-Talk, bridged the electronic gap to an operations shore station nine miles away. The radio link allowed the aquanauts to conduct videoconferences with NBC's Today Show hosts and fellow scientists at universities and associated research organizations around the world.

The wireless link was located aboard a large support buoy floating above, and connected by cable to the Aquarius undersea research laboratory anchored on the ocean's floor 60 feet below the surface. The other end was located onshore, at Aquarius' operations center in Key Largo, a distance of about nine miles over open water. By employing Harris Semiconductor's new Prism radio technology, built by InTalk, the link between the undersea aquanauts and ground-based support personnel was established.

The digital wireless link operates in the 2.4GHz radio band and provides transmission at 2Mb/s. To illustrate, the data passed over this one wireless link about equals that carried on 36

www.americanradiohistory.com

telephone lines with 56Kb/s modems on each end.

"That data rate allows the operations center to continuously monitor life support systems in the habitat," says Dr. Jack Brady, the scientist responsible for



Aquarius undersea research laboratory cab.

the design and implementation of the wireless system. He added, "In addition, it allows real-time transmission of research data, video conferencing with colleagues anywhere in the world, and Internet access of real-time information by students interested in the ecology of our oceans and the health of coral reefs."

The *Today Show* remote went without a hitch, and no one got their feet wet either.

Is nothing sacred?

The Internet just might be going postal. Can you imagine Newman from *Seinfeld* delivering your e-mail? There's a scary thought. But it appears that the U.S. Postal Service is considering doing just that. The scenario they are considering will use the ".us" domain, a block of Internet addresses set aside for use solely in the United States. If you have received e-mail with any

two letters like ".xx" on the end of it, chances are it didn't originate here in the good old United States. I get e-mail from folks all over the world. Examples of some are ".uk," which originated in the United Kingdom, ".jp" for Japan,

".in" for India and ".mx" for Mexico. The proposed .us domain is just one of many two-letter national toplevel domains (TLDs) assigned to each country.

To date, the .us domain has held little appeal; it's mostly been ignored here in the United States, where we have instead used popular names or catch abbreviations in the ".com," ".net" and ".org" domains. For example, only one million computers are hooked up to the Internet with names in the .us domain, compared with eight million in .com. As I understand it, the twoletter suffix is assigned to the location of the user's "originating" mail server. (I know of at least one U.S.

company that uses a server located in the Caribbean, with its two letter suffix, simply because it is not as loaded with traffic, thus it's faster.)

Snail mail didn't get its name because it's fast and efficient. I

shudder to think what the U.S. Postal Service could do with e-mail as we now know it. As if figuring out how to get a piece of mail across the street in less than a week weren't a big enough task, they now want to mess with the Internet.

Now here's some typical bureaucratic hogwash: According to my sources, the U.S. Postal Service sees

PERFECTION.

Perfection is a word used to describe lkegami's HK-388 which consistently performs beyond expectations, holding resolution and colorimetry even in very low and "colorful" lighting conditions.

Featuring Skin Detail (an Emmy Award winner), the Ultra-wideband HK-388 and HK-388P hand-held companion are full digital cameras that combine lkegami's vast studio experience with today's digital technology. Wide screen models, HK388W and the portable HK-388PW, offer instant switching between 16:9 and 4:3 aspect ratios. These cameras feature New Generation ASICs for Ultra-High Density 640,00C pixel, 2/3" FIT CCDs; Skin, Slim and Diagonal Detail; Ultra-Wideband Component Triax or Optional Digital Fiber Transmission Systems; Analog and Serial Digital Component Outputs; Modulation Depth of 80% at 5mHz; Sensitivity of f8 at 2000Lux; S/N ratio of 62dB; and now with 12-Bit A to D conversion.

We invite you to take a closer look at a camera that will bring you to new heights of perfection: lkegami's HK-388.

For more information, contact your Regional Sales Office or the Ikegami dealer nearest you,

HK-388

STUDIO/FIELD DIGITAL CAMERA SERIES

Likegami Electronics (U.S.A.), Inc. 37 Brook Avenue, Maywood, NJ 07607 East Coast: (201) 368-9171 West Coast: (310) 370-2400 Southeast: (954) 735-2203 Southwest: (972) 869-2363 Midwest: (630) 834-9774 Website @ http://www.ikegami.com Circle (7) on Free Info Card

lkegami

5500

6 6

www.americanradiohistory.com

Canon

SUPER 9

Vinten

control of e-mail as a natural progression into the digital age. They plan to take over the Internet and build an infrastructure that would ultimately give anyone with a physical address a corresponding link into cyberspace. There's no doubt the concept is good but, judging from the government's track record of having the not-so-Midas touch (and not just with the mail), our horse may well end up a camel.

The Postal Service claims it can brand .us as the universal domain for the United States, while bringing its expertise and reputation for protecting the privacy of mail to the Internet. Both claims remain to be seen. Susan Brennan, spokeswoman for the agency, says, "This would be an infrastructure that would make sense for us to put together because of our experience managing address systems."

The implementation of the Postal-Service e-mail concept could, potentially, give everyone with a street address access to e-mail. Brennan says that people without computers could have their messages printed out and delivered via the regular mail stream. (I can't help wonder if this includes junk mail, as well. I think this would be the postal equivalent of Spam.)

Having moved recently, I can identify with the concept of a new address on my house and of a corresponding e-mail address. But, after being at my new address for

several months, I'm still having trouble getting my regular mail forwarded. I hate to think what the Postal Service would do with my e-mail if charged with forwarding that address, as well.

The Postal Service offers an example of what the email addresses of the future could look like: instead of "ibm.com," the address in .us might be "ibm.white.plains.ny.us." Somebody else could have the domain "ibm.manhattan.ny.us."

The Department of Commerce (DOC) is debating and taking public comment on future administration of the domain, which (according to them) has generally been used by state and local governments and schools. One of the 11 questions the DOC has issued in its request for comments is whether the domain should be run by a public or private body. Many countries, especially small nations like Tonga and Turkmenistan, have already established or contracted with companies to handle the registrations for their country codes.

Indications are that the Clinton Administration plans to hand control of the Internet Domain Name System to a private, international, non-profit corporation later this year. This raises questions about the future of .us.

Ironically, the person who currently administers the registration functions for the .us domain is a guy named Jon Postel. A private company, Network

Test and Measurement



TRANSPORT STREAM ANALYZER

Monitoring, analysis and capture of MPEG-2 ATSC/DVB transport streams.

ETR 290 compliant monitoring

Full PSI/SI/PSIP table and descriptor analysis in real-time



TRANSPORT STREAM MULTIPLEXER

Real-time MPEG-2 ATSC/DVB transport stream creation

Live additions/deletions of programs and other transport stream changes

Insertion of errors into transport stream



Record and play MPEG-2 ATSC/DVB transport streams

Data output from 1 kb/s to 176 Mb/s

Built-in DVB compliant ASI and SPI (LVDS) interfaces Circle (8) on Free Info Card Whatever your requirements for real time MPEG-2 ATSC/ DVB test and measurement, we have the system solution.

For powerful and affordable solutions worldwide, the Digital Transport Systems/Wandel & Goltermann team is your single source. Contact us today.

Digital Thansbort Su Wandel & Goltermann

Communications Test Soluti

Digital Transport Systems: www.dtsys.com Wandel & Goltermann: www.wg.com

FOUR STAGES TO

The Quattro 4 Stage Pedestal provides unique "low-level" shots 16 ¹/₄" above the floor. With a load carrying capacity of 240 lbs., it will handle your studio payload using a low pressure pneumatic balancing system. The rugged triangular column maximizes rigidity.

Quattro is the perfect pedestal for your studio production.

www.americanradiohistorv.com

For additional information contact Vinten Inc. today.

Quattro



Vinten Inc. 709 Executive Blvd. Valley Cottage, NY 10989 Phone: 914-268-0100 Fax: 914-268-0113

Toll-Free Sales: 1-888-2-VINTEN Website @ http://www.vinten.com

Sales offices in UK, USA, Japan. France. Germany & Singapore plus worldwide distribution.

Circle (15) on Free Info Card

Solutions, currently handles all the registration functions for .com, .net and .org. Just to keep who does what straight, the Internet Assigned Numbers Authority is the entity that gives domain names the IP numbers that turn these names into addresses on the global network. Although the Postal-Service plan is broad in concept, Postel said it sounds promising.

As of this writing, no other formal plans have been suggested for the future of .us. Some private organizations, like Network Solutions and NetNames, which have agreements to handle registrations for several foreign country domains, are also expected to make bids for control of the domain. Network Solutions is currently negotiating with the Clinton Administration on how to end its cooperative agreement and begin opening the registrations of .com, .org and .net to competitors. Network Solutions spokesperson Chris Clough says the future of .us is part of those negotiations.

When all is said and done, if we do switch over to all-electronic mail, I'll feel sorry for the neighborhood dog, Sparky. He won't have the postman's leg to bite anymore, and the thought of him going after telephone poles — well, he has them covered in a different way.

Cable gets a wake-up call

With all the trouble the FCC, cable companies and Consumer Electronics Manufacturers Association (CEMA) are having getting their acts together to bring HDTV to the Amer-

ican public, it would seem most appropriate that the cable companies' biggest competitor would step up to bat and hit the first home run by announcing that they'll carry HBO-HDTV.

August could not have ended on a more positive note. From the heart of this great nation, Minneapolis/St. Paul, the home of U.S. Satellite Broadcasting (USSB), came the announcement that they plan to offer Home Box Office (HBO) high-definition television (HDTV). USSB will distribute HBO-HDTV nationwide by leasing transponder space from DirecTV at the 95 degree-west longitude fixed-satellite location.

It stands to reason that if the satellite belongs to DirecTV, and it is at a new orbital location, both DirecTV and USSB will deliver HDTV programming. Keep in mind that both USSB and DirecTV, along with the other direct-to-home (DTH) and direct broadcast satellite (DBS) folks,

have been delivering digital standarddefinition signals of the conventional type, via those small dishes popping up all over the countryside. Anyone who's seen pictures on a good, working TV set delivered by the current system, would have to agree that these pictures are better than anything currently available terrestrially or via cable. I've heard the picture quality described as studio quality.

Keep in mind that, as good as the



current digitally delivered DBS or DTH signals are, the HDTV material will be far superior. A USSB spokesperson said that USSB will initially preview HBO-HDTV programming in retail showrooms later this year and, when HBO begins providing residential HDTV, USSB will carry it for its digital satellite system subscribers. According to the same USSB source, HBO plans to deliver HDTV content early next year.

With little or nothing in the way of


HDTV format material available in film libraries, one can't help but wonder what HBO has in mind to offer the public. This same concern has been expressed by many of the 40 stations that are mandated to be on the air, digitally, in the not-too-distant future. This seemingly good news for proponents of HDTV brings up a different issue as to what format they all plan to use. We know the format has to be either 720 or 1080, but will it be interlace or progressive scan, and at what frame rate, 24, 30 or 60? The folks I spoke to didn't have the answer.

In a press release tied to the announcement, USSB president and CEO Stanley E. Hubbard had a right to crow when he said, "The digital satellite system continues to be on the cutting edge of the movie and entertainment industry. With HDTV being the biggest technological entertainment revolution since color tele-

vision and HBO being America's premier premium movie provider, it's a perfect fit for the digital satellite system. We're delighted to be able to offer HBO-HDTV to our customers and the national television viewing public."

24

www.americanradiohistory.com



HP MediaStream Video Servers. Who knows what you'll end up broadcasting with them? When it comes to digital video, Hewlett-Packard offers something we think you'll find reassuring in the days, years and decades ahead: A future.

Our MediaStream family of broadcast servers have a six-year headstart on MPEG technologies, including MPEG 4:2:2. They also come with integrated RAID, capabilities like MPEG jog-shuttle and trim, and a fouryear track record of on-air reliability. And of course, they're the only servers on Earth (or anywhere else, for that matter) with HP's proven capabilities in computing, networking, and customer support.

To find out more, and for a free white paper on HP's vision of the digital broadcast future, just call 1-800-452-4844, Ext. 5773, or visit our Web site at www.hp.com/go/broadcast.



The pecking order

It has long been apparent that the cable companies have lost their perspective as to where they fit into the pecking order of the broadcast industry. Unlike the chicken-and-egg quandary, there is no question about which came first: the broadcaster or the cable company. Cable's charter has been to pass the signals of broadcasters on to homes, unaltered. It was as an added incentive to potential subscribers that cable companies began to provide services like HBO, ShowTime and other programming, some with local commercial inserts and avails.

Compared with broadcasters, cable companies have had little or no regulation. The only competition that cable companies have experienced are the several direct-to-home satellite services that transmit digital TV signals to the backs of their subscribers' TV sets. It is beyond comprehension why it has been necessary for the chairman of the Federal Communications Commission, Bill Kennard, to ask the cable industry and TV manufacturers to resolve technical problems involving the new digital TV sets. "Compatibility concerns must be resolved quickly to ensure that American consumers are able to enjoy the benefits of digital television starting this fall," Kennard said in a recent letter to both the chiefs of the National Cable Television Association and the Consumer Electronics Manufacturers Association.

FCC officials are concerned that cable customers who buy the expensive, digital high-definition TV sets may not be able to see TV shows via cable in the "razorsharp HDTV format" because of technical and copyright issues that need to be resolved. Although the cable companies have promised to deliver the signals in a quality similar to what they see on regular TV sets, that is not the intent of DTV. You have seen the scenario many times before: If a particular cable company can't get its act together to get the job done, it should be made to step aside so that one that can step in and provide the service.

Kennard's Nov. 1 goal puts pressure on all the players to get their acts together more quickly to ensure compatibility among new digital TV sets, digital cable boxes and other consumer electronics equipment. We will see if this is just a bark or if it has some serious bite for a change. In the past, the FCC has never hesitated to make rules for broadcasters to follow. Perhaps it's time the commission did its job and reminded cable companies where they stand in the pecking order.

"It doesn't matter if I'm at work, home, or my son's little league game, I know our transmitters are on the air."

Remote Facilities Management for Transmitters

The GSC3000 is the most reliable, intelligent remote control on the market today—it can even call you at the baseball park.





Perfect Communication through Technology. Service. and Education.[™] 1.800.568.9239 · 1.801.975.7200 · www.gentner.com

Circle (17) on Free Info Card

www.americanradiohistorv.com

October 1998

delivering the promise of multi-channel digital broadcasting

















International

DAL Group 14 Cedarwood Chineham Business Park Chineham Basingstoke Hampshire RG24 8WD UK

Tel. +44 1256 379000 Fax. +44 1256 707359

North America

DAL Inc. 35 Airport Road Suite 350 Morristown, NJ 07960 USA

Tel. 973 631 6200 & 1 888 325 5040 Fax. 973 631 6206

www.drake-automation.com Circle (18) on Free Info Card leading the world in multi-channel automation



www.americanradiohistorv.com

USA

Starship engineer or snake-oil salesman?

Walter Cronkite has been billed as the most trusted anchor in TV history. Trust in a salesperson doesn't make a new DTV set work any better, but if you were going to buy one, you'd probably be more willing to do so from someone you trusted. Cue the transporter — in steps the chief engineer of the Starship Enterprise. To kick off its promotion of HDTV receivers in New York, Circuit City Stores pulled out all the stops. Actor James Doohan, "Scotty" from television's original Star Trek, was on hand to discuss the digital technology and sign autographs. Take Scotty's advice or the regular salesman's? Captain Kirk trusted Scotty for many years, right?

The demonstration took place at the Westbury Circuit City Superstore earlier this year. Circuit City has been involved in the strong promotion of the new digital TV formats and was part of the first live professional sports broadcast of high-definition television this past spring in Dallas. Circuit City officials say nearly 2,000 consumers crowded the Dallas superstore to see this compelling technology. "High-definition television represents the best quality picture and sound television viewers can experience," said Alan McCollough, Circuit City president and chief operating officer.

From other reports, it seems that local hi-definition demonstrations of this kind usually draw about 2,000 spectators each. Assuming no repeat attendees, just think, we've only got several thousand left before we reach everyone here in the United States.

You can expect much more of this kind of thing in the future if we are going to convince the public to spend the big bucks to bring these high-quality pictures into their living rooms. Me, I'm holding out for Da-lyn from *Babylon 5*.

Daddy, I want a new one

W hen your toys break and you have to get a replacement, where do you go? To daddy, of course. If you happen to be DirecTV and daddy happens to be Hughes Space Communications Company, all the better and

oh, so much easier. On July 4, not all the fireworks were at the local parks. DirecTV's DBS-1 experienced a failure in its primary spacecraft control processor 22,300 miles in space. Not to worry though, DirecTV was able to automatically switch to an onboard backup unit, which enabled the company to continue providing service to its more than 3.8 million subscribers.

The new bird DirecTV has asked daddy for is an HS-601 HP model Kuband device that has 20 channels more capacity than the failed DBS-1 spacecraft they use today. The folks at



DirecTV say the additional capacity will be used for new programming services and to expand basic and premium subscription services.

"This new satellite will provide the extra insurance DirecTV needs to pro-

vide our subscribers with long-term, uninterrupted subscription entertainment services." said Eddy Hartensetein, president of DirecTV. "The extra capacity will also enable us to create additional revenue opportunities and provide new services to our subscribers, which will increase the appeal of our service and further strengthen our leadership position in the market."

It is expected that the new satellite will

be launched in mid-1999 and positioned at 101 degrees among the three existing DirecTV spacecraft. All this, of course, is pending Federal Communications Commission approval.

Tektronix provides format independence

Tektronix announced the latest addition to its Profile product family, the PDR400. It provides full DVCPRO compatibility to the broadcast-quality Profile video server. Tektronix becomes the first video server manufacturer to support the three leading broadcast industry compression formats: JPEG in the PDR200, MPEG-2 4:2:2 in the PDR300 and DVCPRO in the PDR400. The company has shipped more than 13,000 digital channels. Key Profile installations include CNN and Paxson Commu-



nications in the United States and BSkyB and TV4 in Europe.

Features of the PDR400 include a highly configurable video server with up to six video channels and 16 or 32 audio channels; analog or digital audio/video interface options; two SDTI ports for compressed transfers from/to DVCPRO VTRs; scrub audio for fast and accurate cueing; and optional internal mix/effects board and RAID or non-RAID storage.

The PDR400 will ship in two phases: DVCPRO codecs will ship in phase one, allowing customers to create archives of material in the DVCPRO format. Phase two will introduce an add-in board for high-speed SDTI interfaces for compressed transfer to the system. Phase two will ship following NAB '99.

Customers who purchase a basic Profile will receive a free DVCPRO upgrade kit when it becomes available in the first quarter of 1999.

THE DESIRED EFFECT.

What do you really want from a DVE?

Performance? Flexibility? Cutting edge special effects? Superior image quality? 16:9 compatibility? Support? Reliability? Value?

We figure you want it all.

Bottom line, you want to make a name for yourself, not excuses. That's why ABEKAS® is, always Will be, the leading name in DVE.

Sc, with DVEOUS" you can focus on where it is you really want to go. We'll take care of the rest.



TEL: 888.846.7017 WEB: www.scitexdv.com

Circle (19) on Free Info Card

www.americanradiohistory.com



New studio and public file rules

BY HARRY MARTIN

The FCC has issued a Report and Order altering the guidelines for the location of main studios and changing its public file rules. The modifications to the rules include:

• Studio rules. Licensees now may select a main studio location that is either within (a) the principal community contour of any station of any service (i.e., radio or television) licensed to the community, or (b) 25 miles from the ref-

erence coordinates of the community of license.

• Public files. Licensees now will be required to keep the public file at the main studio. Previously, the public file was required to be located within the city limits of the community of license, notwithstanding the location of the main studio.

Members of the public now may make tele-

phone requests for documents in the public file. Telephone requests must be honored within seven days. The licensee must assist callers and provide information about what documents are in the public file. The licensee may charge a fee to cover the costs of copying other documents requested from the public file and may withhold sending the documents to the requesting party until payment is received. The licensee is responsible for postage.

The commission is rewriting its handbook, titled *The Public and Broadcasting.* Once the revised version is available, licensees will be required to keep a copy in the public file as well as to provide copies free of charge to members of the public who may call the station.

The FCC also has added some new record-keeping requirements. A copy of the current station authorization and a copy of the current service contour map, together with any other information showing service contours and/or main studio and transmitter location, must be maintained. Additionally, licensees now are required to place in the public files copies of all applications filed with the FCC rather than only those requiring local public notice.

The commission also made changes to its public-file retention requirements. Under the new rules, issues/programs lists must be kept for a full license term, i.e.,

> until approval of renewal is final. Certain documents, such as contour maps and authorizations, must be retained until there is a change. Political file documents must be kept for two years. However, outdated ownership reports and granted applications for renewal, assignment, transfer or technical modifications (except contour maps and information about studio and trans-

mitter location) no longer have to be retained in the file.

Casino gambling ads legal in more states

The U.S. Supreme Court has declined to overturn a lower court ruling that a ban on state-sanctioned casino gambling is unconstitutional. Last year, the U.S. Court of Appeals for the Ninth Circuit found that banning gaming ads in states where gambling is legal is a violation of commercial free speech. The Supreme Court has now declined to hear the appeal of the Ninth Circuit's ruling, thus allowing that ruling to stand. Meanwhile, a U.S. District Court in New Jersey also has concluded that the prohibition on broadcasts of gambling ads is unconstitutional.

Additionally, the plaintiffs in the New Jersey case, which include the National Association of Broadcasters and Players International, have filed a petition with



the District Court there urging that the federal ban be eliminated nationwide. The U.S. Department of Justice has opposed this petition, and the matter is pending. A conflict among circuits exists, however. In New Orleans, the U.S. Court of Appeals for the Fifth Circuit recently affirmed its earlier decision disallowing ads for riverboat gambling, which is legal in New Orleans. The conflict between the Fifth and Ninth Circuits' treatment of this issue sets the stage for a further appeal to the Supreme Court, where the issue will have to be decided.

The FCC's reaction

In the wake of the various court rulings, the FCC has announced that it will not enforce the rules against gambling advertisements in the nine Western states that make up the Ninth Circuit (California, Arizona, Nevada, Idaho, Oregon, Washington, Montana, Hawaii and Alaska) or in New Jersey. The commission's rules remain in full force in all states outside of the Ninth Circuit and New Jersey. Furthermore, the federal cases do not have any impact on state laws governing lottery and gaming ads. Those laws currently remain fully in effect.

Harry C. Martin is an attorney with Fletcher, Heald & Hildreth, P.L.C., Arlington, VA.

Dateline

TV, LPTV and TV translator stations in Connecticut, Maine, Massachusetts, New Hampshire and Rhode Island, and LPTVs and TV translators in Minnesota and North Dakota must file their renewal applications by Dec. 1. Commercial TV stations in the following states must file their annual ownership reports on or before Dec. 1: Alabama, Colorado, Connecticut, Georgia, Maine, Massachusetts, Minnesota, Montana, New Hampshire, North Dakota, Rhode Island, South Dakota and Vermont.





The debate about digital TV is raging on, but one thing is perfectly clear: whether you're planning to use 480p, 720p, or 1080i, there's only one company to turn to for your DTV solution — NDS.

With our extensive range of contribution, distribution and ATSC station products, you can count on NDS.

NDS is your one stop shop for high definition and standard definition encoding, multiplexing, modulation, MPEG splicing, ad insertion, conditional access and system control. Our decades of digital experience and proven leadership in the design, manufacture and integration of digital television products make us the right choice to help you win with DTV.

NDS has developed proven DTV solutions; and the products, systems and solutions we've created for ATSC will be the ones selected by leading broadcasters. Just like yourself.

Life may be full of resolutions, but there is only one company with the complete ATSC solution. See it for yourself. Call NDS Today.




NDS Americas Inc. 3501 Jamboree Road Suite 200, Newport Beach. CA 92660 949,725,2554 www.ndsworld.com © 1998 NDS Americas Inc. NDS is a trademark of NDS. All other trademarks are the property of their respective owners. All rights reserved. Circle (9) on Free Info Card

We've come together



to bring your business next level solutions.



We've brought together our international family of companies to bring you a new level of expertise in communications. With our world-class portfolio of wireless, security, broadcast, enhanced services, testing, support and network management solutions, Harris Communications can help take your business to the next level.

next level solutions

WIRELESS

BROADCAST

COMMUNICATIONS PRODUCTS



1-800-4-HARRIS ext. 4000 = 407-727-9207 ext. 4000 www.harris.com/communications Circle (10) on Free Info Card



The impact of DTV implementation

BY LOUIS LIBIN

s all of us on the technical side of the A TV industry know, the introduction of color television approximately 40 years ago was the last major advancement in the NTSC standard.

Now broadcasters and equipment manufacturers are beginning to move toward digital. It is a traumatic but necessary move for the broadcasters. The following is an update on some of the issues impacting the implementation of DTV in the United States.

Conflicting results from field tests

Now that the results from field tests in four major cities have been completed, a better analysis of the data yields new information. Yes, the statistics for outdoor, as well as indoor, were much better for Chicago than they were for Washington, D.C. Broadcasters can take heart that, when transmit power and height are taken into consideration, reception statistics for outdoor reception of DTV remain high.

For indoor reception of the DTV signal, the statistics are rising as the technology level in the receiver rises. The adaptive equalizer is one of the most important modules in the new receivers. The equalizer compensates for many channel distortions, including ghosting, other multipath interferers and spectrum tilting.

We will continue to see improvements in receiver technology. The variations in the reception statistics for the various field tests can be directly correlated to transmit power and height. Consumer receiver manufacturers, as well as the **Consumer Electronics Manufacturers** Association (CEMA), expect that the first batch of DTV receivers to come off the assembly line will be 8-VSB friendly only, as opposed to other, non-ATSC standard modulation schemes.

The much-needed cable-ready digital TV receivers with QAM demodulators and set-top descramblers will undoubtedly be in the second phase of products.

The cable industry is continuing to

develop the standardization that is required of the DTV signal that they will be delivering to homes.

Border station agreements

The FCC has signed agreements with the Canadian and the Mexican governments that allow for the coordination of the channels necessary for the establishment of DTV service in joint, overlapping areas as well as areas considered interference areas.

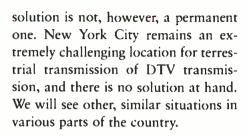
These agreements will allow at least 21 U.S. stations to meet their required deadlines for DTV implementation established by the FCC. The impacted areas extend 275 km from each side of the border. In the case of the U.S./ Canadian border, the agreement provides DTV channels rights to Canadian and U.S. stations.

The agreement on the Mexican side provides broadcasting clearance rights to U.S. stations to broadcast DTV within close range of Mexico.

Certain DTV implementations face delays

In San Francisco, broadcasters took an early lead in planning out their DTV strategy. The broadcasters plan on using their existing community tower and antenna system to support the new DTV antennas. The San Francisco broadcasters will be using a channel combiner to broadcast multiple DTV signals off a four-antenna stack. The potential problem is the weight of the antenna. Local homeowners groups are questioning the feasibility of the new 10-ton antenna structure's ability to withstand an earthquake. The issue is before the zoning board.

In New York City, probably the most difficult among the early build-outs, negotiations with the Port Authority, the owner of the World Trade Center, are slow and unsteady. Only two individual stations, WCBS and WNYW, are proceeding with their plans to transmit from the Empire State Building. This



Measuring the DTV signal

Up until now, broadcast engineers were able to get by with saying, "I am only an analog engineer." However, those days are over. Throw out that statement, and get ready to buy and train on new test and measurement equipment.

The new test instruments available today are not at all similar to those of the analog, NTSC past. The new DTV system uses a motion-compensated discrete cosine transform (DCT) algorithm for compression of video signals. DCT exploits spatial redundancy, and motion compensation exploits temporal redundancy.

Engineers need not be concerned that measurement and monitoring equipment will be not be available. Manufacturers are rushing to fill the gaps with an impressive array of new types of equipment.

Louis Libin is a broadcast/FCC consultant in New York and Washington.





34

The <u>Short/cut[™]Editor</u> is your next tape recorder, edit block and digital delivery system.

It's Un-Reel. So is our free test drive offer.

Discover for yourself why the Short/cut Personal Audio Editor is the perfect replacement for generations of reel-to-reel tape recorders.

It delivers massive hard disk storage, provides true cut and paste waveform editing, and makes low-cost copies to the popular Zip[™]drive.^{*} It even has built-in speakers.

Short/cut is powerful enough

for production, yet easy enough for fast on-air editing. All this in one compact, **Drive**

portable and sexy unit. If you've got a lot to do,

and not enough time to do it in, it's time for a Short/cut.

So here's our offer. Take it out for a test drive on our nickel. We're that sure that after you test drive it, you'll want to park it at your place. Attention call letter stations.** You're only a phone call away from a free 10-day Test Drive. So try it out. We'll understand if you don't give it back.

(818) 991-0360

PROFESSIONAL DIGITAL AUDIO

For more information call (818) 991- 0360 / Fax (818) 991-1360 / e-mail: Info@360systems.com / Website: www.360systems.com

Circle (20) on Free Info Card

*Optional accessory **Offer good in U.S. and Canada only. © 1997-360 Systems

Tape-based editing lives on, part 2

With an ever increasing emphasis on non-linear editing, is there still a place for tape-based editing? If so, where and for how long?

(Last month's column exlpored this topic. Because of overwhelming response, we will look at two more views on the subject this month.)



Symon Hammacott, Product Designer/Manager, Eidos Technologies.

VENDOR

It is not simply a question of whether tape-based systems will be quickly abandoned for the next wave of new digital technology. Many factors will ensure tape remains in editing bays for some time to come.

As a video and film producer, my goal is to make more video output for less

money, while retaining or even improving the production values. I see many clear ways to streamline my working practices by using new digital technology. The right investment can quickly increase my output volume with shorter production cycles. The time saved through workflow efficiencies will reduce project budgets and free up more time for other creative footage.

What is stopping me from making this investment is that the new digital technology jigsaw puzzle is not quite complete. The missing piece, which concerns me greatly, is ready access to massive archives of existing tape-based material commonly used to complement original footage.

Perhaps I am being harsh in the face of amazing technological advances that the digital revolution presents. But before I can even begin to think about abandoning tape, I need a cheap and effective acquisition solution combined with the treasures of the world's archives available digitally to complete this equation.

Acquiring moving pictures and sound, at good quality, for relatively low cost, is what tape does best. It can be budgeted on a per-program basis and requires minimal changes in hardware or working infrastructures. Additionally, most of the archive that re-purposed productions rely on is currently stored on tape and is therefore easily accessible.

New digital technology is closer to being a reality, but many of the manufacturers who possess the engineering skills to make it a reality are enjoying vast revenue streams from tape production. The revenue replacement will presumably occur somewhere in the upgrade path to tapeless acquisition, and the investment required to convert may be daunting. Perhaps even more daunting may be the cost of updating some of the huge television and film archives to embrace these new working practices.

EXPERT

Tape-based editing still has its uses in the production world. In news production, tape-based editing will continue. But in the area of program and spot editing, non-linear is the standard operating procedure. Off-line edits on a non-linear disk-based system are



Ed Fraticelli, Director of Engineering, Production Masters.

followed by on-line of the final master in a tape-based suite. This model allows a creative freedom that tapebased editing could never match. The inherent ability to make quick changes and multiple versions with a random access disk-based system allows editors to do what they do best — edit.

But as software development increases and disk technology costs decrease, the line between off-line and on-line editing becomes blurred. We can foresee a time when the same system that is used to off-line edit a spot or program, using compressed video data, will then automatically "assemble" the final product, using uncompressed data. There are several systems on the market today that can already realize this model, but their cost, for the most part, prohibits their use as off-line edit systems.

Tape itself, of course, is used all through these processes. From acquisition, either directly from a video camera or via a telecine transfer from film, to final master and distribution dubs, tape is still the best way to store large amounts of digital data inexpensively and reliably. This will remain so for a long time, by all indications. Even digital data backups of disk systems are done, mostly, onto linear tape.

The battle lines will finally be drawn between disk-based editing and tape-based editing based on the way operators are used to working. I have found an increasing number of younger operators coming into the industry who only know non-linear systems. And be assured that as time continues to march on (and it always does) these "new" editors will transform standard procedures and could completely eliminate tape-based editing.

www.americanradiohistorv.com



CARRIES A HEAVIER LOAD.



MOVES AT TOP SPEED



NEVER LETS YOU DOWN



As far as servers go, Leitch's ASC VR300" is a completely different animal.

Leitch's ASC VR300" is a rare breed, bringing together for the first time the key elements of size, speed and reliability. It's the only video server with FibreDrive," our exclusive Fibre Channel technology. FibreDrive combines distributed video servers for redundancy with direct, unrestricted access to shared Fibre Channel storage. The result is simultaneous, real-time access for as many as 24 channels. FibreDrive reigns supreme over SCSI stor-

age-you don't have to worry about copying video, transferring files, or wasting disk space. And with our RAIDsoft" redundancy software, you needn't be concerned about disk drive failures or hardware controllers. You'll see that "rare breed" is an understatement-

the ASC VR300 simply rules the broadcast kingdom. www.leitch.com



For more information CALL (888) 843-7004 (US) or +1 (818) 843-7004 (Worldwide)



ENGINEERING THE BIG PICTURE"

International/Canada +1 (416) 445-9640, (800) 387-0233 • USA East (800) 231-9673, USA West (888) 843-7004 • Latin America +1 (305) 884-5484 • Europe ±44 (0) 1256-880088 Australia +61 (2) 9939-3355 • Japan +81 (3) 5423-3631 • Brazit +55 (11) 867-0218

Circle (21) on Free Info Card

Digital Handbook

Transition to Digital

Digital 4:2:2 VTRs

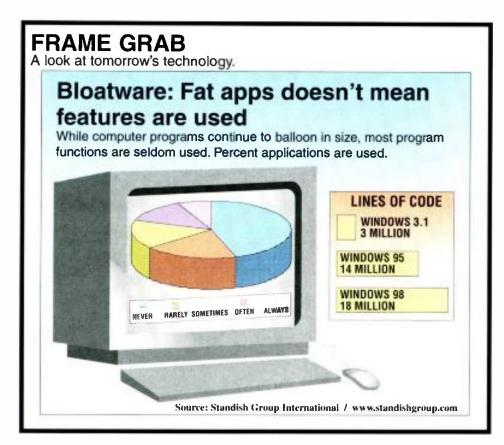
BY MICHAEL ROBIN

TU R 601, formerly CCIR Recommendation 601 Encoding Parameters of Digital Television for Studios, was the result of North American and European digital video standardization efforts. This recommendation established a component digital approach compatible with both the 525/59.94 and the 625/50 standard definition scanning standards. It is the root of all subsequent component digital developments, its major achievement being the specification of a set of sampling frequencies common to both scanning standards (for more information, see "The CCIR-601 component digital standard," Broadcast Engineering, January 1998, p. 46). The selected frequencies are common multiples of the horizontal scanning frequencies (Fii) as well as 3.375MHz.

The 4:2:2 concept

In the 525/59.94 scanning standard,

Fii = 15734.25Hz. The 4:2:2 concept refers to sampling the luminance (Y) component at 13.5MHz (858 x Fillor 4 x 3.375MHz) and each of the color difference components (PB and PR) at 6.75MHz (429 x FH or 2 x 3.375MHz). This results in 858 Y samples per line and 429 (each) PB and PR samples per line for a total of 1,716 time-divisionmultiplexed digital words per total line, If only the active line is considered, the number of samples is reduced to 720 for the Y component and 360 each for the PB and PR components, for a total of 1,440 time-division-multiplexed digital words per active line. To satisfy Nyquist sampling requirements and avoid aliasing, the bandwidth of the three analog component video signals is limited before A/D conversion to 5.75MHz for the Y component and 2.75MHz for PB and PR. This limits the horizontal resolution but does not alter





the number of samples per line.

4:2:2 component digital signals can be distributed in a bit-parallel format, long since abandoned, or in a bit-serial format. The serial bit-rate is given by the formula:

Total serial bit-rate (Mb/s) = $T_W \propto T_1 \propto n \propto F_V$ where

Tw = Total number of words per line = 1,716 $T_1 = Total number of lines per frame = 525$ n = Number of bits per digital sample = 8 or 10 Fv = Number of frames per second = 29.97

Depending on the number of bits per sample, the serial bit rate may be 216Mb/s (8bits) or 270 Mb/s (10bits). Recording these high bit-rates requires a large bandwidth, and large recording bandwidths require high tape-to-head speed. To allow for relatively long recording times on reasonably sized cassettes, high-speed rotary heads are used. There is, however, an everchanging technological limit beyond which the recording of high bit-rate signals is impractical, uneconomical, or both,

One solution is the use of digital signal compression to reduce recorded bandwidth. Various recording technologies use different means of bitrate reduction.

Compression

In the 4:2:2 format, only 83% of the each horizontal line contains picture information, with the rest of the line being used for horizontal blanking. The samples that occur during horizontal blanking do not vary, and thus can be eliminated, resulting in a considerable reduction of the bit-rate. The lines during vertical blanking can also be removed. The reduced bit-rate obtained by removing this redundant information is the essential bit-rate required for the perfect reconstruction of the original signal. The essential bit-rate can be calculated by substituting Aw

(active words per line = 1440) for Tw and AL (active number of lines per frame) for TL in the previous formula. While Aw is generally agreed upon, the active number of lines per frame is a manufacturer's choice. Values from 480 to 507 are encountered in practice, which affects the essential bit-rate.

Data compression systems combine various tools to reduce the bit-rate of digital signals to an acceptable value. Many *lossless* and *lossy* techniques have been developed over the years, some of which are acceptable for video applications.

Lossless compression, also known as reversible compression, loses no data. Compressed video data can be decompressed, and each pixel is an exact duplicate of the original. Lossless compression allows only a modest amount of bit-rate reduction, rarely exceeding 3:1. Usually a Discrete Cosine Transform (DCT) is applied to Y, PB, PB blocks of 8x8 pixels. In the 4:2:2 format, the blocks are combined into macroblocks consisting of four Y blocks and two-each PB and PB blocks. The blocks are zig-zag scanned, and the resulting DCT coefficients are subjected to Variable Length Coding (VLC) and Run Length Coding (RLC). The result is intraframe or intrafield compression

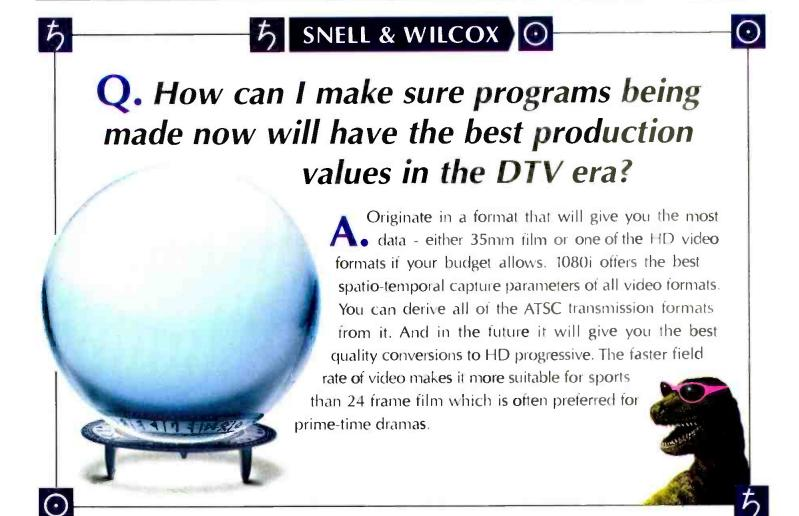
Lossy compression is not reversible. It allows for higher bit-rate reductions at the expense of distortion and artifacts. By carefully selecting compression techniques, these artifacts can be made invisible to the eye. However the original signal cannot be restored. The techniques

Lossy compression is not reversible.

used are DCT, VLC and RLC complemented by interframe compression obtained by using intraframe compressed (I) frames as a reference to generate predicted (P) frames. A further process generates bidirectionally predicted (B) frames from both I and P frames. An I frame followed by a sequence of P and B frames results in a group of pictures (GOP), where the P and B frames consist of predicted values rather than actual digital values. This process is complemented by motion prediction and results in a variable bit-rate, depending on the complexity and temporal change (movement of objects) of consecutive pictures. A buffer is used to restore the data to a constant bit-rate, resulting in a variable picture-quality rate. Lossy compression results in much higher compression ratios, from 3:1 to 100:1.

Formats

Table 1 shows some characteristics of contemporary 4:2:2 component digital videotape recorders as obtained from manufacturers' published data. All formats use the 4:2:2 video sampling frequencies, but the essential and recorded bit-rate varies, depending on the number of recorded lines, the number of bits per digital sample and the type of compression used. All models have a choice of in/out ports. The table presents data with all options included. Some items require further explanation:



PARAMETER	SONY D1	SONY DIGITAL 8etacam	SONY BETACAM SX	PANASONIC D5	PANASONIC OVC PRO 50	JVC DIGITAL S	AMPEX OCT 700d
VIDED					droring ou	DIGITAL O	0017000
Y Sampling rate	13.5MHz	13.5MHz	13.5MHz	13.5MHz	13.5MHz	13.5MHz	13.5MHz
Pb,Pr Sampling rate	6.75MHz	6.75MHz	6.75MHz	6.75MHz	6.75MHz	6.75MHz	6.75MHz
Sample resolution	8 bits	10 bits	8 bits	10 bits	8 bits	8 bits	8 bits
Y Bandwidth	5.75MHz	5.75MHz	5.75MHz	5.75MHz	5.75MHz	5.75MHz	5.75MHz
Pb, Pr Bandwidth	2.75MHz	2.75MHz	2.75MHz	2.75MHz	2.75MHz	2.75MHz	2.75MHz
Y SNR	56dB	62dB	>60dB	62dB	>60dB	>55dB	55dB
Recorded lines per frame	500	507	507	510	487.5	480	504
Compression ratio	1:1	2.34:1	10:1	1:1	3.3:1	3.3:1	2:1
Compression type	None	OCT Intra-frame	MPEG2 4:2:2	None	DCT+VLC	OCT Intra-frame	DCT
Tape data rate	225Mb/s	127.76Mb/s	40Mb/s	300Mb/s	100Mb/s	99Mb/s	124.7Mb/s
Video bit-rate	172Mb/s	95Mb/s	18Mb/s	220Mb/s	50Mb/s	50Mb/s	88Mb/s
Analog I/O Interfaces	Y/G,Pb/B,Pr/R	NTSC, CAV	NTSC, CAV	NTSC.CAV	NTSC.CAV	NTSC.CAV.SVIDED	NTSC,CAV
Olgital I/O interfaces	SMPTE 125M	SMPTE 259M	SMPTE 259M	SMPTE 259M	SMPTE 259M SMPTE 305M	SMPTE 259M SMPTE 305M	SMPTE 259M
AUDIO					SMIT IL SUSMI	SMILIE SUSM	
Sampling rate	48kHz	48kHz	48kHz	48kHz	48 kHz	48 kHz	48kHz
Sample resolution	20 bits	20 bits	16 bits	20 bits	16 bits	16 bits	20 bits
Bandwidth	20Hz to 20kHz	20Hz to 20kHz	20Hz to 20kHz		20Hz to 20kHz	20Hz to 20 kHz	20 bits 20Hz to 20kHz
SNR (dB)	90dB	90dB	90dB	90dB	90 dB	90 dB	90dB
Audio channels	4	4	4	4	4	30 00	JUUD
Analog I/O interfaces	Balanced XLR	Balanced XLR	Balanced XLR	Balanced XLR	Balanced XLR	Balanced XLR	Balanced XLR
Digital I/O interfaces	AES/EBU	AES/EBU	AES/EBU	AES/EBU	AES/EBU	AES/EBU	AES/EBU
DTHER				1120,200	ALO/LOO	ALO/LUO	ALO/LOO
Fape speed	28.66 cm/s	9.67 cm/s	5.9575 cm/s	16.7228 cm/s	6.764 cm/s	5.78 cm/s	13.17 cm/s
Maximum playback time	76 min.	124 min.	180 min.	123 min.	93 min.	124min	208 min.
ape witdh	3/4 inch	1/2 inch	1/2 inch	1/2 inch	1/4 inch	1/2 inch	3/4 inch
Playback compatibility	None	BETACAM SP	BETACAM SP	03	OVC PRO	SVHS	None

Table 1. Characteristics of 4:2:2 component digital videotape recorders.

Recorder lines per frame. As recorded lines is a manufacturer's standard assumes 485 active lines per

mentioned previously, the number of choice. The analog NTSC 525/59.94

5 SNELL & WILCOX \bigcirc


frame. Most manufacturers meet this

Q. My budget doesn't allow an HD video format. Can I squeeze good quality upconversions from Betacam SP or DV?

They can be better than you might expect! • Betacam SP is analog, but its advantage is that, like DV, it is component, so it doesn't suffer from composite encoding and decoding artifacts. It also has quite a reasonable bandwidth and low noise. The main thing is to shoot well on a good quality camera. Component makes a far better job than composite of reproducing the image

> the camera saw – enabling the upconverter to do the best job.

 (\cdot)



For your free copies of these DTV Guides contact 408 260 2800. E-mail: info@snellusa.com, WWW: snellwilcox.com Circle (32) on Free Info Card requirement. However, JVC's Digital-S records only 480 video lines. It is important to note that the ATSC recommendations are based on 480 active lines per TV frame. In all likelihood, this will become the de facto standard for SDTV. The number of recorded lines determines the essential bit-rate. As an example, based on information in Table 1, the essential bit-rate of Sony's Digital Betacam can be calculated as follows:

Essential bit-rate = $A_W \propto A_1 \propto n \propto F_V$ = 1440 x 507 x 10 x 29.97 = 218.8Mb/s

One method of determining compression system performance is to compare the compression ratios. Compression ratio is given by the following formula:

Compression ratio = Essential bit-rate/Recorded video bit-rate

With the Sony Digital Betacam format:



AND REMULTIPLEXING REQUIREMENTS HAVE BEEN SOLVED.

The DVM 2001 digital video multiplexer performs multiplexing and remultiplexing of up to 10 MPEG-2 compliant transport streams and one high-speed data channel. These streams may be produced locally by a MPEG-2 video encoder or from a remote location. Non-MPEG-2 data is encapsulated in MPEG-2 packets prior to

multiplexing. The fully compliant DVB/ MPEG-2 multiplexed transport stream is output through ECL, RS-422, or DVB-ASI interfaces at rates as high as 60 Mb/s. An optional telephony version in DS-3 (G-703 +5 Mb/s) or E3 (G7.03 3+ Mb/s) is available, permitting the DVM 2001 to be easily integrated into a terrestrial or satellite networks.



COMSAT Laboratories • 22300 COMSAT Drive • Clarksburg MD 20871 USA Tel: 301-428-4010 • Fax: 301-428-4600 • http://www.comsat.com/corp/tab

Circle (33) on Free Info Card

October 1998 www.americanradiohistory.com Essential bit-rate = 218.8Mb/s Recorded video bit-rate = 95Mb/s Compression Ratio = 218.8 Mb/s / 95 Mb/s = 2.3

Tape data rate. The tape data rate is usually considerably higher than the recorded video bit-rate. The headroom, the difference between the tape data rate and the recorded video bit-rate is used for digital audio recording and error correction purposes. In the Sony Digital Betacam format, the tape data rate is 127.76Mb/s, resulting in an overhead of 32.76Mb/s.

A review of the currently available 4:2:2 format videotape recorders reveals an ever-expanding choice of formats.

A review of the currently available 4:2:2 format videotape recorders reveals an ever-expanding choice of formats. Each format uses proprietary tape specifications, compression schemes and channel coding. As such, the formats are, generally speaking, incompatible. A certain degree of interconnect compatibility is available through a choice of analog (composite and component) and digital component interfaces. In the interest of preserving the original digital recording quality, it is recommended that various format videotape recorders be interconnected using the SDI format as specified by the SMPTE 259M standard.

Michael Robin, former engineer with the Canadian Broadcasting Corporation engineering headquarters, is an independent broadcast consultant located in Montreal, Canada. He is the co-author of Digital Television Fundamentals, published by McGraw-Hill. MANY VIEWPOINTS.

CENTRAVISION

Creativity is a process. Complex and multifaceted. It can involve input from many sources all working toward a single vision. What if there was a tool that allowed all your creative minds to work together, faster, more efficiently and across platforms?

Now CentraVision brings it all together. Here is a proven Fibre Channel Storage Area Network (SAN) providing true file sharing capabilities with cross-platform support, true instant access, and true realtime streaming. It's everything you need for the storage, manipulation and intercommunication functions to link artists, editors and all your creatives.

To find out more, call us at 800-556-0222 (from outside North America, 702-851-9393) or visit our web site at www.mountaingate.com/centravision/be

BRINGING CREATIVE MINDS TOGETHER

Cent a Vision is modular. So you choose the right combination of products to meet your facility's needs for today, while retaining all the scalability you need for tomorrow.

- CentraVision FC Storage Area Network includes FC disk arrays, host adapters, hubs, cables and software.
- 🕏 CentraVision File System delivers immediate access to data across the entire network as soon as the data is written.

CentraVision MPIRE – takes VDRs to a whole new level with all the functionality and flexibility of a workstation. Circle (34) on Free Into Card

998 MountainGate Imaging Systems Corporation. CentraVision is a trademark of MountainGate Imaging Systems Corporation. Playground image copyright © 1997 PhotoDisc, Inc. No student was truant during the making of the ad.

ONE VISION.

MOUNTAINGATE

There's strength in numbers.

I channel PCM audio

1/2 inch metal particle tape

Look into JVC's impressive DIGITAL-S lineup, and you'll see a tape format that's designed with an obsession for quality and has the numbers to back it up. The remarkable image quality of DIGITAL-S is the combined result of superior 4:2:2 sampling, a 50 Mbps video data rate and perceptually lossless 3.3:1 compression—all recorded on robust half-inch metal particle tape. As a result, DIGITAL-S is attracting impressive numbers in the broadcast and post production communities where DTV innovators are choosing DIGITAL-S for acquisition, editing and spooling to servers and non-linear editing systems.

The quality you need today. DIGITAL-S delivers quality comparable to digital formats costing much more. Enhanced features like 4-channel PCM audio and video pre-read open up a world of creative possibilities, while at the same time the format allows you to migrate to digital and HDTV gradually and maintain backward compatibility with your existing equipment and tape library.

JVC

ording capability

americanradiohistory com

JVC

The capacity you'll need tomorrow for 720P and 1080i. Data capacity will be critical to the DTV and HDTV future. JVC is developing 100 Mbps product extensions using the very

same high-capacity half-inch tape of today. These extensions will make possible switchable 720/60P and 1080i high-definition recording and playback, as well ts 480/60P recording and playback. And despite these dramatic advances in technology, JVC is committed to ensuring that the recordings you make with today's DIGITAL-S won't become obsolete in the future.

JVC

JVC

••

-

DIGITALS 4:2:2

DIGITALS 42:2

1

There's a great deal more to DIGITAL-S. Which is why we'll leave you with one last number: Call 1-800-JVC-5825 today to receive our new hrochure.

DIGITAL-S The reasons are becoming clearer than ever.

🛥 📒 🖬

STARS DIGITALS

8

--

600

DIGITAL S

11

JVC

--

DIGITAL S

DIGITAL BROADCAST SYSTEMS GROUP



www.digital-s.com

Circle (35) on Free Info Card

Fibre Channel vs. SSA

BY BRAD GILMER



M uch has been written over the last few years concerning the battle between Fibre Channel and serial storage architecture (SSA). This month we will look at these technologies and provide some insight into where they are headed.

Frequently, deciding between competing technologies is difficult. Both SSA and Fibre Channel have desirable traits. Fortunately, it appears they will be

Technical considerations

Both SSA and Fibre Channel allow for loop topologies (see Figures 1 and 2). Note that SSA employs one loop rather than two. One of SSA's strengths is that it allows bidirectional communications with one loop. The Fibre Channel drawing illustrates two different networks connected by a Fibre Channel switch. One of Fibre Channel's strengths is the ability to switch between loops, much involved must go through the bus arbitration/connect and disconnect sequence 10 times to complete the transfer. If this sequence is repeated many times, the result is a loss of overall bandwidth. In a single-loop system where simultaneous transmission is not permitted, the effect may be a significant decrease of effective network throughput.

To address devices, SSA uses a concept borrowed from SCSI: hop count. A

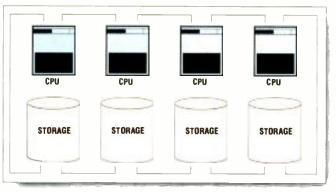


Figure 1. Serial storage architecture (SSA) uses a selfhealing loop configuration.

merged into a single product called Fibre Channel-Enhanced Loop (FC-EL). FC-EL products take the best of both technologies and are backward compatible with Fibre Channel-Arbitrated Loop (FC-AL) and SSA. While the exact specifications of FC-EL are yet to be determined, it will likely be a full-duplex system that employs *spatial reuse* and will not use SCSI bus arbitration. FC-EL should also allow networking between loops, although the introduction of this feature may be delayed.

Spatial reuse is a clever arrangement that allows SSA devices to communicate in two directions. It makes the loop self-healing if the cable is uncoupled to remove or add new storage units. FC-AL does not support spatial reuse. In loop configurations, a second cable is required to transmit data in both directions and enable uncoupling of storage units without shutting down the network. Differences between these technologies are summarized in Table 1.

Broadcast Engineering

like Ethernet.

FC-AL employs a

bus arbitration scheme that closely resembles SCSL Simultaneous I/O is not supported in single-loop applications, which can be a limiting factor in the system's overall performance. Assume that a device requests a 40kB file; if the block size is set to 4kB, the devices

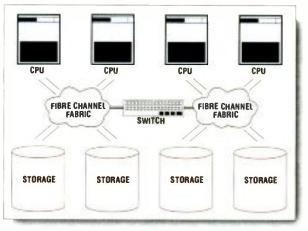


Figure 2. Fibre channel architecture can employ loop or fabric topology and can be switched.

device receives a message and looks at the address. If the address is not zero, it decrements the address count and passes it to the next device. When a device receives a message with an address of zero, it knows that the message is intended for it. On the other hand, FC

SSA	Fibre Channel	
Employs loop topology	May employ both loop and fabric topology	
Allows simultaneous I/O without bus arbitration	Requires SCSI-like bus arbitration with non-simultaneous I/O unless dual loops are employed	
Is a storage interface and supports the creation of "domains" that allow mixing RAID and JBOD storage on a single bus	May be used as either a storage interface or a network topology	
Upper limit is 128 devices Upper limit of 127 devices per loop; however, with network switching be multiple loops, total number of conr devices can be higher		
Device addresses established using a hop-count	Uses absolute addressing	
Performance decreases as distance increases	Performance remains constant as distance increases	
Has been available for some time	Native FC equipment is just becoming widely available	

Table 1. Summary of the differences between SSA and Fibre Channel.

October 1998

www.americanradiohistory.com

46



Ready to transmit 5.1-CHANNEL DTV Sound?

The new DP569 Dolby Digital Multichannel reference encoder delivers ATSC-standard audio for DTV transmission. It accommodates up to 5.1-channel Dolby Digital audio at variable data rates.

THE ANSWER IS ALWAYS

DD Dolby

We designed the DP569 to be easily integrated into both digital broadcast and digital cable TV systems by including hot-standby capability, serial remote control, status and alarms.

At a list price of only \$5,000, the DP569 is all you need to get your DTV signal on the air with 5.1-channel Dolby Digital sound.

Contact us today for the name of your Dolby dealer or systems integrator.

Hot-Standby Capability • Serial Remote Control • Status and Alarms

Dolby Laboratories Inc. 100 Potrero Avenue, San Francisco, CA 94103-4813 Telephone 415-558-0200 Fax 445-403-1373 Wootion Bassen: Wiltshins SN4 801 England Telephone (44) 1793-442100 Fax (44) 1793-842101 www.dolby.com Dolby and the double-D symbol are trademarks of Dolby Laboratories ©1998 Dolby Laboratories. Inc. 896/12142

Dolby

employs absolute addressing where the address of the box is set. Therefore, it is possible to directly address FC-AL devices, whereas messages in an SSA loop rely on other devices to get to their intended recipient. Opinions differ as to which is better.

As discussed, bus arbitration can adversely affect system throughput. Another factor contributing to throughput performance is distance. SSA operates at a rate of 80MB/s (dual loop) over a When configuring storage, SSA allows connection of RAID and JBODs (just a bunch of disks). Loops can be partitioned into multiple *domains* that can contain multiple RAIDs or JBODs. Each domain can function independently of others. I/O can occur independently for each domain. FC-AL supports RAID or JBODs, but they cannot be mixed on a single loop; however, they can be built on separate loops and interconnected with fabric.

	SSA	FC-AL
Maximum Speed	40MB/s*	100MB/s*
Maximum Distance	25m copper differential 2.4km fiber	47m copper 10km fiber
Maximum Devices	127	126**

* Assumes single loop configuration. Dual loop configurations result in a two-fold increase in speed. Much higher speeds are going to be possible in the near future ** Note that multiple loops can be interconnected using fabric topology

Table 2. Performance maximums for SSA and Fibre Channel.

cable length of one foot. At a distance of one mile, performance drops off to 30MB/s, and at a distance of 1.5 miles, performance is down to 15MB/s. In contrast, Fibre Channel gives full performance at its maximum distance (see Table 2). One strength of SSA has been equipment availability. To date, IBM has shipped over 800TBs of SSA storage. Native Fibre Channel drives and other equipment have only just begun appearing in quantity over the last year or so. Before that, vendors were producing Fibre Channel devices using SCSI drives and with FC interfaces. However, Fibre Channel volumes are increasing rapidly, and it should not be long before large quantities of native Fibre Channel equipment are deployed in the field.

Fibre Channel has a lot of mind-share in the industry while SSA has slipped. However, it is still early to predict the end of SSA. IBM has shipped a lot of product. SSA has been the more readily available high-speed disk storage technology, and SSA devices have been shipping for over one and one-half years. Further, IBM is making SSA subsystems for PC servers, including NT, NetWare and OS2. Other manufacturers also have SSA subsystems available for UNIX. Both systems have clear advantages - it seems likely that FC-EL will provide a solution that uses the best from both.

Brad Gilmer is president of Gilmer & Associates, a technology and management consulting firm.





SONY HDCAM







A High Definition Recording System Tailored for DTV Program Creation

Broadcast and Professional Group

Special Advertising Supplement

www.americanradiohistory.com

The Design Goals for HDCAM™

HDCAM was born of a long experience in HDTV program origination that spanned 1981 to the mid-1990s. This involved both the development of core technologies relating to HD imaging, recording, processing, and display, as well as a broad global experience working with many pioneers in HDTV program production. The latter encompassed broadcasters, independent producers, and pioneers from within the motion picture industry. Some clear and important imperatives were soon identified from this extensive experience:

- HD acquisition equipment must be as mobile as contemporary battery-operated 525-line production counterparts.
- All contemporary editing and operational facilities must be preserved in HD studio VTRs.
- HD systemization must be as convenient as present SDTV.
- Above all, HDTV equipment must be affordable.

The period 1993–1997 saw the climax of the protracted FCC process of working with industry to finalize the U.S. plans to transition to an era of DTV broadcasting. It was in anticipation of the dawn of this actual transition that Sony launched the development of a new generation of HDVS[™] (High Definition Video System) products to support the early creation of HDTV program material. A central part of that new production and post production system was the new HDCAM recording format. A pivotal design goal was to bring to the marketplace a complete HD acquisition system and associated editing VTR that would cost not much more than the equivalent Digital Betacam[®] System.

HDCAM was unveiled at NAB'97, mere months following the final definition by the FCC of the DTV transmission standard and the associated DTV transition plan for the United States.

HDCAM as an HD Recording System

The design of the HDCAM format was based upon a strategy that sought a recording Digital Data Rate that would facilitate all of the following:

- A very high picture performance of real-world HDTV programming that included: 1) live HD origination in the studio and OB truck, and 2) HD telecine transfers
- An HD camcorder—for reliable and mobile field acquisition—with 40-minute record capability
- An HD studio VTR with high picture quality and 2-hour recording (to support movie transfers)
- HD video routing through existing 270 Mbits/s systems
- Efficient HD storage on disk
- System cost-effectiveness—both basic HD equipment and associated recording media

Elements of the HDCAM Acquisition System

HDCAM follows closely in the footsteps of our design approach to the two earlier SDTV digital recording formats of Digital Betacam and Betacam SX[®], in that a recording format was optimized to include:

- High-quality and high-reliability 1/2-inch camcorder acquisition
- Attendant fully featured studio-editing VTR

The key elements of the HDCAM system are shown in Figure 1:

- The HDW-700 one-piece camcorder
- The HDW-500 editing VTR
- The HDW-250 portable VTR
- The System Digital Interfaces

This flexible system supports a wide range of applications in HD program production for DTV broadcasting. As shown in Figure 2, these can range from highly mobile field acquisition to studio and OB truck, and also include the very important transfer of motion picture material (both movies and prime-time television origination) to HD.

The HDCAM Digital Recording Format

The key governing factors that decided the ultimate design criteria of the HDCAM recording format are summarized as follows:

- The camcorder mobile recording imperatives.
- Multigeneration capabilities in post
- Digital HD interfacing
- Disk storage efficiency
- The crucial system cost issue

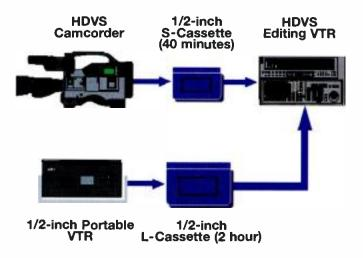


Figure 1 The core elements comprising the HDCAM recording system.

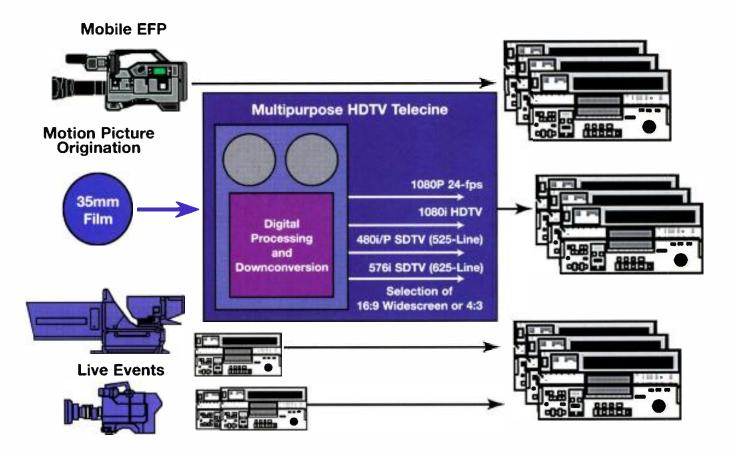


Figure 2 The flexible role of the HDCAM in DTV program creation.

Figure 3 summarizes all of the many considerations that entered into the final choice of the recording format.

A design target was set early to develop a high-definition recording system that would be priced as close as possible to the current Digital Betacam system. Standard digital 1/2-inch metal particle tape was a pivotal decision, predicated on maintaining similar modest tape costs. A decision to utilize, to the degree possible, as many of the key mechanical components of the Digital Betacam camcorder, portable VTR, and studio editing deck was a further cost controlling strategy–one specifically aimed at achieving economies of scale that would benefit both recording systems.

The use of all three of the standard 1/2-inch cassettes (small, medium, and large) was considered important to maximize the recording flexibility of both the camcorder and the studio editing VTR. The recording times were a vitally important part of the decision-making on a recording format. A basic decision to achieve the same 40-minute recording time in the same size 1/2-inch small cassette in the HDCAM camcorder as in the Digital Betacam DVW-700 [1] laid the key design "foundation stone"—the digital recording data rate. This would also facilitate two-hour recording in the large cassette—an important consideration for long-form recording in the portable VTR and for recording movies in the studio VTR.

HDCAM Digital Recording Data Rate

The requisite video data rate to achieve the degree of robust recording integrity in a camcorder that was likely to be used in extremely hostile physical environments (heat, cold, humidity, dust, smoke, and so on) was, thus, fairly well-predetermined. It would be somewhere in the neighborhood of 100Mbits/s (Digital Betacam is approximately 90Mbits/s). Recent improvements, however, both in head and tape technology, were capitalized upon to extend this to a somewhat higher video data rate of approximately 140Mbits/s (while still preserving an equivalent raw bit error rate as low as that of Digital Betacam). Clearly, therefore, the HD camcorder became the "great dictator" in determining the recording system data rate.

The task now turned to a the determination of an appropriate bit rate reduction (BRR) strategy that could reduce the awesome 996Mbits/s of the baseband HD video component set created in the camera. There are two classic elements to contemporary BRR strategies:

- Digital prefiltering
- Compression

Either technique, or both techniques, can be mobilized to achieve a desired level of BRR commensurate with a desired picture quality (with further criteria of multigenerational recording in post production constituting a key consideration in protecting the HD picture performance).

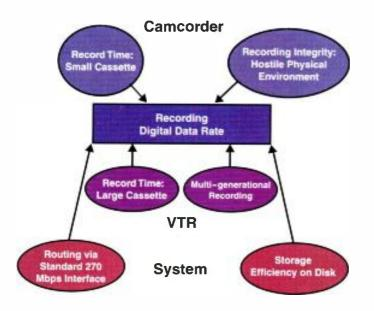


Figure 3 The three primary considerations—camcorder, studio recording/editing, and systemization—that bore on the recording format.

Following extensive research that employed close examination of a broad range of taxing HDTV imagery (still and full motion), it was decided that an optimum combination of both techniques would indeed preserve very high subjective HD picture quality while yielding the required 7:1 data reduction. The total video data is reduced to 5/8 of the original 996Mbits/s by digital prefiltering, and this is then followed by a relatively modest degree of 4.4:1 video compression, using a sophisticated adaptive field/frame DCT-based algorithm [2].

HDTV Sampling Structures

The HDCAM recording format has been labeled by some as the "3:1:1" format (to distinguish it from a full bandwidth format depicted as "4:2:2"). This refers directly to the degree of digital prefiltering employed. Sony has no quarrel with helpful labels—as long as they don't mislead. In the case of HDTV, however, neither 4:2:2 nor 3:1:1 constitute helpful shorthand to the sampling structures actually employed. These integers are intended to identify sampling frequencies actually employed and they refer to the multiplying factor applied to the common quotient 13.5/4. For example, for "601" SDTV:

$$4x \frac{13.5}{4}: 2x \frac{13.5}{4}: 2x \frac{13.5}{4} = 13.5: 6.75: 6.75 \text{ MHz}$$

And, for SMPTE 274M HDTV:

$$22x\frac{13.5}{4}:11x\frac{13.5}{4}:11x\frac{13.5}{4}=74.25:37.125:37.125$$

For the HDCAM recording system it is first important to note that:

- The camcorder camera originates digital RGB video according to the full 1920 x 1080 sampling structure—a structure that is formally classified as 22:11:11 (SMPTE 274M HD production standard)
- A digital input signal to the HDCAM editing VTR is also full baseband 22:11:11 (SMPTE 292 HD SDI serial interface)
- The output HDTV signal from the VTR playing back an HDCAM recorded tape is also 22:11:11 (SMPTE 292M)

There is, however, a departure from this baseband digital sampling structure internally—within the actual recording process. The digital prefiltering that is a part of the BRR strategy is a process of downsampling the incoming digital HD video prior to application of the DCT-based compression algorithm. This is done with a sampling set of approximately 17:6:6. In analog terms, this filters the luminance signal down from the full 30MHz to 24MHz. Upon playback, the video is first decompressed, and then upsampled again to restore a baseband 22:11:11 signal format, fully compliant with the SMPTE 292M serial digital interface standard (but one whose very high- frequency content has been curtailed).

HDCAM Prefiltering in the Context of Real-world HDTV Imaging

HDCAM is a very pragmatic recording format that fully capitalizes upon the fact that present-day HD cameras produce very little video spectral energy above about 25MHz. The 1920 sampling of the present-day CCD coincides with the digital sampling of 1920. Note this is not the case with SDTV—where CCD horizontal sampling is in excess of 1000 while the digital sampling is only 720. Thus, HDTV cameras are expected to see a gain in horizontal resolution in the future. Also, current HD lenses strike a pragmatic compromise between performance (especially resolution) and pricing, in recognition that these are the early days of HDTV. They, too, will improve significantly in the ensuing years as HDTV becomes more established.

The camera DSP video processing system is not subsampled. It is 74.25MHz-sampled RGB video according to the SMPTE 274M HD standard and, thus, produces a high MTF video across the useful HD video passband. The prefiltering system in the recorder has the effect of abruptly truncating the luminance video signal at 24MHz, but this does not at all attenuate the higher energy video below that frequency. The BRR strategy described previously gave full weighting to the useful video energy below that frequency. Thus, by far the greater portion of the HD video originated in the camera is faithfully captured on tape in the HDW-700 camcorder.



Figure 4 The world's first all-digital, one-piece, batteryoperated high-definition camcorder, the HDW-700.

The Real MTF of Present-day HD Telecine

The HDCAM VTR has proved to be a very high-quality recording system for HDTV transfers from motion picture film. Again, the recording BRR system is particularly well-tailored to the realities of contemporary HD telecines. The output of present telecines actually have less high-frequency energy than their live camera counterparts (a not surprising fact given that there are more concatenated MTFs involved—the film camera lens, the film negative itself, film processing, and finally, the telecine's optical system and CCD scanning). Yet again, the recording format faithfully captures all of the transferred high MTF below 24MHz.

HDW-700 The HDCAM One-piece Camcorder

This remarkable one-piece camcorder is contained within the same shell as the DVW-700 Digital Betacam camcorder, and it utilizes many of the same physical components. This allowed the challenging cost goal to be met, with this new HD camcorder (shown in Figure 4) list-priced where the DVW-700 was a year or two ago.

The salient features of the HD camcorder are:

- Forty-minute digital high-definition recording in a standard small 1/2-inch cassette provides a significant advantage over film for underwater shooting, documentary work, and many wildlife shooting environments
- Two channels of digital 16-bit AES/EBU audio recording—full sync-sound capability is very advantageous for documentary and natural history shooting
- Tape cost approximately \$1.50 per recording minute
- Full HD quality color playback directly from the camcorder—a significant boon to viewing "dailies" on remote shoots
- Miniature plug-in setup cards facilitates instant pre-alignment of a complex "look" for a given type of shoot or for a specific scene, which also allows



Figure 5 The HDW-500 digital cassette studio-editing VTR.

copying of one camcorder picture setup to precisely match another, and allows emulation of the image "look" of known film stocks by pre-programmed cards

- Operational sensitivity is equivalent to approximately 500 ASA at nominal gain and Iris setting (f 8.0) with no visible "grain"
- Operational sensitivity can be switched to in excess of 2000 ASA with low "grain"
- Various electronic shutter modes exercise a wide degree of control over imagery

HDW-500 The HDCAM Studio Editing VTR

A carefully planned design goal of the HDW-500 was to make this as familiar and as user-friendly as the present well-established Digital Betacam studio decks. As shown in Figure 5, it actually looks like a Digital Betacam deck, apart from the color. The operational controls are virtually identical.

The salient operational features of the HDW-500 Studio-editing VTR are:

- Two-hour recording with the standard large 1/2-inch cassette, also, it will record and play back on the small (40-minute) and medium (64-minute) cassettes
- Four channels of 20-bit uncompressed digital AES/EBU audio (each separately editable)
- · Field-accurate editing
- Field freeze/Program freeze
- Auto tracking
- Pre-read (read before write)
- Confidence (read after write)
- Crossfade features, including: cut in, fade in, and cross fade of variable duration
- Digital jog audio
- Fast search
- Extensive I/O for audio and video

HDCAM System Interfaces

The HDW-500 editing VTR constitutes the primary interface to the HD post production system or the HD broadcast plant. The machine has been made rich in digital interfaces all according to established SMPTE serial digital interface standards to greatly extend the various signal interconnect options required to implement a range of DTV systems. Figure 6 shows the primary digital HDTV interface signals. There are three separate HD SDI interfaces provided, and one input.

270 Mbits/s Routing of the HD Recorded Signal

A novel feature of the VTR is the digital dub interface. The original intention was to provide a direct digital link between two VTRs of the bit rate reduced video (as directly recorded on the tape) to implement transparent dubbing (avoiding the "footprint" of a decode-encode process). However, because the HD video data rate is as low as it is (140Mbits/s approx.), it very comfortably fits within the new Serial Data Transfer Interface (recently standardized as the SDTI transport, according to SMPTE 305M). Sony elected to format the unique HDCAM digital dub signal as a special mapping within the SDTI protocol, thus producing a digital interface signal that can be transported through any standard 270Mbits/s "601" system. This greatly facilitates the routing of the HDCAM high-definition video (and its accompanying audio) via already in-place SDTV routing switchers and distribution equipment, as illustrated in Figure 7.

The Multipurpose HDW-500 Studio VTR

In full recognition of the dual HDTV/SDTV nature of the North American DTV agenda, Sony carefully designed the HDCAM system to facilitate dual operation in either of these digital formats, or an orderly two-step migration from SDTV to HDTV (if the latter constitutes a later second step in DTV implementation). Figure 8 shows how SDTV has been incorporated within the HDW-500 VTR.

The HDW-500 is a multipurpose studio deck in that it can separately, and simultaneously, deliver a digital standard definition television (SDTV) output in parallel with its primary digital HDTV output. Optional plug-in downconverter boards can offer a choice of either 480 interlace (standard 4:2:2 "601" component video or switch-selectable to digital composite NTSC), or alternatively, a 480 progressive SDTV output, as depicted in Figure 8.

The VTR has an optional remote control panel that allows remote creative choices to be made in the SDTV domain. The video can be selected as downconverted 16:9 widescreen (identical to the HDTV parent video), or it can be re-sampled and re-timed to produce a standard 4:3 raster. In the latter case this output is derived by "cropping" from the widescreen signal (in which instance a variable pan control can move that selected portion from across the 16:9 video). Alternatively, the remote panel can select a "letterbox" version that preserves the entire widescreen image but formats that inside a standard 4:3 raster.




Figure 6 The serial digital input-output interfaces on the HDW-500.

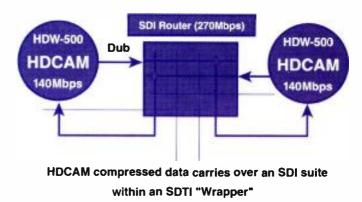


Figure 7 The 140Mbits/s digital dub video is mapped within an SDTI protocol to provide a convenient means of routing the HD signal within a standard 270Mbits/s system.

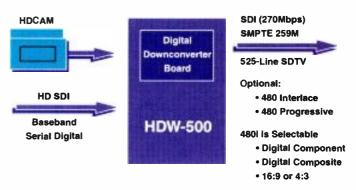


Figure 8 The optional plug-in downconverter boards endow both the HDW-500 with a multipurpose capability to service both HDTV and SDTV.



T

24-Frame Progressive Extension of HDCAM

The pioneering work by Sony in Digital Electronic Cinematography over the past four years—using the Digital Betacam camcorder DVW-700—has ignited a broadening interest among the independent film community as well as producers of television documentaries, prime-time programming and television commercials. Increasingly, the advantages of direct digital origination of television programming (over the traditional film capture with subsequent telecine transfer to video) are being widely recognized. This has a whole new importance in the era of DTV.

Likewise, there is growing interest in originating movies (or portions of movies) using electronic cinematography that is subsequently transferred to 35mm film for theatrical release. As a consequence of this broad applicability of HD program creation, Sony is extending the HDCAM system to include a second "track" that will flank the present 60Hz based system, illustrated in Figure 9.

24-Frame Progressive HD Mastering system for Telecine Post

An extension of the present 60/59.94 2:1 interlaced HDCAM recording system is in a final stage of development, as an all-progressive scan system operating at 24/23.97 frames per second. The system will be introduced at NAB'99 with product deliveries planned to begin the following June. A priority is being given to the post production portion of this total 24P system to support DTV program production for the Fall '99 season—programming that is based upon motion picture film-originated material.

Figure 10 outlines the basic system. It starts with the 24-frame motion picture film acquisition being transferred within the Sony FVS-1000 HD Telecine to a 24-frame progressively scanned HD video. Following post production (which is done entirely in this 24-frame progressive video format), the HD master is subsequently digitally converted to any of our U.S. DTV digital formats, and the international digital formats.

The advantages of the system are many:

- The HD video master is at the highest HDTV resolution with all of the advantages of progressive scan
- Digital downconversion from that singular "super-sampled" master will produce very high-quality (high horizontal and vertical MTF with very low aliasing) distribution format videos to service any of the DTV transmission formats: 1080i, 720P, 480P, or 480i
- The entire post production system, being 24-framebased, is not burdened with 3:2 tracking issues throughout the post process

Figure 11 outlines the essential elements of that post production system.

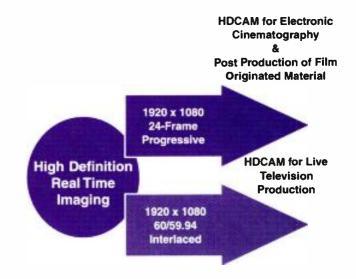


Figure 9 The HDCAM recording system is being expanded into two "tracks" to facilitate a novel approach to managing multiformat DTV.

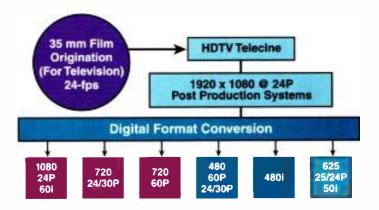


Figure 10 The 24-frame progressive HDCAM system provides a "super-sampled" HD master that downconverts with very high quality to multiple distribution formats for DTV broadcasting.

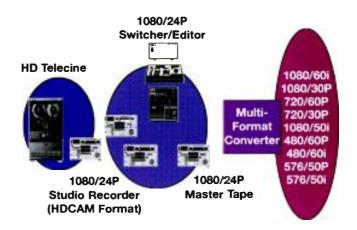


Figure 11 The key system elements comprising the 24-frame post production system.

Experiences with HDCAM

A considerable number of HDCAM systems are presently owned by an interesting cross-section of program producers. These range from independent production facilities, post production houses, rental houses, to some enterprising broadcasters now seriously engaged in HD program creation for the DTV era. The following vignettes illustrate the superb flexibility of the HDCAM system in HD program creation.

HDCAM in the Field



HD Vision

HD Vision

HDVision recently used the HDW-700 camcorder to shoot wildlife and scenery around Jackson Hole, Wyoming, during the Jackson Wildlife Symposium. The portability of the HDW-700, the world's first one-piece high definition camcorder, allowed videographers the ability to move, unencumbered, to the most remote locations. The wide angle capability is perfectly suited for shooting panoramic landscape shots while still delivering unbelievably clear images for close in shots. During a recent trick waterskiing event, HDVision set up a threecamera shoot using the HDW-700 camcorders. Critical to capturing the fast-paced action, with skiers moving upwards of 30 mph through the water, the ease of handling the HDW-700 ensured crisp and dramatic imagery.



HD Vision

8 Sony HDCAM Technical Brief

Pitcairn Productions

Specializing in underwater videography, Piteairn Productions travels the globe with their two HDW-700 camcorders. The high definition resolution of the HDW-700 is creating unparalleled underwater images. The 40-minute recording time is a major advantage over film for underwater shooting. Direct HD playback from the camcorder supports screening of "dailies" on remote locations.

Photo Credit: Bob Cranston



Pitcairn Productions

NASA

Sony and NASA have entered into a Space Act Agreement for the purposes of exploring HDTV imaging aboard the Space Shuttle. Here two astronauts are shown in training with the HDW-700 camcorder.

Use of astronauts in this picture does not imply the endorsement of any product or service.



SONY

NASA

HDCAM in the Field

HDCAM in the Broadcast Station

KCTS has become renowned for the aerial footage they

have produced using the HDW-700 camcorder with

a Tyler mount attached to the nose of a helicopter. Their

HD footage can be seen in such programs as Over

America, Over Ireland, and Over New England. KCTS

plans to use this aerial set-up to create a program in

Australia to coincide with the 2000 Summer Games.

Plus 8 Video

Plus 8 Video is one of the largest digital HD rental facilities in the United States. Since the rental of their first HDW-700, which went directly to a project in Baghdad, Plus 8 Video's four HDCAM camcorders have racked up thousands of hours of use—much of these in remote locations around the world. Here, one of Plus 8 Video's clients, filmmaker James Lipscomb, shoots a curious moose with the HDW-700 xamcorder on Alaska's Kenai Peninsula, for the REBO/NHK/Turner Original Production, *Moose on the Loose*, an hour show to be aired this spring as apart of the Wild!Life Adventures high definition series.

Photo Credit: Karen Straus





ESPN

ESPN used the HDW-700 for a variety of events during *ESPN's Summer X Games*. Because the HDW-700 is physically identical to the Digital Betacam camcorder and utilizes familiar feature-sets, ESPN's crews were able to immediately use the camcorder without the downtime usually associated with adapting to new equipment.

Photo Credit: Scott Garfield



ESPN





WRAL-TV

KCTS-TV

WRAL-TV in Raleigh, NC is currently using HDW-700 camcorders to create a documentary on lighthouses along the Atlantic coast. When completed, the documentary will be shown in full high-definition thought its beta test station, WRAL-HD and also shown downconverted to NTSC.



SONY

HDCAM in the Broadcast Station

WMVS/WMVT-TV

WMVS/WMVT Public Television in Milwaukee, Wis., have used the HDW-700 camcorder to shoot hundreds of hours of high definition material. Here, the HDW-700 is shown being used in the WMVS/WMVT studios to shoot the program "Dollar Signs". Some of their other high definition projects include: local ballet, various local sporting events, the annual Milwaukee Circus Parade, episodes of "Tracks Ahead", a show featuring model railroads and a recently completed project using the HDW-700 on location in Italy to tape a series of cooking shows.



WMVS/WMVT

HDCAM in the Studio

COLOSSALVISION

COLOSSALVISION is a pioneer of the high definition medium. Here, President David Niles is using his HDW-700 camcorder on location in New York's garment center for a Federated Department Stores corporate image production. COLOSSALVISION utilized its HDCAM system for a variety of recent clients, including Macy's, WLIW Channel 21, United Way of New York, and Madison Square Garden Networks.



COLOSSALVISION

Talisman Crest Limited/Filmline International Inc.

Currently are shooting *The Secret Adventures of Jules Verne*, using four HDW-700 camcorders rather than the previously planned 35mm film. This 22-episode television series is set for worldwide distribution and will be extremely special effects-intensive. The camcorders are used exclusively by film cinematographers and are now working on large green-screen sets and a wide range of interior and exterior sets. The portability and mobility of the HDW-700 is proving a boon to the many location shots.





Jules Verne Productions



HDCAM for HD Telecine Transfers

Summary

Roland House

A high-end production facility that has worked with film and video for many years, Roland House has pioneered the RealFilm process in support of digital electronic cinematography. It has recently done extensive comparative tests between their HDW-700 and both 35mm and Super 16mm film as a prelude to planned feature length HD projects.




Roland House

Laser Pacific

Continuing its pioneering efforts in mastering programs for television, Laser Pacific has recently incorporated Sony's HDVS post production system. Outfitted with Sony's HDCAM editing VTRs, HDS/HDME-7000 production switcher/multi-effects unit, Laser Pacific is doing HD telecine transfers of dailies and online HD conforming.

Photo Credit: Scott Garfield



Laser Pacific

Cost Benefit Advantages of the HDCAM System

HDCAM is wonderfully tailored to supporting a vigorous lift-off of HDTV within the context of the new broadcasting DTV agenda. It has definitively brought HD production and post production squarely within the realm of contemporary SDTV equipment in operational functionality and product costs.

The HDW-700 allows unfettered HD shooting in the most remote of locations-a whole new ability to bring back the spectacular HD imagery that will lure the consumer to this important new television system. The 60Hz interlaced version is ideal for all high definition television shooting of sports, special events, magazine shows, documentaries, drama, and a multitude of other programs. The flexibilities of HDCAM will be dramatically extended with the addition of the 24-frame progressive system, currently planned for introduction in 1999. This "film-friendly" system will allow the post production community to master in one single HDTV standard, yet support all of the DTV distribution formats now being embraced by the broadcast and cable industries. The future 24-frame progressive camcorder will be an important new alternative to 35mm and Super-16mm film origination, bringing an entirely new costeffectiveness to high-end television program and commercial production.

The HDW-500 is a superb HD workhorse—for HD telecine transfer, HD editing and post production, and for HD play-to-air in a broadcast facility. Its highly flexible digital system interfaces support a wide variety of HD systemization within studios, mobile EFP and outside broadcast trucks, and post production suites. Its multipurpose dual HDTV/SDTV functionality is tailor-made for flexible operation in either (or both) domains of DTV.

References

[1]. Thorpe, L., and A. Takeuchi, "The All-Digital Camcorder: The Arrival of Electronic Cinematography", *SMPTE Journal*, SMPTE, White Plains, NY, Vol. 105, pp. 13-29, January 1996.

[2]. Thorpe, L., F. Nagumo, and K. Ike, "The HDTV Camcorder and the March to Marketplace Reality," *SMPTE Journal*, SMPTE, White Plains, NY, Vol. 107, pp. 164-177, March 1998.



American Production Services

American Production Services

Taking full advantage of Sony's new generation HDVS equipment. American Production Services is one of the first production and post production facilities in the United States to offer fully digital high-definition capabilities to its customers. Among its current HDTV projects, APS is presently producing Whidbey Island Films' award-winning six-part *National Desk* series for PBS.

For more information, contact your Sony Account Manager:

NORTHEAST REGION

123 West Tryon Avenue Teaneck, NJ 07666 (201) 833-5200

MIDWEST REGION 1200 N. Arlington Heights Road Itasca, Illnois 60143 (630) 773-6000

MID-ATLANTIC BRANCH

9901 Business Parkway Lanham, Maryland 20706 (301) 577-4850

SOUTHWEST REGION 8400 Esters Boulevard, Suite 500 Irving, Texas 75063-2214 (972) 915-3100

HEADQUARTERS 3300 Zanker Road San Jose, California 95134

www.sony.com/professional

SONY

©1998 Sony Electronics Inc. Reproduction in whole or in part without written permission is prohibited. All rights reserved. Sony, HDCAM, HDVS, Betacam, Betacam SX, and DTV Ready are trademarks of Sony. Features and specifications are subject to change without notice.

SOUTHEAST REGION

3175A Northwoods Parkway Norcross, Georgia 30071 (770) 263-9888

WEST REGION 10833 Valley View Street Cypress, California (714) 220-9100



Twisted-pair or coax?

BY STEVE EPSTEIN, TECHNICAL EDITOR

I'm the systems design engineer at WDIV/TV4 Detroit, and we are converting our facility to an analog/

> digital hybrid with HD thrown in to boot. Currently, we are debating which type of AES3 to install at our facility, 110 Ω twisted pair (AES3-1992) or 75 Ω coax (AES3-ID). Pm sure embedded au-

dio will eventually find its way in there as well. If you have any suggestions or thoughts on the subject, I'd love to hear them.

> Thanks, Don Adzigian WDIV/TV4, Detroit


Depending on your point of view, that can be a loaded question. However, there are a number of things to consider, for instance:


With twisted-pair, you can get by using existing cabling. However, unless you have very short runs or already have high-quality 110Ω audio cable in place, doing so is not recommended. Soldering (and purchasing) a large number of XLRs can be time-consuming and expensive.

Using coax may allow some use of existing wiring, but again this is somewhat dependent on the quality of the wiring in place. Using coax means distributing unbalanced signals, therefore, baluns will be needed for conversion wherever balanced signals are required. The overall cost of transformers (baluns) and

BNC connectors may not be much different than the XLR route above. Extra (read "older") video DAs can be used for distribution if desired. Using coax, rather than 110Ω twisted-pair may have some benefits down the road, depending on how you intend to implement multichannel capabilities (for more information, check out Ken Hunold's article, "Digital and audio routing," on p.92).

One alternative is using the new MediaTwist from Belden for all of your cabling. MediaTwist has four sets of twisted pairs in a crescent-shaped jacket and can be used for video,





50 Broadcast Engineering

October 1998

The Long Lens Standard From The Super Bowl To The Hollywood Bowl.

From the playing field to the concert hall, Canon's DIGI-SUPER 70, the first true 70X lens, continues to build on its reputation as the standard in long lenses.

A fixture at almost every major sporting event, the DIGI-SUPER 70 has been the long lens of choice for the past three Super Bowls (since the lens was introduced), the World Series and several other major sporting events. Now major entertainment companies, like BET, are discovering the unique advantages of this lens including Canon's exclusive Digital Servo System. The System features: Fast, but quiet



control speeds (zoom full range 0.6 sec, focus 0.8 sec);

Extra servo functions not available with analog servo systems; 13 bit repeatability; and 10 bit iris.

The DIGI-SUPER 70 (PJ70x9.5 BIE) provides the longest telephoto and widest angle combination of any lens, achieving extremely high performance without regard to object distance. Its quiet operation makes it ideal for any concert hall. Plus, the lens incorporates Canon's Emmy-Winning IF+ technology.

Canon's 70X: Nothing comes close.





For more info Call 1-800-321-4388 (In Canada: 905-795-2012)

http://www.usa.canon.com

Emmy winner for "Implementation in Lens Technology to Achieve Compatibility with CCD Sensors."

> Circle (24) on Free Info Card www.americanradiohistory.com

Maximize Your Camera's Performance.



audio and data. Because it can be used for all of these signals, the entire facility can be wired with it. Purchasing cable in large quantities leads to a cost savings that will offset the additional cost of transformers and connector blocks. Because of the large amount of cable required, this approach works best when building from the ground up.

You might also consider taking inventory of the desired equipment to determine which standard the majority of equipment supports, then go that route. The problem here is that, as you move forward, new purchases may support the other standard.

In the end, the decision may come down to personal preference. In an audio facility, technicians are usually more efficient at installing XLRs rather than BNCs. In a video facility, it is probably the opposite. Personally, I'd rather strip and crimp 100 BNCs than strip and solder 100 XLRs. On the other hand, of those 100 XLRs, nearly all can be reused on new cables in a few years if needed. Removing crimp-type BNCs is not possible.



You are probably familiar with sequential video switchers, like those used for CCTV applications. Have you come across any sequential audio switchers? I am looking for one with a user-selectable delay (up

to 10 seconds). It will be used for recording monitor audio feeds. Pushbuttons for selecting individual channels would be helpful.

Satvindar Project Engineer Jebsen & Jessen Communications Malaysia



I've looked around and haven't found any suitable audio sequential switchers, but here are a couple of ideas that might work:

One possibility is to get a remote controllable 10×1 audio routing switcher and build a small sequencer to control the router through its remote port. A 555 timer chip along with a counter chip and an encoder chip could handle the task easily. Nearly all small routers are available with front panel push-buttons.

The second suggestion is to use a video sequencer and run unbalanced audio through it. Make sure the sequencer doesn't have any fancy circuitry, such as clamping, that would require a video source. In terms of bandwidth, vertical sync is 60Hz and horizontal sync is 15.7 kHz, so a video switch should not have a problem handling audio. Amplitude is somewhat of a concern in that the video circuits probably will begin clipping at 2Vpp. A rough calculation says that -10dBu should pass through just fine. You might want to use transformers on the input and not use the 75 Ω video terminators. Consider bandwidth limiting the output to about 20kHz using a 100pF or so capacitor. Crosstalk may be a problem, but for monitoring purposes, a video switch should work fine.

If you are having a tough time solving a problem, let me help. Send me an e-mail at drdigital@compuserve.com.



63

Systems Design & Integration

Transmission & Distribution

So you want a roommate on your tower?

BY DON MARKLEY

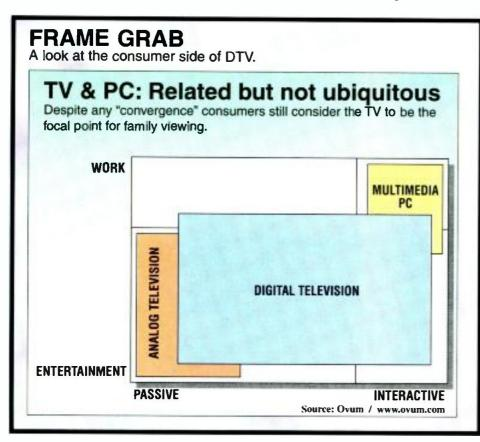
As we move closer to DTV, several factors are encouraging joint tower use. The first and most obvious factor is the need for DTV antenna space . Next might be the continuing growth of the number of NTSC stations. The situation is aggravated by an apparent increase in zoning problems, which tends to force more and more stations onto existing towers. And even that is becoming a problem, as witnessed in San Francisco, where neighbors are fighting an increase in the number of antennas on the Mt. Sutro Tower (for more info, see "Lousy DTV PR," p. 146).

Historically, U.S. broadcasters have had the impression that to compete, they each needed their own tower. This belief is contrary to most of the rest of the world, where multiple station towers are customary. Although, to be fair, in many cases all the stations are owned by the government. Still, the macho position of "my station, my tower" may no longer be viable in many markets.

Problems and solutions

The fundamental problem that must be addressed in multiple-station facilities is allocating space and costs fairly. This can vary, depending on how the deal is structured. The two most common multiple-user environments are where the tower is owned by one of the stations or where the tower is owned and maintained by a separate entity. The separate entity is typically a corporation jointly owned by the originating stations or a non-broadcaster owner, such as in the case of large building sites.

For sites owned by a single station, the situation is often like *Animal Farm* in that all stations are equal, but one station is more equal than the others. This is usually reasonable, given that one





station is ultimately responsible for the cost of the facility and its maintenance. In other words, the golden rule applies: The one with the gold rules. That usually means that the owner gets the best

The best situation is often one where the facility is jointly owned and a manager is hired to oversee it.

space on the tower, which may still leave good sites for others, especially if a candelabra structure is used.

Where possible, the best situation is often one in which the facility is jointly owned and a manager is hired to oversee it. The manager can be a direct employee of the combined ownership or a separate tower management company. In any case, several common problems must be addressed in the lease documents. Beside the obvious issue of antenna placement, specifics pertaining to the location of the transmission line runs and equipment areas are primary.

Each user should be provided equipment space with reasonable security and access. Separate buildings are nice, but they can result in an unnecessary duplication of facilities. One large building can be configured with multiple bays, each with its own entrance. The heating and cooling of the individual bays is often best handled by separate systems, as the needs will vary, especially during maintenance periods. The common areas can be handled by the main building system. This approach also permits the heating and cooling necessary for each transmitter space to be metered and billed to the appropriate stations.

BNC-2964 NO TWIST REQUIRED!





Align the arrow to the guide pin and just push-on. BNC will lock in place.



LIGHT WEIGHT CABLE! FLEXIBLE! ONE TOUCH!



While holding the plastic shell, just pull to release.

PUSH-PULL BNC CABLE ASSEMBLIES

Only available combination of Mogami & Tajimi. Both have supplied high quality products, and for the first time ever, have now introduced cable assemblies that are perfect for field engineers. This cable is a dream come true for those with professional analog and digital video applications. Available in both $50 \Omega \& 75 \Omega$.

One Touch "Push-Pull" locking mechanism is markedly effective in high density patch panels, considerably reduces installation time, and perfect for applications requiring frequent connection and disconnection.



There are some cables which are unique to Mogami : SCSI round cables that satisfy the SCSI standard perfectly, VESA VGA Cable with plug and play feature that can be used up to 100 Ft, and more. Ask your local Mogami distributor for a catalog to learn more about these cables.

MOGAMI (Japan) Home Page URL : http://www.mogami-wire.co.jp/

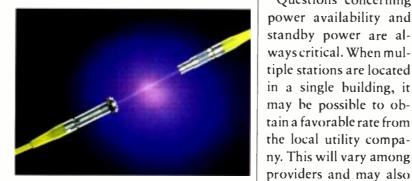
USA Distributor : Marshall Electronics, Inc.

5649 Mesmer Ave., Culver City, CA 90230 Tel: (310) 390-6608 Fax: (310) 391-8926 e-mail: Lmarsgo@ix. netcom. com

> Circle (28) on Free Info Card www.americanradiohistory.com

URL: http://www.mars-cam.com/

Fiber Optic Connectors



- High Quality
- Single fiber/Multi fiber
- Singlemode/Multimode
- Silicone or Plastic Fibers
- Push Pull Self-Latching System
- Mixed Electrical/Fiber in Single Shell
- Low Insertion Loss & Back Reflection



(800) 444-5366 • (707) 578-8811 fax (707) 578-0869 e-mail: lemous@lemo.ch • http://www.lemo.ch

Get Connected.[™] Get LEMO.[®]

Circle (29) on Free Info Card

MININEC Broadcast for Design and Modeling of **Thin-Wire Antennas** by J. Rockway and J. Logan Advanced Software for the **Professional Engineer**

Features Include:

- Broadcast Array Synthesis
- Tower Footing Impedance
- FCC Ground Wave
- Powerful Geometry Constructs & Transforms
- Visualize Geometry & Results in 2 D & 3D Displays
- A fully integrated Windows Application
- Context Sensitive Help
- Real Time Diagnostics
- For more Info see our Web page at: http://www.emsci.com or Write to:


🏭 EM Scientific, INC. 2533 N. Carson Street, Suite 2107 Carson City, NV 89706 TEL: (702) 888-9449

FAX: (702) 883-2384 TELEX: 170081

E-MAIL: 76111.3171@compuserve.com

Circle (30) on Free Info Card

Broadcast Engineering



A variety of details must be covered when planning multistation towers and facilities, including antenna and transmission-line placement, as well as dividing the costs among those involved.

on their desire for such a facility. Otherwise, those requiring standby power must be provided an area for their generators and fuel storage. In highrise buildings, conforming to building codes can complicate this further.

A major problem is making provisions for stations to stay on the air during periods of construction and maintenance. An obvious solution is a standby site somewhere else. In many cases, that can be the primary site used before moving to the new tower. Otherwise, standby antennas need to be installed at a location well down from the top of the tower. That allows workers to climb, or ride, to a location well above the standby antennas while the stations operate on the main antennas. Operation can then be switched over to the standby systems and the workers can proceed to the top of the structure. This calls for careful monitoring and the full cooperation of all stations. The FCC requires all stations on such facilities to cooperate. Still, some stations feel that their market position will be destroyed

require purchasing a

cases, the utility will nor-

purposes. However, ad-

purchased and installed

in the building distribution system to allow each station to be properly

billed. Again, this will

vary among service providers. Standby power

can be most economical-

ly provided to all users

with a large, central sys-

tem if everyone can agree

by going to a standby antenna for a few hours. This requirement needs to be treated in detail in the lease documents.

The single-most important point to remember is that joint use of a structure is possible. It can work well if everyone's responsibilities are defined and agreed upon fully in the lease documents and if everyone shows a little patience and cooperation. There is no reason for such situations to become horror-filled, especially if the technical staff is allowed to run the project. If you are planning such a project, visit a similar existing facility and discuss how it is handling problems and how the joint use has been formally structured. You may also want to contact one of the site management firms, such as Lodestar, to see if professional site management is the best solution for your project.

Don Markley is president of D.L. Markley and Associates, Peoria, IL.

www.americanradiohistory.com

October 1998

ANALOG? DIGITAL? HYBRID? Whatever The Future Holds, You'll Be Ready!

The DPS-470 Serial Digital AV Synchronizer



VIDEO: SDI Serial Digital Composite Y/C Component

AUDIO: SDI Embedded AES/EBU Digital Analog Balanced The DPS-470 serial digital component AV synchronizer is the ideal choice for broadcasters transitioning to DTV. Available in video and audio/video configurations, the DPS-470 bridges the gap between analog and digital production facilities. 10 bit ITU-R 601 component processing and adaptive comb filter decoding provide maximum signal transparency. A built-in auto sense TBC and digital test pattern generator round out the features.

For combined video and dual stereo audio synchronization, add the DPS AS-470 internal digital audio synchronizer option. Because all outputs are active, analog and digital devices can be connected at the same time.

As you move to DTV, the DPS-470 is your insurance against obsolescence. And you won't pay a premium!

> Circle (36) on Free Into Card www.americanradiohistory.com

EVERYTHING OUT

VIDEO: SDI Serial Digital Composite Y/C Component

AUDIO: SDI Embedded AES/EBU Digital Analog Balanced

WWW.dps.com

Wireless mics and IFBs

BY BENNETT LILES

The good news is wireless mic technology has come a long way. Today's units work much better than their low-VHF, single-antenna ancestors. The bad news is they are now used almost everywhere, and many people expect them to perform as reliably as their hard-wired cousins.

When working with wireless units, there are several tried-and-true production methods. Experience has

shown that successful operation of these systems is still as much art as science. Despite advanced circuitry and new reception techniques, the first rule of wireless microphone usage remains: Never use a wireless mic when a wired mic will do.

Two significant advances in newer wireless systems are frequency agility and diversity reception. Despite changes due in the near future, frequency-agile systems allow operators to avoid interference and take their RF mics on the road with lit-

tle fear of mixing it up with local transmitters. Diversity reception has changed the status of these devices from toys to tools. With the transmitters, there is little leeway in technique, however on the receiving end, much can be done to improve results.

Dueling antennas

Diversity reception comes in several flavors, but they all use multiple receiver antennas. In phase diversity, as antenna A's signal varies in strength, antenna B's phase is adjusted to reinforce the signal from antenna A. In space diversity, the antennas are located some distance apart and combined so that both are unlikely to be encounter simultaneous signal dropout. What some refer to as *true diversity* is a technique where signal strength is compared and the receiver switches to the antenna with the strongest signal. This switching must be fast and quiet.

For best results, antennas should be placed more than one-half wavelength or at least three feet apart; in crowded studio situations, twenty feet of separation is better. A good rule of thumb in TV studio applications is to mount the antennas above camera either RG-58U, or for longer runs, RG-214U. RG-214U is a low-loss cable (7.6db/100ft @ 900MHz, Belden 8268), but it is also expensive, large and difficult to work with. RG-214U is about half the diameter of a garden hose and requires special BNC connectors. Its large turning radius requires additional consideration. If the antenna connection requires a sharp angle, get right angle connectors.



The antenna's view of the studio should be unobstructed. The best placement is usually above camera height, but below the lighting grid.

height but below the level of the lighting grid. Lights and cameras can cause shadows in the RF coverage. They can also cause reflection which may result in multipath.

To keep antenna cable as short as possible, receivers can be placed in the studio. One drawback is the receiver's RF lights can provide some level of diagnostics. If these lights cannot be seen from the operator's position, determining the cause of a sudden audio loss may require extra time.

Impedance matching between the antenna and the receiver is absolutely critical in wireless mic setups, especially in permanent installations where antenna cable length may be stretched to the limit. Most systems today use 50Ω antenna systems. This requires

With installations involving more than a 200foot run, special RF preamps may be required. Some vendors offer systems that have pre-amps built into the antennas that are powered by DC from the receiver by way of the antenna cables, similar to phantom powered mics. These preamps however, are solely to preserve impedance matching and do not offer any significant signal boost. As handy as it is, never use 75Ω RG-59 for 50 Ω wireless mic antennas. With multipair

antenna installations, feeding many receivers, an antenna divider must be employed and any unused outputs on the divider must be properly terminated to preserve the overall system impedance. Mismatched impedances anywhere along the signal path can significantly degrade performance.

Going the other direction

Most wireless IFB units used today operate in the VHF band, but there are UHF models here, too. Many IFB receivers offer two frequencies with a three-position switch. This switch, as with the ones on hand-held wireless mics, should be turned on by the sound op and then taped over to prevent the talent from switching it — accidentally or not. In installations, it is vital to

68 Broadcast Engineering

www.americanradiohistory.com

October 1998

LIKE OTHER TOP PERFORMERS, THE LONGEST LASTING BATTERY USES A STAGE NAME.

Around the house, DURACELL® batteries go by the name The Copper Top®. But on the job, the longest lasting batteries answer to PROCELL® PROFESSIONAL™ BATTERIES. PROCELL batteries are DURACELL® batteries. The longest lasting professional alkaline batteries you can buy. You get the same DURACELL performance. The same DURACELL dependability. The same DURACELL value, and more, because PROCELL Professional Batteries are specially priced and packaged for When it matters the most

PROCELL Professional Batteries are specially priced and packaged for professional use. Now that's one act that's hard to follow. For more information or a distributor near you, call I-800-4PROCELL. Ext. 33.





Taking Serial Digital Video Transmission Farther.

The signals are loud and clear: SDI video is the new standard for professionals everywhere. Now that you've made the upgrade, you're looking for a transmission system that's just as advanced as the equipment it ties together. Introducing Fibervision* for SDI, our first fiber optic transmission system specifically designed to carry serial digital video signals.

The fact is, old-fashioned coax cable systems can only take digital video signals a few hundred feet reliably. But Fibervision for SDI transmits serial digital video signals – with or without embedded audio – over a mile, with absolutely no signal degradation! Fibervision for SDI supports all levels of SMPTE standards, transmits over standard multimode fiber, and is immune to electrical and environmental interference. It's adjustment-free, easy to operate, and easy to afford – just \$995 each for the transmitter and receiver.

Best of all, it comes from the company you already depend on for awardwinning video products like our Scan Do[®] family of scan converters. That same innovative technology enables Fibervision for SDI to help you get the best out of your serial digital video equipment. So take this opportunity to find out more about Fibervision for SDI. Then take your digital video environment all the way to maximum performance.



Phone: 516-273-0404 / Fax: 516-273-1638 E-mail: info@commspecial.com

INTERNET: http://www.commspecial.com/BE.htm

1-516-273-1710 to retrieve information

Fibervision and Scan Do are registered trademarks and FaxNOW is a trademark of Communications Specialties, Inc. ©1998 Communications Specialties, Inc.

have the transmitter antennas mounted in the studio and controls that balance the relative levels between program and interrupt levels to be located within reach of the operator.

The last step in any wireless installation is experimentation.

The last step in any wireless installation is experimentation. Put the mic on and roll a recording tape as you walk around the studio announcing your exact location. Then go back to the control room and listen to the tape. Verify proper operation and make adjustments as necessary. Today's wireless systems are more reliable than ever, but they do require special care and feeding in installation and operation.

Bennett Liles is an audio engineer at Georgia Public Broadcasting, Atlanta

Frequency changes

With the coming of DTV, the FCC has made significant frequency allocation changes, some of which affect wireless microphone operation. Some frequencies now used for microphones will be reallocated to the public safety band. These new transmitters will have authorized power outputs of up to 500W. Current mic channels that will be affected are those within TV Channels 63, 64, 68 and 69 and some VHF systems in Channels 7-13. If you currently operate a system within these channels, contact your vendor for information on modifications, upgrades or replacements. As for the FCC's rather fluid intentions, try their web page at www.fcc.gov.

Circle (38) on Free Info Card

The little grey box that could

Combining character generation, paint, still store and animation, Collage offers a wider range of graphics tools than any other on-air graphics device.

Does!



Still Store

4:4:4:4 image quality, fast image capture and recall, TCP/IP based networking, and a diverse range of transition effects."



Character Generator "A user friendly C.G. that renders postscript and true type fonts with multiple surface, edge and shadow styles. Collage features numerous real-time text animations and works with newsroom computer systems."





Editing

"Affordable timeline based non-linear editing with uncompressed video clips, features 4 layers of DVE, 8 layers of 24 bit audio and all the graphics tools that made Collage famous."



3D Animation "Quickly create three dimensional graphics with true 3D bevels, extrudes, multiple light types, texture and bump mapping."



Paint System "Full featured painting tools including variable size and contoured brushes, custom brushes, texture and opacity mapping, and VTR control for frame capture or rotoscoping."



2D Animation "Flexible keyframe animation of object attributes mekes Collage 2D a powerful tool for creating complex layered graphic treatments."

With over 550 systems in use worldwide the Collage family offers proven performance at surprisingly affordable prices. There is a Collage solution to almost every broadcast or post-production problem.

To see Collage for yourself contact Majortech at 1-800-461-7814



Circle (39) on Free Info Card



www.americanradiohistorv.com



By Ed Heresniak

Timebase Consoles master control design rendering.

WNET gets to start anew with relocation.

hen WNET completes the move to its new facilities on West 33rd Street in Manhattan, NY, this December, it will finally begin to enjoy the fruits of an exercise that many stations dream about but few experience. WNET is building new production and broadcast facilities from scratch, without being burdened by a transitional phase or the need to support legacy technologies. By early 1999, WNET will occupy more than 50,000 sq. feet of new all-digital, fully integrated, high-definition-ready facilities.



Simply

"The installation of a new all-digital production switcher into an all-analog broadcast facility created a big challenge. The Miranda imaging Series of conversion products have exceeded our expectations with the flexibility and stability that we needed in our transition to digital."

-Bob Sink, Engineering Maintenance Supervisor UPN44 WTOG, St. Petersburg, Florida

Modular Digital Video And Audio Interfaces

Space age tools at an earthly price/performance ratio. The *imaging* Series offers a wide range of modular, thoroughly engineered interfaces for a systems solut on that grows with your digital facility. Your choice for high quality, ease of use and reliability.

 4:2:2/NTSC/PÅL encoders and decoders

 4:2:2/CAV D to As and A to Ds

 Audio D to As and A to Ds

 4:2:2 & 4fsc Converters

 Logo Generators

Ancillary Data Processors

- 4:2:2 Ethernet MUX/DEMUXs
- Digital Video & Audio DAs
- Frame Synchronizers Ask about our ICP-S remote control software!

and New! Symphonie Housing

LEVEN

Housing Frame

4RU frame fits up to 16 imaging Series video and audio modules Full power redundancy with second power supply Built-in serial port for remote control Hot-swappable boards and power supplies

Circle (40) on Free Info Card

Miranda

Miranda Technologies inc. Tel. 514.333.1772 Fax.514.333.9828 1-800-224-7882 www.miranda.com

Starting anew


The opportunity came about when the station opted to take a 21-year lease on a new corporate headquarters, thereby accelerating its embrace of digital and HDTV technologies. The decision to move was made in August 1997, and the staff hopes to be finished by the end of the year. The original schedule called for cut-over in early fall, but delays with construction, budgets and design changes have moved the staged cut-over to late this year.

Ken Devine, managing director for facilities, engineering and broadcast operations, would have preferred to wait longer before building new facilities to take advantage of lower price points and more product maturity in the new digital and HDTV equipment. However, the advantages of making a fresh start and leaving legacies behind were too compelling.

In its soon-to-be-vacated building on 58th Street in Manhattan, WNET has a mix of old and new equipment, some so old that the station had shut down a few of its editing rooms due to equipment obsolescence. A plan to refit the master control room in 1997 was deferred once the move to the new facility was proposed. And, unlike many moves, in which you have to figure out how to keep the operation running while you move, Devine will simply walk out of his old studio facilities and into new ones with allnew, thoroughly tested equipment that has been designed to fit his needs.

The plan

Given the rapid changes in digital technology and a high probability for false starts and quick obsolescence, design goals were critical to the facility's success. The engineering staff wanted the new facility to be able to support current and yet-to-be developed digital technology. Indeed, the



Technical equipment center under construction. First broadcast in new facility by December 1998.

selected design point creates a highbandwidth, device-independent, networked environment capable of supporting present and future production and equipment needs.

The new floor plan includes a centralized technical operations area and a multifunction room that serves as the main studio. There is a boardroom and a nearby meeting room. A flash studio is coupled with 28 edit rooms. There is a high-definition edit room and two rooms for audio mix and production. Rounding out the facility are the master control room and the control room for the multifunction room. editors to share resources. The \$20million project will allow WNET to bring post production in house and will set the stage for an all-digital facility.

Strategic partners and special requirements

There were several special requirements for the new facility, including *soft* factors like having to rely on the freelance production community for staffing studios and edit rooms. These requirements not only helped determine the overall technical design and desired equipment, but also influenced the selection of potential suppliers.

The design allows much of the support equipment to be located in the central equipment room rather than spread throughout the facility.

The facility's design integrates broadcast, production, editing and control with centralized and shared resources. The design allows much of the support equipment to be located in the central equipment room rather than spread throughout the facility. Compressed serial digital video is routed around the facility, allowing the Avid

Because the facility will be new, with no legacy equipment or other inherited systems, virtually every room had to be equipped from scratch. That included broadcast, production, support and office areas. Devine and VDO president Gary Olson agreed it was best that the final design be advanced, but technically conservative.

of the path to digital transition,

we'll take you there.

While digital technology is the mandated future of the television industry, the path to digital transition is a confusing journey for many broadcasters.

Professional Communications Systems brings the expertise and experience necessary for planning and managing the many tasks involved in the digital transition process. We design this process for your station, in your market, addressing your specific needs.

We have the resources; financial, technical and human. We have the experience, including transitions involving relocation. We have the relationships; architects, contractors, manufacturers. And we have the training systems to get your people up to speed in a hurry.

The deadline is rapidly approaching. If you're unsure of the path to digital transition, let us take you there.

Technology Evolves. We Take You There.



PROFESSIONAL COMMUNICATIONS SYSTEMS

5426 Beaumont Center Blvd. Tampa, FL 33634 • (800) 447-4714 www.pcomsys.com Circle (31) on Free Info Card

Starting anew

Principal equipment suppliers selected were Sony for desktop and broadcast systems, and Tektronix for routing, distribution and master control. Vendors were approached as strategic partners with the intention of acquiring as much from a single vendor as possible to reduce risk, strengthen the partnership, gain strategic alliance, and showcase prominence in the vendor's plans.

Sony, for example, is providing the high-definition edit laboratory and has committed to keeping the system current and the staff trained in the latest HD camera technology. In exchange, the company will have access to the facility for training and customer demonstrations.

A system integrator was chosen by competitive bid, and the final selection was made at the NAB convention. VDO Ltd. developed a detailed design and technical bid specification and helped the station select a system integrator from the New York area who had big-project experience. After a round of interviews, A.F. Associates of was awarded the contract.

A networked, fully integrated approach

VDO designed a networked system linked with fiber, Ethernet and coaxial SDI communications paths using a Tektronix coax SDI switch, a Cisco 100Mb Ethernet router and a Tektronix fiber switch. The entire environment, from master control to the nonlinear edit rooms, finishing and new media areas, are connected by SDI and high-speed (100Mb/s) Ethernet backbones. Equipment in the nonlinear edit rooms relies on Fibre-Channel interconnection. An SDI interconnect is used for the broadcast video servers. Ethernet is used for automation control, telemetry and control protocols.

Sony DigiBeta machines are used in the edit rooms and studios. Because the format supports analog and digital tape formats, the station can maintain its existing analog library without conversion.

Design targets and equipment detail

The master control origination facility is a hybrid of tape and servers with an Odetics TCS-45 robotic tape system and Tektronix Profile video servers with RAID and a SCSI interfaces to Fibre Channel and SDI. Long-form programs are played from DigiBeta tape. Short-form and interstitial material originate from servers.

Master control is constructed with six-channel playout capability and supported by 10 monitoring racks. Two channels will be installed initially, and the room has expansion space for 16 more racks. The facility is designed to permit migration to a complete server environment as benefits increase and prices decrease. The entire master control system, close to a million dollars of hardware, will be automated by a Louth. The master control room uses a Tektronix HD switcher and two Sony HD monitors. A complete HD router can easily be added later.

The edit rooms include two linear

Design concept for multichannel origination control and monitoring station with HD monitoring position.





Betacam SP[®]/Oxide Playback Compatible Optional SDTI/MPEG-2 Output with 2X Transfer Speed

The most familiar VTR you've never seen before.

If the new DNW-A75 digital VTR reminds you of Sony's legendary BVW-75, it's no coincidence. After all,

the DNW-A75 utilizes the familiar operating characteristics of the BVW-75 so you're basically up to

BETACAM [5X] speed on DTV production the minute you plug it in. Obviously, the Betacam SX®

DNW-A75 is fully-loaded for the future, yet it leaves nothing behind. This workhorse takes the best of everything, like the BVW-75's familiar operation, all the Betacam SP playback features of the BVW-65,

then adds a host of DTV features that are unrivaled in the industry. Consider all the



features. A list price of \$27,000. Then add the momentum of the entire Betacam SX line and certainly, you'll set the stage for DTV production well into the future. For more information call 1-800-635-SONY, ext. A75 or visit us at www.sony.com/sx. **Choose your VTR carefully.**

MPEG-2 4:2:2 P@ML Compression Over 3 Hours Max Playback Time Analog Component/Composite I/O Analog/AES-EBU Audio I/O SDI Digital I/O - Optional SDTI Output Complete Remote Control Operation



www.americanradiohistorv.com



Rooftop RF support for 7.6m steerable and 7.3m fixed receive-only satellite antennas, assorted VSAT and DSS antennas, plus a 60-foot microwave tower.

rooms and 26 non-linear or digital workstations. Each room has a Sony VHS, and all are similarly fitted with consoles and connections to the facility's Ethernet, SDI and fiber networks.

There are six on-line, non-linear edit rooms. Three are equipped with Tektronix Lightworks VIP systems, and the other three feature Avid media composers in an on-line configuration. Two non-linear rooms are assigned to a 24channel, Avid Pro Tools non-linear audio production system. Another room is equipped with a Quantel HAL graphics composition system and workstations with both 2-D and 3-D capabilities. The remaining 18 non-linear edit rooms are equipped with Avid Media Composers in an off-line configuration. These are assigned as needed to promotions, continuity and production for Metro Arts, a cable channel that uses WNET's technical facilities.

The 2,300 sq.-foot main studio and multipurpose room combines studio, boardroom, screening and event-room functions with HD and surroundsound capabilities and has its own dedicated control room. The facility will use existing lkegami cameras, but will upgrade them to digital control with Radamec robotics. The room is equipped with a separate, inroom, self-contained audiovisual package for meetings. For screening purposes, a Sony multiscan lightvalve projector with full-surround 5.1 audio is available.

The multifunction control room includes a fully loaded Sony DVS 7000 3.5 M/E serial digital production switcher. The switcher feeds floor mon-

The edit rooms include two linear rooms and 26 non-linear or digital workstations.

itors, a Sony two-channel DME 7000 mix effects, a two-channel still-store, a two-channel character generator, and other support and monitoring equipment. The dedicated control room houses the main monitor wall, production consoles and control panels. It is also equipped to operate as an additional linear edit room. The control room has racks for 46 Sony monitors, each with Tally under-monitor displays for source identification.

The facility's router provides access to three channels of a Pinnacle Lightning still-store. The three two-channel stillstores and two threechannel stores are all networked together. A Chryon INFiNit! character generator and a twochannel Sony BE 9100 editing system (which can also be used with the Sony DMX 3000 audio mixer) complete the control room's resources. The audio production room is designed to support the main and flash studio and is equipped with an Aysis Air console complete with 96 digital inputs.

The flash studio is an acoustically isolated, floating room that func-

tions as a small insert studio and as an audio recording studio. It is equipped with three Sony cameras on standard pedestals with Radamec robotic pan, tilt and zoom. Assigned to the flash studio control room are two Sony DVS 7000 mix effects systems, a single-channel DVE 7000, 46 Sony monitors with Tally display undermonitor panels. A Sony BE 9100, Sony DMX 3000, a Chryon character generator, and two channels of still-store complete the control room. Access to an Aysis Air console is provided when the flash studio is being used for audio recording.

Too much too soon?

Devine says the hardest part of the project so far has been trying to sort out unresolved technology issues. For instance, communication between different manufacturers' products isn't always straightforward. Control protocols between switchers and routers aren't as easy as they might seem. Also, getting the automation and traffic systems to work smoothly together has been challenging. The engineering staff found that DTV and non-linear editing technology is still maturing, so some challenges can be



YOUR BRIGHTER

Why does my signal need to be spotless in the new digital era?

Digital TV could impress your viewers with enhanced picture quality. But going digital calls for new standards of signal conditioning. Any noise or decoding artifacts such as cross-luminance and cross-chrominance that remain in your video signal will be encoded and transmitted along with the picture. As well as using up expensive bandwidth, these will be magnified if the picture is upconverted to HD. The solution is precision decoding and signal conditioning.

What am I missing with my current decoders?

Your racks may be full of decoders, but for the high-end decoding that is essential in the transition to digital you need a quantum leap forward in quality. The best approach is to use intelligent decoders that analyze the picture

on a pixel-by-pixel basis and change the decoding parameters as appropriate. You also need to be sure that your decoder is using the best possible algorithms to guide its processing decisions.

Will my archives be able to match these new digital quality standards?

In the digital era, much of the program content will be archive material. Because this will often be mixed with digitally originated sources, it's vital that you use high quality signal processing when you retrieve it. Without precision decoding and really comprehensive signal conditioning, differences in quality will be clearly visible to the eye of the viewer. GUIDE TO DIGITAL



What sort of filter do I need to remove different types of noise?

There is no single filter that can handle all types of noise.

Transmission systems such as satellites can cause random broadband noise and impulsive noise like "sparkles", depending on atmospheric conditions. Analog recording onto videotape can produce noise and dropout. And

then there are the scratches, dirt or grain found on film transfers. Good signal conditioning will offer combinations of recursive, spatial, median and linear filters, designed and sequenced to deal appropriately with these problems in any particular environment.

Can cleaner signals help me to save money?

PROD.

Yes. Dirty, noisy signals mean inefficient compressors. That's because compression encoders cannot distinguish between noise and the real image. Worse than that, noise, being random, occupies even more of the compression bandwidth than predictable picture differences. If you clean up your signals thoroughly, you can either broadcast more channels at the same bitrate or provide your viewers with much better quality pictures.



Circle (41) on Free Info Card

THE CLEAREST CHOICE IN SIGNAL PROCESSING FROM SNELL & WILCOX

Precise decoding, noise reduction and signal conditioning will maintain excellent picture quality in your transition to digital television.

MDD2000/MDD550 Digital Decoders Unique proprietary technology ensures the highest standard of decoding currently available, no matter what the nature of the source.

MDD500 Digital Decoder Adaptive field comb decoder provides crisp, sharp pictures with minimum delay mode operation.

> 'My signals have never been so clean'

MDD1000 Digital Decoder A patented Digital Gate combined with line comb filters for accurate decoding of even imperfect, unstable sources.

Prefix CPP100/CPP200 Pre-processors The single-box solution to pre-processing, significantly reduces bit rates while enhancing picture quality. CPP200 adds digital audio embedding.

NRS500 Noise Reducer Seven advanced digital filters tailored precisely to different noise characteristics make this the definitive image enhancer.

NR\$50/30 Noise Reducer Multi-purpose noise reducers combining 3D median, recursive and spatial low-pass filters.



Kudos IQ Modular Range All the functionality and control needed for going digital, noise reduction and four advanced 10-bit decoders.

For more information and product details call us on: 408 260 2800., E-Mail: info@snellusa.com www: snellwitcox.com

Starting Anew

expected as the technology evolves.

On the other hand, Olson says that the SDI standard has matured to an acceptable level. Beyond that, even to non-linear editing and especially with HDTV, he says, things become less clear.

While it is unusual to build new facilities from scratch, going digital and going HDTV is something every station will face, sooner rather than later. Based on experience and a plan already well underway and on schedule, Devine suggests you start early. Allow 12 to 16 months of design and

> The engineering staff found that DTV and nonlinear editing technology is still maturing, so some challenges can be expected as the technology evolves.

build time. In his case, which was complicated by moving to a new building, Devine wishes he had started even earlier. He also suggests that you get good help. A good systems integrator is invaluable.

And, although such a move and a chance to get in to DTV and HDTV early is exciting, Devine often wishes he had been able to stick to his original three-year transition plan. The early schedule means WNET is further along the cutting edge than he would like to be.

On the plus side, the chance to dispense with legacy systems all at once and to build anew can be worth the occasional mis-steps that occur when you know where you want to go, but aren't quite sure how to get there.


Edward Heresniak is an independent consultant in Boston.

Equipment list:

Sony for desktop and broadcast systems Tektronix for routing, distribution and master control Tektronix coax SDI switch Tektronix fiber switch Cisco 100Mb Ethernet router Sony HD cameras and studio production equipment Sony DigiBeta VTRs Odetics TCS-45 robotic tape system Tektronix Profile video servers with RAID and a SCSI interfaces Automation by a Louth Tektronix HD switcher for master control Sony HD monitors Tektronix Lightworks VIP editing systems Avid media composers Avid Pro Tools non-linear audio production system Quantel HAL graphics composition system Radamec camera robotics Ikegami cameras Tally Display under-monitor displays Sony DVS 7000 3.5 M/E serial digital production switcher Sony DME 7000 mix effects systems Pinnacle Lightning still-store Chryon INFiNit! character generator Sony BE 9100 editing system Sony DMX 3000 audio mixers Solid State Logic Aysis Ayre 48-channel digital console Sony monitors Yamaha consoles Mackie consoles

Design team:

Client: 13 WNET Technology design consultant: VDO Ltd. Systems integrator: A.F. Associates



NVISION Provides a Solid Path to DTV

NVISION has developed a new line of modular processing products specifically designed to meet the current and future needs of all DTV facilities

The new 4000 Series is designed around a new generation of equipment frames that have been built to handle any digital signal format, from AES audio at 3.072Mbits to HD-SD1 video at 1.5Gbits. In order to accommodate these data rates, this new frame architecture includes a highly specialized 'mid-plane' motherboard that incorporates an impedance matched connector system. To ensure that world emissions and safety standards are met, the frames are also fitted with special compressible conductive gasket material around the doors and I/O plates. The 4000 frames are currently available in two sizes: the 1RU frame (4001) accommodates four processing modules and the 2RU frame (4002) accommodates eight. The 4002 allows the installation of a redundant power supply,

Available modules for this system include the renowned NVISION AES products—A to D and D to A converters, distribution amplifiers, and reference generators—but with improvements over the NV1000 Series equipment. For example, the new A to D and D to A converters are switchable between 20 and 24-bit operation at all AES sample rates, including 96kHz. Each module contains two independent converters. This means that it is now possible to put up to sixteen high quality converters in just two rack units.

"The 4000 Series firmly establishes NVISION as a company that understands the technology issues facing DTV design engineers."

In addition, NVISION has added digital video products such as SDI DAs, embedders and disembedders, HD-SDI DAs, and SDI and HD-SDI fiber optic converters. As you would expect from NVISION, these products have been designed to provide excellent performance as well as to fix problems that had been previously overlooked, while maintaining an affordable price point.

In the case of audio embedders and disembedders, NVISION has taken a unique approach to solving some previously ignored issues.

Avoiding Pops and Clicks

When a switch is made between two video sources that contain embedded audio data, it is difficult to resolve a clean audio transition at the receiver. This is due to two primary factors: 1) The audio data is not commonly phase aligned with the video data and other audio channels. 2) In NTSC systems, any efforts to synchronize audio and video data can be lost if the video paths have differing processing delays.

In order to ensure satisfactory audio reception, it is necessary to take care of data alignment at the

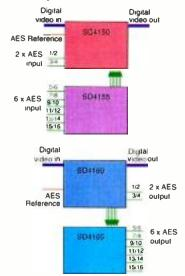
point of insertion and subsequently provide a method of error concealment at the point of extraction.

NVISION has developed new embedder and disembedder devices that incorporate proprietary audio re-framing ASICs. These ASICs ensure that all audio data carried within each video stream is correctly timed. The output ASICs provide constant AES framing patterns, regardless of input signal. This ensures that AES receivers maintain constant lock, and ir eliminates aberrations due to receiver PLL recovery. Also, error detection circuits within the disembedder ensure effective error concealment, regardless of the embedding method or device used during the insertion process.

A Multi-Channel Solution

When more than four channels are required, the normal technique is to cascade embedders together. This process relies on the ability of the embedder to determine ancillary data content and decide where to allocate its audio channel group data. Receiving disembedders are also cascaded and must have a preset determination of which audio group to extract. The more channels inserted, the more difficult it becomes to determine location.

The new NVISION embedder module provides for one group of four audio channels to be inserted into the SDI data stream. (This is similar to other available products.) To insert more than four channels, another module provides for an additional twelve audio channels (three groups) to be directly fed to the embedder for allocation and insertion. This method provides two benefits. 1) The exact channel group location can be determined by the single embedder module. 2) 'Piggy backing' embedders is unnecessary; therefore, costs are drastically reduced.



NVISION Multichannel Embedding and Disembedding



NVISION's 4000 Series 2 Rack Unit Frame

NVISION's new disembedder module can detect the presence of channel groups and allow the operator to select which group is extracted. If the embedded data contains multiple groups, the addition of an expansion module allows a single disembedder to extract all channels in the order received. A further feature of the disembedder is the built-in monitoring quality D to A converter and mini headphone jack, for convenient channel pair locating and subsequent output group assignment.

Fiber Optics

Fiber Optics is another area where NVISION demonstrates their understanding of signal handling and management. Their new products incorporate unique designs to ensure that pathological signal content is received without bit errors. In SDI signals, pathological content (long strings of all 0s or 1s) can cause a DC shift that results in bit errors at the receiver.

Fiber products for digital video convert the electrical signal into light pulses for transmission across the fiber. But, due to the pathologicals, transmitting the SDI signal is a difficult task. If the pathologicals are not compensated for properly, the results will show up as sparkles in the picture. This problem needed to be resolved, particularly for HD-SDI signals where 1.5Gbit distribution will rely on fiber far more than SDI has in the past.

New E/O, O/E and transceivers from NVISION for SDI and HD-SDI incorporate proprietary technology to ensure that pathological signal content will always be received correctly, without bit errors.

Solid Ground

NVISION has developed an excellent reputation for providing high quality conversion and connectivity products at very reasonable prices. The 4000 Series firmly establishes NVISION as a company that understands the technology issues facing DTV design engineers.

NVISION can be contacted at 1 800 719 1900 or by fax at (530) 265 1021. You can visit their website at www.NVISION1.com

4000 SERIES

When you step into the future...

Wake sure ou're on solid ground.

NVISION PRESENTS

PROCESSING

BOUIPWENI

DISTRIBUTION AMPLIFIERS, A TO D CONVERTERS, D TO A CONVERTERS, DIGITAL DELAY MODULES REFERENCE DIGITAL AUDIO MASTER CLOCK GENERATOR STANDARD DEFINITION SDI DISTRIBUTION AMPLIFIERS AUDIO EMBEDDERS/DISEMBEDDERS FOR UP TO 16 AUDIO CHANNELS,

SDI FIBER OPTIC CONVERTERS HIGH DEFINITION HD-SDI DISTRIBUTION AMPLIFIERS, HD-SDI FIBER OPTIC CONVERTERS SOUTEMES ASYNCHRONOUS/SYNCHRONOUS AES, RS422/RS232, TIME CODE, HD-SDI & SDI DIGITAL VIDEO.

ENGINEERING MANAGERS WARNING eers Understanding This Technology Are Likely To Start Placing Purchase Orders

ISION

MATRIX SIZES RANGING FROM 8X8 TO 2048 X 2048. FOR DETAILED SPECIFICATIONS OF THESE NEXT

NV ISION

GENERATION PRODUCTS OR TO LOCATE YOUR NEAREST DISTRIBUTOR:

PHONE 800.719.1900 OR + 1.530.265.1000, FAX + 1.530.1021 OR VISIT OUR WEBSITE HTTP://WWW.NVISION1.COM Circle (45) on Free Into Card



By Marc Boeddeker

TECHNOLOGY

ects

Many of today's sophisticated effects can be done on a wide range of platforms, but the age-old question of performance vs. cost remains.

It's only natural (perhaps Darwinian) that, as film special effects have evolved, they have had an impact on the realms of commercial, corporate and broadcast graphics. The term graphics is used here to describe everything from the most mundane title page to the host of singing, dancing and otherwise animated corporate and product IDs found today.

The high-gloss images so prevalent in prime-time broadcast drive graphics and image-creation specialists to higher and higher ground as they compete for the audience's attention. It has been, and continues to be, very expensive to hang out on the bleeding edge of film-quality special effects. But film is not going away any time soon; it will continue to be the acquisition medium of choice for all kinds of high-resolution projects. As advances in computer technology and film/computer-based special effects have produced enhanced technical capabilities, they have also created an expectation, in the minds of viewers, of seeing the unusual.

For years, no one expected "Star-Wars" production values on any but the most expensive projects. Today, producers can be expected to ask for every special effect they've ever seen, and they want these effects for next to nothing. The bar has been raised for facilities of all

Production engineer Jeff Erzin in one of two StrataSphere finishing suites at UPN44 in San Francisco.

GRAPHICS & EFFECTS TECHNOLOGY

quality graphic creation. Many of the graphic plates and menus used as DVD elements are created on Macs or PCs and delivered on Zip discs. In

many cases, graphics are

composed on both NT

and Mac-based systems,

and package art may be

generated from the same

files. Freelance artists

preparing elements can

survive with little or no

investment in output

hardware if those ele-

ments are going to post

houses or other facilities

with output equipment,

such as DDRs or Digital



Visual effects artist James Bygrave in the Henry suite at the Finish Line in Santa Monica, CA.

kinds in terms of the graphics they provide. Even the slates at the head of a project master reflect on the production values that a facility provides. The task is to provide the most costeffective solution for the client and the facility.

Platform possibilities

Single-computer workstations are capable of a wide range of graphic composition. With today's faster, more-affordable computers, creating smaller, personal production environments is relatively easy. These systems can, in some respects, rival a traditional post or graphics house, especially if the local houses haven't purchased anything new lately. In a real sense, purchasing state-of-the-art technology a few years ago could easily prevent a facility from keeping pace today, because it is still paying for something that may already be obsolete. Whatever your final equipment decisions might be, purchases should pay for themselves as quickly as possible.

One artist on a fast Mac can costeffectively crank out all manner of broadcast-quality graphic elements, short animations and Photoshop images. Plenty of die-hard art departments will continue to work on Macs. Inevitably, you'll have to work with Mac elements at one time or another, so make sure you have the necessary software and hardware to do so.

In terms of price, some form of Photoshop/Illustrator-type workstation on either a Mac or PC is probably the least expensive entry into broadcastBetacams. However, file types should be verified before delivery to ensure compatibility.

On another level, if you will be dealing with independent artists, some flexibility in accepting Mac, PC or Unix files as graphic elements is desirable. MacOpener for PCs deals with converting from Mac to PC pretty well. At the least, a computer with a genlocked NTSC output provides the capability to transfer files to a traditional video post environment. As an alternative, a new family of dedicated CGs, with the ability to integrate computer graphic files, has emerged as a hybrid production tool.

Dedicated character generators have been one-trick ponies for years, and as such they continue to provide the standard titling functions (i.e., super names, roll credits and change the score). Until recently, the main quality concern has been the character resolution at the output. Beyond that is the growing necessity to integrate graphics files of all types, including logos and animations from a variety of sources into an expanded production environment. Several NT-based character generators can handle all the usual chores with some PC-inspired improvements thrown in. Word processor functionality combined with the ability to play back frame animation sequences, insert video into characters and backgrounds as well as animate character sequences are just a few of the features found on these products. Photoshop or other plugins can easily reside on the same platform, and toggling between multiple applications allows users to create and enhance elements as never before. Final images can be easily exported to other applications.

Moving up to the higher-end workstations, the SGI line starts with the O2 and continues with the Octane on up to the large systems, which include the Onyx and Origin series. These are powerful systems that can be used for a variety of tasks, including 3D modeling, special effects and real-time non-linear editing. Although many of the NT workstations may top out at one or two processors with 128 or 256MBs of RAM, the SGIs start there and go up to eight or more CPUs (250MHz R10000 RISC processors) along with 1GB or so of RAM. In these systems, the hardware is only the beginning - software and storage must be considered. Both are expensive and, as the performance increases, so does the price.

Beyond high-end workstations are dedicated graphics systems. Among



Pictured right: Composite of a Doberman and shattering glass used for a Chevy S-10 spot.

these, Quantel is the best-known and, typically, the most expensive system. As costly as they appear, these systems have several benefits that can more than make up for their higher price tags. Typically, dedicated systems are extremely fast and powerful, with all, or nearly all, effects processing happening in real time. In addition, because the majority of these systems can be upgraded to current models (sometimes at significant cost), these dedicated machines typically have much longer useable lifetimes and a higher resale value than their generalpurpose counterparts.

Networked systems

Exporting to, or sharing with, applications on other platforms makes some type of network desirable. 10baseT is (almost) free these days, but much faster solutions are becoming more affordable almost daily. Sooner or later, you'll want to move some data around, even if only between a handful of computers. You will be much happier if you get the fastest network you can afford. Network requirements vary for each application, but to keep it from getting tedious, video transfer requires some fairly high data rates, especially in the uncompressed domain (see Table 1).

Networks used to move video need to be designed carefully to ensure there are no bottlenecks. Network topology must also be considered to ensure the available bandwidth is properly distributed to maximize throughput. Storage systems must be carefully sized and matched to the network. Many of the design considerations depend on your particular business model and facility layout. For instance, if much of your work is based on one-on-one editing in front of the client — on deadline then you probably want a single highpower system with minimal connectivity to other suites. In contrast, if much of the work consists of collaborative projects distributed among a team of artists, then several networked workstations may be a better option.

Multiple applications running on multiple processors and networked to multiple operators can add up to efficient equipment usage, which can help pay for these systems as quickly as possible. Even a small network could allow one individual to move from one workstation to the next while each computer in turn completes a task. Within networked production facilities, elements can be quickly transferred from one workstation or production stage to the next. This transfer allows for maximum use of system resources, such as video servers or rendering capacity. Making computers work all night long is easy, but it helps to have a human around to keep an eye on them. A facility full of locally self-sufficient



workstations can become a rendering powerhouse at night or over a weekend if the correct network is in place.

Other considerations

As with many projects, production can often extend to the final hour before the delivery deadline, Downtime can be a serious issue for any facility, and it is especially painful when airdates and uplinks are involved. To ensure that facilities can continue working in the event of a total power failure, consider protecting the entire facility with enough UPS capacity to keep everything powered for at least two hours. Most regions of the country experience some seasonal disruption of local electricity (i.e., snowstorms, hurricanes, tornadoes, brownouts), and having a UPS on critical systems is a good idea.

In terms of recovering from a hardware failure, time can be a critical factor. Service contracts, which may seem expensive at first glance, are worth it the first time you need a quick turnaround on a replacement board or

power supply. Technical support comes at different speeds. Waiting for FedEx to arrive with what you hope is the answer can be very unnerving. Even the most capable engineering staff can't compete with a factory pro who has probably seen the problem before and might even have the necessary parts on hand.

Bear in mind that integration problems may occur when using even the most proven technology. This is especially true with computer hardware and software, as numerous vendors are supplying NT versions of products that may have been developed on another platform or operating system. When purchasing this category of product, it is advisable to deal with a VAR or systems integrator that can be held responsible for getting the package to work, preferably long before the final payment has to be made. Today's graphics technology is more flexible and powerful than ever before but, as with most tools, is nearly useless without creative talent that can turn ideas into reality.

Marc Boeddeker is in the digital video. division of Producers Post, Burbank, CA.

Network Technology	Max. Rate (Theoretical)	Effective Rate (TCP/IP)	Time to Xfer 1 Frame (Video: Film-8bit Film-12bit)	Time Xfer 1 sec. Clip	Number of Packets per Frame	Numberof Packets per Second ++
10Mb Switched Ethernet	1.25Mb/s	600kb/s- 1Mb/s	V: 1-1.6 sec F-8: 9 sec F-12: 13.5 sec	30 sec 3.6 min 5.5 min	720 6480 9720	720 720 720
100 Mb Switched Ethernet	12.5Mb/s	6-10Mb/s	V: 0.1-0.16 sec F-8: 0.9 sec F-12: 1.35 sec	3 sec 21.6 sec 32.4 sec	720 6480 9720	7200 7200 7200
FDDI Ring	12.5Mb/s	Variable up to 10Mb/s	V: >0.16 sec F-8: >0.9 sec F-12: >1.35 sec	>4.8 sec >21.6 sec >32.4 sec	256 2304 3456	2560 2560 2560
ATM OC3	17.5Mb/s	8-12Mb/s	V: 0.08-0.12 sec F-8: 0.75 sec F-12: 1.12 sec	>2.4 sec >18 sec >26.9 sec	22 198 297	265 265 265
Fibre Channel Arbitrated Loop	100Mb/s	Variable up to 26Mb/s	V: >38 msec F-8: >0.35 sec F-12: >0.5 sec	>1.14 sec >8.4 sec >12 sec	22 198 297	579 566 594
Fibre Channel Switched	100Mb/s	26Mb/s	V: 38 msec F-8: 035 sec F-12: 0.5 sec	1.14 sec 8.4 sec 12 sec	22 198 297	579 586 594
HIPPI-800	100Mb/s (each direction)	70Mb/s HIPPI-FP	V: 14 msec F-8: 0.13 sec F-12: 0.19 sec	0.42 sec 3.12 sec 4.56 sec	1 1 1	72 8 6
Sigabit** Ethernet (Switched)	126Mb/s (est.)	88Mb/s (est.)	V: 12 msec F-8: 0.1 sec F-12: 0.15 sec	0.34 sec 2.35 sec 3.68 sec	720 6480 9720	64800 64800 64800
HIPPI-6400	800Mb/s (each direction)	600Mb/s (est.) HIPPI-ST	V: 2 msec F-8: 15 msec F-12: 21 msec	60 msec 0 36 sec 0.37 sec	1 1 1	500 67 65

Table 1. A comparative performance of different local area network technology solutions in the context of most applications, where the basic unit is a single image frame. Therefore, the following data sizes and real-time rates are of importance: 1MB (NTSC): 30MB/s @ 30/ps

1.2MB (PAL): 30MB/s @ 25fps

"13.5MB (film 2Kx1.5Kx12 bit): 324MB/s @ 24tos. Packets per second indicate how many times per second the CPU has to do protocol processing.


'9MB (film 2Kx1.5Kx8 bit): 216MB/s @ 24tps: and 🔷 : These are new network technologies and performance numbers are guesses not based on testing

At HMA in Burbank, 3-D artist Jim Hanna generates elements in Power Animator and Alias Wavefront's Maya, running on a dual processor Octane.

He recently completed title sequence animations for "The World's Wildest Police Chases." which were then composited in Discreet Logic's Flame. For many projects, final rendering can be completed on the Octane or by tapping into system-wide rendering on other platforms, including NT-based systems running on dual 450MHz processors. With this system, several projects can be in production simultaneously, with system resources shared as needed. Discreet Logic's Smoke, an uncompressed 601, on-line, non-linear editor, is a natural companion to such digital creation stations. The human interface is fairly intuitive for editors versed in traditional online, and the ease of use and multiple layers of uncompressed video present many new possibilities, including the ability to easily import pristine 3-D animations and Flame composited or augmented elements into the uncompressed Smoke environment.

High-end work is invariably shot on film, then telecined with a digital Rank unit to uncompressed D-1 for editing, usually on the Quantel Henry. Among other things, Henry features uncompressed 601 digital I/O and a fully featured Paintbox. In this uncompressed domain, film retains the majority of its resolution when translated to video. The absolutely pristine images made possible by today's film technology demand the best that video has to offer, and the producers and directors creating those images don't expect any compromise in the post production process (or many excuses) in the completion of their project.

On LA's west side, the production community is driven by a host of national ad agencies. It's the same community found in many markets. As national ad agencies and their local components coordinate efforts on



campaigns with local tie-ins, the budget can be split up on a truly national basis. Eye-popping special effects, unusual, attentiongrabbing graphics and highvisibility product ID are the essentials in this market, where product identity is paramount. It's a big-budget crowd with a lot on the line, and everything money can buy is at the disposal of the creatives who must craft the national campaign, political spot, or broadcast graphic that seeks to capture the viewer's attention.

It's expensive to play in this league. The stakes and the pressures are high, and a high-end facility must provide more than equipment and state-of-the-art technology to its clients. It must provide an environment that fosters artistic creativity as well as technical excellence. Clients such as the ad agencies for General Motors, Honda and the record industry are tough customers on both counts.

The Finish Line in Santa Monica, CA, is such an environment. The building that houses the facility was once an art gallery. That ambiance still exists in a physical space filled with original paintings and a functional warmth that comes from the quiet confidence that this place can handle anything. Three Henry bays, each upgraded to the V-Infinity package, are supported by one Flame suite. An all D-1 machine room supports the four rooms.

The Henry and Flame artists who inhabit the rooms are an international group, bringing a wealth of experience and perspective to their labors. Lead visual effects artist Stan Kellem handles major agency accounts on a daily basis, and he is also responsible for the compositing and final conform of many top echelon music videos. With him at the helm. The Finish Line recently completed a Henry/ Flame finishing package for Gloria Estefan's music video "Heaven's How I Feel." Flame artist Nancy Hyland also created visuals that were composited into the video along with elements provided by other vendors. The video features Estefan in a variety of surreal environments, including a complicated shot of her stepping through a liquid porthole as its changes colors.

"This was an excellent example of 3D CGI, Henry and Flame working together to produce a seamless product," said Kellam.

Hyland worked with artist James Bygrave on a series of Chevy S-10 spots that required, among other things, giving a bear more ferocious teeth in the spot "The Great Outdoors." Another commercial in the series, "The Chase," involved two Dobermans who were supposed to jump through a "sugar-glass" window. Despite 10 days of training, at the last moment, both dogs refused to jump. A shot of one of the dogs jumping through an empty window had to be composited

with a shot of the glass being shattered by a heavy bag being thrown through it. Matching the speed and shape of flying glass shards to simulate a dog going though the window took some experimentation. The entire process was complicated by the fact that the scene had originally been shot with strobe lighting, making it even more difficult to match.

"Closet," created by the Rubin Postaer agency for Honda, was also conformed and composited by James Bygrave at the Finish Line with additional Flame work completed by Nancy Hyland. In this spot a woman stands in her over-stuffed closet as it tips over to empty everything out. It was shot in two sequences, with the room actually tilting on its side. After finding a good sync point between the two shots, Bygrave set about matching the lighting while Hyland morphed the two shots of action together in the Flame. In addition, the woman's safety harness was removed in the Flame.

These are just a few examples of the high-end graphics and effects that are standard in today's high tech production environment. Remember, though, with any of this technology a good idea is the first requirement for producing effective eye candy. Glitz for its own sake is pretty transparent and quite often becomes too irritating to be effective.



Get ready to triple your audio capacity.

Photo: The ABC TV-7 control room built by A.F. Associates, Northvale, NJ, is one of several facilities built to handle multichannel audio. (Photo by Andy Washnik Studio)

www.americanradiohistorv.com

For the most part, broadcast distribution systems and infrastructures have been driven by the final emission format. Most TV audio facilities were monophonic until the mid-'80s when BTSC stereo was adopted.

At that time, audio facilities were quickly cobbled together to route a second channel along with the first, mixing them together when necessary and finally routing them to the transmitter site. This conversion closely mimicked the conversion of FM from

by Kenneth Hunold



ono to stereo in the early '60s. Beause the TV and radio stereo systems were similar, some of the solutions sed for FM stereo were adapted for V stereo. However, in some cases, the complexities of routing even two diannels of audio were simply too difficult, and stop-gap plans were implemented. One of the most common plans was dedicating one or two ources for stereo playback and patching them directly to the transmitter as needed. Here we are again, ready to begin broadcasts with a system capable of transmitting not just two, but six channels of audio or more, *per program*, to the public over the air. And again, at the eleventh hour, we are trying to cobble together a system to route and distribute all those audio channels.

Most TV facilities can handle stereo signals with few problems. Some can even handle four channels of audio, the number found on most popular VTRs. But six channels or more? That's another story entirely. This article deals with routing multiple channels of audio through a facility, but not with producing or mixing them.

....

Multichannel sources

Where is all this multichannel audio coming from? Think of your current program content. It's a safe bet that much of your program material is already in stereo. It is also likely that some programs are encoded in a surround format. Motion pictures are

DIGITAL AUDIO ROUTING AND DISTRIBUTION

prime candidates for multichannel sound because many of them are mixed with four or more channels for theatrical release. For many movies, four, five, six or more channels of audio are already available for distribution.

In the mid-'80s, the AES and EBU

standardized the first digital audio multiple channel transmission and distribution formats. The primary purpose of standardization was to combine two audio channels for transmission over a single communications channel. This standard forms the basis for many of the proposals for distributing multichannel audio. The features of the AES standard allow it

face based on the two-channel AES3 interface is the serial Multichannel Audio Digital Interface (MADI). This interface is standardized as AES10-1991 (revised in 1997) and was originally developed as a single-wire (coaxial) connection between digital auattribute, allowing audio and video to be routed as one signal, is perhaps its biggest problem. When it comes time to manipulate the audio data embedded in the signal, it is often cumbersome to extract this data and reinsert it later. There are also problems with pops and clicks during switches, and there are channel phasing issues when embedding more than four channels.

Specifications of Various Multichannel Systems Audio Distribution Formats

Interface Type	Number of Channels	Transmitted Bit rate	Compression Ratio	Interface Media
AES3	2	3.07Mb/s	none	coax, twisted-pair
MADI (AES10)	56	approx. 125Mb/s	none	coax, fiber
Dolby E	6 to 8	3.07Mb/s	varies	coax, twisted-pair
apt-x	4	3.07Mb/s	4:01	coax, twisted-pair
AC-3	1 to 5.1	64-640kb/s	varies	coax, twisted-pair
NVISION	12	18.4Mb/s	none	coax

One suggestion is to use embedded audio on any link where you would have used diplexed audio on an analog link (e.g., your STL).

Because the ATSC system is capable of six channels of audio (five full-range channels and one low-frequency effects, or LFE, channel) it has been suggested that multichannel programs could

to be adapted for broadcasting more than two channels. What about enhancing this standard?

Multichannel possibilities

A proposal has been submitted to SMPTE by NVISION describing a method for multiplexing up to 12 channels of audio (essentially six two-channel AES3 signals) into one datastream (see sidebar). This is a new type of interface based on, but not compatible with, the current AES3 standard. The proposal allows multiplexing up to 12 channels of audio sampled at data rates ranging from 32kHz to 96kHz. All signals in a given 12-channel multiplex must have exactly the same sample rate and, ideally, should be phase aligned. This system would be used to route up to 12 channels of audio between two points as one signal. The data rate of the multiplexed signal would be about 18.4Mb/s. This signal could certainly be passed through coaxial cable and may even pass through some existing video routing switchers. Another multichannel audio interdio multitrack recorders and consoles. The standard provides for the transmission of 56 uncompressed channels of digital audio at a common sample rate. This interface carries all 24 bits of audio data at sample rates ranging from 32kHz to 48kHz, and a payload data rate of slightly less than 65Mb/s. This signal should not be routed with conventional analog video routing switchers, but could be routed with a non-reclocking level of digital video routing (it does not match any of the standard data rates for serial digital video). This standard has been implemented by some digital audio console makers for routing large numbers of audio channels between processing blocks.

Further, there is a way to route up to 16 channels of audio as part of the serial digital video signal. The existing component digital serial interface allows up to 16 audio channels to be embedded into the digital video bitstream. This is a feature of both the HD and SD versions of the serial interface. Unfortunately, its greatest be pre-encoded into the ATSC emission standard for routing and distribution. Many motion pictures are released with this AC-3 data (now known as Dolby Digital) as part of the film. Unfortunately, the AC-3 coding algo-

Metadata is new to most broadcasters and must be clearly understood.

rithm was designed and optimized for low bit rates. Compromises were made, with the assumption that the AC-3 signal would be used on the final link to the consumer. It was also assumed that no further processing would be performed external to the decoder in the consumer's home (except perhaps for time shifting with a VCR). At the audio data rate chosen for terrestrial broadcast (384kb/s), the AC-3 algorithm will *not* survive multiple decode-encode cycles without producing audible artifacts on some program material. Assuming that programs with an encoded AC-3 datastream will have to be decoded for processing (mixing, or even gain changing for voice-overs) and then re-encoded for broadcast, this could seriously compromise the audio quality at the home receiver.

However, there is some good news. The AC-3 system can be operated not only at the 384kb/s broadcast rate, but also over a wide range of data rates. With certain channel configuration restrictions at the low end of the range, the AC-3 algorithm can operate from 64kb/s up to 640kb/s. There has been some discussion about encoding the multichannel signal using the AC-3 algorithm, but at the highest rate (640 kb/s). At this rate the AC-3 signal will tolerate a feu decode-encode cycles and still provide acceptable audio when coded for broadcast at 384kb/s. This could be an interim solution for "contribution" or "distribution" links.

Most engineers discover, when reading about ATSC audio systems, that a lot of parameters can be set — or, more likely, mis-set — in the datas-


tream. This is metadata (the data about the data), and it is something that we must get used to and understand. The content - and concept — of metadata is new to most broadcasters and must be clearly understood to fully realize the capubilities of the ATSC audio system. Until now, the only n etadata that broadcasters were familiar with was the label on the box and the slate on the tape. The



Photo: The recently installed audio control room at KRIV, Houston, was designed by DTA Carlson, Chicago. (Courtesy Aker/Zvonkovic Photography, Houston)

systems discussed previously do not address the issue of preserving metadata as the audio is routed through a facility. To that end, Dolby has gone back to the drawing board and is developing a system to compress six to eight channels of audio combined with metadata into a datastream that

Photo: Multichannel audio rooms are nothing new; film studios and theatrical venues have used them for years. This control room at the Apollo theater was built nearly a decade ago.



decode-encode cycles without producing audible artifacts on some program material. Assuming that programs with an encoded AC-3 datastream will have to be decoded for processing (mixing, or even gain changing for voice-overs) and then re-encoded for broadcast, this could seriously compromise the audio quality at the home receiver.

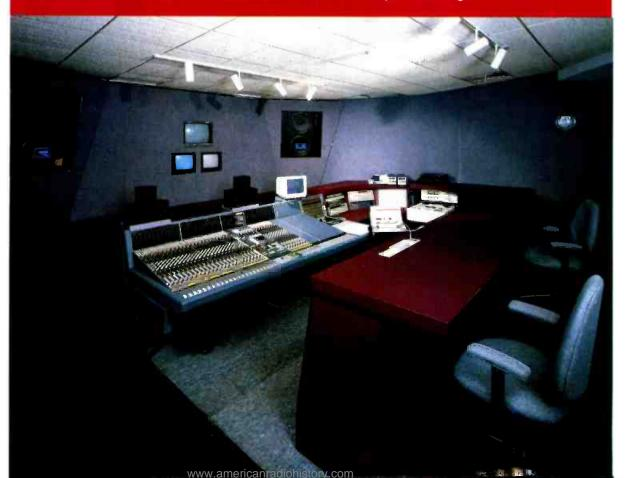
However, there is some good news. The AC-3 system can be operated not only at the 384kb/s broadcast rate, but also over a wide range of data rates. With certain channel configuration restrictions at the low end of the range, the AC-3 algorithm can operate from 64kb/s up to 640kb/s. There has been some discussion about encoding the multichannel signal using the AC-3 algorithm, but at the highest rate (640 kb/s). At this rate the AC-3 signal will tolerate a few decode-encode cycles and still provide acceptable audio when coded for broadcast at 384kb/s. This could be an interim solution for "contribution" or "distribution" links.

Most engineers discover, when reading about ATSC audio systems, that a lot of parameters can be set — or, more likely, mis-set — in the datas-

Photo: The recently installed audio control room at KRIV, Houston, was designed by DTA Carlson, Chicago. (Courtesy Aker/Zvonkovic Photography, Houston)

systems discussed previously do not address the issue of preserving metadata as the audio is routed through a facility. To that end, Dolby has gone back to the drawing board and is developing a system to compress six to eight channels of audio combined with metadata into a datastream that

Photo: Multichannel audio rooms are nothing new; film studios and theatrical venues have used them for years. This control room at the Apollo theater was built nearly a decade ago.



tream. This is metadata (the data about the data), and it is something that we must get used to and understand. The content — and concept - of metadata is new to most broadcasters and must be clearly understood to fully realize the capabilities of the ATSC audio system. Until now, the only metadata that broadcasters were familiar with was the label on the box. and the slate on the tape. The

tus bits is crucial. Dolby Digital encoders have an AES output that carries the AC-3 signal as an AES datastream. Recording devices, such as VTRs and disk recorders, must not alter the coded data in any way, and they must accurately re-create the entire AES signal (including the status bits) if proper operation of downstream devices is expected. Sample rate converters, which are built into some VTRs, will change the encoded data, rendering it useless. So will any lossy compression scheme. At present it appears that full data rate, uncompressed recorders that record the entire AES signal (not just the audio data) have the best chance of recording and playing back non-audio data on an AES datastream. This is not to say that other devices cannor be made to work as data recorders. Even 16-bit recorders can be used if the signals are properly coded. The caveat is to try it before you decide to use it.

Distributing and routing multichannel audio for digital television is going to be a major concern as broadcasters make the transition to digital television. This article is not meant to scare anyone about the future, but rather to serve as a wake-up call to engineers charged with designing their station's DTV infrastructure. Most broadcasters do not want to add more levels to their audio routing and distribution system. Nevertheless, recording and playback of multichannel audio could be a major headache. Some of the systems described previously are not yet in production and others are just proposals to standards organizations. Solutions will be developed from these products, and others. There is no doubt that these problems will be addressed over time, but that will do little to calm the nerves of the pioneer broadcasters this year and next. We are all watching an industry being born before our eyes. Expect a few sleepless nights in the early days as the whole system grows and matures.

Kenneth Hunold is an audio/video project engineer for the ABC Engineering Laboratory, New York.

NVISION's 12-channel proposal

By Steve Epstein

NVISION has submitted a proposal to SMPTE for multiplexing 12 uncompressed digital audio channels (six AES pairs) within a single datastream. This datastream has a bit rate of 384 times the audio sampling frequency, which translates to about 18.5Mb/s for audio sampled at 48kHz. In the AES3 specification, each channel packet contains 24 bits of data along with 4 bits of overhead, C, V, Ŭ and P as well as four preamble bits. In the **NVISION** proposal, bit usage and position as well as

Block start information is moved to the multiplex header for data efficiency.

Header packets begin with a 4bit preamble used for multiplexer framing. In addition, the header packet contains the four bytes of channel data, an optional channel-block bit and two reserved bits. A parity bit sets this group to even parity. The last header byte contains the MC bit, the Z bits corresponding to each of the AES3 inputs and a second parity bit that sets the last byte to even parity. The Z preamble from each pair of AES

subframes is saved as a Z bit

for decoding

which allows

ery of the

channel status,

accurate recov-

channel-status

information.

Equipment is

	0	47	48	75	78	103	104	131	132	159	160	187	
	li.	der	C	1	ß	12	B	3	G	14	B	15	
188	215	218	243	244	271	272	299	300	327	328	355	358	383
B	8	8	1	C	18	B	19	Bh	10	Ch	11	B	12

Figure 1: The proposed 384 bit data frames consist of a header followed by 12 28-bit channel packets. Bit numbers are shown above each packet.

preamble codes are identical to AES 1992 specifications, except for the preamble codes that are moved into the multiplex header. Signals at the multiplexer inputs and the demultiplexer outputs are electrically compatible with AES3 1992 (110 Ω twisted-pair) and AES-3ID (75 Ω coax) and/ or SMPTE 276M.

The 12 channels of audio data come from six separate but mutually frame-locked (isochronous) and, ideally, phase aligned (synchronous) AES datastreams. Data from these AES streams is multiplexed into consecutive data frames that consist of 12 AES3 data packets and a header packet (see Figure 1). Each of the AES3 packets is a 28-bit truncated version of the 32-bit AES3 sub-frame (see Figure 2). required to pass channel status transparently. Any equipment that processes audio and reinitializes the channel-status bits must restripe the Z framing bit in accordance with maintaining the channel pair correlation.

The multiplexed datastream uses bi-phase mark coding with sync provided by a code phase violation consisting of four periods low followed by four periods high (or the inverse). The electrical interface is with 75Ω coax and BNC connectors. The output signal is 1.0Vpp +/-10% with a rise time of 5% to 30%. Because the energy band is largely above the RC turnover frequency for typical cable, the need for equalization is reduced or eliminated. Without equalizers, the introduction of jitter is reduced.

24 Bit Audio or 20 Bit Audio + 4 Bit Aux VUCP

Figure 2: Each channel packet consists of 28 bits.



1998 Salary Survey

Tracking the Trends

By Deanna Rood, senior associate editor

ach year, *Broadcast Engineering* conducts a survey to determine salary trends in the broadcast industry. The main objective of the survey is to investigate compensation in broadcast, cable and production industries and to establish a baseline for future comparison of salaries. This year's survey also investigated subscriber reaction to recent industry developments regarding HDTV and digital transmission. The good news is that almost all the salaries saw an increase compared to last year — one category (the VP/director of engineering in the below top 50 market) showed a remarkable \$14,167 increase. Check out the results of this year's salary survey to see if you are due for that raise.

EXECUTIVE/GENERAL MANAGEMENT

SALARY LEVEL	TOP 50	BRUAUCAST BELOW TOP 50	CABLE	PRODUCTION
Less than \$25,000	0%	9.7%	3.7%	5.6%
\$25,000 to \$34,999	3.0%	3.2%	11.1%	13.0%
\$35,000 to \$49,999	9.1%	22.6%	25.9%	7.4%
\$50,000 to \$74,999	15.2%	16.1%	22.2%	27.8%
\$75,000 to \$99,999	15.2%	19.4%	11.1%	18.5%
\$100,000 or more	54.5%	22.6%	25.9%	27.8%
Est. median salary	\$100,000	\$62,500	\$62,500	\$62,500

VP/DIRECTOR OF ENGINEERING (Includes Chief Engineer for Cable & Production)

(
SALARY LEVEL	BROAOCAST TOP 50	BROAOCAST BELOW TOP 50	CABLE	PRODUCTION
Less than \$20,000	0%	0%	0%	0%
\$20,000 to \$24,999	2.1%	0%	5.1%	1.8%
\$25,000 to \$29,999	0%	0%	2.6%	8.9%
\$30,000 to \$34,999	2.1%	3.8%	12.8%	3.6%
\$35,000 to \$39,999	2.1%	3.8%	28.2%	5.4%
\$40,000 to \$44,999	0%	3.8%	7.7%	14.3%
\$45,000 to \$49,999	2.1%	7.7%	0%	7.1%
\$50,000 to \$54,999	6.3%	23.1%	5.1%	10.7%
\$55,000 to \$59,999	10.4%	7.7%	17.9%	3.6%
\$60,000 to \$64,999	8.3%	11.5%	2.6%	12.5%
\$65,000 to \$69,999	10.4%	15.4%	2.6%	7.1%
\$70,000 to \$74,999	6.3%	0%	2.6%	8.9%
\$75,000 to \$79,999	4.2%	7.7%	0%	0%
\$80,000 to \$84,999	6.3%	7.7%	0%	3.6%
\$85,000 to \$89,999	10.4%	0%	0%	1.8%
\$90,000 to \$94,999	8.3%	7.7%	2.6%	1.8%
\$95,000 to \$99,999	2.1%	0%	2.6%	0%
\$100,000 or more	18.8%	0%	5.1%	8.9%
Est. median salary	\$75,000	\$62,500	\$42,500	\$62,500

BROADCAST CHIEF EN	GINEER
BROADCAST	BROA

SALARY LEVEL	BROADCAST TOP 50	BROADCAST BELOW TOP 50
Less than \$20,000	2.9%	0%
\$20,000 to \$24,999	2.9%	2.0%
\$25,000 to \$29,999	2.9%	0%
\$30,000 to \$34,999	11.4%	16.3%
\$35,000 to \$39,999	2.9%	10.2%
\$40,000 to \$44,999	2.9%	16.3%
\$45,000 to \$49,999	11.4%	22.4%
\$50,000 to \$54,999	5.7%	8.2%
\$55,000 to \$59,999	2.9%	6.1%
\$60,000 to \$64,999	8.6%	8.2%
\$65,000 to \$69,999	2.9%	6.1%
\$70,000 to \$74,999	8.6%	0%
\$75,000 to \$79,999	5.7%	0%
\$80,000 to \$84,999	5.7%	2.0%
\$85,000 to \$89,999	8.6%	0%
\$90,000 to \$94,999	2.9%	2.0%
\$95,000 to \$99,999	2.9%	0%
\$100,000 or more	8.6%	0%
Est. median salary	\$62,500	\$42.500

	STAFF	ENGINEER		
SALARY LEVEL	BROAOCAST TOP 50	BROAOCAST BELOW TOP 50	CABLE	PRODUCTION
Less than \$20,000	4.2%	0%	8.3%	3.7%
\$20,000 to \$24,999	0%	23.5%	8.3%	3.7%
\$25,000 to \$29,999	4.2%	17.6%	12.5%	0%
\$30,000 to \$34,999	6.3%	11.8%	8.3%	14.8%
\$35,000 to \$39,999	2.1%	11.8%	16.7%	14.8%
\$40,000 to \$44,999	12.5%	14.7%	12.5%	7.4%
\$45,000 to \$49,999	20.8%	11.8%	8.3%	11.1%
\$50,000 to \$54,999	18.8%	0%	20.8%	0%
\$55,000 to \$59,999	12.5%	5.9%	4.2%	7.4%
\$60,000 to \$64,999	10.4%	0%	0%	14.8%
\$65,000 to \$69,999	4.2%	0%	0%	0%
\$70,000 to \$74,999	2.1%	0%	0%	3.7%
\$75,000 to \$79,999	0%	0%	0%	0%
\$80,000 to \$84,999	0%	0%	0%	7.4%
\$85,000 to \$89,999	0%	0%	0%	7.4%
\$90,000 to \$94,999	0%	0%	0%	0%
\$95.000 to \$99,999	0%	2.9%	0%	0%
\$100,000 or more	2.1%	0%	0%	3.7%
Est. median salary	\$52,500	\$30,000	\$42,500	\$42,500

OPERATIONS MANAGEMENT

	BROADCAST	BROADCAST		
SALARY LEVEL	TOP 50	BELOW TOP 50	CABLE	PRODUCTION
Less than \$25,000	0%	6.7%	11.8%	2.7%
\$25,000 to \$34,999	7.1%	20.0%	29.4%	10.8%
\$35,000 to \$49,999	21.4%	42.2%	32.4%	45.9%
\$50,000 to \$74,999	39.3%	24.4%	23.5%	29.7%
\$75,000 to \$99,999	25.0%	2.2%	2.9%	5.4%
\$100,000 or more	7.1%	2.2%	0%	5.4%
Est. median salary	\$62,500	\$42,500	\$42,500	\$42,500

Analyzing the tables

Five separate tables represent the salaries for executive/ general management, VP/director of engineering, broadcast chief engineer, staff engineer and operations management.

The executive/general management salaries showed an increase in three of the four segments, when compared with 1997 salaries. The average percent increase was 11.8%, compared with a 9.9% growth in 1997. Starting at the top, the salaries for executive/general management in the broadcast top 50 market held steady at \$100,000. The broadcast below top 50 market was up to \$62,500 this year, compared with \$61,666 last year. Much greater increases were found in the salaries in cable and production. Cable salaries rose by an impressive \$10,000, from \$52,500 to \$62,500. Production salaries rose by an even greater amount of \$11,250, drawing an estimated median salary this year.

VP/director of engineering salaries showed a slight increase in three of the four segments compared with 1997 salaries. VP/director of engineering salaries increased 7.1% this year, compared with a 4% increase in 1997. The broadcast top 50 market increased slightly to \$75,000, up \$5,000 from last year. The broadcast below top 50 market is where the greatest increase for the entire survey is found. The estimated median salary for VP and director of engineering in the below top 50 market increased from

1998 Salary Survey

\$48,333 last year to \$62,500 this year, a significant increase of \$14,167. Cable salaries in this category decreased from \$48,749 to \$42,500 and production salaries rose from \$53,999 to \$62,500.

> The salary for the broadcast below top 50 market increased by \$14,167.

This year, chief engineer salaries held relatively steady at \$62,000 in the broadcast top 50 market. However, broadcast engineer salaries in the top 50 markets rose from \$42,500 to \$44,999.

The 1998 broadcast staff engineer salaries showed a slight increase in the top 50 markets and a decrease in the cable, production and broadcast below top 50 markets. Broadcast salaries in the top 50 markets increased by \$3,410, resulting in a median salary of \$52,500 compared with \$49,090 last year. On the other hand, salaries in the below top 50 markets fell by \$3,333, to \$30,000 this year compared with \$33,333 last year. Cable staff engineers saw a decrease, from \$47,000 to \$42,500. Likewise, the production category was down to \$42,500 from last year's \$44,999.

Things are looking up for operations management. These salaries showed an increase in all four segments compared with 1997 salaries. Some of this year's greatest increases were found in the broadcast top 50 and the cable markets. The broadcast top 50 salaries increased by a substantial \$13,751, coming in at \$62,500 compared with \$48,749 last year. Almost as large an increase was seen in the cable market, which rose from \$31,000 to \$42,500. an increase of \$11,500. Although not quite as large an increase, broadcast operation salaries in the below top 50 markets were up from \$39,999 last year to \$42,500 this year. On the production side, salaries increased from \$39,166 to \$42,500.

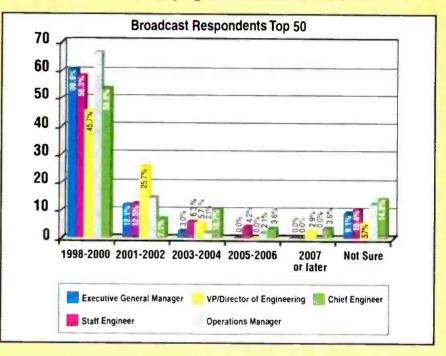
Certification

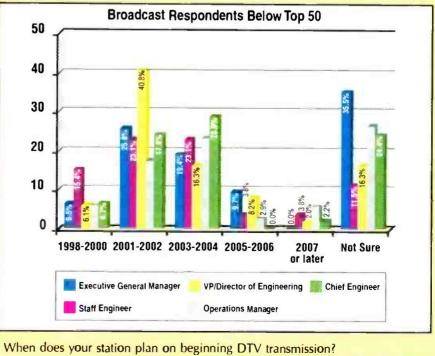
Now for the bad news. For the first time on record, the median salary for an SBE certified engineer was *lower* than for a non-SBE certified engineer. Last year, SBE certified engineers, overall, earned almost \$2,400 more than their non-certified counterparts. This year, in the same comparison, SBE certified engineers earned \$6,264 *less* than non-SBE certified engineers. In addition, across the board, this year fewer engineers report being certified than last year. SBE members are sure to be asking questions of their leaders to see that these disappointing facts don't become a trend.

Editor's note: The complete results of the 1998 Salary Survey are available for \$100 each. Contact Amy Katz at 913-967-1946.

DTV transmission

In this year's survey, respondents were asked when their stations plan on beginning DTV transmission. According to a majority of respondents, their stations are planning to begin DTV transmissions by the year 2002. Not surprisingly, the respondents in the Broadcast Top 50 category overwhelmingly plan on transmitting digital TV between 1998 and 2000.





Is your video tape 100% Iaser scaned?

If not, you may be missing something...

If you're a professional videographer, the last thing you need are the dropouts and uneven picture quality that result from variations in tape coating and thickness. At BASF, we know that tape inconsistencies cost you financially and creatively.

That's why BASF-brand video tape is 100% laser-scanned—not once, but twice—during the manufacturing process. Laser-scanning ensures correct and consistent coating on every square millimeter of BASF tape.

Laser-scanning is part of a quality-control program that we believe is the best in the world. BASF also X-ray scans its video tape to guarantee coating thicknesses as fine as $0.1 \mu m (1/10,000 \text{ of a millimeter, many times finer than a single human hair}).$

BASF's ultra-precise coating techniques guarantee unmatched consistency in sound and picture quality—leaving you free to concentrate on your production. Discover BASF's legendary quality today by calling the toll-free number below or by

visiting the BASF Web site to locate your nearest authorized BASF dealer.



When consistency counts, choose BASF.

EMTEC Magnetics

Distributed in North America by EMTEC Pro Media, Inc. 🕜 US 1-888-295-5551 Canada 1-800-817-4478 or visit our web site at www.emtec-usa.com

Circle (65) on Free Info Card

Management

The face of feeling

BY KARE ANDERSON

G rowing up, most of us were taught that working hard, being nice and learning some skill or knowledge were the keys to a satisfying life. However, we were never told that being likeable, above all else, is the determining factor. In fact, our families, teachers and friends probably didn't know how essential being likeable is.

Getting along with others is the key to greater opportunity, adventure and success. Yet few people know how to teach us this skill, except perhaps by example. Among public figures, consider how the different charms of Presidents Reagan and Clinton have smoothed the way for them, over the bumps of their mistakes or unpopular decisions.

If you dislike someone, you might resist his or her help or advice, even to your own detriment. For

instance, you might instinctively shut down by reducing your peripheral vision and your ability to hear. On the other hand, if you like someone, you will go out of your way to help him or her, even when it might also be to your detriment.

To learn more about being likeable, we must begin with the center of most communication — the face. After all, what would life be like without the raised eyebrow, the wrinkled nose, the flared nostrils? Recognizing emotions earlier, in yourself and others, will help you adjust your verbal and nonverbal communication for better mutual understanding.

Reading emotions

As we get older and become more educated, we become removed from awareness of our own feelings and of what we project to others. We are also less observant of what others are signaling with their faces. The sooner we notice what we, or anyone else, is feeling and expressing, the more options we will have to change ourselves and others.

What do we do to connect with others? We smile. Smiling is the most universal expression of friendliness and approval, and we smile in several ways. For example, the *social* smile, unique to humans, is a way of acknowledging others, even if we do not feel warmth toward them. We are being polite. This smile says, "I am not aggressive" or "excuse me." By contrast, a *true* smile, with heightened eyebrows, reflects genuine joy or fondness.

Ironically, though most Americans

know how to put on a social smile, less then 3% know their true smile.

The mouth can also signal other emotions. The corners of the mouth are drawn back in fear and pushed forward in anger. When a person is sexually aroused, the lips become swollen and darker. Open-

ing the mouth is a universal sign of curiosity, such as when you are listening. As we grow older, the lips increasingly reflect the emotional state that has dominated our lives.

Our eyes are the second most powerful indicators of emotion. For most primates, the duration of a gaze indicates the hierarchy of the situation; the more submissive primate looks away first.

Because we have white in our eyes, unlike other primates, we signal gaze direction more obviously; thus we can use our gaze to shift the attention of others. Most people talk with a mutual gaze and periodically break eye contact, tacitly understanding that the length of the gaze is an indicator of attentiveness. In most social situations, people do not look into each other's eyes, without interruption, for more than six seconds.

> Eyebrow movement signals mood change for displaying the emotions of surprise, sadness, fear and anger. Lowered brows that are drawn together, combined

> > with tightened, lowered eyelids and pressed lips, signal anger. Surprise involves widened eyes and raised eyebrows.

Cheeks communicate emotional changes, such as the blush of shame or embarrassment. For the truly aggressive person, however, the cheeks become pale as the blood drains away from the skin in preparation for immediate physical action. Similarly, when we're scared, our cheeks blanche as the body prepares to meet the challenge.

While the nose is less expressive than other facial features, it signals disgust by wrinkling and flaring in anger and fear.

We are irrevocably bonded to each other by our instinctive facial responses. As you become more familiar with facial signals as early warning signs, you can often anticipate when conflict is looming and face it down with your increased warmth. How can you display disarming warmth? The universal signals are to widen your eyes (raising your eyebrows), soften your lip muscles, and avoid prolonged, direct stares.

It's a start toward showing an open, welcoming face to the world.

Kare Anderson is a speaker and author. To get a free subscription to Kare's on-line newsletter, Say It Better, sign up at her web site www.sayitbetter.com.





October 1998

ACID[~] IS THE BEST REVIEWED LOOP-BASED MUSIC PRODUCTION TOOL OF THE YEAR !

"very much like magic"

Paul Lau, Canadian Musician Magazine

way to remix"

Doug Beck, Professional Remixer

"true innovation"

Cruig Anderton, EQ Magazine

"ACID is an absolute godsend"

Jeff Mac, Audio Media Magazine

"the standard bearer for a new revolution"

David McCandless, The Daily Telegraph

ACID is a breakthrough music production tool from Sonic Foundry which brings unprecedented creative flexibility to loop arranging and editing. Combine any of the hundreds of included loops or import .WAV or .AIF loops to create custom music in minutes.

NOW AVAILABLE

NOW

SHOWING

presents

w.sonicfoundry.co

SONI

808 577 6642

Call 1 800 57 SONIC for a dealer near you or visit our Web site at www.sonicfoundry.com Madison, WI 53703 Tel: (608) 256 3133, Fax: (608) 256 7300, CompuServe: 74774,1340 or CO SONIC, Internet: sales@sonicfoundry.com. Sonic Foundry and Sound Forge are registered trademarks of Sonic Foundry, Inc. Other products mentioned are trademarks or registered trademarks of their respective manufacturers.

Circle (46) on Free Info Card

www.americanradiohistorv.com

New Products & Reviews

Applied Technology

General Instrument DTV solution

BY WILLIAM Y. ZOU

1 998 marks the beginning of a new era in the broadcast industry. After 10 years of digital TV R&D and standards development, the DTV revolution enters its final stage: implementation. With the aggressive implementation timetable mandated by the FCC, broadcasters are now starting to build their DTV facilities.

The DTV standard to be implemented by the broadcasters is based on the digital HDTV systems developed by the Grand Alliance and standardized by the Advanced Television Systems Committee

L/RLs7Rs C7LFE Dolby AC3 5.1 Encoder Telco control DS3 (ATM) pre-comp audio audio DCII-HD HD video SSI 8-VSB isoc. data Encoder async data aux data DTV xmt Control Ethernet (10Base2) µ wave xmtr DS3, SSI or ASI PC-EMC & ATSC-SI generator

Figure 1. For HD applications, the DCII-HD encoder feeds either an ATM telco network or a microwave STL with DS-3 input.

(ATSC). It consists of three subsystems: source coding and compression, service multiplex and transport, and RF/ transmission.

ATSC subsystems

Source coding and compression deal with bit-rate reduction of video and audio. The compression layer transforms the raw video and audio samples into a coded bitstream that can be decoded by the receiver to recreate the picture and sound. The video compression syntax conforms to the MPEG-2 video standard, at a nominal data rate of approximately 18.9Mb/s. The Dolby AC-3 audio compression is used in the ATSC DTV standard to provide 5.1 channel surround sound at a nominal rate of 384kb/s.

The service multiplex and transport layer based on the MPEG-2 systems standard provide the means for dynamic allocation of video, audio and auxiliary data. It uses a layered architecture with headers/descriptors to provide flexible operating characteristics. Also, the flexibility of multiplex and transport layer provides the means for multiple standard definition television (SDTV) services.

The transmission layer modulates a serial bitstream into a signal that can

be transmitted over a 6MHz TV channel. The transmission system is based on a trellis-coded eight-level vestigial sideband (VSB) modulation technique for terrestrial broadcasting.

Obviously, ATSC standard-based encoding systems are key elements in DTV implementation. Encoding

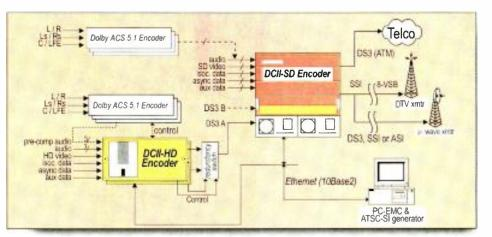


Figure 2. A mixed HD and SD application requires two types of encoders, a DCII-SD for each channel of standard-definition video and a DCII-HD encoder for the high-definition video. The output stream can be HD, SD or a combination of both.



YJJEJ BIJEE

High-end Stadio DET Video Codec

- Compact 6U subrack supporting two video channels
- 10 bits DCT based component video coding
- 270 Mbit/s SDI component video supporting embedded audio and data
- Studio-quality composite video interfaces
- Remote Machine Control option for professional video editing
- Complies with ANSI T1_802_01 and ETS 300 174

re

RE is a member of the BARCO Group Sales offices are located worldwide, see us at www.Barco.com Contact us at RE AMERICA, INC. • 31029 Center Ridge Road • Westlake, Ohio 444145 • USA • Tel. +1 (216) 871-7617

BARCO

- from BARCO Communication Systems

Circle (47) on Free Info Card

www.americanradiohistorv.com

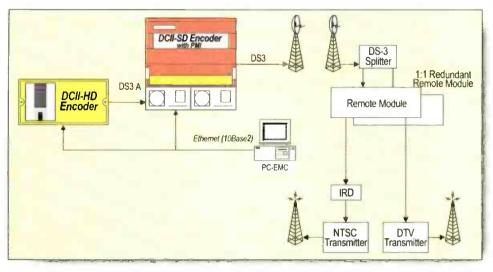


Figure 3. Using a multichannel encoder at the studio allows both DTV and NTSC signals to be carried on a single STL system. At the transmitter site, a DS-3 splitter, combined with a remote module and IRD feeds both NTSC and DTV develop signals to feed both transmitters.

systems will be used in the entire broadcast chain. However, not every encoder in DTV broadcast chain has to be ATSC standard-based. It should be noted that the FCC standardizes only the terrestrial broadcasting signal. In other words, those encoders used for terrestrial broadcast have to be ATSC standard-based. In addition to the source coding, compression and multiplexing, an encoding system provides ATSC standard-based systems information, program guide, data and interactive services along with video and audio.

The ATSC DTV standard as well as MPEG-2 describe the bitstream syntax and semantics. The standards also specify the constraints and decoder models. However, encoding parameters are not specified by the standards. Thus, encoder performance and systems implementation are left to encoder designers. Standard compliant does not guarantee encoder performance. Design experience matters.

To help broadcasters' DTV implementation, General Instrument has developed an ATSC standard-based encoding system. It compresses and multiplexes both SD and HD applications in terrestrial broadcast, satellite, microwave and fiber network transmission

The General Instrument solution

General Instrument invented the alldigital HDTV system in May 1990. The GI systems offer broadcasters a multistage, cost-effective and flexible approach to moving from NTSC to SDTV and HDTV. They allow broadcasters to start from one service and move to another, or to mixed services, while preserving the value of initial investment and avoiding the expense of completely changing system architecture.

NORSE CODE: COMPACT SIZE OUTSTANDING PERFORMANCE

ANALOG AND DIGITAL FORMATS:

8 x 8 routers (1RU-19", 1.6" deep incl. optional XY Control Panel) 16 x 2 routers (1RU-19", 1.6" deep incl. Control Panel) 16 x 16 routers (1RU-19", 12" deep) **Distribution Amplifiers**

NEW FOR NAB 98: "PRO XL®" 32 x 32 routers (3RU-19", 4" deep), SDI with 540 Mbit/s D/A, A/D converters for Audio and Video

FIRST YEAR ANNIVERSARY:

- Ideally suited for Broadcast, Multimedia and Telecom applications
- Competitively priced
- Ingenious design, SMD technology, low power consumption, flexible configuration and expandability
- "The solution" for studios, post production and mobile vans
- MIDI Interface protocol
- 3 year warranty

In stock for immediate delivery Proven broadcast performance in 37 countries!

See us at SMPTE Booth #437

networ

Network Electronics AS Ranvik Brygge 10, N-3212 Sandefjord, Norwar Phone: + 47 334 63200 - Fax: + 47 334 63201 email: network@online.no Web:http://www.network-electronics.no

US National Representatives: Tobin Productions, Inc. 133 West 19th St., New York, NY 10011 (212)727-1500 Fax (212)727-1766 1-800-877-8273

Circle (48) on Free Info Card

www.americanradiohistorv.com

October 1998

TOTAL DIGITAL CONTROL

TX

TOTAL DIGITAL CONTROL IS SIMPLE WITH THE TX 320 MASTER CONTROL SWITCHER

Chyron's Pro-Bel provides simple, elegant solutions ta your distribution, signal management, master control and automation problems. The new TX 32O Digital Master Control Switcher controls any number of braadcast channels from a single panel. SDTV HDTV or a combination of both. Analog, AES or embedded audio. Multiple linear keyers, optional full function DVE built-in automation overrides, and easy-to-use operator control surface.

Pro bel

The TX 32O easily integrates with any automation system. Pro-Bel's automation, with its real-time hardwore platform, delivers reliable, frame-accurate control with

simple yet powerful Windows-based user interfaces. The MAPP" media management module tracks, browses and ploys out media from video servers, with automated caching, archiving and transfers across fibre channel, LAN ond WAN. Of course Pro-Bel provides 24-hour U.S. based technical support and regional field service

Coll today to discover oll the reasons major U.S. broadcast organizations are choosing Pro-Bel for Routing, Master Conitrol, and Automation solutions. Why trust your business to anything less?

TEL (516) 845-3871 WWW.CHYRON.COM



.....



Chyran. ProBel, 1% 320 and MAPP are registered reademarks of Chyran Corporation. All trademarks are the property of their respective companies

Circle (42) on Free Info Card

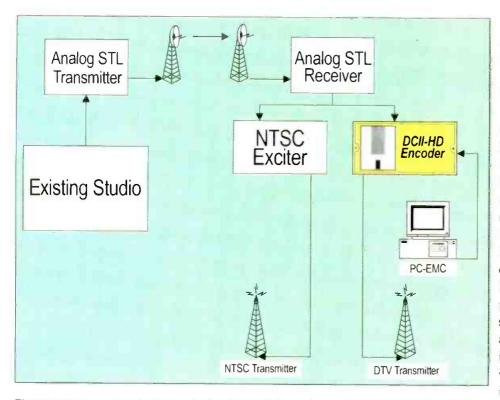


Figure 4. In some markets, the lack of new STL spectrum may require a simulcast approach. The NTSC signal is fed to the transmitter on an analog STL, then to both the NTSC exciter and a DTV encoder.

In addition to ATSC compliance, the new encoding system supports the stan-


dard interfaces approved by broadcast industry groups such as SMPTE.

Let's look at how GI encoding systems can be configured for different DTV applications.

HDTV service

In Figure 1, a DigiCipher II singlechannel HD encoder is shown for HDTV-only operation. Both 1920x1080 interlaced (60.00 and 59.94Hz) and 1280x720 progressive (60.00 and 59.94Hz) are supported (and, in the future, upgradable to 720x480 progressive). Up to three Dolby AC-3 5.1 precompressed streams can be passed through, or up to three Dolby AC-3 stereo pairs can be compressed by the encoder. Data can be supported in synchronous, isochronous and asynchronous modes. Systems information and configuration are provided by the PC-based Encoder Monitor Controller (EMC).

For STL links, a DS-3 output is provided for microwave radio or fiber connection. At the remote transmitter site, the demodulated DS-3 signal can beconverted to SMPTE 310M



Resolution Independent, NT," CG. That's TypeDeko.

We just made the world's fastest character generator even faster! Our new FastAction keyboard gives you custom presets for instant access to any of Deko's powerful features.

One glance tells you this is no ordinary character generator. TypeDeko gives you unlimited possibilities, in every TrueType font from Algerian to Zapf Dingbats. Add glows, neons, blurs, edges, shadows. Change the words, the color, the background-everything is rendered instantly as you type. With our new FastAction Keyboard, all it takes is a single keystroke! Last minute changes? No problem. TypeDeko gives you total access to infinite live layers, including stills and imported graphics. Edit rolls on the fly, right up to air. TypeDeko is not only the fastest CG, it's the most flexible-at the lowest price. It's easy-to-use and a snap to learn. Running under Windows NT," it gives you sophisticated networking and integration with hundreds of applications. Talk about an open platform! Dare to be different, all the way to air, with

TypeDeko. Call us today at 1-800-4PINNACLE ext. 104 and we'll show you our extraordinary character.

This alphabet was created on TypeDeko and saved at 2000 x 2000, using Deko's resolution independence.

DKO



Tadous NT is a reademark of Microsoft Corporation.

www.americanradiohistory.com

Synchronous Serial Interface (SSI) format via GI's Packet Multiplexer Interface (PMI) for subsequent 8-VSB modulation. Also, asynchronous serial interface and DS-3 ATM interfaces are supported for other transmission media.

SDTV applications

Developing a multichannel SD application is straightforward. Each encoder chassis can support up to eight SDTV services with the component digital serial interface and up to 24 audio-only services. A format converter can be used to convert analog input sources or digital composite inputs to SMPTE 259M. Up to three Dolby AC-3 stereo pairs can be compressed for each video channel. Data can be supported in synchronous, isochronous and asynchronous modes. The system supports both EIA 608 and 708 closed captioning.

For more than eight program services, up to three SD encoder enclosures can be cascaded through a

THIS IS YOUR WAHE UP CALL

THE DIGITAL CLOCH IS TICHING. DTV 98 assures that you'll be ready.

DIGITAL DO BO Television Bo

🛛 December 2-4. 1998 💻 Westin D Hare 💻 Chicagi

The transition to digital TV doesn't have to be a nightmare. With the right preparation, this could actually be the most stimulating and gratifying experience of your career.

At DTV 98. Broadcast Engineering's 5th annual conference of advanced television, you can find out exactly how to design and build the digital facilities you need—now.

As we face our most significant technical challenge since color television, there's no time for expensive mistakes. Plan now to attend Diorra. TELEVISION '98. To receive complete program information, return this coupon today or call toll-free 1-800-288-8606.

Presented by: ENGINEERING

With support from these other PRIMEDIA Interfect publications: World Broadcast News, Satellite Communications. Millimeter and Video Systems.

For registration information and program updates. **call FAX ON DEMAND at 1-800-601-3858** or visit www.technicalpress.com

DTV 98 • DECEMBER 2-4, 1998 • CHICAGO Send me the complete OTV 98 brochure the minute it's off the press. Please contact me about exhibiting and sponsorship opportunities
Name:
Title:
Company:
Address:
City:
State: Zip:
Phone:
Fax:
E-mail:
SOURCE CODE: AD MAIL OR FAX TO: Intertec Trade Shows & Conferences 9800 Metcalf Avenue • Overland Park, KS 66212 1-800-288-8606 or +1-303-220-0600 • FAX: +1-913-967-1900

DS-3 interface as long as the total output stream does not exceed 19.4Mb/s. Statistical multiplexing is supported so that more services or better video quality can be achieved within the fixed channel bandwidth.

For STL links a DS-3 output is provided for microwave radio transmission or fiber connection. At the remote transmitter site, demodulated DS-3 signal can be converted to SMPTE 310M (SSI) format for subsequent 8-VSB modulation. Also, ASI and DS-3 ATM interfaces are available for other media transmission.

The ATSC systems information, program guide, content advisory, naming, numbering and navigation are supported.

Mixed HDTV and SDTV service

Many stations will need to intermix HD and SD services. It's possible to configure the GI system for SD only, HD only, or a mix of the two (see Figure 2).

For SDTV operation, statistical multiplexing can be used to improve service quality by allocating bits among the programs. For HD operation, a statistical multiplexing feature of will be provided in a future release.

The systems architecture of this model provides a unique advantage, which minimizes the impact of switching between SD and HD operation. The off-line services can be set up and in standby mode while the other services are on the air. Another advantage is that low bit-rate SD service (e.g., still pictures plus audio) can be transmitted along with a HD service.

Hybrid STL options

In Figure 3, the encoders show how a simple and flexible solution can be built for a hybrid DTV and NTSC STL path. By using a multichannel SD encoder, DTV services and NTSC (digitized and compressed) can be carried together via DS-3 for STL transmission. At the remote transmitter site, the demodulated DS-3 signal is fed to the remote modules. A second remote module can be used for full redundancy. The remote module with a packet multiplexer interface detects the DTV service multiplex from the DS-3 signal and converts it for 8-VSB modulation. The multiplex carrying NTSC service is fed to a GI

IRD, which outputs the decompressed NTSC signal for analog NTSC emission.

The upper bit-rate limit for each multiplex is 21Mb/s. Thus, excellent quality video plus audio and data for the NTSC service can be transmitted with a DTV service within an existing STL spectrum. For a hybrid HDTV and NTSC STL transmission, a single-channel HDTV encoder can be cascaded to the SDTV encoder. The PC-EMC provides system control and configuration for both NTSC and DTV services.

For broadcasters who want to provide simulcasting DTV service without upgrading the existing analog STL facility, a single-channel SDTV encoder can be installed at the transmitter site. The NTSC signal from studio is encoded and fed to the DTV transmitter (see Figure 4).

Encrypted and distribution services

For encrypted services, such as subscription-based services, the DigiCipher II Uplink Control System (UCS) can be used to provide conditional access as well as encoder systems configuration. DigiCipher II encryption and conditional access is based on special access-control software, the DES encryp-

To provide simulcasting DTV service without upgrading the existing analog STL facility, a single-channel SDTV encoder can be installed at the transmitter site.

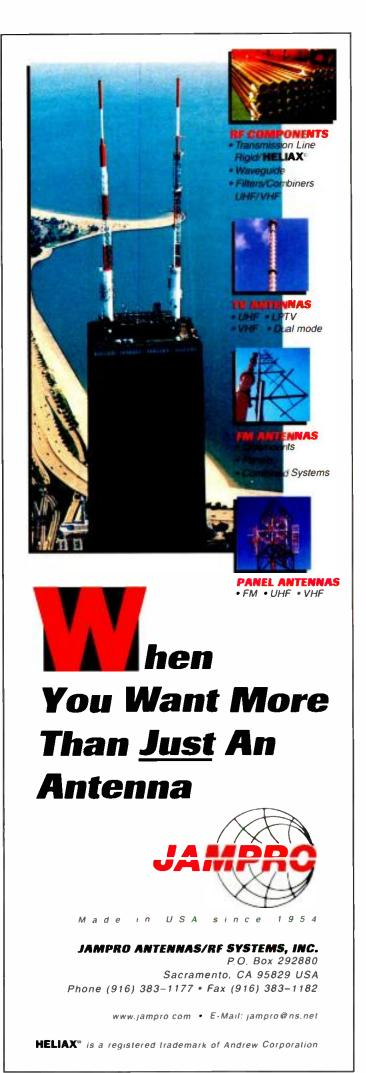
tion algorithm, a multilevel key hierarchy, and secure hardware and firmware implementations in the decoders. Fully encrypted, fixed-key and unscrambled encryption modes are supported on a service-by-service basis. The ATSC conditional access standard, which is now under study, will be implemented when it is finalized.

The DigiCipher II HD and SD encoders can be used for both terrestrial DTV broadcast and high bit-rate network distribution or contribution/back haul transmission. Up to 47.20Mb/s total information (SD, HD or a mixed SD/HD) rate can be supported. The output transport stream can be modulated in QPSK or OQPSK for satellite transmission, or formatted in DS-3, DVB ASI and SMPTE 310M SSI for microwave, fiber-optic and terrestrial broadcast.

Implementation involves complex system engineering as well as heavy capital investment. And, each station will want to evaluate the options and select an approach that meets its unique needs. General Instrument believes that the DigiCipher II HD and SD encoders provide the tools needed to meet a variety of applications and needs.

William Zou is manager of technical business development at General Instrument Corp., San Diego, CA.





Circle (49) on Free Info Card

October 1998 Broadcast Engineering

115

Digital tape equipment

BY THE BE STAFF

There is little question that tape is one of today's most cost-effective storage mediums. A variety of recording transports and methods exist, including digital and analog systems. Digital systems offer a nearly transparent recording system. While compression systems found on some devices may change the data, the digital recording systems do not. Issues such as recording bandwidth and compression ratio go hand in hand with quality and speed. Included here is a sampling of current

digital recording systems. Both data and video recorders are shown to compare and contrast the various recording technologies available. Information was supplied by the vendors based on a questionnaire the *BE* staff editors supplied.

Company	Product name/ Model number	Primary application	Maximum capacity	ts Compression used? What type?	Compression ratio	Video sampling structure	InpuVoutput interfaces	Sustainable transfer rate	Record video in real time?
Ampex Corporation 650-367-4443 www.ampex.com RS# 450	DST 712 automated carthologe library	Video server archive	5.81B	No			Ultra-SCSI	40mB/s	No
Exabyte 800-392-2983 www.exabyte.com RS# 451	Exabyte Mammoth/EXBEXB EXB 8900	Data backup	40GB compressed	IDRC (Improved Data Record Capability)	2:1		SCSI-2	6MB s	Mammoth can record CCIR-60 CCIR-601=27M Mammoth=3Mb
JVC Professional Products 973-315-5135 www.jvcpro.com RS# 452	BR-092U	Video production	124 minutes/ cassette (92GB- cassette)	Intratrame DC1-based	3.3.1	422	SDI, composite, Y, Cb. Cr	270Mbis (SDi)	Yes
Panasonic 323-436-3681 www.panasonic.com RS# 453	D-SHD VTR. AJ-HD2700	High- definition shotkuction video tape recorder	2-hour recording of full bandwidth HD video On tape date rate, appilox, 300Mb/s	Infra-Held similar 10 molion JPEG	4:1 for 8-bit recording, 5:1 for 10-bit recording	4:22 m ether 1125i HD or 720P HD	Senal digital HD for 720P or 1125l, optional down- convertigen to 480/, 480P or NTSC encuded SDI, analog encoded composite NTSC monitor output	SDJ I/O 1.2Gb/s payload HD vrdeo, 300Mbis on tape data rate	Yes
RS# 464	DVCPRO AJ D750	Acquisition video production	123 minutes AJP-123L cassette	Instaliame	5:1	4:1:1	Analog composite, analog component: senai digital component	N/A	Yes
RS# 465	DVCPR50 AJ-D950	Acquisition video production	120/90 minutes 25Mb/s/ 50Mb/s dual mode	Inflatrame	331	422	Analog contPosite, analog compument, senal digitat component SDTH (optional)	NA	Yes. 525/60 or 625/50
RS# 466	AJ D780 DVCPRO	Hi speed transfers w/NLE and video servers	t23 minutes	Intraframe	5:1	46109	SD11	NA	Yes. 4X record a PB
Philips Digital Video Systems Company 800-962-4287 www.broadcast.philips.com RS# 456	DCR 950 50Mb/s Studio Ediling VTR	Vidno Production	93 minutes	DC1, motion JPEG	3.3:1	422	Component SDI I/O. anakog component dut, options: CSDI and anakog component I/O, anakog composite input	25/50 Mb/s record/ playback	Yes
RS# 455 RS# 457	DCR 750 Studiu Edhing V1R DCR 75 Portable Field Editor	Video production Field acquisition	123 minutes	DC†, motion JPEG	5.1	4 101	Analog video componenticomposite: serial digital optional I/D		Yes
RS# 456 RS# 458	DCR 650 Edsing VTR DCR 640 Play/ Rec VTR	Video production	123 minutos	DCT, motion JPEG	5:1	4:1:1	Analog video componenticomposite: senat digital optional I/O		Yes
RS# 459	DCR 230 Desktop VTR	Video Production	123 minutes	Motion JPEG	5.1	4.1.1	Composite Video I/O BNC+1 each; S-Video I/O		Yes
QuV/s 800 554 8116 www.quvis.com RS# 460	QuBr	Video production, storage	20G8. 200 nunutes at D-1 quality	Proprietary QuVis compression wavelet bilsed	Variable, based on guaranteed SNR desired	4:4;4;4;4 12-04	Video and computer, all	3 3MB/s	Yes
Sony 201-358-4107 www.sony.com/professional RS# 461	HDW-500 HDCAM Studio VTR	Studio video production	Up to 40 minutes with small cassette and 124 minutes with large cassette	JPEG	71	1766	(ID SDI I/O dubbing I/O, dwir.coverted SDI (D1 or D2) analog compositie	N/A	Yes
RS# 462	DVW A500 Digital Belacan Studio VTR	Studio video production	Up to 124 minutes with Large cassette	JPEG	2:1	423	SD: I/O, analog component I/O, analog composite output, optional analog composite input	WA	Yes
15# 4 63	DNW-A100 Betacam SX Degital Video Hybrid Recorder	ENIG/ studio video production	90 min, on internal hard drive: up to 62 minutes in ill small cassette and 194 minutes in a large	MPEG-2	10:1	422	SDI LO, SDTI output. SDTI nput optional- analog controllent and composet output, analog component or analog composete optional	N/A	Yes

October 1998

System Control Switcher for LCD, DLP and Plasma Displays



Extron's **System 5** *cr* is an inexpensive solution for five-input switching, room control and audio functions in A/V installations utilizing LCD, DLP or Plasma displays. By providing projector control, room control, universal compatibility with display devices, as well as system audio capabilities, the System 5*cr* has all the functionality of up to four separate products without the expensive installation costs.



SCP-100 Remote

Remote control can be handled three ways: RS-232 control; IR remote control via Extron's IR-40; and the SCP-100, a hardwired keypad that installs into a wall. The System 5*cr* accepts computer-video, composite video, S-Video and line-level stereo

audio. With IR learning capabilities, the System 5*cr* allows for quick setup and complete control of your system. That's one more reason why the System 5*cr* is one of the smartest investments you can make for your system.

The System 5cr features:

- Internal, 12 watt/channel audio amplifier allows use of powered or non-powered speakers
- Contact closure relays provide control of room lighting, screen settings and more
- Remote control options include IR (IR-40), remote keypad (SCP-100) and RS-232
- Quick configuration of inputs and system functions for easy setup
- · Front panel PC input for direct connection to a laptop
- Five inputs (three for computer-video and two configurable for composite and S-Video), one output switching
- 250 MHz (-3 dB) video bandwidth
- Universal projector control

The System 5cr has a list price of \$1,895.

Extron Electronics 800.633.9876



ENTRON FLECT RONICS/RGB SYSTEMS, INC. 1230 South Lewis Street, Anaheim, CA 92805 800.633/9876 "14.491.1500 FAX "14.491.151" 12.5 A EX FRON ELECTRONICS, FUROPF Beeldschernweg 6C, 3821 AH Amersfoort +31,33,453,4040 FAX +31,33,453,4050 The Netherlands EXTRON FFFC1 RONICS, ASIA 41B Kreta Avet Road Singapore 089003 +65,226 0015 TAX +65 226 0019 Singapore EXTRONTETECTRONIC INFORMATION EXTRONTED FOR WWW.extron.com EXTRONTED FOR THE 491.0192 24-hour access — worldwide'

Circle (50) on Free Info Card

New Products

FRAME-CAPTURE UNIT

Videotek frame-capture unit: installing the 1/2-rack wide unit between a VTM-200 family product and corresponding monitor enables users to capture the VGA output and convert it to a standard data file; the image can then be viewed, discarded or sent to a host PC; operates in 525/60 and 625/50 systems, uses standard picture file format and configures for automatic, unattended capture and printing; capture can be initiated from front-panel push-button, GPI contact closure or PC command; 610-327-2292 Circle (275) on Free Info Card



DOCKING ADAPTER

Telemetrics VTR adapter: docks JVC's Digital-S dockable VTRs directly to a Ikegami HL57 or HL59 digital broadcast camera without modifications; provides transparent operation of all VTR and camera functions; 914-358-1801; fax 914-358-1899; www.telemetricsinc.com Circle (257) on Free Info Card

VIDEO FILE SERVER

Vibrint Technologies MPression 100: a video file server for the digital TV industry that integrates into existing operations; digitally captures, compresses, manages and outputs video and audio sources that exceed current quality standards in the broadcasting and cable industries; provides cost-effective MPEG-2 compressed or uncompressed digital video and audio content; comprises a video compression engine, an active breakout box, Vibrint Technologies' MPression software and an underlying multimedia database tuned for optimal performance on standard Intel Pentium Pro/Windows NT-based systems; 781-275-4088; www.vibrint.com Circle (276) on Free Info Card

MULTITRACK DIGITAL-AUDIO RECORDER Euphonix R-1 multitrack recorder:

provides a user-friendly transition from analog or 16-bit digital tape recording to 24-bit disk recording; maintains a user-interface that has been an industry standard since the early 1970s; improved sound quality from 24-bit conversion, transmission and storage combined with 40-bit floating point digital signal processing; benefits include non-degrading storage, random access, cut-and-paste editing and non-destructive recording; 415-855-0400; fax 415-855-0410; www.euphonix.com



Circle (277) on Free Info Card

PRICE CUT ON MAINSTREAM SERVER AND DISK RECORDERS

Hewlett-Packard MediaStream broadcast servers and MediaStream disk recorders: HP has cut prices up to 45% on these products and has increased their storage capacity; pricing may vary depend-

requirements; www.hp.com/ go/broadcast Circle (262) on Free Info Card



DESKTOP VIDEO EDITING SYSTEM WITH 3-D SPECIAL **EFFECTS**

Pinnace Systems RealTime Nitro: a real-time, full-screen, full-motion, dual-stream nonlinear editing system with 2-D and 3-D digital video effects (DVE); designed for the Windows NT environment, features include real-time scrubbing, picture-in-picture effects, 3-D axis placement and smooth 3-D rotation; 888-484-3366; www.pinnaclesys.com/ companyinfo.html Circle (278) on Free Info Card



80,000hours of TV at your fingertips. (Eyedrops not included.) StorageTek[®] can help you transition all your station's video to digital and ensure that the only things you risk straining are your eyes. Our MediaVault broadcast solutions deliver fully automated digital archives that are reliable and can store from 80 to 80000 hours of video. So you can digitally access program material, improve efficiency, lower maintenance costs and reduce errors. And we have the hardware, software, 24 x 7 service and 25 years' experience to make the transition successful. In short, MediaVault eases the pressures on your mind and your wallet. Your eves, however, are another story.



First look at this. Call 1-800-STORTEK, ext. 400. See how we've helped major stations transition to digital video. w w w . s t o r a g e t e k . c o m / v i d e o

StorageTek

Where the world's information goes. Circle (54) on Free Info Card

www.americanradiohistory.com

MULTICHANNEL AUTOMATION

Pro-Bel multichannel automation

system: from a single terminal, an operator can control and monitor eight transmission channels; features drag-anddrop editing between user-defined playlist views; provides cost-effective playout for thematic channels and near-video-ondemand (NVOD); allows for manual intervention during unexpected events or media failure; integrates with Pro-Bel's MAPP media management system; 516-845-3871; fax 516-845-3888; www.chyron.com

Circle (259) on Free Info Card



METER/PROBE

Holaday Industries HI-4417: this meter/ probe incorporates enhanced EMF measurement and analysis functionality; upgraded standard accessories provide portability during EMF measurement tests; fiber-optic connectivity between the meter and probe allows free positioning of the probe and a clear view of the display; the unit features on-board logging and tight frequency response, a frequency range of 10kHz to 2GHz, a dynamic range of 1V/m to 300V/m, an overload limit of 1000V/m (continuous) and an operating time of 40 hours between battery charges; 612-934-4920; 612-934-3604; www.holadavinc.com Circle (261) on Free Info Card

16X2 ROUTERS

Pro-Bel 16x2 routers: these routers complement existing routers and are housed in a cost-effective 1RU frame; available in four basic versions: analog video, stereo analog audio, serial digital video and AES/EBU digital audio; mixed formats are provided; though multiple-level Gemini systems can usually be constructed by linking frames together without external controllers, each frame is fitted with external control ports for integration with Pro-Bel's controllers; 516-845-3871; fax 516-845-3888; www.chyron.com

Circle (260) on Free Info Card

WINDOWS-BASED CHARACTER GENERATOR PRODUCT UPGRADES

Inscriber Technology VMP 4.0 for NT and Inscriber RTX 2.1 for NT: Inscriber VMP, a tightly integrated modular media creation and management product, includes an on-line character generator, digital store, Xtreme motion effects software and alpha-aware paint capabilities; VMP 4.0 is the first version to fully support PCI-based frame buffer hardware with Windows NT; the CG component's productivity features include NewsEdit text import, template manager and event sequencer with variable transitions. Inscriber RTX 2.1 for NT: this upgrade enhances the Windows NT version of Inscriber RTX and includes capabilities, such as the creation of multiple windows using a single frame-buffer, with multiple effects operating independently and simultaneously in each window; allows for tighter integration with Inscriber character generation products so templates created with those products can be accessed directly from within RTX; includes a multithreading feature that lets single applications created with RTX control separate data windows; 519-570-9111; fax 519-570-9140; www.inscriber.com Circle (265) on Free Info Card



MONITOR RACK KIT

Winsted Sony model 99090: accommodates the Sony PVM8040, PVM8041 and PVM8044 monitors, which use 8 3/4-inch (5U) of rack space; the company offers monitor masks, which mount on EIA standard 19-inch rack widths, and fabricates custom monitor masks for installations that are not rack-mounted; 612-944-9050; fax 612-944-1546; www.winsted.com

Circle (271) on Free Info Card

1080i? 720p? SDTV 601?

Introducing the Multi-Def Don't Panic Button



Everything You Want.

Sierra Design Labs' revolutionary HD1.5Plus unleashes the power of the first true UNCOMPRESSED and affordable HD Video Disk Recorder. The award winning HD1.5Plus offers up to 120 minutes of HDTV video for HD production, posting and playout.

The HD1.5*Plus* and the Panasonic HD D5 compatible HD*360* are the newest of Sierra's family of advanced video disk recorder products that simultaneously meet uncompromising demands for VTR replacement, graphics, effects, animation, editing, telecine and on-air playback.

The HD1.5*Plus* offers incredible flexibility and versatility. At the touch of our "Don't Panic" button it switches between 720p and 1080i HD modes as well as providing four independent streams of pure UNCOMPRESSED standard-definition 601 video. It's everything you want. Right Here, Right Now, from Sierra Design Labs.

The worldwide leader in uncompressed video disk recording technology.



Voice: 800.400.8002 Fax: 702.831.5710 www.sdlabs.com Sierra Europe Voice: 31.854.8546 Fax: 31.854.8415 Circle (55) on Free Info Card

What's Real What's Next



MEDIA ASSESSMENT MANAGEMENT SOFT-WARE INTEGRATED WITH NETWORK COM-PUTING DATABASE

ISLIP MediaKey Digital Video Library System integrated with


Oracle8: this integration allows users to analyze and index in real time; indexed information is immediately available to users browsing the library, 412-687-0530; fax 412-687-0537; www.islip.com

Circle (265) on Free Info Card

PAN/TILT HEAD

Rademec 431: an addition to its robotic camera control product range, this lightweight Ramadec pan/tilt head supports camera and lens packages up to 33 pounds and incorporates agile performance with precise repeatability; mechanically based on Radamec's 421 pan/tilt head, the unit provides broadcasters with a versatile and cost-effective system capable of performing slow, smooth movements while on-air; the 431 has simple system configuration requirements and can be wall, ceiling or tripod mounted; 908-518-0685; fax 908-518-0687 Circle (266) on Free Info Card

The MCE 7 Beyond Measure,



Presenting the MCE 7 ... the tiny lavalier with a huge sound.

Designed for the rugged demands of field production, the MCE 7 features an detachable windscreen, an anti-corrosive diaphragm, a carbon fiber reinforced cable for maximum durability and greater flexibility than steel reinforced cable.

The MCE 7's design provides a robust sound unique for its size with a smooth frequency response, greater rejection of unwanted "P" popping and "S" sibilance and no proximity effect.

The MCE 7 is available as part of beyerdynamic's wireless systems or can be fitted with other brands of wireless products. A wired version with in-line preamplifier is also available.

Established in 1924, beyerdynamic's legacy of innovation, fidelity and reliability is recognized and honored by broadcast professional around the world. 73 years of audio excellence.

beyerdynamic... Fidelisy in Audio. TM

for more information 1.800.293.4463 e-mail: salesUSA@beyerdynamic.com 56 Central Ave., Farmingdale, NY 11735





www.americanradiohistory.com



CRT COLOR ANALYZER ProTeleVision Technologies PM 5639/00 CRT color analyzer: consisting of a color sensor put onto the CRT and a display unit that can be operated by one hand, the unit has a CIE standard display mode and a relative RGB bar-graph display; the sensor's response is designed to

parallel the human color response; a rechargeable battery pack is built-in; 201-529-2188; fax 201-529-2109; www.ptv.dk

Circle (264) on Free Info Card

COLOR ALIGNMENT GENERATORS

ProTeleVision PM 5639/82 and

PM5639/83: these battery-operated, hand-held generators interface directly to the PM 5639/00 CRT color analyzer; they display special patterns for color-monitor alignment and for projector and videowall alignment; versions for the PM 5639/82 are 525, 625, RGB and YPbPr; versions for the PM 5639/83 are PAL, NTSC and Y/C; 800-421-0888; fax 201-529-2109; www.pvt.dk

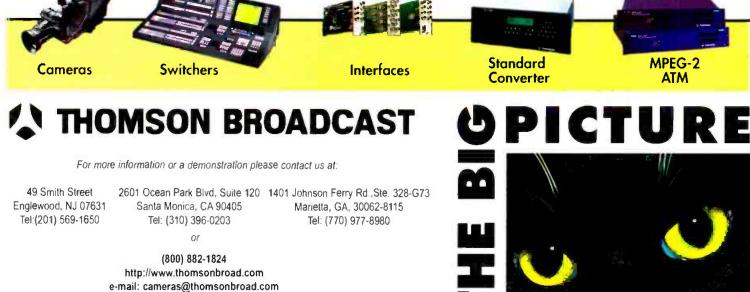
Circle (273) on Free Info Card



FULL DIGITAL CAMERA

New from a leader in camera technology, the 1707 is designed for Portable and Studio applications, with key features such as:





Circle (57) on Free Info Card

DSNG ENCODER/MODULATOR

BARCO RE4221 DSNG encoder/modulator: features 4:2:2/4:2:0 encoding, QPSK/8PSK/16QAM modulation, analog video and audio interfaces; housed in a 19-inch, 2RU chassis with front-panel control; designed for DSNG and point-to-point contribution applications; intended for transmission of video programs on various transmission media, including satellite and terrestrial networks; the unit is a single-channel encoder with a built-in modulator and features front-panel control, macro contact and pre-stored configurations; +45 39 17 00 00; fax +45 39 17 00 10



Circle (270) on Free Info Card

MULTISOURCE EDITING ROUTER FOR NON-LINEAR EDITING

KeyWest Technology KW40 multisource

editing router: provides full-time cabling for up to four inputs into a non-linear system, including any video format, balanced or unbalanced audio; composite, Y/C, component video and balanced or unbalanced audio inputs are auto-detect; the KW40 has broadcast specifications and uses RS-422 serial control; 913-469-9753; fax 913-469-9091

Circle (267) on Free Info Card




PREWIRED CONSOLE AND MIXER HARNESSES

Broadcast Richmond PCMHs: the company will connectorize inputs and outputs from the customer's console or mixer to all identified audio sources; they cut cable lengths to specification, label both cable ends for on-site reference and troubleshooting and test cable runs for continuity of signal flow; 765-966-6468; fax 765-966-5505; www.broadcast-richmond.com Circle 268 on Free Info Card

SERIAL DIGITAL FRAME SYNCHRONIZER

Videotek VDP-8601 serial digital frame synchronizer for 601 video: this ½-rack wide unit, powered by 5V, features optional redundant power supplies and enables users to monitor and regenerate error detection handling (EDH) data; can be controlled with the front panel or via a remote control panel; users can select any or all lines of the vertical interval to be blanked or passed; provides infinite output phase adjustment; outputs are fully reclocked; the user can freeze a field and still pass live, synchronized video; 610-327-2292; fax 610-327-9295; www.videotek.com Circle 263 on Free Info Card

"the TIME MACHINE"



The Time Machine is a new, technological break through product, which reduces program time, to create commercial insertion time. it is a self contained, small 3U rack mountable unit which requires no data compression.

The Time Machine is capable of changing time without changing the pitch (frequency) of the video or audio programming. The Time Machine consists of a main frame which houses the memory and all of the electronics necessary for control of the video and audio-Time Machine storage. A maximum of 30 seconds of video and two channels of time reduction audio is available.

"the TIME MACHINE" features include:

- Edit down long programs
- Emergency news break with no program loss
- Adjustable time reduction
- No data compression
- Fully digital
- Solid State



The Digital Video People 662 Giguere Court #C, San Jose, CA 95133 Tel (408)867-6519 Fax (408)926-7294 Service (408)926-5177 primeimagein@earthlink.net•www.primeimageinc.com

Prime Image Europe

Grain House, Mill Court, Great Shelford, Cambridge CB2 5LD, UK Tel (44) 1223 518 802 Fax (44) 1223 518 810 CompuServe 100546,3053

Circle (59) on Free Info Card

HEAVY-DUTY DIGITAL MULTIMETER

Fieldpiece model HB74: designed to meet the requirements of field service technicians, this DMM provides added functions, including volts, ohms, continuity and capacitance; capable of testing phase rotation (threephase) and frequencies of 200Hz and 2kHz at 0.1Hz resolution; 714-992-1239; fax 714-992-6541; www.fieldpiece.com Circle (272) on Free Info Card



NEW VERSION OF DVD AUTHORING SYSTEM

Spruce Technologies DVDMaestro version 1.1: provides an expanded suite of production controls; new features include a seamless multi-angle video function, playlists and command sequences; the enhanced version also includes fully integrated control of the Pioneer DVD-R system and tools for controlling the physical disc image layout; 408-863-9700; 408-863-9701; www.spruce-tech.com

Circle (269) on Free Info Card

Cabling Solutions from Gepco



Innovative, Quality Audio and Video Cable Products 1-800-966-0069

Chicago • Los Angeles



www.gepco.com

Circle (60) on Free Info Card



POCKET-SIZED FIBER-OPTIC INSPECTION SCOPE

Jensen TrueView: up to 400X effective, this scope features base 100X magnification and an 8X eye loupe for gross inspection; the scope accepts most commonly used connectors; an optional high-power adapter gives 200 to 400X effective magnification for subtle flaws that could be missed at lower power; 602-968-6241; 602-438-1690; www.jensentools.com Circle (274) for Free Info Card

SINGLE IMAGE DISPLAY SYSTEM

Barco UNO: a compact display processor for reproduction of SDI video signals on either a standard computer display or on an analog RGB video monitor; does not compromise resolution and has color-matching capabilites; UNO adds broadcast features to a normal computer display (such as pulse cross, blue only, built-in undermonitor display and built-in tallies); combines full broadcast functionality with high flexibility and mobility in a compact unit; +45 39 17 00 00; fax +45 39 17 00 10 Circle (279) for Free Info Card

When you move up to 4:2:2 compliant digital, do it with someone you trust.

Peak performance is what the new Alteia Series of DVB 4:2:2 compliant digital broadcast receivers and decoders is all about.

Take, for example, the Alteia PSR942. With it, you get full MPEG-2 DVB 4:2:2 signal processing with or without Videoguard[™] CA, but you also get a lot more.

As with the entire Alteia Series, you get sophisticated remote control and monitoring capabilities and a front panel interface that lets you setup and access the receiver's features without navigating a maze of menus. You also get standard features like Genlock for synchronized outputs, VBI capability, frontpanel test ports and a real-time BER meter. Not to mention Standard's unsurpassed reputation for quality and reliability. And all in a package just one rack-unit high.

> If you're hoping to scale new heights in broadcast video reception, start by choosing a partner you know and trust: Standard Communications. We know the ropes.

> > Call 800/745-2445 today for Alteia PSR942 pricing and delivery information.





800/745-2445 www.standardcomm.com/satcom P.O. Box 92151 Los Angeles, CA 90009-2151 FAX: 310/532-0397

Circle (51) on Free Info Card




MULTICHANNEL UHF DIVERSITY WIRELESS SYSTEMS

Audio-Technica 7000 Series: this series of multichannel UHF diversity wireless systems features A-T's proprietary InvisibleLink circuitry and offers UHF wireless technology with up to 100 switch-selectable PLL-synthesized channels; two primary system options are offered — bodypack and hand-held; the ATW-7375 UniPak transmitter system consists of the ATW-R73 diversity receiver and ATW-T75 bodypack transmitter; a wide selection of wireless essentials mics and cables are available for the TW-7375 UniPak system, including lavalier, head-worn, gooseneck and installed-sound microphones; also available is the ATW-7376 hand-held dynamic microphone/transmitter system; 330-686-2600; fax 330-688-3752; www.audio-technica.com Circle (281) on Free Info Card

RF PROBES

Holaday Industries HI-4455 & HI-4457: the HI-4455 electric field probe and the HI-4457 magnetic field probe expand the range of the Holaday HI-4000 RF/microwave hazard measurement system for protection against radio frequency and microwave radiation; the HI-4457 provides magnetic field detection and measurement between 10MHz and 1GHz; the HI-4455 provides electric field detection and measurement between 200kHz and 40GHz; 612-934-4920; fax 612-934-3604; www.holadayinc.com Circle (282) on Free Info Card



This book is the complete source for all your lighting needs. It contains a complete list and explanation of lamps and reviews of other types of luminaires, noting their characteristics and qualities. This book simplifies lighting design for the beginner and presents case studies for those more involved in the art. Other details include lighting calculations and footcandle illumination. As an added bonus, this book comes with a disk of sample CAD lighting installation drawings to give you a head start on your own designs. Chapter exercises allow readers to reinforce learning. An instructor's guide



NICKEL METAL HYDRIDE BATTERY

PAG Digital NMH60: a 14.4V 4Ah nickel metal hydride battery featuring a high-capacity to size-and-weight ratio (compared to NiCads), ideal for the new generation of smaller, lighter digital camcorders; the NMH60 features onboard, touch-button, digital power and time displays; one touch displays an accurate calculation of the battery's available capacity in amp hours, taking into account the battery's environment; another touch displays the same information as a percentage; when connected to a load, the system is able to calculate and display run-time prediction in hours and minutes; the run-time prediction is updated against any change of load within two seconds; +44 181 543 3131; fax +44 181 540 4797; www.pag.co.uk

Circle (283) on Free Info Card

NEW CG PLATFORM

Pinnacle Systems FXDeko: 100% BroadNeT complaint, the new CG platform FXDeko provides renderfree effects, looks and character animations in 3-D space for real-time, live and on-air broadcasts; features 10-bit, 4:4:4:4 operation for a high level of effects performance, key output and video quality; resolution independent and supports a variety of video formats, including digital TV formats, NTSC, PAL, 16x9 and 4x3; for facility integration, any image created on FXDeko can be transferred to Pinnacle Systems' Lightening or DVEXtreme; 888-484-3366; www.pinnaclesys.com/ companyinfo.html

Circle (284) on Free Info Card

FIBER-OPTIC PATCH CORDS

Connect-Tech products line of fiber-optic patch cords: meet FDDI and SNA 905 requirements; designed to work with plastic optical fiber cables and fan out cables with the various style connectors; typical lengths are one, two, three, four or five meters — custom lengths are also available; available in ST single mode, FC single mode and SC single mode, as well as dual modes; 800-809-2751; fax 702-883-4874; www.connect-tech.thomasregister.com Circle (280) on Free Info Card Digital TV is hot stuff. And getting hotter every day. See what's new and what's coming in digital TV at the Consumer Electronics Show, the world's largest and most comprehensive consumer technology event. Whether your thing is digital TV or something else, don't miss this one.

Because digital TV is clearly here.

1999 International CES® THE SOURCE FOR CONSUMER TECHNOLOGIES

January 7-10, 1999, Las Vegas, Nevada Register online at www.CESweb.org, and save \$75. For fax on demand registration materials, call 1-888-CES-SHOW

Circle (52) on Free Info Card

PRODUCTS NOW SHIPPING



HIGH-QUALITY, MODULAR ENCODERS

NDS ES000 range of MPEG-2 digital

encoders: these digital encoders incorporate extensive bit-rate ranges, and modular option cards give them flexibility; the E5000 range comprises the E5210 for cost-effective distribution and private networks, the E5410 for contribution applications, and the E5610 for direct-to-home and high-end contribution and distribution applications; +44 181 476 8000; fax +44 181 476 8100

Circle (250) on Free Info Card



SPECIAL-EFFECTS TOOLS

ICEfx and ICE'd Cinelook: these BlueICE tools, ICEfx (for use with Avid Media Composer/Avid Xpress) and ICE'd Cinelook Broadcast (for use with Avid), are designed to save

time and increase productivity in the creation of special-effects and motiongraphics treatments from within the Avid system: 781-768-2300; fax 781-768-2301 Circle (256) on Free Info Card





The H3000BPLUS includes the unique dynamic effects of our Mod Factory algorithms, as well as the superior quality, six-octave Multi-Shift algorithm. The new Multi-Shift algorithm is a real enhancement in pitch change quality. Multi-Shift offers superior de-glitching and a broad six-octave range.



ARE

MULTIMEDIA SERVER

CyberStorage Systems multimedia server: this integrated, IP-based video storage, retrieval and delivery system

incorporates an open, standards-based platform that integrates a Windows NT server, high-performance RAID storage, and optional broadcast and video software; capacity scales from 27GB to 3.7TB: redundant and hot-



swappable components can be used; supports major video compression formats, including MPEG-1 and MPEG-2; 603-598-0005; fax 603-598-4169; www.cyberstorage.com

Circle (254) on Free Info Card

DARWIN SMPTE CARD AND SAM-PLING/AUDIO SYSTEM AVAILABLE Two new EMU products: SMPTE sync option card and

version 2.5 software, for use with the Darwin digital hard-disk recorder; the software provides full support

for the new SMPTE card, as well as adding new features, such as autopunch, 4GB SCSI hard-drive support and increased backup facilities; the option card provides reliable and accurate synchronization to SMPTE time-code equipped machines and allows users to sync to and generate all formats of SMPTE time code, as well as lock to word clock to integrate Darwin into an all-digital studio.

Audio Production Studio: a sampling/audio system comprising a Windows 95 PCI card (the E-card), an audio access bay front-panel (the E-drive) and a suite of EMU and third-party application software; the system gives 64-voice/32-channel MIDI synthesizer support, digital mixing, hard-disk recording and real-time effects for audio processing; supports the SoundFont file format; 831-438-1921; fax 831-438-7854; www.emu.com

Circle (251) on Free Info Card

NON-LINEAR EDITING SOFTWARE



United Media on-line express version 1.0: offers real-time slow-

motion editing with key-frames control for variable speed changes, audio waveform, support of Matrox Digi-Desktop Board for dual SVGA monitor support, VU meters, highspeed compositing, enhanced A-V scrubbing and keyboard editing commands: 714-777-4510; fax 714-777-2434; www.unitedmediainc.com Circle (255) on Free Info Card



Circle (67) on Free Info Card 130

October 1998

www.americanradiohistory.com

By the year 2004, there may be several intelligent choices for digital video servers.

Today there's One.

We have more MPEG-2 video server systems installed than anyone else in the world. Find out more about this dramatic transformation—this SeaChange.



SeaChange International, Inc. www.schange.com 24 Acton Street, Maynard, MA 01754 phone: I-978-897-0100 fax: I-978-897-0132 MediaCluster is a trademark of SeaChange International, Inc. Circle (53) on Free Info Card

The SeaChange Broadcast MediaCluster.[™]



Business Wire

Business

At IBC '98, Philips Digital Video Systems demonstrated prototype assetdistribution technology for the Media Pool digital video server. Using Studio-Central and Origin 200 servers from Silicon Graphics, Philips transferred content from a Media Pool server in the Philips stand to a server in the SGI stand over an ATM OC-3 circuit. The demonstration gave attendees the opportunity to participate in an on-camera interview at the Philips stand and to see the results, after transmission, at the SGI stand. A prototype browser let users view low bit-rate proxy copies and schedule transfers of video stored on either Media Pool server using an Internet browser.

Acrodyne announced the sale of a 60kW NTSC and combination 3kW DTV/UHF ACT transmitter to KCPT-TV, Kansas City, MO. The transmitter will operate on channel 19 for NDC and channel 18 for DTV. Acrodyne is scheduled to deliver the transmitter in time to make an on-air date of November 1. In addition, Pappas Broadcasting had two Acrodyne installations with 120kW sites in Opelika, AL and Merced, CA.



Acrodyne ACT transmitter.

France Telecom, the parent company of GlobeCast, was the 1998 World Cup's official telecommunications operator. The GlobeCast unit built and managed the entire transmissions infrastructure to carry the official feeds between the stadiums to the IBC on behalf of the official host broadcaster, the TVRS98. GlobeCast provided complete production and seamless, end-toend worldwide transmission services for video and audio from the IBC to destinations worldwide. More than 227 TV and radio companies chose GlobeCast to provide broadcast services for coverage of the games. The company served as the customer point-of-contact for several key North and Latin American broadcasters, including ABC

Television and ESPN.

Panasonic Systems Solutions Company (PSSC) has completed the design, integration and installation of a turnkey studio and master control TV system at KUWB-TV, Salt Lake City, for Acme Television. The Panasonic portion of the project is valued at more than \$1.8

million. Panasonic created a complete operating system, from the acquisition of the original programming and spot material to the input of the transmitter, using digital technology. PSSC acted as the total system integrator, working in partnership with Panasonic dealer and system integration company Synergistic Technologies Inc. (STI), Pittsburgh.

The Phoenix Communications Group has replaced its Beta and ³/₄-inch equipment with a 4X NLE system from Panasonic for the production and transmission of TV sports programming. DataDirect Networks' MegaDrive EV-1000 network RAID system has been certified compatible and optimized for use with the StrataSphere real-time, non-linear, broadcast-quality video finishing platform by Scitex DV.

B&H Superstore celebrated its first anniversary at its new site on September 7. The site, located at 420 9th Avenue in New York, is a 35,000 sq.-foot, blocklong complex. The store is committed to stocking and displaying complete manufacturer product lines so customers can have hands-on access to a wide range of products. Product comparison displays and interactive touchscreen monitors let customers experiment with options and competitive products. The store's non-



B&H Superstore professional video department.

linear editing demo suite houses a comprehensive range of video technology, including Scitex DV, Abekas, Avid, Media 100 and Adobe After Effects. The video camera department features a shootout style display, including Sony, Panasonic, JVC, Canon and other digital and analog camcorders.

The International Teleproduction Society (ITS) has presented Panasonic Broadcast & Digital Systems Company with the 1998 Monitor Award for Special Achievement in Engineering Excellence for the development of the D-5 high-definition recorder. The D-5 format combines advanced intra-field 4:1 PL2 - IC

01.99

GENESIS THE INTERFACE SYSTEM



Genesis is the most comprehensive range of innovative, high quality interfacing products available from one manufacturer. Currently, more than seventy products offer complete solutions for systems integration. Genesis can house Optical/ Analog/Digital/ Audio/Video interfaces within the same platform. This remarkable range includes... Ó

 \bigcirc

Digital Encoders Digital Decoders Video/Audio ADC's Video/Audio DAC's

Audio/Video Multiplexers Audio/Video De-multiplexers Audio/Video Synchronisers Embedded Audio/Video Synchronisers Audio Compressors/Decompressors Fibre Optic Drivers/Receivers Audio AES Processors Data Embedders Digital Distribution Amplifiers Analog Video Distribution Amplifiers Analog Audio Distribution Amplifiers Audio/Video Monitoring Amplifiers

...and there's more. If you need control, alarms, inventory management, monitoring and diagnostics, including EDH then TACS (our Technical Assessment and Control System), provides the total integrated solution.

For more information on the Genesis Range and a complete Product Directory just call, fax or www.tekniche.com



CONVERTING THE WORLD

 UK/Europe
 Tel
 + 44
 1403
 501100
 Fex
 + 44
 1403
 501100

 USA
 (East)
 Tel
 + 1
 201
 033
 0003
 Fax
 + 1
 201
 033
 0000

 A
 1
 000
 Tel
 + 1
 201
 033
 0000
 Fax
 + 852
 2776
 0227
 Fax
 + 55
 1
 622
 1825
 <td





compression with high-density recording technology to produce 8-bit or 10-bit HD digital recordings on compact ¹/₂-inch cassette tapes.

BT Broadcasting Services used **NDS'** Digital Satellite News Gathering (DSNG) system for the compression of its coverage of the World Cup tournament. BT Broadcast Services used 12 transportable earth-station trucks fitted with NDS MPEG-2 encoders.

NDS Americas has been awarded another ATSC encoder contract for use by an ABC affiliate. WSB-Atlanta, part of Cox Broadcasting, has purchased an NDS E5810 HDTV encoding system along with NDS' StreamServer PCpro control management system. The purchase is part of WSB's final digital integration, allowing it to broadcast a highdefinition 720p digital signal by November 1.

ESPN STAR Sports has purchased the NDS Director all-in-one system for digital broadcasting applications. The system is installed in the Singapore broadcasting facility.

Video Tape Associates (VTA) has added a Quantel Henry V8 effects editor to its Atlanta-based full-service post facility. VTA plans to upgrade the V8 to the new unlimited layer Henry V-Infinity this fall.

Quantel's London service team has been honored with the 1998 International Teleproduction Society (ITS) Award for Best Service Support.

BBC Television has purchased a **Soundtracs** Virtua digital console for a new dubbing suite at Elstree Studios. The new suite will be a dedicated "lockout" facility for the production of the *Eastenders* series. The digital mixing technology of the 24-fader, 64-input Virtua console, combined with Akai DD1500 digital editing, will allow the BBC to meet demanding transmission deadlines for the series.



A frame from the "Farewell to the Big Sombrero" JumboTron presentation posted by WFLA-TV on a Scitex StrataSphere.

Using StrataSphere and DigiSphere systems from Scitex Digital Video, Tampa Bay's NBC affiliate WFLA-TV developed a tribute for the Tampa Sport Authority to mark the closing of Houlihan Stadium. The 20-minute event, dubbed "Farewell to the Big Sombrero," played on the Stadium's JumboTron and encapsulated more than 30 years of stadium events.

AFA Products Group, a division of A.F. Associates (AFA), has established a facility in Northvale, NJ. The office, located adjacent to AFA's main building at 100 Stonehurst Court, will serve as AFA Products Group's headquarters and house sales, service and technical support offices.

Rorke Data has been approved as a third-party peripheral supplier by Panasonic Broadcast & Digital Systems Company. The relationship follows Panasonic's decision to open up the disk storage channel and reduce the costs of storage to the users of its three nonlinear editing systems: POSTBOX, DVedit and newsBYTE.

Avid Technology has completed the acquisition of Softimage, a subsidiary of Microsoft. The acquisition allows Avid to offer customers comprehensive solutions for TV program finishing and adds 3-D animation technology to Avid's product line.

ONdigital has purchased Kudos IQ modular interface products from Snell & Wilcox for its first digital terrestrial channels in the UK. The multiplex center incorporates multiple modules from the Kudos IQ range of products. The modules are principally concerned with the distribution of SDI and ASI signals throughout the center. Other Kudos modules are used for digital-to-analog conversion for monitoring purposes.

Galaxy Latin America, which provides DIRECTV to Latin America and the Caribbean, has purchased and installed a number of new digital subtitling systems from SoftNI. The Subtitler Universal Editor software provides

GLA translators with editing, timing and formatting parameters designed to make subtitled films more legible and easier to comprehend.

People

Shure has appointed Steve Johnson vice president of marketing, Robert Cappucci director of wireless products and Shawn Stahmer director of new business ventures.





Videotek has appointed Joe Cirincione, product manager, to direct multiple product lines, including the Prodigy production switchers, color correctors and processors, distribution amps, and sync and timing. Vic

Melis, product manager, has joined the company to manage the activities of the demodulator and monitoring, routing and distribution, and test and measurement lines.

Michael F. Wells has

joined Odetics Broadcast, Anaheim, CA, a division of Odetics, as director of engineering. Wells will manage the development of broadcast products and oversee electrical, mechanical and software engineering activities.



Michael F. Wells

Windows to the Web



www.stortek.com

StorageTek: StorageTek's MediaVault Is a complete storage management system for broadcasters migrating to digital systems. It combines ultra-fast automated tape libraries, ultra-high capacity SD-3 helical-scan cartridge drives and applications-enabling software.



www.e-trim.com

eidria: e-trim is the logging and machine control package for the 3Com PalmPilot and PalmIII series of handheld devices. e-trim provides complete connectivity to most cameras and decks, including RS-422 and LANC (Control-L) devices, as well as LTC timecode feeds - all without any adapters or converters. Simply connect e-trim to your source, mark in and out times to create clips, then HotSync with any Macintosh or Windows computer and your log is ready for import into a variety of editing systems. Questions? www.e-trim.com



www.nova-sys.com

Nova Systems: A leading manufacturer of signal processing equipment for television broadcast, teleproduction, and industrial video applications. Nova's product line corrects, converts, and distributes video as well as audio signals.



www.pinnaclesys.com

Pinnacle Systems: Pinnacle Systems' broadcast products give professionals the cutting edge tools needed to create dazzling productions faster and more affordably than ever before. These innovative digital video manipulation tools perform a variety of on-air, production, and post-production functions such as the addition of special effects, image management. capture, storage, and play-out, as well as graphics and title creation.



www.broadcastengineering.com

Broadcast Engineering: Broadcast Engineering is the only technology-driven online magazine in the industry. Its editorial environment delivers practical, informative articles on digital technology, systems integration, management, how-to installation, and systems and equipment maIntenance. It is a package geared toward TV stations, cable/ telcom, production, post-production, busIness TV, satellite and interactive televIsIon.



eric_proffitt@intertec.com

For more information on advertising in the Windows to the Web or on the *Broadcast Engineering* Web site, contact Eric Proffitt (913) 967-1860 or e-mail at the above address.

October 1998

the second second



THE PROFESSIONAL'S SOURCE FOR PHOTO,

FOR ORDERS CALL: 800-947-9928 212-444-5028

OR FAX (24 HOURS): 800-947-9003 212-444-5001

Store & Mail Order Hours: Sunday 10-5 Monday thru Thursday 9-7 Friday 9-2 • Saturday Closed

On the Web: http://www.bhphotovideo.com

OUR NEW EXPANDED LOCATION







PROFESSIONAL'S SOURCE For All Your Photo, Video, Electronic Photography and Pro-Audio Needs

THE

420 Ninth Avenue (Between 33rd and 34th Streets)

New York N.Y. 10001

http://www.bhphotovideo.com

Store & Mail Order Hours: Sun. 10-5 • Mon. thru Thurs. 9-7 • Fri. 9-2 • Sat. Closed

For Info Call:

1-800-947-9928 212-444-5028 or FAX (24 Hours) **1-800-947-9003**

We Ship Worldwide

212-444-5001

FOR A FREE MONTHLY CATALOG, CALL 800-947-6933, 212-444-6633 OR WRITE



New York, N.Y. 10001



SONY **DSR-200A 3-CCD Digital (DVCAM) Camcorder** Combining a compact and lightweight body with the superior picture quali-ty of DSP (Digital Signal Processing) and the DVCAM format, the DSR-200A is the lideal acquisition tool for video journalists, event and wedding videographers, stringers and production houses. 500 lines of horizontal

OR FAX 24 HOURS:

apo 947-2215 • 212 239-7549



Variable servo 10X optical power zoom lens goes from 5.9 to 59mm in 1.7 to 24 seconds. The manual zoom rocker is continuously variable right up to where the digital 20X 200m CKS III

- Sony's Super Steady Shot reduces binh frequency camera shaki Aithoul compromising image quality. SteadyShot uses i prizontal and vertical motion sensors that allow it to work curately while zooming, moving (even shooting from $_{\rm c}$ car), and shooting in low light conditions.
- Has (1) tal effects including audio and video fade, overlap and Slow Shutter.
- Automatic and manual locus, iris, shutter, gain and white balance tris is adjustable in 12 levels from F1.6 to F11, shutter from 1/4 to 1/10,000 of a second in 12 steps, Gain from - LiB to +18dB in 8 steps
- Zebra Pattern indicator, bult in ND filter. Custor: Preset function lets you preset, store and recall
- custor: settings for color intensity, white balance (bluish or reddishi, sharpness and brightness. Stores Photo, Date/Time. Shutter Speed. Irfs, Gain and F
- stop for easy recall. So it you have to re-shoot, you know your and nal settings for every scene and frame

DSR-30 DVCAM Digital VCR

The DSF 30 is an industrial grade DVCAM VCR that can be used for record-Ing, playlack and editing. DV standard 4:1:1 sampling digital component recording with a 5:1 compression ratio provides spectacular picture quality and muth-generation performance. It has a Control L Interface for editing with of ler Control L based recorders such as the DSR-200A DVCAM

settes 11 up to 184 minutes of recording time, and can playback consumer DV tapes as well.

- Recores, PCM digital audio at either 48kHz (16-bit 2 chan-nel) to at 32kHz (12-bit 4 channel). Equipted with Control L, the DSR-30 is capable of SMPTE Time I note based accurate editing even without an edit con-trolle libuit in editing functions include assemble and sepa-rate v Rk and audio insert. By set thing for either an Index point or Photo Data record.
- ed by the DSR-200A camcorder, the DSR-30 drastically cuts
- the lit is used of the literation of the literat
- video for absolute precision when doing an insert edit.

direct digital output. Offers full automatic as well as manual control of focus, Irfs, gain, white balance and shutter speed. · Records Drop/Non-Drop Frame time code. Time code can be read either as RC time code or as SMPTE time code Has a large 1-inch B&W viewhinder with 550 lines of resolu-tion for easy focusing even in low contrast lighting situations. Separate information sub panel displays time code. bottery time tape remaining and other camcorder functions without cluttering up the viewfinder. Records 16-bit/48kHz audio on one stereo track or

resolution. 48kHz or 32kHz digital audio, three hour record time, and mini-mum illumination of 3 lux is only the beginning. Other features include 16/94/3 capability. Steady Shot, high resolution 1-inch viewfinder, time code operation, time/date superimposition and an IEEE-1394 interface for

- 12-bit/32kHz with two pairs of stereo tracks (L1/R 1
- L2/R2), so you can add stereo music or naration. Dre-point stereo electret condenser mic for clear stereo separation, Directivity can be selected from 0°, 90° & 120° Automatic & manual (20-step) audio level record controls. Monitor audio with headphones or from the LCD panel
- which has an active VU meter. XLR input connectors for mics and audio equipmen

DSR-200A Field Package: DSR-200A Carncorder • NPA-1000/B Battery Case Adapter • 3 NP-F930/B 7.2v 4000 mAH Batteries AC-V900/B AC Adapter, Triple Battery Charger

VCT-U14 Tripod Adapter • LC-2000CP System Case



cancordity or another DSR-30. It also has a continuous above auto repeat play-back fur fion making it ideal for kiosks and other point of information displays. Other features include high quality digital audio. I TE-1394 Digital interface and external timer recording. The DSR-30 can accept both Mini and Standard DVCAM cas-

 Built-in control Iray has a jog/shuttle dial. VCR and edit function buttons. The jog/shuttle dial allows picture search at ±1/5 to 15X normal speed and controls not only the DSR-30 but also a player hooked up through its LANC inter iace

In/Out (IEEE 1394) for digital dubbing of video, audio Đ٧ and data ID with no loss in quality.

Analog audio and video input/outputs make it fully compati The status and the proceeding of the state o

• External sync input and outputcan be set so that it will automatically switch according to the input setected.

picture), User preset (3200K to 10000K)

Blue gun, underscan and H/V delay capability

On-screen menus for monitor adjustment/operation

· Parallet remote control and Tally via 20 pm connector

Switchable color temp: 6500K (broadcast), 9300K (pleasing)

PVM-14N1U/14N2U & 20N1U/20N2U **13-inch and 19-inch Presentation Monitors** Picture (chrome, phase, contrast, bright

With high quality performance and flexibility, Sony's presentation monitors are ideal for any envi romment: They use Sony's legendary Trinitron CRT and Bearn Current Feedback Circuit for high resolution of 500 lines as well at stable color reproduction. They also accept voldwide video signals, have a built-in Speil et and are rack mountable. The PVM-1-111U/20N1U are designed for simple picture rewing, the PVM-14N2U and 20N2U add RG3 input and switchable aspect ratio

500 It as of horizontal resolution
 They Landte NTSC, NTSC 4.43, PAL, and
 SECA

They Fauture: • 500 kines of

PVM-14M2U/14M4U & 20M2U/20M4U 13-inch and 19-inch Production Monitors

Sony's Lest production monitors ever. The PVM M Series provide stunning picture quality, ease of use and a range of optional functions. They are identical except that the "M4" models incorporate Sony's state-of-the-art HR Trinitron CRT display technology and have SMPTE C phosphours instead of P22

- · HR Tr itron CRT enables the PVM-14M4U and 20M4U to Beam Current Feadback Circuit
- 4:3/16.9 switchable aspect ratio.
 True multi-system monitors they handle lour color system signals: NTSC, NTSC 4:43, PAL, and SECAM. displatian incredible 800 lines of horizontal resolution. The PVM- IM2U and 20M2U offer 600 lines of resolution. M4 mode: also use SMPTE C phosphours for the most critical
- evalu on of any color subject. Dark Lint for a higher contrast ratio (black in white) and
- crispe , sharper looking edges Each t is two composite, S-Video and component input (
- R-Y/B ", analog RGB).For more accurate color reproduc hon the component level can be adjusted according to the
- Input istem. Optional BKM 101C (video) and BKM-102 (audin) for SMPTE 259M serial digital input

ONY **UVW-100B**

More affordable than ever, the UVW-100B offers 700 lines of horizontal resolution. 60dB S/N ratio, 26-pin VTR interface, com-pact design and ease of operation- making it ideal for field shooting applications.

Three 1/2-inch IT Power HAD CCDs with 380.000 pixels attain sensi-tivity of F11 at 2000 lux (low light is 4 lux). S N ratio of 60dB and -700 lines of resolution . Gain up can be preset in 1dB steps from 1dB to

18dB. • Auto Iris detects the lighting conditions and adjusts for the

- proper exposure Clear Scan records computer monitors without horizontal bands across the screen. Shutter speed can be set from 60.4 to 200.3 Hz in 183 steps. Also has a variable high speed shutter from 1/100 to 1/2000 of a second
- SMPTE LTC time code and UB generator/reader. Rec Run/ Free Run. Preset/Regen are easily set. For multi-camera operation, genlock to an external time code is provided.
- Genlock input and built-in color bar generator. Geniciki input and built-in color bar generato.
 26-pin VTR interface for feeding component, composite and S-Video signals to another VTR for simultaneous recording. Sart/stop are controlled and external VTR status such as Rec and Tally are shown in the viewfinder is rugged yet comfortable while providing 600 lines of resolution.
- vel comortable while providing bob lines of resolution.
 Large diameter eye cup reduces eye strain and simplifies focusing. Diopter adjustments (-3 to 0) compensates for differences in eye sight
 Zebra level indicators, safety zone and center marker generator. Snows tape remaining and audio levels.
 8-digit LCD display indicates time data, warning indications and video status. Battery status audio level are also shown in a bar orabli meter

- in a bar graph meter. In a bar graph meter. With Anton/Bauer Digital Batteries remaining battery power is displayed on the LCD panel and through the viewfinder. Weighs 15(b), with viewfinder, battery, tape and tens.
- Shoulder pad is adjustable, so you maintain optimum bal-ance when using different lenses and batteries.

UVW-1200/UVW-1400A **Betacam SP Player • Player/Recorder**

The UVW-1200 and UVW-1400A are non-editing VCRs which deliver Betacam SP quality and offer features for a wide range of playback and recording applications. RGB and RS-232 interface make them especially idea for large screen. high quality video presentation. scientific research and digital video environments. .

Ideally suited for work in computer environments, because RGB signals can be converted into component signals and vice versa with minimum picture degradation 25-pin serial intertace allows external computer control of all VCR functions based on time code information. Baud

- rate can be selected from between 1200 to 38,400 bps.
- Built-in Time Base Stabilizer (TBS) locks sync and subcarri-Built-in Time Base stabilizer (TBS) locks sync and subcar er to an external reference signal as well as providing sta-ble pictures. High quality digital dropout compensator tur ther ensures consistent picture performance. Equipped with two tongitudinal audio channets. Both read LTC Time Code) and UB (User Bits). The UVW-
- Built-In character generates LTC and UB (Free-Run/Rec-Run). Built-In character generator can display VTR status, time code, self-diagnostic messages, set-up menu, etc.



- Auto repeat of enline or a Specific portion of the tape Control of log. Shuttle, playback, record of unite laple.
 Control of log. Shuttle, playback, record, pause, FF and REW with the optional SVRM-100A Remote Control Unit.
 Composile and S-Video as well as component via BNCs which are switchable to RGB output. The UVW-1400A has
- Which all a which of had begins in the owner had a sync on Green. Built-in diagnostic function and hour meter. Initial set-up menu for presetting operational parameters. Settings are retained even after power is turned off.

AL 88 99

111

Two iongitudinal audio channels with Dolby C- type NR.
 Recognizable monochrome pictures at up to 24X normal speed in forward and reverse. Color at speeds up to 10X

Iwo types of component connection: three BNC connectors or a Betacam 12-pin dub connector. They have composite and S-Video signals as well.

PVW-2800 Only • Built-In comprehensive editing facilities. • Dynamic Motion Control with memory provides slow

.

UVW-1600/UVW-1800

Betacam SP Editing Player • Betacam SP Editing Recorder

The UVW-1600 and UVW-1800 are the other halt of the UVW series. They offer the superiority of Bejacam SP with sophisticat-ed editing features. They feature an RS-422 9-pin interface, built-in 18Cs and Time Code operation. Inputs/outputs include component. composite and S-Video. All the features of the UVW-1200/1400A PLUS—

- Optional BVR-50 allows remote TBC adjustment
- BS-422 interface for editing system expansion.
 Two types of component output, via three BNC connectors or a Betacam 12-pin dub connector.
- Frame accurate editing is assured, thanks to sophisticated servo control and built-in time code operation. In the insert mode of the UVW-1800, video, audio Ch-1/2 and time code can be inserted independently or in any combination.

-

.

.

12223

PVW-2600/PVW-2650/PVW-2800 **BETACAM SP 2000 PR0 SERIES**

Whenever versatility and no compromise performance is needed, there is only one choice. Legendary reliability and comprehensive support for its many users has established the PVW series as the standard In broadcast and post production The PVW Series includes the PVW-2600 Player, PVW-2650 Player with Dynamic Tracking and the PVW-2800 Editing Recorder. They leature built-in TBCs. LTC/VITC time code operation and RS-422 serial interface. They also other composite. S-Video and component video inputs and outputs. Most important they are built for heavy, every day duty.

The PVW-2600, PVW-2650 and PVW-2600 (generates as well) read VITC/ LTC time code as well as User Bits. Ext/int time: code. Regerv/Preset. or Rec-Run/ Free-Run selections

Built in character generator displays time code or CTL data · Set-up menu for presetting many functional parameter

 Dynamic Tracking (DT) playback from speed

WIRELESS MICROPHONE SYSTEMS



Consisting of 5 handheld and bodypack transmitters and 6 different receivers. Sony's UHF is recognized as the outstanding wireless mic system for professional applications. Operating in the 800 MHz band ange, they are barely affected by external noise and interference. They incorporate a PEL (Plase Locked Loop) synthesized control sys-tem that makes it easy to choose from up to 282 operating frequen-cies, and with the use of Sony's pre-programmed channel plan, it is simple to choose the correct operating frequencies for simultaneous multi-channel operation. Additional features, ike space diversity reception. LCD indicators, reliable and sophisticated circuit technology respire to whose, wide dynamic range, and extremely stable signal transmission and reception. Ideal for broadcasting stations, film pro-duction facilities, and ENG work

remote to an existing system so that the monitor's input can be remotely con-trolled to switch between the last previ-ously selected input and the current

input. 4:3/ 16:9 switchable aspect ratio

ness) and setup adjustments (volume aspect ratio) are displayed as easy-to-read on screen menus. Closed captioning is available with the optional BKM-104 Caption Vision Board • (Last Input Switch) - Contact closure remote control allows you to wire a

motion editing capability

SEVEN DAY CUSTOMER SATISFACTION GUARANTEE Circle (60) on Free Info Card

Built-in TBC's and digital dropout compensation assure con-sistent picture performance. Remote TBC adjustment can be done using the optional BVR-50 TBC Remote Control.



Panasonic

WJ-MX50

Digital A/V Mixer

the program busses . Two channel digital frame synchro-

mization permits special effects in each AVB bus. Combination of 7 basic patterns and other effects creates 287 wipe patterns • External edit control input for RS-232 or RS-422 serial controls. Also has GPI input. Wipe boundary effects: softborder (bioli, eight background colors available). • Digital effects:strobe, still, mosaic, nega-

toolis avanable). Olyna enecis situble, sind integati nega-tivel positive, paint, B&W, strobe, trait, and AV synchron. Real-Time compression - entire source Image is com-pressed inside a wipe patterni Fade-in and faite-out video, audio, titles individually or syn-

Position Stream, Corkscrew, Bounce, Flip, Shutter, Vibrate and Satellite. • Audio mixing capability of 5 sources with 5

IF+ Series Zoom Lenses

Canon

audio level adjustments

Canon's IF+ family of lenses are engineered to meet the needs of the new generation of broadcasing while meeting the standards of today. Besides having the

chronously laded .. Down stream keyer with selectable chronously label. • Down stream keyer with selectable sources from character generator or external camera. • Scene Grabber" moves a pattern while upholding the ini-fully timmed-lu picture integrity. Eight separate memories enable instant recall of frequently used effects. • 8 preset effects including. Mosaic Mix.

Four input switcher and any two sources

nization permits special effects in each A/B bus

- 11111

can be routed to

THE PROFESSIONAL'S SOURCE FOR PHOTO,

FOR ORDERS CALL:

OR FAX (24 HOURS):

800-947-9003 212-444-5001

MOST ORDERS SHIPPED WITHIN 24 HOURS **OVERNIGHT SERVICE AVAILABLE**

On the Web: http://www.bhphotovideo.com



	Profession	al Grade V	HS	
PG-302.39	PG 60	2.59	PG-120	2.75
	Broadcast G	rade VHS	Box	
BGR-30	BGR 60	4.29	BGR-120	
E State	4715 S-VHS	Oouble Ca	aled	
\$1-30 6.99	ST-60	7.49	ST-120	7.99
	M221 Hi 8 (ouble Coa	led	
	cles			
P630HMP	4.99	E630HM	E	8.39
P660HMP	6.49	E660HM	Ε	
P6120HMP	8.49	E6120H	WE	
м	321SP Meta	l Betacam	(Bor)	
05S 17.95	10S	18.49	205	19.95
30S 22.95	60L	31.95	90L	
	0P121	OVC PRO		
12M (Med.)8.29	23M		33M	.12.99
63M 22.49	64L (Lg.)	23.99	94L	
123L				43.99

maxei

P6-120 XRM				6.99
Broade	cast Quality	Ni8 Metal	Particle	
P6-38-MM-80	5.39	P6 60 HM	BQ	
P6 120 HM B0				7.99
	P/I PLI	IS VHS		
T-30 Plus	T-60 Plus	1.99	T-90 Plus	2.09
T-120 Plus	.2.19	T-160 Ph	IS	2.69
	HGX-PLUS	VHS (Box)		
HGXT-60 Plus.	2.69	HGXT-12	0 Plus	2.99
HGXT-160 Plus				3.99
BQ 6	Iroadcast Q	ality VHS	(Box)	
T-30 BQ 5.49	1 60 BQ	.6.19	T-120 BQ	6.95
BQ	Professiona	S-VHS (In	Box)	
ST-31 BQ				7.99
ST-126 BQ.	7.99	ST-182 B	Q	16.99
	Betac	am SP		
B5MSP	BIOMSP	17.75	B20MSP.	.19.75
B30MSP15.99	B60MLSP	27.99	B90MLSP	39.99

Panasonic

AY DVM-30	9.99	AY DVM 60	.11.99
	OV	CPRO	
AJ-P12M (Medium).	8.49	AJ-P23M	9.99
AJ-P33M	13.49	AJ P63M	22.99
AJ-P64L (Large)	24.99	AJ-P94L	34.99
AJ-P123L			

SONY

			Cassettes	
P6-30 HMPX	.4.59	P6-30 H	MEX	.7.99
P6-60 HMPX		P6-60 HI	MEX	.11.49
P6-120HMPX	8.89	P6-120H	MEX	.15.49
PR Seri	ies Protes	sional Gra	de VHS	
1-30PR	T-60PR	2.59	T-120PR	. 2.79
			ssional VHS	
T-30PM 3.49	1-60PM	3.99	T-120PM	.4.79
BA Series Prem	ier Hi-Gra	de Broado	ast VHS (In Bo	x)
T-30BA 3.59	1 60BA	3.99	T-120BA	.4.79
MQ Ma MQS1-30	ster Qual	ity S-VHS	(In Box)	
MQS1-30	7.49	MOST-60	j	.7.99
MOST-120				. 8.39
BRS 3/4" U-m	atic Broa	dcast Star	ndard (In Box)	
KCS-10 BRS (mini)				
KCA-10 BRS				
KCA-30 BRS				
XBR 3/4" U-	matic Bro	nadcast M	aster (in Box)	
KCS-10 XBR (mini)				
KCA-10 XBR				
KCA-30 XBR			XBR	.15.69
			st (In Box)	
KSP-S10 (mini)) (uumi)	
KSP-10				
KSP-30				
			t Master (Box)	
BCT-5M (small)	12.29	BCT-10N	I (small)	
BCT-20M (small)			(small)	
BCT 30ML			4	
BCT-90ML				34.99
Dura Bothing Int		OV Tape		
DVM-30EXM w/Chip				
DVM-30EX "No Chip"	12.99	DVM-50	EX No Unip	.14.99
DVM-30PR "No Chip	9.99	DAW ON	PH NO CHIP	.12.33
OV-120MEM	20 V 1200		iory Chip AEM	24.06
				34.33
			CAM Tape	22 04
PLIVM-12ME (Mim).	24.06	PUVM-2	ZNIC (MINI)	22.30
PDVM-32ME (Mini) PDV-64ME [Standard	0.24.06	DDV Q4	AF (Standard)	26.05
PDV-124ME (Standard	1) 34,35	PDV-18/	ne jaconudruj.	49 05
LEALISAIME (Stational)	1 23.33	107 104	min (andituato)	.40.33

800-947-9928 212-444-5028

sachtler Sachtler quality is available to low budget users. The price of a

Sachine quarity's available to two budget users the price of a CADDY system includes the 7-step dampened CADDY fluid head, ultra-light but rugged carbon liber tripod, lightweight spreader and either a soft bag or cover. The CADDY fluid head features an distribut cover the CADDY fluid head features an adjustable pain arm, 7-step adjustment for quick counter balance and the self-locking Sachtler Touch and Go System

CAD 01 Single-Stage ENG Carbon Fiber System: CADDY Fluid Head - ENG Single-Stage Carbon fiber Tripod SP 100 Lightweight Spreader - Transport Cover 100 CAO 2A 2-Stage ENG Carbon Fiber System: CADDY Fluid Head • ENG 2-Stage Carbon Fiber Tripod
 SP 100 Lightweight Spreader • Soft padded ENG Bag

CADDY systems

* Those statistics of each teg. Operates at low levels as well as normal. heights without the use of mini-legs. High torsional rigidity, no pan backlash.
* Weights 6 bits, supports 50 lbs. * Very portable, folds to 27*
Includes 75mm (3') ball levelling bowl

On Ground Spreader System 20 ENG #339-Miller 20 Head, 649 2-Stage Aluminum.

Ground Spreader I**m 25 #500**—Miller 25 Head, 611 Lightweight Tripod.

On Ground Spreader System 25 ENG #502—Miller 25 Head, 641 2-Stage Aluminum.

System 20 #338 - Miller 20 Head, 601 Lightweight Tripod.

AILLE Fluid Heads and Tripods #601 - Lightweight Tripod Weighs 4,5 lbs supports up to 30 lbs. Minimum height down to 24', maximum height to 57' Folds down to 33' - Engineered from Thermoplastic inoldnigs. decast alloy and hard anodired tubilar alloy. Fast, one turn, captive leg locks Includes 75mm (3') balt levelling box! Miller 20 -Series II

. 20

1

Fluid Head • Dynami Itlud drag control • Shding/durck release camera platform • Weighs 4 lbs. – handles up to 22 lbs • Counterbalance system compensales tor nose heavy or tall heavy camera contour that and survey tall the target the target of endowriting and survey target the target of configurations and permits fulgertip Control of the camera throughout the

Control of the camera throughout th hit range Includes independent pan and hit locks, bubble level, dual pan handle carriers and integrated 75mm balt levelling.

Miller 25-Series II Fluid Head

 100mm ball level fluid head. Robust, lightweight, low profile design
 Ouck release camera platform • Weighs 7/bs --handles up to 25 lbs
 Multi-step fluid drag system and integrated counterbalance system provide ultra smooth, repeatable pair-and-filt fluid control and finger-fip camer balance for ENG camcorders, industrial CCD cameras or small studio cameras

Vinten Vision SD 12 Pan and Tilt Head with Serial Drag

Syste

Vision Two Stage ENG and LT Carbon Fibre ENG Tripods

The utilimate in lightweight and innovative tripods, they are available with durable tubular alloy (Model #3513) or the stronger and lighter, axially & spirally wound carbon fiber construction (Model #3523). They incorporate forgue safe clamps to provide fast, safe

- 5.262.57, They include torque sale camps to provide two, sale S self-adjusting leg clamps "Torque Sate" requires no adjustment, its unique design adjusts itself when required, eliminating manual adjustment and mainte-nance and making for a much more reliable clamping system.
- New hip joint eliminates play and adds rigidity . They both feature 100mm levelling bowl, fold down to a com
- pact 28", and Support 45 lbs. #3513 weighs 6.5 lbs. #3523 CF (Garbon Fibre) weighs 5.2 lbs

VIN-5ST and VIN-10ST

 Compact & lightweight, they 	 Ideal for the latest
maintain Vision performance	generation of dockable and
and quality.	one-piece camcorders.
· Provide total stability and dura-	 Compatible with all Vision
bility with payloads up to 33 lbs.	accessories.
VIN-5ST includes Vision 5LF head.	single slage toggle clamp
tripod spreader and soft case.	
VIN-10ST includes Vision TOLF hei	ad, single stage toggle clamp
tripod spreader and soft case	

HyTRON 50 Battery Weighing a mere 31oz (880 grams) and packing 50 Walf-hours of energy - enough to operate a typical ENG cancorder for two hours. the HyTRON 50 is the most advanced lightweight battery In the industry.

advanced lightweight battery In the industry.
Made possible by recent advancements in a cell technology originally designed for the mobile computing industry. It incorporates maket metal hydride cells that provide the highest energy density of any rechargeable cylindrical cell available. High performance is further assured through the integration of Anton/Bauer InterActive digital technology.
Equipped with an on-board fuel computer which montors energy input and output as well as critical operating characteristics and conditions. This data is communicated to the InterActive digital dotting. InterActive charger to ensure salety and optimize reliability. In addition, remaining battery capacity information is available by means of an LCD display on each battery and in the view-tinder of the most popular broadcast & professional camcorders.

Two-Position Power/Chargers

the DUAL 2701 (70 watt) and 2401 (40 watt) are sleek Inc DOAL 2201 (wait) and 200 (coloradina) are site urgged, economical two position Power/Charges that have all the teatures of interActive 2000 technology including DC camera output and LCD display. The DUAL 2701 will charge any Gold Mount ProPac balleries in two hours and Trimpacs in one Compact lightweight design nakes them the ideal for travel. They can also be upgraded with the Diagnostic/Discharge Module and/or with Expansion Modules to charge up to 6 batteries of any type.



A next generation internal focusing lens with the shoriest MDD and widest angle of any standard lens, the J (5ax88) IRS/IAS is a standard ENG lens that lets you shoot in tight or restricted areas at the closest imitimum object distance ever possible and capture more of the subject. It incorporates all the great features of IF+lenses including a built-in 2X extender, high MTF performance, Hi-UD glass, square lens hood and Can "Ergonomic Grip

J20ax8B IRS/IAS Excellent for ENG. sports and production. the J20ax8B

IRS/IAS lets you squeeze in shots from 8mm and still take you all the way out to 320mm with its built-in extender. Incorporates all IF+ features, plus is the only tens (besides the J9aX5 28 IRS/IAS) with aVari-Polar tens hood, enabling attached titters.

GLIDECAM V-16 AND V-20 **Camera Stabilization Systems**

The V-16 and V-20 allow you to walk, run, go up and down stairs, shool from moving vehicles and travel over uneven terrain travel over uneven terrain without any camera insta-bility or shake. The V-16 stabilizes cameras weigh-ing from 10 to 20 pounds and the V-20 from 15 to 26 Dounds. They are both perfect for shooting the type of ultra-smooth tracking shots that take your audience's and Client's breath away.~ instantly adding high pro-



duction value to every science. Whether you are shooting commercials, industrials, documentaries, music videos, news, or full length motion pictures, the Gidecam "V" series will take you where few others have traveled.



SD-12A System SD-12A System SD-12 pan and hit head 3518-3 Single stage ENG tripod with 100nm bowl 3363-3 Lightweight solid does reacting

calibrated floor spreader

SD-12D System SD-12 pan and lift head
 SD-12 pan and lift head
 S513-3 Two-stage ENG
 tripod with 100mm bowl
 S314-3 Heavy-duty
 Streader

calibrated floor spreader

The ultimate professional video battery and recommended for all applications. The premium heavy duty Digital Pro Pac cett is designed to deliver long life and high performance even under high current loads and adverse conditions. It's size and creates perfect shoulder balance with all camcorders DIGITAL PRO PAC 14 LOGIC SERIES NICAD BATTERY

14.4 60 Wart Hours 5 1/8 lbs Run time: 2 DIGITAL PRO PAC 13 LOGIC SERIES NICAD BATTERY

13 2v 55 Watt Hours 4 3/4 lbs. Run time: 2 hours @ 25 watts, 3 hours @ 17 watts

DIGITAL TRIMPAC

Extremely small and light weight, the Digital Trimpac still has more effective energy than two NP style slide in batteries. High voltage design and Logic Serles technology eliminate. the problems that cripple conventional 12 volt slide-in type batteries. The professional choice for applications drawing less than 24 watte

DIGITAL TRIMPAC 14 LOGIC SERIES NICAD BATTERY 14.4 v 43 Watt Hours. 2 3/4 lbs. Run time: 2 hours @ 20 warts. 3 hours @ 13 watts.

QUAD 2702/2401 **Four-Position Power/Chargers**

The lightest and slimmest full featured four po tion chargers ever, they can last charge four

Gold Mount batteries and can be expanded to Gold Mount batteries and can be expanded to charge up to eight. They also ofter power from any AC main in a package the size of a notebook computer and weighing a mere four tiss? Inte 40 watt 2401 can charge ProPacs in two hours and IrimPacs in one. Add the Diagnostic/ Discharge module and the OIJAD 2401 becomes an all purpose power and test sys-tem. The 70 wart QUAD 2702 has the module and is the utilizate indefessional nower system. the ultimate professional power system

www.am

15 60 27

Acknowledged to be the most advanced battery in the industry. the Logic Series DIGITAL batteries deliver the teature most requested by calleramen: a reliable and accurate indication of remaining battery power. HvTRON 50 Battery most and the series are series ar

Inder of the most popular broadcast & professional camcorder Special low voltage limiter prevents potentiality damaging overdischarge. Specifications: 14.4 V, 50 WH (Watt Hours) 5.3/4 x 3-1/2 x 2-1/4', 1.9 lbs (88kg) Typical runtime: 2 hours @ 25 Watts 3 hours @ 17 Watts

Duai 2702/2401



canradiohistory com



Classifieds Help Wanted

We delivered the first digital technology to America.

Help us deliver the latest.

Out of everyone trying to deliver digital television, Panasonic was the first to put this cutting edge technology into the hands of the American consumer. Now, we're moving onto the next challenge, and we have some exceptional engineering opportunities in Advanced TV/Video Product Development at our Technology Development Center.

TV/Video Sr. Engineers

Broaden your skill set by combining your engineering experience with technical marketing as you investigate and evaluate next generation TV/Video products and applications. Products include analog/digital TV, satellite, cable, STBs, cameras and recorders. Provide technical support and guidance to factories and marketing groups to plan and introduce new products. Qualified candidates will have a BSEE/BSCS and 4+ years' related experience with knowledge of MPEG-2. Excellent interpersonal and communications skills are essential.

In addition to an environment that's as innovative as our products, we offer competitive salaries and superior benefits. Please forward your resume including salary requirement to: Panasonic, NE Central Recruiting, One Panasonic Way, Panazip 3A-5, Secaucus, NJ 07094

FAX: (201) 392-6007 E-mail: mcdonnellb@panasonic.com

Please visit our website at www.panasonic.com/jobs

EOE, M/F/D/V. Pre-employment drug testing required



Matsushita Electric Corporation of America

MAINTENANCE ENGINEER

Move to Phoenix before winter begins! Join the AVR team and work for the fastest growing dealership in the southwest Mon, thru Fri, 8-5. We are looking for a candidate with the right attitude to repair and maintain broadcast level VTR's, cameras, and associated equipment. Experience should include 5 years in a station or dealership environment preferably with factory training on Sony, JVC, and Panasonic equipment. Generous salary, benefits, & 401K. Drug test required. Fax resume to J. 1. @ (602) 274-7416





If you were featured in this magazine - spread the news! Reprints have a proven positive effect on corporate image. Sign up for your encore performance today! Call Cherie Wood. Phone: (913) 967-7212 Fax: (913) 967-1900

EMP. OPPORTUNITY

Following positions available at African Satellite Television, a *new revolution in Television*: •Director of operations •Master Control operator •Edit operator •Edit operator •Producer •Anchor •Camera field & studio operator •Technicians •Sales/Marketing Must have a minimum of 3 years of experience. Please send resume to Human Resources Dept.

I North Washington Avenue

Bergenfield • NJ 07621

MAINTENANCE ENGINEER

Florida's sun and sand are calling you. WFTX-TV, the FOX affiliate in the Fort Myers market, is seeking a self-motivated Maintenance Engineer. Experience with station systems, component level repair, cameras. Odetics TCS2000, ¼". Beta, ENG and News experience a must. All new Digital-S news department. SBE certification and UHF experience are desirable. Second shift hours. Please send resume and salary requirements to: Ryan Steward. Chief Engineer. WFTX-TV, 621 SW Pine Island Road. Cape Coral, FL 33991. We are an equal opportunity employer.

CHIEF ENGINEER

UHF CBS affiliate with AM/FM seeks candidates with extensive experience in transmitter and microwave systems maintenance, including at least 5 years of experience in broadcast television station engineering management. AM directional experience a plus. Strong interpersonal skills are needed to manage engineering staff. This person will prepare and administer capital and operating budgets, and plan equipment purchases and installation. Send cover letter and resume to: Kendra Cooper, WMBD, 3131 N. University. Peoria, IL 61604. EOE M/F

MILLER FLUID HEADS (USA) INC. SALES HELP WANTED

Experience with TV News operations and TV production houses a must. Spanish language a plus. Possible opening on West Coast, in Midwest, or home based in New Jersey. If you're an enthusiastic self-starter, let's talk! Compensation commensurate with experience. Excellent benefits. Call or e-mail in confidence,

Art Kramer, President, Miller Fluid Heads Ph. (973)857-8300 E-mail MFHUSA@aol.com



	Page Number	Reader Service Number	Advertiser Hotline
Allen syionicsInc		26	516-581-6803
ASCA idio Video Corp		21	888-843-7004
Audio recision	15	5	800-231-7350
BAEC: mmunications Corp.	140	63	407-324-8250
BARC Comm.Systems	105	47	216-871-7617
BASE MITEC	101	65	888-295-5551
Beck. ⁴ -sociates		102	888-422-8600
Bever Ivnamic Inc	122	56	516-293-3200
B&H+ oto-Video	136-139	60,61	8(1)-947-9928
Canor		11,24	800-231-4388
Chyre /Probel	107	42	516-845-3871
Compunication Specialties .		38	516-273-0404
ConsetLaboratories		33	301-428-4010
ConsumerElectronicsMtg.A	ssn 129	52	703-907-7628
Digital Transport Systems		8	619675-1410
DNF Lidustries	108	43	818-252-0198
Dolbs abstrict		<u>))</u>	415-558-0200
DPS		36	800-775-3314
Drake Sutomation Ltd		18	
DTV93	110		
Duracell		37	800-548-5489
EMSc entitic Inc		30	702-888-9449
Extron · lectronics		50	714-491-1500
Fantozzi Company Inc		101	408-297-2700
Faroucija Laboratories			408-735-1492
GentrierCommunications		17	800-945-7730
Gepc		60	312-733-9555
Harris orp./BroadcastDiv			606-282-4800
Henry Engineering			626-355-3656
Hewlett Packard			800-452-4844
lkega ni			
Interter Publishing			800-288-8606
Jampre Antennas			916-383-1177
IVC Pr fessional Products .			800-IVC-5825
Leitch acorporated			800-231-9673
Lemo SA		29	707-578-8811
Major (chnologies			905-890-6338
Mizani a Technologies Inc		40	5143331772



WEST

Duars Hefner 52360 alodny Ave., Suite 108 Agoura Hills, CA91301 (818)~07-64~6 Fxx:(818)707-2313 E-Manaddress: dnheh er@worldnet.att.net

Sue Essantz 8095(ith Orange Drive Los Angeles, CA 90036 (213 - 33-9485) Exs(1:3)965-1059 E-Ma inddress: 76345.2624@compuserve.com

EAST

losh (vdon 335C urt Street, Suite#9 Brook vn, NY11231 (718)802-0488 Exx:(18)522-4751

EAST/MIDWEST Joanne Melton

75 Broadway, Suite 730 NewYork, NY10019 (212)333-4655 Fix:(212)459-0395

INTERNATIONAL

Richard Woolley Tony Chapman P.O.Box 250 Banhury, Oxon OX168YJU.K. +4410) 1295 278407 Fax:+44(0)1295278408 E-Mailaddress: richardwoolley@compuserve.com

IA	PA

Orient Echo, Inc. Mashy Yoshikawa 1101 Grand Maison Shimomiyabi-Cho2-18 Shinjuku-ku, Tokyo 162, Japan (3)+813235-5961 Fw:(3)+813235-5852

CLASSIFIED ADVERTISING **OVERLANDPARK,KS**

Brim Huber P.O.Box 12901 Overland Park, KS66282 (800)896-9939 (913)967-1732 Fax: (913) 967-1735

LISTRENTAL SERVICES

Lori Christie 9800 Metcalf Overland Park, KS66212-2215 (913)967-1875 Fxx:(913)967-1897



Brad Dick, Editor Steve Epstein, Technical Editor Deanna Rood, Senior Associate Editor Dana Guthrie, Associate Editor Jennifer Lowe, Group II Editorial Assistant Tom Cook, Senior Managing Editor

ART

Reader

Service

65 28

Advertiser Hotline

801556022

800.962-4287

650-526-1600

903-737-8478

8604349190

800635-SONY

8006355ONY

800-882-1824

Page Number

Sea Change 508-897-0100

 Sigma Electronics
 48
 23
 717-569-2681

 Snell & Wilcox Ltd.
 39-41
 32
 408-260-1000

 Storage Technologies Corp
 119
 54
 803 STORTEK

 Swager Communications
 140
 64
 800 968 5601

Tiernan Communications 13 14 619-587-0252

 Trompeter Electronics
 50
 25
 818-707-2020

 Video Accessory Corp
 124
 58
 8008210426

Winsted Corp. 63 27 800-559-6691

Mountaingate 43 - 34

Sennheiser Electronics II B

 Tektronix Inc.
 16-17

 Thomson Broadcast
 123
 57

Windows to the Web 135

MIT Inc.

Andrew Brown, Art Director **TECHNICAL CONSULTANTS**

Jerry Whitaker, Technical Program Consultant Eric Neil Angevine, *Provided Frogram Consulta* Fric Neil Angevine, *Broadcast Acoustics* John H. Battison, P.L., *Antennas/Radiation* John Kean, *Subcarrier Technology* Donald L. Markley, *Transmission Facilities* Harry C. Martin, Legal Larry Bloomfield, News Technology Editor

BUSINESS

Dennis Triola, Group Publisher Eric Proffitt, Marketing Coordinator Kathy Lewis, Advertising Coordinator Sandra Ferguson, Classified Adv. Coordinator Barbara Kummer, Circulation Director Leann Sandifar, Circulation Manager CustomerService: 913-967-1711 or 800-441-0294 PRIMEDIA Intertec Raymond E. Maloney, President and CEO Cameron Bishop, President Doug Coonrod, Corporate Art Director PRIMEDIA Information Group Curtis Thompson, President/CEO PRIMEDIA Inc.

William F. Reilly, Chairman and CFO Charles McCurdy, President Beverly C. Chell, Vice Chairman

MEMBERORGANIZATIONS

Sustaining Members of:

- Acoustical Society of America
- Society of Broadcast Engineers
- Society of Motion Picture and TV Engineers •
- Society of Cable & Telecommunications Engineers

Member, American Business Press **BPA**

International Teleproduction Society

Member, BPA International Affiliate Member,



BROADCAST ENGINEERING is edited for corptorate management, engineers/technicians and other management personnel at commercial and public TV stations, post-production and recording studios, broadcast networks, cable, telephone and satellite production centers and networks.

SUBSCRIPTIONS: Non-qualified persons may sub-Sobocht the following rates: United States and Canada; one year, \$55.00. Qualified and non-qualified persons in all other countries; one year, \$70.00 (surface mail); \$130.00 (air mail). Sub-scription information: P.O. Box 12937, Overland Park, KS 66282-2937.

Photocopy authorization for internal or personal use is granted by PRIMEDIA Interfec, provided that the base fee of U.S. \$2.25 per copy, plus U.S. \$00,00 per page is paid directly to Copyright Clearance Center, 222 Rosewood Dr., Danvers, MA 01923. The fee code for users of the Transac-tional Reporting Service is ISSN 0361-0942/1997 \$2.25+00.00. For those organizations that have been granted a photocopy license by CCC, a separate system of payment has been arranged. Prior to photocopying items for classroom use, contact CCC at (508)⁺⁵⁰-8400. For large quantity photocopy or reprint requirements contact Che-rie Wood, (913)967-7212. For microfilm copies call or write UMI, 300 N, Zeeh Rd., P.O. Box 1346, Ann Arbor, MI 48106-1346. Phone: (313)761-4700 or (800)521-0600,

©1998 by PRIMEDIA Intertec PRIMEDIA All rights reserved. Intertec

BROADCAST ENGINEERING (ISSN 0007-1994) is published monthly (except semi-monthly in May and December) and mailed free to qualitied persons by PRIN 1 DIA Interfec, 9800 Metcalf, Overland Park, KS 66212-2215. Periodicals postage paid at Shawnee Mission, KS, and additional mailing offices. Canada Post international Publications Mail. (Canadian Distribution) Sales Agreement No. 0956295. POSTMASTER: Send address changes to Broadcast Engineering, P.O. Box 12902, Overland Park, KS 66282-2902. CORRESPONDENCE: Editorial and Advertising: 9800 Metcall, Overland Park, KS 66212-2215. Phone: 913-341- 300; Edit. Tax: 913-967-1905, Advert. Tax: 913-967-1904, © 1998 by PRIMEDIA Interfec. All rights reserved

October 1998



Lousy DTV PR

BY PAUL MCGOLDRICK

t's hard to beneve the out of San Francisco's Twin Peaks neighbort's hard to believe the Sutro Tower in hood is 26 years old. It is harder still to recognize how our understanding of seismic events on structures has changed during that time. As engineers, we have some of the toughest test levels around. Lawyers, of course, have the lowest pass grades — in court rooms, half of them lose. Even doctors are allowed to have patients die occasionally. Yet engineers are not allowed to build a bridge that falls down or an appliance that fries you.

However, seismic engineering does include a touch of the *emper*or's new clothes. We are told a particular structure is designed to withstand an X-point-Y quake, and we have to believe it. When an event of that magnitude comes along, and the whole thing folds, the seismic engineers say, "Oops, but we know better now."

A concern regarding broadcast towers is that steel structures don't appear to behave as was thought 20 years ago. Based on recent quakes in Mexico and Japan (Kobe), it appears that the elastic swaving of a

tall steel structure can actually build to a whiplash, causing tower parts to break off and go flying. If the tower actually finds resonance for any length of time, it *will* come down.

Residents in the fall zone of Sutro call it Godzilla. Despite this, it has always struck me as a fine-looking structure with its three legs climbing to a neat waist-effect before rising to the steel towers that carry the antenna loads. The antenna loads look even, although the actual mounting is strange — two cross beams way up there with the antennas guyed to them.

So what's the fuss?

I would hazard a guess that if Sutro were proposed today, it would, literally, not get off the ground. Environmentalists would stop it, local residents would stop it and those voted into office in the city would not fight for it. Yet many of those people, who would worry today about this type of structure being newly built, deliberately moved into the fall zone of the current structure, putting their fears in the background and the wonderful views from their peaks into the foreground. (Of course, most of the time you are in the clouds up there, with the Bay's natural air-conditioning sweeping in at night and much of the day.) To the extent that people made that choice with open eves, I have no more time for the com-

plaints about Godzilla than I do about people who move into a house on an airport flight path or in a flood plain. But now it may be time to listen.

After 26 years, the owners of Sutro (a cooperative of Bay broadcasters) want to add a small item to the structure: a DTV antenna. That isn't really surprising, and they are in a bit of a hurry

because of the FCC timetables. They want to add a horizontal antenna that is 125 feet long with a three-foot crosssection and, by the way, weighs 12 tons (the *Examiner's* numbers).

Of course, such a responsible party would surely have its paperwork and tests neatly tied up before moving another ounce onto the tower. Right? Wrong. The dynamic analysis that needs to be done with the new antenna on board will take place in February 1999. The new antenna goes up in November 1998 so DTV transmissions can start on schedule. Without a doubt, that analysis can be done more easily, and cheaply, with the antenna in place. But I am blown away by the notion that the owners of this high-visibility tower are going about an installation the way you might expect an operator to proceed when the only thing in danger is his own transmitter shack and a few cows. I am even more surprised that any insurance carrier will give the owners coverage in the interim period.

This installation is being done with the permission of city hall, the mayor and supervisors. Mayor Brown is reported to have attended, briefly, a meeting with residents back in February 1998, where he posed the question, "Who owns the tower?" The residents responded, as prompted, "The media owns the tower." "That's not," said Brown, "an industry I want to take on at this time." Mayor Brown, who gets it every which way from the media because of how they perceive he likes to "own" the whole city, certainly doesn't want any more of the same in a reelection year. It is nice to hope that telling Sutro to do it right would not result in even more of the same for Mayor Brown.

Paul McGoldrick is a freelance writer and industry consultant based on the West Coast.



Serial Digital Routing.

1111111

Announcing the Only Serial Digital Routing Switchers with Looping Video Inputs!

Meet the RS-12D family of serial digital routers-the only switchers with passive looping video inputs! The RS-12D lets you monitor signals and then redirect them-without signal degradation.

///////

VIDEOTER

The RS-12D family is full of values. Standard features of the RS-12D family include twelve looping video inputs, two 601 outputs, high quality relegendable switches, serial communications, remote, and GPI ports, joy stick override, and the ability to pass embedded audio. Analog monitoring of video is optional.

The RS-12D family is just another example of Videotek products that solve your problems at prices that make sense. As a Zero Defects company, we're committed to delivering the highest quality in the industry. Every product carries a five year warranty. And those are the kind of family values everybody can agree on.

1111111

Meet the rest of the RS-12D Family:

- RS-12DV for Video Only
- RS-12DVA for Video and Analog Audio
- RS-12DVB for Digital Video and Digital Audio (AES3-1D) on BNC Connectors
- RS-12DV/EAM for Digital Video with embedded audio plus analog audio monitoring.

Premium Quality, Intelligent Design, Smart Price...That's Videotek.



Five Year Warranty ISO-9001 Certified ///////

///////

111111

RS-12DV

VIDEOTER

RS-12DVA

VIDEOTER

RS-12DVB

RS-12DV/EAM

243 Shoemaker Road, Pottstown, PA 19464 Toll Free: (800) 800-5719 (610) 327-2292 Fax: (610) 327-9295 Visit us on the Worldwide Web: www.videotek.com

Circle (2) on Free Info Card

The world may never agree on standards.

ECAM

That's no problem for integrator.

And you won't need to call The World Bank.

The Integrator[™] combines multiple signal formats, both analog and digital, to give you a world of options. In a single 4, 6 or 8RU frame, Leitch integrates your custom combination of analog video, serial digital video (coax or fibre with automatic re-clocking and equalization), 1.5 Gb/s high definition (16x16 version only) and analog audio. The Integrator gives you deterministic, fieldaccurate switching in an architecture that offers dual outputs and (individually configurable) serial ports; redundant hot-swappable power supplies and control logic; and field expandability from 32x32 to 128x64. With Integrator control you also get flexible soft-matrix partitioning of hardware matrices, crosspoint restriction and virtual mapping, protection and locking.

The Integrator is everything you need in a router. And that's something the world can agree on! www.leitch.com



Europe +44 (0) 1256-880088 • Australia +61 (2) 9939-3355 • Japan +81 (3) 5423-3631 • Brazil +55 (11) 867-0218

Circle (3) on Free Info Card

www.americanradiohistorv.com