




FM: BRINGS LIFE TO YOUR EARS



If you're wise, you won't purchase a demodulator until you read this free paper.

You learn a lot while spending five years and several hundred thousand dollars in a research and development program. And, when you tell your story, wise people listen.

DYNAIR has included a wealth of original information about demodulators in an 8-page paper called "Facts About Television Demodulators." We think that you will find it very informative, particularly if you are planning a system which involves the pickup of off-the-air signals.




At first thought, it would appear to be a relatively basic design task to engineer a demodulator. Logically, it is often related to the tuner, IF and detector portions of a standard television receiver. However, it is one thing to design a demodulator which is acceptable for driving an ordinary viewing monitor and entirely another thing to design a demodulator which will be acceptable for testing purposes or for the regeneration of broadcast quality television signals. The demodulator portion of even the most sophisticated commercial television receiver

would prove highly inadequate for applications such as those mentioned earlier in terms of sensitivity, stability and the amount of distortion introduced in the process of demodulation.


Until recently, the only available demodulators were of vacuum-tube vintage. These were designed years ago for monochrome applications; however, the complex NTSC color signal and its critical phase relationships require a much more sophisticated approach.

DYNAIR has been involved in a continuous research and development program on the color demodulator problem. After experimenting at great length with virtually every known approach to demodulation, a design was arrived at which contains many new and unique circuits, particularly in the areas of trapping, the control of envelope delay and other distortions and signal restoration. The design is now a product and, at this writing, a large quantity of the units are in the field, performing to industry standards.

The paper we are offering describes many of the problems we encountered



Circle 100 on Reader Service Card



in designing the first quality solid-state color demodulator. The product is also briefly described, along with the many problems it will solve for the cable systems and broadcast engineer.

Shouldn't you add it to your information file?

It's yours for the asking.

DYNAIR
DYNAIR ELECTRONICS, INC. 6360 Federal Blvd. • San Diego, Calif. ZIP 92114 • Phone (714) 582-9211
Please send me a free copy of "Facts About Television Demodulators."
NAME
TITLE
COMPANY
ADDRESS
CITY
STATEZIPNO

DAVEN

MEASUREMENTS

Divisions combine to form

EDISON ELECTRONICS DIVISION

McGraw-Edison Company

Now you have two great teams pooling their experience, thinking, and resources; two new product groups with single source responsibility and efficiency integrated in Daven's Manchester, N. H. plant:

The Components Group produces switches, wirewound resistors & networks, and delay lines.

The Measurement and Broadcast Products Group manufactures audio equipment, audio/video & RF attenuators, and communications and laboratory test equipment.

All products will continue to bear the Daven and Measurements trade names, backed by 79 years of expertise in their specialized fields.

_ook to the Edison Electronics Division for announcements of even greater technological importance. You can reach either group at Manchester, N.H., 03101, 603/669-0940; TWX 710-220-1747.



Dipswitch Rotary Switches





Delay Lines





Precision Electronic Test Equipment





Resistors and Networks





Broadcast Equipment.



BROADCAST MANAGEMENT/ENGINEERING



Cover: The variety and sound of life: FM, by Sudduth.

James A. Lippke Managing Editor: **Thomas Whyatt** Technical Editor Thomas R. Haskett Art Director: Karen Weinstein Editorial Director: George Rostky Production Manager: Arline G. Jacobs Production Assistant: Rosalind Leifer Research and Circulation Manager Irene Chervin

Editor:

Marketing Services Manager: Lorraine De Camille President:

Ralph E. Richardson

Mactier Publishing Corp.

820 Second Ave., New York, N.Y. 10017 212 661-0450

Also publishers of:

BROADCAST EQUIPMENT BUYERS GUIDE EEE

ELECTRO-PROCUREMENT



BM/E, Broadcast Management/Engineering, is published monthly by Mactier Publishing Corp. All notices pertaining to undeliverable mail or subscriptions should be addressed to 820 Second Ave., New York, N.Y. 10017. BM/E is circulated without charge to those responsible for station operation and for specifying and authorizing the purchase of equipment used in broadcast facilities. These facilities include AM, FM, and TV broadcast stations; CATV systems; ETV stations, networks and studios; audio and video recording studios; consultants, etc. Subscription prices to others: \$15.00 one year, \$25.00 two. Copyright © 1971 by Mactier Publishing Corp., New York City.

Controlled Circulation postage paid at Duluth, Minn.

- **Broadcast Industry News**
- 10 Interpreting the FCC Rules and Regulations

SPECIAL SECTION: FM

- **Most Popular FM Equipment** 14
- **Quad Discs Vie For Approval** 16
- 19 FM Success: Specialize; Stay Consistent
 - Make It Unique; Work It Out
- 20 FM Success? **Finances Gloomy But Binaural's Back**
- 23 **An Automatic Color Camera** CM/E Magazine—Inserted for cable readers only.
- **Broadcast Equipment**
- 32 Crosstalk
- Sale of the Month
- 42 From the Editor

MANAGEMENT:

What's in BM/E for managers? Don Kennedy's success story, page 19. He got a 30-fold return on his FM investment in ten years. . . . Ray Nordstrand's report, page 19. He built his fine arts station into the biggest revenue producer in Chicago FM. Both men give point-by-point details. . . . A BM/E rundown on the FCC's AM and FM financial statistics, page 20, gives you something to compare your own figures with. . . . What else interests you? Binaural sound, page 20, is fully compatible, today, and gives two channels the sound (almost) of four. ... FCC Rules (page 10) goes into the problem of fraudulent billing. . . . An automatic color camera arrives (page 23).

ENGINEERING:

What's in BM/E for engineers? Results of an NAFMB survey (page 14) demonstrate the popularity of FM equipment types across the country. . . . Two compatible quad discs have been developed, FCC-approved experiments in FM quadcasting have begun, and BM/E's usual close coverage of four-channel brings you up to date (page 16'. . . . Marconi's new automatic color camera may save set-up time and simplify color balancing; it'll be at NAB, but why wait? See page 23. . . . Binaural recording, page 20, can make the most effective use of twochannel sound—right now—and it's compatible. . . . Also, don't forget the new equipment, page 27.

IF YOUR 1971 PLANS INCLUDE

AUTOMATION SYSTEMS

For MCR Switchers For Routing Switchers For Machine Control



SWITCHING SYSTEMS

For Production Studios For A/V Routing For Pulse Delegation



PROCESSING SYSTEMS

For Transmitters For Remote Signals Helical Scan VTR



SYNC/PULSE SYSTEMS

Sync Generators SYNAC Systems Pulse Distribution Amps.



Or Other Television Line And Terminal Equipment

THEN LOOK TO THE GRASS VALLEY GROUP, INC. FOR YOUR EQUIPMENT REQUIREMENTS

THE GRASS VALLEY GROUP, INC. &&

FOR ADDITIONAL INFORMATION, CONTACT GRAVCO SALES, INC.

6515 Sunset Blvd. LOS ANGELES, CALIF. GREAT NECK, N.Y. (213) 462-6618

Station Plaza East (516) 487-1311

1312 West Northwest Highway ARLINGTON HEIGHTS, ILL. (312) 394-1344

2626 Mockingbird Lane DALLAS, TEXAS (214) 352-2475

1644 Tullie Circle, N.E. ATLANTA, GEORGIA (404) 634-0521



Public Dividend, Commercial Substitution and Distant Importation Excoriated. What Next for CATV?

Authors who get nothing but rejection slips often develop an inferiority complex. If this were always true the FCC authors of that sterling bit of prose familiarly known as either the Public Dividend (PD) plan or the Commercial Substitution (CS) plan (officially tagged Second Further Notice of Proposed Rule Making, Docket No. 18397-A) would drop dead from mortification.

Reams of comments on the PD/ CS plan have been filed. The CS portion has no takers except for the NCTA. The PD five percent fee was embraced, with reservation, by some CATV interests as a suitable price to pay for being able to import distant signals into major markets, Most, including broadcasting interests, rejected both notions including distant importation.

Lee G. Lovett of Pittman Lovett Ford Hennessy and White characterized the PD plan before the California CATV Convention recently as the Commission's "maiden voyage into the area of major social reform." He saw the effort as a marked departure from the traditional regulatory functions into a "current ultimate in endeavoring to serve the public.

The reason for the PD plan on the part of the FCC, in Lovett's view, is that the Commission basically feels CATV fails to perform a meaningful social purpose. If this were not its view, Lovett reasons. they would not have asked CATV to bargain away ten percent or more of its revenues to support ETV and copyright holders, to substitute commercials for the gain of the local uhf station, to provide free channels, and to perform other social purposes such as local origination.

The comments filed to date indicate that CATV owners themselves do not want to be legislated or regulated into social responsibilities. The CATV industry by and large views the FCC proposals on multi-channel capability, provision for two-way services and demands

for origination as premature. Basically, all that cable really wants is a chance to move in the major markets in exchange for compulsory

copyright fees.

Those who fear CATV expansion as injurious to free broadcasting have submitted volumes of information to scare the FCC back into its posture of broadcaster protectionism. The Association of Maximum Service Telecasters (MST) zeroed in with an attack on the FCC July 1970 staff study "The Economics of the TV-CATV Interface" which suggests that the reduction in audience viewing due to CATV carriage of four distant signals would not be more than 13 to 20% in typical three- and four-station markets.

MST says the FCC staff assumptions are erroneous because dilution will be greater than that predicted for two reasons: I most CATVs will carry more than three local, three independent plus one ETV signal (3+3+1)—they will also carry other overlapping Grade B signals; 2 many viewers in the outlying districts of a local station's ADI will be receiving additional off-the-air signals from adjoining markets.

Furthermore, MST says, for communities lying beyond the 35mile zone, CATV systems will be free to carry unlimited distant signals and can be expected to do so.

The FCC staff study assumed a floor of at least 74% audience for local stations in CATV homes. MST says the share could be easily 60% or less, even if full, same-day non-duplication protection prevails.

Such a low base would mean unprofitability for many stations (perhaps as many as 215) MST said. and would therefore threaten free TV. It also claimed the FCC's staff assumption that CATV will penetrate only 25% of a community in three or four years and not more than 50% in the long run is erroneous. MST says 60% might be expected.

MST also argued that uhf will

not operate under the handicap (tuners, power, etc.) assumed by the FCC and will not be helped as much in the local area as claimed.

However, Kaiser Broadcasting, a big uhf operator, saw cable as a very definite aid to local uhf and the public. But Kaiser was afraid of unlimited importation of TV signals as a means of stimulating cable growth. Rather, it proposed a direct CATV subsidy as a means to growth and suggested the TVA as a model.

The NAB urged that all proposals for unlimited CATV importation be dropped. It urged that meaningful regulation on importation by CATVs of radio signals be adopted to protect them from "unequal" competition. It also said program exclusivity of local TV stations had to be maintained.


The NAB took a dim view of the public's interest in public affairs programming and said local programming effort by stations would be undercut if distant signals were available for viewing.

Copyright protection is essential, everyone agrees. Copyright owners told the FCC that CATV operators in the top 75 markets should negotiate for programs as do broadcasters (compulsory licensing should apply to smaller markets). The fee of 0.7% per station was generally argued as insufficient.

The more conservative formula of 3+1+1 was found acceptable for smaller markets by many and both MST and NAB said this should be the basis of adequate service everywhere including the major markets. If a new local independent station came on the air at a later time, it should be substituted for the distant one.

What will the FCC do in the face of all of the conflicting and contradictory evidence and advice it has received? Will they rethink the whole situation as suggested by Kaiser and others? Lovett, in his California speech, suggested as one of several alternatives (CM/E,Dec. 1970, p. 3), a new allocation table taking into account CATV.

He points out that the present table of television allocations includes only vhf and uhf. CATV could now be directed to serve as a third outlet for local expression. Under this plan, according to Lovett, a grid of uhf's throughout the U.S. could be plotted to provide service to rural areas as well as urban areas. Uhf stations could be assured of viable operation by assigning each uhf station to enough CATV systems (even beyond the uhf's service area)



COMPACT, SOLID-STATE

waveform monitor

from TEKTRONIX



The Tektronix 528 Waveform Monitor is ideally suited for monitoring waveforms from camera outputs, video system output lines, transmitter video input lines, closed-circuit TV systems and educational TV systems. This compact instrument requires only $5\,\%$ inches vertical and $8\,\%$ inches horizontal mounting space. Low power consumption (48 watts) and long-term reliability are achieved by using all solid-state circuitry.

Either of two video inputs, selectable from the front panel, may be viewed on the 8 x 10-cm screen. The video signal being displayed is provided at a rear-panel connector for viewing on a picture monitor.

Calibrated, 1-volt and 4-volt full scale deflection factors provide convenient displays of typical video and sync signal levels. A variable control provides uncalibrated full scale deflection factors from 0.25 volts to 4.0 volts. FLAT, IRE, CHROMA, and DIFF GAIN vertical amplifier response positions permit rapid observation and measurement of waveform characteristics. A slow-acting DC Restorer maintains a constant back porch level despite changes in signal amplitude, APL or color burst and may be turned off when not needed. This switch and other infrequently used operating controls are conveniently located behind a front-panel hinged door.

Sweep niodes are: 2 V SWEEP (two field), 2 V MAG SWEEP (expanded two field), 2 H SWEEP (two line) and 1 μ s/div SWEEP (calibrated sweep with accuracy within 3%). Internal or external sync is salectable. Provision is made for YRGB and RGB displays. Nominal 1-volt drive for picture monitor is provided on rear panel.

This lightweight waveform monitor converts to a portable unit for field service applications by simply adding an optional protective cabinet. An optional Rack Adapter permits side-by-side mounting of two 528's.

Your Taktonix Field Engineer will demonstrate the 528 on your premises at your convenience. Please call him, or write Tektronix, Inc., P.O. Box 500, Beaverton, Oregon 97005.

528 Waveform Monitor	\$890
528 Mod 147B (with protective capinet for out-of-rack applications)	\$9 20
Rack Adapter for mounting two 528's side-oy-side (016-0115-02)	\$ 95

U.S. Sales Prices FOB Beaverton, Oregon

Available Through Our New Leasing Plan



Tektronix, Inc.
committed to technical excellence

Circle 103 on Reader Service Card

Perfect your CCTV system with COSMICAR® lenses



TV-COSMICAR-EE 25mm F/1.4

The TV-COSMICAR-EE 25mm f/1.4 is a high-speed EE lens specially designed for 1" vidicon cameras. It maintains image luminance 100 lx against subject brightness between LV11~17 (280 ~18,000 cd/m²), about 1,500~96,000 The automatic electric-eye diaphragm closes down completely when subject brightness exceeds approx, LV20 (144,000 cd/m²), 768,000 lx. When the camera is switched off and not in operation, the automatic diaphragm closes down, completely shutting off the light for protection of the vidicon camera. The "EE-OPEN" switch on the lens controls the operation of the diaphragm. When it is turned to "EE," the diaphragm operates as fully automatic electric-eye; when it is turned to "OPEN," the diaphragm stays fully open.

Be sure to get the finest image recording results with quality Cosmicar lenses.



COSMICAR OPTICAL CO., LTD.

424, Higashi-Oizumi, Nerima-ku, Tokyo, Japan Cable Address: "MOVIEKINO TOKYO" Circle 126 on Reader Service Card to give the uhf a cost per thousand that would be competitive with vhf. Lovett says such a plan would give all rural and urban areas adequate service via CATV and off-air reception and would eliminate any question of unfairness to uhf.

The editors of TV Digest suggest the final solution will probably turn out to be a "judgment call" involving political and social decisions made by the Commission, Congress and the courts.

Some savants are now saying the copyright issue will not be settled by Congress in 1971. The FCC implies in Docket 18397-A that it will take action even if a Congressional resolution is not forthcoming "after an appropriate period." There does seem to be concurrence behind one FCC possibility to take place now without waiting for Congressional action: Thaw the freeze to the extent of allowing 3+1+1 signals in all markets immediately, leaving copyright fees to be negotiated between the copyright holders and CATV operators.

Commission gets rolling

FCC activities are beginning to pick up as Thomas J. Houser starts his (possibly short) term, which may be only the six months of Robert Wells term which Wells left behind when he began his own full term. The scheduled replacement of Houser by Representative Charlotte Reid (R, Ill.) has lost some of its original certainty, now being rated as merely probable. Some of the smaller items the Commission has gotten out of the way in the last month:

- Committee assignments have given Robert Wells responsibilities in Defense, Interagency Civil Defense, and Interagency Emergency Planning; Dean Burch heads committees for Space, Telephone and Telegraph, and the International Association of Regulatory Utility Commissioners; for Robert E. Lee, assignments are to the Radio Technical Commission for Aeronautics, and the Interagency Group on International Aviation; assigned to H. Rex Lee is the Educational Communications Committee; to Robert T. Bartley goes the Radio Technical Commission for Marine Services.
- Filing deadlines for comments have been extended—to April 16, 1971 for comments on the one-to-a-market (Docket 18110) proceeding; to May 17 for comments in the

Continued on page 37



Cartridge Tape Supermarket!

Here's a one-stop shopping center for the most and best in broadcast quality cartridge tape equipment— a SPOTMASTER supermarket of variety and value.

Just check the boxes and send us this advertisement with your letterhead. We'll speed complete information to you by return mail.



Single-Cartridge Equipment

Ten/70 Record-Play Record-play & playback models, compact &

rack-mounted

- ☐ The incomparable Ten/70
- ☐ The classic 500C
- The economical 400 (frem \$415)
- Stereo models
- Delayed programming models



Multiple-Cartridge Equipment

- Five Spot (5-cartridge deck)
- ☐ Ten•Spot (10-cartridge deck)

Versatile Five - Spot

Cartridge Tape Accessories

- ☐ Tape cartridge winder
- ☐ Calibrated tape timer



Remole controllers

Cartridge racks

(wall, floor & table top models)

Degaussers (head demagnetizers &

cartridge erasers)

- ☐ Telephone answering accessory
- Replacement tape heads
- Adjustable head brackets
- Head cleaning fluid
- ☐ Alignment tape
- Bulk tape (lubricated, heavy duty)



☐ Tape tags
☐ Cartridges, all sizes, any length tape (or empty).

no minimum order lowest prices

Cartridges: All Sizes

The nation's leader in cartridge tape technology can fill your every need, quickly and economically. That's how we became the leader. Write:

BROADCAST ELECTRONICS, INC.

A Filmways Company
8810 Brookville Rd., Silver Spring, Md. 20910
(301) 588-4983



Model RE50 omnidirectional dynamic \$100 list. Model RE85 lavatier dynamic \$133 list. Less normal trade discounts.

Introducing two microphones that aren't "microphonic". That are unexcelled for hearing air-borne sounds, but shrug off contact noises. The new hand or stand RE50 and the lavalier RE85 dynamics.

Small, light, and just barely larger than the smallest microphones of their type. Yet both use a unique double-wall construction that is more effective in reducing microphone noise than any other we have tested.

Let's look into the RE50 first. A cutaway shows that inside each RE50 nestles the familiar 635A, case and all. It's shockmounted at top and bottom to the outer case. Even the connector is isolated from the actual microphone. And the problems of mass and resonance have been worked out (with the aid of our computer) so that contact noises and cable rustling never reach the Acoustalloy* diaphragm.

The result is remarkable isolation from all but air-borne sound, even in hand-held applications where microphone movement is uncontrolled. And when you add the extra protection of the built-in Acoustifoam* blast and pop filter, this is one of the quietest omnidirectional microphones

you can find. Yet response, output level, and polar pattern are essentially the same as the 635A (one of the most popular professional microphones of all time).

But if noise can be a problem with hand-held and stand microphones, it is a plague to lavalier types. Clothing rustle, cord noise, and accidental contact with hard surfaces are common troubles. Except with the new RE85. Again, we have created a microphone within a microphone. But we've gone even farther. A special low-noise grille, for instance. And even the hard, smooth paint finish was chosen to reduce small rubbing noises.

The result is virtually noise-free operation even with inexperienced performers. And at no expense to sound quality. Like all E-V lavaliers, output of the RE85 is peak-free and natural. Each RE85 comes complete with neck cord, tie clip, and a belt clip to help control the cable. The RE50 is supplied with a Model 300 stand clamp.

Both the RE50 and the RE85 are now available at your E-V microphone head-quarters. In this noisy world, it's a relief to know that help has quietly arrived.

*E-V Trade Mark

ELECTRO-VOICE, INC., Dept. 211EM 614 Cecil Street, Buchanan, Michigan 49107



A SUBSIDIARY OF GULTON INDUSTRIES, INC.

high fidelity systems and speakers • tuners, amplifiers, receivers • public address loudspeakers
• microphones • phono needles and cartridges • aerospace and defense electronics



Fraudulent Billing

In 1965, the Federal Communications Commission adopted rules specifically prohibiting fraudulent billing practices by AM, FM, and TV static n licensees.1 As then formulated, the rules were directed specifically at "double-billing." The practice consists of misrepresentations to a manufacturer, distributor, advertising agent, or other party, that the quantity, content, or amount charged for cooperatively sponsored advertising was different from that actually agreed upon by the station and the local advertiser.

The Commission noted that most "double-billing" is designed to deceive and defraud manufacturers into paying a larger share of a local dealer's cooperative advertising expenditure than that originally stipulated in agreements with local dealers. But the Commission also stated that some manufacturers have reimbursed a dealer for a cooperative advertising bill which the manufacturer knew to be inflated or ficticious. Such a scheme violates the Clayton and Robinson-Patman Acts.² These acts make it unlawful for a manufacturer or distributor engaged in commerce to give discriminating discounts, rebates, or advertising allowances to its dealers. If such violations are found to exist, the Federal Communications Commission will refer its findings to the Federal Trade Commission for appropriate action. It is obvious that participation by a broadcast licensee in a scheme to violate a Federal statute reflects seriously upon the licensee's qualifications.

1965 Rules

In essence, the 1965 rules provided that "No licensee or . . . station shall knowingly issue to any local . . . advertiser any affidavit . . . which contains false information concerning the amount actually charged by the licensee for the broadcast advertising for which such affidavit . . . is issued, or which misrepresents the nature, content or quantity of such advertising.'

1970 Amendment

To make the rule more clearly applicable to all fraudulent billing situations, an amendment has recently been adopted.

Prior to May 1970, the fraudulent billing rules were primarily directed, as noted above, to "double-billing" situations. However, early in 1970 a broadcast licensee filed a petition for rule-making to amend the fraudulent billing rules. The intent was to prohibit the issuance of "bills" or statements by licensees misrepresenting (a) the time or the day on which spot announcements were broadcast or, (b) the number of announcements which

were broadcast. It was asserted that such provisions were necessary to cover all situations and ban the issuance of any fraudulent bills.

In adopting the amendment, the Commission declared:3

We agree with . . . the strong public interest factors supporting the prohibition of misrepresentation by licensees in any and all billing practices. Any such misrepresentation certainly reflects adversely on the qualifications of a licensee and, to a degree, on the industry as a whole. The public interest, convenience and necessity clearly require reasonable ethical business practices . . . specifically on the part of individual broadcasters.

The new rule and its sanctions

The amended rule regarding fraudulent billing practices is found in Section 73.1205 of the Commission's Rules, and reads as follows:

Fraudulent billing practices-No licensee of a standard, FM or television broadcast station shall knowingly issue to any local, regional or national advertiser, advertising agency, station representa-tive, manufacturer, distributor, jobber or any other party, any bill, invoice. affidavit or other document which contains false information concerning the amount actually charged by the licensee for the broadcast advertising for which such bill, invoice, affidavit or other document is issued. or which misrepresents the nature or content of such advertising, or which misrepresents the quantity of advertising actually broadcast (number or length of advertising messages) or the time of day or date at which it was broadcast. Licensees shall exercise reasonable diligence to see that their agents and employees do not issue any document which would violate this section if issued by the licensee.

The Commission has imposed harsh sanctions on those broadcasters who violate this rule. For example, stations wpga and wpga-fm, Perry, Georgia, were recently ordered to forfeit \$7,500 for willful and repeated violations of the fraudulent billing rule.4

A \$10,000 forfeiture was imposed on another licensee for fraudulent billing practices, broadcasting a lottery, and several other violations. However, the Commission ominously noted that the fraudulent billing violations alone justified the forfeiture.5

Licensees also face the possibility of license revocation for fraudulent billing practices. Therefore, all broadcasters are admonished to carefully avoid any billing practices which might be construed as fraudulent.

Continued next page

^{1.} Report and Order, Docket No. 15396, October 20, 1965.

¹⁵ U.S.C. 13. Memorandum Opinion and Order, RM-103, May 13, 1970; 19 RR

^{4.} Perry Radio, Inc. 16 RR 2d 524 (1969)

^{5.} Lawrence Broadcasters, Inc. 14 RR 2d 1 (1968).



Now...Belar. Belar is the only company that has the necessary type approvals on all three monitoring systems. Belar accuracy permits use of the maximum power allowable and maximum power means maximum profit. Add to this that all Belar equipment is immediately available.

Isn't it time you stopped running around and finally settled for a company that can handle all your frequency and modulation monitoring needs? Contact Arno Meyer . . . he'll show you the way.



BELAR ELECTRONICS LABORATORY, INC., DEPT. BM 21 BOX 83, UPPER DARBY, PA. 19084 • (215) 789-0550

Circle 105 on Reader Service Card

The Commission, in Public Note FCC 70-513, has set forth examples of various (but not all-inclusive) fraudulent billing practices. Some of these examples follow:

1. A licensee issues a bill or invoice to a local dealer for 50 commercial spots at a rate of \$5 each for a total of \$250. In connection with the same 50 commercial spots, the station also supplies the local dealer or an advertising agency, jobber, distributor, or manufacturer of products sold by the local dealer, another affidavit, memorandum, bill, or invoice. The latter document indicates that the amount charged the local dealer for the 50 spots was greater than \$5 per spot.

Interpretation: This is fraudulent billing. The inflated bill tends to deceive the manufacturer, jobber, distributor or advertising agency as to the amount actually charged and received by the sta-

tion for the advertising.

2. A licensee issues a bill or invoice to a local dealer for 50 commercial spots at \$5 each. The bill, invoice or accompanying affidavit indicates that the 50 spots were broadcast on behalf of certain cooperatively advertised products. However, some of the spots did not advertise the specified products. Instead, they were used by the local dealer solely to advertise his store, or to advertise products for which cooperative sponsorship could not be obtained.

Interpretation: This is fraudulent billing, even though the station actually received \$5 each for the 50 spots. By falsely representing that the spots advertised certain products, the licensee has enabled the local dealer to obtain reimbursement from the manufacturer, distributor, jobber or advertising agency for advertising which was not actually broadcast.

3. A licensee sends, or permits its employees to send, blank bills or invoices bearing the licensee's name or call letters, to a local dealer or other

party.

Interpretation: A presumption exists that the licensee is tacitly participating in a fraudulent scheme which enables a local dealer, advertising agency or other party to deceive a third party as to the advertising rate actually charged by the licensee. The local dealer can thereby collect more advertising reimbursement than that specified by the agreement between the third party and the local dealer. It is the licensee's responsibility to maintain control over the issuance of bills and invoices in the licensee's name, to make sure that fraud is not practiced.

4. A licensee submits bills or invoices to an advertising agency, station representative, or other party indicating that licensee's rate per spot is \$50. However, the licensee actually receives only \$5 or \$10 per spot in actual payment from the agency, representative or other party. The licensee claims that the remaining 80 or 90 percent of its original invoice has been deducted by the agency as "commission" and therefore no "double billing" is involved.

Interpretation: This is fraudulent billing. The agency discount does not customarily exceed 15 percent. Therefore, supplying agencies with bills and invoices which indicate that the licensee is charging several times as much for advertising as he actually receives, constitutes participation in a fraudulent scheme.

5. A licensee submits a bill or invoice to a local dealer or other party for 50 commercial spots at \$5 each for a total of \$250. However, the bottom of the bill or invoice carries an addendum, so placed that it may be cut off without leaving any indication that it had been attached. The addendum specifies a "discount" to the advertiser based on volume, frequency or other consideration, so that the amount actually billed at the bottom of the page is less than \$5 for each spot.

Interpretation: The preparation of bills or invoices in such manner seems designed primarily to enable the dealer to deceive a cooperative advertiser as to the amount actually charged for cooperative advertising. This practice raises a presumption that the licensee is participating in a

"double billing" scheme.

6. A licensee submits a bill or invoice to a local dealer for 50 spots involving cooperative advertising of a certain product or products at a rate of \$5 each, and actually collects this amount from the dealer. However, as a "bonus" the licensee "gives" the dealer 50 additional spots in which the product or products named on the original invoice are not advertised. Thus the dealer actually obtains the benefit of 100 spots in return for payment to the station of the \$250 billed for the 50 cooperative spots.

Interpretation: If the 50 "bonus" spots were broadcast as the result of any agreement or understanding, expressed or implied, that the dealer would receive such additional advertising in return for contracting for the first 50 spots at \$5, the so-called "bonus" spots were, in fact, a part of the same deal. This means that the licensee, by his actions, is participating in a scheme to deceive and defraud a manufacturer, jobber, distributor or ad-

vertising agency.

7. A local appliance dealer agrees to purchase 1,000 spots per year from a station and thereby earns a discount which reduces his rate per spot from \$10 to \$5. During the course of the year. the dealer purchases from the station 100 spots which advertise both the dealer and "Appliance A" and for which the dealer pays \$5 per spot. Since the station's 100-spot rate is \$10 per spot, the dealer asks the station to supply him with an invoice for the 100 spots on behalf of "Appliance A" at \$10 per spot. The dealer claims that if the appliance manufacturer had purchased the 100 spots, or if the dealer himself had purchased only these 100 spots within the course of a year, the \$10 rate would apply. Therefore the dealer argues that the manufacturer should be required to reimburse the dealer at the \$10 rate.

Interpretation: This practice constitutes fraudulent billing unless the dealer can provide satisfactory evidence that the manufacturer of "Appliance A" is aware that the dealer actually paid only \$5 per spot because of the volume discount.

8. A licensee issues a bill or invoice to a dealer for commercial spots which were never broadcast.

Interpretation: This practice, prima facie, involves fraud, either against the dealer or against a third party which the dealer expects to provide partial reimbursement for the non-existing advertising.

9. A licensee knowingly issues a bill or invoice

Continued on page 35

GET THE WORLD'S BEST FM STEREO WITH THE WORLD'S BEST EQUIPMENT

THE WORLD'S BEST SOLID STATE STEREO GENERATOR

POSITIVE PROOF



WILKINSON ELECTRONICS SGIE


* 60 db separation			-					50 Hz-7500 Hz
* 55 db separation		•			,			7500 Hz-10000 Hz
* 50 db separation								10 KHz 15 KHz
* FM Noise - 75 db								Cross Talk - 60 db

COMES COMPLETE WITH POWER SUPPLY — REQUIRES ONLY 3½ RACK SPACE. ONLY ONE FRONT PANEL ADJUSTMENT. REMOTE STEREO ON/OFF FUNCTION. PRECISION BUILT BY INSTRUMENT MAKERS — TRULY BUILT TO LAST FOREVER.

THE WORLD'S BEST SOLID STATE FM EXCITER

POSITIVE PROOF

- * Frequency response ± ¼ DB 15Hz-350KHz.
- * FM Noise Level 75 DB below 100% Mod.
- * Harmonic Distortion -0.3%.
- * Type Modulation Direct FM.
- * Power Output Adjustable to 18 watts.
- * Modulation capability 200%.
- * Stability 1 part in 100000
- * Requires no oven and is not susceptable to rumble and microphonics.



WILKINSON ELECTRONICS FME10

FCC TYPE ACCEPTED — POWER SUPPLY INCLUDED — REQUIRES 7" VERT. SPACE IMMEDIATELY USABLE IN ANY TRANSMITTER — DRAWER CONSTRUCTION FOR ACCESS: SHIELDED BY BOTH STEEL AND ALUMINUM. COMPLETELY METERED. ADJUSTMENT FREE.

NO ONE IN THE WORLD CAN MATCH THIS COMBINATION



1937 W. MacDADE BLVD.

WOODLYN, PA. 19094

TELEPHONE (215) 874-5236/874-5237

Most Popular

FM Equipment

NAFMB survey reveals popularity of various brands of gear from microphone to antenna.

ATTEMPTING TO GATHER current data on FM station technical facilities, the National Association of FM Broadcasters queried FMs around the U.S. during 1969. Questionnaires were sent to about 300 members of NAFMB, and nearly half responded.

Survey results are based on 140 respondents. Not every participant answered completely in every category of inquiry.

Not all known equipment manufacturers are mentioned —only those whose equipment is currently in use by reporting stations. Much older equipment is still in use; therefore brand names in some cases reflect companies that have since consolidated or gone out of business. All responses are tallied exactly as reported by station personnel.

Two questions concerned automation and stereo. Of 140 respondents, 59% are fully or partially automated; 82% are broadcasting in stereo.

Results of other questions follow. Note that in some cases, the data base exceeds 140. For instance, 140 stations use a total of 337 turntables.

Control-room-microphones
Base: 161 responses
Electro-Voice 38%
RCA
Shure 9%
Altec Lansing 8% Less than 5%: AKG, Collins, Gates,
Neumann, Norelco, Sony.
realitation, representation, sorry.
Studio microphones
Base: 124 responses
Electro-Voice 40%
RCA . 33%
Shure
Altec Lansing 7%
Less than 5%: AKG, Collins, Neu-
mann, Norelco, Sony.
Tourstables
Turntables Base: 140 responses
Gates 26%
QRK
Rek-O-Kut
RCA 9 %
Collins 8%
Fairchild 8%
Less than 5%: Garrard, McCurdy, Metron, Marantz, Presto, Russco, Sony,
ron, Marantz, Presto, Russco, Sony,
Sparta, Thorens.
Average 2.4 turntables per station.
Turntable pickup arms Base: 141 responses
· · · · · · · · · · · · · · · · · · ·
Gray 38% Rek-O-Kut 24%
Shure 16%
RCA 9%
Less than 5%: Euphonics, Fairchild,
Garrard, Gates, GE, Pickering, Sparta,
daliald, dates, de, l'iokelling, oparta,
Stanton.
Stanton.
Stanton. Turntable pickup cartridges
Stanton. Turntable pickup cartridges Base: 130 responses
Stanton. Turntable pickup cartridges Base: 130 responses
Stanton. Turntable pickup cartridges Base: 130 responses
Stanton. Turntable pickup cartridges Base: 130 responses Shure
Stanton. Turntable pickup cartridges Base: 130 responses Shure
Stanton. Turntable pickup cartridges Base: 130 responses Shure
Stanton. Turntable pickup cartridges Base: 130 responses Shure
Stanton. Turntable pickup cartridges Base: 130 responses Shure
Stanton. Turntable pickup cartridges Base: 130 responses Shure
Stanton. Turntable pickup cartridges Base: 130 responses Shure
Stanton. Turntable pickup cartridges Base: 130 responses Shure
Stanton. Turntable pickup cartridges Base: 130 responses Shure
Stanton. Turntable pickup cartridges Base: 130 responses Shure
Stanton. Turntable pickup cartridges Base: 130 responses Shure
Stanton. Turntable pickup cartridges Base: 130 responses Shure
Stanton. Turntable pickup cartridges Base: 130 responses Shure
Stanton. Turntable pickup cartridges Base: 130 responses Shure
Stanton. Turntable pickup cartridges Base: 130 responses Shure
Stanton. Turntable pickup cartridges Base: 130 responses Shure
Stanton. Turntable pickup cartridges Base: 130 responses Shure
Stanton. Turntable pickup cartridges Base: 130 responses Shure
Stanton. Turntable pickup cartridges Base: 130 responses Shure
Stanton. Turntable pickup cartridges Base: 130 responses Shure
Stanton. Turntable pickup cartridges Base: 130 responses Shure
Stanton. Turntable pickup cartridges Base: 130 responses Shure
Stanton. Turntable pickup cartridges Base: 130 responses Shure
Stanton. Turntable pickup cartridges Base: 130 responses Shure

Control-room-microphones

Cartridge tape machines Base: 140 responses Gates/ATC 52%

MaCarTa .

Spotmaster

Tapecaster

Less than 5%: Ampex, Collins, IGM, KRS, Moulic, RCA, Schafer, Sono Mag, Sparta, Viking.

11%

11%

8%

Average 3.2 machines per station.

Audio consoles	
Base: 205 responses	
Gates	36%
RCA	20%
Collins .	14%
Sparta	12%
Less than 5%: Altec, Ampex,	Bauer,
Bogen, S. Davis, GE, "home	brew,"
ITA, McCurdy, Raytheon, Wester	rn Elec
tric.	

Monitor amplifiers

Base: 214 responses	
RCA	20%
Gates	.14%
McMartin .	7%
McIntosh .	7%
Heathkit	6%
McCurdy	6%
S. Davis	5%
"Home brew"	5%
Less than 5%: Altec, AMD,	, Bell, Chan-
nel Master Clarion Collin	ne Dukana

nel Master, Clarion, Collins, DuKane, Dyna, EICO, Electro-Voice, Fairchild, Fisher, GE, Harman-Kardon, Lafayette, Langevin, Raytheon, Realistic, H. H. Scott, Spectra Sonics, Stancil-Hoffman, Thordarson, Truetone.

Monitor speakers

Base: 361 responses	
Electro-Voice	27%
KLH	14 %
Jensen	9%
RCA	7 %
Altec Lansing	6%
Acoustic Research .	5%
Less than 5%: Allied	Radio, Argos.
Audax, Bozak, S. Davis,	
Fisher, GE, Harman-Kar	don, KRS, JBL.
Marquis, Quam, H. H.	
University, Western El-	

Remote-control systems

Base:	61 res	sponse	es		
Gates					30%
Rust					21%
Mosele	ey .				20%
Schafe	er				13%
Less	than	5%:	Collins,	Contin	nental,
McMai	rtin, R	CA.			

Frequency monitors	
Base: 135 responses	
McMartin	46
Hewlett-Packard	18
Dele-	10

GE 7% Gates 6% Less than 5%: Collins, Doolittle, Gen-

eral Radio, RCA.

Modulation monitors Rase: 139 responses

page, 100 leabolines	
McMartin	40%
Collins	20%
Belar	14%
Hewlett-Packard .	8%
RCA	. 6%
Less than 5%: Doolittle,	Gates, GE,
"home brew"	

Studio-transmitter links

Base: 27 responses	
Moseley	70%
Marti	15%
Less than 5%: GE, Microwave	Associ-
ates, RCA, Raytheon. Note: Of	131 re-
spondents, 18% use Telco li	ncs be-
tween studio and transmitter.	

Transmitters

Base: 132 responses	
Gates	30%
RCA	30%
Collins	21%
Less than 5%: AEL, Bauer	r, CCA
Federal, GE, ITA, Rust, S	tandard
Electronics, Western Electric, V	Westing-
house. Note: Of 121 respondent	ts, 11%
have an alternate main or a	uxiliary
transmitter.	

Transmission lines

Base: 13	iz respons	es	
Andrew			63%
RCA			26%
Prodelin			6%
Less tha	an 5%: C	ommunio	ation Prod-
ucts, El	ectronic	Researc	h, Phelps-
Dodge.			

Horizontally polarized antennas

Dase. 103	responses	
RCA .		38%
Collins		16%
Jampro		16%
Gates		12%
Andrew		11%
Less than	5%: Alford, Co E	I, Electronic
Research,	Shively Labs, Te	eletronics.

Vertically polarized antennas

Base: 44 responses	
RCA	25%
Gates	.20%
Jampro	20%
Collins	18%
Less than 5%: Alford, Andrew,	Elec-
tronic Research, Shively Labs,	Tele
tronics. Note: Of 121 respondents	, 13%
have an auxiliary antenna.	

Air Your Gripes!

Two survey questions invited respondents to be specific about their problems and desires. The first: Are you happy with your present technical setup? If not, please explain. Some replies:

- Antenna parts are rated much too low for currents.
- Unhappy with high-frequency spillover,
- Prefer better transmitting equipment; reliability is poor.
- Have problems with crosstalk from main channel into SCA.
- Lack of quality control on part of pre-recorded tape supplier.
- Antenna icing in winter.
- No spare transmitter.

The second question: If you could have but one technical wish as an FM broadcaster, what would it be? Some replies:

- Better average modulation in stereo while keeping dynamic range.
- Better and longer life stereo styli.
- Better RF protection for equipment; that manufacturers test equipment in high RF fields before marketing.
- To see a more stable, dependable transmitter made, or locate one if such is available.
- More accurate and quickly read frequency and modulation monitors which could be checked by means an ordinary station would have available.
- A foolproof horizontal-vertical antenna system which wouldn't produce "picket fence" effect in hilly terrain.
- Quality stereo cartridge machines.
- Automatic logging and unattended transmitter.
- More attention to grounding procedures by manufacturers.
- That equipment manufacturers keep up-to-date schematics and records of each field installation; thus field problems could be discussed in detail with the manufacturer.
- A competent source of engineering assistance available for routine and emergency problems at a realistic cost.

Quad Discs Vie for Industry Approval

Compatible quad disc systems are beginning to appear at a prodigious rate. Most of them seem to work rather well, but different approaches make varying demands on available equipment. Say what you will about ping-ping/pong-pong demos, the clincher has got to be that motorcyclist who makes circles around the listening room.

By Walter G. Salm

IT HAD TO HAPPEN. There've been rumors galore and unsatisfactory demonstrations, but it's finally here—a compatible quad stereo disc that really works. It all started with the mysterious quad disc invented by Peter Scheiber—the disc that was talked about plenty but heard seldom. At last March's AES meeting in New York, the Scheiber disc was finally demonstrated to the engineering fraternity (see BM/E, May, 1970) and it bombed.

In the meantime there have been lots of developments in other, non-psychological techniques. Unlike Scheiber's *psycho-acoustic* record, other systems now vying for industry attention all reproduce four discrete channels in some way, some better than others.

The major demonstrations and test pressings in the last few months have come from two quarters—JVC (Nippon Victor) and Electro-Voice. Another Japanese firm, Sansui, has also announced a system, but virtually no details are available. Part of the problem is the same as caused the mystery initially surrounding the Scheiber system—

Walter G. Salm is a public relations and publications consultant whose specialties include audio and broadcasting.



JVC's entry in the quad contest was demonstrated at last AES convention. Disc-playback adaptor includes a pair of VU meters, compatibly plays back both four- and twochannel stereo recordings.

patent protection. No one wants to divulge too much about his technique until he's sure of his own patent position, and that takes time. The fact that quad disc systems are now tumbling from the trees like so many overripe avocados points up the wealth of ideas and the staggering amount of potential technology available today, so much unlike the fledgling stereo situation of nearly 15 years ago.

Unveiled simultaneously at the Fall AES Convention in New York, the JVC and Electro-Voice systems both work well, although we have yet to hear that dazzling ping-ping/pong-pong demo that performs so fantastically on four-channel tape—the racing motorcycle making circles around the listening room. This may be due to the relatively low degree of channel separation between the front channels and their rear counterparts. One fact is essential to all compatible disc systems: A certain amount of front-to-rear "spillover" is not only permissible, it's necessary.

The JVC system uses a frequency-modulation technique that is very reminiscent of Jerry Minter's stereo record of a decade and a half ago. The rear channel information is matrixed (front minus rear) for both left and right, which reduces substantially the amplitude of required program material.

But channel separation is simply a matter of degree, points out Len Feldman, co-developer of the Electro-Voice system. The 8 to 10 dB of front-to-back separation offered by the E-V system is more than adequate for any kind of stereo, he feels. The oft-quoted figures of 32 to 40 dB separation are admirable, says Feldman, but totally unnecessary. The Electro-Voice demonstrations certainly seemed to bear out this contention.

FM record grooves

But examined more closely, it's possible to see serious differences between the JVC and E-V systems and possible controversy over which one is preferable, if indeed either one is. The JVC system uses frequency-modulated record grooves. The matrixing circuit used for recording accepts four discrete channel inputs and produces four signal channels. These signals (where channels 1 and 3

are left and right front, 2 and 4 are left and right rear) are:

- Channel 1 plus channel 2
- Channel 3 plus channel 4
- Channel 1 minus channel 2
- Channel 3 minus channel 4

The last two outputs, the subtracted channels, modulate a subcarrier in a frequency range above the audio spectrum, and are mixed with the first two information channels. The whole business then goes to the cutting amplifier and to a specially designed cutting head. The resulting record groove bears little resemblance to a conventional stereo groove. The wide modulation excursions are greatly reduced, and the groove walls contain finely grained ripples that represent the high frequencies recorded there.

Playback requires a special pickup head with extremely high compliance and very wide frequency response. It must respond faithfully to signals as high as 45 kHz. Further, any playback with a conventional stereo pickup would wipe those high frequencies off the record, and most likely impair the two-channel reproduction as well. Playback also requires a special decoder, which presumably includes a demodulator circuit pair as well as dematrixing circuitry.

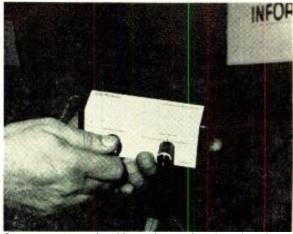
There has been some movement to get FCC approval for experimental quadcasts on a single FM station using the JVC disc. Experimental approval for 30 days has been granted San Francisco's K-101(FM) for after-hours quadcasts. If some other discrete quad broadcasting system is developed, then it might be up to the broadcaster to first decode the quad information from the records and transmit the four discrete channels. But this doesn't seem likely either, at least not within the next year.

Some interesting figures from the JVC spec sheet: Frequency range, 30—15,000 Hz each channel; separation, ch. 1 to ch. 2 and ch. 3 to ch. 4, more than 20 dB; separation, ch. 1 to ch. 3 and ch. 2 to ch. 4, more than 25 dB; S/NR, more than 50 dB. Pickup eartridge characteristics: frequency response, 20 Hz to 45 kHz; stylus radius, 0.5 × 0.2 mil; stylus pressure, 1.5 grams.

Matrix si, Mpx no

In a parallel development, Electro-Voice has demonstrated its own version of a compatible quad disc. Unlike the JVC system, the E-V disc does not use multiplexing and does not use frequency modulation. What it does do is largely guesswork now, because pre-patent jumpiness has made company spokesmen more tight-lipped than a four-year-old at castor-oil-taking time.

This much we do know about E-V's quad disc: It does its intended job at least as well as the JVC quad disc. It requires no more frequency bandwidth than does the usual, two-channel stereo disc. It can be recorded with any standard 45/45 cutting head and played back on any conventional stereo magnetic pickup. It is fully compatible—it can be played as stereo or quad and can be broad-



Co-inventor Leonard Feldman displayed and explained the Electro-Voice quad disc adaptor which enables FM stations to broadcast four-channel stereo using normal two-channel facilities, without having special FCC permission.

cast with no additional equipment or special FCC permission. Not next month but right now.

The secret is in that patent-applied-for decoder box, hardly a handful, which Electro-Voice plans to market for \$49.95. It looks deceptively simple—this tiny black box (it's really white with black trim) with a couple of control knobs and five stereo pairs of input and output jacks in back. The box is installed between the preamp and amplifier or connects to the tape-output jacks at the rear of the conventional stereo amplifier. The little decoder box puts out four signals, left and right front and rear, which are to be jacked into two stereo power amplifiers. The gadget also can synthesize a kind of quasi-quad from two-channel program sources.


Inside the box are a couple of beefy electrolytic capacitors and a large (about an inch square) hybrid chip that contains four or five smaller IC chips wired into the larger substrate. The whole thing's covered with black epoxy to keep out would-be prying eyes.

The E-V system's co-developer, Len Feldman, stressed the matrix's complete compatibility for broadcast in a recent interview with BM/E: "The biggest asset to the broadcaster is that he doesn't have to buy one nickel's worth of additional equip-

The K-101 Experimental Quadcasts

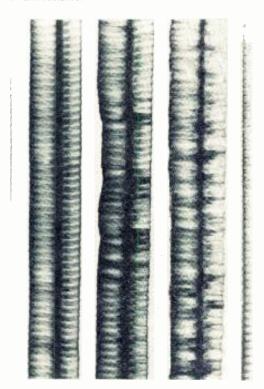
Working in the midnight—6 am experimental period, K-101(FM) San Francisco has been running tests on Lou Dorren's compatible four-channel system of FM broadcasting. (See BM/E May 1970, p. 38.) The system provides mixed-down mono and two-channel signals for mono and conventional stereo listeners. A 76-kHz subcarrier furnishes decoding info for four-channel listeners.

K-101's Jim Gabbert says results so far are promising. He's getting separation of 40 to 42 dB in the 50—15,000 Hz range, and S/N ratio of 60 to 62 dB per channel. While bandwidth (not deviation) is slightly more than FCC specs, Gabbert says spectrum analyzer checks of conventional two-channel FM stations show they are using slightly more bandwidth than what's kosher. He plans to submit a complete report to the FCC shortly. What the Commission will do then is anybody's guess.





Microphotograph of grooves and cross-section of conventional two-channel stereo disc show lateral and vertical 45/45 amplitude modulation. Note that groove at right is silent, or unmodulated.





A quad recording made with JVC's CD-4 system looks like this, a microphotograph similar to the previous one. In addition to lateral and vertical modulation of grooves, note frequency modulation (horizontal indentations) which account for the extra two channels.

ment. To quadcast, all he has to do is play the record—using the equipment he already has for ordinary, two-channel stereo broadcasting." According to Feldman, the matrix does not increase the frequency bandwidth of the stereo program material at all and therefore requires no special gear and no special FCC approval. It doesn't become quad again until it passes through the listener's decoder.

To prove this point, E-V demonstrated a short-distance broadcast in its display at the Boston Hi-Fi Show. A quad tape was encoded and "broadcast" through a flea-power stereo FM transmitter whose radiation was confined to the display area. This quadcast was suitably received on an ordinary FM receiver, passed through the decoder and then to the pair of stereo amplifiers for quad reproduction. Encoders are not needed for dises, only for tapes and live pickups. Yes Virginia, it worked.

At about the same time all that was going on, Sansui announced its own quad disc system. Information is very scarce on this one, but it sounds enough like the Electro-Voice matrix to be a twin brother. Company marketing philosophy has so far prevented anything more than a cursory announcement; Sansui likes to have a viable product ready to show before demonstrating anything—even something as important as compatible quad.

In the meantime, other companies are probably readying their own versions of quad dises for the marketplace. Nothing is certain right now, but the only one actually tooling up for production is Electro-Voice. This is one battle that may well be decided by the consumer. Meanwhile, tape advocates have been battling out the merits of various channel widths, interleaving and other aspects. RCA and Motorola started the ball rolling in the consumer-products area—RCA with two living-room quad eight-track cartridge-playback systems, and Motorola with an automotive unit. Quad-eight cartridges under the RCA label have already hit the record stores, although it's far too early to tell how well they're selling.

The open-reel format naturally gives the best and most believable reproduction, since there are four quarter-track channels on the oxide. Less clear is the future for the cassette as a quad medium. Philips and Astrocom/Marlux are slugging it out right now over format standardization. Astrocom/Marlux has demonstrated a quad cassette machine that uses four inline tracks much the same way that open reel machines do. Philips has shown specifications for a completely compatible quad cassette that it would like to see adopted as the worldwide standard. Trouble is, this compatible system has track widths so narrow that signal-tonoise ratio will probably be horrendous, to say nothing of fidelity. Besides, it's bound to be a couple of years yet before our technology is capable of making a head that can do the job. Track widths in the proposed Philips system are .011 inch wide, and four of them are stacked together in a space of .059 inch. Head manufacturers, take note! BM/E

FM Success:

Specialize; Stay Consistent

By Ray Nordstrand

THE STATION WITH A BROAD FORMAT (such as rock or "middle of the road") usually faces far more competition from other broadcasters, both AM and FM. The station with a narrow profile can become a big fish in a smaller pond, however, easily getting more numbers and more revenue. There are advantages to being on the "side of the road."

Advertisers in all media these days are less and less willing to buy amorphous numbers. They want prime prospects for what they're selling with minimum waste circulation. And they're willing to pay a premium to reach them. A specialized format is more efficient in delivering persons of similar occupation, income, education, and style of life, as well as appropriate age and sex.

The specialized radio station—be it underground or classical, black or country-and-western—reaches this better-defined target audience which is more meaningful to sponsors. Unfortunately radio is still underresearched in demographics, so that buyers often rely only on the age-sex breakouts in the rating books. But a sophisticated advertiser will also be interested in Pulse LQR data, Brand Rating Index Information, and individual station research.

One further advantage in specialization is the loyalty—indeed the love—such a medium generates from the audience it cultivates. The station that tries to have something for everyone (or something for a lot of people) can lose the special identity and credibility that so enhances advertising response.

Programming and selling a specialized concept successfully require consistency and conviction. You can't expect to sell the station to every account. In fact you shouldn't want to do so. You should be confident that there are enough prime prospects who will need and want your particular audience so that you don't have to "con" an inappropriate client into buying your medium.

WFMT in Chicago is a thoroughgoing fine arts station. We don't feel the need to lace Bach and Bartok with Mantovani and Liberace. But we do find that people who like serious classics also enjoy a bit of folk music, poetry, drama, and humor. They're also aware, concerned people, so good news coverage (our newscasts are "open-ended") and lively discussion (we have Studs Terkel each morning) are also helpful and appropriate.

According to the last Pulse LOR 53.7% of our men have family incomes of \$15,000 or more; 55.8% are professional. These are both the highest percentages of any Chicago radio station—AM or FM. We also have more college-trained adults than any other FM. The ages are generally 25 to 49. Continued on page 36

FM Success:

Make It Unique; Work It Out

By Don Kennedy and Gordon Swan

"Even in a highly competitive major market," says Kenko Productions, Inc.'s (Atlanta) Don Kennedy, "you can create a popular and valuable FM property."

Along with fellow consultant Gordon Swan, Kennedy entered the tough (16 AMs, seven FMs) Atlanta market in 1960 with a \$25,000 investment to start up WKLS (FM) as an "easy listening" MOR—unique at the time in that market. WKLS built up a good audience and some imitators over the next ten years. Ads were limited to eight minutes an hour, about \$6,00 a spot. In 1970 the station was sold for 30 times the original investment. The new owners were able to maintain the eight-minute-per-hour policy and raised rates to about \$8,00 a spot.

How did Kennedy and Swan build such a profitable business? Partly, of course, by anticipating FM's tremendous growth in popularity during the '60s. But most of the credit goes simply to good decision-making on their part. Here's what they recommend:

1. Develop a unique approach

In our case the approach was to program all-instrumental music with limited commercials. While it certainly wasn't an original idea, it was being done by very few stations at the time—and by none in our market. So it filled a need. There are similar needs in most large markets today. The problem is just to find them.

FM operators have made huge successes by beaming foreign-language broadcasts to a particular group or groups. Others have featured an all-talk format, or concentrated on specific kinds of music such as Underground Rock, Heavy Classical, Country and Western or Gospel. Female announcers have rounded up good audiences.

2. Devise new operation methods

Automation was not generally accepted ten years ago and available systems tended to be expensive, so we built our own in order to keep our staff small. Program automation saved at least two people. Computer billing saved forty hours a month. A simplified traffic system saved another week per month. Omitting many office procedures and formalities made it possible to cut expenses while maintaining excellent sponsor service and good air sound. "Typical" station operation would have eaten up our money and driven us out of Continued on page 38

Don Kennedy and Gordon Swan are management and engineering consultants in Atlanta.

Ray Nordstrand is president and general manager of WFMT (FM), Chicago.

February, 1971—BM/E

FM Success?

Finances Gloomy

Although FM station revenue reached a high of \$67.4 million in 1969, up 26.7% over 1968, losses were the highest in the last 10 years. An overall loss of \$5.5 million was reported by independents and \$3.9 million by FMs operated by AM licensees. Of the independents, 69% reported losses. This dismal overall performance and the details that follow were taken from the FCC's AM, FM Financial Data Report—1969, just released.

Major FM revenue gains were posted primarily by the AM licensees. The AM-owned FM stations took in \$34 million, an increase of 36.5% over 1968. Independents collected \$33.4 million, an increase of 18%. Historical income data and profitand-loss figures are shown in the accompanying charts.

You can check your own station's performance (sales and expenses) by comparing it to the composite Revenue and Expense breakdown table.

It is interesting to compare FM expenses with AM expenses (see table comparing selected items on a percentage of income). Since the FM stations included in this breakdown operated at a loss of 16.2% on sales compared to profit of 11.7% for AM stations, you'd expect to see FM costs higher. As a matter of fact, technical costs and programming salaries do run about 4% higher for FMs than AMs. But selling expenses of FMs are 8% higher—indicating they just aren't getting the sales per man—and G and A items are way out of line. Under G&A, salaries appear excessively high as do "other G&A" which would include rent and the usual costs of being in business.

One word of caution in using these percentages, however. They do include the results of 179 stations owned by AM licensees. This group's expenses were not broken out separately, but as a

FM Revenue and Expense Items

(In thousands)

(in thousa	nasj		
REVENUES FROM SALE OF TIME			
	5 50		
Other networks	1		
To national and regional			
advertisers	9.604		
To local advertisers	34,449		
Total sale of time		\$44.114	
OTHER REVENUES		\$ 2,112	
TOTAL BROADCAST REVENUES Less commissions	0.407	\$46,226	
	3,487	640 700	
NET BROADCAST REVENUES		\$42,739	
TECHNICAL EXPENSES			
Technical payroll	3,177		
Other technical expenses	2,668		
Total technical		\$ 5,845	13.7%
PROGRAM EXPENSES			
Payroll, talent and other			
program employees	9,504		
Rental and amortization—			
film and tape	128		
Records and transcriptions	413		
Cost outside news service	663		
Other payments to talent	200		
Music license fees	1.078		
Other performance and			
program rights	311		
All other programming expense	1,711		
Total program expense		\$13.473	31.5%
SELLING EXPENSES			70
Selling payroll	6.231		
All other selling	4.265		
Total selling expense		\$10.496	24 6 0/
GENERAL AND ADMINISTRATIVE		\$10,430	24.070
EXPENSES			
General and administrative			
payroll	5,586		
Depreciation and amortization	4,243		
All other G&A expenses	10,023		
*	10,023		
Total general and		610.050	46 . 0/
administration		\$19,852	
TOTAL BROADCAST EXPENSES		\$49,666	116.2%
NET LOSS		\$ 6,927	(16.2%

Includes 422 independent FM stations and 179 that are associated with AM but which reported separately. Sales of approximately 125 station (with revenues totaling \$2.74 million and expenses of \$6.1 million) are not included in itemization since stations with less than \$25,000 sales are not required to report details.

group they reported losses of nearly 39%. It is likely this group proportioned excessive amounts to G&A and took the bigger loss with some equanimity knowing that it would be subtracted from AM profits on Uncle Sam's tax forms.

The FCC report shows that Chicago has the most FM stations with 30 reporting billings of \$3.5 mil-

But Binaural's Back

While waiting for the four-channel question to get straightened out, FM operators have something new they can program right now: binaural sound. This fully compatible two-channel recording system requires absolutely no new equipment or techniques at the broadcasting end. The binaural recording is simply a two-channel recording made with a special microphone set up. Binaural programming can coexist with present stereo programming or with any future system used by stereo FM stations.

At the receiving end the only special requirement is that the listener use stereo headphones, fed by his receiver, rather than loudspeakers. The boom in phone ownership of the last few years has made binaural practical as a mass medium, in the opinion of a group at the National Center for Audio Experimentation. The NCAE, established at the University of Wisconsin by the Corporation for Public Broadcasting, has already started quietly developing programming using binaural techniques.

The method, familiar in the laboratory but not to

the public, recreates around the two microphones at the recording end a close copy of the sound field the two ears would have experienced had they been there. The time, phase and frequency differences between the sounds at the two ears result from the spacing of the ears and the barrier (the head) between them. These differences are duplicated during recording by putting the microphones in a dummy head or by spacing them a few inches apart with a barrier between.

The listener's ears are extended back to the original scene, in effect, as each channel feeds directly to the corresponding ear. The result: an almost eerie reality; a sense of direction from each original sound, around nearly the full 360 degrees.

The group at NCAE is collaborating with BBC personnel to produce in binaural a series of plays originally written for BBC radio. The first two of these tapes, produced under the auspices of CPB, will be aired early in the spring over eight or ten public radio stations around the country. By fall NCAE hopes to have ten to a dozen binaural plays on tape which will be offered to public radio stations generally. Offering to commercial stations should come a few months later,

Independent FM Stations

Year	Total FM Stations Reporting	Total FM Revenues (Millions)	Number of Stations Reporting	Revenues (Millions)	Expenses (Millions)	Income (Millions)
1969	19611	\$67.4	442	\$33.4	\$38.9	\$(5.5)
1968	1888	53.2	433	28.3	32.2	(3.9)
1967	1706	39.8	405	22.6	26.8	(4.2)
1966	1575	32.3	381	19.4	22.7	(3.3)
1965	1381	24.7	338	15.7	19 .0	(3.3)
1964	1175	19.7	306	12.8	15.8	(3.0)
1963	1071	16.3	294	11.4	14.6	(3.2)
1962	993	13.9	279	9.3	12.5	(3.2)
1961	938	10.0	249	7.1	9.7	(2.6)
1960	789	9.4	218	5.8	8.2	(2.4)
1959	662	5.7	148	4.3	5.9	(1.6)

^{1.} Includes FM stations operated by AM licensees but which price and offer time separately. The breakdown for 179 such stations (those who separated costs) reveals revenues of \$12.1 million and expenses of \$16.9 million for a net loss of \$4.8 million

Operating Expenses—FM vs. AM Selected Items—as percentage of revenue (422 independents, 179 AM affiliates)

	FM%	AM%
Revenues	100	100
Technical payroll	7.4	5.9
Other technical	6.3	3.3
Program employees and talent	22.1	18.2
Records and transcriptions	1.0	1.8
Outside news service	1.5	1.7
Music license fee	2.5	2.7
Other programming expenses	4.4	4.8
Selling payroll	14.0	11.5
Other selling expenses	10.0	5.5
G&A payroll	13.4	11.2
Depreciation & amortization	10.0	4.9
Other G&A	23.0	17.9

All data from FCC reports.

lion. Highest billing area is New York City—\$4.6 million for 17 stations.

The FCC reported financial data in 165 standard metropolitan statistical areas taking in 621 stations. Only six of these areas showed independent FM operations profitable as a whole (i.e., the FMs as a group were in the black). These areas were

Profit and Loss of Independent FM Stations^a

Year	Total Number Reporting		Number it Reporting Loss
1969	442°	136'	306 ^s
1968	433	148	285
1967	405	115	290
1966	381	111	270
1965	338	102	236
1964	306	93	213
1963	294	86	208
1962	279	71	208

2. Includes 387 FM stations that are part of AM/FM combinations but for which no FM revenues were reported 3. In addition to the 442 independent stations are 179 FM stations are stations are contact with AM stations of

3. In addition to the 442 independent stations are 179 FM stations associated with AM stations. Of these 45 reported an average profit of \$18,929 while 134 reported an average loss of \$42,114


4. Average profit: \$16.674 5. Average loss: \$25.541

Atlanta, Champagne Urbana, Madison (Wis.), Newport News-Hampton, Terre Haute, and West Palm Beach. All were three-station markets, except for Terre Haute. The only market which produced a substantial profit was Newport News-Hampton, which delivered \$140,727. Madison was next with \$58,000.

although plans on that are not yet final.

Initial distribution of the tapes will be by the NCAE, which should be addressed at Radio Hall, University of Wisconsin, Madison, Wisconsin 53706 (write there for their newsletter, also). Personnel most directly concerned with the project are Karl Schmidt, Director; E. G. Burrows, Associate Director; and D. J. Voegeli, Technical Director—all of NCAE.


What is probably the first commercial binaural recording has been released by the Ziff-Davis Company, New York, and is being sold by mail through advertisements in that company's magazines, particularly Stereo Review, Electronics World and Popular Electronics. A 12-inch disc called "The Binaural Demonstration Record," it holds on one side six musical selections ranging through rock, jazz, and chamber music to Bach and Purcell on the organ. The other side is a demonstration of binaural effects (circling the listener, near and far, up and down), and a binaural tour of sound events—a basketball game. the subway, a steel plant, a parade, etc. The record can be bought directly from Ziff-Davis Company, One Park Avenue, New York, N.Y. 10016, at \$5.98.




Binaural two-eared miking demonstrated by NCAE associate director E. G. Burrows,


A COMPLETE FAMILY OF TELEVISION TEST INSTRUMENTS FROM TEKTRONIX

From signal source to waveform display Tektronix has an Instrument designed to satisfy your video measurement requirement.









THE TYPE 140 NTSC TEST SIGNAL GENERATOR is a solid-state source of high-quality television test signals. Combined in one compact unit are: NTSC Encoded Color Bars with 75% and 100% amplitude, full-field or splitfield bars at 10%, 71/2% or 0% setup level. Modulated Staircase providing variable APL, 10% to 90% and fixed APL, 50%. The test signal contains 5 steps plus blanking level with subcarrier phase locked to burst. I Convergence Crosshatch provided for picture monitor linearity evaluation and convergence adjustment. W Vertical Interval Test Signals, staircase or color bars, can be applied to lines 15 through 21 of either or both fields. SE EIA Color Standard and Sync Generator include a temperature controlled color standard with excellent frequency stability. Digital integrated circuits are extensively used to achieve stability, accuracy, and reliability. Outputs are provided of subcarrier frequency, composite sync and blanking, vertical and horizontal drive, burst, composite video and the convergence pattern signal. The Type 140 is the source of the waveforms displayed above.

140 NTSC Test Signal Generator \$1800 R140 NTSC Test Signal Generator \$1800

THE ALL SOLID-STATE TEKTRONIX
TYPE 520 VECTORSCOPE is designed
to measure luminance, hue and saturation of the NTSC composite color television signal. Dual inputs provide

time-shared displays for comparison of input-output signal phase and gain distortion. M A chrominance channel demodulates the chrominance signal for use in Vector Line Sweep, R, G, B, I, Q, Differential Gain (dA) Differential Phase (d_{\phi}) displays. A luminance channel separates and displays the luminance (Y) component of the composite color signal. The Y component is combined with the output of the chrominance demodulators for R, G, and B displays at a line rate. M A digital line selector permits positive selection of Vertical Interval Test Signals from lines 7 through 22 of either field.

Type 520 NTSC Vectorscope ... \$2150 Rackmount Type R520 \$2175

THE TYPE 528 SOLID-STATE WAVE-FORM MONITOR is ideally suited for monitoring waveforms from camera outputs, system output lines, transmitter input lines, closed-circuit and educational TV systems. MR Requires only 5 1/4 inches x 8 1/2 inches mounting space. Flat, IRE, Chroma, and Diff Gain vertical amplifier response positions. Sweep modes are: 2-V Sweep (two field), 2-V Mag-Sweep (expanded two field), 2-H Sweep (two line), and 1-us/div Sweep (calibrated sweep with accuracy within 3%). Internal or external sync is selectable. M Provision is made for YRGB and RGB displays. This lightweight waveform monitor converts to a portable unit for field service by adding an optional protective

Circle 127 on Reader Service Card

cabinet. An optional Rack Adapter permits side-by-side mounting of two Type 528's

Type 528 Waveform Monitor \$890

THE TYPE 529 WAVEFORM MONITOR is a general-purpose video monitor with VITS measurement capability. M Vertical response characteristics are High-Pass, Low-Pass, IEEE and Flat (8 MHz). A video-output amplifier supplies video and a brightening pulse to a picture monitor, intensifying the same line(s) displayed on the instrument when using the Line Selector. Horizontal selection provides 2-field or 2line displays, plus calibrated sweep rates of 0.125 H/cm or 0.25 H/cm. Sweep magnification extends the sweep rate by X5 or X25. Positive field selection in the Line Selector mode permits detailed study of any desired line(s), and a front-panel switch selects line 16 through 21 for viewing VIT sig-

Type 529 Waveform Monitor \$1200 Rackmount Type RM529 \$1250

For a demonstration call your local Tektronix field engineer or write: Tektronix, Inc., P. O. Box 500, Beaverton, Oregon 97005.



February, 1971-BM/E

An Automatic Color Camera

Another significant development in TV camera technology has appeared, with the introduction of a color camera which includes automatic registration and color balance and a rapid trouble-indicating facility. It should make truer color easier to attain and keep.

ONE OF THE MOST TEDIOUS OPERATIONAL procedures which must be periodically performed on color cameras is the lengthy manual alignment and color balancing routine at the beginning of each broadcast day. These, and subsequent adjustments during program time, have been replaced with fully automatic corrections performed by simply pushing a button on the new Marconi Mark VIII camera. An inbuilt computer makes the adjustments on command. Routine setup is reduced to less than three minutes.

Automatic registration and lineup

To begin setup, the camera-control operator presses the automatic lineup button. A diascope test slide in the camera optical system comes into operation as a motor-driven shutter caps the input from the lens. The test slide image (fig. 1) is reflected into the light-splitting system and thus into the three pickup tubes. The complete operation is then carried out automatically, by a miniature computer in the control unit. No external test charts are needed, and there's no need for a cameraman.

First the computer adjusts the diascope lamp brightness, bringing the green channel output to a preset level. Next the red and blue channel gains are adjusted to match them to the green level.

At this point, automatic beam alignment of

Overall length of the Mark VIII camera, including a studio zoom lens and a liltable viewfinder, is 22¾ in.



the three pickup tubes takes place, using the top left-hand corner of the central white area in the slide. The focus voltage of each tube is varied, and center-point displacement is measured. Vertical measurement is done by counting lines, while horizontal measurement is done by counting cycles of a 5.5 MHz oscillation. In both cases, the appropriate alignments are corrected to bring the difference in count at the two extremes of the focus variation to zero.

As the next step, the computer performs automatic registration of the red and blue images with the green. The eight diagonal edges of the four triangles on the chart are used to examine the relative timings in the three channels. Both horizontal and vertical errors are thus detected from horizontal information only. Corrections are applied to horizontal and vertical centering, width, height, twist, skew and horizontal linearity in the two slave channels (red and blue). The system is arranged to minimize the errors detected at all eight inspection points.

Each step in the automatic process is indicated by a monitor lamp on the camera control unit. Thus an operator can initiate and monitor several camera setups simultaneously. When the operation—which takes from two to three minutes—is finished, the diascope is switched off and the capping shutter withdrawn.

Color balance

To match the three channels for a particular scene illumination, the eamera is uncapped and aimed at a white object occupying at least 10% of the picture area in roughly the picture center. The operator presses the color-balance pushbutton, and the iris is automatically adjusted to bring green signal to a peak level of 0.6 volt. The red and blue gains are then automatically adjusted to match this level.

The complete balancing level operation takes about 10 seconds. Thus it may be quickly readjusted during programming while the camera isn't on the air, as for instance if the scene illuminant should change its color temperature.

An important feature of the automatic lineup circuits is the use of motor-driven potentiometers for the various adjustments involved. Each pot has a thumbwheel so manual adjustments can be made for emergency or test purposes. But note that motor-driven controls consist of mechanical information stores which cannot drift, be affected by

powerline variations, or be changed accidentally during operation.

The automatic lineup system not only saves time, but standardizes a procedure which usually varies slightly between individuals when performed manually. It's also possible to easily interchange camera tubes and set up the camera quickly.

Dynamic centering

Initial setup is made using the diascope test chart, which is not available during camera on-air operation. To insure further against the possibility of registration errors, the horizontal and vertical centering circuits are also arranged to operate from normal picture information. The dynamic centering system is intended to eliminate the effect of small mechanical movements in the optical system under extreme environmental conditions, either of temperature or shock. A relative movement of only $10~\mu m$ at the image plane represents a registration error of 1 part in 1000. Fortunately such errors are usually simple and can be corrected by centering adjustments only.

Picture information is sampled along horizontal and vertical lines which cross in the picture center and which are about 20% of width and height. Edges appearing in a narrow window centered about mid gray are used to detect errors between red and green or between blue and green. To avoid misinterpretation due to unrelated transition in proximity, any error signals which exceed ± 360 ns horizontally or four lines vertically are ignored. In addition, action is taken only when an apparent error in a positive or negative transition is confirmed in an associated negative- or positive-going transition on the same field and at a distance equivalent to at least 1.8 μ s horizontally or 20 lines vertically.

There remains the possibility of misoperation with certain types of picture detail. This is minimized by applying correction slowly; the overall effect is thereby beneficial provided correction is applied in the correct direction most of the time. The risk of misoperation is thus reduced to the unlikely case that the particular pattern in question remains the center of interest in the picture for a prolonged time.

Auto test facility

24

The camera channel is provided with an automatic testing feature which allows an immediate visual check of the operational state. A series of pulses is injected at suitable points along each video path, the output being viewed on the CCU picture monitor. The pulses are so gated and timed that each occupies a small rectangular patch on the screen, as indicated in fig. 2. If all pulses are present, all rectangular patches are white, indicating that all sections of the video path are functioning correctly. Apart from the video channels, other squares are allocated to monitoring power supplies and scanning generators. Any defect is immediately indicated by a black square, the position of which




Fig. 1. Inside the camera, a diascope contains this pattern which is used for the automatic setup procedure.

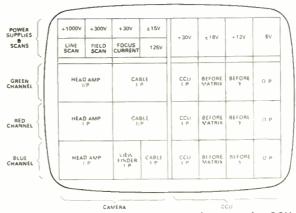


Fig. 2. The automatic test display is shown on the CCU. Each area is normally white, going black when a fault occurs.

indicates the area of the fault and the unit which should be changed.

Signal processing

An automatic black level control circuit is built into the camera to stabilize output to an optical black signal. Each camera tube is fitted with an optical mask which excludes light from the photocathode region outside the normal image format. The tube is overseanned by 10% at the beginning of each field, providing reference black to control the subsequent clamps in the amplifier chain.

A choice of four gamma laws is provided: 0.40, 0.45, 0.50, and 0.55. The function generator is maintained at constant temperature in an oven, tracking between channels being accurate to within 0.25% with respect to peak white signal.

Elimination of differential lag

A major problem of many three-tube cameras has been the greater degree of lag in the red and blue tubes, which has tended to produce color distortion in the smear behind a moving object. A white object tends to produce a multi-colored

Continued on page 39

Ask these people how to process 16mm and 8mm Ektachrome film fast.

CBS NEWS
New York, New York
Washington. D. C.
TELEVISIONE ITALIANA
Rome, Italy
NHK-NIPPON HOSO KYOXAI
Tokyo, Japan
EASTMAN KODAK COMPANY
Rochester, New York
ABS-CBN
Manita, Philippines
WISH
Indianapolis, Indiana
WTVM
Columbus, Georgia
KHOU
Houston, Texas
KDTV
Dallas, Texas
KVII
Amarillo, Texas
KMOX
St. Louis, Missouri
KHVM
Honolulu, Hawaii
WFGA
Jacksonville, Florida

WATTY
Indianapolis, Indiana
WRBL
Columbus, Georgia
KCST
San Diego, California
KXTV
Sacramento, California
WKY
Oklahoma City, Oklahoma
KTVT
Fort Worth, Texas
KRGV
Weslaco, Texas
WDAM
Hattiesburg, Mississippi
WDHN
Dothan, Alabama
WTNY
Ft. Meyers, Florida

KLFY
Lafayette, Louisiana
WAPT
Jackson, Mississippi
WJTV
Jackson, Mississippi
WSWO
Syringfield, Ohio
WLVA
Lynchburg, Virginia
KNXT
Lynchburg, Virginia
WNDU
South Bend, Indiana
WPRI
Providence, Rhode Island
WTVC
Chattanooga, Tennessee
KJAC
Port Arthur, Texas
WCTV
Tallahassee, Florida
KCBD
Lubbock, Texas


WEAU
Eau Claire, Wisconsin
WUSN
Charleston, South Carolina
WLUC
Marquette, Michigan
KFYR
Bismarck, North Dakota
WTOK
Meridian, Mississippi
KOSA
Odessa, Texas
WJAR
Providence, Rhode Island
WHTN
Huntington, West Virginia
WRDW
Augusta, Georgia
WNCT
Greenville, North Carolina
WDAY
Fargo, North Dakota
KARD
Wichila, Kansas

WANE
Fort Wayne, Indiana
WBRZ
Baton Rouge, Louisiana
KHAS
Hastings, Nebraska
KRBC
Abilene, Trixas
KATV
Little Ruck, Arkansas
WPTA
Fort Wayne, Indiana
KOTV
Tulsa, Oklahoma
KTUL
Tulsa, Oklahoma
KNTV
San Jose, California
KBMT
Beaument, Texas
KARK
Little Rock, Arkansas
KALB
Alexandria, Louisiana
WSPA
Spartanburg, South Carolina

Do they know something about Jamieson's Mark IVA color processor you should know?

Jamieson's re-engineered low-cost Mark IVA 30 FPM color processor is the easiest of all machines to operate. It is fully instrumented. Automatically controlled. It has a warm-up time of just 10 minutes. A put-through time of just 23 minutes. And the Jamieson Mark IVA delivers processed film at a rate twice that of other machines of similar size.

Write us for complete information on the Mark IVA and our other processors.



EQUIPMENT DIVISION

JAMIESON FILM COMPANY

9171 KING ARTHUR DRIVE, DALLAS, TEXAS 75247

(214) 638-2660

Circle 125 on Reader Service Card



En Line

Eliminate the dropouts from your helical playbacks. And maybe a few from your subscriber list.

Nobody's happy with video dropouts. Not you, and certainly not your customers. But up till now, there was nothing you could do about it.

Soat 3M, we've taken all that we've learned about

dropout compensation in quadruplex VTR's and come up with a Video Dropout Compensator for the helical VTR's used in most CATV systems.

It replaces all lost video information—in color or monochrome—with signals exactly matched for luminance and chrominance while maintaining video



stability and full color interlace even through multi-generation dubs.

There are no white or color flashes, no color mismatches, no grayed-out values. The only way the home viewer can detect its operation is that he gets the best picture he's ever had,

which ought to make both you and him happy.

Because a happy subscriber is a happy subscriber.

Mincom Division 3 COMPANY

300 SOUTH LEWIS ROAD . CAMARILLO. CALIFORNIA 93010

Circle 107 on Reader Service Card

Test gear

Plug-in sweep oscillator, Model 3304B, covers VHF, UHF and military telemetry bands 1 MHz-1 GHz, and commonly used 1F frequencies. Linearity 5% 50 kHz-1GHz, RF output 0.35 V rms, For use with Model 2003 Sweep System, \$1095, Telonic,

Cable test set checks continuity with pulse. Range 2-10,000 yards with accuracy of ±5% on CRT, ±2% using X-shift vernier. Checks cables from 10-1000 ohms. Power supply: rechargeable hattery, 117 or 235 Vac, 45-550 Hz. James G. Biddle. 280

Signal generator/frequency marker covers 300 kHz-300 MHz in six bands, with 1 V output ±0.25 dB. Has 54, 10, 1 MHz, 200 kHz crystal (harmonic) combs, and crystal sideband marker 4.5 MHz from the variable marker. Output is ALC'd. KAY ELEMETRICS. 281

Gain/delay test set, Type SPAF, allows direct reading of envelope delay and amplitude response distortions between luminance and chrominance in TV system. Measures amplitude -6.6 to +6.6 dB with 0.1 dB accuracy; delay -112 to +112 ns with ±2 ns accuracy. Usable on both NTSC and PAL systems. \$1500. ROHDE & SCHWARZ. 282

TV test modules: pulse bar and ramp signal generator; linearity/variable APL generator; multihurst generator; combination sync/hlanking adder and black/white generator; har/dot generator. Each self-powered, independent, may be driven internally or hy external sync. Each provides three composite outputs plus VIT output, all usable simultaneously. WARD. 283

VSWR/wattmeter Model 3122 simultaneously displays forward and reflected power with VSWR during normal operation or maintenance. Plug-ins permit selection of ranges: 10 W-10 kW, 0.45-2300 MHz. \$200. BIRD. 284

Multi-purpose generator produces sine, square, triangular waveforms, plus/minus sine, plus/minus square, plus/minus pulse, haversine, and others. Has dual output amplifiers. Fre-

For more information, circle boldfaced numbers on Reader

Service Card.

BROADCAST BQUIPNIBNI

New and significant

Dropout analyzer discriminates, counts, displays, and provides per-



manent dropout profile chart of videotape under test. Operates automatically with any VTR, quad or helical, and frees personnel for other duties. Provides instant visual display for on-the-spot trouble-shooting, and provides performance history of tapes. Also certifies and grades new or old tapes for use as high-band color, low-band color, monochrome, master or dub tapes. Four models available; VTA-103 capable of additionally monitoring audio and control tracks. Kattronics.

Safety matrix provides fail-safe system of paralleling two audio power amplifiers to common load. Model JBL 7125 allows parallel connection of amplifiers up to 150 W rms each, so that if one amplifier fails it is automatically switched out of circuit and power output is 3 dB down. Panel lights show normal operation and failures. Relay contacts allow remote external indicators such as bells, buzzers, lamps. Front-

panel meter shows balance between amplifiers. James B. Lansing Sound. 276

Video effects amplifier produces synthetic colors, enhances images. Video Quantizer Model 606 may be used to select from one to 16 slices of data at pre-selected amplitudes which are then mixed to achieve complex patterns. Applications include image tone reduction, PCM simulator, equal brightness contour generator, video keying source, image enhancement, electronic art, color synthesis. Will drive RGB color monitor direct, or may be fed to NTSC encoder for use in broadcast system, \$3500, Colorado 278 Video.

Slow-scan TV system consists of camera and monitor which operate over 2-kHz channel and furnish 128-line picture in eight seconds. System can use voice-quality telco line or pictures may be stored on



audiotape recorder. Camera operates with normal room lighting. \$1391. ROBOT RESEARCH. 277

quency range 0.1 Hz-5 MHz (primary generator), 1 Hz-1 MHz (secondary generator), 1000:1 voltage-controlled frequency. Modes include run, gate, trigger, pulse, hurst, sweep. \$595. Exact Electronics. 285

Television equipment

Studio system packages are intended for CATV local origination, educational TV, similar uses. Colorcaster 1 includes camera, color VTR, color monitor, audio system and cabling; \$12,400. Colorcaster 11 includes film and slide projectors, multiplexer, color monitor, audio system, cabling, color film chain and color VTR; \$20,700. Colorcaster III includes color studio camera, VTR with assemble and insert editing, video switcher and special effects unit,


monitors, audio console cartridge and recorder, film-chain island including color camera, plus lighting. IVC. 295

TV demodulator Model DEM911 covers both UHF and VHF bands, has defeatable automatic fine tuning, four 1F stages, RF sensitivity better than 15 μ V, video output 1.5 V pk-pk in 75 ohms. \$279. SC ELECTRONICS.

Monochrome camera has 7-in. view-finder, both video and RF output, is available with or without zoom lens. Has AGC, uses 3/3-in. separate mesh vidicon. Model AVC-4000A without lens, \$1100; Model AVC-4000A/V-5, with 5:1 zoom lens, \$1550; Model AVC-4000A/V-10, with 10:1 zoom lens, \$2200. Sony. 297

Continued next page

If you want a tube distributor who knows your business, give it to him.



He's your RCA Industrial Tube Distributor. No.1 in tubes for photosensitive applications.

Some of our distributors have been involved in the "light and heat conversion technology" for as long as we have -40 years. They can spell spectrophotometric and define a Cerenkov Radiation Measurement.

But experience is only one reason why it pays to give your replacement tube business to an RCA Industrial Tube Distributor. Consider these reasons as well:

Inventory. It reflects his sensitivity to your needs. He carries the widest and finest line of

photosensitive tubes and devices in the industry.

Technical data. He is a source of continuously updated technical in-

Engineering help. Many of our distributors employ engineer-specialists to work with your engineers whenever necessary.

Need more reasons? You'll get them when you call your local RČA Industrial Tube Distributor.

For starters, ask him for the new 1971 Guide to RCA Industrial Tube Products, or write: RCA Electronic Components, Commer-

cial Engineering, Dept. 21B, Harrison, New Jersey 07029.



Video monitors: Monochrome units available with 5, 9, 15, 18, and 22-in. CRTs. Color monitor has 23-in. pix tube. All have front controls, modular construction, audio systems, Au-DIOTRONICS

Film processors available in Super-8 or 16-mm versions. FILMOpetite may be daylight-loaded with camera magazines: operate quietly and are compact (48 \times 54 \times 24 in.). Color and black-and-white \$6000-\$18,000. Bell & Howell.

Broadband down-converter for ITFS 2500-MHz band uses low-noise transistors. Schottky-barrier mixer diode, has noise figure of 7-8.5 dB. Mcdel MC-2500 has 18-20 dB gain, frequency stability of ±50 kHz. Operates -40° to +140°F. EMCEE. 300

Zoom lens is 6×9.5 with aperture of f/1.6, angle of 68° and may be focused at full aperture as close as 24 in. ANGENIEUX.

Audio gear

Equalizer-amplifier module accepts mike or line level input, consists of preamp, straight-line attenuator, equalization and program amplifiers. Has 12 dB boost and attenuation and reciprocal equalization curves for each of eight frequencies. Phase reversal switch allows 180° shift of incoming signal. Echo send before or after attenuator or equalization. ELECTRODYNE.

Automatic rewind-cue unit operates with any Ampex or Scully tape transport. Works with automation system, causing any single-direction tape to rewind at end and automatically recue at start, without using tape machine brakes. \$495. Ron Crider Inc.

Recording studio console provides up to 28 inputs and 16 outputs, is only 4 ft. wide. Model 9300A has plug-in modules and Modulite volume level meters, which use sequential colored lights to indicate audio level. Console has channel-check facility which tests all input lines without disturbing program output. Internal or external echo. ALTEC LANSING.

Low-cost noise-reduction unit is B-Type Dolby system designed for semi-professional tape machines. High-frequency noise reduced by approximately 10 dB when tape is prccessed by unit, which can match nearly any tape deck. Advocate Model 101; \$125. ADVENT CORP. 312 Continued next page

TELEMATION'S TCG-1425
ELECTRONIC CHARACTER
GENERATOR, DESIGNED FOR
BROADCAST APPLICATIONS,
COMBINES QUALITY
ENGINEERING WITH
OPERATOR CONVENIENCE.

READ THIS AD FOR OPERATING FEATURES, PRICE, AND GENERAL DESCRIPTION WILLIAM SHEPRISED

THIS DISPLAY WAS PRODUCED
BY A MODEL
TCG-1425
CHARACTER CEMERATOR.
NOTE THAT ALL 14
LINES ARE HORIZONTALLY
CENTERED ON THE SCREEN THIS WAS AUTOMATICALLY
OONE USING THE "CENTER
LINE" FEATURE CONVENIENTLY LOCATED ON THE
TCG-1425 KEYEDARD.
SAVES TIME - INCREASES
FLEXIBILITY.

Put more character in your productions

TeleMation can give you all the Character Generator options for a lot less than you may think!

The TCG-1425 Broadcast Character Generator produces 14 lines of 25 characters each—full-page displays formed by line not dot matrix methods, so characters are all uniformly bright, easy to read. The TCG-1425 offers more editing functions than any other character generator and provides such flexible operating features as:

- Automatic Synchronization to either of two keyboardselectable sources — super over network without genlock.
- Eight Special Editing Functions for fast, first-time composition and editing, including Hop Lett/Hop Right, Snake Up/Snake Down, Copy Up/Copy Down, Open Line/Close Line.
- Automatic Line/Page Centering Automatically centers any line in the display, or the entire page Information may be centered after entry.
- 15th Preview Line Allows composition preview. This line may be inserted into on-air cisplays with the "Copy-Up" feature.
- Random Access Disc Memory Accessories Available for storage and retrieval of up to 1,000 lines of character generator information.

The TCG-1425 has a few other convenient control features, such as one-line 560-character horizontal crawl from internal memory, vertical wipe (window shade effect), vertical roll, and flash. But the most convenient feature of all is the price:

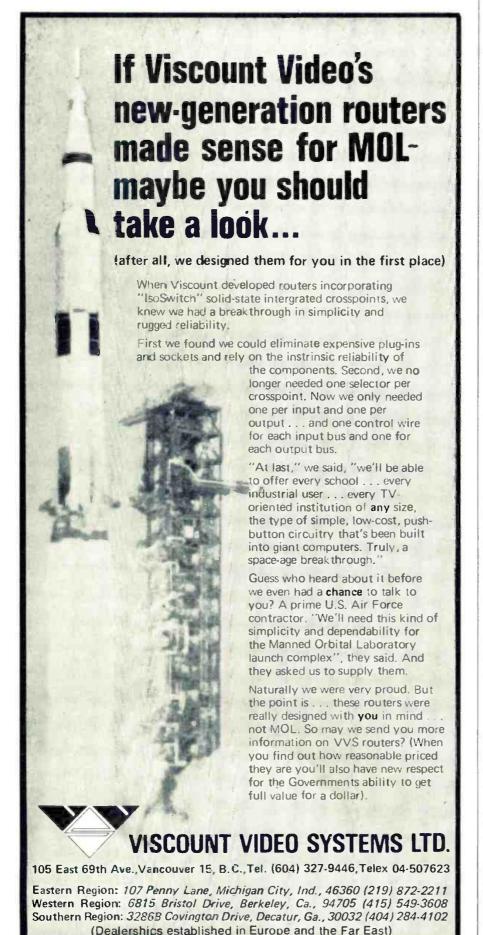
TCG- 1425 Electronics Unit
Keyboard Control Unit
Matting/Shadowing/Edging Option
Random Access Disc Memory
S7,200.00
995.00
1,595.00
On Application



TELEMATION

Post Office Box 15068 Salt Lake City, Utah 84115 Phone: (801) 486-7564

BRANCH OFFICES: ALBUGUERGUE • ATLANTA • BOSTON • CHICAGO • DALLAS • DENVER • HOUSTON • INDMANAPOLIS • LAS VEGAS • LITTLE ROCK • NEW YORK • NORWALK • MILWAUKEE • PALO ALTO • PASADENA • PHOENIK • SAN DIEGO • SALT LAKE CITY • ST. LOUIS • TULSA • WASHINGTON • RIO DE JANEIRO • SAO PAULO



Monitor speaker system includes solid-state amplifier protected against transients and overloads. Model MS-7000-02 uses silicon transisters, acoustically baffled speaker and all welded steel construction. Kelmar Systems.

Reverberation unit uses multiple springs and floating threshold peak limiter which reduces peak noises and overloads. Orban/Parasound unit is available in console or rack mount, with or without power supply, Parasound.

314

CATV equipment

Tractor has five hydraulically operated attachments for trenching, cable laying, backfilling, grading, dozing, digging, and boring underground. M450 Ditchmaster digs 14 in. wide down to 48 in. deep, buries cable or flexible tubing 24 in. deep. Has center articulation, power steering, four-wheel drive, four-speed transmission. Vermeer. 320

Shield-bonding kit makes bonding and grounding connections in splice closures and pedestal terminals. Shield connectors may be used on any plastic or lead sheathed cable. Formed lip fits over aero-seal clamp, and staked attachment bolt is fastened through hole in pedestal bracket so cable is securely anchored with conductivity no less than of No. 10 copper conductor. Preformed Line Products. 321

Two-way filter separates or combines VHF (50-252 MHz) and sub-VHF (5-30 MHz) signals, allowing addition of sub-VHF services to existing systems with minimum equipment change. Cascade. 322

Broadband VHF/UHF antennas have moderate average gain, sharp horizontal pattern, high front/back ratio, low noise level, broad bandpass. Para-Periodic line includes VHF low band and FM, VHF high band, FM only; UHF translator (70-83) model, and all-band UHF. Elements made of solid aluminum rod alloy with diagonal bracing to withstand icing. SiTCO. 323

Bidirectional amplifiers include trunk, trunk bridger, distribution, and multi-set models. Reverse capability is 10-30 MHz. All models built in heavy-duty RFI-shielded housing, hermetically sealed, with surge and lightning protection, inbuilt taps, sealed entry connectors, and tilt-compensated gain. Electronic Industrial Engineering. 324

Damaged reels mean trouble for you! That's why Comm/Scope spends extra money for reels made of two plies of sturdy white pine bolted together. Fork lifts won't hurt them and they won't split on the job.

Comm/Scope quality is something special because of special efforts like this. And Comm/Scope quality never stops. Even after installation. Comm/Scope Alumagard and Coppergard coaxial cables are guaranteed for five full years...in writing!



For information and prices, write or call:

COMM/SCOPE CORPORATION


P. O. Box 2406 Hickory, North Carolina 28601 Phone 704/328-5371


A SUPERIOR CONTINENTAL COMPANY

Warehouse locations: San Rafael, California; Dallas, Texas; Tampa, Florida; Seattle, Washington; Sherrills Ford, North Carolina; Las Vegas, Nevada.

Comm/Scope quality costs us an extra \$3.42 here...

so you don't have any problems here!







A DIVISION OF COMPUTER EQUIPMENT CORP 6939 Power Inn Road Sacramento, California 95828

Circle III on Reader Service Card

CROSS-TALK

Drugs programming Dear BM/E:

Congratulations on your highly relevant, rational article on "Broadcasters and Drugs" in your November issue. It is more than time to look at the drug problem realistically. I only hope that this article is read throughout the industry.

Jon Busch Station Manager KSPN (FM) Aspen, Colorado

Ed. note: We have been pleased with the amount of interest generated by our feature, "Broadcasters and Drugs," November, BM/E, page 18. While two readers commented that our magazine was not the appropriate place for this kind of article, more than fifty responses have come in praising the coverage for its informational and rational approach. Two radio stations reported they were just starting a series on drugs and appreciated the additional material provided. One reader, however, took exception to most of the points made. His letter follows.

Dear BM/E:

In the November issue of your magazine, there was an editorial opinion concerning drugs. It must have used the same panel of "experts" that prepared the President's report on pornography. I have read most everything that has come my way on the subject of drugs, and I must say that this was the most ridiculous approach I have seen yet. It compares with the chemical testing of body fluids and glandular activity to see what effect pornography has on a person.

Anyone who would equate marijuana with coffee is the last person who should be turned loose before our young people. As for lsd (not capitalized), may I suggest you contact Art Linkletter. Better yet, why don't you talk to about a dozen drug addicts, if you can get them to talk,

and speak the truth.

Concerning "scare tactics," there are some things that any intelligent person is afraid of. Lack of fear is in some cases an indication of lack of knowledge, or stupidity. I doubt that you can show me one drug addict who started out to become an addict. I doubt that you can show me one alcoholic who set out to become an alcoholic. They simply weren't afraid of the stuff. It just wasn't that dangerous. Many of them are dead.

As for medical doctors, they are probably the last people who should

be taken as absolute authorities on what drugs do to others. I never met one yet who could handle a drug addict, or an alcoholic. I have had some experience with both, and I found the medical profession helped neither.

The use of drugs (not medicine) is immoral. There is no other classification needed to make it undesirable. It will also kill you. None of them are harmless. Ask any drug

addict, or aleoholic.


Ken Vassy Operations Manager WADA (AM) Shelby, N.C.

Audio comments

Dear BM/E:

My congratulations on your magazine's excellent article on audio limiting/compression/enhancing (October, 1970). In scanning the broadcasting industry's technical publications over the past few years, I have not seen such a comprehensive, cogent, and informative essay on the subject before. I feel that if more station chief engineers and "expert" station owners were to acquain themselves with the concepts covered in the article—the differences between hard limiting and clipping and expanding-compressing, and so forth—the audio quality of many radio stations would be improved. I have, over my years as a radio announcer and "golden-eared" audiophile and experimenter, seen many stations simply crank up a peak clipper or overload limiter and try to control program dynamics, with dreadful results. It seems that many station managers/owners have a curious kind of "modulation mania" that requires the mod meter needle to hover just at, or possibly above, 100%. More sophisticiated and subtle, if less extreme, program control by limiter/expander/compressors would be desirable, but of the seven FM stations I have worked for, only two have had the proper equipment for

Nevertheless, I must say it seems to me that years ago, before such complex devices as the Audimax/ Volumax or EMT 156 were even thought of, FM radio sounded better. The kind of thinking that prompted the CBS Labs' ads proclaiming "higher program power" on FM had not swept the medium up in a loudness race. And early mid-fifties recordings by Mercury, boasting on the jacket that "no compression of any kind has been employed" still sound more natural than many of the souped-up releases of today with their special audio processing (such as Dynagroove). As any musician with an ear for reproduced sound will tell you, recording/broadcasting engineers simply don't seem willing to reproduce the dynamics in their natural state. Will future electronicsteeped generations lose sight of the





Which model do the boards go in?

Any one of them. Conrac is introducing a new generation of monochrome broadcast-quality monitors. The same high voltage module and five quick-disconnect boards work in every model of the new series. They're interchangeable, and that's a big feature. You get the operational flexibility of being able to "board snatch" when needed. Reduced requirement for component stocking. Ease of maintainability.

You also get the next generation of Conrac monitors designed to meet the stringent requirements of broadcasting. Conrac's new series "S." A complete selection of black and white monitors. All solid state. Designed for UL approval. Your choice of 9-, 12-, 14-, 17- or 23-inch kinescopes. Available as cabinet, chassis, or rack-mount models with several important broadcast options. Write for details.




600 N. Rimsdale Avenue · Covina, California 91722 · (213) 966-3511

concept of loudness/softness, which was one of the great advances in music in the baroque and rococo eras? At the present time, every radio program and many records just seem to blast forth at the same droning level.

Stephen R. Waldee Los Gatos, California

Dear BM/E:

I'm writing to say that I especially enjoyed reading your October issue of BM/E. Audio processing is a matter which we at WMAJ are well aware of (Audimax/CBS Dynamic Presence Equalizer/Volumax in the audio chain to the transmitter, as well as extensive equalization of our NBC line, and careful treatment of



Yes, quality, service and price on CATV systems are the reasons for Fort Worth Tower's position as the industry's leading supplier. Experience gained as a pioneer supplier of CATV enables Fort Worth Tower to provide you with a quality product at a price that is reasonable and attractive.

Take advantage of our experience. For assistance in systems planning, engineering and complete systems quotations . . .

CALL OR WRITE TODAY

Fort Worth Tower

COMPANY, INCORPORATED

P.O. Box 8597, Fort Worth, Texas (817) JE 6-5676

-Associated Companies-

Tommy Moore, Inc.
Big State Engineering, Inc.
Tower Construction Finance, Inc.

Circle 113 on Reader Service Card

all recorded commercial material).

In spite of our careful attention to this matter, a problem has arisen: We refuse to overmodulate at this station, but some of the competing stations in our market area do. Their overmodulation is obviously present to the practiced ear. They drive their transmitters to clipping levels. We, personally, would rather have the clear, clean, legal signal that we now have. But there seems to be little justice in the fact that they do sound noticably louder than we do, which gives them some advantage from a sales standpoint (few of the sponsors, it would appear, are audiophiles, or they could have brought considerable weight to bear in the direction of lowered modulation).

I know this problem is not one peculiar to this market: Past employers have never said, "How's the distortion level?" or "There's not enough presence in the network line!" but I have been told, literally, to "keep the peaks in the red." This is a problem that has bothered me for some time, and after reading your October issue, I've finally decided to speak up about it. After all, we are doing the right thing, and all we (the engineers) get for it is static: "Are you sure our signal is as loud as it could be?"

Fortunately, the management here at WMAJ has placed its faith in our hands: We say that we are as loud as we can legally be, and they believe us. But I've known a lot of good engineers who got ulcers because of this. Do you have any suggestions, or should we just resign ourselves to living with overmodulation from the competition?

Gregory E. Miller Carl Volz, Jr. CE WMAJ-AM-FM State College, Pa.

Ed. note: If your competition is over-modulating AM on negative peaks, that's illegal and the Radio Inspector should hear about it. If he's over-modulating on positive peaks, which is currently legal, we suggest you write the FCC in support of its expected proposal to remove the loophole and limit all modulation to 100%.

Correction

Dear BM/E:


We were surprised to note in the July, 1970, issue of BM/E (page 30 thereof) that there appeared the statement "wmzk (MuZaK)..."...

WMZK does not have any authority to utilize the trademark "MUZAK."

Will you please make appropriate notation in your records concerning the foregoing—with an appropriate retraction of the error appearing in your publication.

Your cooperation would be appreciated.

Michael M. Goldberg MUZAK, Division of Wrather Corp.





Circle 114 on Reader Service Card

FCC Rules

Continued from page 12

to a local or national advertiser which shows broadcast of commercial announcements one minute in length, whereas in fact some of the announcements were only 30 seconds in length.

Interpretation: This is fraudulent billing. The invoice misrepresents the length of some commercials, a highly important element of the price

charged for them.

10. A licensee knowingly issues a bill or invoice to a local or national advertiser which sets forth the time of day or the date on which commercial announcements were broadcast. But in fact they were presented at a different time or on a different day, or were not broadcast at all.

Interpretation: This is fraudulent billing. Time of broadcast is often highly important in its value and the price charged for it. Charging for advertising not broadcast is clearly fraudulent.

Conclusion

All broadcast licensees are urged to review their billing practices carefully. If you are in doubt about a particular situation, consult your legal counsel.

BM/E

This section, providing broad interpretation of FCC rules and policies, does not substitute for competent legal counsel. Legal advice on any given problem is predicated on the particular facts of each case. Therefore, when specific problems arise, you would be well advised to consult your own legal counsel.



Make It Personal

Ken Brooks Sales Manager KUJ Radio Walla Walla, Washington

The Challenge: Landing new accounts is only part of the story in small-market advertising sales. Keeping them happy and helping them make the most out of their expenses is just as important. We had a chance to do this for one of our good customers—a Mayflower Mover—and ended up with an interesting promotional idea and a satisfied client. What he needed was a way to counteract a house-to-house campaign by his competitors, who were implying that "they" were Mayflower Movers. He was about ready to start on a huge ad schedule he couldn't afford.

The Solution: I convinced him we should do a simple campaign building his firm's connection with Mayflower through a personal approach. We built an image around himself and his wife—coupling radio spots with small newspaper ads using pictures of our client and his wife. Since he was starting to operate in a city nearby, this campaign could serve as a springboard and image builder for his expansion. We broadcast "The Adventures of Cliff and Tiny," weaving the commercial message through spots that were humorous, punchy, and that have so far proven very effective image builders. Our client has overcome the confusion caused by his competition, he's done it inexpensively—and he's built up a working image to earry with his operation as it grows.



The new Cybrix Verification System (TVS) confirms, in English, all events right off the actual tape being broadcast. No need to fuss with punched cards or paper tapes • Free of format limitations, the TVS prints out exactly what you put in. Typing errors are "on-line" corrected with computer ease • The TVS is compatible with both automated and non-automated stations • Try our new, easy-to-read logs. You'll never go back to the old gibberish. Contact us for more information. We'll respond immediately—in PLAIN ENGLISH.



5633 Topanga Canyon Blvd. • Woodland Hills, Calif. 91364 • (213) 883-2111

Circle 115 on Reader Service Card

FM: Specialize

Continued from page 19

From the subscription list of wfmt's monthly magazine, *The Chicago Guide* (paid circulation: 51,000), we know where our listeners live—largely in the higher-income lakefront and north suburban communities, the eastern strip of the city.

A perusal of Brand Rating Index gives some clues as to buying habits of listeners to classical music radio in contrast to nine other formats. It shows, for instance, that the classical devotee is far more likely than other radio listeners to purchase airline tickets, wine and liquor, recording tape, car rental services, securities, pipes, cat food and Volkswagens. They are also the highest TV viewers.

Armed with this precise kind of knowledge about the listener, we seek those sponsors for whom we feel we can do a job. We don't spend much time on the west side of town. We don't solicit used car dealers, finance companies or wig boutiques. Not that we couldn't do these advertisers *some* good; we're simply not the best way for them to spend their money.

But the selling doesn't stop with selecting the right client. We help him plan a strategy and produce commercial copy that is most relevant to our audience. Just as you don't talk English to a Spanish language market, you don't use a jingle to sell a sophisticated, educated audience which has just enioyed an opera or oratorio. For our format a

straight-forward, live commercial has proven to be the most effective way to please and persuade the listener.

A further selling point WFMT offers is a limit on commercial time. We'd rather charge a bit more than clutter the air with strings of confusing messages. We average just four minutes per hour, give one hour protection and avoid double spotting. These policies, combined with an especially attentive audience (not passive background listeners), give the commercials impact and exclusivity. They are heard, remembered and believed.

The result is that WFMT has the biggest revenue in Chicago FM and a renewal rate well in excess of 90%. Moreover, Pulse ratings typically show WFMT to have the largest "cume" audience in Chicago FM, even though its admittedly a "minority" audience.

These same principles apply to any other format. Every station has its strengths—unique attributes of its listeners and their buying patterns. The first job is to believe in the format and fully understand the audience. Then "lead from strength" and sell the station as a unique product. not just a set of rating points.

While the growth of FM as a whole depends on diversity and quality—the medium's ability to appeal to more and more different audiences—this doesn't mean that an individual station should not seek out a specific segment of this larger market and "do its own thing" as best it can. Through such diversification and specialization FM can prosper as a mass medium.

BM/E

FOUR WAYS TO SAVE



ON LEASED CIRCUITS

- 1. PCL-404, latest addition to our STL line, is a thrifty STL particularly well suited to AM application. Of course, suitable for FM or intercity service.
- 2. PCL-303 meets more stringent performance requirements ideal for FM or, in the dual configuration, FM stereo.

3. — PCL-303/C Composite STL enables the relaying of stereo programming on a SINGLE STL! A Moseley exclusive. With this system, the stereo generator is located in

this system, the stereo generator is located in the studio.

4. — RPL-2 Remote Pickup Link — ALL SOLID-STATE — studio-quality audio from remote broadcasts. 160 MHz and 450 MHz versions available.

Contact us for details on a complete system fulfilling your requirements. We even have a FIFTH way for greater savings!



MOSELEY ASSOCIATES, INC.
SANTA BARBARA RESEARCH PARK

111 CASTILIAN DRIVE GOLETA, CALIFORNIA 930171 (805) 968-9621

News

Continued from page 8

newspaper-CATV cross-ownership proceeding (Docket 18891), except that the NAB and ANPA (American Newspaper Publishers Association) must have comments in by April 16. Reply comments in both dockets are due to June 18, 1971.

• It is up to individual broadcasters to decide whether fairness considerations require carrying "the other side" of the question when running anti-smoking spots—according to the FCC's answer to the Tobacco Institute's argument that stations carrying anti-smoking spots must carry answering views that smoking may not be hazardous to health.

IN BRIEF...

NAB has begun preparations for May, 1971, which has been designated National Radio Month. The theme: "Radio . . . The Greatest Sound On Earth." Jingles and other promotional materials are being prepared to help acquaint the public at local stations with the scope of radio services available.

Other recent NAB activities include support from President Vincent T. Wasilewski for "comprehensive campaign expenditure reform" instead of the "piecemeal approach" which had been demonstrated by the bill vetoed by President Nixon limiting only radio and TV campaign expenses Three executive vice presidents have been named by Wasilewski: Grover C. Cobh (vice president, broadcasting, of Gannett Co., Rochester, N.Y.) will take over station relations; Paul B. Comstock (currently NAB vice president and general counsel) will handle government relations; public relations will be the responsibility of Paul Haney (now vice president for public affairs with Houston Astros and

- Astrodomain) Requests made to the FCC by NAB include: • Eliminate the requirement for resistors on transmitters of non-directional stations where the radiated signal must be limited. This would bring the requirements in line with those for directional stations which are allowed to reduce transmitter power by means other than use of resistors.
- Abandon the 1966 proposal to reallocate land mobile radio services, since recent FCC rulings already "resolve the frequency congestion problems at issue.'

the new mcmartin consoles



The new 8-mixer McMartin consoles feature outstanding flexibility, ease of operation and clean-cut styling. All modules are plug-in. Up to 27 inputs may be accommodated. Highest quality components, including maintainable step-type attenuators, are used.

Typical program circuit program specifications are: ±0.5 dB frequency response; distortion of 0.5%, 20 to 20,000 Hz; and signal-to-noise ratio of 74 dB for all models. Full cue, intercom and monitor facilities are standard.

Mono, stereo or dual channel models are available The new McMartin B-800 series consoles deliver performance, operating flexibility and are priced right.

MONAURAL B-801....\$2,350. STEREO B-802.....\$3,200. **DUAL CHANNEL** B-803.....\$2,650.

For details, contact: **Broadcast Product Manager**

$M^cMartin$

605 north thirteenth street omaha, nebraska - 68102

Circle 117 on Reader Service Card



Save space, save money, and get higher output level all from one Fairchild Model 692LA/30 Dual Line Amplifier Card!

FEATURES:

- Continuous output 30dbm into 600 ohms.
 Distortion: less than 0.2% 50 to 15,000 Hz
 0.5% 30 to 20,000 Hz
- Low noise
- Gain: 55 db (variable)
- Bridging input: (10K)
- Output impedance: 10 ohms Power requirements: 48 volts at 55 ma
- each amplifier (quiescent 15 ma) Two amplifiers on 3½" x 5" card
- Price: \$110

Another INTEGRA II Product from FAIRCHILD! For complete details write today to:

FAIRCHILD Sound Equipment Corp. 10-40 45th Avenue, L. I. C. N. Y. 11101

Circle 118 on Reader Service Card



Circle 119 on Reader Service Card

FM: Make It Unique

Continued from page 19

business in a few weeks. Innovations saw us through.

New logging ideas, some simpler methods of automation requiring less expensive initial outlay, better music library selection, combination announcer-salesmen . . . all these can lead to greater success and more profit in today's FM station.

3. Plan toward a goal

Put your plan on paper. Be specific.

For example: Make a careful study of your top expenses, then figure how to make an income giving an excellent profit over the maximum expense figure. Write down the sponsors you'd like to have on the station and about how much you could expect to receive from each one each month; take into account each customer's seasonal or other trends. Include twice as many sponsors as you expect to get (or more) and then go after each one with specific ideas to show him how your station can increase his business.

On programming: Get a definite idea in your mind of how you want your station to sound—what "image" you want to convey and which group of listeners you wish to reach most effectively. Then list the ingredients of the approach that will create that sound. On your list might be the kind of announcers you'll use, the type of copy you'll accept, the policy you'll choose for handling the music.

Many a bright operation has been squelched by an operator who panicked at a low rating or (listening to a well meaning traditionalist or legal adviser) changed either format or operation methods. You can't be reckless, of course, but if you know you're right and are serving a real need, stick with it. Guard against letting others dampen your enthusiasm.

When you get to a low point, a good idea is to bring an objective man in from another city to listen to your station. Pick a radio owner or operator who doesn't have an axe to grind and who doesn't know you well. You may discover that your ideas and programming are really very good.

4. Get expert information

Find out everything everyone else has done by visiting other operations or getting information from someone who already has a success story.

When we began, we visited every station we could that programmed the way we intended. We stole ideas from four or five FM operations, combining them and using the ones that fit our needs.

A good number of undeveloped FM stations are still out there in medium and large markets. Bold new programming ideas or services may open exciting possibilities for profit at stations begging for profitable program ideas.

BM/E



Automatic Color Camera

Continued from page 24

smear as it moves rapidly across the screen. In the Mark VIII camera, this defect has been overcome by using differential image sizes on the three tubes to increase the relative brightness of the red and blue images. Lag is inversely proportional to image brightness, and thus it has been possible to balance the lag in all three tubes. Smearing from fast-moving objects is therefore the same color as the object itself, which is tar less noticeable.

Pickup tubes

Although the Mark VIII can use any standard 30-mm lead-oxide vidicon, it was designed to use the latest type of Leddicon tube developed by English Electric Valve Company. This tube incorporates a highlight overload protection (HOP) gun which discharges scene highlight overloads, and eliminates burned-out "puddles" caused by specular reflections from glass and other bright objects.

The Leddicon also incorporates a light bias feature, which reduces lag usually associated with most lead-oxide tubes at low-light levels. And an optically coated faceplate is used to reduce light loss due to reflection at the front surface. The coating gives an increase of some 3% in light input to the tube.

The camera will produce just acceptable pictures with the iris at f/2.2 down to five foot-candles. A quality picture is obtained with the iris at f/4 and incident lighting at 75 foot-candles.

Camera cable

A 34-conductor cable is used, including three coaxial conductors which carry the three video signals from the camera to the CCU. The cable carrying the blue signal is used also to transmit the viewfinder signal from the CCU to the camera by heterodyning video up to a band in the range 10—20 MHz. Frequency modulation is used to avoid the necessity of cable equalization.

Time-division multiplexing is employed to transmit line and field timing information for deflection circuits in the camera head, together with 17 on/off control signals from the CCU to the camera, and three from the camera to the CCU. The control inputs are sampled every field, one input being sampled per line. The first 24 lines of each field are used for this purpose.

Where to see it

It's expected that Ampex—which will market the camera in the U.S.—will show the Mark VIII at the upcoming NAB Convention in Chicago this March. Marconi unveiled the camera at the London International Broadcasting Convention in London last September. Units are currently in production by the company for the BBC and for London Weekend Television.

BM/E

CF2 FILM CONDITIONING SYSTEM FOR TELEVISION STATIONS

The NEW CF2 film conditioning system automatically—CLEANS—LUBRICATES—COATS—CONDITIONS motion picture film, providing full brilliance, resolution and clarity to soiled and damaged films and commercials for TV transmission.



COATS—fills film scratches and surface defects, preventing further build-up of dirt, and uniformly coats both cell and emulsion sides.

CLEANS—ultrasonic cleaning removes all surface contamination, even from scratches and abrasions, providing clean, static-free film.

LUBRICATES— makes brittle film pliable, less liable to cracking, breaking and sprocket slippage during transmission.

Drastic reduction in kinescope maintenance costs by reducing projector wear caused by abrasive film, particularly on film gates.

CF2 pre-projection run-through permits inspection and repair of open splicing and broken perforations eliminating embarrassing and expensive downtime while "on the air".

After conditioning, film may be stored for prolonged periods of time, available for immediate re-use.

This new system was developed from the patented Lipsner-Smith CF2 Ultrasonic Film Cleaner which is "standard equipment" in every major film laboratory in the U.S. and 46 other countries the world over.

For full details, write or call



LIPSNER-SMITH CORPORATION 7334 No. Clark St., Chicago, III, 60626 • 312 • 338-3040

11803

Circle 121 on Reader Service Card

BM/E CLASSIFIED MARKETPLACE

CLASSIFIED ADVERTISING RATES

DISPLAY CLASSIFIED ADVERTISING: \$22.50 per inch 1x; \$22.00 per inch 3x; \$21.00 per inch 6x; \$20.00 per inch 12x. ALL OTHER CLASSIFIED ADVERTISING 25¢ per word; minimum \$3.00. BLIND BOX NUMBER: No extra charge. Replies sent to address below will be forwarded to you. Check with order. CLOSING DATE: 5th of 2nd month preceding issue date.

BM/E, Monterey and Pinola Avenues, Blue Ridge Summit, Pa. 17214 Phone 717/794-2191

HELP WANTED

Southeastern AM-FM-TV Station offers above average salaries for engineers experienced in AM-FM-TV operation and maintenance. First Class License necessary. First Class Engineers without experience will be considered. Reply must be complete with references, photograph and salary requirements. Reply Box 271-4 BM/E, Blue Ridge Summit, Pa. 17214.

CHIEF ENGINEER—For Southeastern Public TV station converting to color and planning construction of Public FM station. Experience in broadcast engineering, operations, and management required. Resume must include experience, salary history. and expected salary. Box 271-3 BM/E, Blue Ridge Summit, Pa. 17214.

Chief technician for New York State Cable system. Experienced in all areas of CATV... system construction, system maintenance and supervise technical staff. Available immediately. Box 271-2, BM/E, Blue Ridge Summit, Pa. 17214.

POSITION WANTED

Talk show host-MOR d.j. unique, repeat, unique format, no hassles, no fights, makes friends for sponsors, station, northeast preferred, will relocate for right offer. Proven track record, references, major market calibre. M. Sandler, Smith St., Perth Amboy, N.J. 08861. Call collect (201) 442-3488.

Somebody needs me! In broadcasting since 1965. College graduate. Experienced in all phases of television production, news, film, radio, and cinematography (single and double system) I. Stuart Landa, #80 Pleasant Hill, Carbondale, 111. 62901.

Unhappy talented announcer looking for right opportunity. 2 yrs. exp. in dj, news, prod., programming. Married, stable, conscientious, 3rd. phone. Reply: Job, Box 168, Alloway, N.J.

IST Phone, Bill Wade grad, up-tempo MOR/top 40, tight board, draft exempt, dependable, will relocate: Howard Goff, Box 214, Cardiff, Cal. 92007.

EQUIPMENT FOR SALE

G.E. Transmitter Type TT-42-A, modified—(Ch. 2) used by WBBM-TV as its main transmitter until October 1, 1969. Equipment still installed at 33 North LaSalle, Chicago. To be sold as is. Buyer to remove. \$25,000. RCA Transmitter type TT-5, water-cooled—(Ch. 2) used as a spare at the above location until Oct. 1, 1969. Equipment still installed; to be sold as is, Buyer to remove. \$5,000. L. A. Pierce, Dir. Tech. Oper. 630 McClurg Court, Chicago, Ill. 60611.

SCULLY TAPE RECORDERS: Mono, 2, 4, 8, 12, & 16 track models plus 270 automatic players. Some models in stock now. W.A.L. custom audio control consoles & console modules. Solid state 120 Watt power Amps. We buy and rebuild Scully lathes. WEIGAND AUDIO LABORATORIES, 1NC. 3402 Windsor Road, Wall, N.J. 07719. Phone 201/681-6443.

SOLID-STATE AUDIO PLUG-IN OCTAL (1" Dia x 2" H) modules. Mic preamps, disc & tape preamp-equalizers, tape bias osc. & record ampl., power amps & power supplies. Send for free catalog and audio applications. Opamp Labs., 172 So. Alta Vista Blvd., Los Angeles, Cal. 90036.

1 Ampex 3200 Slave . . . \$1500.00, I Ampex 300 Half or Full Track . . . \$900.00. 2 Ampex 350 Record Reproducer Amplifiers without power supplies . . \$200.00 ea. 2 Ampex 351 Record Reproducer Amplifiers . . . \$250.00 ea. All equipment in excellent condition. Best offer. Box 271-1, BM/E, Blue Ridge Summit, Pa.

EQUIPMENT FOR SALE (cont'd)

Used Equipment: McMartin—Ampex—Magnecorder—CBS—other misc. Let us know your needs. New equipment available: Ampex—CBS—Belar—Tapex cartridges. Write for new and used equipment list. Mastertone Company, 8101 University Blvd., Des Moines, Iowa 50311.

Jack Panels and patch cords, Audio and Video, new and used. Precision video coax cable and connectors (Belden 8281). Write for catalog. Gulf Electro-Sales, Inc., 6325 Beverly Hill, Houston, Texas 77027. Phone 713-781-3066.

AMERICA'S LARGEST STOCK AND CON-SIGNMENT LISTING of new and used broadcast and recording equipment. We trade-sell and buy. THE MAZE CORPORATION, P.O. Box 6636, Birmingham, Ala. 35210.

CAPSTAN IDLERS for AMPEX 300, 350, 440 Series, self aligning with replaceable ball bearings. \$22.50 net. VIF INTERNATIONAL. Box 1555, Mtn. View, Ca. 94040.

Transmitter: Gates model BC5-A 5kw/lkw. Available around December 15. In use at present time, \$2750.00. Mastertone Company, 8101 University Blvd., Des Moines, Iowa 50311

TRANSMITTER, G.E., FM, 10kW, modified to 15kW. 4CX5000A grounded-grid finals, 4-400 driver, stereo exciter, and stereo generator. PRESENTLY ON AIR. INSPECTION INVITED. Spare G.E. final amplifier and power supply cabinets, plus two spare G.E. 3kW amplifiers. Best offer over \$4,000. Also, three plate transformers, 40kVA, 10kV, best offer. Contact KJOI, 2555 Briarcrest Road, Beverly Hills, California 90210, (213) 278-5990.

"FOR SALE: MOSELEY PCL-2B S-T-L IRANSMITTER AND RECEIVER, 2 COLLINS AGC AMPLIFIERS MODEL 26-U-1 AND THE SUPERIOR SYMMETRA-PEAK MODEL SP-63-1A. ALL IN GOOD CONDITION. CONTACT RUSS LATIOLAIS, CHIEF ENGINEER, KBBQ, BURBANK, CALIFORNIA 91502. PHONE (213) 849-3356.

The complete and reliable source for new and used broadcast equipment. Request our free listings. Broadcast Equipment and Supply Co., Box 3141, Bristol, Tennessee 37620.

Any type tower erection finance. Bill Angle—Tel. 919-752-3040. Box 55, Greenville, N.C. 27834.

WANTED

GARBAGE WANTED—If your station's tech room or basement is cluttered with old monitors, cameras, switchers, film chains, lighting, or other equipment—Here's your chance to clean house and make a tax deductible educational contribution. We can use anything and everything. Write: Inter College Radio Network-T.V. Dept., Clarkson College, Potsdam, N.Y. 13676.

BUSINESS OPPORTUNITIES

Radio Station. 5,000 watts. East. Ariz. \$175,000. 29% dn. KHIL, Willcox, Arizona.

50% growing Southwest AM paying good salaries, cash flow \$12,000 year increasing fast. \$55,000. \$15,000 down. Inquire including suggestions station ethics, public service. Box No. 271-5, BM/E, Blue Ridge Summit, Pa. 17214.

PROGRAM SERVICES

Deejay Manual—A collection of one-liner comedy pieces for sparkling DJ's \$3.00. Write for free "Broadcast Comedy" catalog. Show-Biz Comedy Service (Dept. R) 1735 East 26 Street, Brooklyn, N.Y. 11229.

PROGRAM SERVICES (cont'd)



Command Comedy . . . The "best" deejay comedy collection available anywhere! You must agree -or- your money back! Volume #1 -- \$7.50. Command, Box 26348-A, San Francisco 94126.

DEEJAYS! 11,000 classified gag lines, \$10.00. Unconditionally guaranteed! Comedy catalog free. Edmund Orrin, Boyer Road, Mariposa, Calif. 95338.

WANT TO BUY

16" DISCS WANTED CONTAINING OLD RADIO PROGRAMS, COMEDY, DRAMA, CHILDRENS SHOWS, NEWS, MYSTERY, ETC. OR TAPED COPIES OF THE DISCS. DON MARIS, 1926 CHEROKEE, NORMAN, ØKLA. 73069.

TECHNICAL SERVICES

VIDEO TAPE RECORDER AUDIO HEAD ASSEMBLY SERVICE

AUDIO MEAD ASSEMBLY SERVICE
Precision relapping of all heads and supporting posts, includes cleaning and testing.

AMPEX VTR audio assembly . . \$75.00 complete. Brand new shelf stock replacement heads of our manufacture available when relapping not advisable. LIPPS, Inc., 1630 Euclid St., Santa Monica, Calif. 90404 (213) EX 3-0449.

CUSTOM CARTRIDGE RELOADING and refurbishing. Fidelipac replacement parts and cartridges. Write us today for prices. PROFESSIONAL AUDIO SERVICES, BOX 1953, FT. WORTH, TEX. 76101.

INSTRUCTIONS

"1971 Tests-Answers" for FCC First Class License. Plus Command's "Self-Study Ability Test." Proven! \$9.95. Command Productions, Box 26348-A, San Francisco 94126.

"FCC FIRST CLASS RADIOTELEPHONE LICENSE IN SIX WEEKS. Results guaranteed. Classes in Dallas, Atlanta, Chicago, Cincinnati, Denver, Fort Worth, Hartford, Houston, Memphis, Miami Beach, Milwaukee, Minneapolis, Nashville, New Orleans, Oklahoma City, St. Louis, San Antonio, San Francisco, and Seattle. For information. contact Elkins Institute, 2603 Inwood Road, Dallas, Texas 75235 (214) 357-4001.

First phone through tape recorded lessons at home plus one week personal instruction in Washington, D.C., Atlanta, Boston, Detroit, New Orleans, Minneapolis, Seattle, Denver, Portland, Los Angeles. Proven results. Our 17th year teaching FCC license courses. Bob Johnson Broadcast License Training, 1060D Duncan, Manhattan Beach, Calif. 90266. Phone 213-379-4461.

American Institute of Radio, by encouraging students to attend both day & night classes can guarantee you a First Class License in 2½ to 3½ weeks. New classes start every Monday. Housing can be arranged for \$12-15 per week. Total tuition \$330. 2622 Old Lebanon Rd., Nashville, Tenn. 37214. 615-889-0469 or 889-2480.

ADVERTISERS' INDEX

AEL Communications Corp.,	
Subsidiary of American Electronics Laboratories, Inc	.5
Belar Electronics Laboratory, Inc 1	
Broadcast Electronics, Inc	
CBS Laboratories Cover	
Conrac Corp.	
Comm/Scope Corporation,	13
A Superior Continental Co	11
Cosmicar Optical Co., Ltd.	
Cybrix Corporation	
Dynair Electronics, Inc Cover	
Eastman-Kodak CM/E-	
Edison Electronic Division.	
McGraw-Edison Co.	3
Electronic Industrial Engineering	
Inc CM/E-1	3
Electro-Voice, Inc.	9
Fairchild Sound Equipment Corp34, 3	7
Fort Worth Tower Co., Inc 3	4
Grass Valley Group, Inc., The	5
Jamieson Film Co 2	5
Jampro Antenna Co., A Div. of	
Computer Equipment Corp 3	2
	9
Mincom Division, 3M Company 2	6
McMartin Industries, Inc 3	7
Moseley Associates, Inc 3	6
RCA Corporation	
Sparta Electronics, Inc	8
Spindler & Sauppe, Inc Cover	
Sylvania Electronic Components CM/E-	2
TAB Books4	1
Tektronix, Inc 7, 22, CM/E-1	0
TeleMation Inc. 2	
Telex, Communications Division 3	7
Viscount Video Systems Ltd 3	
Wilkinson Electronics, Inc 1	3

Sales Offices

SALES ADMINISTRATOR

Sally Ann Morley

NORTHEAST

820 Second Ave., New York, N.Y. 10017 Charles C. Lenz, Jr.

SOUTHEAST

Ken Fairleigh Associates, P. O. Box 3956, Charlotte, N.C. 28203 Kenneth F. Fairleigh 704-366-1434

MIDWEST

612 No. Michigan Ave., Chicago, III. 60611 Thomas F, X, Carter 312-642-3774

SOUTHWEST

1245 East Walnut St., Pasadena, Calif. 91106. Los Angeles 213-684-0590 Pasadena 213-795-1528

Lawrence C. Papp **Burt Underwood**

NORTHWEST

Thompson & Healey, Inc. 1111 Hearst Building, San Francisco, Calif. 94130 415-362-8547 Jules Thompson William J. Healey

JAPAN

Nippon Keisoku, Inc., P. O. Box 410, Centrai Tokyo, Japan 535-6614

BRAND-NEW - AN INDISPENSABLE HANDBOOK ON BROADCAST JOURNALISM!

Luidelines For News Reporters

by Sol Robinson, General Manager WLAD AM & FM, Danbury, Conn.

Timely as tomorrow's headlines — this is the book with all the answers needed by modern newsmen. Here is solid guidance, based on a real pro's long experience!

here is greater pressure today than ever before for newsmen to produce . . . from public, the government, and from station management. To a far greater degree than in the past, therefore, it is mandatory for both practicing and aspiring newsmen to be aware of and practice the fine points of their craft.

Based on Actual Experience

In this invaluable new handbook, author Sol Robinson, a thoroughly experienced and dedicated broadcast journalist, relates quite specifically, and in great detail, the scores of practical techniques he has found to be successful. To begin with he delves into the most pertinent question—just exactly what is expected of and required of a broadcast journalist. What are the problems he faces? How should he deal with news sources? How can he prepare news stories accurately and clearly?

To be successful, the practicing newsman must have the right answers—to these and scores of other questions. And he'll find them in this vital new work written by a thoroughly seasoned newsman.

Covers Vital Subjects

Covers Vital Subjects

Yes, here is a ready-to-use guidebook, chock-full of practical help for both newsmen and announcers, and for salesmen and managers who should have a full working knowledge of their news department.

The first Chapter deals with accuracy, pointing out the seemingly insignificant details that can sometimes lead to gross misunderstanding. Through the use of many actual examples, the author shows how to avoid this all-prevalent pitfall. The second Chapter discusses news source relations—how to get the real facts, confidences, mutual respect and trust, recognizing false or misleading tips, etc. Included are all the obvious—police, fire officials, hospitals, etc.—plus many more that are frequently overlooked.

An entire Chapter covers style and technique—how to write the story, how to say exactly what you want to say as clearly as possible, how to avoid the trite amateurisms that brand the beginner. You'll learn how to use professional language, and how to deal with and use "slang". . . plus becoming acquainted with new words that have evolved and become a part of our language. Also included is a list of commonly mispronounced words—another revealing characteristic which reflects on authoritativeness and professionalism.

Exclusive Data on

Exclusive Data on Minorities

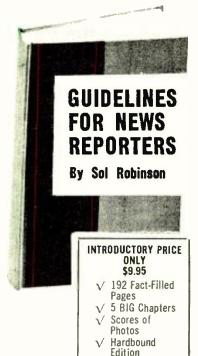
Another Chapter explores the news media and their relationships with minority groups. Do news stories encourage or discourage dissent and violence, and should they? Are newsmen partial to one side or the other? The art of being absolutely fair and objective in reporting what actually happened is the job of a journalist, and the author tells how to maintain the necessary objectivity vital to the continuation of free news media.

dia.

Illustrations include many photos, charts and graphs, plus an Appendix of synonyms for over 2700 modern everyday

FREE 10-DAY EXAMINATION

Guidelines for News Reporters is available for immediate shipment. Order now at the Introductory Price of only \$9.95 . . . at our risk . . . for 10-day FREE examination. SEND NO MONEY! Simply fill in and mail NO-RISK coupon below for this indispensable volume! (Note—3 or more copies ordered at one time are subject to a 10% dis-



CONTENTS

CONTENTS

The News Media: The Importance of Broadcast News; Broadcast News; Broadcast News and Print Media — Accuracy: News sources, "fips" Misuse of words; Libel and Slander—News Source Relations: Fise Officials; Accidents; hospitals, Municipal, state, and federal officials, plus other sources; riots—Style and Technique: Writing for the "ear"; Language: Slang; New Words and their meaning; mispronounced words; writing style—The News Media and Minorities: The factual and the sensational; the Importance of background; Civil Rights; Trust; Handling Stories with Racial or Ethnic Overtones — Synonymns for Often-Used Words. Appendix. Index.

NO F	≀ISK (COUPON	-MAIL	TODAY

TAB BOOKS, Blue Ridge Summit, Pa. 17214
Please send me copies of "GUIDELINES FOR NEWS REPORTERS" at the Introductory price of only \$9.95 for one copy (10% Discount on 3 or more copies.)
☐ I enclose \$ ☐ Please invoice on 10-day FREE trial
Name
Company
Address
City Zip
SAVE POSTAGE by remitting with order. B-21

Circle 122 on Reader Service Card

FROM THE BIDITOR

Revelations of Docket 18894

Our editorial in the December issue was a plea to broadcasters to clean up their signals and make a commitment to quality. A respected veteran broadcaster picked up the phone and said he didn't want to argue with some of the charges leveled against broadcasters, but suggested that CATV operators who degrade off-air signals ought to have been singled out for comment.

At the time, we were in the thick of reading some of the replies to the FCC's proposed technical standards for CATV systems, and could agree with our caller. The CATV industry itself embraces the need for some technical system standards. Broadcasters who filed comments wanted the standards to go further to prevent CATV operators from introducing ghosts in the transmission of local signals, and to prevent them from carrying an off-air signal at all if they could not get a reasonably clean signal at their receiving antenna.

Moreover CATV group operators evaluating systems for possible purchase have been shocked at the poor signal quality they found in many instances. Some of these systems never got out of the 1950s: vacuum-tube gear, jury-rigged cables, and the philosophy that any picture is better than no picture.

We think all that has to stop. If CATV is to grow up, it must accept its responsibilities along with its privileges. If a cable operator wishes to stake out an area and try his hand at making a profit, the signals he furnishes to subscribers should meet minimum technical standards. Broadcasters have been required to do so for years. The relevant phrase in the Communications Act is "the public convenience, interest, or necessity."

While we're suggesting minimum technical standards for CATV, let's agree with Archer Taylor that the entire television system should be closely examined by a blue-ribbon industry technical committee. The broadcast system—particularly color—could use some improvement. Receivers should be redesigned to accommodate both CATV and off-air reception, and eliminate such annoyances as direct pickup and ghosting when getting a cable feed.

We think the goal should be better TV for everyone.

The Editors

PRODUCT INDEX

A quick reference to products mentioned editorially or in advertisements. Page number is listed first (light face type) followed by reader service number (bold face.)

AUDIO

37/118	Amplifiers/Fairchild
37/119	Amplitiers/Faticititi
	Announcers' earset/Telex
28/310	Automatic rewind-cue unit/Ron Crider
37/117	Consoles/McMartin
38/120	Consoles/Sparta
28/309	Equalizer-amplifier module/Electrodyne
9/104	Microphones/Electro-Voice
30/313	Monitor speaker system/Kelmar
11/105	Monitors/Belar
28/312	Noise reduction unit/Advent Corp.
34/114	Power amplifiers/Fairchild
28/311	Recording studio console/Altec-Lansing
30/314	Reverberation unit/Parasound
27/276	Safety matrix/James B. Lansing
13/106	Stereogenerator/Wilkinson

TELEVISION CONTROL & STUDIO EQUIPMENT

28/300	Broadband down-converter/EMCEE
29/108	Character generators/TeleMation
C3/123	Color corrector/CBS
25/125	Color processor/Jamieson
C2/100	Demodulator/Dynair
27/296	Demodulator/SC Electronics
27/275	Dropout analyzer/Kaitronics
C4/124	Film chain slide projector/Spindler &
0 1, 22 1	Sauppe
39/121	Film conditioning system/Lipsner-Smith
28/299	Film processors/Bell & Howell
28/301	Lens, zoom/Angenieux
28/298	Monitors/Audiotronics
11/105	Monitors/Belar
33/112	Monitors/Conrac
27/297	Monochrome camera/Sony
30/109	Routing switcher/Viscount Video
27/277	Slow-scan system/Robot Research
27/295	
5/102	Studio system packages/IVC
	Various products/Grass Valley
27/278	Video effects amplifier/Colorado Video

TRANSMITTER EQUIPMENT

36/116 STL/Moseley

CATV (See also: Components, Wire & Cable) *Appears in CM/E (CATV supplement) only

30/324 Bidirectional amplifiers/EIE

*13/153	Bidirectional equipment/EIE
* 5/151	Converter/AEL
30/321	Shield bonding kit/Preformed Line
	Products
30/320	Tractor/Vermeer
* 2/150	Transmission equipment/Sylvania
30/322	Two-way filter/Cascade
*10/152	Vectorscope/Tektronix
26/107	Video dropout compensator/3M, Mincom

CCTV

8/126 Lenses/Cosmicar

TEST EQUIPMENT

27/280	Cable test set/James G. Biddle
27/282	Gain-delay test set/Rohde & Schwarz
27/285	Multi-purpose generator/Exact Electronics
27/279	Oscillator/Telonic
27/281	Signal generator-frequency marker/Kay
,	Elemetrics
27/283	TV test modules/Ward
22/127	Test instruments/Tektronix
27/284	VSWR-wattmeter/Bird
7/103	Waveform monitor/Tektronix

COMPONENTS, WIRE & CABLE

31/110 Coaxial cable/Comm-Scope

ANTENNAS, TOWERS & TRANSMISSION LINES

30/323	Antennas, broadband VHF, UHF/Sitco)
32/111	Antennas, fm/Jampro	
34/113	Towers/Fort Worth Tower	

MISCELLANEOUS

2 /101	A
3/101	Announcement/Edison
41/122	Books/Tab Books
35/115	Log system, automated/Cybrix





CBS LABORATORIES

A Division of Columbia Broadcasting System. Inc., 227 High Tidge Road, Stamford, Connecticut 0 6905

Cirple 123 on Reader Service Cand

No hangups. No sloppy focus. No accidental changes. No bull.


The thing you're looking at is the Spectrum 32 film chain slide projector. It's made for TV. Strictly.

The logic's all solid state. The optical, mechanical and electronic assemblies are modular. They can be unplugged and serviced without messing up the film chain alignment. All that makes your job a lot easier.

These things make it better. You have two channels. 16 slides each. The color, intensity and polarization of each is balanced perfectly. Automatically. There are soft preview lights so you can check all slides without spinning the magazine.

3 Each channel has only one mirror surface and it's set so it never needs adjustment. The magazines are so finely tuned there's no change in sharpness as you go from one slide to another. And if you need speed, they'll flip one to another in a second.

The lenses are all color corrected, coated and have a diaphragm and holder for neutral density or color correcting filters. You've got a choice of lenses including 7½' and 9' for multiplexing. Plus inverted 3" and 5" for direct projection onto a camera tube face.



Lamps have a low-glow Standby Mode. There's never a big surge current. You get longer lamp life. There's also a turbine blower for each lamp. And a blower system that cools every slide. And an air filter that keeps dust out of the works, slides and optics.

6 Warning: you have to pay a little bit less than you'd expect. You can't buy better. For all the specs ask your supplier, or contact Spindler & Sauppe, Inc., 1329 Grand Central Avenue, Glendale, California 91201. (213) 247-1610.

SPECTRUM 32 PROJECTOR Spindler & Sauppe

Circle 124 on Reader Service Card