


If you are planning a broadband communications switching and distribution system you should talk to DYNAIR.



That's right. DYNAIR specializes in th switching and distribution of broadban signals to 100 MHz. Our 70-MHz compute controlled microwave IF switching system distributes television and other informatio to all major universities in Indiana . . . an several other installations are now bein completed with similar equipment.

Large DYNAIR video switchers, som with bandwidths to 50 MHz, are being uses to route information from orbiting satellite Mars and Moon probes and a variety of other aerospace functions. Our standard video an audio switchers have been used for years i commercial, industrial and educational telvision. And most of our installations ar based upon off-the-shelf equipment.

Standard logic cards are available from stock for ease of assembling most compute interface and machine-control subsystem These cards mount in a universal fram which utilizes wire-wrap connections to establish the required interface functions. No merous manual control options are also available.

DYNAIR switching equipment is also based upon a building-block philosophy with the various types of switch, amplified and power supply circuit cards all beir stocked items which can easily be assenbled in standard mounting frames. Practicall any input-output configuration or capacit is possible with this planned approach and with the numerous crosspoints required | many systems, the economics of using stant ard modules can offer substantial savings.

Shouldn't you talk to DYNAIR? Give 1 a call today. Or if you prefer, drop us a no and we'll send literature.

DYNAIR ELECTRONICS, INI

6360 FEDERAL BLVD., SAN DIEGO, CALIF. 921 PHONE: (714) 582-92

DYNAIR

Circle 100 on Reader Service Card

Marconi. Products for the professional broadcaster.

Marconi. Products

Indiana University

Late 19/3

MARK VIII AUTOMATIC COLOR CAMERA

Automatic Line-up
Dynamic Centering
Uses three lead oxide tubes with light bias/ACT
High sensitivity (75fc @ f4)
Wide range of lenses
Lightweight, around 100 lbs. with lens
Half-inch camera cable
Built in auto-test facility





COLOR FILM CHAIN

16 mm film 60 slide capacity Unique multiplexer for on-line cuts Automatic operation Four-tube camera Electronic masking as standard Ouartz halogen lamps

55kW UHF TRANSMITTER

(paralleled arrangement pictured)

All solid state 5W drive
High gain five cavity klystrons, vapor cooled
Varactor modulator
Linearity corrections extend into sync. region
All power supplies built in
10 thru 40 kW powers also available

15kW VHF TRANSMITTER

Four second on time from cold
Only three tubes
Entirely self-contained including diplexer
Air cooled, single external blower
Uses IF modulation



IN ADDITION all Marconi TV transmitters feature full color performance with the high stability needed for remote control/ unattended operation and minimal, infrequent routine maintenance. Parallel or working/standby schemes are available.

MARCONI ELECTRONICS INC.

500 EXECUTIVE BOULEVARD, ELMSFORD, N.Y. 10523 • (914) 592-4500 • TWX 710-567-1230 • TLX 137376 And at: 2303 LOUIS RD., PALO ALTO, CALIFORNIA 94303 • (415) 328-1957 • Cables: EXPANSE PALO ALTO

Circle 101 on Reader Service Card





Lighting controls call for an investment, but the end result should be lower operating costs if you're skeptical, turn to page 18.

BROADBAND INFORMATION SERVICES, INC.

200 Madison Ave. New York, N. Y. 10016 212-685-5320

Editor:

James A. Lippke

Technical Editor:

Thomas R. Haskett

Contributing Editor:

Robin Lanier

Assistant Editor:

A. E. Gehlhaar

Art Director

Gus Sauter

Production Manager:

Arline G. Jacobs

FCC Counsel:

Pittman Lovett Ford Hennessey and White

FEBRUARY 1972/VOLUME 8/NUMBER 2

6 Broadcast Industry News Rundown of important events.

14 Interpreting the FCC Rules and Regulations Renewals: Determining community needs.

18 All The Things You Could Gain With A Television Lighting Control System . . . But Were Afraid to Try

For managers: How lighting control could save you money. For engineers: An overview on lighting control systems.

24 The Monthly Magazine Goes Local

For managers and engineers: How time and equipment is used at WBAP-TV to produce a half-hour monthly report.

26 How To Get Into Four-Channel Broadcasting

For managers and engineers: Sources of music and four-channel encoding-decoding equipment.

30 Test Signals For Monitoring Remotely Controlled TV Transmitters

For engineers: How you can tell if your transmitter is putting out a quality signal (Part 1).

35 Broadcast Equipment

New and significant products for broadcasters.

44 New Literature

Useful reading materials, including books.

CM/E MAGAZINE: For Cable Readers Only/Between pages 34 and 35

BM/E, BROADCAST MANAGEMENT/ENGINEERING, is published monthly by Broadband Information Services, Inc. All notices pertaining to undeliverable mail or subscriptions should be addressed to 200 Madison Ave., New York, N.Y. 10016. BM/E is circulated without charge to those responsible for station operation and for specifying and authorizing the purchase of equipment used in broadcast facilities include AM, FM, and TV broadcast stations; CATV systems; ETV stations; networks and studios; audio and video recording studios; consultants, etc. Subscription prices to others: \$15.00 one year, \$25.00 two.

Copyright © 1972 by Broadband Information Services, Inc., New York City. Controlled Circulation postage paid at East Stroudsburg, Penna.

10:37:13 AM COUNTING VIDEO SRCE T TIME PROGRAM AIR 0:03 VT1 VT1 HAPPINESS HOUR NEXT 0:20 F1A VARIETY PROMO FO C2 TOPICAL TA DM D MORNING NEWS
REM FS F PARADE

<<<<<<<<<<<<<<><<<<<>A -MAN-REM 45 10 130 120 103 10:45 00 ETCHUP 999 WRIGLEY **NEWS PROMO** RMB Ø AN C1 ANNOUN. Ø DU 0 02 -CLK-NET COMEDY HOUR 58 :30 10 DISCLAIMER UDF AN

If you are considering TV automation for your station, write for our new detailed brochure describing the APC-2000 Automation System and Associated Master Control Switching equipment. GVG Computer-Controlled Systems are supplied in building block form. This feature allows users to start with 15-event break capability, which can be expanded at a later date to provide a full day's programming with automatic logging.



THE GRASS VALLEY GROUP, INC. A.A.

FOR ADDITIONAL INFORMATION, CONTACT GRAVCO SALES, INC.

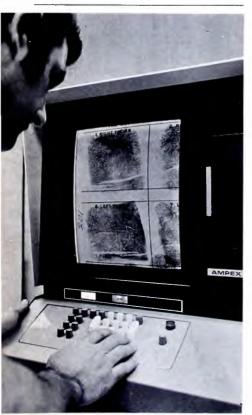
6515 Sunset Blvd. LOS ANGELES, CALIF. (213) 462-6618

Station Plaza East GREAT NECK, N.Y. (516) 487-1311 125 South Wilke Road ARLINGTON HEIGHTS, ILL. (312) 394-1344 Redbird Airport DALLAS, TEXAS (214) 330-1245 1644 Tullie Circle, N.E. ATLANTA, GEORGIA (404) 634-0521

BROADCAST INDUSTRY

Satellites Would Slash **Network Costs, Says MCI** Lockheed

Linking studios of 374 television stations across the nation via satellite would cut about 60 percent from annual networking costs, according to a proposal made to the three major networks by MCI Lockheed Satellite Corporation of Sunnyvale, California. Annual cost of the coaxial cable service now used is about \$70 million, MCI Lockheed says its service would cost about \$28 million a year, and would give expanded inter-studio programming to more than 80 percent of the U.S. population. The service would be in the four- and six-GHz bands, asked for by the networks. However, MCI Lockheed believes costs would be even lower at 12 and 14 GHz. The firm has filed an application with the FCC



Fingerprints via satellite. Ampex engineer checks clarity of fingerprint images after they were transmitted via satellite from California to Florida.

for permission to build a domestic satellite system.

Cable TV Info Center To Aid Cities

The Urban Institute has formed a Cable TV Information Center at 2100 M Street NW, Washington, D.C., to help cities realize the great potential of CATV. The center, under direction of W. Bowman Cutter, will provide legal, technical and community planning aid to cities requesting it. Center is funded by grants of \$21/2 million from Ford Foundation and \$1/2 million from the Markle Foundation. A staff of 30-35 including field representatives will be set up.

Cable and Videocassettes To Get Joint Exhibition in France

A two-section international marketing group will put on a large-scale exhibit in Cannes, France, from March 5 to 10, 1972, designed to bring together administrators, program planners, equipment makers in cable television and in the videocassette and disc field. The cable part of the show is called "Micab," for "Marche International De La Television par Cable." The video-cassette section is "Videa." Last year's edition of Videa drew 1200 participants from 31 countries, with 625 corporations represented. Advance inquiries, according to the management of the show, indicate more than 2000 registrations for 1972, respresenting 1000 corporations. American cable and videocassette equipment makers can get further information from J. Nathan, Suite 1103, 250 West 57th Street, New York 10019.

Ampex High-Speed Copying In Use by NET Television

Copying broadcast-quality video tapes at rates up to 50 times as fast as "real time" recorder-to-recorder copying, an Ampex ADR-150 system has gone into use by NET Television, Inc., Ann Arbor, Michigan. The ADR-150 copies by imprinting

magnetically onto the slave from a high-energy master tape. Five onehour copies can be made in about six minutes.

Goldmark Communications Part of Kinney

Dr. Peter Goldmark, upon his retirement from CBS Labs, has formed Goldmark Communications Corp., 1 Automation Plaza, Norwalk Conn. 06850. Kinney Services Inc., is the majority owner.

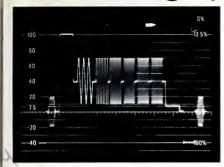
Goldmark Communications, which includes Joseph L. Stern, former v-p of engineering for CBS Television Services, will concentrate on cable TV, domestic satellites, electronic publishing and delivery of programmed educational-informational material for TV use in the home. Dr. Goldmark's emphasis will be on expanding the service of today's cable TV systems. Kinney Services, which recently acquired TeleVision Communications Corp., has announced it will change its corporate name to Warner Communications Inc. (Warner Bros. pictures is part of the conglomerate.)

Visual Electronics Out of Chapt. 11


Visual Electronics Corp., and its subsidiary, V.E. Labs, is no longer under supervision of the court as of last month. Slightly over \$3 million was deposited with the court to pay off indebtedness (creditors will get 25 percent of claims). James Tharpe, president, said the company would return aggressively to regular operations. A tax loss carry-forward of \$16 million means future profits can be retained. The efforts of V.E. Labs has been concentrated during the last 18 months in the areas of audio and custom intercom, Rapid-Q tape cartridges, video switchers, and titlers. During that time, some dozen group owners have purchased audio consoles, ten major intercom systems were installed, and six major video installations have. or will be, made. Visual's subsidiaries in other fields including CCTV were not under Chapt. 11.

continued on page 8

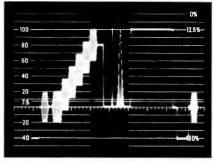
remoting your transmitter?



LINE 18 FIELD I MULTIBURST (REDUCED AMPLITUDE)



LINE 18 FIELD II COLOR BARS



LINE 19 FIELD I, II COMPOSITE TEST SIGNAL (WITH SUBCARRIER)

we're ready when you are . . .

Going to remote your VHF transmitter soon? You will need test signals, monitoring equipment and technical information, and we are ready to help you with all three — now. TEKTRONIX Television Products are available now to provide the exact test signals required for insertion in the vertical interval (FCC 73.676 [f]). The required "suitable test signals" are generated by the TEKTRONIX 147 NTSC Option 1 and the 140 NTSC Test Signal Generators.

You will be required to delete signals or noise already existing on lines 18 and 19 "prior to the insertion in the vertical interval of locally generated test signals (FCC 73.676 [f5])". The 147 meets the requirements with automatic fail-safe protection and automatic bypass capability.

"Off-the-air facilities must include a demodulator, a visual waveform monitor, a picture monitor . . ." and "where any portion of a station's transmissions are in color, a color monitor and a vectorscope or other instrument . . . will be required . . ." (FCC News #6712). The 650 Color Picture Monitor, the 529 Waveform Monitor and the 520 Vectorscope more than fulfill the video monitoring requirement.

To simplify your Chrominance/Luminance gain and delay measurements, we are ready to provide the new 137 Chrominance/Luminance Gain Normalizer. Ask your TEKTRONIX Field Engineer for Television Products Application Notes describing the signals and monitoring requirements.


R147 Option 1 NTSC Test Signal Generator	\$2900
R140 NTSC Test Signal Generator	\$2150
650 Color Monitor	\$2500
R520 Vectorscope	\$2850
R529 Waveform Monitor	\$1575
137 Chrominance/Luminance Gain Normalizer	\$345

U.S. Sales Prices FOB Beaverton, Oregon Tektronix, Inc., P. O. Box 500-A, Beaverton, Oregon 97005, U.S.A.

technical excellence

EKTRONIX®

TEKTRONIX® Television Products



Circle 103 on Reader Service Card

BUILD ON A SOLID

FOUNDATION

Gates circularly polarized

FM antennas.



Gates' circularly polarized antennas combine mechanical ruggedness with transmission reliability. They are constructed of a special brass alloy to withstand corrosion from salt-laden air and industrial gases.

Performance-proven Gates antennas are available with one to sixteen bays. Accessories include 300 watt or 500 watt heaters, radomes, and automatic heater control systems for protection against icing. Null fill and beam tilt are also available.

Select the right antenna from the four circularly polarized antennas offered by Gates: Dual Cycloid for high power; Dual Cycloid II for medium power; Dual Cycloid III for low power and the Directional Dual Cycloid antenna.

For complete details, from the leading supplier of FM antennas, write Gates Radio Company, 123 Hampshire Street, Quincy, Illinois 62301.



Circle 104 on Reader Service Card

NEWS continued

More "Birds" Flying For Intelsat

Launch of two more satellites in the series being put aloft by Intelsat is greatly expanding the international telecommunications service of that public corporation. The latest birds, belonging to the Intelsat IV series, have considerably larger capacity than earlier models. Antenna coverage can be wide beam or spot-beam on command from the ground. From 5000 to 6000 telephone circuits are available with average antenna configuration, and the maximum is about 9000; television and data capacity are in proportion. The satellite is about 17 feet tall, and weighs about 1500 pounds in flight.

Thermal Duplication Goes On Line for CCTV Copying

In another forward step in highspeed videotape duplication, The Vidicopy Company of Sunnyvale, California, announced installation of a thermal duplication system for chromium-dioxide tape. Equipment was produced by Consolidated Video Systems of Santa Clara, California, and will be used in making copies for closed-circuit television systems. The duplicator is formatindependent, copies tape programs in all widths up to one inch, and on cassettes as well as open reel. Thermal duplication, a contact system exploiting the temperature characteristics of chromium dioxide tape, has been developed largely by the DuPont Company, as described in earlier articles in BM/E.

Community Groups, Station Operator, Agree on Program Changes

coalition of 19 community groups representing Mexican-Americans, Blacks, and Indians, in Albuquerque, New Mexico, has won from station KQEO-AM, in that city, agreement on a series of changes in program planning intended to give the minority groups better representation in what is aired by the broadcaster. The station had been charged with failing to carry a single program of interest to the Chicano community, or any Spanish language program; with severely restricting public affairs programming; and with restricting religious programs to Protestant content. The agreement was reached with the help of the Office of Communication of the United Church of Christ. Frank Martinez, Albuquerque attorney, was counsel to the coalition.

Kodak To Give Videofilm Seminar

The Eastman Kodak Company has announced a series of five-day videofilm seminars at the company's Marketing Education Center in Rochester. The seminar will cover every aspect of producing color film specifically for use in commercial, public, and cable television, with hands-on laboratory sessions of both TV and film equipment.

Fee for the five-day course is \$150. Dates set for the first half of 1972 are January 17-21, February 28-March 3, March 20-24, and April 17-21. Additional informa-



tion and application forms can be had by writing Carl Sipe, Eastman Kodak Company, 343 State Street, Rochester, N.Y. 14650.

FCC Declines to Rule Against News "Pressure" by Government

Community groups are pleased when their leverage shifts a broad-caster's stance (preceding item). A recent FCC ruling suggests that private groups must accept the fact that pressure can also legitimately come from government officials or public figures, and that the broad-caster must be free to exercise his judgment in responding within the general framework of the Fairness Doctrine and overall program balance. The National Citizens Comcontinued on page 13



How to look better for \$33,459 a year less: Cost effectiveness and the TCR 100.

The first eight RCA TCR 100 Cartridge Tape Recorders are installed. The reactions of users have been enthusiastic. Deliveries on the second production run began in January and are continuing.

Stations are not only increasing their flexibility and improving their "image," they are also saving money.

The exact savings of a "Cart" over a reel to reel machine varies with individual stations, but calculating a rough estimate is not too hard to do.

Begin with the cost of headwheel wear. There are two factors: headwheel life, and the duration of head to tape contact.

The RCA TCR 100 uses the new RCA Alfecon II headwheel, which gives significantly longer life than anything else available. Typical life is in excess of 500 hours (one of our stations reached 3001 hours). If you're not using RCA Alfecon II, average life of your headwheels is probably a lot less. Ask your engineer what you are getting.

As far as head to tape contact is concerned, the "Cart" has contact for 32 seconds on a 30 second commercial. The reel to reel machine needs a leader, a color check, and a trailer, none of which the "Cart" has. Because of this, it takes about 140 seconds of head to tape time for a reel to reel machine to play that same 30 second commercial.

Based on this shorter head to tape contact, RCA has calculated a typical annual cost in this area of \$930.75 for the "Cart", \$4,217.75 for an RCA reel to reel machine with Alfecon II heads—a saving of \$3287 (based on 150 commercials a day).

Another big item is manpower cost. It takes one man about six seconds to run a commercial on a "Cart" machine. The same commercial takes the same man 155 seconds on a reel to reel machine.

A typical station hour (10 tape commercials) will take 60 seconds of his time on a "Cart", 25.8 minutes on a reel to reel machine. That is a sav-

ing of 8.2 hours over a 20 hour program day.

Based on these figures, and a manpower rate of \$8 an hour, RCA has estimated manpower cost of \$973 a year for the cartridge machine and \$25,112 for the reel to reel machine a saving of \$24,139. In addition, if you are doing spot reels, another 20 man hours would be required for assembly each week. That is another \$9320.

(continued on page 3)



The trickiest part of your station may be the one with no moving parts.

For getting the best signal possible to a viewer's TV screen, there is nothing more important than your antenna. And in spite of its apparent simplicity, the antenna can be the cause, and the cure, of many of broadcasting's most difficult problems.

Most broadcasters put up an antenna, give it an occasional paint job, and leave it alone. They see no reason to change the antenna unless they change the whole system. So antennas get neglected while the rest of the station receives constant attention. The problem is, that even though the station may remain the same, the community around it often is changing rapidly. A road goes in, a building goes up—an antenna can be made obsolete by changes that go on around it.

The changes that are taking place in many areas are also changing trends in antenna design. What are these changes and trends?

For a number of reasons, most stations were co-sited in Europe from the beginning. This made logical Circle 106 on Reader Service Card

sense where the government controlled the media.

But in the United States, commercial broadcasting produced just the opposite situation. Competition between stations kept them apart—each looking for a better location.

Now, space limitations, especially in urban areas, are creating a trend towards multiple systems.

There are a number of different types of multiple station systems. There are antenna "farms", where many antennas (and transmitters) are located on a favorable site. There is "diplexing" where two transmitters share a common antenna. And there are stacks and platforms.

The earliest multiple system was the vertically stacked five station tower on the Empire State Building in New York.

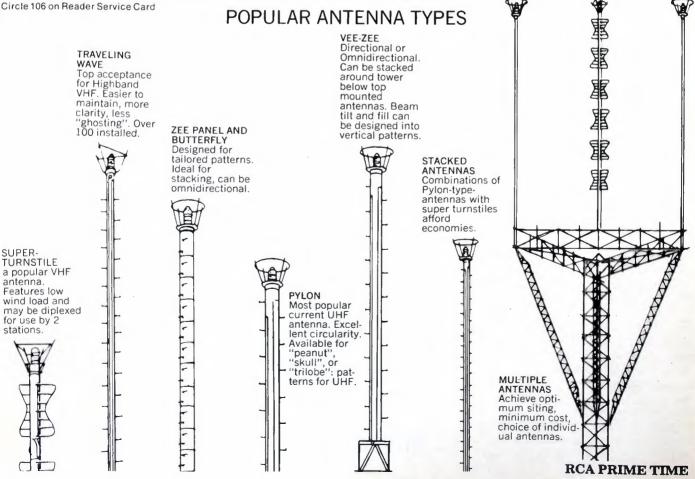
In Dallas, Sacramento, Baltimore and elsewhere, a platform is used to support three VHF antennas. Smaller platforms are used if only UHF antennas are involved. And in Chicago, a combination of a platform and vertical stacking tower is used atop the 100 story John Hancock Center Building.

The complexity of these new systems has created a need for many new types of antennas. There are, for example, more than 21 different types of Pylon antennas. Most of them have been designed with the aid of a computer, and were tested at RCA's antenna farm located in Gibbsboro, N. J.—the largest such facility in the world.

To keep you current with what is going on, we have listed below a short glossary of popular antenna types.

The antenna needs of every station are unique, so the design and installation of an antenna is usually a custom job. A large system may require a staff of as many as 150 fabricators, engineers, draftsmen, and field personnel.

RCA has the experience and facilities to design, build, and install your entire antenna system—large or small, AM or FM, VHF or UHF.

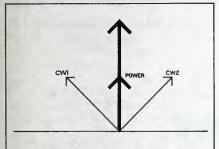


Some of the questions you had about Ampliphase but were afraid to ask."

What is Ampliphase? Since 1957, RCA AM Transmitters have used the "Ampliphase" system for producing amplitude modulation.

Ampliphase stemmed from a concept called "outphasing" which was used in Europe before the war. Advances in solid state technology have greatly enhanced the performance of the system, and made its advantages much more attractive.

Basically, "Ampliphase" is a system that uses two CW transmitters combined. The change of phase relationship of the CW transmitters generates amplitude modulation.



As an improvement to the outphasing system, permitting positive peaks of modulation without overmodulating negative peaks, RCA developed and added a drive regulator to the system. Thus the name "Ampliphase".

Why is it better? The Ampliphase system requires no modulation transformer—a prime source of trouble. The modulation transformer also limits both high and low frequencies. In fact, there are no audio transform-

ers at all in the Ampliphase system. Eliminating all audio transformers gives the transmitter a cleaner signal over a wider frequency range.

Typical specifications for an Ampliphase transmitter are: Response is $\pm 1\frac{1}{2}$ dB from 30-15,000 Hz. Distortion is less than 1.5% from 50-15,000 Hz, and less than 1% from 50-10,000 Hz. Noise is conservatively 60 dB below 100% modulation.

How has solid state changed Ampliphase? Solid state circuitry eliminated more than 30 tubes over previous transmitters, resulting in a smaller, compact design, less power consumption and lower maintenance. The all solid state exciter is broad-banded, with no tuned circuits, and requires only 5½ inches of rack panel space. In addition there is a built-in phase meter which eliminates the need for external test devices.

How does Ampliphase compare in terms of cost? Let's compare the RCA BTA-5L 5kW transmitter with a typical plate modulated transmitter. The Ampliphase system contains no high power modulators. This saves power, that would be wasted due to the inefficiency of these stages.

Power Consumption

Modulation %	"Ampliphase"	Modulator'
0%	9.0kW	10.7kW
Average	10.0kW	11.9kW
100%	13.0kW	15.6kW

Ampliphase requires approximately 2kW less power for average modulation, saving up to \$438 per year. (Based on 20 hour day, 3¢ per kWh.)

Ampliphase saves you tube costs by conservative design. The final RF amplifier of the BTA-5L has a total plate dissipation of 10,000 watts (two 3Cx5000H3 tubes). Typical 5kW plate modulated transmitters have only 2500 watts of plate dissipation (one 3Cx2500F3 tube). Plate-modulated transmitters also require two additional high powered modulator tubes, while the Ampliphase system has no modulator tubes. An Ampliphase transmitter's tubes should last at least twice as long as those of the plate-modulated transmitter, saving approximately \$250 per year in tube cost. These two items alone result in a saving of more than \$6800 over a 10 year period.

At what power levels does RCA offer Ampliphase transmitters? Ampliphase was originally developed for high power installations. The simplicity of the solid state Ampliphase exciter permitted application of the system to lower power transmitters. At present there are more than 300 RCA 5kW, 10kW, 50kW, 100kW, 200kW and 250kW medium wave (broadcast band) and short wave Ampliphase transmitters in worldwide operations.

Circle 107 on Reader Service Card

*For everything you wanted to know but were afraid to ask—Call your RCA Representative.

How to look better ... (continued from page 1)

But more important is what sort of time is saved. Because the "Cart" can be loaded and programmed for up to two hours, (using as many as 22 tape commercials) it can be left unattended for useful periods of time. The operator is then free to do useful work of another sort. He can be producing programs, commercials, or promos—income producing activities he wouldn't be able to do in the scattered bits of free time he would have while working a reel to reel machine.

Purchasing a TCR 100, then, could pay back the cost difference of a reel to reel machine in a little over a year, and save the entire initial investment in slightly more than 4 years based on manpower and headwear savings alone.

That is, of course only part of the saving. Users have found that one cartridge machine can free-up 2 or 3 reel machines for production work.

Scheduling of commercials can be made more flexible, and in some cases the number of commercials that can be run is greatly increased.

When 18 candidates entered the Louisiana Democratic Primary for

Governor, WAFB-TV in Baton Rouge was flooded with announcements. They reported that it would have been impossible to handle the campaign with the previous equipment. With this year an election year, many stations may have the same opportunity.

RCA representatives can help you to analyze your operation and the cost savings and income producing potential the TCR 100 can effect for your station.

Circle 105 on Reader Service Card

RCA PRIME TIME

"Let RCA rework your Ampex Mark X Headwheel."

RCA Broadcast Systems is providing a factory reconditioning service for the Ampex Mark X highband headwheel panels used on model VR-1200 and VR-2000 video tape recorders.

The reconditioning features the use of RCA's new headwheel material Alfecon II, which has remarkably increased the life of RCA headwheels.


Approximately 50 TV stations using RCA recorders with the new headwheel material have attained more than 1000 hours of operating life. One station, KENI, Anchorage, Circle 108 on Reader Service Card

Alaska, has reported a record 3001 hours of operation.

The maximum charge for RCA reworking an Ampex headwheel is \$990, and the job has a 200 hour warranty.

The program will bring the potential savings of longer RCA head-wheel life to Ampex users for the first time. A mailing has been sent to selected customers, and orders are being taken.

RCA representatives will be happy to give you further information or assistance in placing your order.



Alfecon II headwheel on RCA recorder.

Products in the news.

Solid state high gain, low distortion audio amplifier. RCA's new BA-48A amplifier produces 50 watts RMS (300 Watts peak) at a distortion of less than 0.5% from 20 to 20,000 Hz. Ideally suited for critical monitoring applications, it is capable of driving 4, 8, and 16 ohm speakers or a 70-volt line.

Solid state components give the unit compact size, simple circuitry, low heat dissipation and low power consumption.

The BA-48A is one of a complete line of RCA special purpose amplifiers for distribution, program, preamplification, AGC signal and processing, limiting, and monitoring—all with built-in power supply.



Two new additions to RCA audio console line. Two new totally solid state, moderately priced consoles (starting at \$1,595) have been added to the RCA audio line. The BC-18A, with 8 input mixers, handles up to 32 input sources (20 high level). The BC-15A is a 5-input mixer for up to 20 inputs (11 high level). Both models are available in mono, dual channel and stereo.

Each console is a self-contained audio control center, featuring push-button input selection, high quality step-type attenuators, telephone type lever switches, a ten watt monitor amplifier, a cue amplifier, speaker muting relays (with space for additional relays), a cue speaker, and a self-contained power supply.

With these two additions RCA has more than 30 audio consoles available.



RCA's new shock-resistant mikes. Smooth response, lightweight, a slim silhouette and high resistance to shock are features of RCA's BK-14A and BK-16A microphones. Newly designed shock and isolation filters assure high quality, noise-free speech and music pickups.

Both microphones are omnidirectional dynamic types with replaceable cartridges and may be hand held or stand mounted. The BK-14A is recommended for outdoor use, with special screening against wind and pop noises.



RCA PRIME TIME

mittee for Broadcasting (NCCB) asked the FCC to issue a declarative ruling to prevent any similar event in the future, after allegations that the content of a Dick Cavett show had been altered as the result of a call from the Executive Office of the Government. The FCC, in denying the NCCB petition, said that "the democratic process depends upon the right of holders of . . . conflicting views to seek and achieve publication of their views . . . there is no impropriety in either administration spokesmen or antiadministration spokesmen participating fully in the democratic process"

First CPs Granted for New FM Translator Service

The first three construction permits for operation of FM radio translators, a new service created by the FCC in September 1970, were granted by the FCC in December 1971. WRVB-FM in Madison, Wisconsin; KQMU in Salt Lake City, Utah; and KSL-FM, also in Salt Lake City, will build translators, with a peak output power of one watt in each case, to improve their signals in, respectively, Viroqua, Wisconsin; Evanston, Wyoming; and Brigham City, Utah. Translators are "repeater" broadcast stations of low power that receive and rebroadcast a station's signal in an area where it is weak. Under the FCC rules, translators in areas west of the Mississippi, except central and southern California, can use up to ten watts of peak output power.

The Debt We Owe David Sarnoff is Immense

Many men played essential roles in the growth of broadcasting in this country, but David Sarnoff, who died December 12th at the age of 80, did more than any other to make broadcasting big, to turn it into a powerful social agency with a multitude of rewarding careers and business opportunities. He knew what he was doing; he understood the cultural and financial potentials of broadcasting and sought to realize them with the most exceptional energy, intelligence, and persistence. For those reasons, every broadcast enterprise of today owes him a special debt. Electronic communication seems about to take over new and even greater territories of service. Without the first

great expansion in which Sarnoff was so effective a leader, these later ones would be inconceivable.

FCC Briefs

Community groups challenging license renewals must file timely petitions and must also present data of substance bearing on the question, or they will not get a hearing: a number of recent FCC actions have reaffirmed these policies. For example: Justicia, a community group in Fontana, Calif. requested a time extension on November 29, 1971, the last day on which a petition to deny the license renewal of KLXA-TV, in that city, could be filed. The FCC denied the request. In Fremont, Ohio, a group representing Spanishspeaking citizens charged blatant racial discrimination by radio station wfro, but the FCC denied the group a hearing, saying that the facts did not support the charge. . . . In another action that somewhat eased the broadcaster's position with respect to public groups, the FCC ruled on December 16, 1971 that a broadcaster may request the name and address of any person asking to see the station's public files. This amended an earlier ruling of November 3, 1971, which forbad a broadcaster to ask for the name and address. . . . Off-Track Betting Corporation (OTB) of New York asked, and got, a declaratory ruling authorizing a TV or cable station to broadcast the final race of a day at a given track. The broadcaster or cablecaster may also run replays of portions of other races, together with the results and prices paid. But, said the FCC, broadcasting a full program of races from a race track would conflict with its 1964 policy statement on broadcasting horseracing information. . . Non-commercial UHF stations got an extension of time to April 30, 1974, to comply with recentlyadopted rules on remote control operation which specify five transmitter inspections a week. The old once-a-week rule will continue until that date. Commercial UHF stations, however, must meet the new rule after April 30, 1972. . . . AT&T and other major telephone companies, were notified that they may not require subscribers to put in duplicating connection arrangements for supplementary brand-name devices, when such connections are not needed for corresponding telephone company equipment. This would eliminate the additional costs to subscribers which had been im-



Broadcasters' Choice:

A77 Mk. III-B Spotmaster/Revox



\$699

- Lifetime guarantee
- Superb specs & performance
- Advanced features
- Accepts 10½" reels & NAB hubs

Check that price again . . . for a broadcast quality stereo tape recorder with all the performance and features of machines costing 50% more. Spotmaster and Revox have joined forces to create the Model A77 Mark III-B (the "B" stands for "broadcast"), a ruggedized version of the recorder that is winning laurels all over the world.

Guaranteed for life. Every basic part of the A77 Mark III-B is protected by a lifetime guarantee except the heads, capstan and pressure roller, which are guaranteed for a full year. This should tell you something about the reliability engineered into the Mark III-B.

18 new features. The original A77 model, so widely praised since its introduction, has been improved in 18 ways. For example, a new oscillator circuit for greater efficiency, lower distortion. A modified and strengthened braking system. A new hardening process to reduce capstan wear. Improved tape handling and spooling.

But we didn't change the already great things: servo control capstan, outstanding speed stability, $10\frac{1}{2}$ " reel operation, modular and plug-in electronics, pinpoint editing ease, separate bias adjustment for each channel and speed, remote control of all functions, undetectable wow and flutter, 30 Hz to 20 KHz response, etc.

Designed for rack-mounting, the A77 Mark III-B provides 2- or 4-track stereo operation at 7½ and 3¾ ips. Other speeds, full-track heads, accessories optional. Call or write:

BROADCAST ELECTRONICS, INC.

— A Filmways Company

8810 Brookville Rd., Silver Spring, Md. 20910 (301) 588-4983

continued on page 45

INTERPRETING THE RULES & Renewal: Part I Existing Licensees

Last month Interpreting The FCC Rules examined in detail the Commission's disposition toward renewal challenges and the standards of performance utilized in the comparative hearing process. Evaluating its 1970 "Policy Statement Concerning Comparative Hearing Involving Regular Renewal Applications" in light of recent Court decisions,2 we find the Commission placing a greater and greater burden of performance on the renewal applicant. This month's column will consider Commission requirements for renewal applications generally, and its attitude and practices toward existing licensees who face no competing applicants—where a similar trend of performance burden is emerging.

Although relatively few broadcasters face competition at renewal, this fact does not eliminate the very real threat of facing Commission sanctions, which include: 1) letter of censure, 2) monetary forfeiture, 3) short-term renewal, or in rare instances, 4) a revocation proceeding, or 5) a combination of two or more of the above. Sanctions are generally levied for violations of Commission rules in the broad area of programming, employment practices and advertising.3 Such sanctions are imposed by the Commission to both spur the licensee to a better performance and spur potential competitors to challenge by weakening the existing licensee's standing before the Commission.

Commission Policy and Proposals: Programming

In its Notice of Inquiry and Notice of Proposed Rule Making⁴ relating to license renewals, the Commission set out certain proposals designed to promote the fulfillment of public interest obligations by the licensee. Indeed, these proposals elaborated upon and extended the 1970 "Comparative Hearing Policy Statement" and raised the spectre of Commission sanctions in event of non-compliance. Said the Commission:

Programming is the essence of service to the public, the principal ingredient of which is the diligent, positive and continuing effort by the licensee to discover and fulfill the needs and interests of his area.

Although the "Ascertainment of Community Needs" policy has been treated in this column before, we cannot stress too strongly the importance of making intensive efforts to meet this requirement. The Commission emphasizes that a showing made by broadcast applicants in response to Section IV-A or Section IV-B will not be acceptable unless there is assurance that the applicant has proceeded through four essential steps: 1) consultation with community leaders and laymen, 2) obtaining suggestions from community leaders, 3) evaluation of community needs, and 4) relating proposed programming to community needs as they have been evaluated.

The Commission has emphasized that there is a distinction between community needs, problems, and issues, and the preferences of a prospective or actual audience about broadcast programming. To assure that a oroadcast proposal is responsive to community needs, the Commission requires consultation with a representative range of groups. Broadcasters would be wise to contact a wide range of leaders and individuals in community life-public officials, educational, religious, entertainment media, agricultural, business, labor, professional, non-profit and civic organizations, and others who speak for and embody the interests of a community. In this manner, the applicant will have a better basis for determining the total needs of the community.

Efforts to determine community needs must be adequately documented. Leaders and individuals consulted must be identified by name, position, and organization. There must be sufficient material available to assure that a careful investigation of the community was made and that meaningful results were obtained. Experience of an applicant or interviewers in a particular community or in broadcasting in general is insufficient unless coupled with an adequate survey or investigation of the community.

As a second element of the showing on community needs, an applicant is required to list in his application all significant suggestions about community needs received through consultations with community leaders and individuals, whether or not it is proposed to treat them in the proposed programming service. The listing of suggestions as to community needs should include those which the applicant decides not to meet in preparing his program schedule.

The third step required of an applicant in making a programming showing is to make some subjective evaluation of the various suggestions received in the investigations made with respect to community needs. An applicant may be required to justify the evaluation of the relative importance of suggestions received and how these evaluations are reflected in the formulation of program proposals. Initially, at least, it is not essential to show why some community needs found will be treated in a proposed programming service and why others were not. Applicants should be prepared to do so in the event there is need to respond to a request for enlargement of issues.

The fourth requirement of a proposed programming showing is relating what programming service is proposed to meet what needs. In other words, a relating of the programming service to the needs of the community as they have been evaluated by the applicant.

The Commission has stated that an applicant may wish, in addition, to survey his listening public as to the types of programs they prefer. Once again, it is

continued on page 47

¹ 22 FCC 2nd 424 (1970). ² Especially Citizens Communications Center v. FCC, Case No. 24,471, decided June 11, 1971. ³ Technical violations are also sources of Commission sanction. Because they are so varied and numerous, technical violations will not be treated in this article. ⁴ Docket No. 19153, Adopted: February 17, 1971, Released: February 23, 1971.

FULL EIA BROADCAST SYNC GENERATOR

AN UNBELIEVABLE VALUE

\$39900 ONLY 39900

- Meets or Exceeds All FCC and EIA RS-170 Specifications
- Four Sync Modes: Power Line, Internal, Crystal and External

Your sync generator is the heart of your origination studio. Why settle for an "EIA type" or "quasi EIA" type generator? Why chance rolling or horizontal tearing on the TV screen?

The GBC ED 6064 is the same type of sync generator used by broadcast stations. It provides all pulses (including vertical serrations) needed for top quality, rock stable pictures. (4 volt horizontal, vertical and sync pulses.) Yet it costs less than half the price of any comparable FULL EIA SYNC generator — even less than "EIA TYPE" generators.

for complete specifications . . . call or write:



GBC Closed Circuit TV Corp.

74 FIFTH AVENUE, NEW YORK, N.Y. 10011 / (212) 989-4433

BUILT-IN GENLOCK



THE PERFECT HEART FOR YOUR ORIGINATION STUDIO



Circle 115 on Reader Service Card

Introducing a <u>new</u> cast



from the TCG-1425A Character Generator

To the station manager:

The TCG-1425A is TeleMation's cost-effective answer to your titling problems. It lets you get more mileage out of fewer people. And, with its colorized and edged characters, it puts you miles ahead of your competition. Your promos get more mileage, too, because the 1425A automatically synchronizes itself to the video source—lets you run promos and credits over remote or network feeds without genlocking.

Worried about how to edge out the competition with your election coverage? Let the 1425A do it for you with its random access, 50,000-character disc memory—backed up by the limitless capacity of our upcoming audio cassette storage device. If you wish, we can even interface with large computers.

We give you more features, more sophistication, more flexibility and more attractive characters than you can get with our chief competitor's equipment—at a

saving of more than \$5000. Beef up your image—buy a TCG-1425A.

To the production manager:

The TCG-1425A gives you a perfect program of production values. Two accessory storage systems ensure maximum versatility. The TDM-1425 random access disc memory, for example, offers you an unmatched 2000-line storage capability, 1/60 second access time and the ability to spit out a full-page display in just 1/4 second. More than 142 full "pages" of information can be stored with line-by-line random access. A cassette memory system for archival storage, soon to be available, will let you put statistical information, such as election returns or sports data, on audio cassette for replay through the disc whenever desired. Keyboard control buttons are color coded and grouped for easy operation by untrained personnel.

With its built-in video switcher and automatic color synchronization to the selected source, a single TCG-1425A can

serve both operations and production departments, producing eye-appealing matted, colorized and edged letters to spice up your taped commercials and on-air presentations. Horizontal crawl, vertical wipe, vertical roll and flash are all standard features with the TCG-1425A.

You get outstanding editability, too—with display editing functions such as copy-up/copy-down, hop-left/hop-right, snake-up/snake-down, automatic page and line centering and open-line/close-line (for erasing mistakes without resetting full lines). All this plus a handy extra line for composition preview. And a handsome keyboard that will either mount in a console or stand on its own.

Beef up your productions - buy a TCG-1425A.

To the chief engineer.

Our new TCG-1425A character generator and its many options have been engineered as a system. You get complete system integrity and single-source re-

of characters



sponsibility. Built into the TCG-1425A is a solid-state switcher which permits selection between two video sources. The source selected is routed through the matting amplifier while the other source is bypassed through an equivalent delay circuit. One of the sources even has a fail-safe metallic-contact bypass.

options include edging, colorizing, 1000or 2000-line random access disc memory, and an operator's control panel for on-air presentation of stored data. The allaround edging is accomplished electronically. Synchronization is automatic and instantaneous when operator switches between video sources. The subcarrier regenerator and burst logic let you colorize over either color or monochrome sources, with hue, saturation and luminance all operator-controlled. TeleMation-designed-and-built, the disc memory can be random-accessed line-by-line either from the keyboard or the operator control panel. It uses flying heads for wear-free, clog-free, trouble-free operation. Beef up your picture—buy a TCG-1425A.

To the news director:

What could be more convenient than a keyboard right in the news room! You can compose copy, correct it, edit it, delete it, transpose it, update it, store it and even air it. And you can use the 1425A's vertical-roll mode as an electronic prompter. This keyboard calls your edited copy out of the disc memory and presents it in highly

legible form. (Our easy writer is an easy reader too.)

Beef up your ratings - buy a TCG-1425A

HITH DUR FAR-AHEAD
TCG-1425A NE CAN
FILL THE SCREEN
HITH 14 LINES
OF 25 CHARACTERS EACH..

For information or demonstration, write or call today.

TELEMATION

P.O. Box 15068 Salt Lake City, Utah 84115 Phone: 801-487-5399



TeleMation systems/sales offices ☆ Albuquerque ☆ Atlanta → Burlingame (Cal.) → Chicago ☆ Dallas ☆ Denver ☆ Houston ☆ Indianapolis → Las Vegas → Little Rock → Los Angeles ☆ Milwaukee ☆ Needham Heights (Boston area) → New York City → Norwalk (Conn.) ☆ Phoenix ☆ St. Louis ☆ Salt Lake City → San Diego → Tulsa → Washington D C

Circle 116 on Reader Service Card

All The Things You Could Gain With A Television Lighting Control System... But Were Afraid to Try

By Herbert R. More

If you are frightened by the **myths** about TV lighting control, it could cost you money, audience respect and advertising agency acceptance. The **facts** about TV lighting control lead you to economy in production, a more professional product, and high marks from viewers and advertisers.

Myth: A television lighting control system is expensive, complicated, and unnecessary for a well-managed facility.

Fact: All three statements are wrong.

First, such a system is not expensive. Most systems pay for themselves by slashing the high costs the station is now paying in show preparation—and that includes even the simple shows like the evening news or a panel program.

Second, a lighting control system need not be complicated. The big city network stations and most major college facilities have jazzy systems that can perform all kinds of dazzling technical lighting tricks. But most commercial, educational, and CATV facilities have simpler requirements and virtually any engineer, lighting director, or technician can run these lighting systems after a few hours of training.

Finally, no really well-managed television station goes for very long without some kind of lighting control system. They need a system to upgrade the television product, to meet the demands of the market for local programming and locally produced commercials and to complete the basic equipment list every good station needs.

You can get adequate television lighting without a control system. But you can never produce really good lighting without one.

Myth: The local station can get by perfectly well with adequate lighting, using no control.

Fact: Any station makes more money, influences

Mr. More is vice president, Television Division, Kliegl Bros., Long Island City, New York.

people better, with the good lighting a control makes possible.

Adequate television lighting is simply throwing enough foot-candles of illumination on the set to allow the camera to function and pick up some sort of picture.


Good television lighting also demands sufficient illumination, of course. But it has the added requirements of balance and freedom from shadows, distortion and flatness.

Balance, in television lighting, means simply that the colors and intensities of the side lights, back lights, and key lights are adjusted so as to give a pleasing and artistic effect. In a news or public affairs program, good balance would highlight the faces of the performers. For a children's show, a brighter level with more variation would be desirable.


Video problems may often be the result of poor lighting. It is possible to have the Kelvin temperature of the light within the limits set by the camera manufacturer and to have enough foot-candles of illumination but nonetheless unsatisfactory quality in the resulting picture. This is almost certain to be caused by studio lighting that is unbalanced. It's usually impractical or impossible to adjust the intensities of light correctly without some dimmer control. That's why we say that stations without control can get adequate television lighting—but never good lighting.

Myth: Glare and contrast are video problems. Fact: Not at base. Light control is the real cure.


Glare and contrast are video problems that people sometimes try to correct by irising down on the



A control console with potentiometer controls. These are grouped into a two-scene, four sub-scene arrangement, which is frequently sufficient for local programming and commercials. This console could be mounted on a wall or built into a desk.



This patch panel contains all cold patching circuits. Both 20 amp and 50 amp circuits are included in the board.



A typical dimmer bank will consist of rows of plug-in dimmer modules. These are the SCR type widely used throughout the industry.

camera, but they should be corrected with lighting, which is the root of the trouble.

Remember that the camera sees *reflected* light, not incident light. So the light reflecting from a person, prop, or scene has to be adjusted.

For example, if your camera is showing you glare from the head of a bald man, the best way to correct the problem is to reduce the backlight on the man almost to zero.

Or, if a guest on a panel show wears a grey suit and you're broadcasting against a background of the same value, it's likely that you'll lose the guest against his background. To correct this, short of changing his clothes, it's best to adjust the intensity of the back light upward so the grey-suited figure is clearly defined.

Myth: The best way to get rid of shadows is to send an employee up and down ladders, moving and reaiming fixtures (while everybody else waits).

Fact: The best and cheapest anti-shadow technique is carefully levelled key or fill light.

Shadows are almost always caused by the wrong placement of fixtures or the wrong intensities of light.

You can sometimes get rid of shadows by adding additional spots or flood lights and then filtering their output with a spun glass or mosquito screen filter. This produces a nice soft, glare-free light. But it also reduces the overall light level of those fixtures by a 30-50 percent drop in foot-candles. You lose control of the light both in level and in focus. You can't get, for example, a 10 percent drop in level with this technique and the light is so diffused by the filter that you can't aim it—it simply bathes the scene in light.

A second method used to get rid of shadows may be compared to taking a treatment so painful that you may prefer the disease. This involves adding additional fixtures to your light plan or reaiming the existing fixtures in the studio. It's a time-consuming process because someone has to keep scurrying up and down ladders to get at the fixtures and aim them. Everything and everyone waits for the man on the ladder—including the engineer, director, or lighting designer who has to check the results.

The simplest, cheapest way to eliminate shadows is to add carefully levelled and focused key or fill light where the shadows exist. The light must be dimmed to an intensity that softens or removes the shadows, but still maintains good illumination and good modelling. This can only be done with a well-designed control system.

Myth: If you dim the intensity of your lights, you lose the Kelvin temperature required to maintain a good picture.

Fact: Not so.

This old saw is one of the hardest myths to eliminate. As a practical matter, it just isn't true and really never has been true.

When color TV was first introduced, the motion picture cinematographers got into the act and made a big issue over the fact that the movies had established a standard of 3400° Kelvin for all color motion picture productions.

What they forgot to tell us, however, was that motion picture film, particularly in the Technicolor system, had a fixed emulsion characteristic. The television cameras do not have such a characteristic and can easily accept a wide range of Kelvin temperatures.

Some of the networks, in fact, have established 3000°K as their camera standard, and use 3200°K lamps on dimmers. That gives them a built-in acceptable variance of $\pm~200^{\circ}\text{K}$ without affecting skin tones, or other critical colors.

Most cameras—certainly all the newer ones—will accept even wider variations in Kelvin temperature and still offer an excellent picture. With all that, the only light you ever have to be concerned about, in terms of Kelvin, is the key light. Back, fill, and other lights may be dimmed or intensified over a wide range without appreciably affecting skin color.

Finally, if your video operator is still hung up on the idea of dimmed lights affecting the Kelvin, think of this. You have to drop 33 percent in light output before you get a 200° change in Kelvin. Thus, if you dimmed a key light set at 300 foot candles all the way down to 200 foot candles, you would still not begin to noticeably affect the video.

Myth: The costs of preparing a simple show like the daily news would be higher with a lighting control system than without one.

Fact: A control system saves you money on almost any show.

The first reason nearly every show is more expensive without light control is the man we put on the ladder to correct shadows. A lighting control system doesn't totally eliminate climbing the ladder to adjust fixtures, but it severely reduces the need for it. With a control system, you can raise or lower the intensity of any light to an acceptable level. And you can do it in a few seconds, right in your control room. That obviates the constant need to move or re-aim fixtures.

While the man is on the ladder adding spun glass filters or turning fixtures on or off, an entire production crew has to wait.

The second reason it's more expensive is the limitation it puts on your broadcast or taping facilities. You can never get good televison lighting without a control system and you can never do any kind of sophisticated cueing. You can't cross-fade from one cue to another. You can't smoothly change the color of the background in a panel show. You can't cut studio downtime to the bone if you're using primitive methods for lighting your shows.

Perhaps most important for some stations, you can't really do effective commercials for local advertisers if your cueing, set-up, and light-changing facilities are slow and cumbersome. The savvy advertisers, and certainly the ad agencies, will demand more than that.

Myth: A lighting control system has a lot of fancy components.

Fact: A lighting control system has just three elements.

A lighting control system consists of the dimmer bank, a patch panel, and a control board. Since the selection of each of these elements is so critical I will discuss each one separately.

Dimmer Bank. Dimmers supply the power in a television lighting control system.

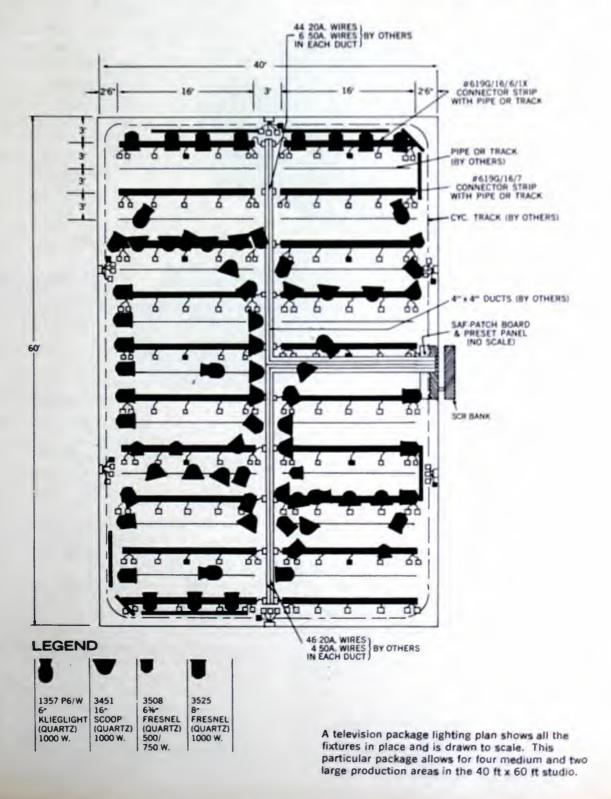
I won't bore either you or me with a long discussion of the history of dimmers and of the various types that have come and gone. Of interest to us now is the single type you are most likely to select if you buy a dimming system. It's called an SCR dimmer because the key component is a silicon controlled rectifier.

SCR dimmers were introduced by Kliegl Bros. in

the late fifties. Now, a number of manufacturers offer them. While they vary from vendor to vendor, they all have excellent efficiency, no moving parts, good speed of response and a small package for the power they deliver.

When you go shopping for dimmers some of the specifications to look for are voltage regulation, line and load regulation, and automatic current limiting.

Voltage regulation restricts changes in the dimmer output when there are variations in the incoming line voltage. A good dimmer will be voltage regulated to ± 1 volt for a ± 10 volt change in the incoming line.



A good combined line and load regulation should be within 2 volts of the dimmer's rating.

Most, but not all, manufacturers provide automatic current limiting. Some dimmers shut off when they're overloaded. Others continue to function but do not permit additional currents through the unit. In either case, current limiting is mandatory insurance against a catastrophic breakdown.

Myth: It's easy to figure how many dimmers you need.

Fact: You will do well to get help from a light manufacturer or a consultant.

Deciding how many dimmers you need and the capacities you should select takes some careful thinking. Our best advice is don't try to do it yourself. Call in the manufacturers, or some consultants, but by all means get some help. Most SCR dimmers are available in 2, 3, 6, and 12 kW sizes and you can select the wrong number and the wrong capacities without even trying hard.

Dimmers are stacked in a bank which may be 6 ft high, 4 ft long and 2 ft deep, in a station with 18 dimmers and a main breaker. The dimmer bank should be located someplace other than the studio floor . . . a remote location is a good idea because dimmers tend to create some a.c. hum and because there's no need to have that rectangular hunk of equipment using up valuable floor space.

The patch panel. It would be a nice world if every spotlight, fresnel and flood in the studio had its own dimmer. Some systems approach that utopia, but most systems must group a number of lights on a single dimmer. The equipment used to connect the dimmer outputs to specific lighting circuits is the patch panel.

There used to be all kinds of patch panels, but the industry has now pretty much standardized on the cord-and-plug style. The only caution here is to be sure to get the "cold patch" type . . . that is, the kind that doesn't allow some unthinking character to make a hot patch, singe his fingers and turn your hair grey.

The patch panel is also a large piece of equipment, but you'll want to have it in the studio or near the control room, since patching—or connecting various dimmers to lighting circuits—may be done quite frequently.

The control console. The thing that makes the whole lighting control system work is the control console.

The console displays rows of potentiometers which are associated, through the patch panel, with certain lighting circuits. The lighting director adjusts his light intensities by simply moving the appropriate potentiometer to a higher or lower level until he has what he wants.

In a simple type of preset system, two separate rows or scenes of potentiometers are used. The operator presets—or slides the potentiometer levers to the correct levels—in advance of the cue. When the cue is called, he activates an entire row (or scene) of potentiometers by pushing a button or pulling down a fader. The fader brings the light in gradually, the button does it instantly.

That, essentially, is it. There may be lots of other goodies on this control board which allow you to pull off all kinds of neat lighting tricks, but if you understand those tricks, you don't need this article.

Myth: A control system costs a small fortune.

Fact: The cost is proportionate to the needs and size of the studio.

There are two ways to buy a lighting control system.

You can get the pre-engineered "packages" available from most major vendors. Or you can have the control manufacturer design a special system just for you.

You don't need me to tell you that the package system is going to cost you less than a custom job. You may end up needing a specially designed system because of your unique requirements, but I strongly urge you to start with one of the package systems as your first choice.

The prices vary from system to system, of course, but here are some rough guidelines. In the package systems listed below, everything is in the price, including the required number of fixtures. If you've got fixtures in your studio, chances are you can shave a number of dollars from these prices.

For	a Studio	Size:	The	Conti	rol	System	Costs:
	20' x 30'			\$	8	000	
	40' x 60'			\$	28	,000	
	60' x 72'			\$	42	,000	
	80' x 100	,		\$1	79	,000	

You've noticed, of course, that as the size of the studio increases, the price does too. That's not automatic, however, because it isn't so much the size of the room that counts as it is the level of sophistication.

For instance, if you have a relatively large studio and relatively simple needs, chances are good that one of these packages can be slightly re-designed and even cut down to meet your reduced requirements

Incidentally, a number of vendors now have available special packages for ETV and for CATV.

Finally: If I want to investigate the possibilities of a lighting control system for my facility, what do I do first?

First: Get help.

Your lighting control equipment should be engineered to meet your present and future needs. You probably know all about your station, but there are people in the world who know a lot more than you do about television lighting control systems.

The two most likely sources for help are lighting consultants and/or the equipment manufacturers.

Most equipment manufacturers will be willing to come in and survey your needs at no charge. The good ones (and I confess to just a touch of prejudice here) won't try to burden you with a lot of gear you don't need. But they will tell you candidly and quickly the level of equipment you will require and what it will accomplish for you. If you're working with one of the major firms, it's likely that they will have a competent lighting man in or near your area.

BM/E

Shopping for lenses? Compare Canon!

P10X20R

Canon

Draw up a checklist that includes price, specifications and image brilliance, then start comparing catalogues. You'll probably come up with the Canon answer, like so many major camera producers—for broadcast 1" or 1 1/4" PLUMBICON® or CCTV 1", 2/3" vidicon.

Stack these two Canon popularity favorites against anything else on the market and see what we mean.

The Canon TV Zoom Lens P17X30B2 has an impressive 1:2.5 relative aperture at focal length range (440-500mm), in spite of its 17X zoom ratio. At 30—440mm it's a remarkable 1:2.2, offering the same performance as our P10X20B, specially designed for maximum versatility with three different range extenders.

Both are ideal for a variety of situation, including dim lighting and open areas like field events.

Here are some other examples of the wide Canon line:

	Light.			
Capita		1 Fin		
	P17X30)B2	Manual	c
	Name	Range of Focal Length	Zoom Ratio	Maximum Relative Apertu
11/ // DI LIMBIOONI			Eddin Hatid	
1 1/4" PLUMBICUM	TP1/ X 30B2	30-500mm	1:17	
1¼"PLUMBICON	P17 x 30B2	30—500mm 20—200mm	1:17 1:10	F 2.2 F 2.2
	P10 x 20	20 — 200 mm	1:10	F 2.2 F 2.2
1%" PLUMBICON				F 2.2
	P10 x 20 PV17 x 24B	20 — 200 mm 24 — 400 mm	1:10 1:17	F 2.2 F 2.2 F 1.8
	P10 x 20 PV17 x 24B PV10 x 16	20 —200mm 24—400mm 16—160mm	1:10 1:17 1:10	F 2.2 F 2.2 F 1.8 F 1.6
1" PLUMBICON	P10 x 20 PV17 x 24B PV10 x 16 PV10 x 15B	20 — 200mm 24 — 400mm 16 — 160mm 15 — 150mm	1:10 1:17 1:10 1:10	F 2.2 F 2.2 F 1.8 F 1.6 F 2.0
1" PLUMBICON	P10 x 20 PV17 x 24B PV10 x 16 PV10 x 15 V10 x 15 V6 x 16 V5 x 20	20 — 200mm 24 — 400mm 16 — 160mm 15 — 150mm	1:10 1:17 1:10 1:10 1:10	F 2.2 F 2.2 F 1.8 F 1.6 F 2.0
1" PLUMBICON	P10 x 20 PV17 x 24B PV10 x 16 PV10 x 15B V10 x 15 V6 x 16	20 — 200mm 24 — 400mm 16 — 160mm 15 — 150mm 15 — 95mm	1:10 1:17 1:10 1:10 1:10 1:6	F 2.2 F 2.2 F 1.8 F 1.6 F 2.0 F 2.8 F 2.0
1" PLUMBICON	P10 x 20 PV17 x 24B PV10 x 16 PV10 x 15 V10 x 15 V6 x 16 V5 x 20	20 — 200mm 24 — 400mm 16 — 160mm 15 — 150mm 16.9 — 95mm 20 — 100mm	1:10 1:17 1:10 1:10 1:10 1:6 1:5	F 2.2 F 2.2 F 1.8 F 1.6 F 2.0 F 2.8 F 2.0 F 2.5
1″ PLUMBICON	P10 x 20 PV17 x 24B PV10 x 16 PV10 x 15B V10 x 15 V6 x 16 V5 x 20 V4 x 25	20 — 200mm 24 — 400mm 16 — 160mm 15 — 150mm 16.9 — 95mm 20 — 100mm 25 — 100mm	1:10 1:17 1:10 1:10 1:10 1:5 1:4	F 2.2 F 2.2 F 1.8 F 1.6 F 2.0 F 2.8 F 2.0 F 2.5 F 1.8
1″ PLUMBICON	P10 x 20 PV17 x 24B PV10 x 16 PV10 x 15 V6 x 16 V5 x 20 V4 x 25 J10 x 13	20 — 200mm 24 — 400mm 16 — 160mm 15 — 150mm 16.9 — 95mm 20 — 100mm 25 — 100mm 13 — 76mm 15 — 75mm	1:10 1:17 1:10 1:10 1:10 1:6 1:5 1:4	F 2.2 F 2.2 F 1.8 F 1.6 F 2.0 F 2.8 F 2.0 F 2.5 F 1.8
1″ PLUMBICON	P10 x 20 PV17 x 24B PV10 x 16 PV10 x 15 V6 x 16 V5 x 20 V4 x 25 J10 x 13 J 6 x 13	20 — 200mm 24 — 400mm 16 — 160mm 15 — 150mm 16.9 — 95mm 20 — 100mm 25 — 100mm 13 — 130mm 13 — 76mm	1:10 1:17 1:10 1:10 1:10 1:6 1:5 1:4 1:10 1:6	F 2.2 F 2.2 F 1.8 F 1.6 F 2.0 F 2.8 F 2.0 F 2.5 F 1.8 F 2.8 F 1.9
1″ PLUMBICON	P10 x 20 PV17 x 24B PV10 x 16 PV10 x 15 V6 x 16 V5 x 20 V4 x 25 J10 x 13 J 6 x 13 J 5 x 15	20 — 200mm 24 — 400mm 16 — 160mm 15 — 150mm 16.9 — 95mm 20 — 100mm 25 — 100mm 13 — 130mm 13 — 76mm 15 — 75mm 12.5 — 50mm	1:10 1:17 1:10 1:10 1:10 1:6 1:5 1:4 1:10 1:6	F 2.2 F 2.2 F 1.8 F 1.6 F 2.0 F 2.8 F 2.0 F 2.5 F 1.8 F 2.8 F 2.1 F 1.9
1″ PLUMBICON	P10 x 20 PV17 x 24B PV10 x 16 PV10 x 15 V6 x 16 V5 x 20 V4 x 25 J10 x 13 J 6 x 13 J 5 x 15	20 — 200mm 24 — 400mm 16 — 160mm 15 — 150mm 16.9 — 95mm 20 — 100mm 25 — 100mm 13 — 130mm 13 — 76mm 15 — 75mm 12.5 — 50mm	1:10 1:17 1:10 1:10 1:10 1:6 1:5 1:4 1:10 1:6 1:5 1:4	F 2.2 F 2.2 F 1.8 F 1.6 F 2.0 F 2.8 F 2.0 F 2.5 F 1.8 F 2.8 F 2.1 F 1.9
1″ PLUMBICON	P10 x 20 PV17 x 24B PV10 x 16 PV10 x 15 V6 x 16 V5 x 20 V4 x 25 J10 x 13 J 6 x 13 J 5 x 15 J 4 x 12	20 - 200mm 24 - 400mm 16 - 160mm 15 - 150mm 16.9 - 95mm 20 - 100mm 25 - 100mm 13 - 130mm 13 - 76mm 15 - 75mm 12.5 - 50mm	1:10 1:17 1:10 1:10 1:10 1:6 1:5 1:4 1:10 1:6 1:5 1:4 prized/Motor	F 2.2 F 2.2 F 1.8 F 1.6 F 2.0 F 2.8 F 2.0 F 2.5 F 1.8 F 2.8 F 1.9 F 2.1 F 1.8

15-150mm

16.9-95mm

25-100mm

® N.V. Philips of Holland

1" Vidicon



1:10

1:6

F 2.8

F 2.0

F 2.5

V10 x 15R (DC)

V6 x 16R (AC/DC)

V4 x 25R (AC/DC,EE)

The Monthly Magazine Goes Local

At WBAP-TV, Fort Worth-Dallas, A Two-Man Team is Permanently Assigned to "Texas '72", A Monthly Half-Hour Magazine Program Produced by the Station. It Has Paid Off in Audience Praise and Advertising Revenue.

FOLLOWING NETWORK PRACTICE in presenting a regular "magazine" program can pay off for any station that has the time, talent and money to product its own program. That is the message we get from the experience of WBAP-TV, Fort Worth-Dallas, with "Texas 72," (last year, of course, "Texas 71"), a half-hour monthly which takes the full time of a two-man production team and has won plenty of audience praise and a satisfying amount of advertising money.



Lee Elsesser works with the director, center, and switcher in taping a 30-minute show, which was produced as a three projector piece on WBAP's TS 51 switcher, the largest ever built by RCA.

The program takes up such diversified topics as Texas highway patrol training, small towns, contract fishermen, Indians, old folks and fat ladies. "Texas 72" concerns itself with Texas life, yet does not limit itself by the boundaries of the state; for the June 1971 program, the team went to Germany with the Texas Air National Guard for segments on the Guard's mission in Germany. In Braunfels, a quaint German town, and in its namesake in Texas, New Braunfels, the team took a look at German-American culture, the third largest cultural group in Texas.

Covering such a wide range of topics naturally keeps the heat on the two-man production team headed by Lee Elsesser. Elsesser is the producer of the program, which has won awards for its outstanding contributions to conservation as well as the Sigma Delta Chi award for the best documentary in Texas last year.

Elsesser and Special Projects Cameraman Jimmy Darnell are usually the entire production crew. However, on occasion other reporters from WBAP's news department have contributed segments for the show, which may be devoted entirely to one subject or to as many as three integrated or divergent subjects.

The "Texas 72" team shoots film, then writes the script, making extra trips for additional footage, when necessary. Darnell often shoots more than 4000 feet of film, and usually uses about 1200 for a single "Texas 72" program.

Elsesser handles the Uher tape recorder and conducts the interviews, while Darnell shoots the film using a Bell and Howell silent or an Auricon sound camera with a Cine Voice Yoder conversion. When use of the sound camera is impossible, the wbap team uses the Bell and Howell approach. Synchronizing sound and video in such cases often is difficult, according to Elsesser, but timing is occasionally perfect. For example, in a segment on today's cowboys in Texas, a calf squealed obligingly just as the film showed a branding scene—although Elsesser was using a wild sound track at the time.

In production, "Texas 72" goes directly from

film to videotape. Since no work print is made, no further lab work is required. Instead, Elsesser and Darnell edit the program as a triple projector piece, running audio on one projector and video, sometimes with sound, on the other projectors. With this method, a producer can electronically dissolve from one projector to another, half-lap and blend sounds.

Some magazine segments require as long as three months to shoot at irregular intervals. Newsmen Bill Tippit and Tom McDonald did a 30-minute show on the Big Thicket, a 300,-000-acre area in central Texas which produces a confluence of woodlands, including hardwoods, palmettos and cypress, often hung with wild orchids. The newsmen took a canoe trip down the Neches River, interviewed conservationists who want to make the area into a state park and lumbermen who do not, in addition to attending a Congressional hearing and supervising construction of a topographical map of the area.

A 30-minute segment on the Texas oil industry, now being loaned to educational outlets, was equally time-consuming. Elsesser and his photographer travelled more than 1500 miles in Texas, looking into the possibility that the state's oil reserves will not meet the rapidly increasing demand for oil and gas.

The most difficult show produced by Elsesser


was a feature on country singer Charley Pride. Cut into seven segments, the 12-minute feature employed five different stop-action sequences produced with an Ampex 200 recorder.

In producing its television magazine, WBAP's commitment—in terms of time, talent, and money—has been unyielding. Counting two full-time salaries, travel, and production costs, Elsesser estimates each show costs close to \$5000, not including air time.

Production of WBAP's television magazine requires high technical sophistication, according to Elsesser, because of the in-depth approach of the program and because of the format. Elsesser explains: "Obviously the main feature of the television magazine is not an elaborate production. In this type of format, we strive to combine news and entertainment without going too far in either direction. The television magazine is not a variety show, although we have focused on local entertainment groups, and it is not a monthly news show, although the program has spotlighted breaking news. Somewhere in between is fertile ground for the television magazine."

In the Dallas-Fort Worth market, wbap's magazine has proved a successful program with viewers. In fact, one viewer applauded the program's objectivity, writing, "Keep that up and Mid-America, Spiro Agnew, and I, will get off your back.

BM/E



Texas '72 producer, Lee Elsesser, center, talks with David Straus, a San Antonio businessman who instigated the San Antonio River Beautification Project.

Cameraman Jimmy Darnell shot the sequence in San Antonio.

How To Get Into Four-Channel Broadcasting

By Lawrence Gahagan

The last of three articles by an FM station operator describes the hardware and software available for quadrasonic (-' phonic, etc.) broadcasting.

IF YOU'RE PLANNING to start four-channel stereo broadcasting, you can't look to a broadcast manufacturer's rep for equipment, nor to a record distributor for recordings. Instead, you must go to most of the sources of supply directly. This article tells you what's available and where to find it.

Decoding and monitoring

This is the end, but also the beginning. Until you have a four-channel monitoring system, you really won't be able to start four-channel broadcasting. Sure, it's possible to broadcast four-channel without knowing what it sounds like, but there are too many variables for me to recommend this procedure. You'll want a decoder for whatever system of encoding you use, plus some of the others that your listeners may choose.

Electro-Voice EVX-4: This is the original decoder for the E-V matrix system, described in previous BM/E articles (July, November, and December, 1971). Soon to be surpassed by a model that will also decode the CBS system, the original EVX-4 decodes (separates) broadcasts and records encoded with the Electro-Voice matrix system (Stereo-4) and also provides an enhanced (artificial) four-channel effect with many two-channel stereo recordings. If you broadcast with the Electro-Voice matrix system, you can augment your four-channel tape and record library by including stereo recordings that decode effectively with the EVX-4. It's available through hi-fi stores at \$59.95 and, under the Realistic label, from Radio Shack stores at the same price. Electro-Voice sells the units directly to broadcasters at distributor prices that vary depending on the quantity. Heathkit markets a kit version.

Sony SOD-1000: The decoder for CBS SQ (Stereo Quad) is manufactured by Sony. As previously noted in BM/E (November 1971), SQ is a matrixing system for discs with no hardware available for broadcasters. However, SQ discs reportedly can be inter-

mixed with other matrixed discs in four-channel stereo broadcasts. Optimal recovery of the four channels is achieved with the Sony decoder, which has been announced, but (as of this writing) has yet to appear in hi-fi stores. Other SQ decoders are also on the way.

Sansui QS-1: Sansui's decoder is sold as a "Quadphonic Synthesizer," emphasizing the ability of a matrix decoder to create four-channel sound from conventional stereo recordings. At \$199.95, this unit is considerably more expensive than the Electro-Voice for similar performance (though matrix parameters are slightly different). However, it is a considerably more complex unit, offering a number of operational features of possible interest to the home listener (such as compensation for different types of programming). Other features may be of more interest to the broadcaster: individual VU meters for the four channels and easy balancing amongst the four. Like the E-V decoder, this is a currently available hi-fi store item. It will decode E-V encoded discs as well as Sansui encoded discs.

Japan Victor Corp. CD-4: This is the decoder for the JVC disc, a discrete four-channel record that cannot be broadcast directly. A technical curiosity until November 1971, the JVC disc promises to be a serious contender for four-channel stereo with the announcement by RCA that it will press records with JVC encoding. No firm date has been set, however, for appearance of the RCA records.

This encoding is clearly incompatible with any other system, so the broadcaster will have to employ the decoder with all turntables on which the JVC disc will be played. Since the JVC system uses a 30 kHz subcarrier encoded on the record, turntables will have to be outfitted with phono cartridges with 45kHz response (to accommodate the fully-modulated subcarrier). JVC offers such cartridges at \$25 and \$35. The decoder is an additional \$60 or \$110, depending on extras (similar to those on the QS-1). Although the units are not currently available in this country, it may be possible for broadcasters to



This decoder from Sansui can create four-channel sound from conventional stereo records as well as decode E-V or Sansui encoded records.

obtain equipment from Japan if JVC encoded discs become available first. Both hardware and software are now on the market in Japan.

Koss K2+2: To listen to four-channel stereo through any of the decoders above, you can add a stereo amplifier and an extra pair of speakers to an existing stereo monitoring system. However, with headphones, you have to start from scratch. (Believe it or not, four-channel headphones are available; even more surprising is the fact that they do work.) The Koss four-channel headphones at \$85 are probably more of a technical curiosity than a broadcast tool. (In order to notice the absence of one channel, for example, you will probably have to turn off the other three channels). However, four-channel headphones are an attention-getter, and we've used them effectively in four-channel demonstrations. At this writing, the K2+2 is not in hi-fi stores, but available from the manufacturer, Koss Electronics, Inc., 4129 No. Port Washington Ave., Milwaukee, Wisconsin 53212.

Dynaco Quadaptor: In addition to the Dynaquad decoder, there are a number of other passive decoding matrices sold as "house brands," often at the same hi-fi stores that sell the Dynaco. All of these differ from the previously discussed decoders in that they are wired into speaker circuits exclusively. If used in a broadcast station, such a unit could come after the station's muting relays to provide absolute muting of all four channels without complicated expansion of the muting relay deck. (See BM/E, December 1971, for information on avoiding this problem with the E-V decoder.) The primary advantage of these decoders is low price (\$30 or less) which is some compensation for the fact that even when used with properly encoded materials, it is next to impossible to achieve separation between the two rear channels.

Recordings

The best source of recorded material for matrixed



The E-V decoder alongside a turntable and two stereo hi-fi amplifiers.



The E-V encoder.

four-channel broadcasts are discs that have been encoded with the matrix system you are using. The recording engineer will already have checked mono and stereo compatibility; broadcast use—especially cueing—is easy; and the discs (when new) will be technically superior (especially in noise) to mass-produced tape. If you confine your four-channel broadcasts to encoded discs, you won't need four-channel tape equipment and an encoder.

At this writing the largest record companies are just announcing their plans for four-channel discs. CBS has made good on its promise to offer at least 50 records encoded by the SQ process by the end of the year with their announcement of 52 titles, of which approximately half are from the Columbia catalog. SQ releases on Vanguard and Ampex account for the rest. In spite of earlier denials, RCA seems to have opted for the JVC disc, and it is said that the entire RCA catalog will be offered in this form, though it will surely take some time to accomplish this task. Many encoded records (generally using the E-V system) are being produced today by smaller companies.

Ovation Records, in Chicago, owned and operated by two-channel stereo pioneer Dick Schory, produced its first encoded disc almost a year ago; now its whole (small) catalog is available in encoded form. Stations should contact C. A. "Bud" Doty, Ovation Inc., 1249 Waukegan Road, Glenview, Illinois 60025, (312) 729-7300.

Project 3 is Enoch Light's record company, and its catalog is heavily weighted to his material. All four-channel material (about a dozen items) is available to broadcast stations in encoded disc (\$2.21), discrete tape (\$7.00), or Quad-8 cartridge (\$3.10). Stations should contact J. Michael Tumelty, Project 3, 1270 Avenue of the Americas, New York, N.Y. 10020, (212) 765-9760.

Command has some other Enoch Light material and selections from other artists available on encoded discs. Command is distributed by ABC Records in New York and Los Angeles.

Quad Spectrum is produced by Alshire, the 101 Strings people, and their four-channel offerings lean toward this origin. Four E-V encoded releases are available at this writing with more promised by the time this appears in print. Stations should contact Ricardo Ceja, Alshire International, P.O. Box 7107, Burbank, California 91505, (213) 849-4671.

On a number of other labels you can find at least a few encoded recordings. These include Crewe, Crest, Evolution, Avant, Radnor, and Stereo Dimension. However, a good portion of the recorded material for an encoded broadcast can come from a station's existing stereo library by careful selection of existing recordings that create a realistic "surround sound" effect when played through a decoder.

Discrete four-channel recordings are available on reel-to-reel tape and tape cartridge. Vanguard has a library of four-channel reel-to-reel tapes that include classical, MOR, and rock. A hundred more titles are available on RCA's quad-8 cartridges; however, these produce substandard broadcast quality, especially when used with a matrix encoder.

Recorders and encoders

Although broadcasting the encoded disc requires no new equipment in order to get four-channel on the air, most four-channel broadcasters will want tape equipment, not only for playback of prerecorded tapes but also for production of live fourchannel recordings. Ampex, Scully, and the other major manufacturers of professional quality reel-toreel tape equipment, have been producing four-track recorders for some years (though most are designed for ½-in. tape). At much lower cost, a broadcaster can choose a semi-professional home recorder with excellent specifications and adequate durability for the foreseeable demands of four-channel broadcasting. Such recorders are manufactured by Astrocom-Marlux, Telex, Sony, and Teac. Equipment by the latter two manufacturers, which is widely available, will be discussed in detail.

The Sony 854-4, at \$1600, is the top-of-the-line unit, and the only one with 10½-in. reel capability, though this feature is considerably more awkward to use than on typical broadcast machines. The Sony 654-4 at half the price is probably a better value for the typical broadcaster, since it seems unlikely that there will be any requirement for 10½-in. reels of discrete four-channel recording. (All commercially-produced four-channel tapes are supplied on 7-in. reels, and longer recording times can be achieved with any of these machines by the use of thinner tape.)

Next in price is the Teac recorder TCA-42 at \$700. Although the package is somewhat cumbersome (three cabinets) for portable use, it becomes a very handy studio machine when equipped with the CT-412 cradle at \$14.50. The machine is available in playback only as the TCA-40 for \$365, making it the lowest-priced of the semi-professional four-channel decks.

The lowest-priced record machine is the Sony 366-4 at \$500. Though it lacks solenoid-operated controls (and hence remote control capability), it has been used successfully by many four-channel broadcasters.

Unless you transmit your four-channel broadcasts over two separate FM stations (see BM/E, December 1971, for a discussion of this technique), you will need an encoder to process the output of any four-channel tape deck and create the (complex) two-channel signal that your console and transmitter are accustomed to. Equipment to do this is made by Electro-Voice, Sansui, and Gately. It varies in price from \$800 to less than half that amount. Since all of this equipment is subject to modification as encoding parameters change (and this is going on right now), you should be careful that the unit you select is adequately protected against rapid obsolescence.

Notwithstanding the threat of technological upheaval, four-channel broadcasting has grown from isolated experimentation a year ago to daily programming on a number of stations. As more and more stations get on the four-channel bandwagon, the likelihood of its widespread acceptance is greatly increased.


BM/E

COLOR MONITORING FOR UNDER \$400 ... AND THE QUALITY SPEAKS FOR ITSELF!

Listen to what Otto Claus, Chief Engineer, WBAL-TV, Baltimore, says about general purpose monitoring with RCA'S low-cost commercial color receiver:

"Every one of our 17 units has operated perfectly from original turn on."

"Our only regret is that these units were not available sooner."



"The quality
of reproduction
of these
receivers...is more
than adequate
for all but the most
exacting monitoring
functions."

Unlike color sets intended for home use, this receiver is equipped to accept RF or bridged direct video and audio line feed without the need for costly adaptors.

For under \$400, you get every noncritical monitoring function you can ask for — picture, sound, live or tape, color or monochrome. It's especially suitable for monitoring needs backstage, for the band, for the audience, and similar applications.

For complete details, send the coupon. We'll show you cold cash reasons why RCA's commercial color TV is your best answer.



RH/ AccuColor®

RCA Service Company
A Division of RCA
Commercial Products Sales, Bldg. 203-3
Camden, N. J. 08101

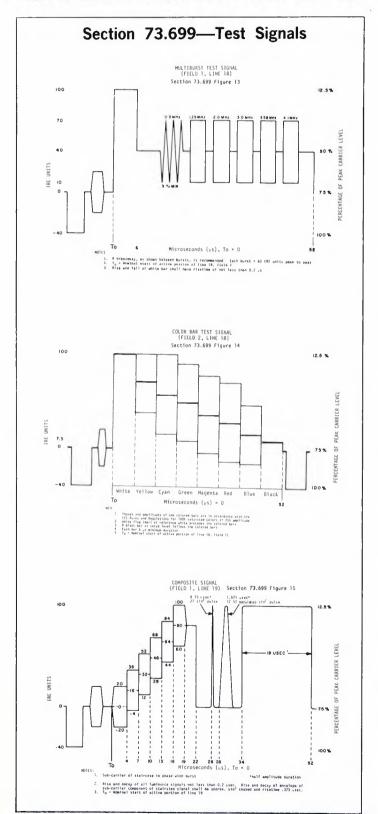
Please furnish further information about
RCA commercial color sets for broadcast monitoring purposes.

Name
Title
Station
Phone
Address
City

Circle 118 on Reader Service Card

www.americanradiohistory.com

Test Signals For By Charles W. Rhodes Monitoring Remotely Controlled TV Transmitters



Charles W. Rhodes is manager of the Television Products Development Group for Tektronix Inc.

The Federal Communication Commission's authorization of remote control operation of unattended VHF TV transmitting requires the insertion of special vertical interval test signals by the broadcaster. UHF stations, operating under remote control, will be required to insert these test signals by April 30,*1972. This has created a substantial increase in interest in test signal generation and insertion equipment and in waveform monitoring techniques.

The test signals to be used are shown in FCC §73.699, Figs. 13, 14 and 15 reproduced here. They are: multiburst; color bars; and a composite test signal carrying a modulated staircase, 2T sinesquared pulse and bar with a 12.5T modulated sinesquared pulse. These test signals have been specified not just in name, but also as to specific amplitudes and timing arrangements. These were recommended by the Electronic Industries Association, Broadcast Equipment Section, pursuant to the FCC First Order and Report of March 17, 1971, Docket 18425. These recommendations were made in the light of the specific problem at hand, namely monitoring off-the-air transmitter performance. The objective was to ascertain whether the radiated envelope of the picture signal conforms to the present rules. The major problems faced by the EIA were:

- 1. Preventing any deterioration in the picture or sound due to the test signals, i.e., flicker or buzz or apparent movement caused by VITS;
- 2. Reducing, as far as possible, the effects of quadrature distortion in the monitoring demodulator;
- 3. Simplifying the use of the test signals operationally; and
- 4. Detecting and isolating distortions in the STL. The EIA filed its comments on May 17, 1971. There were many other comments filed, but no replies to the comments were filed. The FCC substantially adopted the EIA proposal concerning the composition and timing of the test signals on August 20, 1971.

The new composite test signal

The concept of a single line VITS has been around for some time.² Packed into one line are test signals sensitive to all known forms of distortion, linear and non-linear. It is obviously easier to observe one line than to watch over four. The big concern is: While a change in waveform of the composite signal indicates a change in performance, is the change (measured in terms of the rules) serious

^{*}Pending general availability of suitable generating and insertion

enough to warrant a trip to the transmitter? A careful analysis can help the engineer decide. The multi-burst and color bar signals can be examined in detail whenever a change is noted in the composite test signal to interpret the change in terms of the rules. (Fig. 1 shows the test signal waveform.)

Line 19 is a busy line. The staircase signal has five risers and its peak amplitude is limited to 80 IRE. Five risers of sensible width are about all there is room for (and practical as proven in practice in Europe). The subcarrier level is 40 IRE to help overcome the masking effects of noise in measuring differential phase and differential gain. The limit of 80 IRE in staircase amplitude is required by the language of the present rules [§73.682 (a) (iii)] concerning VITS. While it is common practice to permit the peak of subcarrier of network VITS to reach 110 IRE, it is also true that many stations delete these VITS. Therefore, it cannot be ascertained whether any significant complaints of intercarrier buzz would occur if the subcarrier peaks were to continuously reach (or, in practice, at times exceed) 110 IRE.

Were the peaks of the subcarrier to reach 120 IRE, this could result in carrier cutoff and a serious intercarrier buzz. Under the rules, these test signals must be radiated while the transmitter is operated under remote control. Action of some processing amplifiers under conditions of low average picture level (APL) increases video gain, hence may drive the subcarrier peaks substantially above 100 IRE.

There are two neat applications for the portion of the 80 IRE stairstep free of subcarrier for transmitter engineers:

1) The adjustment of the peak white clipper. If it clips accurately at 100 IRE, the bar will be 100 IRE while the staircase ideally is at 80 IRE. Decreasing the white clip level will, in effect, bring down the observed difference in levels and this is readily apparent in Fig. 2.

The lack of any subcarrier during the last 2 μ s of the 80 IRE step provides improved clarity of the exact amplitude of that step and eliminates quadrature distortion which will depress the first 3 μ s of the 80 IRE step as in Fig. 3. The extent depends upon the demodulator.³

2) Non-linearity in the transmitter causes chrominance-luminance cross modulation. Its effect may be similar to quadrature distortion in the demodulator. It can accurately be measured at the transmission line diode and compared with the results through the demodulator.

This staircase test signal can measure burst phase errors:

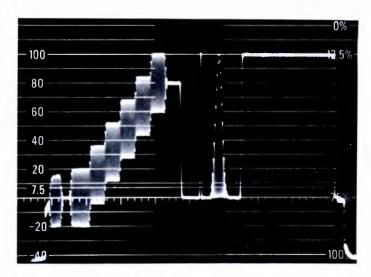


Fig. 1. Composite test signal inserted on Line 19

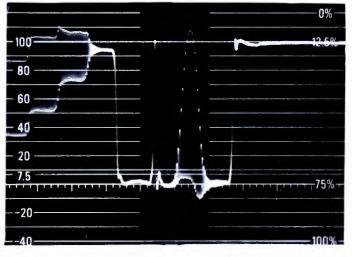


Fig. 2. White clipping level incorrect, 80 IRE staircase peak now at 95 IRE.

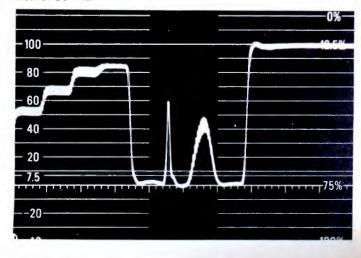


Fig. 3. Quadrature distortion depresses 80 IRE staircase while subcarrier is present. IRE response used.

- a) in burst regeneration in the stabilizing amplifier at the transmitter,
- b) being phase shifted as a result of improper clamper operation, and
 - c) other causes??

The amplitude of the staircase subcarrier and its mean level are initially the same, and the subcarrier is in phase with burst at the inserter. Changes in their relationship are not due to differential phase or differential gain. They are "static errors," if unaffected by APL; "dynamic errors," if caused by APL variations. Transmitters may be APL sensitive; demodulators we have tested are not APL sensitive.

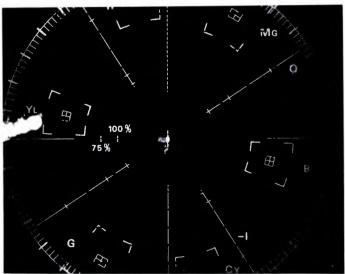


Fig. 4. Differential phase $\sim 5^{\circ}$ and differential gain $\sim 20\%$ are indicated by vector display of staircase subcarrier, composite test signal.




Fig. 5. Subcarrier component, 12.5T modulated sine-squared pulse on vector display.

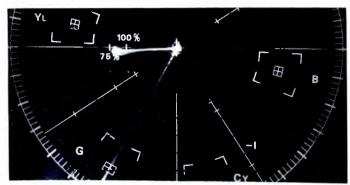


Fig. 6. Subcarrier phased to green to indicate signal source at transmitter.

In routine monitoring of the staircase signal, it does not appear necessary to perform detailed differential phase or differential gain tests. Inspection of the vector display of this signal shows differential phase and differential gain directly. Fig. 4 shows the effects of differential phase as phase rotation, and differential gain as radial displacement of the dots near burst. The signal dot at 56° (near edge of screen) Fig. 5 is produced by the subcarrier component of the modulated sine-squared pulse. This phase is not specified in the rules. In the Tektronix 147 generator, the subcarrier phase of the modulated sine-squared pulse may be preset away from burst.* This permits coding the source of the signal being observed. For example, on Field I, signals come from STL input = magenta phase as in Fig. 5; Field II signals may come from transmitter input at, say, green phase as in Fig. 6. These particular phases are considered the least likely to cause any interference in the picture.

The 2T sine-squared pulse is especially useful in observing both frequency response and group envelope delay. Where it is peaked with respect to the bar, frequency response is peaked; often between 1-3 MHz. When its peak is below the bar, there is high frequency rolloff in this range. More important, however, is its ringing and overshoot characteristics. These tell what multiburst can't about delay distortion. When this pulse is asymmetrical, there is delay distortion, or, you could have close-spaced echoes due to multipath problems at the monitoring site. A k factor graticule may be used with this 2T pulse, as in Fig. 7; however demodulator quadrature distortion gives rise to somewhat similar waveform distortions. This is clearly evident in Fig. 7. Unlike the 1T pulse, used to date by the networks as a VIT signal, the 2T pulse should make it through your STL and transmitter, in the absence of quadrature distortion, with its amplitude, relative to the bar, unchanged.

The 12.5T modulated sine-squared pulse shown in Fig. 8, provides sensitive indication of amplitudefrequency response errors which occur above the region where the 2T pulse is less sensitive, namely from 3-4 MHz—the chrominance frequencies. Thus, the modulated sine-squared pulse detects problems in relative chrominance/luminance gain and delay which cause saturation errors and color misregistry.

The multiburst can detect relative chrominance gain errors, i.e. peaking at 3.58 MHz vs the white flag, but it cannot detect relative chrominance delay. This delay distortion is more or less covered by the present rules in §73.687, (5). In any case, this delay distortion, shown in Fig. 9, may give rise to color misregistry. This is perhaps most objectionable on colored lettering. Try a close-up of red letters against a white background. The red will generally "run" or "bleed" toward the right, i.e. chrominance delay. The modulated sine-squared pulse originated in Germany. On continental Europe (where the color subcarrier is 4.43 MHz and video bandlimit is 5 MHz) they use a 2.0 μ s half amplitude duration (h.a.d.) pulse called 2OT.

^{*}Thanks are due to Hans Schmid of ABC for this clever concept.

A 20T pulse for NTSC would be 2.5 μ s (h.a.d.). It would occupy at least 5 μ s of the test line and be less sensitive to delay distortion. The composite test signal (§73.699, Fig. 15) had a 12.5T modulated sine-squared pulse. This pulse is nearly twice as sensitive to delay distortion and occupies less of the test line.⁴

Fig. 10 is a nomograph which is needed to actually deduce the gain and delay distortions from the waveform display. From a monitoring point of view, one notes the values of y_1 and y_2 when scope gain adjustment makes $y_{max} = 100$ IRE. $y_1 = \text{first peak}$, and $y_2 = \text{second peak}$ of baseline ripple in IRE units. To make measurements without the nomographs requires some algebraic exercise or a measuring set. The latter introduces calibrated gain and delay distortion. The dials are manipulated to eliminate the distortion(s), i.e. flat baseline, as in Fig. 8, on the waveform; distortion is then read off the dials. This is obviously very convenient as it readily detects changes in performance.

A simplified form of gain (only) normalizer is currently in production at Tektronix, Inc., With the gain (error) normalized $-y_1 = y_2$, the delay distortion is:

 $\tau=10$ d, where d = p-p baseline ripple in % peak signal amplitude, or (y_1-y_2) . Use of a gain normalizer permits accurate measurements of delay distortion. In Fig. 9, using the gain normalizer, delay = -120 ns.

The bar signal occupies the remaining $18~\mu s$ of the line. Its transitions are controlled by a 2T sine-squared filter. This pulse should, therefore, pass through an ideal system without distortion.* Line time tilt, smear and streaking may be measured in addition to furnishing a reference white level. Generally a k factor graticule is desirable. This is shown in Fig. 11.

Note that no setup is used on this test signal. This makes burst phase and gain errors, which are not due to differential phase or differential gain, measurable and simplifies all other measurements. In the case of k factor measurements of the 2T pulse and bar, a new graticule is desirable, probably having larger k factor limits than 2%, 4% and simplified for zero setup.

The color bar and test signal for monochrome transmissions

The rules provide for only one difference in the test signal for monochrome transmission [§73.676 (f) (1) (ii)]; namely, that the chrominance component of the color bar, Fig. 14, Line 18, Field II shall not be radiated. During periods where no burst is radiated, the 3.58 MHz oscillator continues to function in many receivers (i.e. a.p.c. loop-type receivers). This would result in asynchronous demodulation of the chrominance in the VITS. In some receivers, color killer circuits may be misadjusted or inoperative or may not even be present. Under these condi-

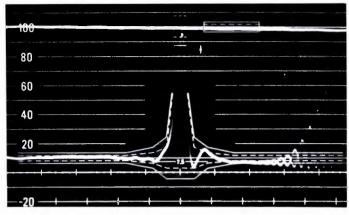


Fig. 7. 2T sine-squared pulse. Quadrature distortion causes asymmetry in rise and fall; pulse narrowing at 50% points.

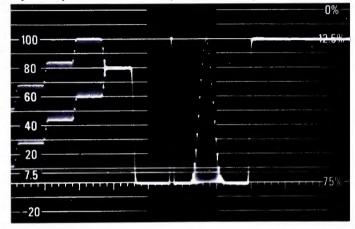


Fig. 8. Modulated 12.5T sine-squared pulse at input to transmitter. Note 100 IRE peak, flat baseline.

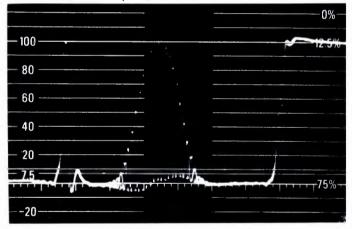


Fig. 9. Delay distortion of 12.5T pulse -120 ns, chrominance delay.

tions, the asynchronously detected chrominance may cause flicker, or other effects, to the annoyance of some of the viewing public. This problem is potentially much more severe in the case of color bars than with the other test signals. As there was no point of running this risk, it was recommended by the EIA that the color bar chrominance not be radiated during monochrome programming.

If the chrominance is not to be radiated during black-and-white transmissions, why carry the luminance part? There is a very fundamental need to maintain the average luminance of each field at the same levels.⁵ This has long been recognized in VIT

^{*}Linear phase distortion due to vestigial sideband transmission will introduce some distortion to the bar.

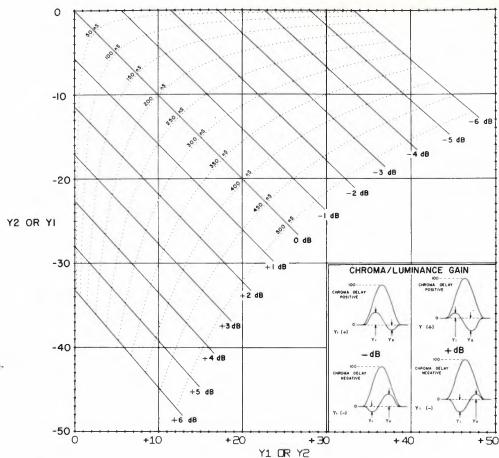


Fig. 10. Modulated sinesquared application nomograph.

signals. It is one reason network VITS repeat multiburst on Field II. Receivers having mean-level a.g.c. may flicker where the average level of VITS differs significantly from field-to-field. At 30 Hz, a slight fluctuation is discernible.

So much for the negative. On the positive side, this color bar signal includes peak white reference before the colored bars and a black reference level following them. These two references are always useful. Note that the white flag in multiburst and color bar bars are adjacent on the displayed TV picture but on opposite fields thereby reducing flicker.

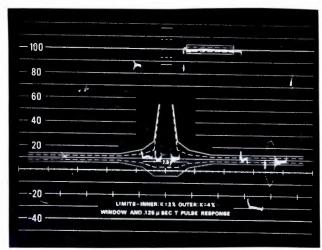


Fig. 11. Line time linear distortion, tilt measured on k graticule; k=2%.

This form of color bar is a single line test signal. The color bar (§73.699, Fig. 14) is standard as regards the color bars which are 75% amplitude, 100% saturated, and their setup is 7½%. As both reference white and black are useful to transmitter engineers, they are included with the colored bars in the manner which has become standard in Europe for some years now. (In Europe, color bars always have a peak white, not a 75% gray bar, and they always include reference black following the blue bar.) Color bar VITS are frequently used abroad. Their distinctive display on the vectorscope is readily interpreted in terms of go/no-go limits which, in the case of outer boxes, are the FCC limits.

Next issue: The modified multiburst and checking a demodulator.

References

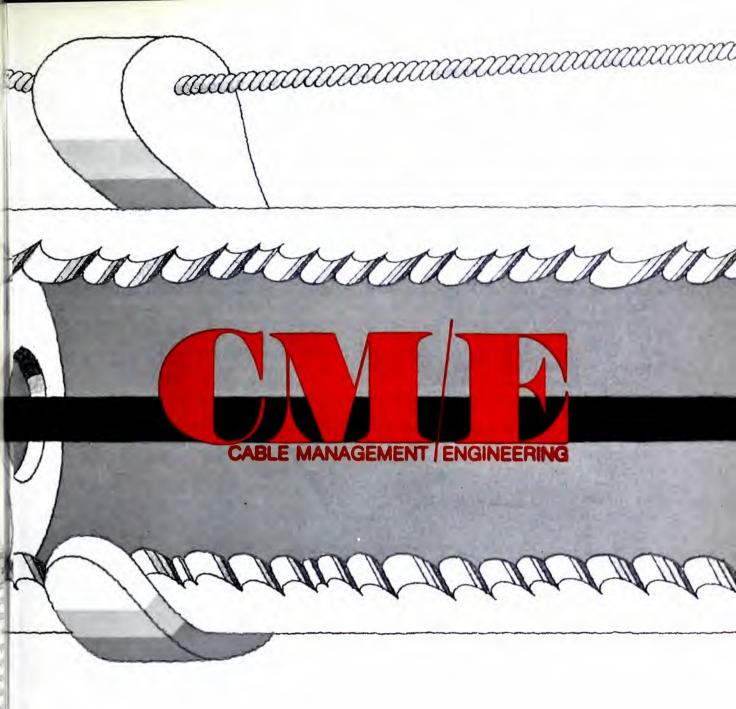
Ref. 1 Amendment of Part 73, Subpart E of the Commission's Rules and Regulations Governing Television Broadcast Stations Concerning the Operation of VHF and UHF Television Broadcast Stations by Remote Control, Second Report and Order, Docket No. 18425, FCC 71-879, dtd. 8-18-71.

Ref. 2 Hans Schmid, "Rapid Checkout of Audio & Video Transmission Performance in a Broadcast Plant," NAB Engineering Conference, March 28-31, 1971.

Ref. 3 W. L. Behrend, "Performance Comparison of TV Transmitter RF Demodulators and the Home Receiver." IEEE Professional Group on Broadcasting, Sept. 25, 1970. Also: C. W. Rhodes, "Chrominance Luminance Crosstalk in Cable Television Demodulators," SMPTE 108th Technical Conference, New York City, Oct. 8, 1970.

Ref. 4 C. W. Rhodes, "The 12.5T Modulated Sine-Squared Pulse for NTSC," IEEE Group on Broadcasting, 21st Annual Symposium, Washington, D. C. 9-23/24-71.

Ref. 5 C.C.I.R., XIIth Plenary Assembly, New Delhi, 1970 Recommendation 473, Annex I, 625-Line Systems, pp 239.



RUARY 1972

atus Report:

remium TV to Get Real Test in 1972

Premium TV to Get Real Test in 1972

Pay TV is an idea whose time has come. Just what, how, and how much, will shake out on the proving grounds in 1972. The proving grounds will be hotels-motels and cable TV.

The first hard proof that the notion wasn't a pipe dream came when Paul Klein, president, Computer Television Inc., revealed that closed circuit showing of top films at the Gateway Downtowner Motor Inn in Newark, New Jersey (begun in June 1971) drew a 37 percent share of the television audience. That is, 37 percent of those who watched TV at the motel each evening paid \$2.50 to see a Computer Cinema presentation. Skeptics might argue that this is expense-account pay TV. Nevertheless, the rush was on.

Trans-World Productions, the closed circuit TV division of Columbia Pictures, announced on October 6, 1971, the beginning of Tele/Theatre at the Regency-Hyatt House in Atlanta. One-thousand rooms are now equipped to receive top movies on the TV screen.

In late December, Time Inc. announced it had taken a minority interest in Computer Television Inc. Expansion plans included equipping 10,000 rooms in 1972 with pay TV. The hotel-motel operation is being handled by Computer Cinema, a division of CTI. Paul Klein says he expects to see a substantial cable TV experiment get underway in a metropolitan area by September of 1972.

The first real test of pay TV, or premium TV (as many prefer to call it to avoid waving a red flag), in cable is expected to come from cable operators who have signed up to go with Optical Systems Corp. Geoffrey Nathanson has been delivering rousing blue-sky speeches on extra service TV—which he calls private channel TV—for several years now, but at the California Cable Television Association Convention in San Diego last November, he showed that he had his feet on the ground by exhibiting a working system. All holders of a special card could unscramble a premium TV picture by inserting the card in an Optical System "Black Box."

Nathanson told us five major cable systems would be using his method in 1972. By the time this issue is in print, the identity of the systems will be known—one in Pennsylvania, one in Canada, and three in California. The first is expected to commence operation by April. A major manufacturer is producing the decoding equipment—50,000 units will be installed in 1972. This will grow to 200,000 in 1973, Nathanson said, and 18 systems are expected to be operating in 1973. (Presstime note: Cox Cable Communications has leased a channel to Optical Systems

in three systems—San Diego, Santa Barbara, and Bakersfield.)

Trans-World, also, is moving into cable TV in a major way. William Butters, general manager, says the company has signed contracts with ten major MSO's and that 5,000 CATV homes will be equipped for a pay channel in 1972. This figure could easily expand into the millions according to Butters.

Also during 1972 the Gridtronics system of Television Communications Corp. will finally begin operations. (Gridtronics' concept was first disclosed in 1969 at the NCTA Convention.) The first test is scheduled to take place at TVC's Winter Haven, Florida, system. TVC doesn't expect any gigantic demo—it won't be tried in Akron—but rather the concept will be tested in ten smaller markets.

Likewise, Athena Communications, a division of G-W, which announced an encoder-decoder system last spring, will test pay TV. It is expected to commence a trial in an Athena-owned system in Jefferson City, Missouri.

Unveiled at the California show was a pay TV system called TheatreVisioN developed by Laser Link Corp. The set owner can activate the special program he has selected by inserting an electronically-coded ticket into his set top adapter. The ticket is obtained ahead of time. While in the adapter, the ticket is literally melted down so it can't be reused.

In January, a separate company, TheatreVisioN Inc. was formed with movie producer Dore Schary as president. Plans for over-the-air pay TV (UHF) and pay cable were announced.

Interest of the motion picture industry in CATV can be judged by the people that showed up at a Winter Haven demo. On hand were executives from Columbia Pictures, Paramount, 20th Century Fox, United Artists, and Warner Bros.

The year 1972 is the first that pay TV could make it since it wasn't until 1971 that everything came together. The FCC has laid down the ground rules for pay TV and has said they applied to cable TV. The equipment became available, as just described. Perhaps most importantly, the economically-pressed motion picture producer has decided it is time to try pay TV. The motion picture industry is interested in anything that will increase its revenues. Many of the films it produces turn out to be losses because movie attendance is poor. Only the few that turn out to be blockbusters keep the industry afloat. Network TV doesn't provide the salvation because the networks themselves have gotten into the pro-

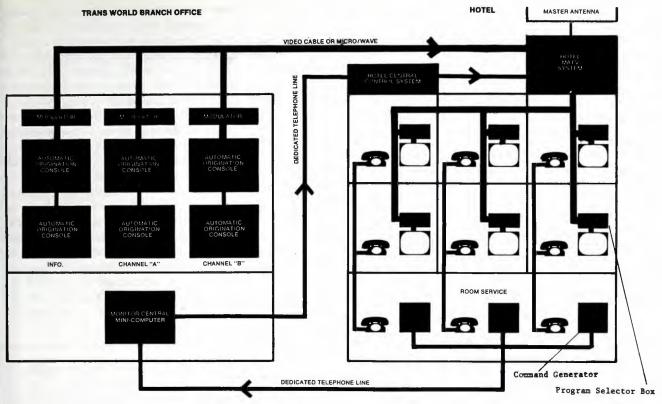


Diagram of Trans-World pay TV system for hotels.



Coded ticket which self-destructs is electronic "key" in TheatreVisioN system.



Simplicity is feature of Athena system. Encoder is located at headend. Decoder is a modified Gamut 26 converter.



Optical Systems' "black box" uses a plastic card. Pin holes control photocells which activate an unscrambler.



William J. Butters (right) of Trans-World Productions demonstrates the operation of Tele/Theatre for Jerome S. Hyams (left) of Columbia Pictures Industries and Al Kelley of Atlanta's Regency-Hyatt House. Each decoder can be "addressed" individually.

duction act.

When Trans-World Productions announced its entry into the hotel-motel Tele/Theatre business, it pointed out that of all movie theatre patrons, 74 percent are under 30 years old. Other percentages are 30-39, 13 percent; 40-49, 6 percent; 50 and over, 7 percent. Hotel guests represent a new market because 43 percent are in the 35-49 age group. Similarly, cable TV subscribers fall in this older age group.

The numbers Hollywood deals in are unusually big. If it costs \$2-million to produce a picture, box office receipts have to be \$10 million to reach profitability. This requires an audience in excess of five million. If the product costs \$5 or \$10 million, box office receipts have to multiply accordingly. (The average attendance at movies is 25 million a week—less than half that of the 30's and 40's.)

Receipts from hotel-motel and cable markets won't amount to anything in 1972, (probably less than \$1 million), but the stage can be set for real growth in

'73. If eventually 3 or 4 million homes want private channel TV, it could up movie receipts by 15 to 20 percent.

Should these figures begin to be approached, it would mean a revitalized movie industry. To avoid losing its share of audience, the networks would have to step up their activities—either paying more for movie rights or producing more themselves. Thus, the climate is set for heavy growth. The movie producer stands to take in 40 percent of all of these receipts according to some sources. Eventually the cost of movies to cable systems will follow the patterns established for theatre owners which is based on a sliding scale.

Just how much extra cable subscribers will pay for better TV fare is not known. One can't extrapolate the hotel-motel experience. Most spokesmen indicate the movie fare is going to have to be four-star. CTI used in its Newark experiment Twentieth Century Fox's Patton, MASH, Butch Cassidy and the Sundance Kid, and Tora Tora Tora.

Removed Sync Scrambles Picture; Decoder Puts It Back

One of the private-channel systems proposed for cable television, the EnDe-Code system described by Athena Communications Corp., has a look of simplicity and economy.

The encoder works on the signal entirely in the IF frequencies. It replaces the horizontal sync, blanking, and vertical sync pulses with "gray blank video," a steady voltage midway between black and white. This is modulated on a 45.75 MHz carrier and converted to the RF output in the usual way. The re-

moval of the sync pulses prevents receiver without a decoder from reassembling the picture.

The encoder also takes the frequency-modulated 41.25 MHz sound IF and shifts it to 46.25 MHz. The shift of the sound IF makes the sound unavailable at a receiver without a decoder.

The encoder, in addition, amplitude modulates on the 46.75 MHz carrier a series of pulses that are used in the decoder to restore the video sync.

The decoder reverses the encoder processes, it puts the sync back in the video, reshifts the sound IF back to 41.25 MHz, using a crystal-controlled oscillator on 5.50 MHz, and converts both IF signals to a convenient RF channel for delivery to the TV set. The whole decoding process goes through without any demodulation of sound or video information.

AUGMENTER

SYMC & BLANKING GENERATOR

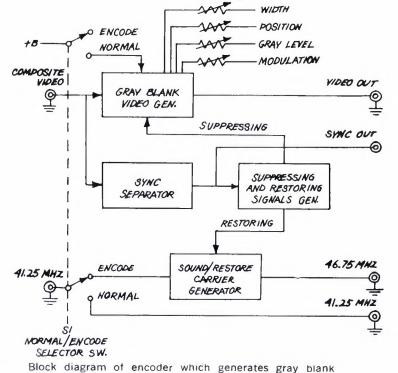
RESTORING SIGNAL

AMPLIFIER

46.75 MHZ

AMPLIFIER

45.75 MHZ-



video, converts the 41.25 MHz sound to 46.75 MHz and

puts out video restoring pulse.

Block diagram of decoder which provides restoring signals.

SOUND MIXER

5.5 MNZ

CRYSTAL

(RESTORED) 41.25 MHZ Athena spokesmen indicated they would try films that didn't necessarily make it big at the box office.

More systems will try varying prices for the events to see if they can determine what relationship pricing has on viewership.

Nathanson, of Optical Systems, emphasizes that his services will offer more than movies. He's after sporting and cultural events, such as the opera, as well as educational programs. William S. Butters, vice president and general manager of Trans-World Products, says Tele/Theatre's closed-circuit telecasting will include major sporting events and championship prize fights, and other "blacked out" football and basketball games.

No one expects equipment to be a major problem, but it may cause serious headaches for those who are pioneers.

There are two approaches:

- · one-way systems
- · two-way systems.

In the former, the operator sends the signal down

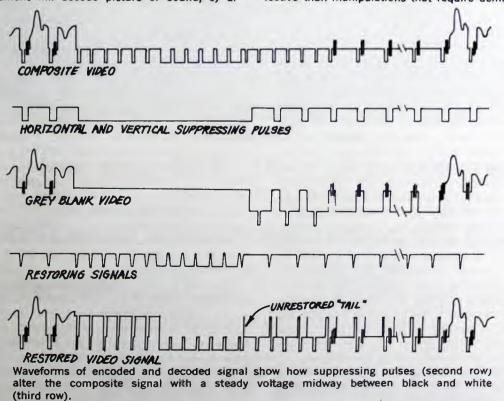
the line and the viewer can see the program if he has taken a prior action, such as subscribing for the extra service ahead of time. This could be unlimited viewing as a result of having rented a black box that would either a) pick up a signal transmitted on a channel outside the TV band (low-, medium-, or superband), or b) decode a scrambled signal on an unused regular channel. In the latter two-way mode, the subscriber initiates the service and a central office is advised that a subscriber is viewing the premium channel. Most likely this would be a computer monitoring and registering the subscriber's tuner setting. Early in the Newark motel experiment, the Downtowner's "room status" communications system was used. Direct-current signals were fed from the room to a display board if the pay channel was being viewed (beyond the ten minutes free preview). A clerk noted that fact and the customer was billed. At the Regency-Hyatt House, the guest called in on the phone for service. This information was recorded by a command operator.

There are a number of refinements in the detail of the system as described by Athena. For example: the restoring signal (see drawing) is a slightly modified sync that is band-limited to 200 KHz before it is put on the 46.75 carrier by amplitude modulation (30% depth). This filter, and the narrow-band circuits in the decoder, delay the restoring signals approximately 5 microseconds. A compensating advance for the restoring signals is built into the encoder.

Abraham M. Reiter, director of advanced engineering, Athena, describing the system at the NCTA Convention last July, specified these advantages of the system as a whole: a) no adjustment of the TV receiver can possibly restore picture or sound without the decoder; b) no commercially-available standard equipment will decode picture or sound; c) al-

though the basic functional program of the decoder is quite simple, construction and alignment of a decoder from parts would require sophisticated equipment and considerable electronic skill; d) the proprietary nature of the system will deter unauthorized manufacture and distribution.

He further pointed out that the system can be applied to any TV channel, and operates completely within that channel: the system can be installed without changing any hardware at the headend or at the subscriber's end. As to the cost of the decoder, a vital factor in the acceptability of any such system, Athena followed the principle that manipulating video and sound signals on modulated carriers and at low level would be simpler, less expensive, and more effective than manipulations that require demodulation.



Major Results of the Gateway Downtowner Motor Inn Test

Sixty-five percent of all occupied rooms viewed some television during the study. Of these, 37% viewed and payed for a Computer Cinema movie. This figure represents 25% of all occupied rooms viewing and paying for Computer Cinema movies —a figure which is understated since rooms vacated late in the day were considered occupied, though no one was in the room when a movie was being shown.

Hotel occupancy increased during the test period from 48% to 63%, an increase so desirable that the hotel requested Computer Cinema to continue after the test and paid about \$23.00 per room per month for this service.

A survey of guests indicated an overwhelming attitude favoring the system. Sixty percent of Computer Cinema viewers had not gone to a theatre for six months prior to being questioned, while 44% had already seen a movie which they paid for at the hotel, viewing it again because of the comfort, availability and accessibility of movies in hotel rooms.

Computer Cinema fared well against broadcast television under all conditions. Though football did detract from the Computer Cinema audience, "Miss America" and "Miss Universe" did not. Finally, during "Premier Week," the week networks display their new season's programs, Computer Cinema took a whopping 25% share of the hotel audience (compared to only 22% for CBS, 19% for ABC and NBC, and 15% for all others combined).

What This Means

The terms of a standard Computer Cinema lease specify that, for the system and service of Com-

puter Cinema, a hotel will pay \$5 per room per month, collect \$2.50 for each movie shown and pay Computer Cinema 60% (or \$1.50) of that figure while retaining the rest. In return Computer Cinema bears the cost of installation, maintenance, replacement and repair of the system and regularly supplies films and promotional materials.

Since the Newark survey showed that, conservatively, 25% of all occupied rooms viewed Computer Cinema, this figure may be applied to the above costs for various hotel/occupancy situations.

For example, a 200-room hotel with an 80% occupancy will pay \$5 per room per month, or just under 17¢ per room per day, for the system and service. That comes to just under \$34 per day for the entire hotel. Now, 25% of the occupied rooms were shown to watch Computer Cinema. That's 40 rooms (25% of 80% of 200 rooms) at \$1.00 (40% of \$2.50) per room for the hotel to keep, or exactly \$40. A little subtraction shows that without even counting increased occupancy benefits, the hotel is making at least \$6.00 per day on the system.

A 350-room hotel with a 65% occupancy level pays 0.17×350 , or \$59.50 per day, for the whole hotel. It receives 25% of 65% of \$350, or about \$57.00 per day, for the operation of the system. Subtraction here indicates that the hotel must pay \$2.50 per day to maintain Computer Cinema in the entire hotel. If only one additional room is sold as a result of Computer Cinema, it will wipe out this expense and show a daily profit.

How about a poor occupancy rate? A 600-room hotel with a 50% occupancy pays \$102 a day for the entire hotel. It takes in, on the other hand, \$75 a day. This indicates a loss, per diem, of \$27. Selling only three additional rooms as a result of Computer Cinema will more than cover this expense.

Obviously, cable system requirements can't be satisfied that way. CTI equipment systems for 1972 include a dedicated computer which will read the status of the guest's set top converter. This converter, a modified 13- or 26-channel unit, will send back to the computer, on the hotel's room status system, a digital code signifying that channel A, B, or regular TV, was being watched. (In addition, this status system feeds back information on the condition of the room as reported by the maid. The same lines are used to send a wake-up message to the guest, or to inform him that a message is at the desk.) Mark Schuben of CTI says it would be no problem to operate this system on New York's Manhattan Cable television plant since Manhattan has an extra cable in its conduits for two-way messages.

The Trans-World system is a one-way system that can selectively address an individual set-top converter. K'SON equipment described by BM/E, May 1971, is used. Normally, the special TV channel is jammed by coded signals. But when a subscriber orders a program (by mail, by phone), the headend computer is programmed to omit the code for that subscriber unit and a clear signal comes through. Obviously a computer can manage both delivery and accounting transactions.

CTI and Trans-World require some kind of online processing, but subscribers need pay only for what they actually elect to see.

The approach by Optical Systems and Theatre-

VisioN uses a ticket which is purchased prior to an event's happening. These tickets are coded for a specific program or a series. Optical Systems' card has holes in it which activate a photo-cell control circuit. TheatreVisioN's card is sandwich-like with an embedded pattern that electromagnetically triggers the decoding circuitry. These electronic key cards will be sold from a variety of sources—from box offices to the corner grocery store. Optical Systems' card "expires" whenever the coding combination at the headend changes. TheatreVisioN's card literally melts into an unusable form. Nathanson reports some 65,000 different codes can be entered into Optical Systems' card, and he doesn't worry about old cards being reused.

The Gridtronics' system offers two modes: a simple midband converter, or a scrambler/converter. Operation of the Athena system is described on pages 4-5. A blanket subscription fee is required for both these systems.

The field is full of rumors that such a piece of equipment doesn't work well since it is sensitive to shock, changes of temperature, etc. In this early stage of the manufacturing of equipment, we assume equipment problems will occur. It will behoove the cable operator to thoroughly investigate cable reliability or its proneness to failure. On the other hand, if the cable operator leases a channel, he will have no worry on this score.

(More on this subject next month.)

Take CATY Testing Out Of The Dark...

Complete Kay Simultaneous CATV Test System, Only \$2495.

(WITH STORAGE, \$3195.)



A
"DAYLIGHT"
SYSTEM

THE BEST SYSTEM
AVAILABLE
ANYWHERE

THE MOST ECONOMICAL, HIGH QUALITY SYSTEM YOU CAN BUY



Also, meet our new,

low cost 1000 MHz wide sweeper.

The 162A-1000 MHz \$1495.

CATV TEST MEASURING SYSTEM AND SYSTEM COMPONENTS

- Cable testing systems
- Gain and loss measurement systems
- Noise figurement measurement systems
- Attenuators
- Detectors
- Broadband Amplifiers
- Electronic Switches
- Gain-Loss Bridges

For Literature on All Kay Equipment Write:



12 Maple Avenue, Pine Brook, New Jersey 07058 (201) 227-2000

Circle 150 on Reader Service Card

Spots trouble fasttells where it is



This Master Chro-Bar/Signalyst is the most advanced color-bar generator ever developed by RCA

Consider these features for CATV, CCTV, MATV:

- Output at RF, IF, and Video on all patterns. The Video output is adjustable up to 2 volts across 75 ohms.
- RCA's exclusive "Superpulse" pattern for simplified gray scale tracking adjustment, testing for picture smear, and troubleshooting by signal tracing and signal injection.
- RCA's exclusive color-bar marker identifies the third, sixth, and ninth color bars...aids in AFPC alignment and setting the tint control in overscanned sets or monitors.
- Pushbuttons provide color bars,

dots, lines, crosshatch, and blank (white, no noise) raster patterns with provision for selecting three or ten horizontal and/or vertical lines with middle of pattern electrically centered.

- 75-ohm or 300-ohm variable level RF, IF, and Video output with + or video sync. polarity.
- Stability ... $75^{\circ}F \pm 70^{\circ}F$; 120-volts AC \pm 30-volts AC.
- IC circuitry throughout...provides excellent pattern stability. No counter alignment controls to adjust.

The price? Only \$179.00!* And that includes a full 12-month warranty on parts and labor...complete replace-

RGA Electronic Components

ment parts availability.

For immediate delivery and full information on the WR-515A Master Chro-Bar Generator, see your RCA Distributor or write RCA Test Equipment Headquarters, Harrison, N.J.

*Optional Distributor Resale Price

Circle 151 on Reader Service Card

FEBRUARY, 1972-CM / E

BROADCAST BQUIPN BNY

For more information, circle boldfaced numbers on Reader Service Card

Laboratory scope provides economical means of monitoring FM performance. KC-6060A Audio Lab Scope has a built-in 1-KHz sine wave oscillator with controllable output from zero to 1 volt rms, and an oscilloscope with 3-in. viewing screen, handling signal inputs to 200 KHz. Selector knob provides: 1) test 0.1 volt peak-to-peak, for voltage comparison measurement; 2) and 3) waveforms



left and right, to show the two audio signals; 4) stereo display, left signal on vertical and right on horizontal; 5) FM multipath. \$219.95 Kenwood.

Selective RF preamplifier/attenuator has three FET amplifier stages, six tuned circuits. SPA-1 provides very high selectivity, is designed to eliminate adjacent channel interference in commercial receivers for background music in the FM band. Gain range is +10 dB to -35 dB, response is down 18 db at $\pm 600 \text{ KHz}$. McMartin.

276

Video demodulator supplies a means to monitor and measure transmission of a VHF visual transmitter. Gates Double Sideband Diode Video Demodulator is completely solid state, includes an electronic vertical interval or line-rate zero chopper with remote control provisions. Video response is within 0.2 dB over 5 MHz, RF input needed is 80 to 250 milliwatts into 50 ohms, output is 1 volt peak-to-peak, adjustable ± 2.5 dB, into 75 ohms. GATES.

Universal tap-off for MATV systems has adjustable isolation so it can be used in any part of system. Omni-Tap has potentiometer for setting isolation between 12 dB and 23 dB, comes in 300-ohm and 75-ohm versions, has insertion loss of not more than 0.75 dB at VHF and 1.5 dB at UHF. \$3-\$4. Jerrold.

Heat-shrinkable PVC mesh tubing holds flexible electrical cable bundles



permanently in place. Shrink-Net has a large diamond mesh making multiple breakouts easy; it shrinks up to 50 percent in a few seconds on application of about 200°F from a heat gun or other source. TEMPLOCK. 279

Electronic security "listening" system allows user to hear sounds in the "protected" area by dialing number of phone there, from any outside location. The Listener includes a sensitive microphone and high gain amplifier at the protected location; the phone there does not ring, nor must the receiver be off for operation. \$275. MOUNTAIN WEST ALARM SUPPLY.

280

Self-adhering ads, for attachment to truck sides, are 12 in. x 36 in., in four colors. Quick Ads have themes promoting cable TV, can be removed at any time and put back (if kept clean). \$4.00. (\$0.75 for a 3 in. x 9 in. version). Quick Ads.

De-emphasis amplifier removes the high-frequency pre-emphasis applied to data signals before broadcasting, telemetering, etc. Cybertran ACS-120R has two switch-selectable roll-off characteristics (6 or 9 dB/octave), and selectable corner frequencies. Passband is 10 Hz to 2 MHz; output 5 volts rms into 50 ohms, input can be 0.5 to 5 volts rms. AMF ELECTRICAL PRODUCTS DIV. 282

Motorized zoom lenses for TV cameras are compact and lightweight, do not need a lens supporter. The V5X20R and J5X15R are designed to fit 1-in. and 2/3-in. vidicon cameras, respectively. Sealed construction minimizes motor noise. Focal length of V5X20R is 20-100mm—maximum aperture 1:2.5; J5X15R, 15-75mm focal length, 1:2.1 maximum aperture. CANON. 284

continued on page 36

Look what we did to the world's finest tape cartridge system...



we made it better and named it Criterion 80!

For complete details, write Gates, 123 Hampshire Street, Quincy, Illinois 62301.



Circle 136 on Reader Service Card

all systems

The cumbersome four or more piece FM monitoring systems are going. Belar Monitors do a more accurate job, as totally integrated one, two or threepiece systems. The FM Frequency and Modulation Monitor measures both frequency deviation and modulation functions —the only unit to do both. The Stereo Frequency and Modulation Monitor has everything built in-phase discriminator, exclusive 19 kHz frequency meter, and test functions. The SCA Frequency and Modulation Monitor is the only one that monitors four separate subcarriers.

All systems go! Buy Belar!



Write to:



BELAR ELECTRONICS LABORATORY, INC., DEPT. BM 22 BOX 83, UPPER DARBY, PA. 19084 • (215) 789-0550

Circle 119 on Reader Service Card

PRODUCTS

Wideband gain controller is a twoquadrant transconductance multiplier, divider, squarer, square rooter. The GC101 controls gain over a 60 dB range with 0.1 dB accuracy, 0.4% harmonic distortion; delivers ± 10 volts at 10 mA; has response from DC to 12 MHz at unity gain and from DC to 70 KHz at 60 dB gain. Noise is 130 mV in a 20 KHz bandwidth and 6 uV at -60 dB gain. BURWEN LABORATORIES.

Sweep oscillator for testing microwave radio links delivers flat IF and RF signals to a remote device under test. Model 8605A is a CW and delta-F source covering 47-100 MHz IF band, plus any one, two, or three RF bands in the 1.7 to 13.25 GHz range. Outputs are flat to 0.01 dB. \$3865 to \$6775. HEWLETT-PACKARD.

Television modulator has integral sideband response filter which allows adjacent channel operation in cable systems without external filters. TX-4B "Dyna-Mod II" has maximum RF output of 500,000 microvolts, adjustable over 20 dB range in 1 dB increments; separate audio and video inputs. It generates output on any standard VHF channel (or other frequencies on special order). \$1250. DYNAIR ELECTRONICS.

Counters for testing broadcast/communications equipment give choice of four frequency ranges: 50 MHz, 200 MHz, 512 MHz and 3 GHz. Models 6050 and 6150 have digital readout,




remote programming, BDC coded output. Model 6050 can be battery operated. Low range can be expanded to higher by changing internal PC plug-in cards. \$770 to \$2995. Sys-TRON DONNER.

Circuit tracer checks up to 12 leads at one time. Pathfinder 12 gives meter readout identifying leads and checking continuity, in or out of sequence. W. H. BRADY.

Shipping case holds up to ten filmstrip canisters, four cassettes, one 5 in. tape eel and up to ten 12 in. phono recrds. Plio-Magic Shipping Case is hade of a durable plastic, has tight losure to keep out dust and moisture. PLASTIC REEL CORP. 296

audio spectrum analyzer has 24 metrs, for simultaneous reading of 24 enter frequencies 1/3 octave apart rom 62.5 Hz to 12,500 Hz. ARA-411 lso has built-in amplifier with 0-volt, 18-watt output, and high-level and microphone inputs. \$2000. Compunications Company Inc. 297

C light and power plant can be



Yes, quality, service and price on CATV systems are the reasons for Fort Worth Tower's position as the industry's leading supplier. Experience gained as a pioneer supplier of CATV enables Fort Worth Tower to provide you with a quality product at a price that is reasonable and attractive.

Take advantage of our experience. For assistance in systems planning, engineering and complete systems quotations . . .

CALL OR WRITE TODAY

Fort Worth Tower

COMPANY, INCORPORATED

P.O. Box 8597, Fort Worth, Texas (817) JE 6-5676

-Associated Companies— Tommy Moore, Inc. Big State Engineering, Inc. Tower Construction Finance, Inc.

Circle 135 on Reader Service Card

trailer mounted, or permanently installed. Power Guard systems are rated at 115 KW, provide constant source of 60-Hz power at standard voltages such as 120/240 single phase, and can be reconnected for standard three-phase voltages. Solid-state voltage regulation keeps output voltage within ± 2% from zero load to full 115-KW output. A 4-pole revolving field brushless generator is driven at 1800 rpm by a Minneapolis Moline engine. KATOLIGHT CORP. 298

Pin-point aerosol nozzle provides spray application to minute localized areas of PC boards, instrument cir-



cuits, recording heads, etc. Cobra Extension Nozzle is substituted for regular valve on aerosol can. MILLER-STEPHENSON CHEMICAL. 294


RF sweep comparator makes amplitude measurements to 0.01 dB, phase to 0.2°, from 100 KHz to 110 MHz. Model 8728A sweeps the measurement range, is many times faster than fixed-frequency measurement. Hew-LETT-PACKARD. 299

Portable VTR for cassette tapes, and matching video camera, weigh together less than 15 pounds. VTC-710 videocassette recorder and VC-730 camera operate from rechargeable batteries or from AC power. System has instant playback viewfinder monitor, using ½-in, tape for 20 minutes recording time. Audio and video are recorded simultaneously. Sanyo. 300

RF milliwattmeter is passive, non-terminating, directional, can be left in line during normal operations. Thru-Line Model 4330 uses plug-in elements to cover range from 60-2300 MHz, with power range selectable at 200 mW or 800 mW. Forward or reflected power is measured by rotating control. \$125. BIRD ELECTRONIC.

AM-FM signal generator covers 0.4 to 484 MHz. Model SMDA has guaranteed S/N ratio of 120 dB/Hz continued on page 38

What FM transmitter power do you need?



Gates has the most complete line of FM transmitters in the industry. From 10 to 40,000 watts. All with a 100% solid-state exciter employing DCFM (direct carrier frequency modulation) and DAFC (digital automatic frequency control).

The TE-3 exciter is the heart of all H3 series transmitters—one tube (1kW), two tube (2, 3, 5 and 10kW), and three tube (20kW). All FCC-type accepted, ready for prompt shipment.

Tell us the power you need and ask for data on our FM antennas. Write Gates, 123 Hampshire St., Quincy, Illinois 62301, or phone (217) 222-8200 today.



Circle 120 on Reader Service Card

Replace Mercury Vapor Tubes Directly with



WILKINSON

Silicon Rectifier Stacks!

Because...

- Only non-encapsulated WILKIN-SON Silicon Rectifiers can be repaired in seconds with low-cost replacement diodes!
- Exclusive "GO, NO GO" indicator automatically warns when the reverse leakage of any diode is in excess of 50 microamps.
- Only WILKINSON Silicon Rectifiers are available in a complete tube replacement range of from 866 to 857B.
- ☐ WILKINSON Silicon Rectifiers function in ambient temperatures of from 85 F to +158 F.
- No more filament heat and consequent filament burnout...lower power cost and reduced hum, too.
- □ No warm up time is necessary . . . instantaneous operation!
- Just plug in WILKINSON Silicon Rectifiers... no re-wiring is necessary.
- Only WILKINSON Silicon Rectifiers are fully guaranteed and have a safety margin well in excess of tube rating.

For complete details write today to:

WILKINSON ELECTRONICS, INC.

1937 MACDADE BLVD. WOODLYN, PA. 19094 TELEPHONE (215) 874-5236 874-5237

Circle 121 on Reader Service Card

PRODUCTS

at 20 KHz from the carrier, for adjacent-channel selectivity measurements, six internal modulating frequencies; or external modulation can be used. Generator frequency can be swept by a DC voltage. Incremental tuning is calibrated in KHz. \$5400. ROHDE AND SCHWARZ. 302

Acoustic cable fault detector weighs only 2¾ pounds. Model 651103 has hermetically sealed acoustic pickups, with detachable handles, mounted in cast aluminum housings for ruggedness. \$700. James G. Biddle. 303

Color film-chain system for TV has three-tube color pickup, multiplexer, 16mm projector, 35mm slide projec-



tor. System can also accept opaque artwork, overhead transparencies and small three-dimensional objects. Marco Video Systems. 304

Clarifications

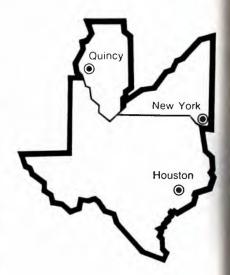
In October's *Broadcast Equipment* we described the JVC FV-3500 color VTR, but showed a picture of the PV-4500, which is monochrome. Both units are available.

In the November report on the Audio Engineering Show, we referred to a four-channel pan pot shown by Quad 8. We have a letter from Jon Kelly, marketing manager for Audio Designs, pointing out that his firm's four-channel pan pot was the most recent model shown there. Sorry for the omission.

In January, the article "Studio On Wheels" locates WGNY erroneously in Yonkers. The station's address is Box 591, Newburgh, N.Y. 12550, (914) 561-2131.

Crystal-controlled motor for the Arri 35mm camera has all electronics, including out-of-sync Sonalert, within the motor housing. Low weight, a quarter-pound less than previous Arri constant speed motor, makes possible continued on page 42

Call Gates for the most complete line of radio broadcast equipment . . . available from three separate centers.



Home Office and Mfg. facilities 123 Hampshire St. Quincy, Ill. 62301 (217) 222-8200 Southwest service center 4019 Richmond Ave. Houston, Tex. 77027 (713) 623-6655 Eastern service center 130 East 34th St. N.Y., N.Y. 10016 (212) 889-0790



Circle 122 on Reader Service Card

Solve the problems of going remote with Telemet's Broadcast Demodulator 4501.

Get accuracy, reliability and versatility at a cost you can afford.



- Broadcast Demodulator 4501 is field proven over 100 units sold already*.
- Broadcast Demodulator 4501 is versatile—use it in the studio or at the transmitter.
- Broadcast Demodulator 4501 is economical— VHF version: \$3,000, UHF version: \$3,150 specify channel when ordering.

KEY FEATURES

- Sensitivity 5 mV to 5V
- Sound traps switchable in/out
- Envelope delay inverse to origination switchable in/out
- Easy measurement of intercarrier frequency, modulation depth, and color amplitude
- Simultaneous picture monitoring and measurement
- Excellent K rating on 2T and 20T pulses
- Alarm for loss of signal

*TV station user list available upon request.




REGIONAL OFFICES

Chicago, III. (312) 627-6026 Chattanooga, Tenn. (615) 886-3032 Houston, Tex. (713) 946-5796 Santa Ana, Calif. (714) 540-6756

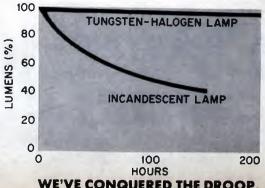
SEE THE TELEMET MODEL 3550A REMOTE V.I.T. TEST SIGNAL PACKAGE AT NAB, 72.

Circle 123 on Reader Service Card



10 KW TUNGSTEN-HALOGEN LAMP.

10 KW INCANDESCENT LAMP.



WE'VE CONQUERED THE DROOP.


If you've ever watched those big fat incandescents deteriorate, yo know what a big, fat pain-in-the-nec that is. Their lumen output sinks an their color temperature drops, as the graph shows.

Now Sylvania tungsten-haloge lamps have come to the rescue.

They don't blacken with age, s light output and color temperatur don't go into a slump.

That means you don't have to kee

70 HOURS LATER.



10 KW TUNGSTEN-HALOGEN LAMP.

10 KW INCANDESCENT LAMP.

iddling with the studio lights or camra settings. You get constant color endition on color film and save noney on print correction.

Tungsten-halogen lamps outlast the incandescents 2-to-1. (Or even 3-to-1, since you may have to throw away the blackened lamps before they conk out.)

Then there's size. Why should anyone want big, heavy glass balloons when he can have nice, slim little lamps that are easy to handle and store?

We've developed two complete lines of Sylvania tungsten-halogen lamps.

The first is a line of direct replacements. These lamps fit into the big, old sockets vacated by the big, fat incandescents.

The second is a line of even smaller tungsten-halogen lamps that you can

use to replace our replacements once

you've gotten rid of the old sockets and fixtures. They fit into entirely new, smaller, more efficient fixtures.

Ask us about both our lines. Right away.


Before another 70 hours go by.

We'll be glad to send you an illustrated brochure on each line. For your copies, write: Sylvania Lighting Center, Danvers, Mass. 01923

II 🗦 SYLVANIA

www.americanradiohistory.co

another brand new American



... meet the AEL FM-2500 watt and FM-1000 watt transmitters.

Here are the newest members of the AEL Advanced Equipment Line with the answer to efficient, economic Class A operation (up to 3kw ERP).

High transmitter power, low antenna gain or low transmitter power, high antenna gain (you name it) AEL offers solid state reliability, easy accessibility and high quality standards of production.

FEATURING:

- ☐ full 2500 or 1000 watt power output
- automatic recycling
- circuit breaker protection
- remote control provisions
- single phase power supply

The FM-2.5KD and FM-1KD Transmitters have the built-in capabilities to give you true Sound Fidelity for the Seventies.



ADVANCED EQUIPMENT LINE

AMERICAN ELECTRONIC LABORATORIES, INC:

P. O. Box 552 • Lansdale, Pa. 19446 • (215) 822-2929

Circle 125 on Reader Service Card

PRODUCTS

crystal-controlled hand-held shooting. Sync accuracy is 15 parts/million, current drain is less than 2 amps at full load, from standard 16-volt battery. CINEMA PRODUCTS. 305

Thin-film hybrid RF amplifiers measure only 0.15 in.8 for the electronics, 0.26 in.3 for the heat sink. Models TV1001 and TV1003 are aimed for significant gain with very low second and third order distortion. TV1001 covers 40 to 300 MHz, with maximum gain of 29 dB, and the TV1003 covers 2 to 130 MHz, with maximum gain of 17dB. TV1001, \$100; TV1003, \$80. RAYTHEON.

Audio console has 18 inputs, 8 outputs with line or mike on each input. User can specify echo, equalization, pan pots, mute and solo switches. Post echo send is available and echo return can be assigned to any buss. Change from tracking to overdubbing is easy, because of independent 16 x 4 monitoring system. \$5999 to \$15,999. QUANTUM AUDIO. 307

Sweep generators have complete sweep oscillator, attenuator, and up to seven frequency markers, single or harmonic. Model 1204 covers range 0 to 500 MHz in a single band, with bandwidths from 200 Hz to full 500 MHz. Model 1205 covers range from 0 to 1500 MHz in three bands, with sweep widths from 200 Hz to 600 MHz. 1204, \$1095; 1205, \$1395. TELONIC INDUSTRIES.

Digital timer stopwatch is two-faced, can be read from both front and rear. ADRL two-faced timer can be had with either 3- or 4-nixie-tube display, can be interfaced with audio or videotape recorders and cart machines. \$225 up. Television Equipment Associates. 309


Digital electronic clock/calendar shows time to tenths of a second, day, and month. Model 1500 has automatic correction for leap year and months of varying length. Has LED readout, BCD output, automatic reset to zero when power is lost, frontpanel setting. NATIONWIDE EQUIPMENT ASSOCIATES. 310

Microphone support is rigid, adjustable, has either a heavy-weight desktop base or a flange mounting base. Model US-4 (flange base) and Model SB-2 (weight base) have fixed boom length of 12¾ in. and an extension boom that increases length to 21¼ in. Vertical adjustment is 180 degrees; US-4 rotates 120 degrees; SB-2, 360 degrees. Atlas.

Without Exaggeration—The Most Authoritative & **Useful Station Operating Handbook Ever Published!**

BRAND-NEW! An up-to-date, comprehensive guide to broadcast station operation and management all about how to operate a station as a profitable business and serve the public interest as well.

SAVE \$3.00 on this Special Prepub Offer!



MORE THAN 400 PAGES, DEALING WITH HUNDREDS OF COPICS including..

The FCC-Guidelines, Philosophies, and Rules The Station and the Federal Government Relationship With Other Mass Media Public Ownership of the Airwaves Selling the Station to Advertisers Administrative Responsibilities The Station in the Community Departmental Organization Program Format Selection Equipment & Engineering Financial Considerations **√**416 PAGES

Conduct Requirements VAUTHORITATIVE Technical Operations COMPREHENSIVE Sales Management Sales Philosophies Record Keeping

VONLY \$9.95 PREPUB Rate Structures
Accounting

CONTENTS: THE STATION IN THE COMMUNITY: Development of the Public COMMUNITY: Development of the Public Ownership Concept; Knowing the Community; The Station as a Public Forum; Community Oriented Promotions; The Station as a Good Citizen; Relationship with Other Mass Media—SALES: Sales Philosophy; Building the Sales Staff; Developing the Rate Structure; Merchandising and Sales Aids; Selling the Station to Advertisers; The National Sales Representative; Political Sales; Special Revenue Tactics; Sales Management; The Continuing Sales Effort—
PROGRAMING: Developing a Program Philosophy; Department Organization; Staff Development and Maintenance; The

Staff Development and Maintenance; The Production Department; The News Department; Program Department Facilities; Relationships Among Departments—ADMINISTRATION: Administrative Personshibities; Building the ministrative Responsibilities; Building the Administrative Staff: Administrative Of-fice Quarters; Accounting Department; Record Keeping, General and Legal; Office Equipment; Administrative Policy; Unions; Station Policy Book; Ascertaining the Value of a Radio Station—TECHNICAL PERATIONS: Technical Responsibilities; Practical Responsibilities; Building the Technical Staff; Technical Paper Work; Technical Equipment; AM and FM Differences; Automation—REFERENCE MATERIAL FOR MANAGEMENT: FCC Summary; The FTC; Local Laws; The Fairness Doctrine; Section 315; Procurement of License; Critical Guidelines and Rules; Reports to be Filed with FCC; Penal Provisions—Index.

The Business of Radio Broadcasting

By Edd Routt, Assistant to the president, McLendon Stations; Instructor in Station Management, Southern Methodist University.

Known throughout the industry as "The Old Scotchman," and recognized as an outstanding innovator in radio broadcasting, Gordon McLendon says, "I believe we should deal with this book as the best living instrument on radio broadcasting... I wish I had written it." The truth is, in a way, he did write the book...through his leadership and his accomplishments. Edd Routt's magnificent contribution was to put together-in this one easy-to-understand handbook-all the magic...all the knowledge gained in 20 years of broadcasting...the complete details which lead to successful station operation...based on the proven philosophies of the McLendon organization.

The Business of Radio Broadcasting is the first book which truly deals with broadcast station operation from beginning to end. Directed toward helping and inspiring those who hope to "make a mark" in the industry, it clearly explains the most strategic beginning positions, proven techniques to follow, and cautions to observe. Such problems as keeping up with and adhering to FCC regulations, dealing with labor unions, and handling personnel are discussed frankly and openly. Specific policies for stations in both major and minor markets are thoroughly explored. Job requirements at all levels are covered in great detail. The problems, hazards, accomplishments, and rewards of the business are candidly evaluated

The style of this long-awaited publication, although conversational and informal (it reads as easy as a novel). teaches the terminology peculiar to the broadcasting industry. Actual case studies, taken from the author's own experience. add realism and practical guidance. Destined perhaps to become the classic of the industry, this complete and comprehensive text is a must for every person now working in broadcasting, as well as station libraries, broadcasting schools, teachers, and students

Edd Routt broadcaster, educator, and administrator is a veteran of more than twenty years in the business of radio broadcasting. He has worked as a disc jockey, newscaster, political reporter, newsdirector, salesman, assistant to the president of the McLendon chain of radio stations, and also as a general manager and owner. In addition to his current duties with McLendon, Mr. Routt is an instructor in Radio Station Management at Southern Methodist University

"The Business of Radio Broadcasting" is published to sell at \$12.95. But, if you order now, you can save \$3.00. The Special Prepublication price of \$9.95 prevails through March 31, 1972.

Order today at our risk for FREE Examination, SEND NO MONEY! Simply fill in and mail the handy NO-RISK coupon below to receive your own copy of this authoritative and comprehensive volume.

Other Helpful Books On Broadcasting For Every Station!

HANDBOOK OF RADIO PUBLICITY PROMOTION



BRAND-NEW and up to-date-geared to TODAY'S radii BRAND-NEW and up to-date— geared to TODAY'S radio needs! Here's the 372-page, 250,000-word MUST book for stations wanting to attract more listeners, boost ratings, increase sales and profits. Contains just about all the sure-fire promotion and publicity ideas a radio station might ever need—over 1500 on

air promo themes; over 350 ontests, stunts, station and personality promos that can be profitably used by any station. One dea alone of the hundreds offered can be worth many times the small cost of this indispensable sourcebook. Big 81/2" x 11" size in handsome 3-

ring binder.
Order No. 213

VIDEO TAPE PRODUCTION & COMMUNICATION TECHNIQUES

By Joel Efrein. A complete howto-do-it handbook on video pro-

to-do-it handbook on video production, direction, and program creation for broadcast, CATV, educational, and industrial applications. Finally, here is a handbook that covers video tape production techniques for those who want to learn the art from scratch. The author has taken a down-to-earth, how-to-do-it approach to clearly explain every aspect of the subject. It is a practical text on techniques, with emphasis on production, beginning with the basics, the rudiments of putting a program together, and finally the direction of the complete undertaking. 256 pps., 125 illus. Hardbound, Order No. 541

PUBLISHER'S GUARANTEE

Put the information in these books to work for you for 10 days. If they don't prove to be worth several times their cost, return them and we'll cancel invoice.

MIO.	$\kappa r \leq \kappa$	COUPON.	- MAII	TODAY

TAB BOOKS,	Blue Ridge S	Summit, Pa.	17214
	copies of "The Busine price of only \$9.95 (10%		
Also send me 213	□ 541		
l enclose \$	Please invoice on 10	day FREE Irial	
Name			
Company			
Address			
City	State	Z1p	
SAVE POSTAGE by rei	mitting with order		8-22

The Compact Criterion.

Only 8½ inches wide.



We've taken the world's finest tape cartridge playback system and reduced both cost and size. Two units now fit in the space formerly occupied by one!

The Compact Criterion, developed for crowded control rooms, retains the features that made the Criterion tape cartridge system the industry standard for excellence. New features include: single-card electronics for mono or stereo units and air-damped solenoid for whisper quiet operation.

For complete information on the Compact Criterion playback unit, write Gates, 123 Hampshire Street, Quincy, Illinois 62301.



Circle 127 on Reader Service Card

For copies of these literature offering, circle numbers for appropriate items on Reader Service Card.

Magnetic and physical properties of high-band video magnetic tape are given in great detail in 12-page booklet, including charts and tables on magnitudes and effects of particle size, moisture-surface resistance, static and dynamic friction, and many others. Fuji Film, distributed by Col-

Six-page brochure on diesel-electric system gives complete specifications on DES-45, 40 KW model, with voltage and frequency regulation, power ratings, fuel consumption, etc. Allis-

Bulk erasers for magnetic tape are covered in brochures, including models for hand insertion of reels up to 2 in. by 141/2 in., and a belt-conveyor model capable of erasing thousands of reels per hour on a continuous basis. Ferranti Electric.

"Communique" on general character and potential of cable television, puts emphasis on need of cable operators for high-quality color equipment.

"Test points," service application notes, cover setting dark current in vidicon tubes, testing video and chroma amplifiers with sweep signal, and setting 4.5 MHz trap. RCA.

Expandable frequency counters, and universal counter-timers are subjects of two six-page brochures with complete specifications, options, applications, etc. Systron-Donner.

"Application Notes for EIA Standard RS-232C" is a booklet on service characteristics and transmission facility characteristics of the interface between data terminal equipment and data communication equipment, using serial binary data interchange, the subject of the standard named. Booklet is available from EIA, 2001 Eye St., N.W., Washington, D.C. for \$2.60

Cross-reference lists and specifications of complete semi-conductor line are covered in 64-page book, together with applications-oriented tables and applications wall chart. International Rec-

This Digital Timer/Stop Watch Has Two Faces



So Production and **Engineering Personnel** Can Observe Elapsed Time Simultaneously

Interfaces Start/Stop functions with cart machines or VTRs, etc. Options: three or four Nixie-tube® displays for maximum elapsed time of 9 or 99 mins. 59 secs.

> Call Bill Pegler 516 628-8068

Television Equipment Associates Box 1391

Bayville, New York 11709 ® Burrows Corporation

Circle 128 on Reader Service Card

SPARTA

turntables



SPARTA's new 12" turntable design emphasises operator convenience with its unique one-hand cueing feature. The GT-12 CUS-TOM turntable is built for beauty and ruggedness! Floor cabinet, tone arm, pickup cartridges, and equalized preamplifiers are available for complete systems. For quality products at realistic prices contact your SPARTAman today.



Circle 129 on Reader Service Card FEBRUARY, 1972-BM/E

posed by the telephone companies when subscribers bought the devices, such as automatic dialers and automatic answering units, from outside suppliers, rather than from the telephone companies.

Business Briefs

Hubert J. Schlafly and Jack Kent Cooke, respectively president and chief shareholder of TelePrompTer Corp., announced jointly an amicable agreement to halt the lawsuits and proxy fight "that have occupied the energy of both sides for a num-. . Laser Link's ber of weeks" five-channel CATV relay transmitter has won FCC type acceptance, that company reports . . . A joint enterprise of New York University and American Television and Communications Corp., one of the largest cable companies, is the establishment of the Community Access Center in Reading, Pa., which will aid community groups in developing cable programs, and monitor and schedule requests for cable time. Facilities and personnel of Berks TV Cable Company, Reading, affiliated with ATC, will be used in the project . . Alcom Advertising, New York, has produced what is said to be the first "Cel" animation recorded directly on videotape, a ten-second spot advertisement for Stern Brothers department stores. Cooperating in the project were D&R Productions, New York animation firm, and Videocom Inc., Dedham, Mass., videotape production facility . . . Television Information Office, 745 Fifth Ave., New York, has available a booklet (35¢ each, 100 for \$27.50) reporting studies five and six of the Committee on Nationwide Television Audience Measurement (Contam), showing good agreement between Nielsen figures and careful telephone surveys . . . The Magnavox Company, CATV Division, will offer to cable personnel in cities across the country selected courses from the Magnavox Training Center program, aimed at helping relieve the cable industry's scarcity of technical personnel. Information: J. B. Emerson, Magnavox CATV Division, 133 West Seneca Street, Manlius, N.Y. 13104 . . . The Ampex Videofile system, which transmits high-resolution picture material over a 150-KHz bandwidth by a speed/bandwidth conversion, has been used to send fingerprints of continued on page 46

new low priced modules provide fast electronic indexing/editing of video and audio tapes...

A pair of these versatile, solid-state instruments offer you the advantages of efficient, accurate electronic indexing and editing — at a cost that's tailored to tight budgets! They're compact (about the size of a large card file box) and easy to use. They can be placed on a table, bench or rack-mounted side-by-side. Whatever your video tape editing needs — commercial, closed-circuit, cable or educational TV — it'll pay you to check into the economies afforded by EECO's new "Mini-Modules"!

BE 520 EDIT CODE GENERATOR is used to record real or elapsed time on video or audio tape in standard SMPTE edit code format. Although the code is normally recorded while scenes are actually being shot, it can also be added to pre-recorded tapes. Simple to operate, yet versatile, this low-cost instrument provides accurate scene indexing for rapid retrieval.



BE 420 EDIT CODE READER detects the SMPTE edit code from any source (video/audio tape or BE 520 Edit Code Generator) and displays it as real or elapsed time in hours, minutes, seconds and frames. Scenes on quadruplex or helical tapes can be quickly located. Program sequence logs can be quickly developed to drastically reduce subsequent editing time and cost. Supplemental outputs are provided for double system synchronization.



BE 400 VIDEO CHARACTER GENERATOR converts any number of monitors into time-code displays. It's flexible and easy to use. For example, it can display time and frame on studio monitors without affecting video signals being broadcast or being transferred to another tape ... or ... it can add a visual time display to live or taped scenes being broadcast or duplicated.





SEND FOR COMPLETE INFORMATION

... and they're made by the same company that supplies complete electronic editing systems for use with RCA and AMPEX Video Recorders.



ELECTRONIC ENGINEERING COMPANY OF CALIFORNIA
1441 East Chestnut Avenue • Santa Ana, California 92701
Phone: (714) 547-5651 TWX: 910-595-1550 Telex: 67-8420

Circle 139 on Reader Service Card

another new mcmartin console "FIVE"channel mixer



B-501 Mono Console \$750.00

B-502 Stereo Console \$1,050.00

McMartin has designed a series of 5-mixer consoles for production or subcontrol room application . . . with enough flexibility to serve as the main control console in smaller station operations.

Two models are available: The B-501 mono and the B-502 stereo version.

Plug-in card design for all program circuits permits full latitude in assignment of ten input sources to the five mixing channels.

Professional performance . . . human engineering . . . attractive design . . . combine to offer the user the ultimate in monaural and stereo five-mixer consoles.

For full details, contact: Broadcast Product Manager (402) 342-2753

M^c**M**artin

· 605 north thirteenth street · omaha, nebraska · 68102 · Circle 130 on Reader Service Card

the BPC-101C DIGITAL CLOCK



- a 12 or 24 hour clock
- a stop watch
- an elapsed time indicator up to 100 hours

Featuring: ☐ 6 digit display in hours, minutes and seconds ☐ Full front panel access to all controls ☐ Easy to read ☐ Remote stop, start and reset ☐ 3½" high by 7½" wide ☐ Operates on 115 VAC, 60Hz power.

Now Only \$295



Circle 131 on Reader Service Card

►PARTAeverything in remote equipment



Choose an attractive 4 channel remote mixer or an inexpensive general purpose line/microphone remote amplifier for those outside assignments. SPARTA manufactures both at such a reasonable cost, you can afford to leave them on location! Contact your SPARTAman today for full details!



Circle 132 on Reader Service Card

excellent quality, via satellite link, from California to Florida, according to a report from that company . . . GBC Closed-Circuit TV Corp., reported record sales of \$2,034,362 for the six months beginning June 1, 1971, up 24 percent from last year . . . Crown Interna-tional, Elkhart, Ind., suffered a loss estimated at \$1 million or more in a plant fire Thanksgiving Day. By setting up temporary production facilities, the company was able to resume shipments within a few weeks . . . English Electric Valve Company, Chelmsford, Essex, has won the order for 10-kw klystrons for UHF television transmitters installed in several Japanese cities by Shiba Electric Co., of Japan . . . RCA announced factory reconditioning service for Mark X highband headwheel panels of Ampex VR-1200 and VR-2000 videotape recorders, to be carried out at the RCA Camden plant. Heads will be refurbished with Alfecon II, new long-life material. Previously, only RCA's own videotape machines were serviced . . . Robert W. Hawkinson, president, Belden Corp., predicted that sales of the wire and cable industry would be up 10 percent in 1972, with the expected spurt in CATV to supply a good part of the increase . . . The Audio Engineering Society will hold its 42nd convention at the Los Angeles Hilton Hotel, May 2-5, 1972. Engineers who want to present papers should send titles and abstracts to Leon A. Wortman, Ampex Corp., 401 Broadway, Redwood City, Calif. 94063. Exhibit information: Jacqueline Harvey, AES exhibit manager, 124 East 40th Street, New York 10016 . . . Fairchild Industries, Germantown, Md., has bought KLIF, a 50-kw-daytime, 5-kw-nighttime AM station in Dallas, with FCC approval. Seller was the McLendon Corp., . . . Voters in Delray, Florida, approved by 3 to 1 the grant of a cable franchise to TelePrompTer, bringing to 19 the franchises held by that firm in Palm Beach County . . . Henry W. Harris, president of Cox Cable Communications, Inc., said that earnings for 1971 would be 20 percent ahead of 1970; he said his firm would spend at least \$60 million in the next five years on construction. . . Tele-Communications, Inc.,

Denver, reported record sales of \$9,-161,718 and earnings of \$498,975 in the first nine months of 1971, both exceding the totals for all of 1970...

FCC RULES continued from page 14

emphasized that this is supplementary to and apart from the survey of community needs. Here again, valid sampling methods are expected. The Commission indicates that the latitude a station has to specialize in one type of entertainment programming (such as classical, country and western, rock 'n roll, soul music, talk and discussion) increases as the number and diversity of stations in its community increase.

Pursuant to the goals espoused by adoption of the "Programming Section" (IV-A), the Commission has also adopted rules to require 1) broddcast notice of the manner in which the public may express opinions about broadcast service and 2) the maintenance of a local public file of opinions received by licensees.5 In addition, it has revised publication rules (Sec. 1.580) so that the public will have increased opportunities to participate in the formulation of licensees' programming decisions.

The Commission stated that it:

... does not condone the practice of community groups waiting until long after an application for renewal of license has been filed before raising any complaints they may have concerning a station's policies or program practices. Complaints concerning a licensee's hiring or employment practices should be brought to the attention of the licensee and/or Commission immediately upon their occurrence, and this can be done any time during the license period. Likewise, community groups can and should take any complaints they may have concerning a licensee's programming or program policies to the licensee at any time during the license period. Such practices should take the program of the license period. serve to encourage better relationships between the li-censee and concerned community groups. The practice of waiting until long after a renewal application is filed before seeking correction of alleged past derelictions of a licensee (which it has been given no prior opportunity to consider) is disruptive of the Commission's processes.

Hence, the Commission has and is currently taking affirmative action in order to stimulate broadcasters to both promise more and meet their promises with performance. In its actual renewal processes, the Commission will likely pay particular attention to the following: 1) the applicant's fulfillment of community tastes, needs and interest, and, particularly, his attention to community feedback; 2) the applicant's performance during the past renewal period in the critical programming categories (e.g., local programs, news, public affairs, etc.); 3) the applicant's programming proposals in his past renewal application as compared to his actual programming during the past renewal period; and 4) any information suggesting violation of the Act and/or Commission rules and policies.


Policy and Proposals: Employment Practices

Aside from the broad programming requirements, the Commission may, via its forfeiture power, impose sanctions for discriminatory practices in employment. The Commission has adopted rules which require that all broadcast stations with five or more full time employees establish, maintain, and carry out a positive, continuing program of specific practices designed to assure equal opportunity in every aspect of station employment policy and practice.

To implement this latter provision of its Rules, the Commission requires that each of its permittees and

⁸ Educational broadcasters would be exempted from these proposed

continued on page 48



Circle 133 on Reader Service Card

Your antenna does have trade-in val-

ues. Write us today for prices, cata-

log and trade-in details.

(916) 383-1177

6939 POWER INN ROAD

SACRAMENTO, CALIF

95828

MULTROSICS


Your No. 1 source for Antenna Systems & Components

CUSTOM-DESIGNED PHASOR SYSTEMS Full phasing systems, couplers and AC control circuits are custom designed to meet your exact station requirements. We can also offer full financing if required. For any phasing needs, Multronics will be pleased to quote the optimum system required for your pattern.









HI-Q RF INDUCTORS Our RF Inductors provide unmatched stability for systems requiring impedance matching, phase shifting, power dividing and filtering. Typical inductors range from 15 to 100 ampere current handling capability, inductance values from 6 to 620 microhenries, and special units built to meet specific requirements. Our expansive line of MULTI-FILAR RF inductors provide higher inductance and current handling capacities in minimum size configurations. All are suited for motor-driven applications in remote-controlled systems.



RF CONTACTORS A wide choice of rugged, recoil- and corona-free multi-pole contactors are available for high voltage RF switching. All feature strong Melamine construction for extra ruggedness and ease-of-maintenance. Ideally suited for RF applications in the VLF, LF, MF and HF ranges, they are rated from 208 to 240 VAC capability (24KV and 40KV models available).

In addition to: ☐ Folded Unipole Kits ☐ Meter Switch Assemblies ☐ Phase Sampling Loops ☐ J-Plugs (test jacks) ☐ Plug-in Meter Boards ☐ Isolation Inductors ☐ Limit Switch Assemblies for controlling motor-driven variable inductors and vacuum capacitors.

For complete information, please write or call:

MULTRONICS, INC.

12307 Washington Avenue • Rockville, Maryland 20852 Phone: (301) 881-5774

Circle 134 on Reader Service Card

FCC RULES continued from page 47

licensees adopt programs which will:

- a) Define the responsibility of each level of management to insure positive application and vigorous enforcement of the policy of equal opportunity, and establish a procedure to review and control managerial and supervisory performance;
- b) Inform its employees and recognized employee organizations of the positive equal employment opportunity policy and program and enlist their cooperation;
- c) Communicate the station's equal employment opportunity policy and program and its employment needs to sources of qualified applicants without regard to race, color, religion or national origin, and solicit their recruitment assistance on a continuing basis;
- d) Conduct a continuing campaign to exclude every form of prejudice or discrimination based upon race, color, religion or national origin from the station's personnel policies and practices and working conditions;
- e) Conduct continuing review of job structure and employment practices and adopt positive recruitment, training, job design and other measures needed in order to insure genuine equality of opportunity

In addition, it is contemplated that broadcast application forms be revised so as to provide specific sections wherein applicants for renewal or new facilities or for acquisition of facilities will have to state what specific practices will be followed in order to assure equal employment opportunity for Negroes, Orientals, American Indians and Spanish surnamed Americans in each of the following aspects of employment practice: recruitment, selection, training, placement, promotion, pay, working conditions, demotion, layoff and termination. The "employment" section need not be filled in if the station has less than five full time employees or if it is in an area where the relevant minorities are represented in such insignificant number that a program would not be meaningful, in which case a statement of explanation will be required.

Commission Policy and Proposals: Advertising

Commission sanctions might also be taken at renewal, though not limited thereto, for a station's failure to eliminate any "false, misleading or deceptive advertising." In this regard, the Commission directs particular attention to the fact that licensee responsibility is "not limited merely to a review of the advertising copy submitted for broadcast, but the licensee has the additional obligation to take reasonable steps to satisfy himself as to the reliability and reputation of every prospective advertiser and as to his ability to fulfill promises made to the public over the licensed facilities."6 Though it does not like to make judgments whether particular broadcast advertisements are false or misleading and generally defers on these matters to the FTC, the Commission may act in a clear, flagrant case. An Advertising Primer, outlining deceptive advertising regulations, is currently being explored with the FTC and would be of immense value to broadcasters.

Moreover, the Commission operates under a commercial policy which stipulates a normal commercial content of 18 minutes in each hour with specified exceptions permitting up to 20 minutes in each hour during no more than 10 percent of the total weekly hours of operation. A further exception would permit up to 22 minutes where the excess over the 20 minute ceiling is purely political advertising. BM/E

6 FCC 61-1316, 11839 (§11:402).

BM/E CLASSIFIED MARKETPLACE CLASSIFIED ADVERTISING RATES

DISPLAY CLASSIFIED ADVERTISING: \$22.50 per inch 1x; \$22.00 per inch 3x; \$21.00 per inch 6x; \$20.00 per inch 12x. ALL OTHER CLASSIFIED ADVERTISING 25¢ per word; minimum \$3.00. BLIND BOX NUMBER: No extra charge. Replies sent to address below will be forwarded to you. PAYABLE IN ADVANCE; send check with order. CLOSING DATE: 5th of 2nd month preceding issue date.

BM/E, Monterey and Pinola Avenues, Blue Ridge Summit, Pa. 17214

Phone 717/794/2191

HELP WANTED

DIRECTOR — DATA **TELECOMMUNICATIONS**

Miscellaneous common carrier offers challenging opportunity with growth potential in rapidly expanding data communications field.

Experienced Marketing Administrator, responsible for management and development of data transmission network. Responsibilities include marketing of data telecom-munications, tariff structuring, system performance, and budgeting for data division. Minimum of five years experience in marketing and/or engineering of telecommunications service. Excellent salary and heposity. Southwest leasting. benefits. Southwest location.

Equal opportunity employer.

Submit resume and salary requirements in confidence.

Reply to Box 272-2, c/o BM/E, Blue Ridge Summit, Pa. 17214

SALES REPRESENTATIVE

Aggressive well-established manufacturer of AM/FM/TV products needs Sales Representatives for Ohio, Colorado, and other selected territories.

Sales knowledge and application experi-ence in Broadcast products is essential. Contact:

John B. Sachen Director of Sales McMartin Industries, Inc. 605 North 13th Street Omaha, Nebraska 68102 402-342-2753

CIRCUIT DESIGN ENGINEER, Company is engaged in design and manufacture of quality television broadcast equipment. Knowledge of viedo and digital circuitry is required. Send resume to the vice president, Mustang Electronics Division, Lenco Inc., 319 West Main, Jackson, Mo. 63755.

Help Wanted—Outside technicians wanted by long established CATV company in California. Duties will be to maintain existing plant. Only experienced CATV technicians please. All replies confidential. Send resume to Personnel Department, P.O. Box 1651, Salinas, Calif, 93901, an equal opportunity employer.

POSITIONS WANTED

"Newsman looking for TV or CATV position in small market. Experience includes 2 of top 12 markets and 50,000 watt AM/3-station TV network. If you can use traffic or rep experience, wife also available. Art Blair, 4616 Lindell, St. Louis, Missouri 63108. 314-361-0195."

EQUIPMENT FOR SALE

NEW FOR 721 S.E.C. Solid State Audio Modules designed for AM, FM, TV, Recording Studios. 5 Output Audio DA-\$70. 5 Output Audio DA (balancing transformer outputs)-\$110. 10 Input Active Combining Network-\$55. Microphone Preamp-\$55. Line Amplifier-\$65. 10 Watt (RMS) Monitor Amplifier-\$70. 2A 24VDC Supply Module for all above modules \$70. 19" X 51/4" Wired Module Tray (holds 9 modules and 2A supply)-\$180. 19" X 13/4" Wired Module Tray with 1.5A 24VDC Supply, (holds 2 modules)-\$125. Modules also will plug into any standard 22 contact edge connector. FREE BROCHURE! SYSTEMS ENGINEERING COMPANY. P.O. Box 49224, Atlanta, Ga. 30329, 404-237-4464.

RCA TT 50AH television transmitter. Available 2nd quarter 1972. Consists of RCA monitors and transmitter control console. Eighteen years old, operating on Ch. 13. Well maintained, clean inside and out, excellent condition. Aural and visual final completely overhauled six months ago. Excellent standby transmitter. Contact Welton M. Roy, Chief Engineer. WHBQ-TV, Box 11407, Memphis, Tennessee 38111. Tel. 901-323-7661.

SCULLY TAPE RECORDERS: Mono, 2, 4, 8, 12, & 16 track models plus 270 automatic players. Some models in stock now. W.A.L. custom audio control console & console modules. Solid state 120 Watt power Amps. We buy and rebuild Scully lathes. WIEGAND AUDIO LABORATORIES, INC R.D. 3, Middleburg, Pa. 17842, 717-837-1444.

FOR SALE: Ampex 403 F.T. unmounted 7½

17842, 717-837-1444.
FOR SALE: Ampex 403 F.T. unmounted 7½
15 ips in working condition with record electronics and new Nortronics heads-\$450. GATES
M6095 10 watt exciters—two available, one with stereo—good condition. WILL TRADE
MaCarTa 581A time announce in like new condition for used carousel or Scully 270, WREK
Box 32743 Atlanta, Ga. 30332. (404) 892-2468. FM ANTENNA—ten bay circularly polarized CCA FM antenna type 6811. Antenna matching transformer included. Only 18 months use and part of present system producing excellent stereo separation. Can be tuned from 100.7 Going high power. Available now. KASE, 705 N. Lamar, Austin, Texas (512) 478-8521.

MOTORS FOR SPOTMASTERS

MOTORS FOR SPOTMASTERS

NEW Papst hysteresis synchronous motor HSZ
20.50-4-470D as used in series 400 and 500 machines. Price \$39.00 each prepaid while they last. 90 day warrantee. Terms check with order only, no COD's. Not recommended for Tapecaster series 600 or 700.

TAPECASTER TCM, INC., Box 662
Rockville, Maryland 20851

Ideal translator pre-amplifier, CADCO's patented All American Sports Amplifier has ultra low noise, high gain and high rejection of adjacent channels. New amplified bandpass filter concept. Available kit (\$49.95) or wired and tested (\$109.50). Write for free data sheet. CADCO SYSTEMS, Box 18904 Oklahoma City, Okla. 73118.

SOLID-STATE AUDIO PLUG-IN OCTAL (1"

Okia, 73118.

SOLID-STATE AUDIO PLUG-IN OCTAL (1"
Dia x 2" H) modules. Mic preamps. disc & tape preamp-equalizers, tape bias osc. & record ampl., power amps & power supplies. Send for free catalog and audio applications. Opamp Labs., 172 So. Alta Vista Blvd., Los Angeles, Cal. 90036.

IGM Automation System #300 including: Brain, silence sequencer with alarm bell program logger. 2 IGM 14" reels. MaCarTa #2408 Carousel, 2 MaCarTa #108 Cartridge machines, time announcer; tone generator/filter. Price: \$8,000, f.o.b. KWFM, Tucson, Arizona. Phone: AC602-624-5588. Mrs. Much.

"FREE" 70-second sPOTsHOT cartridge to broadcasters. No-strings—"try before buy"—offer. Request on your letterhead. Limited number of "freebies" so hurry! COLUMBIA BROADCAST SERVICES—POB 822 Columbia Station, Columbia, Maryland 21043.

FIELD STRENGTH METER. 540 KHz to 5MHz, Ten microvolts to 10 volts per meter. New solid state design, long battery life. Stable accurate calibration. Free literature. Solar Electronics, 901 No. Highland Ave., Hollywood, Cal. 90038.

EQUIPMENT FOR SALE (cont'd)

AMERICA'S LARGEST STOCK AND CON-SIGNMENT LISTING of new and used broad-cast and recording equipment. We trade-sell and buy. THE MAZE CORPORATION, P.O. Box 6636. Birmingham. Ala. 35210.

Heliax-styroflex. Large stocks-bargain prices-tested and certified. Write for prices and stock lists. Sierra Western Electric. Box 23872, Oak-land, Calif. 94623. Phone (415) 832-3527.

The complete and reliable source for new and used broadcast equipment. Request our free listings. Broadcast Equipment and Supply Co., Box 3141, Bristol, Tennessee 37620.

CARTRIDGE TAPE EQUIPMENT — Completely rebuilt and reconditioned. Tapecaster and Spotmaster record playbacks \$375.00. Playbacks \$250.00. 30 day money-back guarantee. AUTODYNE, P.O. Box 1004, Rockville, Md. 20850 (301) 762-7626.

Our latest used equipment bulletin is out! If you have not received your copy, write us. The Maze Corporation, P.O. Box 6636, Birmingham, Alabama 35210.

CAPSTAN IDLERS for AMPEX 300, 35 440. Series, self aligning with replaceable ball bearings, \$22.50 net. VIF INTERNATIONAL, Box 1555, Mtn. View, Ca. 94040.

WANT TO BUY

Wanted immediately, one good used 250 watt AM transmitter or operable 1,000/500/250 watt transmitter. Unit must be licenseable. Call Ron Taylor, collect at WMOA Radio, Marietta, Ohio. (614) 373-1490.

MISCELLANEOUS FOR SALE

Ampex VTR Owners: Write for free list of new Ampex printed circuit boards at bargain prices. Dennson Electronics Corp., Rockville, Conn.

BUSINESS OPPORTUNITIES

FRANCHISE **DISTRIBUTORSHIPS** FOR **SEEBURG** BACKGROUND MUSIC

We are expanding our distributor territories, and offer to those who qualify franchises for background music, with phone lines, FM Multiplex, or onpremise systems.

Complete details forwarded on request: Address:

Joseph F. Hards, Vice Pres. SEEBURG MUSIC LIBRARY, INC. 1500 North Dayton Street Chicago, Illinois 60622

TECHNICAL SERVICES

CUSTOM CARTRIDGE RELOADING and re-furbishing. Fidelipac replacement parts and cartridges, Write us today for prices. PROFES-SIONAL AUDIO SERVICES, BOX 1953. FT. WORTH, TEX. 76101.

INSTRUCTIONS

ATTENTION VETERANS! First class license in five weeks, with complete theory and R.C.A.-equipped laboratory training. Approved for reterans. Tuition \$333.00. Housing cost \$16.00 per week. American Institute of Radio, 2622 Old Lebanon Road, Nashville, Tenn. 37214. 615-889-0469.

FCC FIRST CLASS RADIOTELEPHONE LICENSE IN SIX WEEKS. Classes in El Paso, Dallas, Atlanta, Chicago, Cincinnati, Denver, Ft. Worth, Hartford, Houston, Memphis, Miami Beach, Milwaukee, Minneapolis, Nashville, New Orleans, Oklahoma City, St. Louis, San Antonio, San Francisco, and Seattle. For information contact Elkins Institute, 2603 Inwood Road, Dallas, Texas 75235 (214)-357-4001.

First phone through tape recorded lessons at home plus one week personal instruction in Washington, D.C., Atlanta, Boston, Detroit, New Orleans, Minneapolis, Seattle, Denver, Portland, Los Angeles. Proven results. Our 17th year teaching FCC license courses. Bob Johnson Broadcast License Training, 1060D Duncan, Manhattan Beach, Calif. 90266. Phone 213-379-4461

PROGRAM SERVICES

"Free" Catalog . . Everything for the dec-jay! Comedy books, airtracks, wild tracks, old radio shows and more. Write: Command Box 26348-A, San Francisco 94126.

PROFESSIONAL CARDS

VIR JAMES VIR JAMES
CONSULTING RADIO ENGINEERS
Applications and Field Engineering
Computerized Frequency Surveys
345 Colcrado Blvd.—80206
(303) 313-5562
DENVER, COLORADO
Member AFCCE

PROFESSIONAL CARDS

JANSKY & BAILEY

TeleCommunications Consulting Dept. CATV & CCTV
Phone 703/354-2400
Shirley Hwy. at Edsall Rd.
Alexandria, Virginia 22314 Atlantic Research

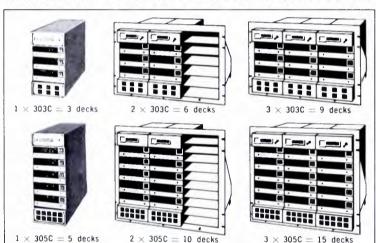
The Susquehanna Corporation

COHEN & DIPPELL CONSULTING ENGINEERS

Formerly GEO. C. DAVIS 527 Munsey Bldg. (202) 783-0111 Washington, D. C. 20004 Member AFCCE

notmaster

Multi-Cartridge Decks Grow with Your Needs



Mix and match these new SPOTMASTER multi-cart decks. They're designed to meet your needs today, and grow with them tomorrow.

Look at our 303C and 305C Mini-Decks, Space-saving combinations of 3, 5, 6, 9, 10 and 15 decks accept type A carts. Slightly wider is our Mini-603C (not shown), accepting both type A and B carts, three decks to a unit, six decks to a compact rack.

All these mini-giants feature plug-in, modular, solid state construction with separate audio amplifiers, selectable output level (-10, 0, 0)+8), logic switching, and many more features. They're ideal for manual operation or programmed automation systems.

Save still more money with our time-tested Five-Spot and Ten-Spot multi-cart players. You can even get plug-in record modules. Write or call for complete information:

BROADCAST ELECTRONICS, INC.

A Filmways Company

8810 Brookville Road, Silver Spring, Maryland 20910 • (301) 588-4983

ADVERTISERS' INDEX

American Electronic Laboratories, Inc 42
Belar Electronics Laboratory Inc 36
Broadcast Electronics, Inc
Broadcast Products Co., Inc 46
CBS Laboratories, A Division of
Columbia Broadcasting System Inc. Cover 3
Canon, Inc
Dynair Electronics, Inc Cover 2
EECO, Electronic Engineering Co. of California
Electro-Voice, Inc Cover 4
Fort Worth Tower Co., Inc
GBC Closed Circuit TV Corp 15
GTE Sylvania, Electronic Products40, 41
Gates Radio, A Division of Harris-Intertype
Grass Valley Group, Inc., The 5
Jampro Antenna Company 47
Kay Elemetrics Corp CM/E-7
McMartin Industries, Inc 46
Marconi Electronics Inc
Multronics, Inc 48
RCA9, 10, 11, 12
RCA Electronic Components Div CM/E-8
RCA Service Company 29
Sparta Electronic Corp44, 46
TAB Books
Tektronix
TeleMation
Telemet, A Div. of Geotel, Inc 39
Television Equipment Associates 44
Wilkinson Electronics Corp

SALES OFFICES

EASTERN & MIDWESTERN STATES

200 Madison Avenue New York, New York 10016 212-685-5320

Charles C. Lenz Jr.

WESTERN STATES

1111 Hearst Building San Francisco, California 94130 415-362-8547

William J. Healey

16400 Ventura Blvd. Encino, California 91316 213-981-4721

Art Mandell

JAPAN

Nippon Keisoku Inc. P.O. Box 410 Centrai Tokyo, Japan 536-6614

Yoshi Yamamoto

BM/E READER SERVICE CARD/February, 1972 Issue

		post-paid card for more products described.		TELL US WHAT YOU LIKE OR DISLIKE ABOUT THIS ISSUE
	NAME	TITLE		
	STATION OR COMPANY			WHAT ARTICLES WOULD YOU LIKE TO SEE?
	ADDRESS/CITY			
	STATE	ZIP		
	100-199: ADS / 200-274: LIT / 2	275-440: EDITORIAL		USE UNTIL APRIL 30, 15
13	86 137 138 139 140 141 142 14	07 108 109 110 111 112 113 114 115 116 1 43 144 145 146 147 148 149 150 151 152 1 79 180 181 182 183 184 185 186 187 188 1	153 154 155 156 157	
20	/8 209 210 211 212 213 214 21	15 216 217 218 219 220 221 222 223 224 2 51 252 253 254 255 256 257 258 259 260 2	225 226 227 228 229	200 201 202 203 204 205 206 2 9 230 231 232 233 234 235 236 237 238 239 240 241 242 2 5 266 267 268 269 270 271 272 273 274
28 31 35 38	80 281 282 283 284 285 286 28 16 317 318 319 320 321 322 32 22 353 354 355 356 357 358 35 38 389 390 391 392 393 394 39	87 288 289 290 291 292 293 294 295 296 2 23 324 325 326 327 328 329 330 331 332 3 59 360 361 362 363 364 365 366 367 368 3	297 298 299 300 301 333 334 335 336 337 369 370 371 372 373	5 266 267 268 269 270 271 272 273 274 275 276 277 278 2 1 302 303 304 305 306 307 308 309 310 311 312 313 314 3 7 338 339 340 341 342 343 344 345 346 347 348 349 350 3 3 374 375 376 377 378 379 380 381 382 383 384 385 386 3 9 410 411 412 413 414 415 416 417 418 419 420 421 422 4
	ВМ	M/E READER SERVICE	CARD/Feb	ruary, 1972 Issue
		post-paid card for more products described.		TELL US WHAT YOU LIKE OR DISLIKE ABOUT THIS ISSUE
10(100-199: ADS / 200-274: LIT / 27			USE UNTIL APRIL 30, 197
136	5 137 138 139 140 141 142 143	7 108 109 110 111 112 113 114 115 116 11 3 144 145 146 147 148 149 150 151 152 15 9 180 181 182 183 184 185 186 187 188 18	53 154 155 156 157 1	122 123 124 125 126 127 128 129 130 131 132 133 134 135 158 159 160 161 162 163 164 165 166 167 168 169 170 171 194 195 196 197 198 199 200 201 202 203 204 205 206 207
		5 216 217 218 219 220 221 222 223 224 22 1 252 253 254 255 256 257 258 259 260 26		230 231 232 233 234 235 236 237 238 239 240 241 242 243 266 267 268 269 270 271 272 273 274
316 352 388	5 317 318 319 320 321 322 323 2 353 354 355 356 357 358 359 3 389 390 391 392 393 394 395	3 324 325 326 327 328 329 330 331 332 33 9 360 361 362 363 364 365 366 367 368 36	33 334 335 336 337 3 69 370 371 372 373 3	302 303 304 305 306 307 308 309 310 311 312 313 314 315 338 339 340 341 342 343 344 345 346 347 348 349 350 374 375 376 377 378 379 380 381 382 383 384 385 386 381 410 411 412 413 414 415 416 417 418 419 420 421 422 423
		LIMENTARY SUBSCRIP		
1.	I would like to receive B! I would like to receive C!		Station or Co.	Title
2.	My company is: (Please	check ALL items which pertain to	Street	State Zip
0000 0	your firm.) AM Station(s) FM Station(s) TV Station(s) Instructional or Closed Circuit TV or Campus Limited Radio CATV Facilities Telephone Company	☐ Program Sources or Recording Studios ☐ Government ▶ ☐ Consultant		ddress change, affix label
	Are you responsible for a	more than one station or facility?		
	Corporate Management Engineering & Engineering Management	sponsibility is: (Please check one) Station, Production or Program Management Other (please describe)	If not, please avoid sending o	usiness address?
	Operations Management			

BUSINESS REPLY MAIL

NO POSTAGE STAMP NECESSARY IF MAILED IN THE UNITED STATES

TAGE WILL BE PAID BY



Broadband Information Services, Inc.

P.O. BOX 6058

Duluth, Minnesota 55806

BUSINESS REPLY MAIL

NO POSTAGE STAMP NECESSARY IF MAILED IN THE UNITED STATES

TAGE WILL BE PAID BY



Broadband Information Services, Inc.

P.O. BOX 6058

Duluth, Minnesota 55806

BUSINESS REPLY MAIL

NO POSTAGE STAMP NECESSARY IF MAILED IN THE UNITED STATES

TAGE WILL BE PAID BY



Broadband Information Services, Inc.

P.O. BOX 6056

Duluth, Minnesota 55806

www.americanradiohistory.com

FIRST CLASS

Permit No. 665 Duluth, Minnesota

FIRST CLASS

Permit No. 665 Duluth, Minnesota

FIRST CLASS

Permit No. 665 Duluth, Minnesota

End Fuzzy Arguments



with CBS Laboratories Mark III Image Enhancer it sharpens the picture automatically!

The Mark III Image Enhancer is a solid state device that for the first time helps to produce a perfect picture automatically. It adjusts vertical and horizontal elements to eliminate color softness. It produces highest stability and lowest drift. It rearranges all the ingredients of the picture so that contrasts are sharper and details more clearly defined. Even numerals on football jerseys can be easily identified. All things being equal, the CBS

Laboratories Mark III Image Enhancer will focus all eyes on your station and make you the undisputed leader in viewer ratings.

CBS LABORATORIES

A Division of Columbia Broadcasting System, Inc. 227 High Ridge Road, Stamford, Connecticut 06905

Circle 137 on Reader Service Card

More recording studios use Electro-Voice microphones

ised on a study of all 600 U.S. recording studios listed in th 71 Billboard International Directory of Recording Studios. Model RE20 Recording Cardioid Dynamic Microphones photographed in the studios of Glenn Glenn Sound, Hollywood, California

For literature on E-V professional microphones, write:

ELECTRO-VOICE, INC., Dept. 221EM, 614 Cecil St., Buchanan, Michigan 49107 In Europe: Electro-Voice, S.A., Lyss-Strasse 55, 2560 Nidau, Switzerland www.americanradiohistory.com Electro Voice