FORWARDING AND RETURN POSTAGE GUARANTEED

KCEE (AM) Radio 2100 N. Silverbell Tucson, AZ 85705



BULK RATE
U. S. POSTAGE PAID
Permit No. 11
Winneconne, WI 54986

COMMON

POINT

A MONTHLY NEWSLETTER FOR BROADCASTERS

50 cents per copy

800-558-0222 Distributed by Electronic Industries Inc., 19 E. Irving. Oshkosh, WI 54901 414-235-8930

ARENDALL BACK AT SBE HELM

Although press time preceeds the actual election, no change is anticipated in the selection of officers for the Society Of Broadcast Engineers with Ron Arendall returning as president, Doyle Thompson as vice president, Brad Dick as secretary and Edwin T. Karl as treasurer. Each officer has impressive credentials.

President:



Ronald L. Arendall Indianapolis, IN

Mgr. of Engrg, WTHR-TV, Indianapolis, Ind. since 1976. Over 28 years experience in radio/television broadcasting. Cert Sr Broadcast Engr. Previous: Dir of Engineering,

WOSU AM/FM/TV; Engrg Manager, Ohio Educational Network; Product Manager, RCA Broadcast Division. Registered PE. Former officer, National Society of Professional Engrs and SBE Ch 25; SBE Board of Directors. Current: SMPTE; SBE President.

Vice President:



Doyle D. Thompson Atlanta, GA

Director Engrg, The Weather Channel, Atlanta, GA. 33 yrs bcst. engrg. exp. Cert. Sr. Bcst. Engr.

(cont. on page 15)

WOSU - 60 YEARS - THE PROUD VOICE OF OHIO STATE UNIVERSITY

It started in 1870 as Ohio State University under President Edward Orton Sr., with just 50 students located on a small campus not far from the Olentangy River in Columbus, Ohio. Shortly after the turn of the century, after Marconi had successfully conducted his experiments in wireless, the curiosity spread rapidly, and the wonders of wireless had arrived at the school. When the great flood of 1813 sent the Olentangy, Scioto and Alum Rivers over their banks, cutting off Columbus, it was the OSU wireless that maintained contact with the rest of (cont. on page 3)

COMMON

READINGS

Page 1 - New SBE Board

- The Proud Voice of OSU

Page 2 - Editor's Notebook

Page 3 - Making the Best Better

Page 4 - Letters to Editor

Page 5 - Q Tips by John Shepler

Page 12- Talkback

Page 15- Persons Postscripts

MAXITEL BACK WITH ONE - TWO PUNCH

The Maxitel that hit the marketplace three years ago winning the hearts of most remote broadcasters, then forced to back peddle by competitive manufacturers came storming back this year under new ownership, improved design of the original Maxitel, and a second small model to meet market demands.




The Maxi Two is designed for those small remote requirements like retail store grand openings or promotions, church broadcasts or small sports events.



Priced at just \$425.00 Two will operate from volts or standard D 55 dbm, headroom has built-in AG' June delivery.

World Radio History

.. NOT THE BIGGEST Editor's Notebook . JUST ONE OF THE VERY BEST



FEATURES

- * State of the art 100% solid state circuit
- Power output adjustable from 300 to 500 watts
- * V.S.W.R. protected
- Separate meters for monitoring necessary perameters
- On-carrier direct FM modulation
- Programmable phase locked loop frequency synthesizer
- * +10dbm audio line level required for full modulation
- Stereo capability with QEI model 772 stereo generator
- SCA capability with QEI Model 811 SCA generator
- Compatible with QEI Model 7775 Automatic Transmission System

\$8890.00

Distributed by

ELECTRONIC INDUSTRIES INC.

19 EAST IRVING AVENUE OSHKOSH, WIS. 54901

0-558-0222

414-235-8930

The US mail is not exactly famous for its speed, and because Common Point is bulk mail and the last to go..most of you will be seeing this long after the NAB closes in Dallas. Attendance this year due to the economy, fewer air line flights and a number of other reasons will possibly be down from what it might have been, although the total number will be impressive.

Congratulations...and a tip of the hat to Ken Harmon, new president of the South Carolina Broadcasters Association. Ken is V.P. & G.M. of Big Bend Broadcasting with WBSC in Bennettville. He also owns WCNH & WWSD in Quincy, Fla.

Major Change Coming?...hard to



or



Ye Olde Editor

Vendor...According to Webster, he's the guy who we turn to for the nuts and bolts when we need something built, and according to the word we get...he is the bottleneck that slows delivery on those items you order.

The reason?..The economy of course. Vendor stocks are way down.

The Maxitel is back and this time joined by a L'ill Maxi with just two channels. With football just 120 days (or less) down the pike...Now's the time to make plans. Same goes for that Marti, too.

Common Point Winner . . month is WRBN Radio in Warner Robins, Georgia. They now have \$100 to spend here at E.I. as they choose. Remember, you don't have to buy to win. The winner is chosen at random from acknowledgement cards we receive by month end.

WOSU... (cont. from page 1)


Ohio.

Two years after the first World War, in March 1920, OSU received their first experimental license with the call letters 8XL. Going from experimental, 8XL became a regular broadcast facility in April 1922 with the call letters of WEAO (willing, energetic and athletic Ohio).

The University was heavily involved in WEAO's first broadcast. In their inauguration broadcast, W. O. Thompson, president of OSU stated, WEAO was the first radio station to serve Columbus and one of the few in the country intended primarily for education. That first broadcast included all national baseball scores, an account of a \$10,000 fire in Columbus, recorded music and was received over 100 miles away. WEAO continued with twice daily market and weather reports... University news and other important news.

By 1926 the station was recognized nationwide as an important educational station also being mentioned in 1926 and 1927 as one of 25 of constant frequency stations by the U.S. Journal of Standards. Like many stations, WEAO moved around on the dial, first from 1029 Khz to 1060 Khz and finally to 820 Khz with a power of 1000 watts. The call letters were changed to WOSU in the early 1930's.

There were other stations with



00

Robert C. Higgy, first manager of WEAO (WOSU) c. 1926 Dept. of Photography The Ohio State University

more powerful transmitters, but none with a more powerful voice than WEAO, gaining international re

cognition as early as 1926 as an important educational station with a format that remained remarkably consistant up to 1980. One of their more famous programs was the Ohio School of the Air, originated at WEAO and rebroadcast by as many as 10 commercial stations and reaching 300,000 students at its peak.

WOSU-FM license was granted in December of 1948, WOSU-AM became a charter member of National Public Radio in 1970.

The stories of broadcasting we hear and share over the years make us all proud to be involved, each in our own small way, and when a station such as WOSU celebrates its 60th year of service, let's all join in a standing round of applause for a job well done.

WEAO Transmitter Columbus, Ohio C. 1923

Dept. of Photography The Ohio State University

Making The Best Better

by David Smith Forsman, CE

The following is a modification I made to improve audio quality in our Harris MW-5A transmitter. This modification was made after several years of personal study of the Harris PDM system and after building several model PDM systems.



DAVID SMITH FORSMAN

The circuit I changed was the triangular wave oscillator on the 1A1A1 circuit board. I measured the waveform with a scope and compared it with the waveform of the National Semiconductor LM566CN. The LM566CN has excellent linearity and makes a good source of triangular waves. I built a new oscillator and installed it in our MW-5A transmitter. The installation time was about forty five minutes. Our low, mid and high frequencies are clean, smooth, distinct, full and precise now and the signal has full loudness.

The new circuit is constructed on a 21/2 by 3 inch circuit board which can be mounted on the PDM circuit board at the original oscillators position by drilling two sets of matching holes in the two circuit boards and bolting them together with screws and spacers long enough to give about 1/2 inch of space between them, and leaving the old circuit intact. The +40 volts which feeds Q1 and Q2 of the original circuit is cut off by cutting the circuit board foil which feeds them. This prevents interference and heterodynes from occurring between them. The frequency and amplitude of the original oscillator must be accurately measured before modification so the new oscillator can be adjusted to match it. The original circuit of our transmitter meaasured 78,555cps in frequency and 3 volts peak to peak in amplitude. This is the frequency and amplitude I set the new oscillator circuit to before installation. Frequency of the new

(cont. on page 11)

Common Point/Apr. 1982

Letters to the Editor



I, too, may as well jump on the SBE Debate Band Wagon. I am a member of SBE, and have been for many years. And I am proud of my membership in the Society. I have been in electronics for more than 33 years, and I have a little more than 25 years experience as an active broadcast engineer. I have been employed in AM, FM, and TV; I have a BS in Broadcast Production from a recognized University; and I am currently employed as a Broadcast Engineer at a mid-western University. I was certified as a Senior Broadcast Engineer under the "'grandfather" clause, and as I see it, being still actively employed as an engineer, I should still qualify as a Senior Broadcast Engineer without the need for collecting a bunch of "Points." I personally do not feel the need for certification, but I can see the need for some method for non-technical people to evaluate applicants for technical positions.

As I see it, the Commission has slowly but surely abdicated their position of authority, and "threw the baby out with the bath water" when they abolished the First. If the test was really so bad, why not rework it, improve it, or do whatever was necessary to make it do what it was supposed to do. I will admit that there were questions on the First Phone exam that did not reflect day to day engineering practices. But having seen some examples of questions on the certification exam, I feel that the same is true. I still maintain that the Federally issued certificate should bear more credence than a certificate issued by an organization from private enterprise, albeit a professional society.

I hope I see the day when the Commission restores the First with a new, more indicative test. Meantime, for those who feel they need it, certification through SBE is the next best thing. And I agree with Mr. Bridges. If you are unhappy with the way the SBE is being operated, then join it and try to change things by becoming active in Chapter affairs. No organization can

(cont. on page 6)

The New Orban 424A

There are lots of production limiters out there. Old favorites. Pretenders to the throne. The competition is fierce, and the market fragmented. So, when Orban set out to design a new production limiter, they knew it had to be superior.

The result of their research and experience is the Model 424A — a Gated Compressor/Limiter/De-Esser with versatile controls, simple set-up, and a natural, transparent sound that must be heard to be appreciated.

The Studio Optimod



Performance Highlights

- Production AGC device based on Model BIOOA FM Broadcast Processor achieves high average loudness without undesirable artifacts.
- Separate Compressor/Limiter and De-Esser control loops, each with optimized, program-controlled parameters.
- Defeatable gate with adjustable threshold freezes gain to prevent noise rush up, pumping or breathing during pauses.
- Adjustable attack time, release time, and compression ratio permit extremely natural processing or special effects.
- ☐ Attack and release time controls crosscoupled to simplify set up. Peak output level independent of control parameters, minimizing need to trim output attenuator.
- Independent De-Esser similar to popular Orban 526A De-Esser.
- ☐ Intuitive and natural operation you don't need a chart or an advanced degree to figure out what's happening.
- ☐ Low distortion operation combines clean Class-A VCA with distortion cancelling control circuitry.

- 25dB gain reduction available in compressor/limiter.
- ☐ Better than 25dB de-ess gain reduction in addition to 25dB compressor/limiter gain reduction.
- ☐ True peak-reading output level meter allows operator to positively prevent VCA clipping (or to permit controlled amounts of clipping for broadcast or disc mastering applications).
- ☐ True peak-reading gain reduction meter.
- Selectable linear (general purpose) or exponential (special purpose) release time characteristics.
- ☐ Rugged all metal 19" rack-mount package for ruggedness, road-worthiness, RFI shielding. Industrial grade parts and construction.
- ☐ Highly cost effective; available in mono or stereo (channels independent or strappable).
- ☐ Extensive RFI suppression.
- ☐ Balanced inputs and outputs and 115/230V, 50/60Hz power supply standard.

audio professionals demand fast, superlative results in recording or broadcast production studios, in fixed installations, or in road reinforcement systems.

Orban developed the technology—the **magic** which makes a compressor/limiter sound and feel **right**. That's important in today's economic climate,

After 7 years . . . it had to be better . . . Orban builds better.

The Gated Compressor/Limiter/De-Esser

Distributed by

ELECTRONIC INDUSTRIES

19 EAST IRVING - OSHKOSH, WI 54901

800-558-0222


414-235-8930


THE MOST VERSATILE CARTRIDGE MACHINE


DB-3000

DB-2000

DB-1000








LIMITED 3 YEAR WARRANTY

- ALL DB-1000, D8-2000 and D8-3000 mono playback units are pre-wired for stereo and to accept Recorder Modules
- ALL DB-2000 and DB-3000 Record/Playback units can simultaneously
- ALL D8-2000 and D8-3000 Record/Playback units dub deck to deck
- ALL decks are 100% removable and interchangable
- ALL decks have individual electronics
- decks have front pressure roller azimuth adjustment
- ALL decks use individual low voltage solenoid
- ALL IC's and transistors are common types easily procured at local electronic supplers
- models use the same DC servo Hall effect motors that are not iffected by line frequency variations
- ALL options are easily installed in the field after leaving the factory
- ALL machines equipped with cue lights for visual cue monitoring for each deck while in playback mode
- Recorder Modules wired for plug-in Q1 and Q11 Tone STANDARD: Generator PC board
- Cue tones can be applied while recording or during playbeck -- also simultaneously QI and QII operation STANDARD:
- Cue tone and Bias check metering on front panel STANDARD: Provision for external cue audio input and output for STANDARD: text logging
- Reorder Modules have 1KHz disable jumper plug STANDARD: Line voltage change internal w/jumper -- 120/240V
- STANDARD: STANDARD
- 7% sps to 3-3/4 sps switchable on power supply PC board with potentiometer to adjust individual speed Manual Fast Forward on front panel STANDARD:
- Headphone monitor output on Recorder Module STANDARD: STANDARD:
 - Microphone input on mono Record models, front

SPLIT CASE

All new DB one, two and three deck cart machines come with split cases for easy access, top or bottom, for inspection and routine maintenance.





D-B ELECTRONICS, INC.

Gaithersburg, Maryland 20760

Sold & Serviced by

ELECTRONIC INDUSTRIES INC.

19 E. Irving, Oshkosh, WI 54901



OPPORTUNITIES UNLIMITED

The First Phone is dead. Deregulation is high gear. The opportunities in broadcast engineering have never been better!

That's right, doomsayers. The winds of change are creating a new radio industry that promises to be stronger than ever.

Witness the following:

- 1) Starting this year, network radio programming is reality. The new satellite programming services offer a professional sound for even the smallest stations. They also promise to alleviate hectic control rooms and demanding automation systems. Quality is going to be a lot easier to maintain, too.
- 2) New transmitters like the Harris MW1 keep cooking with a minimum of fuss. The equipment is getting smaller, cleaner, and a lot more reliable.
- 3) With fewer regulations on manufacturers, station owners will need to keep a closer eye on their technical operations.
- 4) More stations are coming on-line every year. There is tremendous pressure on the FCC to create new AM and FM licenses. Super power will give way to smaller, sleeker operations. Cable radio and public radio are just starting to realize their potential.

The demise of the first phone is merely the final blow to traditional broadcast engineering. The economics of modern radio have long since made the local engineering staff a rare commodity. Outside of the major markets the average number of engineers per station is now somewhere between 0 and 1!

Don't misunderstand. The need for high caliber people is greater now than ever before. All that newer, more reliable equipment is also more complicated than the equipment it replaces. This means that it takes fewer but smarter people to keep it running, smarter people that want, and deserve more for their talents. money stations can afford to maintain a staff of "super-techs" standing by for the next technical problem.

LETTERS TO EDITOR...

(cont. from page 4)

be changed from without.

Respectfully, E. Neil Pike Broadcast Engineer Fairview Heights, IL.

EDITOR'S NOTE

When the Federal Communications Commission retired the First Class License, what many engineers said would happen has started to happen. A Field Service Engineer with over thirty years experience, wrote to tell us about a station he had beed asked to add to his Service Itinerary......

The station had recently changed hands, and to quote from his letter..."I went to look and found chaos. The news room was off the air and acting like a hum generator. They had abandoned it. The Production Room was still in use but sounded almost as bad as the News Room. The Control Room was still on the air, but the turntables had both died, so they went to playing music on carts."

"They had a six deck stack in the Control Room and the heads in three of them were so worn they could not be used. The modulation on the transmitter was about 65% on peaks and when I commented on it, (that it was either the Modulation Monitor or the Transmitter), they said it was okay as they didn't need the Monitor anymore anyway... their auxillary generator had not been run since who knows when...it ran on Propane Gas and they didn't even have a tank."

"They didn't like the price I quoted for my services (which is below all other Contract Engineers in the area)...and said "We don't need a 'First Phone' anymore, we can get a local TV man anytime we want."

I think this is a good example of what we can expect...until the FCC gets enough manpower to put some teeth in existing regulations. Of the 15 stations in this area, nine do not have an engineer.

(Name Withheld)

MEET THE COMPETITION -- HEAD ON! GET READY FOR SPORTS WITH THE PROFESSIONAL . .




by zercom



- Up to four microphones to allow you to accommodate every situation.
- Up to four tape inputs, both miniature and standard jacks to fit any tape system that you may want to use in the field.
- A monitor input so you can monitor off air along with your program output.
- Built in telephone complete with a dial that works with your standard headphone and microphones.
- Record output so you can tape any event for future use or feed a PA system.
- A Hi/low boost function to compensate for those long phone lines.
- A super sharp notch filter to prevent spurious crowd noises from disconnecting you when you are on a long distance line.
- A cue circuit for both tape and microphone.

\$**795**00





ECORPORATION CORPORATION

ELECTRONIC INDUSTRIES INC.

19 E. Irving - Oshkosh, WI 54901

COMMON POINT CATALOG

ELECTRONIC INDUSTRIES BROADCAST LINE CARD



ANTENNAS & TOWERS

PIROD TOWERS

LBA FOLDED UNIPOLE ANTENNAS

REMOTE BROADCAST PORTA TOWERS

ANIXTER MARK AND SCALA STL & TSL ANTENNAS

PHELPS-DODGE FM ANTENNAS




Phelps-Dodge Circularly Polarized FM Antennas

PORTA-TOWER

TRANSMISSION LINE & CABLE

BELDEN CABLEWAVE









TRANSMITTERS & RECEIVERS

BROADCAST ELECTRONICS FM TRANSMITTERS
CSI AM & FM TRANSMITTERS

MARTI REMOTE BROADCAST TRANSMITTERS & RECEIVERS
MARTI STUDIO TRANSMITTER LINKS

MOSELEY REMOTE BROADCAST TRANSMITTERS & RECEIVERS



MOSELEY STUDIO TRANSMITTER LINKS
QEI EXCITERS AND TRANSMITTERS
WILKINSON AM & FM TRANSMITTERS


ROBERT JONES FM BOOSTERS & REPEATERS BY TEPCO





Marti Transmitter RPT-15





Robert A. Jones J-318 FM Booster





ADT. BE Ste

BE Stereo Generator FS-30



FM EXCITERS & STEREO GENERATORS

BROADCAST ELECTRONICS

ORBAN
OPTIMODS
WILKINSON





Optimod - AM

ELECTRONIC INDUSTRIES

Micro-Trak Sport IV Console

AUDIO CONSOLES

AUTOGRAM BROADCAST ELECTRONICS

LPB MICROTRAK RUSSCO SHURE



BE 4M50 Console





BE 8S250

AUDIO PROCESSORS

BROADCAST ELECTRONICS


DORROUGH **INOVONICS** MARTI ORBAN



Dorrough DAP-610



BROADCAST ELECTRONICS (QRK) RUSSCO **TECHNICS**





QRK Turntable

GUSSCO

Russco T112



Orban 418 A Stereo Compressor/Limiter



BE 10S250



Orban 672A Equalizer







MONITORS

BELAR AM & FM MONITORS **DELTA ELECTRONICS** GORMAN-REDLICH EBS MONITORS

POTOMAC INSTRUMENTS PHASE MONITORS & METERS QEI AM & FM MONITORS







BIELAR

Belar AMM-3

3ROADCAST LINE CARD




AUDIO-TECHNICA BROADCAST ÉLECTRONICS (QRK)

MICROTRAK RUSSCO







Russco Tone Arm

TAPE CARTRIDGE MACHINES

AUDI-CORD BROADCAST ELECTRONICS DB ELECTRONICS TELEX



DB-3000



Russco Studio Pro



Audio-Technica







TURNTABLE CARTRIDGES


AUDIO-TECHNICA SHURE STANTON





Shure Hi-Track





MICROPHONES & HEADPHONES

AKG AUDIO-TECHNICA CTROVOICE **NHEISSOR** SHURE BROS. /EGA












COMMON POINT CATALOG

ELECTRONIC INDUSTRIES BROADCAST LINE CARD





HEVOX TAPE RECORDERS

JVC MARANTZ PIONEER REVOX

SONY TECHNIC TELEX

Pioneer RT-901

SONY

MISCELLANEOUS

AUDIO TRANSFORMERS TURNTABLE PREAMPS ALIGNMENT AND TEST CARTRIDGES & TAPE

JACK PANELS & PATCH CORDS

NORTRONIC TAPE HEADS **CLOCKS & TIMERS**

TEST EQUIPMENT

RELAYS

CONTROL ROOM FURNITURE **AUTOMATION SYSTEMS**



ES301 100 Minute Timer

Allied

Equipment

Micro Trak



ES 70 Series Console Timers




Kustom Kraft Studio Furniture



ES 90 Series 2-Inch Display Timers

Studio Timer





ES 80 Series Timers





Kustom Kraft

Cartridge Racks



ES302 100 Minute Timer

ELECTRONIC INDUSTRIES

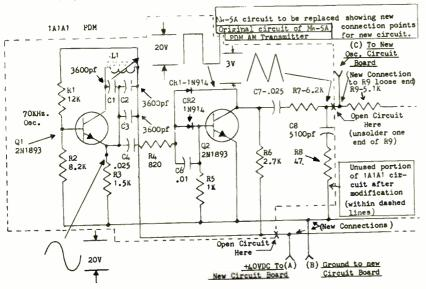
19 E. IRVING AVE. - OSHKOSH, WIS. 54901

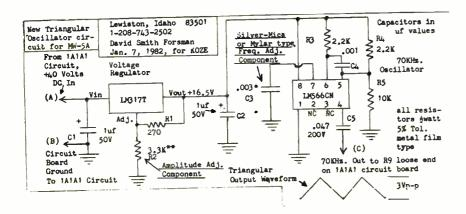
Call Us Toll Free! 1-800-558-0222

YOUR ORDER/INFO LINE

MAKING THE BEST BETTER...

(cont. from page 3)






oscillator is set by hand selecting a capacitor for C3 which gives the desired frequency. The value of C3 will be somewhere near .003 microfarad. The output amplitude of the oscillator varies with input voltage to the LM566CN. Adjusting amplitude is therefore done by changing the value of R2 on the voltage regulator which varies its voltage output going to the LM566CN which changes its peak to peak output level. Component values for the rest of the circuit are exact values and should not be varied. R9 on the original oscillator board is unsoldered at the C8 end and the output (C) of the new oscillator is connected to R9 at this same unsoldered end. The +40 volt power source for the new board can be picked up almost anywhere on the original board but the ground point should be taken near the ground end of R8 of the original board. Once the

new oscillator is built and its frequency and amplitude have been set to correspond with the original circuit, it should be tested further on the bench with a scope and counter to sure it is stable linear. If the frequency and amplitude of the new oscillator circuit matches that of the original circuit then installation of the new oscillator should have no change on modulation previous power and settings.

EDITOR'S NOTE ... our thanks and a \$50.00 check to David Forsman for a story we know engineers, especially those with MW5's will be interested. Although there are many times when engineering changes don't have the official blessing of the manufacturer, other engineers will want to compare notes. Again, thanks to David and KOZE for making the story available.

The New FM Performance Leader Broadcast Electronics' FX-30 Exciter.



With almost 200 already in use
Broadcast Electronics'
new FM Exciter — the FX-30 —
provides superior
on air performance.

For the Purist, Purest Sound.

The FX-30 has the lowest distortion, with THD and IMD less than 0.08%. And, it's the first exciter to specify Transient Intermodulation Distortion (TIM) at less than 0.1%.

Loud, yet Quiet.

The FX-30 is loud and sparkling clean with your programming, yet it's the quietest exciter of all, with a typical S/N ratio of 78 dB.

Broadband and Synthesized.

Advanced dual speed phase locked loop puts more than 2000 channels at your fingertips.

Set It and Forget It.

Automatic control circuits eliminate adjustments after initial setup. Exciter output is automatically stabilized and fully protected. Set it and forget it.

The Perfect Retrofit.

RF power output is adjustable up to 30 watts. The FX-30 will improve the performance of any transmitter and will fit directly in place of your present exciter.

Styling Elegance.

Elegant in styling as well as in performance, the new look in FM is the elegant look of the FX-30.



TALKBACK

TEXAS...Enjoy article and agree with expanded SBE certification program.

MINNESOTA...SBE just wants the money. They are definitely not the way.

MISSISSIPPI...Re License Abolishment...Any engineer worth his salt should have no trouble in remaining gainfully employed...

KANSAS...Re question on certification being placed in hands of accredited trade schools...This is a way.

MISSOURI...Re sent system is firm/fair/effective and simple. Why change it at all...

SBE with mixed emotions. Many pros and cons. So far have not seen anything that makes me want to join...an engineer in this business lives only on his reputation.

ILLINOIS...Really getting sick of hearing about 1st Phone and SBE. Bury 1st Phone issue and let it R.I.P.

GEORGIA...Thanks for the paper. As a member of SBE I feel four class certification will hurt the society more then help..Such as happened to ARRL and FCC have license levels.

NORTH DAKOTA...Too bad more Xmitter manufacturers don't put out modifications for older equipment rather then junking anything old.

WYOMING...Liked Persons liveassist speech..Would like to have been on hand at the time. SBE?? FCC??

Ed....Univ. of Wisconsin 27th Bdcst Clinic.

NORTH CAROLINA...The "Hot Stove League" sounds like some good people. As for SBE classification...I agree.

TEXAS...Talking about SBE..Who needs it if you're degreed or certified by a school and you still don't know how to turn on a transmitter.

IOWA...Couple of pats on the back...rebuilt carts by you (A.V.E.) in constant use and holding up well...Thanks for the 800 number.

MONTANA...How about a new logo for your news letter?? Start a contest!

Ed...We are directional..toward radio. That's why we have to make a "Common Point".

HANGING TOUGH!

- CONTROL ROOM
 - PRODUCTION ROOM
 AUTOMATION

THE PIONEER RT-909



- CLOSED LOOP DUAL CAPSTAN TAPE TRANSPORT (3% & 71/2 IPS)
- FREQUENCY RESPONSE 20 30 KHZ AT 71/2 IPS
- . DISTORTION NO MORE THAN 1%
- FLUORESCENT DISPLAY LEVEL METER WITH PEAK/AVERAGE SWITCH (-30 DB TO -8 DB)
- . INDEPENDENT LEFT/RIGHT RECORDING MODE SWITCH
- · OUTPUT LEVEL CONTROL
- PITCH CONTROL (±6%) IN PLAYBACK MODE
- "LITE-TOUCH" ELECTRONIC TRANSPORT SWITCHES
- TAPE HEADS -- NORMALLY 4 TRACK -- EASILY CONVERTIBLE TO 2 TRACK WITH TOUGH NORTRONIC HEADS
- CONVERTED TO 1/2 TRACK RECORD/PLAYBACK SINGLE DIRECTION FOR PRODUCTION ROOM
 INCLUDING LONG LASTING NORTRONIC HEADS AND BALANCED OUTPUTS . . . \$1295.00
- FOR 1-7/8 AND 3-3/4 IPS ADD \$65.00
- CONVERTED TO 1/2 TRACK PLAYBACK ONLY FOR AUTOMATION SYSTEM . . . \$875.00

Distributed by

ELECTRONIC INDUSTRIES INC.

Call Us Toll Free! 1-800-558-0222

YOUR ORDER/INFO LINE

19 E. IRVING - OSHKOSH, WI 54901 414-235-8930

COMMON POINT CLASSIFIEDS

COMPUTEMP2

FOR THAT NEWS DEPT. OR **OUICK "LIVE ASSIST"**



COMPUTEMP 100' PROBE EXTENSION \$89.95

PREVIOUS HIGH/PREVIOUS LOW TEMPERATURE MEMORY

At your fingertips, Computemp 2 will display the days extreme temperatures, and you'll know the exact time each took place. The electronic memory records the information automatically.

HELP PROTECT LIVESTOCK

TEMPERATURE ALARM

As the temperature reaches a pre-determined setting, one you choose anywhere within the -40° F to +130° F range, the Computemp 2 alerts you. The many uses for this function are limited only by your imagination. May be switched in or out.





Indoor Temperature

Outdoor





Day's high & time of occurance

Day's low & time of occurance

TIME ALARM

The unit even has a handy time alarm which will alert you daily as needed. Computemp 2 continuously displays information at a glance with a bright LED readout easily visible.

> **CASH WITH ORDER -SAVE 10%**

ELECTRONIC INDUSTRIES INC. 19 E. IRVING

OSHKOSH, WI 54901

TI12 TELEPHONE TO STUDIO EOUALIZER/COUPLER



The RUSSCO T112 is the accessory you need to get maximum fidelity performance from your T411 Remote Mixer or your present remore facility. It's a Studio Equalizer/Coupler designed to act as an interface device between a standard dial telephone line and your studio console or as an in-line equalizer-amplifier between your broadcast loop and your studio console. It really improves the voice quality of your talk show or the on-air sound of your remote broadcasts, with its 3 band equalizer pepping up the poor frequency response that's usually associated with class C broadcast loops and phone lines. The T112 is proof it doesn't cost much to bring quality sound to your broadcast. Check these RUSSCO-RELIABLE features:

* 2 separately adjustable 600 Ohm balanced outputs feed the console and a recording line simultaneously * Separate 2 Watt headphone amp with jack provides local monitoring without loading the line * You can correct line frequency response by switching in a 3 band equalizer * 60 Hz notch filter reduces the hum in the phone line * Cabinet with rack mount optional

DISTRIBUTED BY

ELECTRONIC INDUSTRIES INC

FOR SALE - DEMO - Orange County CLX FM, just \$995.00. Call 800-558-0222

FOR SALE: NEW...(1) BE 8S250 console with spare modules, \$4526.00; (1) Orban 245E stereo synthesizer, \$380.00; (1) Neptune 1020 10-band stereo graphic equalizer, \$375.00. Contact Mark Persons 218-829-1326.

FOR SALE: DB 2000 R/PB mono, demo unit, full warranty, save \$500.00. 800-558-0222.

FOR SALE: BE 4S250 console - 4 mixer - 12 input, \$1450.00; 3 Switchcraft double-row jack panels, series 2400. TJ339, \$80.00 each or 3 for \$225.00. All items brand new - full warranty. Call 414-481-5400, ext. 24 before 3 p.m. Monday-Friday, ask for Gary.

ANOTHER SHURE THING...



·Now Lo/Hi Level On All Channels

- ·Easy Stacking With Mix Bus If More Than Four Mics Required
- Battery Supply For Sessions In The Park



THE SHURE M267

Reg. \$395.00 - NOW \$295.00

SENCORE DVM 38 . . . Digital Voltmeter -- \$195.00. Push button, Hi and Lo ohm, 15 Meg input, Auto ranging, 31/2 digits. Manual and carton, excellent condition. Call Jim Grignon at 414-426-2201 for more information.



***59.95**

A Completely Automatic Electronic Rain Gauge

Now you can have immediate answers to a most asked question. A must for every station -- the Broadcaster's Rain Gauge by Rainwise.

CALL 800-55B-0222...your order/info linel

FOR SALE: Phelps-Dodge ECFM4 circularly polarized for bay antenna, 91.3 FM, excellent condition, \$700.00. Call George Bishop (517)834-2271, ext. 40.

COMMON POINT CLASSIFIEDS

ENERGIZER. BATTERIES

FROM EVEREADY.



E 95

E95 BP2 **\$1.44** each

ENERGIZER

E93 BP2

\$1.44 each

SIZE C E 93



SIZE AA

E91 BP2 **\$1.11** each



522 BP **\$1.44** each





THE ENERGY SOURCE OF THE 80'S

ENERGIZED FOR LIFE...

LONG LIFE

CALL ELECTRONIC INDUSTRIES 1-800-558-0222

Common Point/Apr. 1982 Page 14

A.V.E. BROADCAST CARTRIDGE REBUILDING SERVICE

- COMPLETELY CLEANED
- ONLY APPROVED TAPE
- 72-HOUR TURN-AROUND SERVICE IF REQUIRED

40 SEC	.*1.45
70 SEC	\$1.50
100 SEC	\$1.60
2½ MIN	\$1.70
3½ MIN	.\$1.80
4½ MIN	\$2.00
5½ MIN	\$2.10
7½ MIN	.\$2.20
10½ MIN	\$2.40

*prices shown for Audiopak A2 and Fidelipac 300 Series cartridges

*for specified lengths use next higher price shown

*add \$.10 to above prices for Aristocarts -Audiopak AA3 and Fidelipac 350's and 380's

*all carts reloaded with new double lube tape per mfg. specifications

 cartridges reloaded with Fidelipac Hot Tape – add 15% to above prices

*all carts pretested under actual broadcast conditions

*like new cart 90-day warrantee with approved replacement of pad

SHIP TO

A.V.E. ELECTRONICS

520 W. 14th Street Oshkosh, Wi 54901

CLIP AND SAVE!! -

PROFESSIONAL SERVICES FOR BROADCASTERS

*MR. CLIFF GROTH, Field Service Engineer Broadcast Electronic Services Box 94 - Eastern Avenue Ft. Atkinson, WI 53538 414/261-9289 - Home 414/563-7236 - Office 414/563-6351 - WFAW

WLS COMMUNICATIONS William (Bill) Spitzer Box 460 Rapid City, SD 57709 605/343-6510 - Office 605/343-6986 - Home

*ELECTRONIC ENG. SERV. James C. Droege Route 3, Box 138 Beatrice, Nebraska 68310

*MR. JOE BELLIS, Field Service Engineer RMF Associates 329 Wheeler Scott City, MO 63780 314/264-2972

*MR. MARK PERSONS, Field Service Engineer M. W. Persons & Assoc. Rt. 8, Box 406 Brainerd, MN 56401 218/829-1326

*TRANSCOM ASSOC. 3322 W. 6th St. Rd. Greeley, CO 80631 David Sawyer Claud Van Horn 303/356-1310 303/353-9383

*MR. RICHARD TYNER, Field Service Engineer Broadcast Service 3965 Arrowwood Lane N. Minneapolis, MN 55441 612/559-2280

*MAYNARD & ASSOC., Telecommunications Engineering Box 202 East Lansing, MI 48823 517/339-3498

JOIN THE LIST OF FIELD SERVICE ENGINEERS. YOUR KNOWLEDGE IS NEEDED NOW.

*member of Society of Broadcast Engineers



PERSONS' POST SCRIPTS

by Mark Persons

THE SANDBOX

Purists and those who like to imitate purists have found a way to reduce or completely prevent unwanted vibrations from reaching broadcast turntables. We are speaking of the ones that travel along a studio operating table and onto a turntable where the phone cartridge faithfully passes these vibrations onto listeners in the form of clunks or booms. These horrendous noises started out innocently enough as the drop of a pencil or putting a phone back on its hook. The studio operator doesn't hear them in all the confusion of the day, but after the umpteen dB of compression and limiting, the gosh awful noises are heard to thump out loud and clear from thousands of radios. It will sometimes evoke a comment like "What was that!" from listeners, or make them think the announcer belched or worse "on the air". After putting up with this condition til you "can't stands no more", it's time for action.

The alternatives are:

A. Put foam rubber along the bottom perimeter of the turntable and set it back on the operating table. This helps, but doesn't solve the problem.

B. Put springs under each corner of the turntable base and the operators now have a fit trying to grab and handle the turntable, which now has the agility of jello.

C. Build a much stronger operating table with two 3/4 or even 1' pieces of plywood contact cemented together and heavily braced from underneath. This works fairly well. OR

D. You can build "sandboxes" for the turntables. That's right, you can build a sturdy box and half fill it with dry sand. This box will stand on the floor independant of the studio table. Any amount of finger tapping and coffee cup clunking on the operating table will have to be transmitted through the table, down it's legs, across the floor, and then attempt to get several hundred

pounds of sand vibrating before any audible sound is heard on the air. Assuming a fairly sturdy floor, the dB loss is almost beyond our ability to measure. Sandboxes have proved to be extremely successful in classical music formats and are becoming increasingly important in all phases of the broadcast industry where improved bass response in transmitters and home stereo systems have made even disco broadcasting possible.

To make a sandbox you start with 3/4" plywood cut to make a box with the outside dimensions larger than the turntable base. The box should have a bottom and top and should be the same height as the studio operating table. Cut a rectangular hole in the operating table large enough to accomodate the sandbox plus a little clearance so that the tabletop and the sandbox do not touch under any circumstances. The space between the two will vary depending on how much tabletop movement you anticipate and how good a carpenter you are. If you fill the box only half way, there will be room inside for the phone preamp. One thing to remember before you fill the box with sand is that there will be tremendous outward pressure on the box sides, especially as the sand settles. Use many wood screws to hold the sides together.

Your work will be well rewarded with thump-free studio turntables. Tone arms won't jump off the records at the drop of a hat.

SBE Officers...

(cont. from page 1)

Previous: CE, WTKR, Norfolk, VA; Dir. of Engrg. Landmark Comm. Bcst. Div.; supvr. reconstruction, WFMY TV. Grad., Central Technical Institute Former engrg. advsr. bd. member, NCAB; former chmn., NAB Engrg. Conf. Comm. Current; IEEE, SMPTE, NAB Egrg Adv. Comm., SBE Ch. 54, SBE VP.

Secretary:



Brad Dick
Lawrence, KS
Dir. of engrg,
KANU/KFKU,
Lawrence, Kan.,
since 1973, 12
yrs. exp. Cert
Sr Best Engr.
Previous: CE,
KMUW; Operations Engineer,

KARD-TV and KAKE-TV. Author, lecturer, consit. BEA, De Vry Elec-

tronics Institute; BA, Wichita State University; post grad work at Kansas University in electrical engrg and computer science. Membership Comm Chairman and former Charman, SBE Ch 3. Current: AES, SBE.

Treasurer:



Edwin T. Karl Manchester, MO Engineer charge of KMOX -TV, St. Louis, MO. Over 21 yrs bestg exp. Cert Sr **Bcst** Previous: Engr. Radio Mgr, Harris: Sales, VP, Engrg and Suburban Ops, Broadcasting; VP

Engrg, Beck-Ross Communications; VP, Engrg, Friendly Frost Broadcast Division. Amateur radio operator. Past SBE Board of Directors: Certification Committee. Current: SMPTE; AES; SBE Ch 55; SBE Treasurer.

Six men are to be selected for the Board of Directors with 10 available for those positions. Included are Leonard Ballar, Director of Engineering for Swanson Broadcasting, Tulsa, Raymond Dick, Engineering manager at WHIO-TV in Dayton, Elmer Chancellor VP/Director of Engineering for Gilmore Evansville, Hugh Broadcasting, Cleland, Chief Engineer for WCNY TV/FM Liverpool, NY, Robert Klein Director of engineering Kentucky Educational Television at Lexington, Roger Johnson Chief Engineer at KOY, Phoenix, Zaven Masoomian, Chief Engineer at WQXR AM/FM, New York City, Jack McKain, Director of Engineering at KCMO TV City, Kansas AM/FM, Romsos, Engineering Manager at WKBS-TV, Philadelphia, and Richard Rudman, Engineering Manager, WFWB (Group W), Los Angeles.

> Common Point/Apr. 1982 Page 15

THE PMD 220 PROFESSIONAL THREE-HEAD CASSETTE RECORDER

(formerly Superscope C-207LP)



The Marantz PMD 220 three-head portable recorder is your personal information-processing tool. Combine its compact size and sophistication in features with its two-speed capability and you have the ideal recorder for broadcast journalists and others who demand outstanding sound reproduction and dependable performance of true broadcast quality.

The PMD 220's two-speed function lets you record at 1-7/8 ips, or for twice the recording time on your cassettes use 15/16 ips

mode, cutting cassette expenditures in half.

The PMD 220 has separate record and playback heads so you always hear exactly what's going on the tape as you record — there's no guesswork, and you can instantly check recording progress any time. Three-head design also means each head is designed specifically for its function — record, playback/monitoring or erase — without sacrificing any performance for sake of compromise.

That's just for starters . . . check out all the other features that make the PMD 220 the choice of so many people who demand professional quality and performance.

Super-hard permalloy record and playback heads ensure a wide frequency response, low phase distortion and up to ten times longer life than ordinary heads.

Memory Rewind/Replay works in conjunction with the 3-digit tape counter to replay any selection on the tape — automatically Just reset the counter to "000" at any point on the tape. Later, simply hit rewind. The tape will rewind to "000" and immediately start.

One-touch record allows instant recording with one-button ease, and lets you go directly from play into record mode.

<u>Cue and review</u> helps you find any point of sound on a <u>cassette</u> by enabling you to hear the tape while it's being advanced in fast-forward or in rewind.

Automatic-manual-limiter record level switch provides the option of setting record levels manually or using the built-in automatic record level (ARL) circuitry. The <u>limiter</u> automatically protects against high input signals, so sudden volume increases won't cause distortion or tape saturation.

Distributed by

ELECTRONIC INDUSTRIES INC.

19 E. Irving - Oshkosh, WI 54901

Call Us Toll Free!
1-800-558-0222
YOUR ORDER INFO LINE



