# Radio Guide

Radio Technology for Engineers and Managers

www.radio-quide.com - www.radio-classifieds.com - www.oldradio.com

September 2004
Volume 12 Issue 9



### **Distinct 5.1 Surround Audio**

Page 4 – We can actually inject life back into radio – make it fun and exciting again! We have a chance *now* to breathe new life into our medium. Finally, a killer app and a compelling reason for listeners to buy digital radio receivers – and a new reason to listen to radio again.

### NAB 2004 Radio Show - October 6-8, San Diego

Pages 33-34 – On these pages, you will find a showcase of NAB Radio Show equipment exhibitors. From consoles to towers – and everything in between – equipment vendors are listed, along with their booth numbers, to make it easy for you to find what you need. Radio Guide will be at the show as well, roaming the floor checking out the latest gear. In the October issue of Radio Guide we will report on what we found.



# ONE product, TWO solutions!

It's AUTOSWITCH, an automatic audio switcher!

AutoSwitch eliminates that annoying "digital echo" in DJ headphones by switching the headphones from Air to Local audio when the mic is on.

It's also an automatic silence sensor, and can switch your audio to a backup source if the main source fails.

Now in stock!

NEWI







Call BGS for great deals on Henry products! www.bgs.cc

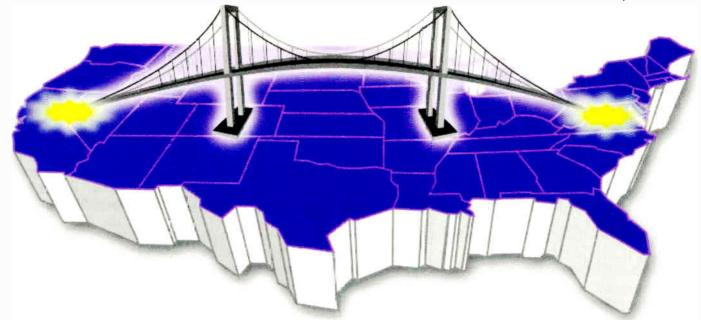
352.622.7700

# Tele-Link

by Energy-Onix

The only stereo quality STL link to utilize the "Free Internet Highway"

Standard system provides bi-directional stereo. Versions available with 4 and 8 channel capacities.



Contact Energy-Onix, Broadcast Connection or your Energy-Onix dealer for price & delivery information.

Energy-Onix Broadcast Equipment Co., Inc. Toll Free Phone: 888-324-6649 Fax: 518-758-1476

E-Mail: info@energy-onix.com



Broadcast Connection Phone: 970-482-9254 Fax: 970-482-6123

E-Mail: john@broadcastconnection.com

# **Departments**

Practical Engineering
Radio War Stories
A Reminder to be Careful
Things You Need to Know
Public File
Field Guide
Gear Guide
Consultant Guide
NAB Guide
Service Guide
Final Stage

Radio Guide, ISSN 1061-7027, is published monthly, 12 time year, by Media Magazines Inc., PO Box 20975, Sedona, AZ 86341. Radio Guide is copyright 2004, Media Magazines Inc., and may not be copied, reproduced, or stored in any format, without the written permission of the publisher

### **Columns**

Distinct 5.1 Surround Sound 4  A Life Saving Injection for FM Radio
<b>Keeping Technical Operations Legal</b> 10 <i>AM and FM Measurements and Logs</i>
Freq. Measurements Benefit Station 12 Transmitter Frequencies Should be Watched
FCC NPRM Puts Spotlight on EAS 18 FCC Has Released Docket 04-296 NPRM
EAS at the Crossroads
Real Job Satisfaction in Engineering 24 "I am asked to fix everything – but I like it."
Subcarrier Radio: FM's Hidden Gem 28

### Radio Guide

Part-1: An Old Tool Fills a New Need

PO Box 20975, Sedona, AZ 86341 Phone: 928-284-3700 Fax: 866-728-5764

> Ray Topp (Publisher) Email: radio@broadcast.net

**Barry Mishkind** (Editor) Email: editor@radio-guide.com

### **Cover Photo:**

"Dr." Frank Foti and "nurse" Mary Ann Seidler resuscitate an ailing patient. (Courtesy Telos)

# Radio Guide

Volume 12 Issue 9 September 2004

### Reinvigorating Radio

Just as some pundits began to "write off" terrestrial radio as passé, several things have jumped out and given an emotional or financial boost to the industry. Love them or hate them, they have people talking, and more importantly, money flowing.

As you will read in our cover story, the advent of 5.1 transmission capabilities presents broadcasters with the potential to deliver startlingly vivid audio. Whether stations will simply modulate this with a dynamic range of 0.45 dB, or use the technology to "open up a sound" that will make people stop and listen remains to be seen.

At the same time, the recent commitment to IBOC by several of the larger groups, as well as grants to many noncom FM stations has manufacturers scrambling to build new transmitters, processors, STLs, and antennas and combiners to move IBOC onto the radio dial around the country. Whether consumer reaction is strong is yet to be seen, but the cash infusion in the radio manufacturers is indeed welcome.

Of course, all of this activity is putting additional stress on many already stretched engineering departments. This should be seen as an opportunity for industry leaders and professional engineering groups to spend a lot more time and effort towards educating station owners - and especially the local managers - on how to treat their engineering resources in a way that prevents burnout.

"There is no budget for that," just is not an acceptable answer when more manpower is needed to do a job on time and safely. We do not need more stories about engineers who die alone on a mountaintop.

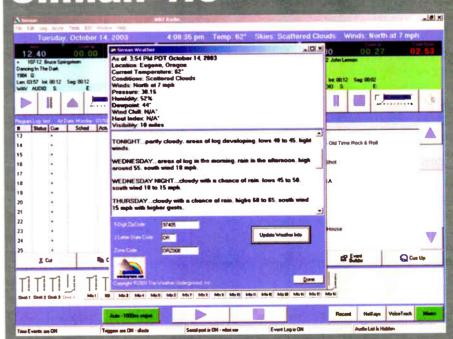
For our part, Radio Guide will continue on its mission to provide you with the information you need to do your job well. As always, we solicit your thoughts.

Simian 1.6 is the result of input from numerous BSI users. Thanks to their input, Simian now includes an onscreen weather display that updates from the internet.

The new Simian also includes sophisticated new Voice-Tracking functionality allowing Voice-Tracking days in advance, even from remote studios, and an improved ability to verify logs before air play.

Simian is still the most feature-rich automation system in the industry and provides powerful, reliable broadcast automation for stations in the US and around the world.

**New Simian 1.6** 



Simian

broadcast automation

**Just \$1499** including technical support and updates for 1 year

Thousands of users have discovered how easy and versatile BSI Simian really is.

**Test and try** before you buy.



**Broadcast Software International** 1925 Bailey Hill Road, Suite A Eugene, OR 97405 www.bsiusa.com 888-BSI-USA1 (888-274-8721) info@bsiusa.com

# **Distinct 5.1 Surround Audio**

### A Life Saving Injection for FM Radio

by Frank Foti, Omnia Audio

[CLEVELAND, Ohio - September 2004] When was the last time you turned on the radio and heard something truly exciting? Think about it. Take a moment and really think about it. Hmmm, not easy is it? For me, it was probably during the last of the heydays of CHR, about 20 years ago, when Z-100 (WHTZ) made its run in New York City.

Radio today is losing market share to its many alternatives: mobile CD listening, iPod, XM/Sirius, and netcasting. While none of those entities alone are beating radio, combined they are eroding the listener base.

Recently at the *Radio & Records* Convention in Los Angeles, I had the following dialog with a well-known PD who did not want to admit his station was losing audience: His claim was: "Hey, even with XM and Sirius around I still have a 4.3 share in Los Angeles." My reply: "Yeah, you do still have a 4.3 share – *but the pie is smaller*. Why is that?" He had no rebuttal.

### SLICES OF PIZZA

Most people can eat half of an 8-cut pizza easily. If the pizza is 12 inches round, that is a fairly large amount of pizza. However, suppose the pizza is only 10 inches round – although it is smaller, four slices is still a 50% share of the pizza. Think of radio ratings shares the same way; the radio "pizza" is getting smaller folks! If we do not do something soon, that same PD who once had a 4.3 share of a huge LA audience – and now has a 4.3 of a smaller audience – will soon have a 4.3 of next to no audience!

Fortunately, pessimism has never been my strong suit. I have heard the future of FM Radio, and it is truly exciting. The amazing thing about this new enthusiasm is that it is not a new format, super-duper air talent, or an amazing station giveaway. Surprisingly, it is technical. Now, for the first time since FM went stereo in 1961, we have technology that will blow your socks off. The ability to transmit distinct 5.1 multichannel audio!

### THE KILLER APP

This multi-channel system invented by Fraunhofer Institute (FhG) and Agere Systems is superior in every way. It should be – it comes from people who know their stuff. The FhG folks created MP3 and MPEG AAC. They are also getting a lot attention for their new losono system that uses as many as 304 loud-speakers to create an amazingly enveloping soundspace for applications like high-end movie theaters. The Agere people are former Lucent and Bell Labs audio coding researchers.

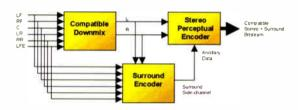
FhG has been busy pushing the frontiers of audio perceptual research. The latest result is a powerful spatial audio coding system, taking advantage of the most up-to-date knowledge in aural perception. I will spare you most of the techno-babble, but this is the *only* surround system providing distinct multi-channel listening experience to the FM radio audience. It is accomplished using a technique called *coded-discrete* which prepares the audio for transmission over iBiquity's HD Radio® system.

Psychoacoustics studies prove the *level difference*, *time difference*, *and coherence* between channels is what creates the perception of spatial image. The key to FhG's multi-channel system is representing these

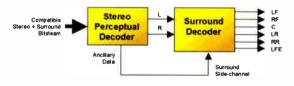
difference values with very compact coding, rather than transmitting all of the individual audio channels. The encoder estimates the values as a function of frequency (that is, within each sub-band) and transmits them to the decoder in an ancillary stream accompanying the main coded audio stream.

### **PUTTING THE PIECES TOGETHER**

A few block diagrams illustrate how an encoder/decoder pair would work within a broadcast channel such as HD Radio. The first step is to create the compatible stereo downmix from the multi-channel material. The resulting stereo signal is coded using any perceptual codec. Since there are no changes to the basic codec, this signal can be received by stereo radios. The spatial encoder extracts the various spatial cue parameters from the multi-channel input, which are transmitted in an ancillary data channel. The decoder, if present in the receiver, recreates the original multi-channel audio.



The Encoding (transmitter) Side



### Decoding (receiver) Side

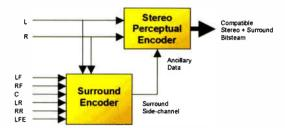
You can see that we need to have a downmix function to create the compatible stereo channels from the multi-channel source. The most obvious way to do this is with simple linear combiner (where a and b are constant scale factors, with the values usually ranging from .5 to .7), as follows:

But this simple procedure is far from the best possible. When making an optimized downmix, a number of considerations come into play, from both psychoacoustic and production practices. Simply collapsing the front and back signals into a 2-channel representation may cause some confusion in the normal binaural cues and degrade traditional stereo listening. It almost certainly will sound different from what listeners are used to hearing.

### SOLVING THE DOWNMIX PROBLEM

The FhG system allows a producer to make a manual downmix, thus preserving maximum artistic freedom and allowing maximum flexibility to adapt to different kinds of audio material. Since almost all music released in surround format also has a stereo version on the same disk that could be used as input to the encoder, this stereo version is what would be heard by listeners with non-surround radios — with no modification or compromise of any kind.

Advanced automated downmixing is also an option when manual mixes are not available. A processor could dynamically modify the scaling values and relative phase during mixdown. Such a processor would use advanced algorithms that can take into consideration absolute source positioning, panning laws, the way sources were mixed into the multichannel signals, and original inter-channel phase relationships, so it would have the potential to achieve a quality comparable to manual downmixes.



### Encoder using external downmix process.

All well and good, I hear you asking, but will this work with HD Radio? The astonishing answer is: Yes. The FhG spatial encoding system is fully compatible with HD Radio's current codec for the stereo channels. (The side-channel for spatial information is less than 20 kbps, a rate possible in HD Radio's ancillary data channel.)

The ISO/MPEG audio group has noted these recent advances (and their market potential) and has started a new work item with the working title *Spatial Audio Coding*. FhG will submit their spatial approach to MPEG for consideration and testing, and chances are good it, or some variation, will eventually be approved as an international standard. Thus there will be the usual advantages of MPEG: an independent confirmation of performance, and assurance of fair and equal access to licensing.

### NOT YOUR DAD'S SURROUND

Again this coded-discrete system is the *only*: system offering distinct surround sound. All of the other designed systems are matrix based and contain dual drawbacks that compromise and degrade the 5.1 multichannel audio, as well as the existing stereo mix.

Consider the FM-Stereo system in place today. It offers discrete 2-channel audio with separation theoretically approaching 70 dB. I do not believe our industry would have accepted a broadcast system that passed off synthesized, fake 2-channel duophonic sound as FM-Stereo. Maybe you remember the quadraphonic systems from the 70's. They had the critical drawback that only fixed-scale downmixes are possible, so stereo compatibility suffers.

This is what the matrix proponents do: they fake the 5.1 audio channels by manipulating the original stereo mix to create the surround effect. In doing so, this technique also alters the original stereo mix so both the stereo and surround signals are in effect spatially distorted. Basically these other systems have yanked those old quad concepts from the 1970's out of the closet, and repackaged them as digital. This type of backwater tech is not the solution to boost radio listening.

For surround on radio to be respected and to successfully compete with other media, Radio needs the real thing: state-of-the-art performance – not synthesized, not matrixed, not compromised. The FhG method is innovative, totally preserving spatiality of *both* the stereo and 5.1 audio mixes.

### THE TROUBLE WITH MATRIX

The critical flaw in matrix systems is the spatial distortion of the audio. (Note: distortion is being used in a different context than we normally associate with audio.) The area of concern is the loss of separation in the spatial-axial patterns between the Left-Front/Right-Rear and the Right-Front/Left-Rear channels.

(Continued on Page 6)

# **Indecency Processor**



No, this product doesn't remove naughty words, but if you do run a profanity delay or simply have a buildup of digital latency, talent can't listen to the processed air signal. Instead, their feed is probably direct from the console. Compared to the air sound, this can seem weak, dull and lifeless.

Our Model 255 Triband Spectral Loading <sup>114</sup> processor has zero delay and can deliver a dense, tight, and punchy 'broadcast' sound to headphones and control room speakers... a sound you can't achieve with a general-purpose "utility compressor." Other 255 applications include the program feed to telephone hybrids and IFB processing.


Give talent and other house feeds a sound that's closer to your air sound. See your preferred equipment supplier for a demo of the 255 in your monitor channel.



Model 255-\$2100

Visit www.inovon.com for full technical details

### **A Reputation You Can Trust**





ELECTRONICS RESEARCH, INC.

(812) 925-6000 | www.eriinc.com

# Commander 5 3 Modular Stereo POTS-ISDN-GSM Codec

### Introducing the all new Commander 63

At Tieline, we've taken a fresh approach to audio codec design. Now you can customize your audio codec to suit your exact needs for remote broadcasts and STLs. You only pay for what you need and we're the first to be compatible with most major POTS and ISDN codecs in your rack.

Think of the new Commander G3 as a codec foundation with two expansion slots which accept your choice of POTS, ISDN and GSM modules. You simply buy what you need.

The range of modules together with the Commander G3 can deliver your choice of 15kHz mono over POTS. 15kHz Dual mono and 15kHz Stereo over POTS, Mono/Stereo over ISDN and between 7.5kHz and 15kHz over GSM wireless networks depending on your service provider.

The new Tieline Commander G3 is simply the world's most powerful, flexible and customizable codec. It's even compatible with your Comrex\* Vector, Matrix, Blue and Musicam Liberty POTS codecs.

For the complete list of features and specifications of the new Tieline Commander G3 please visit www.tieline.com/rg

Hurry, free demonstration Commander G3's are limited. Call you favorite broadcast dealer or call us at 800-780-4750 to book your free demo.



\* Comrex and Musicam are registered trademarks of each respective corporation

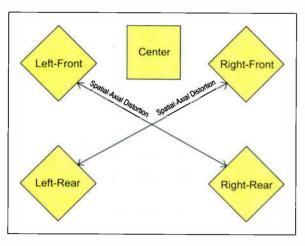
Call: 800-780-4750 www.tieline.com/rg

# **Distinct 5.1 Surround Audio**

A Life Saving Injection for FM Radio

Continued From Page 4

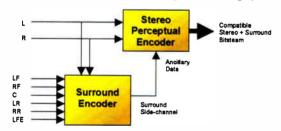
Audio signals along these two axes will tend to bleed into one another. This diagram illustrates:



The arrows correlate to the paths of perceived multi-channel artifacts. They are heard as false spatial cues and lost separation.

The alternative surround methods employing watermarking will not offer much additional benefit than matrix systems. The reason is a watermark function can not contain the needed data payload to properly manage all of the audio channels over the entire spectrum. There will be aural compromises, especially in separation and placement, sort of like lipstick being applied to the withered old lips of the failed 70's vinyl quad schemes.

This is one reason the 70's era matrix systems did not catch-on – they had a weird soft and indistinct quality in stereo. Clearly this is an important issue for broadcasters. With most people listening in stereo, we cannot afford to compromise our fundamental service. And that is why the FhG approach is so well suited to radio broadcast: the system does not depend upon any specific downmix procedure to work. Indeed, the downmixing process can be thought-of as a component outside of the basic spatial coding system.



Ask dad about this backwater tech!

Another problem with matrix schemes is poor surround separation. Matrix systems must mingle everything into a 2-channel signal, which is a crippling constraint on performance. They can have only a few dB separation between some of the channel pairs; even which channels get the separation is a design compromise. Because FhG's spatial encoding uses an independent digital side-channel and a modern perceptual approach to spatial cue encoding, it can always offer very high separation.

By the way, watch out for matrix demonstrations using material in one or two channels at a time. These are deceptive because a steering circuit detects this very directional condition and steers the strongest signal into the target channel, while reducing gain or providing some kind of cancellation in the other channels. (This approach is also a leftover from the 70's, having first been used in the Tate and Vario-

Matrix "logic" schemes.) In today's digital world, there is no reason we should bind ourselves to such limited approaches.

### **EXCITING AND COMPELLING**

Multi-channel 5.1 surround creates an impressive theater of the mind – something you must hear to truly appreciate. Imagine turning your Production Director loose with the power of additional audio channels on station liners, sweeps, and promos – even your commercials will sound exciting! Using surround channels offers endless creative possibilities that will stimulate live on-the-air bits, and morning show routines!

The 5.1 surround audio that accompanies DVD movies and videos has conditioned early adopters to a multi-channel world, and this is rapidly spreading to the mass audience. A common crawl on TV shows and movies is now: "This program is broadcast in 5.1 Surround Sound."

Are you aware it virtually is impossible to buy a 2-channel stereo receiver anymore? Audio stores tell me that 90% of their customers ask for multi-channel sound equipment by name. Most video and computer games now offer surround sound as well; remember we have a whole generation of young people who now consider multi-channel audio *standard*, just as this 1956 model-year writer considered stereo as a standard for so very long!

How about music? Have you heard any recent DVD-Audio or SACD discs? They will take your breath away. The re-release of many classic albums has brought new light, appreciation, and enjoyment by hearing them presented in an environment that actually draws you into the sonic experience. Getting this music on the air will make exciting radio.

Steely Dan's Gaucho, Elton John's Goodbye Yellow Brick Road, The Who's Tommy, REM's Automatic For The People, Roxy Music's Avalon, and Fleetwood Mac's Rumours are a small sampling of discs that will leave you not only wanting for more, but making a trip to the local audio store to outfit your living room in 5.1. (Even the latest Britney Spears DVD-A/SACD is incredible in surround.)

### ROLLING ALONG AND ROCKIN'

Acura, Cadillac, Volvo, Mercedes, and Lincoln have already announced 5.1 surround with DVD-Audio/SACD players in their up-scale 2005 models. As happened with FM Stereo, soon this will work its way down to all models; the auto industry is moving this way because consumers want it.

Thus, radio broadcasters *must* migrate into the surround world, or they will get left behind. Remember: AM became a stepchild once FM stereo was universally accepted; all of terrestrial radio is now at risk due to the advancement of surround technology because the consumer has more exciting alternatives for their listening, and many involve surround sound.

Of course, to remain interesting to consumers program content needs to be compelling as well – that is a given. But now we have got a technical reason to get excited about radio again, and it will inspire new and compelling programming – just as FM stereo did when it was a fresh technology. This is what it will take to motivate the average consumer towards HD Radio, their vehicle to hearing exciting radio once again.

As an industry, we need to adopt the following mindset: Create enough of a "WOW!" factor in the mind of the consumer that it compels them to purchase a digital radio. The HDAM system offers that "wow" when comparing the HDAM signal to conventional AM audio; distinct 5.1 audio puts the "wow" factor into the HDFM system, creating the opportunity to win back lost listeners.

### WHAT'S NEXT?

If you are now convinced, you are probably wondering, "OK Foti, so what's next? When can I crank out this cool excitement you have pondered about?" For this to happen, only a few key people need to hear and act on this: the record labels, radio executives, iBiquity Digital Corporation, and the receiver manufacturers. Like I said, a few key people.

We need the record labels to provide the 5.1 content. This should not be hard; a lot of surround is already available, and with the incentive of radio's promotion capabilities, all new releases should be in surround format, as well as stereo. Just think about those vaults filled with multi-track master tapes of classic recordings that can be remixed into 5.1 and rereleased again. The artists and record labels stand to make millions on the re-issues alone!

The record labels win, as they have a new revenue source from material they already have, similar to the introduction of CDs. This creates a general excitement involving a new music format drawing people back to record stores. DVD Audio and SACD multi-channel are ready for consumers now, but record labels need radio to help them promote these new disks. This is a no-brainer. As Nike would say, "Just Do lt!"

(Late Note: At this was written, we have opened discussions with TM Century about creating 5.1 libraries comprising the top 1000 titles in each radio format. This would immediately help jump-start the ability to launch 5.1 programming, while the labels get online with new and re-releases.)

### **BROADCASTERS' TO-DO LIST**

Radio broadcasters need to perform two significant functions: Adopt this tech by installing it, and then promote the heck out of it! Remember how many station ID's used to say something like "101, WMMS, FM-STEREO!" That was how radio subliminally conditioned us to "stereo."

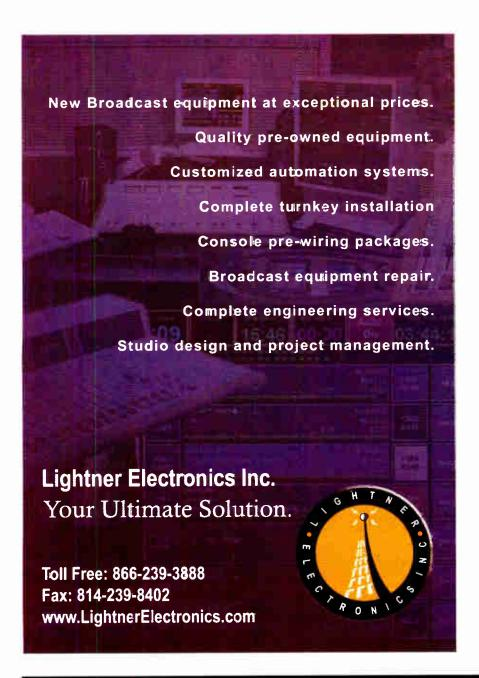
Now it is time to re-enact that discipline again: "100.7, WMMS, FM-SURROUND." Radio can easily tie in with audio stores to promote surround sound. Live remotes from audio outlets, radio give-aways, along with advertising will help tell the story so consumers will have a "top-of-mind desire" for digital surround radio.

Steve Davis, Senior VP of Technical & Capital Management with Clear Channel is an example of someone who "gets it." He recently said regarding 5.1 for radio: "The biggest breakthrough will be 5.1 surround sound using 1BOC or similar digital technology. To compete with new methods of delivery, especially the ubiquitous DVD, 1 believe 5.1 will be key to radio remaining competitive, both in the home and in the car. Consumers have grown to expect this level of quality."

You may be wondering about the technical infrastructure. Yes, your facility will need to be upgraded to surround, but adding distinct 5.1 audio is not the challenge that FM faced when it rolled out stereo in 1961.

While it would be understandable if you were thinking this would require triple the audio channels around your facility with more cabling, switching, and routing, adding multi-channel audio actually is as easy as CAT5. Adding more channels to a network based router and cabling installation is done mostly by changing the software of the system, at very little incremental cost compared to stereo.

(Continued on Page 8)



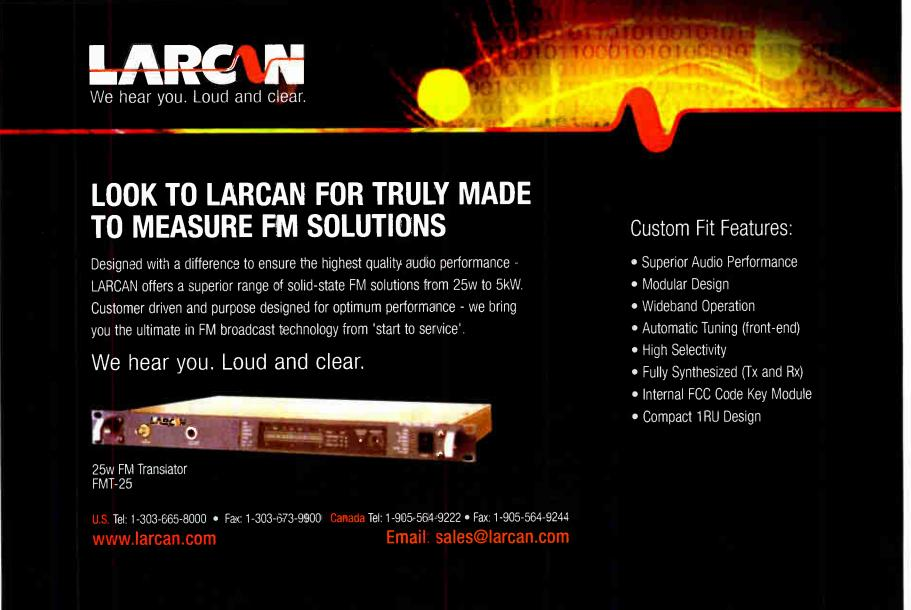


You've got to check out our new ComPack - Universal Telecom Interface and RemoteMix Sport, our most popular broadcast mixer. Both ComPack and RemoteMix Sport interface to PBX systems, cell phones, and analog lines for true flexibility. We also offer a full line of passive interface tools like the Daptor Two - Wireless Phone Audio Interface.

Data sheets, specs, prices all at www.jkaudio.com

### JK Audio

 $800\text{-}552\text{-}8346 \hspace{0.5cm} 815\text{-}786\text{-}2929 \hspace{0.5cm} \text{fax} - 815\text{-}786\text{-}8502 \hspace{0.5cm} \text{info@jkaudio.com}$ 



# **Distinct 5.1 Surround Audio**

A Life Saving Injection for FM Radio

**Continued From Page 6** 

The same is true for delivery systems. Modern consoles use the surface + engine configuration, so existing surfaces might well be connected to upgraded engines. For more information on an innovative networkable solution, check out: www.axiaaudio.com.


### SINGLE 5.1 METHOD PREFERABLE

iBiquity, the creator of the HD Radio system, needs to adopt a standardized surround transmission system. As I said earlier, only one surround technology is capable of faithfully reproducing the sound field without degrading both the surround effect and the conventional stereo signal: the coded-discrete system from FhG/Agere.

Contact iBiquity and lobby them to select one single system, as this will hasten the acceptance of this exciting tech. There are other proposed methods out there, but iBiquity has been reluctant to endorse a particular system out of risk of offending the others. Still, the fact is that *all* the others offer degrading performance to both the surround and stereo performance. So get iBiquity off the fence to get this going and make sure we launch surround on FM with the best tech possible.

The last group of people we need to convince are the receiver manufacturers. If the record labels and radio broadcasters are on-board, then the receiver folks will

follow. They stand to sell more speakers, amplifiers, and radios – a win all the way around for them.



The FhG/Agere system will appeal to the manufacturers because MPEG standardization means the tech will be universally available to all manufacturers at a reasonable cost. By contrast, the alternative methods are proprietary and thus worrisome for the manufacturers. One of the reasons MP3 has grown so fast is that it is an open standard, available to all.

### **MAKING IT FUN AGAIN!**

All this makes sense does it not? So, are you with me? Just think: we can actually inject life back into radio – make it fun and exciting again! I am hearing a line from that wonderful movie Field of Dreams: "If you build it, they will come." We are losing listeners to many alternatives, a trend that will continue if we do not act.

We have a chance *now* to breathe new life into our medium. Finally, a killer app and a compelling reason for listeners to buy digital radio receivers, and a new reason to listen to radio again. Hopefully you are now jazzed with this excitement.

In closing, broadcasting needs to evolve with the changing world, instead of maintaining the status quo. As my buddy Scott Shannon used to say on the Z-100 Morning Zoo, "If it is too loud, you're too old!" Well, we need to inject life back into radio. Adopting distinct 5.1 audio is just the right dosage of audio channels to excite the patient. If we follow this suggested path, it's quite possible radio listeners will remember another great slogan from Z-100: "Lock It In, and Rip The Knob Off!"

HD Radio is a registered trademark of iBiquity Digital Corporation.

Frank Foti is the driving force behind the Omnia Audio Processor, among other products. Learn more about distinct 5.1 multi-channel audio for HDFM, or share your views, by contacting Frank at Telos/Omnia/Axia:(216) 241-3343. Email: frank@omniaaudio.com

### Have Something to Say?

Sign up now for the BROADCAST mailing list:

www.broadcast.net/mailman/listinfo/broadcast







Newly manufactured tubes are now produced by Econco in Woodland California

ECONCO 1318 Commerce Ave., Woodland, CA 95776 Phone: 530-662-7553 Fax: 530-666-7760 Toll Free: 800-532-6626 Website: www.econco.com

# The Radio Guide Tech Initiative

As announced at the NAB 2004 Radio Show, **Radio Guide** magazine has embarked on a **Tech Initiative** to encourage the sharing of technical knowledge and experience among the engineering community.

As part of this outreach to encourage information sharing, a number of manufacturers have already contributed over \$15,000 of gear, to be awarded to the best submissions. Some of the items include:

Audion Labs VoxPro Digital Audio Editor
Broadcast Warehouse DSP-X Digital Processor
Comrex DH-20 Digital Phone Hybrid
Henry Engineering Studio Drive Mixer

rfSoftware rfInvestigator (full package)
Orban Optimod 1100 Processor Card

What we are asking is for you to share your Tech Tips, User Reports and War Stories as well as longer articles on topics that interest you, from studio construction or renovation, to transmitter site maintenance, or the way in which you research new equipment purchases.

Do not worry about being a perfect writer; we will help you get it done. And besides the personal satisfaction of "giving something back," you will earn recertification credits from the SBE, a check from **Radio Guide**, and the chance to receive one of the special awards.

More details will appear here. In the meantime, please address any questions or submissions to Editor@radio-guide.com.



















# Cam-D™

(Compatible AM-Digital)

The new Hybrid Digital solution for modernizing AM Radio.

Lets you enjoy full fidelity 15 kHz AM Stereo.

plus

The latest version of POWER-side™ extends your coverage.

... plus

Provides Digital Data Flow as fast as you can read it.

All within your legal bandwidth with no increased interference, even to your first adjacent channel neighbors.

And, your station sounds better - even with existing radios.

Of course, like all KCI products Cam-D™ "is not afraid of the dark."

### KAHN COMMUNICATIONS, INC.

338 Westbury Avenue Carle Place, New York 11514

New York City Office 212-983-6765

# Keeping the Technical Operations Legal

by Alan Alsobrook

[ST. AUGUSTINE, Florida-September 2004] More and more these days with engineering time being spent elsewhere, the technical operations seem to get ignored or receive just enough attention to keep the station on the air. Unfortunately the FCC does not consider how much time the engineer had to spend getting the LAN back up or making sure the remote did not have any problems when they come to visit.

This article should serve as a reminder of what we need to be doing at, and for, our technical operations areas. I will forewarn you: you are about to hear those dreaded words again — logs & records. It cannot be stressed enough about keeping your paperwork up to date.

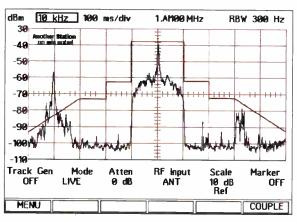
By the way, there have been a couple of changes to the Station Checklists issued by the FCC. Most of them are minor, but we would like to bring your attention to a few of them.

One new item specifies a visual check of your ground system. What will be looked for on a quick visit is that all of your radials appear to be intact and that they are properly buried as per your station license. If your license specifies a buried ground system then you should not have any radial wires showing above ground.

### WHERE'S THE PROOF?

For AM stations, checklist items 77 and 78 relate to the required emissions "proof"—or more accurately, the Equipment Performance Measurements (EPM)—including the NRSC measurements (conducted annually, not to exceed 14 months, as per 73.1690). The purpose of the NRSC measurements is to show the station is in compliance with a curve that reduces potential interference with other stations.

These measurements must be made with a swept frequency RF spectrum analyzer or, alternatively, other specialized receivers or monitors with appropriate characteristics, provided accuracy can be compared to measurements obtained by using a calibrated spectrum analyzer. The mask essentially shows the station is down by 25 dB anywhere over 10.2 kHz from the carrier. As the following picture shows, the further away from the carrier, the greater the required attenuation of the signal.



**Typical AM NRSC Plot** 

If you are going to take these measurements your-self, you will find it is not all that difficult. You will need to have a spectrum analyzer with a resolution bandwidth (RBW) of 300 Hz or less. This is an area that trips up some engineers; during inspections I have run across quite a few measurements that have been made with equipment not meeting this FCC specification.

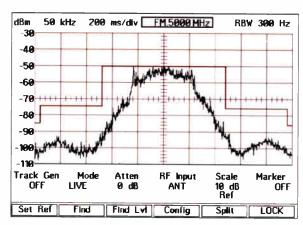
When checking harmonic and spurious emissions, the FIM-41 is usually the best receiver for these measurements. However, some stations' 5th harmonic is

outside the range of an FIM-41. If this is the case, it is customary to use a communications receiver to ensure the absence of spurs and harmonic emissions above 5 MHz. Be sure you double check any spurs you think you see; make sure you are not detecting "phantom" spurs, created by main carrier overload in the receiver.

If the station operates in different modes, an additional NRSC measurement must be made for each mode. The EPM also must be signed and dated by the qualified person performing it, and retained for two years.

### **FM DATA**

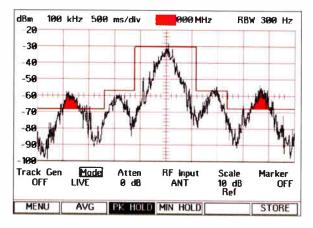
FM stations also need to have an EPM done whenever they install a new transmitter, add an SCA, add stereo, or modify the transmission system or transmitter as allowed in 73.1690. There have been some people who presume a new transmitter arriving with factory test data is sufficient to meet the requirement; this is *not* the case.



A Typical FM Spectrum Measurement

Just as with the AM EPM, the FM EPM requires all emissions to be within a specified "mask," along with a check for excessive harmonic and spurious content.

The Rules specify this must be done "Upon Installation." While it is not specifically stated in the Rules as mandatory, it certainly would be a very good idea to take these measurements on your station after changing the exciter. Changing of the exciter could be considered a change to the transmission system; also, exciters can easily cause an FM station to fall far outside of the allowed bandwidth, as shown by the following screen shot.



This is an example of an actual exciter malfunction.

Notice the spurs created on each side of the main carrier. This sort of situation can also occur after the transmitter has been in operation for some time, if your exciter develops internal problems from dried out electrolytics or other component failure. For this reason, I always recommend periodic spectrum checks of any FM transmitter even if it is not required by the Rules.

### SOME BASIC INSPECTION POINTS

Now let us consider some basic questions any inspector – whether from the FCC or the AIP – will ask about. First, what is your transmitter output power? Rule 73.1560 states it must be between 90% and 105% of your authorized power. This means you should know how to accurately determine your power output, whether measuring it directly, or using the indirect method.

Most AM stations use the direct method. For this, you will have to know the resistance at the point where the ammeter is in the circuit (and just where is that antenna resistance documentation?).

Use the formula P=I<sup>2</sup>R to determine the operating power. This should be done with an unmodulated carrier for the most accurate results.

To use the indirect method, you will need to know the efficiency factor for each transmitter, and how it was determined. Most often this is obtained from the factory test data, if it was taken at the current frequency and operating level. If you do not have the factory test data, check with the manufacturer. Most of them keep the information on file, even a decade or more later.

If the factory test data is not available, or you are operating at a different frequency or power than when the transmitter was manufactured, you can use the transmitter efficiency found in the transmitter service manual (73.267 (c) (3) (iii)). It is a good practice to verify the efficiency periodically. Verify the front panel meters are properly zeroed, and appear to correctly indicate normal parameters. Then operate the transmitter into a known load using a calibrated line meter (FM) or calibrated current meter (AM) to determine the operating power.

There are a few exceptions to operation with indirect power; some transmitters do not have sufficient parameters metered. Those manufacturers normally will supply an FCC exception letter, which you should keep with your records.

Another point to consider: on many FM licenses, the transmitter power output section has the phrase "as necessary to achieve proper ERP." If you have a license like this, it places an extra burden on you to have the complete calculations to determine your TPO readily available for an inspector, so they will know what your TPO should be. If you do not have this information on hand they may decide to recalculate and come up with a different number and find you in violation.

### KENNETH, WHAT'S THE FREQUENCY?

During an inspection, you may or may not be asked about the actual carrier frequency of the station. (The FCC tolerance is 20 Hz for AM and 2,000 Hz for FM stations.) However, it is your responsibility to know *exactly* where your station is on the radio dial.

If your AM should get off frequency you are sending a big red flag across the country that you are operating illegally. There is nothing so obvious as an AM at night that is about 300 Hz (as an example) off channel. All over the country, even in areas your station has never been heard, a 300 Hz tone (the error frequency) is created that is quite annoying to listeners in all areas affected. An FM station is a bit trickier; it can slide off the channel and you might not know it until someone with a badge comes knocking at your door.

Your best protection for this is to check your station's frequency at regular intervals, using an accurately calibrated meter or an outside measurement service (see Burt Weiner's article on page 12). Interestingly, I have noticed many TV stations here in Florida – especially on the Gulf Coast – are using GPS receivers for their master oscillator to prevent the picture from rolling when interference is received from across the Gulf. Of course, this also requires the interfering station uses GPS as well. Whichever system you use, be sure to log the information.

In a future article, we will focus our attention on the antenna and station signal.

Alan Alsobrook is a contract engineer in St. Augustine, FL, when he is not out inspecting stations for the Florida Association of Broadcasters AIP. You can contact Alan at aulso(a bellsouth.net

# Small Package... Big Performance!



### What Could You Do With 1.8 Watts?

Plenty, if it's a Decade FM-850.

FCC Certified, the FM-850 is a 1.8 watt exciter/transmitter which can be used as a first stage exciter, a low power translator or use with leaky coax for controlled radiation in a defined area.

Only one rack space will be required to mount this versatile exciter/transmitter. Consider buying one as an emergency back-up exciter. Have multiple stations? No problem. The FM-850 easily tunes across the broadcast band right from the front panel with a stability equal to or greater than .0008%.

Order the stereo version and you'll be amazed at the separation greater than 45dB. Please call us or go to our web site for further

### **Decade Transmitters Inc.**

3232 Richard Street. Sherbrooke, Quebec, Canada J1L 1Y2

Toll free (Canada-USA): 1-888-428-4323 Tel: 1-819-563-4323 Fax: 1-819-563-3244 http://www.decade.ca

**US Sales: Erickson Broadcast Service** 1-888-830-8223 www.EBSradio.com



# Reduce Your Work Load Save Time and Money With SCMS!

- ♦28 Years of Personal Service Experienced Technical Staff
- ❖New & Rebuilt Audio & RF

Mid-South Sales: Bob Mayben Voice: 877-391-2650

Central Sales: Bernie O'Brien Cell: 731-695-1714

West Coast Sales: Doug Tharp Sales: 866-673-9267

Mary Schnelle Sales: 1-800-245-4307

South-Atlantic Sales: Art White Sales: 770-632-1295

Jim Peck Sales: 315-623-7655

North-East Sales:

Mid-West Sales:

- ◆Extensive Rental Fleet ❖Rep for 600+ Companies
- Trade-ins Welcomed

### **CORPORATE SALES OFFICE** Pineville, N.C.

Call: BOB, MIKE, ERNIE or MATT

Toll FREE 1-800-438-6040 1-704-889-4508 Fax 1-704-889-4540 e-mail sales@scmsinc.com



# **AM Ground Systems Co.**

**Ground System Construction, Evaluation & Repair** 

1-877-766-2999

## www.amgroundsystems.com

- Has your station lost coverage over time?
- Is your AM ground system over 30 years old?
- Do you have a new CP or are moving transmitter sites?
- Has your ground system been damaged or vandalized?
- Is your base impedance or directional pattern unstable?
- Just wondering if you are getting all of the range your station is

If the answer to any of these questions is YES Call today for a free construction, repair or evaluation quote.

> Reliable On-time Installation **Quality Workmanship Tower Tune-up** Free Budgetary Estimates & Quotes

# BALSYS

Balsys provides any combination of turnkey, project oversight and coordination, or individualized services on a nationwide basis.

- Workflow & Systems Analysis
- Equipment Recommendations
- ☐ Furniture Design & Fabrication
- Wiring Design
- ☐ Prewiring & Test
- ☐ On-Site Installation & Test
- Training
- Studio Facilities
- Technical Operation Centers
- AM & FM Transmission Sites
  - Prefab Buildings
  - Towers & Antennas

### Studio Installation **Studio Furniture RF** Installation

A unique combination of technical design and installation services with custom furniture design & fabrication, provides full service capabilities that assure new construction efficiency and quality as well as expansion of existing facilities at affordable cost.



Balsys Technology Group, Inc. Balsys Wood Arts, Inc.

> 930 Carter Road #228 - 232 Winter Garden, FL 34787

> > Tel: 407-656-3719 Fax: 407-656-5474 sales@balsys.com

www.balsys.com



# How Frequency Measurements Benefit Your Station

by Burt Weiner

[GLENDALE, California - September 2004] Since the FCC removed the requirement that stations log and verify their frequency daily, many stations have actually operated for years without ever checking their carrier and/or subcarrier frequencies. After all, with digital carrier generation, everything is much more precise than during the days of heated crystals that multiplied their fundamental frequency nearly 1,000 times to reach the station's operating frequency.

### STUFF HAPPENS

On the other hand, experience clearly demonstrates that stuff happens and transmitters may indeed slide "out of tolerance" if they are not watched regularly. For example, not long ago an FM station was found at nearly 50,000 Hertz off their assigned frequency. The station had not even noticed, as digital receivers had no problem following the station. Fortunately the problem was discovered and corrected before the FCC discovered it.



### This something you definitely do not want to see!

Then there was the station whose listeners called in saying they could not receive it on the normal channel – their digital receivers indicated they were two channels up! Obviously this was an alarming call to action. Fortunately, the station was able to quickly change to a backup exciter while a factory update was applied to the main, solving the problem.

How about this: several years ago an exciter from a well known manufacturer would go off frequency under high modulation conditions, depending on whether the front panel bar graph was set to "dot" or "continuous." It turned out that a fully lit bar graph was loading the 5 Volt power supply just enough to cause the problem.

In addition to the publicized problems of input off-set voltages with digital exciters and exciters jumping to a different channel due to dirty dipswitches, the aging of components can also lead to improper operation.

### **AVOID ASSUMPTIONS**

Just because you use the Global Positioning Satellite (GPS) signals as your frequency reference, do not assume all is well and you need never worry about being off frequency. Recently I was asked to verify the Digital Pilot Frequency of a new DTV facility. The station is required to be within 3 Hz of a specific offset; I measured them 12 Hz high. How could this be? Both their transmitter and counter were locked to the GPS reference, just as I was!

It turned out their GPS receiver was not locked due to interference to the GPS receiver at their transmitter site. However, since they were using the same GPS unit to calibrate their counter and the *transmitter*, the errors cancelled each other, leaving an erroneous "good" reading. I recommend not using the same GPS receiver as the source for your carrier and your counter. And be sure the GPS reference is indeed working properly; some GPS devices just do not tell you enough about their true condition.

While a DTV transmitter itself may be GPS referenced, the data stream may directly affect the pilot frequency's position. Recently a station had upgraded a converter at their studio. This seemingly simple change resulted in their pilot frequency moving 7 Hz outside of their 3 Hz tolerance.

With these interesting situations in mind, let us look at what you need to know.

### FREQUENCY TOLERANCES

By way of quick review, the FCC Rules tells us:

- For AM carriers, the departure from the assigned frequency may not exceed +/- 20 Hz.
- For an AM Stereo Pilot, the departure may not exceed +/- 0.1 Hz.
- For FM main carriers, the departure may not exceed +/- 2,000 Hz.
- For FM stereo, the 19 kHz pilot frequency departure may not exceed +/- 2.0 Hz.
- For TV, the visual carrier frequency departure may not exceed +/- 1000 Hz and the Aural Carrier may not exceed +/- 1000 Hz from the actual visual carrier plus exactly 4.5 MHz.
- DTV signals are held to a tolerance of +/-3 Hz depending on whether or not there is a first adjacency lower side NTSC TV station. This gets tricky at 700 MHz.

### **CALIBRATION AND ACCURACY**

Calibration of frequency measuring equipment can be time consuming. In the past it was satisfactory and accepted practice to calibrate against the National Bureau of Standards (NBS) signals by way of WWV on 5, 10, 15 or 20 MHz.

This works for typical AM, FM and VHF-TV carrier frequency measurements, but depending on where you are in the country, Doppler and other propagation anomalies can cause calibration errors by 2 or 3 parts per million. By the time you transfer this to a FM signal you can easily have an error of several hundred Hertz. At UHF-TV frequencies, the error becomes totally unacceptable.

WWVB at 60 kHz has a higher accuracy. But by the time you go through the process of calibration and maintenance you will have discovered you do not own a frequency standard, it owns you. It is a time consuming process that never ends.

With tight tolerances, particularly in the case of DTV signals, GPS is a must. With the advent of GPS Frequency and Time Standards the calibration procedure has become a lot easier, but as pointed out above, has some pitfalls. My counters are all GPS referenced, using two GPS systems monitored by a phase comparator connected between the two – it alarms if they disagree.

### FREQUENCY MEASURING METHODS

There are several commonly used methods to measure frequency. The most obvious is to measure the carrier directly out of a transmitter with a frequency counter. If you are going to make carrier measurements at an AM transmitter it is best to measure from a pre-modulated stage; some AM transmitters even provide a "spigot" ahead of any modulated stage.

Measuring a stage after modulation can produce false readings because frequency counters count the number of pulses they see in a very exact window of time. High negative peaks can cause the incoming carrier or pulse train to momentarily drop below the threshold level of the counter and miss some pulses, resulting in an erroneous reading on the low side. If the threshold is too sensitive, a counter can sometimes count stuff in the upper and lower sidebands in addition to the actual carrier frequency.

Some other interesting problems come into play when measuring the frequency of an FM carrier. Almost all current exciters are direct FM devices where the audio modulates a FMO (Frequency Modulated Oscillator), corrected by some form of AFC. While the exciters are usually "phase locked" to a crystal reference, they are not "hard locked" to that reference. As a result, the AFC circuit has to keep chasing the oscillator around due to modulation and try to corral it back to where it belongs. This can be seen on a spectrum analyzer or by looking at the AFC correction voltage applied to the FMO with a DC coupled oscilloscope.

One other problem when measuring an FM carrier under modulated conditions is that instead of measuring what is supposed to be the carrier "at rest," you are really measuring the "center of modulation." This is the reason the FCC wants to measure FM carriers without modulation.

### THE PREFERRED METHOD

The most reliable method is called the heterodyne method. It affords the best confidence with extreme accuracy as well as being the easiest off-air method for both strong and very weak signals. Because I am seldom at a transmitter site to make carrier frequency measurements, I normally use this method. For heterodyne frequency measurements you basically need three things: a detector (receiver) with a good zero-beat indicator, a stable transfer oscillator to accurately zero beat signals and an accurate frequency counter to measure the transfer oscillator.

In the heterodyne method the transfer oscillator is adjusted to an exact zero beat with the carrier. The transfer oscillator is then counted with the frequency counter to determine the carrier frequency. The heterodyne method can also show you problems not visible with a counter alone – for example, one FM station was dithering about 6 kHz in frequency, near the edge of AFC lock. They did not see this because their counter was averaging the dithering.

I normally use a HP-3336B for frequencies below 30 MHz; and for frequencies near or above 30 MHz I use a highly modified Ailtech/Singer model CSM-1. The transfer oscillators are also GPS referenced but to a different system than for the counters. The transfer oscillator is also fed into an adjustable attenuator and combined with the incoming received signals at the input to the receivers.

Attenuators are adjusted to give the best ratio of signals for the most pronounced beat indication. Many times on very weak signals I find the best results are obtained by using a FM detector. With the right ratio there is a very audible square wave or switching that occurs as you approach zero beat.

Since not all signals to be measured are local, a variety of antennae and receivers are necessary. I use a Sansui TU-717, a Marantz model 707 car Stereo-AM receiver, a HP-3586B Selective Level Voltmeter, an ICOM R-7000, an IFR-1500 Service Monitor and a Panasonic stand-alone VCR tuner with a pick-off point for the 4.5 MHz inter-carrier signal. In my location, I also can hear many of the local 900 MHz STL transmitters. If I can detect it, I can measure it.



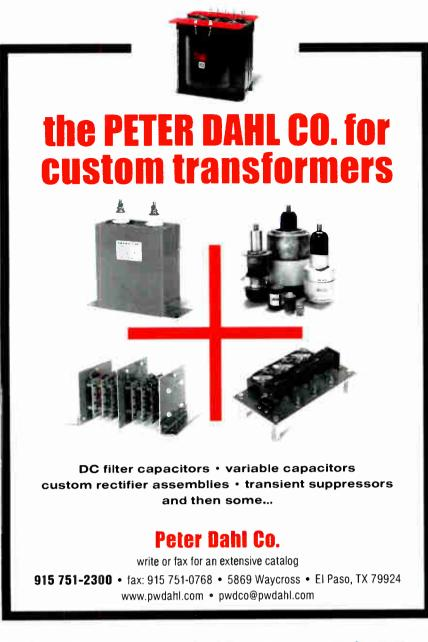
**Burt in His Frequency Measuring "Laboratory"** 

### WHY USE A MEASURING SERVICE?

While the FCC removed the daily requirement that stations log and verify their frequency, they have never removed the requirement that stations will be held continuously responsible for compliance with the FCC Rules. For many years, broadcasters have come to rely on outside frequency measurements services to assist them in maintaining compliance with the Rules

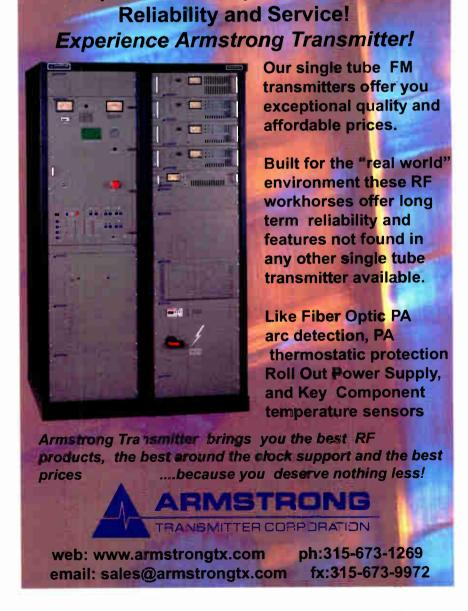
Over the years my clients have felt that it is more productive to use a reliable outside frequency measurement service on a regular schedule. This is good insurance against any unexpected "problems," and assists them in meeting their required compliance. Using an outside service also saves them from having to spend their time and manpower to make the measurements, as well as to maintain the equipment and standards necessary to meet today's requirements.

Burt Weiner Associates has been serving the Los Angeles broadcast community for many years. Contact Burt at: biwa@earthlink.net









**Experience Exceptional Quality,** 

# Practical Engineering

# **Planning Ahead:**

## Keeping Mice Out - Keeping the Station On

by Dave Dunsmoor

There are many engineers out there on their own – perhaps as an owner/operator, or even someone new to the trade. Dave Dunsmoor shares some tips based on his personal experiences to help those without all the resources of the big shops. They are all are meant to promote practical, but safe engineering. Get those jobs done, but get home safely!

[MINOT, North Dakota - September 2004] While summer is starting to turn to fall, generally the weather is still nice. The mice are playing in the fields, but soon are likely to get ready to find a place to live for the winter. Other critters will soon be doing the same. The practical engineer will plan now to keep them out of transmitter buildings, storage sheds, ATU doghouses, and even our houses and garages.

Of course, a building out in the middle of nowhere with old wooden doors and tall grass all around is just inviting mice. And mice must be among the worst nuisances with which a transmitter engineer must deal. They get into everything, they stop at (almost) nothing, they make a mess, they smell very bad, they eat wires, they are disease ridden. All in all, they are bad – bad for us, bad for equipment.

Therefore it follows that buildings and grounds that are not mice-friendly will have fewer problems with the little buggers.

### REMOVING THE WELCOME SIGN

What then is "not mice-friendly?" First of all, they do not like wide-open spaces; they prefer tall grass, short grass, stacked up junk next to buildings, and so on. They certainly do not like to cross 20 feet of open gravel covered ground to get to a building. They do not like to gnaw around a good quality steel door and steel siding to get inside. (They also do not like trying to gnaw through steel wool, or steel hardware cloth.)



### Almost like having a sign saying "No Mice Wanted!"

It might seem like an unnecessary expense up front, but the explanation you present to management should be along the lines of increased equipment longevity, outage prevention, lower repair costs, and far lower exposure of disease to the engineering staff, etc. All these points should be immediately recognizable to any good General Manager as positives for the station's business.

By the way, if good building construction helps to keep the smaller critters out, good, well-maintained fences will help to keep the cattle out. Do not forget to ensure the "bigger critters" are contained. Otherwise, they might make it easier for the smaller ones to gain access.



Finally, if you already have some "unwanted residents" at the transmitter building, you may wish to employ the tactic described by Gary Peterson in the August 2003 issue of *Radio Guide*. A proper application of moth balls will go a long way to serving an "eviction notice" to the critters.

### A CAREFUL APPROACH TO TOWER REPAIRS

Whenever you are dealing with tower repairs, there is more than just the danger of the stick coming down, and even when you plan for some problems, others can easily "pop up" and give you a nasty surprise if you are not careful.

Several years ago I ran into a situation where the tower base was gradually tilting and, despite repeated warnings, the owner was not ready to drop the tower and install a new one. Neither could I could get any tower crew interested in trying to re-align it. It was either "drop it," or "forget it, we're not interested."

The concrete tower base (sitting in about 3-4 feet of water, year round) was listing at about a ten degree angle; the tower itself was bent from vertical (at about the 60' point) over to match the base at the ground. The base insulator looked like it was about to slip out of its socket; the feed point had pulled tight and was pulling out of the doghouse. Getting into the doghouse to take antenna current readings required hip waders. It was a mess.

The owner eventually found a couple of old steel workers who said they could brace it up and make it good as new. I wanted no part of this pulling-the-base-back business, and told the owner so.

### **ANTICIPATING PROBLEMS**

However, in case things went terribly wrong while the steel workers were pulling with their cables and winches, or if the tower just dropped during the afternoon news, I persuaded the owner to install a power pole and went to work stringing up a dipole. This was a daytime one kilowatt station, so feeding this "hammed together" antenna seemed a feasible plan.



Dave Dunsmoor is shown rigging the dipole antenna.

We used some heavy wire and a center insulator, and strung it up on the pole with the help of the utility company's cherry picker. Then we went to work to match it up to the transmitter. As I recall, this took most of the afternoon and well into the evening.

I set the power to about 200-300 watts and ran it into a 160 meter amateur antenna tuner, and then to the dipole. After cutting and tying the ends, checking the VSWR, then cutting some more and checking some more, little by little we got the dipole fairly well matched. To check, we drove down the road about 20 to 30 miles and found the signal was acceptable, so now it was time to let the guys work on the tower.

### NO HURRY, JUST GET MOVING!

As we finished up, the summer thunderstorms were coming up from the southwest. At first they were still quite distant – the sky was darkening and only a little lightning poked out beneath the clouds on the horizon, so we felt there was no reason to worry. We just had to get the cable troughs covered up, tie the RG-8 carefully into place, hook the old coax back into the transmitter, and get the transmitter properly loaded and tuned. It seemed like a piece of cake.



An emergency antenna right on site.

Snap! "What was that?" Snap!! (again) I opened the cable trough cover and the RG-8 coax is snapping a good spark to ground every time lightning hits in the distance. As the storm drew closer, I started pulling the new coax out, rolled it up outside and grounded it.

The coax was just about all tied to the ground rod outside the building when the guy who was working with me said, "it's time to go now!" Lightning had struck again in the (much closer now) distance, and this time sparks jumped the guy wire insulators on the tower behind us as well as creating a large spark between the coax and ground rod on which I was working.

I have seen this particular phenomenon several times over the years, but usually during a dry wind (a snow or dust storm). The sparks that jump from the coax to ground usually are fairly low energy. But this time it was a substantial spark, and I suspect it could have done some severe damage to either me or my assistant. I (re)learned that an antenna does indeed carry energy both directions.

The moral: Remember to plan your work carefully; you will not do anyone any good if you are in the hospital (or the morgue). After all is said and done, it is just radio.

### IT DOES NOT TAKE LONG

A final story will illustrate why you should plan before you start a job, and how quickly things can go wrong. Most engineers rarely will be directly involved in the joining of metals by the application of heat and filler material (welding/brazing type repairs or fabrication), but it is an occasional task I have seen accomplished in the back room of a well-equipped transmitter shop. Personally, I happen to like working with metal.

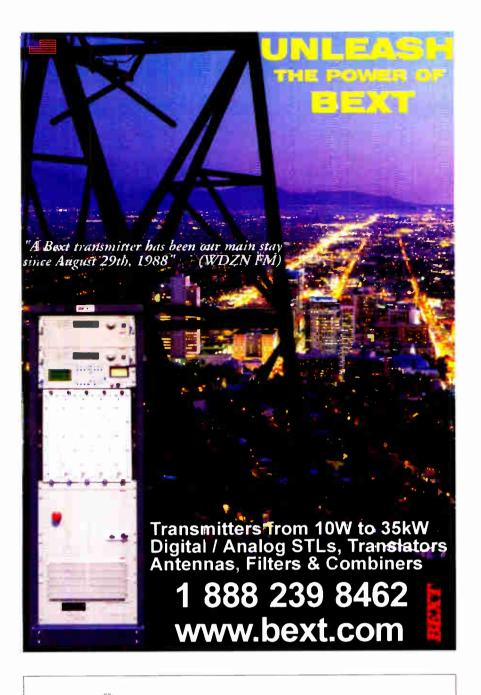
I was welding something one time, a small item held firmly in place by the metal bench vise. The shop was large enough and well lit, but had plenty of stuff to fill it up. The trouble was, I had not paid much attention to an object lying on the floor near the vise.

As I was nearing completion of the job, I heard a muffled "pop." I stopped and looked around but, seeing nothing out of place, went back to my task. Shortly, there was a louder "POP," and my hands, arms and the exposed parts of my face and neck began to burn slightly.

The object on the floor was a battery under charge, and the generated hydrogen gas ignited briefly, spewing battery acid all over the place. Twice. A quick trip to the sink got me all cleaned up. Fortunately, I was wearing goggles and that protected my eyes, but it could have been much worse.

So I repeat: think about what you are about to do, and how you are going to do it. Be safe, not sorry.

Dave Dunsmoor is a contract engineer in the Minot, ND area, as well as a Navigation/Communications (NAVCOM) ET for the FAA. You can contact Dave at: mrfixit(a,min.midco.net







### CELL PHONE INTERFACE MIXER

The FlipJack is the latest addition to the Conex line of cell phone interface products. The FlipJack is designed to interface most hand held phones that have a 2.5 mm hands-free adapter jack.

1-800-645-1061

www.conex-electro.com

- Two headphone jacks ... each with it's own volume control.
- Two Mic inputs and a seperate Line Input
- Connection To A Standard Telephone Line.
- Separate headphone cue switch for more flexibility
- Operates on "AA' batteries (Included) or external power (Optional)
- Balanced Line Level Output
- Slots for shoulder straps.
- All IC's socketed for easy maintenance
- Tuner input for off-air monitoring
- LED level indicator

1 kW

1982

**FEATURES:** 

# CONEX SYSTEMS IIII

1602 Carolina St PO Box 1342 Bellingham WA 98227 phone: 360.734.4323 fax: 360.676.4822

# Logitek Brings Flexibility to Fast-Paced Operation



### As your needs change, Logitek can change with you.

Our Numix and Remora consoles are fiexible enough to handle the pade of your facility, whether it's in a major market or a small town. On-air and production rooms, news and edit suites can all share sources from our versatile router, the Logitek Audio Engine. It's networkable to accommodate as many sources as you need to share. For your next rebuild or update, Logitek is the logical choice.

Logitek Electronic Systems, Inc. 5622 Edgemoor • Houston, TX 77081 USA 713.664.4470 800.231.5870 www.logitekaudio.com



# TRANSCOM CORP.

Serving the Broadcast Industry Since 1978

Visit Our Website – www.fmamtv.com

New Digital and Analog TV Transmitters

Send your e-mail requests to: transcom@fmamtv.com

### Fine Used AM & FM Transmitters & New Equipment

Continental 314R-1

AM Trans	1 kW 2.5 kW 10 kW 50 kW	1987 1999 1986 1985	Harris SX1A Solid State Harris "Gates 2" Solid State Harris MW10B Continental 317C2 Harris MW50C3
4	50 kW	1986	Nautel AMPFET 50 Solid State
FM Transmitters	1 kW 1.5 kW 3.5 kW 3.5 kW 10/12 kW 20 kW 25 kW	1998 1987 1988 1992 1980 1978	Harris Quest Solid State BE FM1.5A BE FM3.5A Harris HT3.5 CCA 12,000E Collins 831G2 CSI T-25-FA (amplifier only)
2	25 kW 30 kW	1982 1986	Harris FM25K BE FM-30A
_	50 kW	1982	Harris Combiner (w/auto exciter-transmitter switcher)

### **Used Misc. Equipment**

BGW 85 Audio Amplifier BE FX-30 FM Exciter Crown D-75 Audio Amplifier Audiometrics Stereo Distribution Amp Continental 802B Exciter Belar AMM3 Modulation Monitor Harris Digit 2002 Exciter
Moseley Remote Controls
Potomac AM19 Phase Monitor, w/sampler
Potomac 1901 Digital Phase Monitor, 2-tower
Sola Voltage Regulator, 60 Hz 1 KVA s-phase
And Much More ............

New - Denon 720R Cassete Player

PO Box 26744, Elkins Park, PA 19027

800-441-8454 215-938-7304 Fax: 215-938-7361

# Radio War Stories

### When Good DA's Go Bad

By Frank Giardina

[BIRMINGHAM, Alabama - September 2004] Nothing can turn a nice summer day into a nightmare faster than finding out that your stable monitor point readings on your reliable AM directional system have headed north. When this happens, visions of traveling miles of back roads with an FIM in tow, followed by days of adjustments, repairs and finally the infamous Partial Proof and FCC filings come to mind.

### JUST A LITTLE HIGH

While taking my monthly monitor point readings a couple of months ago I discovered one of my null points was quite high. It normally reads between 8 and  $10\,\text{mV/m}$  with a limit of 12; this time it read 22 mV/m! The other monitor points were virtually unchanged. I headed back to the transmitter to verify the phase, ratio, common point and base currents were within limits. They were well within tolerances.

This being a simple two-tower array with only two nulls, I knew any change in the system would result in all the points changing to some degree. Not only this, but the old "Don't touch anything until you have investigated everything" warning came to mind.

### TRACKING THE PROBLEM


I headed back to the monitor point and re-measured; it was still 22 mV/m. Being near a

highway in an urban area with cell towers around, I headed to the nearest cell tower (.5 miles from the point). It was about 150 feet tall with a single detuning wire on the side. Since my frequency was 1070 kHz, I knew the cell tower would be a fairly efficient radiator if not properly detuned.

Setting up my field strength meter at a right angle to the transmitter, and in line with the cell tower, I got a whopping reading off the cell tower. Immediately, I thought this would be the beginning of a long and hard fight with someone at the cell company. Would they understand my dilemma? Would they even care?

There was a sign posted on the site with a site ID number and a telephone number. I took down the info and headed to the office.

I then placed a call and found out that Sprint PCS owned it. They had a menu item for "site issues," so I left a message with the details and a call back number.




New Skirt for a Former Culprit

### **QUICK AND EFFECTIVE COOPERATION**

About four days later, I received a fax from Larry Giessman of SiteSafe. He informed me that Sprint had contacted him concerning the issue and he wanted to let me know he was

getting all the details and would shortly send me a plan of action to take care of the problem.

Larry determined the old single skirt wire detuning skirt was ineffective and the detuning unit was not designed for long-term reliability. He proposed to Sprint to install a new 3-wire skirt and new detuning box, a solution they approved.



In a very short time, Larry called and made an appointment with me to meet at the site. When I arrived, I found the new three-wire skirt installed on the tower and it was connected to a new detuning network.

The detuning system was very impressive: it was installed in a sturdy box with at least a 20 Amp inductor, a vacuum variable and a rugged are gap to cut down on lightning damage.

### SUCCESS!

Larry had just completed the tuning on the system and he demonstrated the depth of detuning by shorting out the skirt. A 34 dB change in signal strength on the FIM verified the system was indeed detuned. I headed to the monitor point in question and checked the reading. It was back to normal. My workload had just been reduced considerably.

It is good to know there are those in the cellular industry who take their responsibility seriously to see that their towers near AM facilities do not interfere.

Frank Giardina is the Chief Engineer for Citadel's Birmingham, Alabama cluster. He can be contacted at fgiardina@citcomm.com



## Big Pipe: This is not your father's STL.

Big Pipe is not just another studio-transmitter link. With scalable, bidirectional capabilities up to a whopping 45 Mb/s, you can interchange analog and digital audio, HD Radio data, Ethernet, serial data, video, and telephony via a wireless or wireline path. Scalable, flexible, and reliable, Big Pipe works just as well for studio facility interconnects and many other media transports needs. Because it comes from BE, you know that Big Pipe is designed for the realities of radio, including tight budgets and rock solid performance. Contact BE for details.



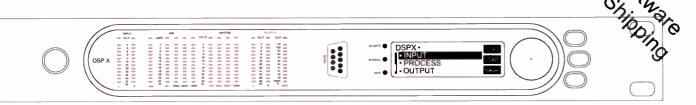


Broadcast Electronics, Inc.

4100 North 24th Street, P.O. Box 3606, Quincy. Illinois 62305-3606 U.S.A. Telephone: (217) 224-9600 • Fax: (217) 224-9607 • E-Mail: bdcast@bdcast.com

Broadcast Electronics and the BE logo are registered trademarks of Broadcast Electronics. Inc HD Radio is a registered trademark of iBiquity Digital Corporation.

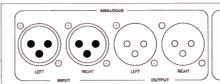


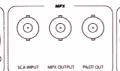


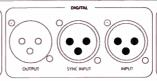
Just because its compact doesn't mean it has less impact. You're reading this aren't you!?

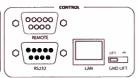
**DSPX**, the 1RU sized FM-IBOC-HD-NET processor from BW. Small box, small price, BIG sound.

Now available from broadcasters general store. For more info or to arrange a demo contact BGS on 352-622-7700













### DSPX DIGITAL AUDIO BROADCAST PROCESSOR

4 band rms agc - 4 band dynamic limiters - dual use outputs - lookahead limiting - distortion controlled clipping - composite processing - bass enhancement - rs232 and IP control real time clock for scheduling - remote trigger port - factory and user presets - dual screens - digital and analog IO - flash upgradable - much much more.

www.dsp-x.com

BW, 15 YORK RD, WIMBLEDON, SW19 8TP, UK P:+44 20 85409992 F:+44 20 85409994

# RF Specialties® Group

### "I didn't know you guys sold that!"

We hear that a lot. There's more to the name RF Specialties than meets the eye. We are not a run-of-the-mill "Box House." We offer many small items you use everyday in the operation of your station, including microphones, headphones, monitor speakers, tower lights, copper strap, audio cable, CD players, hard drive systems and more than over 300 different product lines.

Call the nearest office for more information on even the smallest items you might need. For your added convenience, check out the full line of products and detailed information on each manufacturer by going to RF Specialties.com.

We Continue to Grow for Sound Reasons!

# RF is Good for You! And the Rest of the World!

Be watching for the opening of our new International office in the Philippines.

www.rfspec.com



Sam Lane1-800-346-6434
Bill Newbrough
Matt Meaney & Walt Lowery Seattle, WA
Don Jones
Wray Reed1-888-839-7373
Chris Kreger & John Sims Kansas City, MO 1-800-467-7373
Rick Funk1-888-966-1990
Ed Young1-866-412-7373
Dave EdmistonEbensburg, PA1-866-736-3736
Harry LarkinSouthampton, PA1-888-260-9298
Sam Matthews New Ipswich, NH
Bill Hoisington

Visa and Mastercard are welcome. Offices Independently Owned and Operated.

# FCC NPRM Puts Spotlight on EAS

by Clay Freinwald

[SEATTLE, Washington - September 2004] The mystery is officially over! The FCC has released Docket 04-296. Those following this process knew the Feds had to do something with all the input they had been receiving from PPW, MSRC and others to address the short-comings of EAS. (The last revision to the EAS Rules added some new event codes and relaxed some testing issues, but clearly did little to enhance EAS as a public warning system.)

The FCC's traditional stance has been simple: EAS is a "last-ditch" system for the President to address the country in the event of a national emergency, and a system useful "on a voluntary basis" for weather, state and local emergencies. Perhaps the FCC has been surprised at the distinct lack of "volunteers" to use EAS — on the part of broadcasters as well as government entities.

Today we have a patchwork of functional and dysfunctional EAS systems – some states have none at all – a situation that has been universally criticized. It is true: EAS could be a lot better!

However, if you think the NPRM is another "warm over," think again. Anyone with even a remote interest or connection to EAS should download this NPRM and do some serious reading. As with many FCC actions, the introduction will give you great insight as to their thinking, and what EAS is likely to look like when the process is complete.

### THE FCC SPEAKS

Here are some examples of what I mean:

• The opening comments refer to the EAS as a *public* warning system, which appears to deviate from the historic FCC thinking about EAS.

- They note that citizens/public and private groups and government entities at the federal, state and local levels want more out of the system.
- They acknowledge the "permissive nature" (Federal speak for "voluntary") is not working very well.
- The FCC is already working with DHS, FEMA and NOAA on the changes.
- They are seeking input from state and local governments.
- The FCC makes it very clear that they the FCC have the authority " ... to regulate emergency broadcasting" and EAS. Quoting from The Communications Act:

"In section 4(1) there is a general grant of authority to perform any and all acts, make such rules and regulations, and issue such order, not inconsistent with the Act, as may be necessary in the execution of the Commission's functions.

Section 4(o) provides the Commission with authority to investigate, study, and propose best methods to resolve any and all problems preventing the maximum effective use of radio and wire communications in connection with safety of life and property"

### WHAT IT ALL MEANS

In a nutshell: NWS, state and local governments want a public warning system. There are very few tools out there capable of delivering what they want. Currently the EAS, in conjunction with the NWS and its NWR system, is the only game going. But we have a big problem: the very fact that broadcasters and cable operators do not have to participate severely limits the effectiveness of the system.

The NWS knows broadcasters can ignore a tornado warning or other severe weather message; state and local emergency managers know their emergency messages may not reach the public. This is a real problem, especially when the receipt of those messages could well save lives. They view EAS as something that could work, but may not. This is one of the primary reasons many governmental entities have chosen not to participate with EAS.

### **CHANGING APPROACH**

The key is to change the approach. To be truly effective, emergency messages need to reach everyone—using every communications system possible—at the same time. One method clearly under consideration by the FCC is to require broadcasters and cable operators to air certain emergency messages or Event Codes—and to bring emergency messaging into other communication systems.

The impact on Broadcasting is significant. Some feel this will be a major intrusion into their ability to make a profit by decreasing the entertainment value of their stations. Others express support, feeling they have an obligation to utilize their licenses to benefit citizens and – where possible – save lives. The FCC is likely very aware not all will embrace this proposed change and perhaps that is the reason why they reminded us of their authority.

What the FCC is asking among the barrage of questions posed in the NPRM is *how* the system will be structured. The eventual outcome will likely be a mixture of what the FCC, DHS, FEMA, state and local governments require to transform EAS from a presidential message device to a true public warning system and what responders to the NPRM have to say.

### THE NPRM AND THE SOLUTION

Does this NPRM go far enough? I feel at least two more issues need to be addressed: 1) adding Text Transmission to the EAS so announcers and TV crawls can automatically have correct information, and 2) state and local governments should establish radio Relay Networks so the "daisy chain" distribution method finally can be scrapped.

I view this process much as I would voting. If you do not vote (participate), you should not gripe when things do not turn out the way you wanted. Who should file comments? Every company or person with an interest in the future of EAS, or in creating a robust and effective public warning system. Make sure your voice is heard on Docket 04-296.

Clay Freinwald is a frequent contributor to Radio Guide. He is chair of the Washington State SECC as well as the SBE's EAS Committee, Clay is a corporate engineer for Entercom based in Seattle.

# PHASETEK INC.

# Quality

PHASETEK'S manufacturing facility and components expertise are available to design and fabricate any type of inductor or special RF component.

Our engineering and production staff's years of experience and commitment to quality are available to fill any special requirements.


# Dependable


# RELIABLE & DEPENDABLE RF COMPONENTS & PARTS

Variable & Fixed Inductors
Variable & Fixed Vacuum Capacitors
Fixed Mica Capacitors
RF Contactors
Vacuum RF Contactors
Test Jacks and Accessories
Static Drain and Lighting Chokes
Isolation Inductors
Sampling Loops
Dial Counters and Couplers
Transmission Line Terminations
Ribbon Clips and Tubing Clamps
Horn Gaps
Toroidal Current Transformers

550 California Road, Unit 11 Quakertown, PA 18951

Phone: 800-742-7383 215-536-6648 Fax: 215-536-7180 Email: kgpti@epix.net Website: www.phasetekinc.com





## **Custom Phasing Systems**

# Custom Manufactured

Antenna Phasing Systems
Control Systems
AM/MF Antenna Tuning Units
Diplexers (NDA/DA and expanded band)
Triplexers
Transmitter Combiners
Dummy Loads (with matching networks)
Tower Detuning Units/Skirts
Broadband Matching Networks
Tunable Skirt Assemblies (TSA's)
Isolation Transformers

# Experience

Phasetek's experienced staff of engineers and production personnel are dedicated to provide the broadcast industry the highest quality, custom designed phasing equipment.

# Value

### **OTHER SERVICES AVAILABLE:**

Phasing System Design Engineering & Technical Field Support AM & FM Installations.

And More!

# EAS at the Crossroads

by Tom Taggart

[ATHENS, Ohio - September 2004] On August 4th the FCC began yet another EAS inquiry, citing the tragic events of September 11th as a basis for this Notice of Proposed Rulemaking (NPRM). Ironically, the events of the that day did not trigger a national alert; yet no one would deny that the nation's broadcasters quickly relayed emergency information to the public.

Reviewing the Partnership for Public Warning report, the Commission throws out dozens of proposals. (See the FCC Daily Digest of August 12, 2004 at www.fcc.gov for the full text.) Comments are due by October 29th – you can e-file using procedure number 04-296.

Here are a few of the points that grabbed my notice.

### THE PROPOSALS

Mandatory Carriage of Alerts. The Commission proposes mandatory EAS participation, with all stations monitoring the National Weather Service (NWS) radio. They suggest the new EAS codes (e.g. AMBER alert codes) be mandatory. They ask if there should be Federal standards for activating EAS. Should Broadcasters be prohibited from originating alerts? Or should they be required to get permission from emergency management officials before transmitting alerts? Who will determine what messages we have to run?

We presently are required to carry only the EAN, the RMT, and the weekly tests. We must monitor at least two sources. However, many stations no longer monitor the NWS; they resent the many duplicative alerts and too many well-meaning but silly messages such as "don't drive through flooded roads."

Our listeners are trickling away to XM, Sirus and I-Pod. If we become "All NWS, All the Time," with new severe

thunderstorm alerts "every hour on the tens," this trickle will become a flood. Remember the little shepherd boy who cried "wolf" once too often?

State Plans. The Commission proposes requiring all states establish a "State Plan." They ask whether there should be regional or multi-state plans as well. Indeed, the Commission wonders whether uniform national guidelines would not be better than a variety of individual state and local plans

Some states have excellent plans; others have no plans at all. But a top-down bureaucracy never improved any system. The EAS people at the Commission now call themselves the "Office of Homeland Security." I smell a power grab here. If they get the power to coordinate all emergency communications, just watch how big this office will grow.

End of the Daisy Chain? The Commission questions whether the "daisy-chain" relay system is obsolete. Should they require the states to establish internal networks, either microwave or satellite, for this emergency traffic?

*EAS on Your Pager.* Should other services – including cell phones, pagers, automatic dialing services, even subscription market information services for farmers – be mandated to carry EAS?

This is a very bad idea. Pagers and automatic dialers are used to alert emergency personnel, volunteer fire departments, hospital staff, and other safety personnel. Local police rely on cell phones for secure communications and back-up when they are in radio dead zones. Tying up these systems with general "Severe Thunderstorm Alerts" may turn a local emergency into a local disaster.

Automatic Alerting. Should all new radios and TVs be required to automatically turn on when alerts are received? If so, who will program the FIPS code into these TVs and radios? The stock clerk at Best Buy? And what if people move? Who gets the blame when an AMBER alert goes off at 3:00 in the morning?

Other Languages. How do we reach the disabled and non-English speakers? Should all radio stations in areas with large numbers of non-English speakers be required to air alerts in other languages?

I fail to see the logic in requiring English language stations in Texas or South Florida to run warnings in Spanish. Presumably, people listening to an English language station understand English. Besides, who will translate? I even see the danger of a new "entitlement:" alerts in Hmong for stations in St. Paul, MN, or Hopi and Navajo for Tucson and Phoenix.

**Security.** How can we secure the EAS network to verify alerts? I hope we are not bringing back those notorious red Envelones?

*Impact on small markets.* The Commission proposes to increase fines to \$32,500 for one EAS violation, to a maximum of \$325,000 for multiple violations. This could bankrupt small stations.

### THE VIEW FROM MY WINDOW

It seems to me the Commission smells that heady Washington aroma of money and power available for the taking and they want to be the "Czar" of emergency communications. On the other hand, we could have a very effective public warning system without requiring stations abandon their programming to the Federal Government.

The NWS has the people to issue alerts 24/7; their weak link is the NWS stations. Usually fed by phone lines, NWS radio uses just seven narrow-band FM channels nationwide at 162 MHz


Congress is already considering LPFMs on third adjacent channels, so why not allot FM channels to NWS on these third adjacent FM frequencies? With limited response (5 kHz mono, using gentle pre-emphasis) they would cause much less interference than an LPFM station. But they would be *on the FM hand*, where the general public can find them or utilize automatic tuning radios for alerts.

The public then would have a choice. They could listen to NWS FM stations, receiving all the alerts – including those thunderstorm watches for 49 counties – or allow broadcast stations to be the editors or filters, relaying only alerts of immediate importance, such as thunderstorm spawned tornados.

Tom Taggart is part-owner of two FM stations in the Ohio Valley. He holds a lifetime General Class license, and is an attorney with a private practice in Athens, Ohio. His email is tptto enrekanet.com

# Superior Broadcast Products

### **TV-FM-AM Transmitters & Antennas**



### **FM** Transmitters

High Preformance Solid State Exciter and 500 watt Driver Power Levels to 30,000 watts

### **Grounded Grid Models Feature**


- · Ease of Installation
- Fast Delivery
- · Motor Driven Tuning
- Complete Front Panel Metering
- · Low Pass Filter
- Soft Start Up
- Cost Effective Pricing
- Financing Available
- LED Read out on front panel shows operating parameters

# Frequency Agile FM STL Transmitter and Receiver



Both Transmitter and Receiver \$3,500.00

### **Broadband FM Antennas**



Circular polarization - DC grounded for lightning protection - mounts directly to tower leg - Power input 4,000 watts per bay

Contact Benny Springer 800/695-7919 or Jimmie Joynt 800/279-3326

17194 Preston Rd. Suite 123-297 Dallas TX 75248

# Digital and Analog Transmitter Audio Switching Solutions, Analog to IBOC!



The AES-302 Digital Audio Switcher/DA/D to A Converter



The CDS-300 Composite Audio Switcher/DA



The CDS-302 Automatic Composite Audio Switcher/DA

Introducing the next generation transmitter audio switchers from BDI. Now you can have complete confidence in your signal path with this series of switcher/DA systems. We have composite and digital solutions for your routing and distribution requirements. If you system is all digital, choose the AES-302 to automatically switch, distribute and monitor your transmitter audio feeds. Still running an analog STL or stereo generator? Use either the CDS-300 or 302 to switch and distribute your baseband audio signals. Select one of the optional modules for the CDS series and convert your analog signal path into an AES digital output suitable for digital exciters and IBOC implementations. Visit our web site and download complete information about these problem solver products.

Broadcast Devices, Inc. Tel. (914) 737-5032 Fax. (914) 736-6916 Website: www.Broadcast-Devices.com



# Leading POTS Codecs Compared.

	Comrex Matrix	Tieline Commander	Zephyr Xport	
Audio Bandwidth @ 24 kbps	14 kHz	15 kHz	15 kHz	
@ 19 kbps	11.2 kHz	9 kHz	15 kHz	
Direct Internet Software Updates	No	No	Yes, via Ethernet port	
Digital PC Audio Input	No	No	Yes, via Ethernet port and supplied driver	
Audio Metering (XMIT/RCV)	Transmit only	One-at-a-time	Simultaneous	
Audio Processing	None	Simple AGC	Digital multi-band AGC with look-ahead limiter by Omnia	
Remote Control	No	RS-232 and dedicated computer	Ethernet via Web browser	
Auto Dial Storage	19 Numbers	50 Numbers	100 Numbers	
Frequently-Used Settings Storage	none	none	30	
Standards-based POTS Codec	No - Proprietary	No - Proprietary	Yes - aacPlus (MPEG HEAAC)	
Transmit-Receive Quality Display	No	Yes	Yes	
Contact Closures	2	2	3	
Display Resolution	120x32 LCD	120x32 LCD	128x64 LCD	
Analog Cell Phone Interface	Optional	Standard	Standard	
Mixer Inputs	1 mic, 1 mic / line	2 mic / line	1 mic, 1 line	
Phantom Power	No	No	Yes - 12 volt	
Automatic Voice-Grade Backup	No	No	Yes	
Power Supply	External	External	Internal auto-switching	
Local Mix Audio Outputs Headphone Line Level	Yes Yes	Yes No	Yes Yes	
Direct Receive Audio Output	No	Yes	Yes	
Uses ISDN at the Studio Side for More Reliable Connections	No	No	Yes - your Zephyr Xstream becomes universal POTS and ISDN codec.	
Available ISDN Option	\$850.00 (adds MPEG L3 & G.722)	\$850. <b>00</b> (adds G.722)	\$495.00 (adds G.722 & state-o the-art AAC-LI) for high fidelity and low delay)	
List Price:*	\$3,700.00	\$3,650.00	\$2,495.00	

The world's most advanced POTS codec is also the world's lowest priced POTS codec.

AUDIO | NETWORKS

\* Refers to base MSRP without ISDN option as of 5/1/04. The Telos logo, Zephyr, Zephyr Xstream, Zephyr Xport are all registered trademarks of TLS Corporation, © 2004. aacPlus (TM) Coding Technologies. Comrex, Tieline and associated trademarks are property of their respective owners. Product spefications quoted from manufacturer's most current published documentation at time of printing.

# The routing switcher gets a new twist.

(About five twists per inch, actually.)

**Everybody needs to share audio.** Sometimes just a few signals — sometimes a few hundred. Across the hall, between floors, now and then across campus. Routing switchers are a convenient way to manage and share your audio, but will your GM really let you buy a router that costs more than his dream car? Unlikely.

If you need a routing switcher but aren't made of money, consider Axia, the Ethernet-based audio network. Yes, Ethernet. Axia is a *true network*. Place our audio adapter nodes next to your sources and destinations, then connect using standard Ethernet switches and Cat-6. Imagine the simplicity and power of Ethernet connecting any studio device to any other, any room to any other, any building to any other... you get the idea.



Roaders are OK... but a network is so much more modern. With Axia, voice ins and outs are next to the audio, where they belong. No frame, no coads, no sweat.

### Scalable, flexible, reliable... pick any three.

An expensive proprietary router isn't practical for smaller facilities. In fact, it doesn't scale all that well for larger ones. Here's where an expandable

Connect eight Axia 8x8 Audio Nodes using Cat-6 cable and an Ethernet switch, and you've got a 64x64 routing switcher. And you can easily add more I/O whenever and wherever you need it. Build a 128x128 system... or 1024x1024... use a Gigabit fiber backbone and the sky's the limit.

### Are you still using PC sound cards?

Even the best sound cards are compromised by PC noise, inconvenient output connectors,

poor headroom, and other gremlins. Instead, load the Axia IP-Audio Driver for

Windows® on your workstations and connect directly to the Axia audio network using their Ethernet ports. Not only will your PC productions sound fantastic, you'll eliminate sound cards and the hardware they usually feed (like router or console input modules). Just think of all the cash you'll save.



There's a better way to g audio out of your PC. No more consumer grade // connectors with Asia your digital audio stays clean and pristine.



Put an Axia Microphone Node next to xour mics and xend preamphifed audio anywhere von need it, ovel Ethernet — with no line loss or xivpal devandation

# Put your preamps where your mics are.

Nice bonus.

network really shines.

Most mainframe routers have no mic inputs, so you need to buy preamps. With Axia you get ultra-low-noise preamps with Phantom power. Put a node in each studio, right next to the mics, to keep mic cables nice and tight, then send multiple mic channels to the network on a single Cat-6 cable. And did we mention that each Mic Node has eight stereo line outputs for headphones?

. . . . . . . . .

### Put your snake on a diet.

or between buildings.

Nobody loves cable snakes.
Besides soldering a jillion connectors, just try
finding the pair you want when there's a
change to make. Axia Audio Nodes come
in AES/EBU and balanced stereo analog
flavors. Put a batch of Nodes on each end
of a Cat-6 run, and BAM! a bi-directional
multi-channel snake. Use media converters
and a fiber link for extra-long
runs between studios —



An Axia digital andro snake can carry hundreds of channels of digital andro on one skinuy CAT-6 cable We know you're not going to miss soldering all that multi-pari...



### r<del>adio</del>.

BALSYS

Axia is already working with some great companies. Like Euco Systems, Scott Studios, Radio Systems, Balsy chonology Grup, and of course Telos and Omnia, Check AxiaAudio.com/partners/ to find out who's next.

### With a little help from our friends.

A networked audio system doesn't just replace a traditional router — it improves upon it. Already, companies in our industry are realizing the advantages of tightly integrated systems, and are making new products that reap those benefits. Working with our partners, Axia Audio is bringing new thinking and ideas to audio distribution, machine control, Program Associated Data (PAD), and even wiring convenience.

### Would you like some control with that?

There are plenty of ways to control your Axia network. For instance, you'll find built-in webservers on all Axia equipment for easy configuration via browser. PathfinderPC® software for Windows gives you central control of every audio path in your plant. Router Selector nodes allow quick local

source selection, and intelligent studio control surfaces let talent easily access and mix any source in your networked facility.



Control freaks of the world, ejoice: intelligent Asia uixing surfaces give talent samplete control of their working environment. Reconflicture studios instantly and assign often-used sources just where they're mass useful.



"This sounds expensive." Just the opposite, really. Axia saves money by eliminating distribution amps, line selectors, sound cards, patch bays, multi-pair cables, and tons of discrete wiring — not to mention the installation and maintenance time you'll recover. And those are just side benefits: our hardware is about half the cost of those big mainframe routers. That's right... half.

Once you experience the benefits of networked audio, you will never want to go back. AxiaAudio.com for details.



### A Reminder to Be Careful

By Marty Hadfield and John Price

/SEATTLE, Washington - September 2004/1t is 2:00 AM, Monday morning. The station's main transmitter is down. The problem appears to be no high voltage to the final. Unfortunately, you were out late and the unwelcome trouble call from the studio came at 1:00 AM just as you were climbing into bed, dead tired.

Having been in this transmitter before, you know all the HV places not to stick your hand. Even with some of the front panels removed and an interlock or two jumpered to aid in the troubleshooting, you feel relatively safe.

Suddenly a screwdriver accidentally drops across a capacitor, and BAM! The resulting flash and bang has you now very wide-awake—and a little seared. You can consider yourself lucky, unlike Rob Thomas.

### SAD REPORT

The Associated Press reports 39-year-old Robin "Rob" Thomas died at a tower site in Northern Colorado. According to the coroner's office. Thomas was working alone, installing a transmitter. "He apparently leaned into the wrong piece of equipment and was electrocuted," the AP stated.

An experienced engineer who worked for Sinelair Broadcasting and Entercom Communications (among others). Rob worked around the U.S. building and improving broadcast facilities. Rob was a very good, conscientious engineer who knew the dangers confronting us when working with "live" circuits.

### REMINDERS FOR ALL OF US

Rob's death is a poignant reminder of how transmitter work can be potentially lethal; adequate precautions and measured steps must be exercised at all times. It is far better to work slower and more cautiously than to suffer an accident.

These simple reminders could help save a life perhaps yours:

- 1) Whenever possible, turn off the main AC disconnect and any front panel breakers before opening any equipment.
  - 2) Put the remote control in "local" mode, or otherwise disable it.
- 3) Use a shorting stick on every exposed terminal. If your transmitter does not have one, install one now!
- 4) When reaching into equipment, keep one hand in your pocket to avoid creating a circuit path through your body. Remove all jewelry and watches.
- 5) Whenever possible, have someone with you even if not an engineer. Otherwise, have someone periodically call and check on your well-being.
  - 6) Always be careful out there!

Marty Hadfield is the EntercomVP of Engineering; John Price is an Entercom Corporate Engineer. Both are based in Seattle, Washington.

· Opto-Iso tally in record mode for on-air lights.

 One button Insert Record automatically sandwiches new audio into existing recordings.

# Things You Need to Know

/WASHINGTON, D.C. - September 2004/ If you are planning to file any applications at the FCC, you need to know several things. They may have a major impact on your filings.

### FEE INCREASE

First: newly raised FCC fees are in effect as of 8/10/04. The entire fee schedule is posted on the FCC website at http://www.fcc.gov/fees. Click on "Application Processing Fees" and look for document 04-150; the Radio fees start on page 32. Also, do not forget that errors in amounts (or bounced checks) will delay or possibly even cause your application to be returned.

### WATCH OUT FOR BAS PROBLEMS

Broadcast Auxiliary Service (BAS) authorizations need special attention. You may recall the FCC "locked down" the BAS database a couple of years ago as it was — complete with quite a few errors and a good deal of incomplete or missing information. An SBE filing was unable to get much relief from the FCC regarding the filing fees to make corrections.

Nevertheless, if your STL renewal, for example, does not contain "key data" including the Facility ID for the "Parent Station," it is quite possible the FCC will refuse to renew the license. Their position is that incorrect entries in the database are no longer an FCC problem.

By the way, if you need to license a new STL, do not forget the new Prior Coordination Notification (PCN) Rules. It can get pretty convoluted, and you may wish to check with your consultant before sending in the application.

### EAS NPRM

The recent Notice of Proposed Rule Making (NPRM 04-296) is an extensive document relating to the FCC's intention to change some aspects of the EAS operations, even making more EAS participation mandatory. See Clay Freinwald's commentary [Page 18] for other high points.

With publication in the Federal Register. Comments are due by October 29th, with Reply Comments due by November 29th. If your company wants to be heard, this is the time to speak up. Even if several state broadcasters' associations and the NAB comment, that should not stop individuals or stations from making their views known. - Radio Guide -

20GB hard drive, serial or USB port for control panel, USB or parallel port for software key

Available at all broadcast distributors. Check out VoxPro PC 3.3 at: www.audionlabs.com or call us for more information: 206 842 5202 x 204



© 2004 Audion Laboratories, Inc. All rights reserved. Audion, VoxPro PC are registered trademarks of Audion Laboratories Inc., beautiful Barnbridge Island, WA.



### Model MBC-1 Message Board Controller

- · converts status inputs to LED display data
- 15 prioritized logic-level signaling inputs
- momentary or maintained signal inputs
- fully programmable color display with graphics
- pre-programmed "starter" messages
- multiple displays from one controller

### Model ACU-1 Audio Control Unit

- 8 input by 1 output stereo audio switcher
- 8 momentary or maintained output relays
- 16 logic-level status inputs
- · silence sensing with adjustable sensitivity
- optional temperature sensing capability
- · computer controlled via "multidrop" RS-232

### Model CAS-1 Con/Air Switcher

- · eliminates delay from studio headphone monitor
- · immediate warning on air signal failure
- · adjustable EQ and compression of monitor audio
- air signal is not altered in any way
- · balanced audio input and output
- optional rack mount available



### Model TAS-1 Telephone Announcement System

- digital message storage--no moving parts
- variable outgoing message format
- inactive or defective telephone line indicator
- · resettable incoming call counter
- temperature delivery in Fahrenheit or Celcius
- battery backed AC synchronized clock









# Audio Metering –



PM-2MS - Dual PPM/Monitor Monitor Set



PPM-2 - Dual PPM Meter Set



PPM-2M - Dual PPM Meter & Monitor Set



PPM-4 - Quad PPM Meter Set



VPM-2 – Single VU/PPM Meter Set



VPM-4 - Dual VU/PPM Meter Set



VPM-4M - Dual VU/PPM Monitor Set



VUM-2 - Dual VU Meter Set



VUM-2M - Dual VU Meter Monitor Set



VUM-2MS - Dual VU Monitor/Switcher Set



VUM-4 - Quad VU Meter Set

# - Audio Routing -



SR-10 - 10 x 1 Stereo Switcher



SR-210 - Dual 10x1 Stero Switcher



SR-64 - 6 x 4 Stereo Switcher



SR-10M

10 x 1 Stereo Switcher with Metering & Monitoring



SR-201 - 20 x 1 Stereo Switcher

# **RAM** Broadcast Systems

Website: www.ramsyscom.com - Phone: 800-779-7575

# Real Job Satisfaction In Radio Engineering

by Greg Rickaby

With consolidation affecting the working conditions of engineers all over the place, many find themselves no longer enjoying their craft. Greg Rickaby contends that one's mindset can make a big difference in achieving job satisfaction.

[DOTHAN, Alabama - September 2004] Sure, I am asked to fix everything from the phone system to the front door. But I like it like that!

Sometimes it sounds like there are a whole lot of worn out Crabby Old Guys (COG) out there, with no hope for the future of the industry. "There is no respect." Mr. Dangerfield: maybe there is no respect because you give no respect!

True, with the increased workloads at many stations, more than a few engineers today really are stressed out as they search for some Holy Grail of engineering satisfaction. You know what I mean: that feeling of accomplishment when something gets fixed, brought back from the dead, or just plain works the first time you turn it on? That is the Holy Grail for engineers!

### **CHANGE OF MINDSET**

That really is what it is all about. Yes, we are all busy, and often cannot seem to accomplish more than just "putting out the fires." However, instead of moaning and groaning, "I'm an old engineer and the world of IT is swarming all around me," why not pick up a book and read, or make friends with the IT guy?

When the announcer comes into the shop and says: "Hey, Mr. Engineer, the CD player in the prod room will not play CDs," how do you respond? Do you a) Roll your eyes and moan, "I'll get to it when I can," or b)

Follow the jock into the prod room and act like you care. If you normally respond with a), it is no wonder you whine about getting no respect. You *are* a COG!

After all, he is just letting the guy whose job it is to make sure this stuff works know that it is not working. By responding positively, not only are you making him feel better, he will feel less apt to get testy with you. Remember, he needs the CD player to get his job done. If he thinks you do not care, then he thinks you are a roadblock to getting the job done.

### ARE YOU AN INVISIBLE ENGINEER?

If you are a full-time CE for a group, do you show up during normal business hours? Or are you the mysterious engineer who is only seen in the shadows of the night? Do you attempt to show up at any of the company functions? Or do you scoff at the event because you have transmitter maintenance scheduled for that night?

Yes, there is a lot going on at the transmitter site. And, no one is asking you COGs to become drinking buddies or even work 8-5 every Monday to Friday—just show your face and act like you care. Perception is realty! We always talk about the average listener; well there is such a thing as an average jock. You do not have to tell lies to the jocks or management, just make them feel like they have been heard and you have a plan for the situation.

I have worked for and with a number of engineers who only showed their face when it was an emergency. And when they did, they complained the entire time because they were busy fishing. One engineer actually said he could not come in and fix our ailing studio console because he was cleaning the mussels off his new boat. It must be nice! It is no wonder the jocks hate his guts!

### DOING WHAT IS NEEDED

Quit being a COG and remember why you chose engineering as a profession. Nobody forced you to become one. There was no dictator pointing his finger of

evil power at you saying, "You will be a broadcast engineer and like it!" This is America, home of the free. The choice is yours. If you do not enjoy it, then keep it to yourself because there are young impressionable people out here who look up to you guys. Have you ever been disappointed in your dad, mom, grandparent or mentor? It certainly does not feel very good.



Sure, before I can fix the front door I have to call a few engineering buddies to hear how they have fixed doors in the past, then make a list of the things I will need to fix it, call a few of my engineering buddies to double check the list, and e-mail the list to management. When it finally is approved I can fix the door — as long as it is after hours and on Sunday.

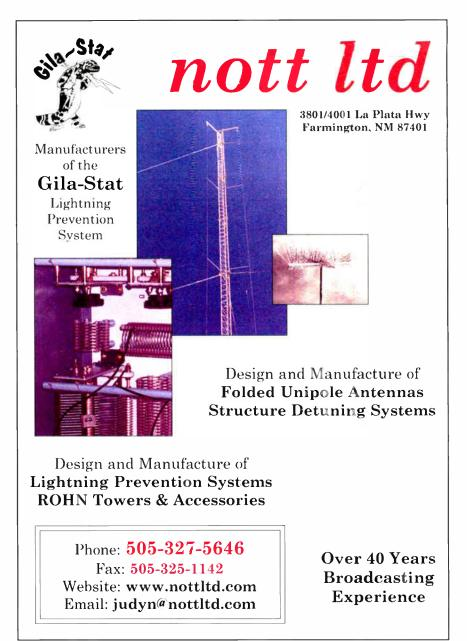
But you know what? When the front door gets fixed I feel like a million bucks.

When I got started in this business, I was told: "radio is not a job kid, it's a lifestyle!" Ten years from now I fully intend to still believe in this statement, and pass it on to others. And if there are those who no longer feel that way, they ought to give strong consideration to choosing a new and different lifestyle.

Greg Rickaby, aka "Frogman," is the Chief Engineer for Dothan Radio People's WDJR - WDBT - WESP. You can contact him at frogman@wdjr.com

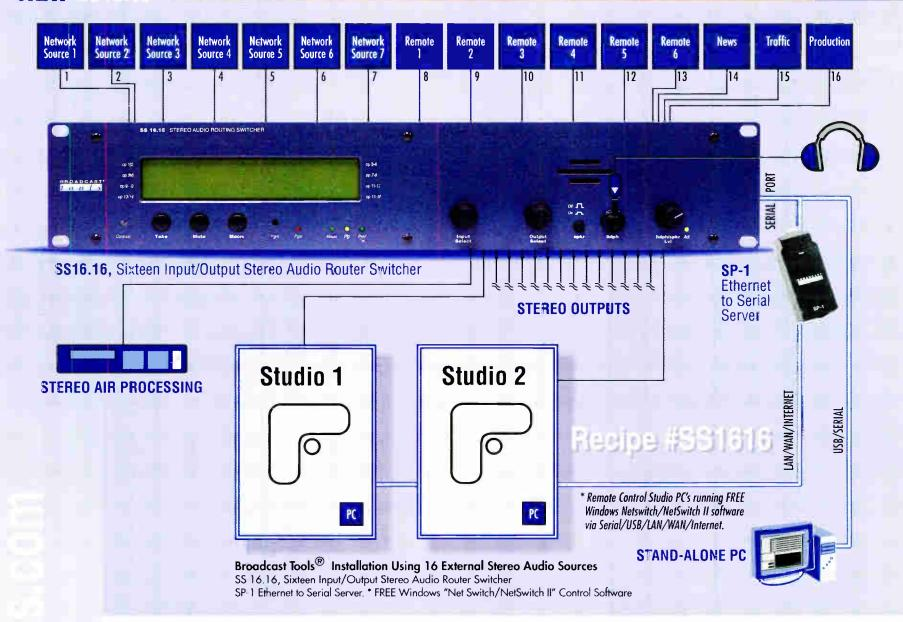


Providing Cost Effective Performance For Over 30 Years!



# SOUTHOUS COERDOOK INNOVATIVE PROBLEM SOLVING TOOLS FOR BROADCAST

NEW



### STEREO AUDIO ROUTING SWITCHER

Use the affordable SS 16.16 as a stereo analog audio router and cut costs by replacing racks of distribution amplifiers and associated equipment in your broadcast facility. For example, compare a single SS 16.16 audio router costing under \$2,600 to a typical 16 stereo source-by-eight studio facility: 16 stereo distribution amps at \$400 per unit, plus two stereo switchers per studio, at \$500 each, is \$14,400 in hardware costs alone...not to mention other costs, such as wiring, hardware and labor. With the SS 16.16 most installations require no additional wiring or hardware.

The SS 16.16 is configurable and accessible from each studio or anywhere, via the Internet using our SP-1 and FREE NetSwitch/NetSwitch II Windows OS control software. The 2-RU SS 16.16 is even equipped with a 16 GPIO port for use with automation systems.

### **FEATURES**

- Stereo routing of any one input to any/or all outputs.
- · Headphone amplifier with front panel jack and level control.
- Front panel monitor speaker with mute switch and level control.
- 40 x 4 back lit LCD display with user programmable nine character input descriptions.
- Internal audio activity/silence sensor monitors output channel sixteen.
   A front panel ACT indicator and rear panel open collector are provided.
   Sensitivity set at -34db.
- Two front panel encoder controls are provided. One each for input/output channel selection.
- Power-up selection of channel configuration, mute or last source selected
- Sixteen user configured macros.
- Most configuration options may be set via the easy access rear panel dipswitches.
- 16 input GPI port (PIP) with LED indicator.
- 16 open collector channel status outputs or programmable via burst commands.
- Multi-turn input level controls and single turn output level controls
- · Electronically balanced stereo inputs and outputs.
- Multi-drop RS-232 serial port with data activity LED.
- Multiple unit inputs may be cascaded to expand outputs.
- Depluggable screw (EURO) terminals for ALL connections.
- Logic functions via microprocessor with non-volatile memory
- External tri-voltage universal switching power supply
- 2-RU chassis



Ph: 360.854.9559 • Fax: 360.854.9479 support@broadcastlools.com www.broadcastlools.com



# Public File

### Some Quick Tips on Avoiding Pubic File Problems

By Ken Benner, NCE

[TUCSON, Arizona - September 2004] Almost any time a broadcasters' convention session discusses the Public File, my email increases dramatically. Tremendous anxiety is expressed over what normally should be relatively simple record keeping.

Under the FCC's Alternate Broadcast Inspection Program (ABIP), I have inspected hundreds of stations throughout the country. Approximately one-third of these stations cannot recall someone ever requesting access to their Public Files. Of the remainder, 99.9% are requests for the Political File by candidates trying to determine what their opponent is spending.

Nevertheless, although some bureauerats continue to try to turn the Public File into a revenue generator for their career enhancement, perhaps I can help you avoid some of the traps.

### FINES UPON REQUEST?

Often most FCC Rules come with minimal explanation – often without even the proper forms available. Exorbitant fees are charged for everything we need to do, and many things we do not even want. Stations are left to the mercy of their law firms for expensive interpretation, often with divergent implications. Sometimes it may even appear that stations are expected to self-report any – even inadvertent – violations of unclear Rules.

Furthermore, recent events have brought considerable political pressure to require the recording of everything aired. This could well add up to mandated "self-incrimination," making it easier for "Enforcement Specialists" to churn out Notices of Violation.

For example, on renewal form 303-S, Section II, Item 4, we find: "FCC Violations during the Preceding License Term: Licensee certifies that, with respect to the station(s) for which renewal is requested, there have been no violations by the licensee of the Communications Act of 1934, as amended, or the rules or regulations of the Commission during the preceding license term. If No, the licensee must submit an explanatory exhibit providing complete descriptions of all violations."

Typical was a recent memorandum distributed to State Broadcasters' Associations detailing one station's experience filing its license renewal. In vague lawyer-eez, the message implied the station faced a fine in the hundreds of thousands of dollars merely for improperly addressing an item in its license renewal form 303-S.

Such memos or speakers almost invariably fail to mention that such "... does not include 'violations' identified by the station itself or in conjunction with the station's participation in an ABIP." While it is one thing to be honest with the FCC – something we must always be – it is quite another to volunteer for fines!

### POLITICAL AND EEO TIPS

Political advertising is another example where repeatedly reinterpreted Rules make it hard for the station to know exactly what to do. Initially conceived to provide equal access to the airwaves, the whole procedure has become entangled and complexified. Now tiered (i.e. pre-emptable) rates allow candidates with the deepest pockets to buy their way into office. And the new Rules relating to Federal candidates add more paperwork.

Fortunately, I can help somewhat on this issue. One of the state broadcasters' associations has permitted me to share with you the

forms they constructed to comply with the Public File requirements. This self-explanatory form can be downloaded free at: www.radio-guide.com/political.html

Also, take a moment to review §73.2080, the Rules involving Equal Employment Opportunity (EEO) – another over-complicated Public File trap that most stations just simply shovel scads of money to their lawyers to sort out. Yet, so seriously is the FCC concerned about proper EEO compliance that a large-scale mail audit is being conducted randomly on hundreds of stations and their websites looking at EEO compliance.

However, a problem yet to be addressed is that a station can crawl through all the hoops of \$73,2080 and still discriminate freely with its hiring practices. Hence, many consider EEO a perfect example of legislation serving little purpose other than enhancing the wealth of the DC legal lobby, the whims of a special interest group or some fame-seeking congressman.

To help you see what is involved, I have arranged to post on the internet EEO forms 396, 397 and one of the previous

395-B forms the FCC is trying to get reinstated. You can grab them at: **www.radio-guide.com/EEO.html** 

Once you read it over and discuss it, perhaps your station will feel impelled to let the FCC know of your concerns.

Why do these things get adopted so easily? In general, broadcasters do not take the time to let the FCC know how these Rules will affect them. Recently, one of the state broadcaster associations requested its members to write the Commission opposing the proposed requirement to record daily broadcasts. Suggested letters were even supplied. But out of over one hundred and fifty member stations, only one station (along with yours truly) responded to the request.

How did we get to this? My friend, Harrison Edwards once wrote many years ago: "Apathy is the cancer of democracy." Do not leave these issues to the lobbyists. Let your state broadcasters' association and the Commission know about your concerns.

Ken Benner is an active ABIP inspector, based in Tucson, Arizona, Ken can be reached at bennerassociates@aol.com





# CircuitWerkes Control Solutions



### pREX Programmable Relay Multiplier & Converter

- 2 12 optocoupled inputs and 16 CPU-controlled relay outputs.
- Control any output or a group of outputs from a single contact or from a group of GPIs using logic modes like AND, OR, XOR, NOR, NAND, NXOR, Interlocked, etc.
- Dulput modes include: Momentary, Toggled, Leading or Trailing Edge, Pulse Stretching up to 45 hours, Input Debounce, Maximum Ontime, Minimum Ontime and more.
- Program or control the relays by serial port using terminal or GUI.



### REX Affordable Relay Expander/Multiplier

- The REX accepts a wide variety of input signals & converts them to contact closure outputs.
- REX's optocoupled inputs can be driven from active high or low incoming sigmals.
- Each of the six inputs controls four SPST relays for a total of 24 outputs.
- The REX features a 50-pin telco (RJ-21) type connector that interfaces directly with prewirec telco punchblocks. Type 66 telco punchblocks & cables are optionally available.



### Unattended Diai-Up broadcasts with the DR-IO

- The DR-10 is a Dial-Up remote control with telephone audio input and output for telephone remote broadcasting.
- If your automation works with satellite networks, you can use the DR-10's relay outputs to fire commercials, liners, etc.
- Use the DPDT relays to insert the phone audio directly into the program path when necessary, especially for emergencies.
- When used with our Silencer<sup>™</sup> Option, the DR-10 is the ONLY product available that will completely remove DTMF control tones from the audio path for extra clean remotes.
- ▶ Active, balanced, audio output feeds line level phone audio to your console or automation system.
- ▶ Balanced audio input lets the caller monitor the station audio from remote locations. Great for IFB, too.
- Duse the DR-10's interlocked relay mode to make a DTMF controlled audio switcher for remote monitoring or unattended audio routing in your facility.
- Special anti-fallsing filters prevent false trips during broadcasts.

Learn how you can take control at www.circuitwerkes.com



CircuitWerkes, Inc. - 2805 NW 6th Street, Gainesville, Florida 32609, USA. 352-335-6555

## Subcarrier Radio: FM's Hidden Gem

Part 1: An Old Tool Fills a New Need

by Robert Sims

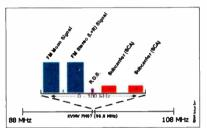
[PHARR, Texas - September 2004] It seems most of the major types of RF transmission have their own little "side opportunities." The Shortwave/Ham community has the upper and lower sidebands, TV has VSB and SAP, AM has stereo (though not widely used anymore). How about FM?

FM does have stereo, but that is taken for granted due to its general acceptance decades ago. So, at least as far as "novelty" goes, it seems like FM gets the short end of the stick. Yet, that is where perception misses reality. A technology birthed over 50 years ago is on the verge of making a comeback: enter Subcarrier Radio!

### **EXTRA PROGRAM CARRIERS**

Subcarrier radio offers today's FM broadcaster the opportunity to serve the local community with additional programming or music – up to two additional broadcast "stations" – and at minimal cost. With all of

the present day r u m b l i n g s about Digital Broadcasting (IBOC) and the possibilities of splitting it up into multiple



parts, it only makes cents (pun intended) to look at the existing and much more cost-efficient options available to broadcasters via analog subcarrier.

Though widely overlooked, radio transmission using Subsidiary Communications Authorization (SCA) subcarriers is once again getting noticed, both by broadcasters and listeners.

### EARLY SCA

Developed in the late 40's when FM radio just had not caught on yet, it was seized upon by a number of broadcasters in hopes of using the technology to generate additional revenue. The plan: use subcarrier technology to transmit "secret" programming – primarily music – that did not have those pesky commercial breaks.

Prior to this, public places of business (banks, retail spaces, offices, etc.) would play FM music over their speaker systems and, by means of tones, mute out the commercials. Given the comparatively young age of radio (and the temporary construction freeze during World War II), you have got to admit that kind of technology was pretty advanced.

Nevertheless, the FCC was nonplussed and declared the practice of muting commercials to be illegal. After all, why run the risk of Joe Consumer muting out the commercials too? Advertisers raised sufficient fuss and the FCC took action quickly. However, the brief time such an opportunity was available served to set the stage for further development of the "background" music concept.

Realizing that FM transmission by nature had a lot of unused bandwidth (FM stereo was not yet on the scene), the subcarrier concept was finalized and the FCC permitted SCA operations beginning in 1955.

### **ELEVATOR MUSIC AND MORE**

Using SCAs, "subcarrier broadcasting" became well accepted. Numerous uses sprang up, including background music with Muzak as the "power player" of the day. Other uses included Radio Reading Services for the Blind, news, stock & business reporting,

and even sports. New York State went so far as to authorize its use for carrying information and race coverage from horse tracks. FM Stereo (the stereo portion is itself a subcarrier) cut into the available space, but with a little tweaking there was still enough room for two SCA channels.

As the SCA trend gained momentum, Radio Reading Services (which were nearly all non-profit) began to lose their foothold. The FCC stepped in and issued a ruling that non-com FM stations were required to lease one subcarrier channel, at a fair rate, to a Radio Reading Service, if so requested. Though specific rate rules and non-compliance penalties were not detailed, the regulation still stands today.

With the rise and fall of trends (such as Muzak, which is now often delivered via satellite) came the opportunity for additional technological development, and subcarrier channels began to find use as data transmission facilitators. Why build new towers and design transceivers with different frequency ranges when you can just stream the data digitally in a subcarrier that already has most of the required equipment in place and operational?

Paging technology emerged and in some places latched strongly onto subcarriers. Even Atari entered the fray ever-so-briefly with an ill-fated game cartridge that contained a wireless data modem to download games via subcarrier.

While it never got off the ground, the leader of that project, Larry Karr, maintained his interest in the technology, founded SCA Data Systems Incorporated (based in Santa Monica, CA), and is now cooperating with Microsoft on project SPOT (Smart Personal Objects Technology). SPOT represents a big leap in wireless digital transmission, and while very slow in catching on, does show serious potential.

### **DEREGULATION**

But back to the recent past: as overall subcarrier use slowed, the FCC relaxed its SCA standards, declaring an end to regulation of subcarriers in 1983. The playing field was wide open and data services (specifically paging) took off. Deregulation effectively saved subcarrier.

The only rules still in place restrict the upper end of the frequency to the 100 kHz cutoff that FM broadcasters already observe (there is some "wiggle room") and require broadcasters to observe the same decency and appropriateness standards that apply to main channel broadcasting. Otherwise, the sky is the limit.

The biggest established technology to hit subcarriers in the recent past would have to be Radio Broadcast Data Systems (RBDS). RBDS provides those text

messages on the face of many new car stereo systems. Stations use them in applications ranging from



Inovonics 701 RDS Generator

simple call letter, song title & artist name display to exclusive contest announcements. Advertising by RBDS is also very close to becoming a reality.

Currently, subcarrier radio is used in many locations across the US, serving functions which include: STL Telemetry Data relay, Paging & Data Transmission, Radio Reading Services, Ambient Music, and in a few cases – including my station – auxiliary broadcasting channels. I believe this last use has the most potential for growth.

### **POSSIBILITIES**

Recently KVMV-FM, the Christian Broadcaster for whom I work in Pharr, Texas, modified our programming and eliminated most of the teaching and preaching programs from the daytime rotation. Market research, listener feedback, and industry trends all indicated our Adult Contemporary format would be better served by running solid music (and occasional short features) during daytime and moving most teaching & preaching to late night slots

What we did not want was to forget or isolate a sizeable portion of our more dedicated listeners. A solution was found using a subcarrier.

Prior to our programming shift, we had already

launched a subcarrier broadcast geared toward the younger set with content provided exclusively from the His Kids/Sonshine Children's Network. By making a one-time purchase of a fix-tuned SCA capable radio, listeners would have



something to put on for the kids that they knew would always be "family safe and friendly."

The hope behind the "one-time fee" for the SCA tuner was that, as they received a benefit from the service, listeners would begin supporting it on a contribution basis. Since we are a non-profit, listener-supported station anyway, that seemed like a natural fit.

With that experience in hand, we were ready to offer an innovative solution with a decent sound at a modest one-time fee, which would surpass the programming we had formerly carried on our main channel. The first step was procuring the necessary equipment.

### **PLANNING THE SERVICE**

Just like a "normal" broadcast, certain pieces of equipment are necessary for operation of a subcarrier. We set up an automation computer that networked seamlessly with our existing automation to facilitate sharing of music and programming. We purchased an SCA modulator that would take care of the necessary encoding, and linked that to our FM encoder so we could inject the subcarrier into the primary FM carrier.



We also purchased an SCA modulation monitor that was fed from the same source as our FM Modulation Monitor. While the monitor is not required, it is very useful for tweaking & making initial adjustments, as well as day-to-day signal evaluation. That was it. We were good to go.

(One could add equipment such as phase correctors, AGC/stereo levelers, and equalizers can be used for further processing, but they are strictly optional.)


We also keep an SCA tuner on hand to get an exact idea of what our listeners are hearing. You can take the utmost care to produce a quality product, but until you can hear it exactly as your audience hears it, you have no guarantee. Like my math teacher used to constantly remind me: "take the time to check your work. No excuses!"

In part two, we will discuss getting everything running correctly, and how your station can derive benefits from using the SCA spectrum available on your existing carrier.

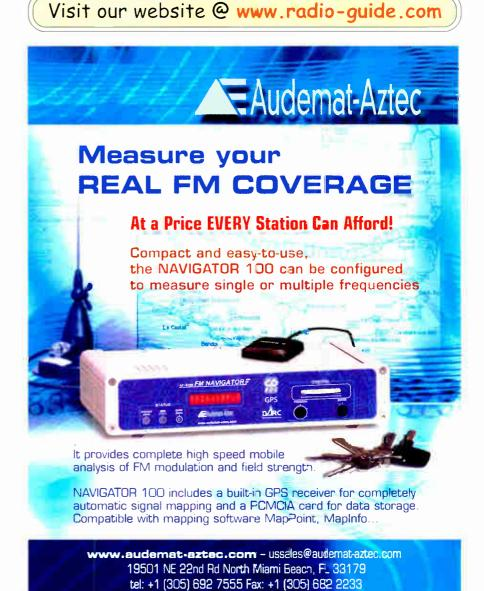
Robert Sims is a producer and the Webmaster at HCJB/World Radio Network affiliate KVMV-FM in Pharr, Texas. Formerly Station Manager of KCAS-FM in Mission, Texas, Robert is happy to respond to your SCA questions. Contact him at: rsims(a)hcjb.org







www.mcibroadcast.com



# Field Guide

# **Omni-3fm Turbo:**

Solid Audio - Modest Price

by Peter Stewart

[AKRON, Ohio - September 2004] Many stations looking to upgrade their audio processors are daunted by the costs of the "top of the line" digital processors available. And in some cases, they really may not need that level of processor, nor the price tag that goes with it.

Such stations are not in the "modulation wars" typical of some markets. They are under no pressure to be loud for the sake of being loud. Instead, they are looking for the best "bang for the buck" in getting control of their air sound, with a processor that is clean and easily adapted to their format.

### **UPGRADED MODEL**

We recently received a Beta version of the Turbo upgrade for the Omnia-3fm series audio processor. The Omnia-3fm Turbo features something new the previous versions did not have – a three-band AGC/Leveler section. This makes the Omnia-3fmt ideal for cash strapped stations needing to upgrade from an older, basic audio processor, such as an Optimod 8100, CRL Amigo, etc.

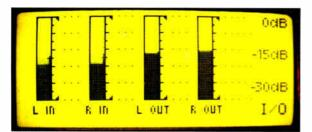


Although being a basic audio processor itself, the Omnia-3fm gives you more processing power than its predecessors. And now these new enhancements from the folks at Omnia have "turbo-ized" the unit, making it a great value among the mid-range processors.

For those of you who have not been exposed to the Omnia-3fm, its original design was a wide-band AGC followed by an EQ enhancement stage, then three bands of limiting, distortion cancelled clipping, and finally the stereo generator stage with built-in composite clipping. The composite clipping features Omnia's composite filtering to remove out of band components created when heavy amounts of composite clipping is used.

### **MAKING THE SOUND CONSISTENT**

One of the difficulties with the classic Omnia 3 was trying to maintain cut-to-cut consistency without having to use the limiters way outside their "sweet spot" operating range. What was needed was some sort of multiband AGC stage. Omnia provided that with the Omnia3 Turbo upgrade. This upgrade comes free for all existing users of the Omnia-3fm audio processor. If you are one of these users, you will want this upgrade!



I have found adding three bands of AGC allows this processor to have enough power to give a nice presence on the dial. Even running the AGC section lightly and/or with slow attack/release times will provide significant improvement, as the gentle EQ action of the multi-band AGC delivers a much improved source-to-source consistency.

### **HOW DOES IT SOUND?**

Call me a nostalgia freak, but a nice plus for me is how the Omnia-3fmt comes extremely close to recapturing the aural charm of the original Omnia-fm (now called Omnia-Classic) – and I like that! When comparing this to the Omnia-Classic, I find the Omnia-3fmt has a much better range of operation than the old classic had.

The Classic just had insufficient range to correct large level errors and an outboard processor, such as a Compellor, was needed. Not so with the Omnia-3 fmt. It has plenty of level correcting power.

The Omnia 3 Turbo comes with a full bag of tools to get the sound you want. This includes two different editing modes ("Normal" and "Expert"), which is a nice touch. The Normal mode is meant for the average processing user, and Expert mode for folks who are not afraid to dig into things and get their feet wet!

A quick warning: The Expert mode gives you the ability to adjust quite a few different parameters. If you are unfamiliar with the finer points of audio processing, I would advise you to stick to the Normal mode at first, trying out the "advanced" options cautiously, one at a time!



Normal mode consists of the following controls:

- Thunder which adjusts the "bass boom."
- **Sizzle** which adjusts high frequency components (treble).
- Thrust This is your loudness vs. distortion control.

I think these controls will get most users close to the sound they want.

### **CRANKING IT UP**

When you have access to an audio processing guru, and need to really create a custom sound, the Omnia-3 Turbo Expert editing mode has the tools you need. In Expert mode, menu navigation for adjusting the various parameters is done through a useful block diagram flow chart of the Omnia-3fmt's processing stages.



Amongst the many useful adjustments, the Expert mode features a two-stage bass EQ to separately fine-tune deep bass with "normal" not-so-deep bass, as well as a bass warmth adjustment.

The Expert mode also opens the flood gates on a wide range of adjustments on each of the AGC and Limiter systems, ranging from attack and release to "makeup gain." The "makeup gain" feature allows the Omnia Turbo to make quick adjustments to eatch quieter passages, while "remembering" where it was before, and jump back to its normal operational state when the quiet passage is over.

### **QUICK SETUP**

How was it to work with? We had no problems getting the most out of this processor on our format within one evening. Since this unit is quite a bit less complex than its bigger brothers, it was simpler to quickly get close to a sound we liked, a big plus when you have a ton of other tasks to get to around the station.

Another plus: the Omnia-3fmt also offers dual composite outputs to feed two composite transmission paths, each separately adjustable, which definitely comes in handy. In our case, our main and auxiliary STL's require different drive levels, and we were able to adjust both for correct modulation.

### RATED: A "BUY"

Overall I have to say the Omnia-3 fmt is a great audio processor for the money. It definitely gives you enough power to compete loudness-wise with the bigger more expensive boxes. Jazz, Classical, and other "purist" formatted stations may find this processor a perfect fit. And when funds are limited, it fits the bill nicely for most other formats too.

Downsides? As a three-band unit, the Omnia-3fmt does lack the sophisticated EQ correction available on the more expensive processors, to standardize a station's sound across a wide range of musical types. And this processor will only work for analog FM service. If digital transmission is on your near horizon and you will need to process for IBOC-FM, Omnia recommends picking up an Omnia-3net HD radio. At this stage of the game, I would rate it a minor issue.

In conclusion, I find the Omnia-3 fmt a much-needed improvement on the Omnia 3 design. If you have an existing Omnia-3 fm, run – do not walk – to your dealer for this free upgrade! My only question: Frank – what took so long?!

This is a worthy processor to consider in your next purchase evaluation. You will not be sorry you do.

Peter Stewart is a contract engineer in Akron, OH. Peter can be contacted via: editor@radio-guide.com



# Gear Guide: Consoles - Processing - Audio Distribution

### **Broadcast Warehouse**

Broadcast Warehouse has just released Version 2 Software for their broadcast processor, the DSPX. The DSPX processes audio for FM and digital radio services such as IBOC HD and internet streaming. The DSPX can

also process for FM and digital radio simultaneously. V2 offers users remote control via serial and TCP/IP connections. Users now also have the ability to switch presets via the



in built real time clock (day-parting). The processing has been overhauled and the DSPX is louder and cleaner than ever before.

V2 adds: Remote control from an ultra-cool Windows application. Day-parting, Analog to Digital and vice versa silence fall-back, Adjustable X-overs, Multi-band AGC window gating, Multi-band limiter delay controls, lower distortion, more presets and much much more.

Existing DSPX users can simply FLASH upgrade their DSPX by obtaining the update file from BW.

### **Broadcast Warehouse**

Phone: 888-866-1672

Website: www.broadcastwarehouse.com

### **Broadcast Devices**

The UTA-200 Utility Amplifier Series is a versatile interface and routing solution for broadcast and professional sound applications. The system comprises of a mainframe and various plug in modules which can be ordered and configured as the applica-

tion dictates. There are several standard configurations to choose from, including a 1 X f1 stereo DA, a pair of 1 X 5



stereo DA's or three LX 3 stereo DA's in the same mainframe. Analog line, microphone or digital inputs are available on all DA configurations. Other configurations include various combinations of digital and analog interface. Consumer-to-pro and digital standards conversion are typical applications. All frames are pre wired, labeled and ready for installation. Visit www.Broadcast-Devices.com for a complete catalog.

### **Broadcast Devices**

Phone: 914-737-5032

Website: www.broadcast-devices.com

### **Broadcast Tools**

Broadcast Tools\* is proud to introduce the **SS16.16**, the latest in an expanding line of audio switchers routers providing a variety of solutions for the broadcast industry.



The SS16.16 Stereo Audio Routing Switcher has capacity for 16 stereo balanced inputs and 16 stereo balanced outputs. Any one input may be routed to any or all outputs. The switcher is controlled by front panel controls and or the RS-232 port, while the source and destination is displayed on a 40x4 back-lit LCD. The optional SP-1 Ethernet interface offers software control over your LAN WAN.

The SS16.16 is equipped with a front panel monitor speaker, headphone jack and level control. All audio connections are made to removable Euro screw-terminal connectors. Free remote control software for the SS16.16 is available in both RS-232 serial USB and TCP IP, via a software download from our web site.

### **Broadcast Tools**

Phone: 360-854-9559 Website: www.broadcasttools.com

### **Henry Engineering**

Henry Engineering's new **StudioDrive PC** audio system is a broadcast audio mixer that mounts in the drive bay of a PC. It makes any PC with a soundcard into a fully integrated studio that is ideal for radio automation, PC-based edit suites, voice-over studios, LPFM, emergency studios, remotes, webcasting, and similar broadcast applications.

StudioDrive accommodates 5 inputs (1 Mic + 4 stereo

Line), via four mixing channels. There is also a built-intelephone coupler for recording from a POTS line. There are



two stereo outputs: Program is for on-air use; Record is for recording to the soundcard. The built-in Mix-minus output can be used with a telephone hybrid.

StudioDrive features a comprehensive Monitor system. You can monitor the Program output, as well as the station's off-air signal or the output of the soundcard during PC editing or production.

By adding a few peripherals, e.g. a mic and CD player, any PC can be used for live broadcasting and/or PC audio production tasks.

### Henry Engineering

Phone: 626-355-3656 Website: www.henryeng.com

### **Inovonics**

The DAVID-III from Inovonics is the firm's thirdgeneration product in the long-running "DAVID" series of budget-conscious audio processors for FM broadcasting.



The simplicity of this new design makes it exceptionally easy to set up and use. The unit incorporates gain-riding AGC, three-band 'Spectral Loading' average-level compression, and the firm's patented PIPP\* limiter that delivers full carrier modulation with any program feed.

The DAVID-III utilizes colorless PWM gain control and true digital synthesis of the composite multiplex signal. Control over the audio signature is afforded with front-panel adjustment of program density, LO/III equalization and pilot-protected composite clipping.

An on-site demo of the DAVID-III can be arranged through most broadcast equipment distributors.

### Inovonics

Phone: 831-458-0552 Website: www.inovon.com

### Logitek

Logitek Electronic Systems brings you integrated routing, distribution, and mixing of your audio sources with our Console Router Systems. Systems start with the Audio Engine, a full featured X-Y router. The Audio

Engine can accept analog or digital I/O and is expandable via fast, reliable fiber networking. Multiple mix-minus busses, intercom/talkback, and audio processing functions



are available for flexible operation on any format.

Console control surfaces include the Numix, Remora and vMix consoles. Control surfaces can have as few as 4 faders or as many as 24; multiple surfaces may be operated from a single Audio Engine. Faders and surface buttons are user-assignable for maximum flexibility. Several stand-alone router controllers are also available. Call today for more information!

### Logitek Electronic Systems

Phone: 800-231-5870 Website: www.logitekaudio.com

### Orban

Quality sound is what the **Optimod-FM 8300** is all about-sound that attracts audiences by providing a polished, outstandingly professional presentation regardless of format and source material.



Exceptional versatility allows you to adjust the processor's audio texture to brand your sound, knowing that the resulting signature sound will remain consistent, cut to cut and source to source.

With the 8300, your signature sound is just a preset away. An easy, one-knob Less More adjustment allows you to customize any factory preset, trading cleanliness against processing artifacts according to the requirements of your market and competitive environment.

The 8300's built-in stereo encoder, AES EBU digital inputs and outputs, and analog I/O permit hassle-free interfacing to any broadcast plant, whether the 8300 is located at the studio or the transmitter.

### Orban

Phone: 510-351-3500 Website: www.orban.com

### **RAM Systems**

The **SR-64** is a passive/mechanical 6x4 router designed buy broadcasters, for broadcasters. It has six

stereo inputs and four stereo outputs. All inputs and outputs are on connectors for



ease of installation. The switcher has separate chassis and audio grounds that may be strapped. It is one of many versions of switchers made by RAM.

The **SR-10M** is a passive/mechanical 10x1 switcher, with 10 stereo inputs switching to 1 stereo

output. It has LED level metering, a mechanical interlock, and a headset jack



with level control. Inputs and outputs are on removable connectors, and the unit is rugged steel construction with a wide designation strip.

### **RAM Systems**

Phone: 800-779-7575 Website: www.ramsyscom.com

### Axia, a Telos Company

Axia, the new approach to studio audio. Using patented Livewire<sup>TM</sup> technology, Axia networks employ a framework of standard Ethernet hardware to transport high-performance audio throughout your entire facility.

Total input-to-output latency is less than Ims per network hop, enabling transmission of live audio without discernible delay. PC audio applications can send and receive digital audio using Ethernet.



The Axia network can carry routine network traffic, like RDS information, messaging and file transfers, along with your audio.

Using the capabilities of Ethernet switching hubs, audio takes the highest priority and never misses a beat.

Axia's modular approach gives you significant advantages over traditional wiring and routing systems. Installation time is days, and the small amount of cable makes it easy and cost-efficient to move your Axia system.

Axia, a Telos Company

Phone: 216-241-7225 Website: www.axiaaudio.com

# NAB Radio Show Exhibitors – October 6-8, San Diego www.nab.org/conventions/radiosbow/2004/

### Orban

Quality sound is what the Orban 8300 is all about. Sound that attracts audiences by providing a polished, outstandingly professional presentation regardless of format and source material. Exceptional versatility allows you to adjust the processor's audio texture to brand your sound, knowing that the resulting signature sound will remain consistent, cut-to-cut and source-to-source.



With the 8300, your signature sound is just a preset away. An easy, one-knob Less/More adjustment allows you to customize any factory preset, trading cleanliness against processing artifacts according to the requirements of your market and competitive environment. The 8300's built-in stereo encoder, AES/EBU digital inputs and outputs, and analog I/O permit hassle-free interfacing to any broadcast plant.

### Orban - Booth #413

Phone: 510-351-3500 Website: www.orban.com

Prophet Systems makes automation affordable for all stations, from corporate solutions to standalone modules that work with any automation system. NexGen Digital provides hardware and soft-

ware configurations scalable to any size station, and our newest software, NexGen101, is designed specifically to run a single radio station. Buy only what you need, and add features as your station grows or your budget allows. With NexGen101 you can run your station for only \$495.

**Prophet Systems** 

New products include our DigiLogger and NewsGen software. DigiLogger allows you to retain as much of your station's audio as you need to, using compressed or non-compressed, multiple channels, and easy access via the network. NewsGen is a standalone newsroom production package enabling reporters to write newscasts, receive and manipulate wire copy and digitally record, edit and playback audio.

### Prophet Systems – Booth #709

Phone: 877-774-1010 Website: www.prophetsys.com

### **Radio Systems**

The Millenium Digital is 100% AES/EBU capable on every input and output. In addition, performance has been enhanced with 10 fully programmable mix-minus outputs and a serial interface to third party equipment.



Major new features include: analog or digital capable on every channel, 32 bit resolution, sample rate conversion on every input, CRT companion metering/ timer and set-up display, all outputs available in analog or AES/EBU digital format, 10 extra auxiliary output busses, up to 10 fully programmable mix-minus outputs, serial RS-232 interface and sleek new front panel styling.

All Millenium consoles are fully upgradeable to Millenium Digital.

### Radio Systems - Booth #1110

Phone: 856-467-8000 Website: www.radiosystems.com

### **Superior Electric**

The STABILINE PT1 Series offers all-mode protection (Line-to-Neutral, Line-to-Ground, Neutral-to-

Ground and Line-to-Line). Models are available with surge current ratings of 25kA, 50kA, 80kA and 100kA per mode for single and three phase electrical service.

The PT1 Series TVSS are intended for permanent installation at service entrance and/or distribution panels.



Superior Electric has been a leading manufacture of voltage control and power quality products since 1938. Superior Electric offers a full range of power quality solutions: STABILINE Automatic Voltage Regulators, Uninterruptible Power Supplies, Transient Voltage Surge Suppressors and Power Conditioners.

### Superior Electric - Booth #303

Phone: 860-585-4500 Website: www.superiorelectric.com

### **Thermobond**

Thermo Bond Communications Shelters are currently in use in Maine, Florida, California, Washington and almost all states in between.

These shelters are shipped fully assembled, including lights, outlets, air conditioners, heaters, generators,

transfer panels, ventilation systems, cable ladder, grounding systems,

Thermo Bond constructs a shelter to the customer's specifications. This includes:



size, ceiling height, door placement, floor covering, exterior color, electrical layout, etc. The shelter is exactly the way the customer wants it! A full set of construction drawings is provided with every order, showing the interior layout, exterior view, cross sections of the wall, roof & floor, skid assembly and foundations print.


Thermobond Buildings - Booth #310

Phone: 800-356-2686 Website: www.thermobond.com

### V-Soft

V-Soft Communications is the leader in innovative and reliable broadcast engineering software. A wide variety of software for producing AM/FM/TV studies, including propagation prediction, frequency searches, path profiling and RF hazard is available.

Probe 3 is the complete package for predicting radio propagation in the 20 to 20,000 MHz frequency range. Probe 3 creates "realworld" maps and performs coverage and in-



terference analysis using Longley-Rice, FCC, TIREM and other models.

AM-Pro is a grouping of powerful routines in one integrated program designed to calculate AM standard band broadcast coverage and perform allocation studies.

### V-Soft - Booth #1109

Phone: 800-743-3684

### Complete Exhibitor Listing

	1012
615 Music Library	
ABC Radio Networks Advertising Edge	1206 104
0 0	305
AEQ Air Force Recruiting	1107
American Blues Network	1107
Arbitron	1100
	1701
Armstrong Transmitter	1310
Army National Guard Arrakis Systems	606
Audemat-Aztec	
	1710
Bext Corporation	202
BIA Financial Network, Inc.	1405
Billboard Radio Monitor	204
BMI	1407
Broadcast Electronics, Inc	702
Broadcasters General Store	510
Burk Technology	1505
Business TalkRadio Network	205
Coaxial Dynamics	1502
Communication Graphics, Inc.	1200
ComQuest Music Testing	306
Comrex	1005
D.A.V.I.D. Systems	1512
Dielectric Communications	905
dMarc Broadcasting	607
DRS Broadcast Technology	1306
ENCO Systems, Inc.	1112
Energy-Onix	1704
ERI-Electronics Research	700
Explosive Promotions & Events	1504
FamilyNet	907
FCC	308
FirstCom Music Inc.	212
Harris Corporation	902
IBiquity Digital Corporation	1209
Inovonics, Inc.	302
InterTech Media	1400
Jampro Antennas/RF Systems	200
KD Kanopy, Inc. LARCAN USA, Inc.	1401
LARCAN USA, Inc.	208
LEA International	511
Logitek Electronic Systems	100
LR MoneyMachine	103
Mackay Communications	410
Marketron	000
	909
Mayo Clinic	611
Mayo Clinic	611 1300 613
Mayo Clinic Media Professional Insurance MEDIATOUCH Megatrax	611 1300 613 1708
Mayo Clinic Media Professional Insurance MEDIATOUCH Megatrax Miller, Kaplan, Arase	611 1300 613
Mayo Clinic Media Professional Insurance MEDIATOUCH Megatrax Miller, Kaplan, Arase Moseley Associates, Inc.	611 1300 613 1708
Mayo Clinic Media Professional Insurance MEDIATOUCH Megatrax Miller, Kaplan, Arase Moseley Associates, Inc. MUSICAM USA	611 1300 613 1708 309 1404 900
Mayo Clinic Media Professional Insurance MEDIATOUCH Megatrax Miller, Kaplan, Arase Moseley Associates, Inc. MUSICAM USA National Hole in One	611 1300 613 1708 309 1404
Mayo Clinic Media Professional Insurance MEDIATOUCH Megatrax Miller, Kaplan, Arase Moseley Associates, Inc. MUSICAM USA National Hole in One National Weather Service	611 1300 613 1708 309 1404 900 411 300
Mayo Clinic Media Professional Insurance MEDIATOUCH Megatrax Miller, Kaplan, Arase Moseley Associates, Inc. MUSICAM USA National Hole in One National Weather Service Nautel Maine, Inc.	611 1300 613 1708 309 1404 900 411 300 1410
Mayo Clinic Media Professional Insurance MEDIATOUCH Megatrax Miller, Kaplan, Arase Moseley Associates, Inc. MUSICAM USA National Hole in One National Weather Service Nautel Maine, Inc. Omnirax	611 1300 613 1708 309 1404 900 411 300 1410 1707
Mayo Clinic Media Professional Insurance MEDIATOUCH Megatrax Miller, Kaplan, Arase Moseley Associates, Inc. MUSICAM USA National Hole in One National Weather Service Nautel Maine, Inc. Omnirax Open Radio Software	611 1300 613 1708 309 1404 900 411 300 1410 1707 1703
Mayo Clinic Media Professional Insurance MEDIATOUCH Megatrax Miller, Kaplan, Arase Moseley Associates, Inc. MUSICAM USA National Hole in One National Weather Service Nautel Maine, Inc. Omnirax Open Radio Software Orban/CRL	611 1300 613 1708 309 1404 900 411 300 1410 1707 1703 413
Mayo Clinic Media Professional Insurance MEDIATOUCH Megatrax Miller, Kaplan, Arase Moseley Associates, Inc. MUSICAM USA National Hole in One National Weather Service Nautel Maine, Inc. Omnirax Open Radio Software Orban/CRL Pike & Fischer/Rules Service	611 1300 613 1708 309 1404 900 411 300 1410 1707 1703 413 101
Mayo Clinic Media Professional Insurance MEDIATOUCH Megatrax Miller, Kaplan, Arase Moseley Associates, Inc. MUSICAM USA National Hole in One National Weather Service Nautel Maine, Inc. Omnirax Open Radio Software Orban/CRL Pike & Fischer/Rules Service Precision Communications	611 1300 613 1708 309 1404 900 411 300 1410 1707 1703 413 101 209
Mayo Clinic Media Professional Insurance MEDIATOUCH Megatrax Miller, Kaplan, Arase Moseley Associates, Inc. MUSICAM USA National Hole in One National Weather Service Nautel Maine, Inc. Omnirax Open Radio Software Orban/CRL Pike & Fischer/Rules Service Precision Communications Radian Communications	611 1300 613 1708 309 1404 900 411 300 1410 1707 1703 413 101 209 304
Mayo Clinic Media Professional Insurance MEDIATOUCH Megatrax Miller, Kaplan, Arase Moseley Associates, Inc. MUSICAM USA National Hole in One National Weather Service Nautel Maine, Inc. Omnirax Open Radio Software Orban/CRL Pike & Fischer/Rules Service Precision Communications Radian Communications Radio & Records	611 1300 613 1708 309 1404 900 411 300 1410 1707 1703 413 101 209 304 1503
Mayo Clinic Media Professional Insurance MEDIATOUCH Megatrax Miller, Kaplan, Arase Moseley Associates, Inc. MUSICAM USA National Hole in One National Weather Service Nautel Maine, Inc. Omnirax Open Radio Software Orban/CRL Pike & Fischer/Rules Service Precision Communications Radian Communications Radio & Records Radio Advertising Bureau	611 1300 613 1708 309 1404 900 411 300 1410 1707 1703 413 101 209 304 1503 F7
Mayo Clinic Media Professional Insurance MEDIATOUCH Megatrax Miller, Kaplan, Arase Moseley Associates, Inc. MUSICAM USA National Hole in One National Weather Service Nautel Maine, Inc. Omnirax Open Radio Software Orban/CRL Pike & Fischer/Rules Service Precision Communications Radian Communications Radio & Records Radio Advertising Bureau Radio Facts	611 1300 613 1708 309 1404 900 411 300 1410 1707 1703 413 101 209 304 1503 F7 108
Mayo Clinic Media Professional Insurance MEDIATOUCH Megatrax Miller, Kaplan, Arase Moseley Associates, Inc. MUSICAM USA National Hole in One National Weather Service Nautel Maine, Inc. Omnirax Open Radio Software Orban/CRL Pike & Fischer/Rules Service Precision Communications Radio Advertising Bureau Radio Facts Radio Ink Magazine	611 1300 613 1708 309 1404 900 411 300 1410 1707 1703 413 101 209 304 1503 F7 108 407
Mayo Clinic Media Professional Insurance MEDIATOUCH Megatrax Miller, Kaplan, Arase Moseley Associates, Inc. MUSICAM USA National Hole in One National Weather Service Nautel Maine, Inc. Omnirax Open Radio Software Orban/CRL Pike & Fischer/Rules Service Precision Communications Radian Communications Radio & Records Radio Advertising Bureau Radio Facts Radio Ink Magazine Radio magazine	611 1300 613 1708 309 1404 900 411 300 1410 1707 1703 413 101 209 304 1503 F7 108 407 1210
Mayo Clinic Media Professional Insurance MEDIATOUCH Megatrax Miller, Kaplan, Arase Moseley Associates, Inc. MUSICAM USA National Hole in One National Weather Service Nautel Maine, Inc. Omnirax Open Radio Software Orban/CRL Pike & Fischer/Rules Service Precision Communications Radio Advertising Bureau Radio Facts Radio Ink Magazine Radio Music License Comm.	611 1300 613 1708 309 1404 900 411 300 1410 1707 1703 413 101 209 304 1503 F7 108 407 1210 F6
Mayo Clinic Media Professional Insurance MEDIATOUCH Megatrax Miller, Kaplan, Arase Moseley Associates, Inc. MUSICAM USA National Hole in One National Weather Service Nautel Maine, Inc. Omnirax Open Radio Software Orban/CRL Pike & Fischer/Rules Service Precision Communications Radian Communications Radio & Records Radio Advertising Bureau Radio Facts Radio Ink Magazine Radio Music License Comm. Radio Systems, Inc.	611 1300 613 1708 309 1404 900 411 300 1410 1707 1703 413 101 209 304 1503 F7 108 407 1210 F6 1110
Mayo Clinic Media Professional Insurance MEDIATOUCH Megatrax Miller, Kaplan, Arase Moseley Associates, Inc. MUSICAM USA National Hole in One National Weather Service Nautel Maine, Inc. Omnirax Open Radio Software Orban/CRL Pike & Fischer/Rules Service Precision Communications Radian Communications Radio & Records Radio Advertising Bureau Radio Facts Radio Ink Magazine Radio Music License Comm. Radio Systems, Inc. Radio World	611 1300 613 1708 309 1404 900 411 300 1410 1707 1703 413 101 209 304 1503 F7 108 407 1210 F6 1110 1506
Mayo Clinic Media Professional Insurance MEDIATOUCH Megatrax Miller, Kaplan, Arase Moseley Associates, Inc. MUSICAM USA National Hole in One National Weather Service Nautel Maine, Inc. Omnirax Open Radio Software Orban/CRL Pike & Fischer/Rules Service Precision Communications Radian Communications Radio & Records Radio Advertising Bureau Radio Facts Radio Ink Magazine Radio Music License Comm. Radio Systems, Inc. Radio World RCS	611 1300 613 1708 309 1404 900 411 300 1410 1707 1703 413 101 209 304 1503 F7 108 407 1210 F6 1110 1506 106
Mayo Clinic Media Professional Insurance MEDIATOUCH Megatrax Miller, Kaplan, Arase Moseley Associates, Inc. MUSICAM USA National Hole in One National Weather Service Nautel Maine, Inc. Omnirax Open Radio Software Orban/CRL Pike & Fischer/Rules Service Precision Communications Radian Communications Radio Advertising Bureau Radio Facts Radio Ink Magazine Radio Music License Comm. Radio Systems, Inc. Radio World RCS RF Parts	611 1300 613 1708 309 1404 900 411 300 1410 1707 1703 413 101 209 304 1503 F7 108 407 1210 F6 1110 1506 106 1312
Mayo Clinic Media Professional Insurance MEDIATOUCH Megatrax Miller, Kaplan, Arase Moseley Associates, Inc. MUSICAM USA National Hole in One National Weather Service Nautel Maine, Inc. Omnirax Open Radio Software Orban/CRL Pike & Fischer/Rules Service Precision Communications Radian Communications Radio Advertising Bureau Radio Facts Radio Ink Magazine Radio Music License Comm. Radio Systems, Inc. Radio World RCS RF Parts Roll a Sign.	611 1300 613 1708 309 1404 900 411 300 1410 1707 1703 413 101 209 304 1503 F7 108 407 1210 F6 1110 1506 106 1312 1007
Mayo Clinic Media Professional Insurance MEDIATOUCH Megatrax Miller, Kaplan, Arase Moseley Associates, Inc. MUSICAM USA National Hole in One National Weather Service Nautel Maine, Inc. Omnirax Open Radio Software Orban/CRL Pike & Fischer/Rules Service Precision Communications Radian Communications Radio Advertising Bureau Radio Facts Radio Ink Magazine Radio Music License Comm. Radio Systems, Inc. Radio World RCS RF Parts Roll a Sign. S.W.R., Inc.	611 1300 613 1708 309 1404 900 411 300 1410 1707 1703 413 101 209 304 1503 F7 108 407 1210 F6 1110 1506 1312 1007 207
Mayo Clinic Media Professional Insurance MEDIATOUCH Megatrax Miller, Kaplan, Arase Moseley Associates, Inc. MUSICAM USA National Hole in One National Weather Service Nautel Maine, Inc. Omnirax Open Radio Software Orban/CRL Pike & Fischer/Rules Service Precision Communications Radian Communications Radio & Records Radio Advertising Bureau Radio Facts Radio Ink Magazine Radio Music License Comm. Radio Systems, Inc. Radio World RCS RF Parts Roll a Sign. S.W.R., Inc. SCA Promotions	611 1300 613 1708 309 1404 900 411 300 1410 1707 1703 413 101 209 304 1503 F7 108 407 1210 F6 1110 1506 106 1312 1007 401
Mayo Clinic Media Professional Insurance MEDIATOUCH Megatrax Miller, Kaplan, Arase Moseley Associates, Inc. MUSICAM USA National Hole in One National Weather Service Nautel Maine, Inc. Omnirax Open Radio Software Orban/CRL Pike & Fischer/Rules Service Precision Communications Radian Communications Radio Advertising Bureau Radio Facts Radio Ink Magazine Radio Music License Comm. Radio Systems, Inc. Radio World RCS RF Parts Roll a Sign. S.W.R., Inc. SCA Promotions Scott Studios Corp.	611 1300 613 1708 309 1404 900 411 300 1410 1707 1703 413 101 209 304 1503 F7 108 407 1210 F6 1110 1506 1312 1007 207 401 705
Mayo Clinic Media Professional Insurance MEDIATOUCH Megatrax Miller, Kaplan, Arase Moseley Associates, Inc. MUSICAM USA National Hole in One National Weather Service Nautel Maine, Inc. Omnirax Open Radio Software Orban/CRL Pike & Fischer/Rules Service Precision Communications Radian Communications Radio Advertising Bureau Radio Facts Radio Ink Magazine Radio Music License Comm. Radio Systems, Inc. Radio World RCS RF Parts Roll a Sign. S.W.R., Inc. SCA Promotions Scott Studios Corp. Shively Labs	611 1300 613 1708 309 1404 900 411 300 1410 1707 1703 413 101 209 304 1503 F7 108 407 1210 F6 1110 1506 1312 1007 207 401 705 1403
Mayo Clinic Media Professional Insurance MEDIATOUCH Megatrax Miller, Kaplan, Arase Moseley Associates, Inc. MUSICAM USA National Hole in One National Weather Service Nautel Maine, Inc. Omnirax Open Radio Software Orban/CRL Pike & Fischer/Rules Service Precision Communications Radian Communications Radio & Records Radio Advertising Bureau Radio Facts Radio Ink Magazine Radio Music License Comm. Radio Systems, Inc. Radio World RCS RF Parts Roll a Sign. S.W.R., Inc. SCA Promotions Scott Studios Corp. Shively Labs Sierra Automated Systems	611 1300 613 1708 309 1404 900 411 300 1410 1707 1703 413 101 209 304 1503 F7 108 407 1210 F6 1110 1506 1312 1007 207 401 705 1403 812
Mayo Clinic Media Professional Insurance MEDIATOUCH Megatrax Miller, Kaplan, Arase Moseley Associates, Inc. MUSICAM USA National Hole in One National Weather Service Nautel Maine, Inc. Omnirax Open Radio Software Orban/CRL Pike & Fischer/Rules Service Precision Communications Radian Communications Radio & Records Radio Advertising Bureau Radio Facts Radio Ink Magazine Radio Music License Comm. Radio Systems, Inc. Radio World RCS RF Parts Roll a Sign. S.W.R., Inc. SCA Promotions Scott Studios Corp. Shively Labs Sierra Automated Systems Stainless	611 1300 613 1708 309 1404 900 411 300 1410 1707 1703 413 101 209 304 1503 F7 108 407 1210 F6 1110 1506 1312 1007 207 401 705 1403 812 206
Mayo Clinic Media Professional Insurance MEDIATOUCH Megatrax Miller, Kaplan, Arase Moseley Associates, Inc. MUSICAM USA National Hole in One National Weather Service Nautel Maine, Inc. Omnirax Open Radio Software Orban/CRL Pike & Fischer/Rules Service Precision Communications Radian Communications Radio & Records Radio Advertising Bureau Radio Facts Radio Ink Magazine Radio Music License Comm. Radio Systems, Inc. Radio World RCS RF Parts Roll a Sign. S.W.R., Inc. SCA Promotions Scott Studios Corp. Shively Labs Sierra Automated Systems Stainless Superior Electric	611 1300 613 1708 309 1404 900 411 300 1410 1707 1703 413 101 209 304 1503 F7 108 407 1210 F6 1110 1506 1312 1007 207 401 705 1403 812 206 303
Mayo Clinic Media Professional Insurance MEDIATOUCH Megatrax Miller, Kaplan, Arase Moseley Associates, Inc. MUSICAM USA National Hole in One National Weather Service Nautel Maine, Inc. Omnirax Open Radio Software Orban/CRL Pike & Fischer/Rules Service Precision Communications Radian Communications Radio & Records Radio Advertising Bureau Radio Facts Radio Ink Magazine Radio Music License Comm. Radio Systems, Inc. Radio World RCS RF Parts Roll a Sign. S.W.R., Inc. SCA Promotions Scott Studios Corp. Shively Labs Sierra Automated Systems Stainless Superior Electric The Media Audit	611 1300 613 1708 309 1404 900 411 300 1410 1707 1703 413 101 209 304 1503 F7 108 407 1210 F6 1110 1506 106 1312 1007 207 401 705 1403 812 206 303 403
Mayo Clinic Media Professional Insurance MEDIATOUCH Megatrax Miller, Kaplan, Arase Moseley Associates, Inc. MUSICAM USA National Hole in One National Weather Service Nautel Maine, Inc. Omnirax Open Radio Software Orban/CRL Pike & Fischer/Rules Service Precision Communications Radian Communications Radio Advertising Bureau Radio Facts Radio Ink Magazine Radio Music License Comm. Radio Systems, Inc. Radio World RCS RF Parts Roll a Sign. S.W.R., Inc. SCA Promotions Scott Studios Corp. Shively Labs Sierra Automated Systems Stainless Superior Electric The Media Audit Thermo Bond Buildings	611 1300 613 1708 309 1404 900 411 300 1410 1707 1703 413 101 209 304 1503 F7 108 407 1210 F6 1110 1506 106 1312 1007 207 401 705 1403 812 206 303 403 310
Mayo Clinic Media Professional Insurance MEDIATOUCH Megatrax Miller, Kaplan, Arase Moseley Associates, Inc. MUSICAM USA National Hole in One National Weather Service Nautel Maine, Inc. Omnirax Open Radio Software Orban/CRL Pike & Fischer/Rules Service Precision Communications Radian Communications Radio Advertising Bureau Radio Facts Radio Ink Magazine Radio Music License Comm. Radio Systems, Inc. Radio Systems, Inc. Radio World RCS RF Parts Roll a Sign. S.W.R., Inc. SCA Promotions Scott Studios Corp. Shively Labs Sierra Automated Systems Stainless Superior Electric The Media Audit Thermo Bond Buildings V-SOFT Communications	611 1300 613 1708 309 1404 900 411 300 1410 1707 1703 413 101 209 304 1503 F7 108 407 1210 F6 1110 1506 1312 1007 207 401 705 1403 812 206 303 403 310 1109
Mayo Clinic Media Professional Insurance MEDIATOUCH Megatrax Miller, Kaplan, Arase Moseley Associates, Inc. MUSICAM USA National Hole in One National Weather Service Nautel Maine, Inc. Omnirax Open Radio Software Orban/CRL Pike & Fischer/Rules Service Precision Communications Radian Communications Radio Advertising Bureau Radio Facts Radio Ink Magazine Radio Music License Comm. Radio Systems, Inc. Radio World RCS RF Parts Roll a Sign. S.W.R., Inc. SCA Promotions Scott Studios Corp. Shively Labs Sierra Automated Systems Stainless Superior Electric The Media Audit Thermo Bond Buildings V-SOFT Communications Valcom Limited	611 1300 613 1708 309 1404 900 411 300 1410 1707 1703 413 101 209 304 1503 F7 108 407 1210 F6 1110 1506 1312 1007 207 401 705 1403 812 206 303 403 310 1408
Mayo Clinic Media Professional Insurance MEDIATOUCH Megatrax Miller, Kaplan, Arase Moseley Associates, Inc. MUSICAM USA National Hole in One National Weather Service Nautel Maine, Inc. Omnirax Open Radio Software Orban/CRL Pike & Fischer/Rules Service Precision Communications Radian Communications Radio Advertising Bureau Radio Facts Radio Ink Magazine Radio Music License Comm. Radio Systems, Inc. Radio World RCS RF Parts Roll a Sign. S.W.R., Inc. SCA Promotions Scott Studios Corp. Shively Labs Sierra Automated Systems Stainless Superior Electric The Media Audit Thermo Bond Buildings V-SOFT Communications Valcom Limited Visibility Solutions	611 1300 613 1708 309 1404 900 411 300 1410 1707 1703 413 101 209 304 1503 F7 108 407 1210 F6 1110 1506 1312 1007 401 705 1403 812 206 303 403 310 1408 1109 1408 1109 1408 1408 1409 1409 1409 1409 1409 1409 1409 1409
Mayo Clinic Media Professional Insurance MEDIATOUCH Megatrax Miller, Kaplan, Arase Moseley Associates, Inc. MUSICAM USA National Hole in One National Weather Service Nautel Maine, Inc. Omnirax Open Radio Software Orban/CRL Pike & Fischer/Rules Service Precision Communications Radian Communications Radio Advertising Bureau Radio Facts Radio Ink Magazine Radio Music License Comm. Radio Systems, Inc. Radio World RCS RF Parts Roll a Sign. S.W.R., Inc. SCA Promotions Scott Studios Corp. Shively Labs Sierra Automated Systems Stainless Superior Electric The Media Audit Thermo Bond Buildings V-SOFT Communications Valcom Limited	611 1300 613 1708 309 1404 900 411 300 1410 1707 1703 413 101 209 304 1503 F7 108 407 1210 F6 1110 1506 1312 1007 207 401 705 1403 812 206 303 403 310 1408



Website: www.v-soft.com

Page 34



# Service Guide: Radio Products & Services

Email: radio@broadcast.net Place an ad here - only \$50



Rebuilt Power Tubes 1/2 the Cost of New!

# Se Habla Español

Se Habla Español

ECONCO

Tel: 800-532-6626 Web: www.econco.com Intl: +1-530-662-7553 Fax: +1-530-666-7760

# TRANSMITTING **CAPACITORS** MICA-VACUUM-CERAMIC










### BAUER - ELCOM BAUER - SPARTA - CETEC

On the web at www.rjbbroadcast.com

Re-Manufactured Bauer Transmitters Available

AM/FM - 2.5 kW to 25 kWwww.bauertx.com paul@bauertx.com 915-595-1048 Fax: 915-595-1840



### DA HOOK DA GAP Safety Grounding Hook Lightning Dissapation Gap

Solid Brass Hook & Hardware Fiberglass Rod Handle #10 Copper Cable & Alligator Clip Available with Horn or Ball Gaps Patented (#5,661,262) Hot Adjust Mechanism

(760) 438-4420 LINK@SURCOM.COM

To purchase, or for more technical data. telephone, write, or email home page.

Wilk Science and Technology Inc.

1112 North Grove Avenue, Oak Park, Illinois 60302 Telephone & Fax: (708) 524-8588

http://members.tripod.com/w70mum/edwilk.htm

### **D&C** Electronics Co.

- New Tubes -

We have the alternatives for all your needs, at the lowest prices, direct from our stock!

EIMAC, SVETLANA, PRO-TEK®, EEV, and many others.

352-688-2374 or 800-881-2374

VISA & MASTERCARD Accepted



### **CCA PARTS & SERVICE**

**V&J Electronics** 

Can supply all parts, schematics, and manuals for CCA, CSI, Sintronic, and Visual transmitters. Field service and complete rebuild transmitters available.

Call Van or Jerry Meier: 770-907-2694 Fax: 770-907-2694 - 24/7 Service COD, Visa, Master, Discover, NET-15/30 www.ccaelectronics.net





6 RACK 2 PG STUDIO ton \$3995! SEE US AT. SPACEWISE COM Several affordably customizable studio systems to choose from Large sturdy pre-built base modules for easy and fast assembly! Plus...e conomically and safely delivered crated to you!

# Think Only the Big Guys Can Look Sharp?



# Think again!

Mike flags like these cost \$150 for four.

www.mikeflags.com



# OWN A LPAM STATION!

### LICENSE FREE!

- 1-2 Miles Range Possible
- FCC Part 15 Type Accepted
- Best sound in the business!

Tel 919-362-9393 Fax 919-367-0607 Visa\M/C http://www.am1000RANGEMASTER.com sales@am1000RANGEMASTER.com

DIVERSIFIED **COMMUNICATIONS SYSTEMS** 

> 9139 Route 18 Cranesville, PA 16410 814-756-3053

"SERVING BROADCASTERS SINCE 1981"

BROADCAST EQUIPMENT REPAIR

Audio/RF Equipment - AM/FM Transmitters Free Consultation/Loaners Available

### **BROADCAST SERVICES**

AM/FM Antenna System Testing & Repair NRSC Measurements

Turnkey AM/FM/LPFM Transmitter and Studio Installations Compliance/Facility Inspections

www.divcomm.biz

Email: rpogson@aol.com

# rfEngineers, Inc.

**Coverage modeling** RF exposure limit reports STL & microwave path analysis Collocation and interference studies

Expert witness testimony by P.E.s. For information call: 352-367-1725 or Visit www.rfengineers.com today!



World Leader in AM-FM **Transmitters** 

### AM & FM Pre-Owned Units in Stock

All Powers and Manufacturers Instruction Books - Spares - Complete

Visit our Website: www.besco-int.com Or Call Rob Malany at: 321-960-4001

### **Professional** Equipment Repair

- Consoles at Lightner Electronics, Inc.
- Exciters
- STLS
- Automation Systems
- Audio Processors
- Remote Equipment

Toll Free: 866-239-3888 www.LightnerElectronics.com

### **We Buy & Sell Used Transmitters & Antennas**

USA and International – Contact us for a quote.

### NOW SAVE \$\$\$ ON USED TEST EQUIPMENT!

HP & Tektronix Scopes, Spectrum Analyzers & Signal Generators - Call for fantastic prices!

We also offer REPAIR SERVICE at reasonable rates for all brands of test equipment & TELFAX remote units.

### A/Q America

Phone: 515-432-5780 Fax: 801-761-2511 Email: cjp2020@hotmail.com

### ST Connectors for 66 Blocks... Bag of 10: \$ 6.95

Bag of 100: \$65.00

(Ridiculously Expensive!)

for temporary or You need 2 per pair! We also have Punching Doublers, 66 Blocks, Single Pair Jumper Wire in Assorted Colors, 66 Block & Modular Attenuators, and many other Unique Problem Solving Telecom Products.

### Fix RF Problems!

Handset Modular: \$18.95 \$14.95 1 Pair Modular: 2 Pair Modular: \$18.95

1 Pair Hard Wire: \$ 8.95



Choose the frequency range for maximum rejection: AM • FM / Air / VHF • Amateur & CB • CB & RF Heat Sealing

See the RF Troubleshooting Flow Chart and four page RF Tech Bulletin at:

www.sandman.com

Mike Sandman... Chicago's Telecom Expert Call for FREE Catalog: 630-980-7710

# Maximize your FM Station

Use the Software that works as hard as vou do!

# rfinvestigator-FM v2.5

The Industry Leader in Innovative Engineering Tools

### Make Your Work Easier and Faster

Display and Printing Improvements

- Set Colors and Line Weights
- \*Invert Colors easily
- \*Display ESRI Shape Files

Completely redesigned "DA Design Tool"

- Set your own Antenna Design Limits
- \*New Booster Designer

# rfSoftware, Inc

innovative engineering tools Visit www.rfsoftware.com Today Call 352-336-7223

### McPherson Radio

Specializing in pre-owned QEI transmitter products.



QEI – 6 Month Warranty –



All equipment tuned and tested on your frequency MRC has a repair facility to meet your broadcast needs, for repair of QEI exciters and low power transmitters. Other broadcast manufacturer products are welcomed too

Bob Brown at 856-232-1625 Fax: 856-232-2075 Email: mcphersonradio@comcast.net

## **Zonum Industries**

### **Quality Rebuilt Tubes**

4,000 Hour Guarantee

- Se Habla Español -

Phone: 530-476-2400 Fax: 530-476-3210 zonumindustries@yahoo.com www.zonumindustries.com

Call (800) 243-6446 for details.

FCC COURSE on CD - \$49.95



# Our 3rd Year

Our client list continues to grow. Thank you for your confidence and equipment purchases.

## We Re-Condition

Pacific Recorders BMX I-II-III, AMX, ABX and RMX, Stereo-Mixer and Mixer News-Mixer products.

**Solve Your System Wiring Problems Fast!** 



With STEREOTRACER See our Web News-Update page, for details.

Tel: 800-300-0733 Fax: 231-924-7812 WWW.MOORETRONIX.COM

### Bay Country Broadcast Equipment

Your #1 Source for Quality Used Broadcast Equipment

Call us for our latest list of quality, in stock radio broadcast equipment, or view it at our website:

### **Bay Country Broadcast Equipment** http://www.baycountry.com

(Website Updated Daily) E-mail: info@baycountry.com 877-722-1031 (Toll Free) 786-513-0812 (Fax)



FM Prospector: For *Professional* FM Frequency Searches

FM Prospector is the ideal low-cost frequency search program. • FREE FM Database downloads

- Find new channels Upgrade stations
- · Create area-to-locate maps
- LPFM & full service spacings

Earn Your Degree at Home!

The "Leader" in broadcast engineering software

800 743-3684



CIE offers a variety of comprehensive yet affordable independent study training programs in electronics and computer technology!

Partial list of programs offered: Visit www.ciebookstore.com
• A.A.S. in Electronic Engineering • 19 Self-Study Lessons 19 Self-Study Lessons
 Instructor Support
 Certificate upon completion
 Graded Exams

# Final Stage

Send your information for publication to: radio@broadcast.net



### Radio Guide Ads: September-2004

Advertiser - Page AM Ground Systems - 11 Armstrong Transmitters - 13

Audemat-Aztec - 29 Audion - 22 Balsys - 11

Belar - 27 BEXT - 15

Broadcast Devices - 19 Broadcast Electronics - 16 Broadcast Software Intl. - 3 Broadcast Tools - 25 Broadcast Warehouse - 17 CircuitWerkes - 27, 30

CKE - 23 Conex Electro Systems - 15 Comrex - 26 D&H Antennas - 13

Danagger - 29 DM Engineering - 8 Decade Transmitters - 11 Econco Tubes - 8 Energy Onix - 2 ERI - 5

Harris - 40 Henry Engineering - 2 Inovonics - 5 JK Audio - 7

Kahn Communications - 9 Larcan - 7 Lightner Electronics - 7

Logitek - 15 Micro Communications - 29

NAB - 35 Nott Ltd. - 24 OMB America - 9 Orban - 40 Peter Dahl - 13

Phasetek - 18 Prophet Systems - 39 RAM Broadcast Sys. - 23

Ramsey - 24 RF Specialties - 17 SCMS Inc. - 11 Shivley - 29 Sine Systems - 23 Spacewise - 32

Telos/Axia - 20, 21 TFT - 13 Tieline - 5 Transcom - 15

Superior - 19

Website

www.amgroundsystems.com www.armstrongtx.com www.audemataztec.com www.audionlabs.com www.balsys.com www.belar.com www.bext.com www.broadcast-devices.com www.bdcast.com

www.bsiusa.com www.broadcasttools.com www.broadcastwarehouse.com www.circuitwerkes.com www.rectifiers.com

www.conex-electro.com www.comrex.com www.dhsatellite.com www.danagger.com www.dmengineering.com www.decade.ca

www.econco.com www.energy-onix.com www.eriinc.com www.broadcast.harris.com www.henryeng.com www.inovon.com www.jkaudio.com

none www.larcan.com www.lightnerelectronics.com www.logitekaudio.com www.mcibroadcast.com www.nab.org www.nottltd.com

www.omb.com www.orban.com www.pwdahl.com www.phasetekinc.com www.prophetsys.com www.ramsyscom.com www.ramseyelectronics.com

www.rfspec.com www.scmsinc.com www.shively.com www.sinesystems.com

www.spacewise.com www.superiorbroadcast.com www.telos-systems.com www.tftinc.com

www.tieline.com www.fmamtv.com

### Radio Conference Guide

List your Convention or Gathering Here Email: radio@broadcast.net

32nd Annual SBE22 Broadcast & Tech Expo September 23 - Verona, NY - www.sbe22.org

**Electronic Equipment Expo** 

September 28-29 - Seattle, WA - www.emexpo.org Pittsburgh Chapt. 20 Regional SBE Convention

October 6 - Monroeville, PA www.broadcast.net/~sbe20

NAB Radio Show - October 6-8 - San Diego, CA www.nab.org/conventions

2004 Broadcaster's Clinic - October 12-14 Marriot-Madison West Hotel, Madison, WI

www.wi-broadcasters.org Southwest Communications Expo October 19 - Phoenix, AZ - www.sbe9.org

Broadcast Engineering Expo, SBE Chapter 67 October 22-23 - Grapevine, TX

www.sbe67.org

**Bos-Con Boston SBE Regional Convention** October 26-27 - Boston, MA - www.sbe11.org

**National College Media Convention** 

November 4-7 - Nashville, TN

www.collegebroadcasters.org/convention.shtml

### **Radio Guide at TAB Convention**

Radio Guide was pleased to be present for the 2004 Texas Association of Broadcasters' Convention in Austin, August 11-13.

Among the state conventions, the Texas confab was first class. The exhibit floor was full, and for most of the day, reasonably well populated. The range of radio manufacturers was pretty good, and while most were there with existing product lines, it was interesting to see several who were talking about some very interesting "coming attractions."

As you can imagine, the recent announcements that a couple of large corporations are going to implement IBOC aggressively fostered a lot of interest in transmitters, antennas, and related products. A new 50 kW transmitter from one manufacturer was certainly an indication of the serious way the manufacturers are betting on the technology.

Radio Guide appreciates the warm Texas welcome!

### **BE to Host HD Radio Seminar**

HD Radio™ generation from the studio and the latest delivery methods will be among the topics to be discussed during Broadcast Electronics' upcoming HD Radio Seminar in San Diego, October 6, which coincides with the NAB Radio Show

The seminar is free to all broadcasters and will be held at the Embassy Suites Hotel - Downtown, 601 Pacific Highway, from 1 p.m. to 3 p.m. on October 6. Reservations can be made by emailing HDR@bdcast.com.

### **Henry Engineering Announces** a Cool New Product!



### **AutoSwitch**

### Automatic Audio Switcher & SilenceSensor

AutoSwitch is a multi-purpose stereo audio switcher and silence sensor. It can be used to manually or automatically select between two stereo audio sources.

The most common applications for AutoSwitch:

- 1. Monitor Audio Switcher: Monitor (and headphones) audio switches from AIR to LOCAL when the mic is on. This solves the problem of "digital processing echo" in DJ's headphones (like the original MoniSwitch).
- 2. Automatic "Backup Audio" Switcher: Unit senses loss of Main audio source, and switches to a Backup source until Main audio source returns to normal levels.

AutoSwitch can be used anywhere an "A/B" audio switcher is needed. It has gain-trims for easy level-matching, and uses electronic audio switching for smooth transitions.

AutoSwitch is now in stock at all Henry dealers. Price: \$285.

### **Henry Engineering**

503 Key Vista Drive, Sierra Madre, CA 91024 Phone: 626-355-3656 Fax: 626-355-0077 henryeng@aol.com www.henryeng.com

### **VoxPro Offering** Free Upgrade to 3.3



Legendary Digital Audio Sound Editing Software With Optional Control Panel

Bainbridge Island software manufacturer, Audion Labs has released VoxPro PCTM 3.3

This upgrade of our fast, easy-to-use, reliable VoxPro PC voice editor comes with features that maximize the products speed, simplify administration, and satisfy customer requests received over the past year.

As is common with past upgrades and releases, purchasers of the most recent version (VoxPro 3.2) can upgrade FREE within 12-months of their original registration date. VoxPro PC customers upgrading from previous versions or outside this 12month window can do so for \$99 USD. This cost includes shipping via ground.

A list of the features included in the new upgrade are attached for your immediate use. A press release will be sent early next week with a product review as well.

### **Audion Laboratories**

12903 Manzanita Rd NE, Bainbridge Isl, WA 98110 Phone: 206-842-5202 Fax: 206-842-6029 www.audionlabs.com

### **Axia Launches Ethernet Adapter** for Professional Audio



Axia Audio announces a new audio networking component that provides a real-time, low-delay interface between pro-audio equipment and Ethernet.

Using the Axia Analog Line Node, analog audio is converted to and from 24-bit PCM digital audio network streams; once on the network, audio can be routed and shared and mixed in the network domain.

"Modern Switched Ethernet is ideal for networking audio devices," comments Axia president Michael Dosch. "Using adapter nodes, our clients have been able to eliminate snakes, routing switchers, distribution amps and miles of discrete audio cabling. The nodes are placed nearby the source and target equipment and all interconnection is over Ethernet.'

Each Analog Node contains eight balanced stereo inputs and outputs, as well as high-end 24-bit A/D/A converters throughout. The Livewire-enabled Ethernet port connects them to a high-capacity media network based on standard Ethernet switching technology; nodes are connected with the same CAT-6 cable used for Ethernet data networks. Livewire networks are capable of thousands of simultaneous streams.

The Analog Line Node is part a family of Axia audio nodes that allows elimination of PC sound cards, and mixing and matching of digital, analog and microphone audio. Using standard Switched Ethernet, Axia users can construct a scalable audio network of any size - connect a few rooms or an entire stadium.

### Axia Audio

2101 Superior Ave, Cleveland, OH 44114 Phone: 216-241-7225 www.axiaaudio.com

# Introducing NexGeniol

Proven Prophet technology now sold bit by bit.

Run your radio station for \$495! You buy only what you need. Add on features as your budget allows.

NexGenioi
-----------

### NexGen101 Core License \$495 Buy Now V

Runs a single station in Automated or Live Assist modes. The core license is required on all NexGen101 workstations, and includes the ability to create and execute logs, basic audio element production, day of the week clock templates, and audio backup/load utilities. All other modules can be added to the core license to create multiple workstation configurations.



### Live Control Package \$404 Buy Now [

Useful for high energy morning shows. Create and play audio elements outside of the log for random access or auto-play, send artist/title information. Includes: Electronic Copy module, Cart Deck module, Button Bar module and RDS Export module.



### Satellite Package \$404 Buy Now ...

Enables your station to run in satellite mode and automatically record satellite feeds, with local spot insertion and time and temperature announcements in your staff's voices. Includes: Satellite Mode module, Time & Temperature Announce module, DRR Automated Capture module, and GPI module.



### Scheduler Package \$404 Buy Now 🛂

Schedule your station using either internal or external scheduling systems. Includes: MusicGen101 integrated music scheduler module, Traffic and Music Load module, Multi-User Access module for setting unique user permissions, and the Audio Archive module for enhanced audio management.



### VoiceTRAC Package \$404 Buy Now ...

Additional Local Connection Buy Now

Record breaks, intros and outros for when you can't be live, but still want to sound like it. Includes: Basic VoiceTRAC module, Enhanced Production Interfaces module for third-party audio editors, CD Extractor/Audio Format Converter, and the Graphic VoiceTRAC Upgrade module for graphically based voice tracking and quick segue reviewing.



### Buy Individual NexGen101 Modules for \$101

Archive Module Buy Now 🗌 👚 🔒
Basic VoiceTRAC Module <i>Ɓար </i> Now ☑
Button Bar Module <i>Buy Now</i> 🔲
Cart Deck Module <del>Buy Now</del> 🗌
CDX/AFC Module Buy Now
DRR Automated Capture Module Buy Now
Electronic Copy Module <i>Buy Yow</i> 🔲
Enhanced Production Module <i>Eug Now</i> 🗌
GPI Module Buy Now 🗌
Graphic VoiceTRAC Upgrade Module 🛭 🗸 💆
Multi-User Access Module Buy Now 🗌
MusicGen101 Module Buy Now 🗌
One year NexGen101 Software Upgrades <i>Buy Now</i> 🔲
One year NexGen101 Support <i>Euy Now</i> 🗌
RDS Export Module Buy Now 🗌
Satellite Module Buy Now 🔲
Time & Temperature Announce Module <i>Buy Now</i> 🗌



1-877-774-1010 www.nexgen101.com

Traffic and Music Load Module Buy Now [] WANcasting Channel Module Buy Now 🗸

# Are you ready for a breakout performance?

The notion of "perfect sound" is always going to be fodder for debate among radio pros far and wide. But regardless of what you hear as "perfect" most PD's and engineers agree that major market radio sound demands consistent loudness, punch, and clarity. In fact, more than ever, it cemands the Orban Optimod-FM 8400. With five times the raw processing power of its predecessor, the Orban Optimod-FM 8400 delivers a consistently louder signal with lower d stortion than any other product on the market, analog or digital...and at lower cost. The "look ahead" intelligent design means you'll pump out polished, balanced sound regardless of the input - be it speech or music - and you have the flexibility of customizing that sound with over 20 expertly designed preset audio textures. The Orban Optimod-FM 8400 also features three levels of password-protected access control and full TCP/IP network and PC dial-up remote control. What a package But then...you wanted perfect, didn't you?

For more information on the Orban Optimod-FM 8400 call us today at 1-800-622-0022.

www.broadcast.harris.com



HARRIS

PRSRT STD U.S. POSTAGE PAID PERMIT NO. 410 BEAVER DAM WI

# - Radio Guide Websites -

Radio Guide: www.radio-guide.com
Used Gear: www.radio-classifieds.com
Radio History: www.oldradio.com
Radio Web Links: www.radiolinks.net