\$117298 D08 9502 TOM ASST CE **KTZR** 2033 S AUGUSTA PL TUCSON AZ 85710 7905

# Radioulerd

Studio Sessions See pp. 25-41

Vol 19, No 22

Radio's Best Read Newspaper

November 1, 1995

# INTERNATIONAL UPDATE

# DAB Launched By Germany In Bayaria

MUNICH, Germany Two years ago the future of digital audio broadasting (DAB) was very much in doubt in Germany. In 1995, DAB is

Back in 1993, the Association of Public Broadcasters - ARD pushed back its date for the beginning of the DAB discussion from 1995 to

The gloomy atmosphere of that autumn has been long forgotten, however, with the official start of DAB in Germany, in the state of Bavaria on Oct. 17. The launch coincided with the 1995 Media days in Munich.

(The BBC also launched its DAB service on Sept. 27 - see related story on page 7).

Still in the pilot stage, the DAB project in Bavaria hopes that within two years it will be accepted as normal programming. The entire project, which is estimated to cost DM42 million, is based on a cooperation between private and public enterprises

Not surprisingly the single biggest contributor to the project is the Bavarian state government, which has provided 50 percent of the money from its "Offensive Future" project fund. The Bavarian government is trying to encourage high technology businesses in the state, and is determined that Bavaria be seen as a hub for multimedia activities.

In fact, not long after ARD announced its decision to delay the start of DAB, the Bavarian government announced its plans for the pilot project starting in 1995.

# **Private sources**

The other half of the funding (both in cash and non-cash contributions) comes from a variety of sources including the private radio station Antenne Bayern, Deutsche Telekom, the research institutes of the Institut Rundfunktechnik (IRT) Fraunhofer Gesellschaft (FhG), Rohde and Schwarz and two receiver manufacturers, Grundig and Bosch/ Blaupunkt.

The two receiver manufacturers are in charge of supplying more than 4,000 mobile DAB receivers to continued on page 9

# NRSC Nearing High Speed Standard

by Lynn Meadows

WASHINGTON The radio industry may be just months away from a high speed data subcarrier standard.

Three proponents will square off this fall as the National Radio Systems Committee (NRSC) goes in search of a voluntary standard for high speed data subcarriers.

At press time, the FM High Speed Data

Subcommittee of the NRSC was finalizing test plans submitted by Tom Keller. The draft showed plans for seven categories of tests to be performed plus a few system specific tests.

The categories included calibration, characterization of signal failure, reacquisition, and adjacent channel interference. The tests will also measure how the high speed data subcarrier is affected by an analog program; how it affects an analog program: and how it affects analog subcarriers, RBDS, and 57 kHz paging.

Systems from Digital DJ, Mitre, and Seiko Telecommunications Systems Inc. are in the running to become the voluntary standard although there are several other subcarrier systems on the market.

### **Century hopes**


By the year 2000, the new voluntary standard is expected to be used in Intelligent Transportation System (ITS) being championed by the Federal Highway Administration (FHA).

Seiko's system, High Speed Data System (HSDS), will be used in a project starting next summer in Seattle.

We are doing a project in cooperation with the U.S. Federal Highway Administration where we are providing receivers that go in Delco Car receivers and IBM hand held computers in Seattle," said Gary Gaskill, director of engineering at Seiko. The broadcast will include information on freeway traffic, bus locations, bus schedules, and more.

The Mitre system, Subcarrier Traffic Information Channel (STIC), will be used in a similar program in Atlanta. Scientific Atlanta Inc. licensed the patent for STIC and is working with the FHA to

continued on page 6



# Newswatch


# **FCC to Allow Unattended Operation**

WASHINGTON The Federal Communications Commission (FCC) has waived its rules in order to permit unattended operation of broadcast stations.

At the urging of the National Association of Broadcasters (NAB), the commission waived the requirement for duty operators at broadcast stations and eliminated the need for station operators to hold the Restricted Radio Telephone Operator Permit (RP), a \$45 dollar expense. The commission also updated its rules relating to transmitter control and monitoring requirements.

"In many areas of broadcast operation, automation is seen as affording more accurate and controlled operation than that performed by humans," the commission noted. Unattended operation will permit

continued on page 2



# NEWSWATCH

continued from page

stations to use their financial resources more effectively.

"It's a real win-win for broadcasters." said Barry Umansky, deputy general counsel for the NAB. "For a small market, small staff radio station, this is a big

Stations with satellite delivered programming will no longer have to pay someone to babysit equipment although the front office will still need to be staffed during business

There was some concern that the waiver for unattended station operation might not be effective until the new automated

Emergency Alert System (EAS) replaces the Emergency Broadcasting System (EBS). The commission indicated it will permit unattended operation in advance of EAS provided stations implement "an effective method of complying with current EBS requirements and responsibilities.

The effective date of the rule was not available at press time.

### **EAS** Conference

MADISON, Wis. The Emergency Alert System (EAS) will be the focus of an interactive teleconference scheduled for Nov. 15 from 7:00 to 8:30 p.m. EST.

Chapter 24 of the Society of Broadcast Engineers is hosting the conference.

Representatives from the FCC, the SBE, and the State Emergency Communications Committee will have presentations detailing EAS rules and updates as well as suggestions for configuring and implementing state and local EAS plans.

SBE members nationwide will be able to ask questions directly and offer personal opinions about EAS by phoning in. The satellite Ku downlink coordinates are Telstar 401, transponder 6(H), 11,855

### Let's Hear it For Localism

**CLEVELAND** Not to be outdone by the Rock and Roll Hall of Fame, WCLV(FM) showed its home team spirit by "trumpeting" the triumphal season of the Cleveland Indians.

The classical music station commissioned a song in honor of the city's baseball team. The tribute entitled "Come All Ye Baseball Fans" is based on "Sound the Trumpet" by the 17th Century English composer Henry Purcell.

Ross Duffin, chairman of the Case Western Reserve University Department of Music, penned the lyrics and directed the performance. The station said it would play the song several times each day the Indians remained in the playoffs.

The station also bet the classical music stations in Cincinnati, Atlanta and Denver on the outcome. The losing station has to host listeners from the winning station to a weekend of concerts with the respective city's orchestra.

Index

by James Murphy

by W.C. Alexander

by Harold Hallikainen

STUDIO SESSIONS

by Chris O'Brien

by Bob Henry

by John Bisset

Workbench

**Use Vectors to Understand DA Patterns** 

**Relays Simplify AM Parameter Changes** 

**360 Systems Makes Instant Friends** 

Focus Group Was 'Remotely' Entertaining

**Enhancements to ADAT Tape Format** 

Sampling Spots with Roland MS-1 by Don Davis & Alan R. Peterson

**Digital Satellite Distribution FAQs** 

Affordable beyerdynamic MC 834

Live Multitracking for Broadcast

by Bruce & Jenny Bartlett

by Alan R. Peterson

by Mel Lambert

by Rich Rarey

by Ty Ford

**FCC OKs Unattended Transmitter Operation** 

22

25

27

30

32

34

38

40

40

43

48

59

When looking for a digital audio system for automation of satellite programing or live assist, there would appear to be many choices. But if you're looking for a system which is flexible enough to give you total control without sacrificing your sanity, there is only one choice. The Phantom by RDS.

You will see the difference as soon as you see the Phantom in action. The display provides you with all of the information you need to see in a clean, concise manner, without the crowed look that you'll find in other systems. If you are familiar with the most popular software on the PC, then you may already know how to use the Phantom. The Phantom's pull-down menus guide you through all of the steps involved in setup and daily operation, from creating and scheduling clocks to creating and editing logs.



# Digital Audio Automation

The Phantom ends the confusion of automation by keeping everything organized. The Phantom simplifies your daily operations by keeping information such as input changes, voice changes, and clock changes in their own individual schedules rather than in the log. You can leave those liners and other voice drops out of the log because the Phantom will do them for you. The Phantom allows you to date new schedules to begin weeks, months, or even years in advance. When your satellite network informs you that there will be a voice substitution on Thursday, two weeks from today, you can prepare for it wday.

The Phantom can retime spots to fit them cleanly into a satellite break without inserting silence, overlapping, or running late. The Phantom



can create reports to keep you informed on a number of topics, from a list of expired spots to an analysis of potential mistakes in your log. The Phantom also maintains a history of system activity.

The Phantom has the features that others would want you to believe are theirs exclusively. The Phantom remains completely functional during recording, sensing relay closures and starting breaks as easily as it does when it is not recording. The Phantom can fill incomplete breaks with spots from a list you specify without ruining product separation.

While other systems tie your hands and limit your flexibility by only offering 3 or 4 inputs, the Phantom gives you 6 stereo inputs, using its AMX-84 solid state switcher, with the option of increasing the number of inputs to 14 or more. If your station is News/Talk, you know how important this can be.

The Phantom allows you to change the sampling rate, digital format, and stereo/mono settings at will to meet your needs for an individual spot. The Phantom offers a number of digital formats, including the new Dolby AC-2 format, as an option.

Call us today to find out how your station can benefit from the advanced technology of the Phantom and the experience of RDS.

1-800-521-5222

912-987-2501 • FAX: 912-987-7595 P. O. Box 980, Perry, GA 30169



FEATURES Radios Were Not Built in a Day by Dan Hindman Create an Organized Studio Wiring Schem

MR-1 Has Tiny Price by Alan R. Peterson Expand Board Inputs with 'Audio' Switcher by Alan R. Peterson **BUYERS GUIDE** 

### **USER REPORTS Evolving with RBDS Technology** William Ammons BE FM-20B Pleases the Hard to Satisfy by Marty Wind The Bee Is Buzzing with Quantum

by Pryor E. Neuber, Jr.

Turn Billboards into MusicBoards by Allen Hartle 50 MSI RDS-X Offers Compatibility by Allen Hartle 50 **Harris Digit Creates Excitement** 53 by Andy Laird ECO-6, MK-22 Are Straightforward by Paul Titchenal 56 Continental Shift for CHFI(FM) by Harvey Parent 57 RDS Decoder by Belar Simplifies RDS Setup

by Gerald M. LeBow WAFR(FM) Declares Crown the King by Tom Scott

TECHNOLOGY UPDATES

**Marti Electronics** Nautel

Circle (124) On Reader Service Card

# NAB Moves Several Exhibitors to Sands

Show Spreads to Sands to Cope with Sprawl NAB Soothes Low Traffic Flow Fears

### by Lynn Meadows

LAS VEGAS The National Association of Broadcasters is dealing firsthand with convention sprawl by moving several exhibitors at NAB '96 to two halls at the Sands Expo and Convention Center approximately one mile away from the main hall at the Las Vegas Convention Center (LVCC).

The new hall will house Multimedia World, all the exhibitors who showed in the S-6 annex this spring, and 100 companies that once had space in the LVCC itself. Although rumors of unhappy exhibitors have spread, the NAB is directing its energies to ensuring high traffic at the Sands.

### **Booth growth**

The sprawl does not just come from new exhibitors. According to Haidee Calore, senior vice president for conventions and exhibitions, the average square foot per exhibitor has increased 21 percent since NAB '95.

# "Other shows in Las Vegas have become multiple facility shows and are doing so quite successfully."

In the 1995 show, Calore said the average square foot per company was 535. For next year, it is 649. Calore said the NAB has already sold 562,000 square feet of indoor space for the 1996 show compared with the 530,000 total square feet of indoor space required at the 1995 show.

"We are eight months out from the show and we are already 30,000 square feet ahead of where we were when we left last year," Calore said in October.

The LVCC provides around 450,000 square feet of indoor space. The two halls at the Sands will add another 150,000 square feet. The Hilton which housed the Multimedia floor this year will still hold conferences and lunches, but the S-6 hall across from the LVCC is being torn

# **Natural** concern

"We understand there may be some concern about the Sands," said Calore. "That's natural because this is brand new, but other shows such as COMDEX, the Consumer Electronics Show (CES) and other shows in Las Vegas have become multiple facility shows and are doing so quite successfully."

Bruce Rowe, manager of marketing communications for ComStream Corp., choed the words of many exhibitors

"We hope it works," he said. ComStream was in the audio hall at the LVCC this past spring but wanted to move because it is expanding its product line.

"It wasn't our first choice to be in there," said Rowe of the Sands. But in order to move out of the audio hall and get the square footage it wanted, a 20-

foot by 30-foot island space, Com-Stream agreed to move to the Sands. The close proximity to the Multimedia exhibits could be a bonus because ComStream is in transition to multime-

hall, too. Sales Engineer Mark Mc-Mahon said, "Obviously, like everybody else, we hope we have good traffic. We feel that we will." He said his company has a "wait and see attitude" but that it was either the new hall or no hall at all.

### **Attendance boosters**

Ampex Media Corp. is also emigrating to the Sands next year. The company exhibited in the S-6 hall this year. Marketing Communications Manager Russ Novy said, "This is kind of the price you pay to be part of a paramount conference."

Novy said he is "confidant that the NAB will do everything possible to draw the attendees there as well as last year if not

better."

The NAB is working on ways to encourage attendees to visit the Sands including having all attendance registration there and opening the Sands' exhibit floors at 8 a.m., an hour earlier than the LVCC.

"We will also be doing a lot of additional promotion for the Sands," said

Two shuttle services will be offered from the Sands. One will provide service to local hotels and the other will be a continuous loop to the LVCC and back. According to Calore, the Sands is within

RE America Inc. will move to the new

walking distance of 23,000 hotel rooms. A brand new Telecommunications

Conference will be held at the Sands which will look at new and existing technologies and how they apply to the

broadcast communications industries. In the conceptual stage, according to Calore, is an Internet and On-Line services pavilion to show how companies are using those services profitably.

Calore also pointed out that because the NAB system for location relies mainly on seniority, a lot of new companies and technologies will be exhibiting at the Sands.

At press time, the NAB had sold space in

the Sands to 325 companies including 90 multimedia exhibitors. There will be no "anchor" in the main floor hall at the Sands for 1996.

"By the time the negotiations for the Sands were finalized, pre-assignments for 1996 in the LVCC were already completed and confirmed," Calore said. She said

some big companies were expressing interest for 1997.

The NAB has a two year agreement with the Sands.

"It is currently a finite situation at the



Sands Expo and Convention Center in Las Vegas

LVCC. We'd love them to add more space but are confident that the Sands will be a big success," said Calore.

At press time, the vice president of sales and marketing for the Sands said the center is looking at expanding but was still determining when and how the expansion will take place.



Circle (152) On Reader Service Card

# Communications **Data Services**

# **Online Engineering Services**

- LPTV Studies essential for filing LPTV station applications
- FM Studies conduct spacing and interference studies for proposed FM facilities
- Distance to Contours produce distance to contour tabulations and maps of predicted coverage area
- Population Count produce detailed population analysis studies for a given facility
- **Zip Code Analysis** produce zip code analysis studies to analyze market coverage
- Terrain Data Analysis calculate HAAT and produce terrain profiles
- Coverage Maps complete Real World™ propagation prediction

6105 Arlington Blvd. Falls Church, Va. 22044 800-441-0034/703-534-7884 (fax) Richard P. & Richard L. Biby - Principals

Circle (206) On Reader Service Card

November 15, 1995

me mequency spectrum micro and ground wave range was relatively

(22 MILE) and O move (32 MILE) amateur multipath propagation was not the norm narrowband FM radio signals which have been propagated via an aurora are com-

receiving anathras need to be used.

John Sehring Baker, MT

### **November 1, 1995**

# NRSC Nearing High Speed Standard

continued from page 1

deploy 200 STIC-equipped vehicles in Atlanta from April through December

### Compatibility

With more and more data being packed into the FM band, the new high speed standard may have to co-exist someday with an in-band, on-channel (IBOC) digital audio radio station, Radio Broadcast Data System (RBDS), and other subcarriers whose rental income is an extra revenue source for FM stations.

In August 1994, the National Association of Broadcasters (NAB) sent a letter to the proponents encouraging them to make sure their systems were compatible with other subcarriers especially those at 67 kHz. The NAB estimat-

for Advanced Aviation System Development Jim Chadwick pointed out that analog radio will be around for a long time. He said because the phase out period recommended by the Federal Communications Commission (FCC) usually is 15 years, "we have a long time to plan." He added that he expects ITS to mature before the turn of the century and long before DAB replaces analog broadcasting.

According to Chadwick, the FHA has several requirements that a voluntary standard must meet to be used for ITS: it must be able to be used nationwide; to process a large volume of data; and to cover a large area with a single station because state and local governments cannot afford to lease many subcarriers.

"We feel for the ITS application, the

layers "pretty well" as far as modulation, data rate, and error correction.

He added that the lab tests "are far from the only criteria that needs to be used in examining a system." He pointed out that compatibility with subcarriers and expense of building receivers should also be considered.

Expense has been one of the main criti-

Manufacturer Questions

cisms of the Mitre system.

"Our prototype costs a lot of money as prototypes typically do," said Chadwick. He said to save time the company used a lot of "off the shelf signal processing components" which had more horsepower than would ordinarily be necessary.

Chadwick said that if STIC becomes the standard, the millions of radios being built will bring down the final cost of receivers.

"Once they become ubiquitous, the cost just drops like a stone," he said.

# The NAB estimated that "the value of existing 67 kHz subcarrier leases to the broadcast industry is almost \$19 million annually."

ed that "the value of existing 67 kHz subcarrier leases to the broadcast industry is almost \$19 million annually.

In response, Gaskill said the Seiko system can "cut and flip" the spectrum allowing it to hop from 66.5 to 85.5 kHz subcarrier center frequencies. The Mitre system operates at either 72.2 or 85.5 kHz and is capable of sharing the band with another subcarrier.

The Digital DJ system, FM Subcarrier Information Service (FMSS), is a modified version of the Data Radio Channel (DARC) system that NHK uses in Japan.

FMSS spreads from 60 to 90 kHz on the band and uses Level Shifted Minimum Shift Keying (MSK) to level shift the injection. Phil Moore, senior RF engineer for Digital DJ, said the wide bandwidth holds up in a mobile environment.

Although FMSS will not be compatible with other subcarriers, Moore said the wide bandwidth may be an advantage.

"We think that is why our system performs better than any of the other systems because of the wide bandwidth and LMSK modulation method," said Moore.

Digital DJ is optimistic that FMSS is compatible with IBOC systems.

"From the preliminary testing of the IBOC systems, it should be compatible," said Moore. The HSDS system from Seiko was tested in the recent DAB lab tests.

STIC from Mitre is not compatible with IBOC digital radio. Chief Engineer STIC system is superior," said Chadwick. He praised the Seiko system as "very, very innovative technology." He added, however, that the protocols and modulation schemes in the HSDS system are aimed at getting a "short message to one user" and use several FM stations to do so. In an analogy, Chadwick said no one uses a car to reach the moon, and it is not efficient to take the space shuttle to the beach.

# Commercial uses

HSDS is used commercially on stations in San Diego, Calif., Seattle, Portland, Ore., Los Angeles and the Netherlands. The system provides a paging service to wristwatch pagers. Gaskill says the HSDS protocol is capable of much more than paging.

Digital DJ is taking different approach according to Moore. Stations can choose different categories such as news, sports or stocks from a database depending on their audience. The information is downloaded to their system and broadcast on the subcarrier.

FMSS has been tested in Los Vegas and San Jose. The next test is set for early 1996 in San Francisco. At the NAB Radio Show in September, Sanyo unveiled its new car stereo that can receive FMSS. According to Moore, 100,000 DARC receivers are sold every month in Japan.

"We really are looking forward to an independent review," said Chadwick. Gaskill said the tests will test the lower Need for New Standard by Lynn Meadows

WASHINGTON As the FM High Speed Data Subcommittee train moves closer to finding a voluntary standard for high speed subcarriers, some members are trying to disembark or looking for the

Eric Small, president of Modulation Sciences Inc., informed the subcommittee of the National Radio Systems Committee (NRSC) in late August that his company "has been advised by its attorney to cease further participation in the activities of the subcommittee.'

In a three page letter, Small outlined several administrative blunders including inadequate meeting notices, failure to publish meeting minutes, and sketchiness as to what rules govern the committee.

A 1989 version of the rules indicates that "meeting notices are issued by the EIA office approximately four weeks prior to the meeting date." When Small questioned why members did not receive a four week notice, he was told the language in that section of the 1989 rules was "not mandatory, but precatory and descriptive in nature.

The Electronic Industries Association (EIA), one of the sponsors of the NRSC, said that the EIA policy that does apply dates to a 1981 set of rules which require only a two week notice for meetings.

"I still don't get any notifications even though I have been to half a dozen meetings," said Miller (Mo) Gardner, president of Mainstream Data. Gardner has made a point of mentioning the lack of notice, but without success.

Tom Mock, director of CEG Engineering for the EIA, is the administrator for the subcommittee this year. Co-sponsors, the EIA and National Association of Broadcasters (NAB) administer the committee in alternate years.

Mock said that the date of the next meeting is announced at each meeting so those in attendance are aware of it. He admits that the minutes are not always mailed to everybody but are usually available at the meetings.

Michael Rau, co-chairman of the subcommittee and president of the Radio Data Group, said questioning the rules is an old strategy and one way to prevent a standard. He said the points in Small's letter "really are irrelevant to the goals of the committee."

Small is concerned because the EIA is a member of the American National Standards Institute (ANSI). Small said that ANSI rules require a consensus of interested parties and there are risks in doing standards work if rules are not being followed.

Dave Wilson, staff engineer for the NAB, said that the high speed FM subcarrier standard would be a voluntary one that will "place no restrictions on what broadcasters or subcarrier service providers can do with FM subcarrier capacity."

Gardner, whose company uses both FM subcarriers and a satellite system to provide services to information providers like UPI and Reuters saw no point to this.

"My big objection is to the whole concept. A voluntary standard is no standard at all," he said.

According to Wilson, the U.S. Department of Transportation is interested in a standard for use with its intelligent vehicle applications and has been "a major participant in the NRSC's standardization effort."

Gardner said he does not think a standard is necessary for the intelligent vehicle system.

"They need a system, but they don't need a standard," he said. "Let the Department of Transportation choose any system that meets its needs and go out and lease subcarriers."

Wilson countered that it may be easier for receiver manufacturers, "particularly those that will be designing equipment for intelligent vehicles, to implement a standard that has been approved by an industrywide standards body such as the NRSC."

Data Broadcasting Corp. leases subcarriers to send stock quotes, news, sports and other information to hand held receivers. Grant Mader, vice president of information systems, questions the wisdom of setting a standard when other subcarriers are being developed that may be twice as fast. Others agree that the proponent systems may be outdated one day by newer and faster subcarrier systems.

"Constant advancement in technology and standards is a fact of life," said Wilson. "If subcarrier technology advances to the point that a new, higherspeed standard is appropriate, the NRSC can always look at revising its high-speed standard — or adopting a new one — at that time."



# NAB Moves Several Exhibitors to Sands

Show Spreads to Sands to Cope with Sprawl NAB Soothes Low Traffic Flow Fears

# by Lynn Meadows

LAS VEGAS The National Association of Broadcasters is dealing firsthand with convention sprawl by moving several exhibitors at NAB '96 to two halls at the Sands Expo and Convention Center — approximately one mile away from the main hall at the Las Vegas Convention Center (LVCC).

The new hall will house Multimedia World, all the exhibitors who showed in the S-6 annex this spring, and 100 companies that once had space in the LVCC itself. Although rumors of unhappy exhibitors have spread, the NAB is directing its energies to ensuring high traffic at the Sands.

# **Booth growth**

The sprawl does not just come from new exhibitors. According to Haidee Calore, senior vice president for conventions and exhibitions, the average square foot per exhibitor has increased 21 percent since NAB '95.

# "Other shows in Las Vegas have become multiple facility shows and are doing so quite successfully."

In the 1995 show, Calore said the average square foot per company was 535. For next year, it is 649. Calore said the NAB has already sold 562,000 square feet of indoor space for the 1996 show compared with the 530,000 total square feet of indoor space required at the 1995 show.

"We are eight months out from the show and we are already 30,000 square feet ahead of where we were when we left last year," Calore said in October.

The LVCC provides around 450,000 square feet of indoor space. The two halls at the Sands will add another 150,000 square feet. The Hilton which housed the Multimedia floor this year will still hold conferences and lunches, but the S-6 hall across from the LVCC is being torn down

# Natural concern

"We understand there may be some concern about the Sands," said Calore. "That's natural because this is brand new, but other shows such as COMDEX, the Consumer Electronics Show (CES) and other shows in Las Vegas have become multiple facility shows and are doing so quite successfully."

Bruce Rowe, manager of marketing communications for ComStream Corp., echoed the words of many exhibitors.

"We hope it works," he said. ComStream was in the audio hall at the LVCC this past spring but wanted to move because it is expanding its product

"It wasn't our first choice to be in there," said Rowe of the Sands. But in order to move out of the audio hall and get the square footage it wanted, a 20foot by 30-foot island space, Com-Stream agreed to move to the Sands. The close proximity to the Multimedia exhibits could be a bonus because ComStream is in transition to multimedia.

RE America Inc. will move to the new hall, too. Sales Engineer Mark Mc-Mahon said, "Obviously, like everybody else, we hope we have good traffic. We feel that we will." He said his company has a "wait and see attitude" but that it was either the new hall or no hall at all.

### **Attendance boosters**

Ampex Media Corp. is also emigrating to the Sands next year. The company exhibited in the S-6 hall this year. Marketing Communications Manager Russ Novy said, "This is kind of the price you pay to be part of a paramount conference."

Novy said he is "confident that the NAB will do everything possible to draw the attendees there as well as last year if not

better."

The NAB is working on ways to encourage attendees to visit the Sands including having all attendance registration there and opening the Sands' exhibit floors at 8 a.m., an hour earlier than the LVCC.

"We will also be doing a lot of additional promotion for the Sands," said Calore.

Two shuttle services will be offered from the Sands. One will provide service to local hotels and the other will be a continuous loop to the LVCC and back. According to Calore, the Sands is within

# Communications Data Services Incorporated

# **Online Engineering Services**

- LPTV Studies essential for filing LPTV station applications
- FM Studies conduct spacing and interference studies for proposed FM facilities
- Distance to Contours produce distance to contour tabulations and maps of predicted coverage area
- Population Count produce detailed population analysis studies for a given facility
- Zip Code Analysis produce zip code analysis studies to analyze market coverage
- Terrain Data Analysis calculate HAAT and produce terrain profiles
- Coverage Maps complete Real World™ propagation prediction services

6105 Arlington Blvd. Falls Church, Va. 22044 800-441-0034/703-534-7884 (fax) Richard P. & Richard L. Biby - Principals walking distance of 23,000 hotel rooms.

A brand new Telecommunications Conference will be held at the Sands which will look at new and existing technologies and how they apply to the

broadcast communications industries. In the conceptual stage, according to Calore, is an Internet and On-Line services pavilion to show how companies are using those services profitably.

Calore also pointed out that because the NAB system for location relies mainly on seniority, a lot of new companies and technologies will be exhibiting at the Sands.

At press time, the NAB had sold space in

the Sands to 325 companies including 90 multimedia exhibitors. There will be no "anchor" in the main floor hall at the Sands for 1996.

"By the time the negotiations for the Sands were finalized, pre-assignments for 1996 in the LVCC were already completed and confirmed," Calore said. She said some big companies were expressing interest for 1997.

The NAB has a two year agreement with the Sands.

"It is currently a finite situation at the



Sands Expo and Convention Center in Las Vegas

LVCC. We'd love them to add more space but are confident that the Sands will be a big success," said Calore.

At press time, the vice president of sales and marketing for the Sands said the center is looking at expanding but was still determining when and how the expansion will take place.



# Radio Harkens to 'The Wind' and Ocean

**WASHINGTON** A funny thing happened on the way to the beach. For the very first time in what seems like ages, I listened to the radio just for the fun of it. No thoughts of **RW**. Just the open road, the beach, my faithful (if somewhat goofy) dog Hamlet, and my car radio.

And WYND-FM "The Wind" at 97.1 MHz — Hatteras Island's first and only radio station, Hunt Thomas, the operations manager and programming director tells me the station has only been on the air for a couple of months. But what a great station. For now,

parts of the programming are LMA'd with WNHW-FM Nags Head, N.C. The format is country and the sound was very clean, very local.

And it was good. Really good.

Of course, the week I chose to spend on Hatteras was also the week that Hurricane Opal chose to tear up the middle of Georgia, North Carolina and Virginia, among others. I have to say that I was blown away by The Wind's impressive format blend. While my housemates flipped from CNN to the Weather Channel to track Opal, I merely kept tuned to 97.1 and enjoyed a good selection of music, updates on the hurricane as events warranted, and local news and information.

There was not a single time when CNN or the Weather Channel had more pertinent information than the radio station. Good job! Now that is what I call full-service radio.

Of course, along the way was an impressive amount of history too — ranging from the memorial to the Wright Brothers at Kitty Hawk to Fessenden's milestone near Avon (see photo). I must confess to not knowing about that one until I drove right past it.

And speaking of milestones, this issue's cover date is one day before the 75th

anniversary of commercially licensed radio. As an industry, it is a great place to be. Not only has radio survived some of the toughest technological challenges to its existence that it probably ever will, it is poised to jump into the all-digital age. And as problematic as all-digital broadcasts may or may not be, the possibilities are endless.

Thinking back to radio's infancy, I find that it truly is the talent that set

this industry apart. It was the greats like Milton Berle, George Burns, Orson Welles and the cast of hundreds they envisioned that n u r t u r e d radio's infancy. And that infancy

was also nurtured by sports. KDKA in Pittsburgh, the first commercially licensed broadcast station in the United States, broadcast the first live, blow-by-blow description of a boxing match in 1921. As early as Aug. 5, 1921, KDKA was broadcasting Pittsburgh Pirates games.

And WJZ New York recreated the World Series by telephone with Thomas H. Cowan at the mic in October of that same year. And so on. History so palpable we can still hear its impact on every play-by-play broadcast, every morning team banter and every 24-hour, commercial free live coverage of disasters. It can still give me goose bumps.

KDKA went on the air, of course, with the Harding-Cox election returns on Nov. 2, 1920 — establishing radio's role as the medium first with the breaking news and on location. Competition is tough out there these days, what with the likes of CNN, but the tools of radio's trade have become better, too. Cellular phones, digital codecs, ISDN lines, satphones, you name it, manufacturers can help you get just about any signal from here to wherever.

And it is those tools that will allow

radio to navigate in a multimedia world. Let's face it, with the onset of DAB, the technological landscape will change forever. As I write this, Germany, England and Sweden are already enjoying their respective, recently launched DAB services. The United States will follow suit in a few years, and Canada will be doing the same soon.

All that investment in

Chuck Taylor was leaving for New York. He's gone now and that has meant some internal reorganization for RW. Many of you know Whitney Pinion, who has been ably putting together *Buyers Guide* for the newspaper for the last year or so. Whitney is now managing editor for The Radio World Magazine and the newspaper. She and I will be working on the magazine together from now on.



Good radio, good fun and a bit of history livened up my trip south.

new technology will not "mean diddly" if the entertainment and companionship are not there when your potential listeners switch on their radios. I don't really care if my radio receives a digital or an analog sound. To my consumer ears, a great analog station tweaked to perfection (WPGC-FM's sound comes to mind) is just a crystalline as CD-quality, and more, because it offers me the community of Washington and a very personal interaction with its DJs and personalities.

The Wind offered me Hatteras ... WGN gives you Chicago ... and so it goes.

It is the soul of its talent that keeps people glued to their radios, not its jukebox capabilities.

A couple of issues ago I mentioned that

I'd like to introduce you to Chris Nicholson who joined the newspaper as assistant editor. Chris has taken over *Buyers Guide*. He comes from a radio background, having paid his dues at the former WCXR(FM) here in D.C., as well as his college radio station.

Also new at RW is Angela Novak. Eagle-eyed readers may have spotted her name in the circulation department as one of our publication managers. She has also written for the newspaper in the past. Angie joins RW as associate editor. Any and all of us are here to serve you, so feel free to give us a call, send us a letter, or, yes, e-mail us at 74103.2435@compuserve.com if you have any questions or comments.



# READERS FORUM

If you have comments for Radio World, call us at 800-336-3045 or send a letter to Readers Forum (Radio World, Box 1214, Falls Church, VA 22041 or MCI Mailbox #302-7776). All letters received become the property of Radio World, to be used at our discretion and as space permits

### Reinventing the wheel

Dear RW.

I enjoyed the letter by Robert Tarsio on problems with multipath using digital frequency modulation and the article by Pesha, "Early Modulation Ron Experiments Used Carbon," (RW, Aug. 23) concerning the use of FM.

It is good to know that others are familiar with the history (and limitations) of FM technology. As was once written, those who forget the past are doomed to repeat it. I don't believe in re-inventing the wheel. There's a huge body of work on multipath effects on FM dating from the 1930s which needs to be recycled.

I certainly confirm FM's susceptibility to multipath effects. Experiments in the late '30s showed that. Narrowband FM was tried on the short-wave bands (on 9 and 18 MHz). It suffered much more than AM from the effects of selective fading which is caused by multipath propagation. In some circles, this is called "phase distortion" when FM is used.

Many of the well-known names in engineering were involved in this early work such as Murray Crosby, Murlan Corrington and S.O. Rice.

Earlier (in the late '20s), it had been shown that the incidental phase modulation of AM transmitters made the effects of selective fading worse in AM receivers. Broadcasters then took action to redesign their AM transmitters to reduce this.

However, it was noted that the higher frequency short-wave bands have less selective fading. In the late '40s, this led Arguimbau and Granlund of M.I.T. to try wide band (+75 kHz deviation) FM on a trans-Atlantic circuit (New Jersey to England) using lots of power on 26 MHz. Armstrong offered them the use of his facilities at Alpine.

They developed a special FM receiver which was particularly resistant to multipath distortion. It had excellent capture ratio (about 1 dB!) and AM rejection

# Radi® Werld

Editor in Chief	Lucia Cobo
Managing Editor	Whitney Pinion
Technical Editor	Alan Peterson
Associate Editor	Angela Novak
Staff Writer	Lynn Meadows
Assistant Editor	Christopher Nicholson
Technical Advisors	John Bisset, Tom McGinley
Editorial Director	Marlene Lane
Assisstant Editorial Direct	tor/AudioAlan Carter



Radio World (ISSN: 0274-8541) is published bi-weekly by Industrial Marketing Advisory Services, Inc., 5827 Columbia Pike, Suite 310, Falls Church, VA 2041. Phone: 703-998-7600, Fax: 703-998-2966. Second-class postage rates are paid at Falls Church VA 22046 and additional mailing offices. POSTMASTER: Send 3579 forms and address changes to Radio World, PO. Box 1214, Falls Church VA 22041. REPRINTS. Reprints of all articles in this issue are available. Call or write Regan Deatherage, PO. Box 1214, Falls Church, VA 22041; [703] 998-7600; Fax: [703] 998-2966. Copyright 1995 by Industrial Marketing Advisory Services, Inc. All rights reserved.

-PRINTED IN THE USA--

Next Issue of Radio World November 15, 1995 capabilities. Its IF strip consisted of a series of RC-coupled, high-gain vacuum tube amplifier/solid-state diode limiter stages. (I believe that this basic design showed up commercially, about 10 years later in the Marantz model 6B FM tuner.)

Not surprisingly, the 26 MHz experiments were not successful. It was not the receiver's fault, there was simply too much multipath. When there were, say, two almost equally strong propagation paths (a common occurrence), the receiver would alternately be captured by either one or the other of the signals. Unfortunately, the distances of the propagation paths were never the same. This gave a different time delay and therefore a different instantaneous frequency to the signal on each path.

At the moment of capture by one of the signals (switch-over from one signal to another), a short but very large burst of static would be produced at the output of the receiver. This happened as the FM detector responded (as it should) to the very large jump in phase (due to differing instantaneous frequency) between the two differently-delayed signals.

At VHF and UHF, multipath propagation is produced by terrestrial obstructions and can be just as severe, especially in a moving vehicle.

As this is a frequency effect, the receiver's amplitude limiter has no effect on it although good limiting is necessary to counter other effects of multipath, e.g. to effect complete capture of the receiver by the strongest signal.

Later on, this type of design was the basis of the so called 'wide band' FM broadcast receivers. For example, Scott and von Recklinghausen of the H.H. Scott Company typified this in their FM receivers as did Avery Fisher's designs.

The IF bandwidth of these receivers wasn't what was made wider—they were already about 240 kHz wide in order to pass all the necessary sidebands of a wideband +75 kHz deviation FM signal. Rather, the frequency response of the limiter(s) and the FM detector were made very wide (several MHz) to better (more linearly) handle just these kinds of effects caused by multipath propagation.

Actually, the theoretical work of Carson at Bell Labs in the '20s had predicted all this. It clearly showed that FM would be inferior to AM in a typical (with multipath effects) short wave propagation circuit.

But Armstrong was not deterred. It must be stated that Armstrong did not 'invent' FM. But he realized that to get the real benefits of FM (its noise reduction and incidentally, wide post-detection frequency response with low distortion) you had to use wide band (large deviation) FM.

What he did develop and patent were methods of generating and detecting wide band FM. His system used the "phasing method" (which can also generate AM single sideband signals) to generate a very small deviation FM signal at a low frequency. It had to be done with very little deviation in order to achieve low distortion. The signal was then multiplied in frequency many times to get a full 75 kHz of devia-that's what took so many stages.

For broadcasting FM, you had to go to a part of the frequency spectrum where multipath propagation was not the norm and ground wave range was relatively

# Rules that Reflect **Technology**

The FCC will allow unattended operation of broadcast transmitters. The move underscores the continuing technological evolution of the radio station, and makes sense given the realities of today's sophisticated radio equipment and the economic realities of the industry.

Under the rules change, licensees still must maintain stations in accordance with FCC technical rules, and equipment that could take a

transmitter off the air in case of a serious malfunction would be required. That equipment is already inside most modern transmitters.

For stations that elect to retain a duty operator, the commission waived the requirement for duty operators to hold a restricted permit.

Years ago, radio transmitters required constant tending and inspecting. AM and FM frequency oscillator crystals were subject to drifting, and routine inspection was imperative for safe and non-interfering operation.

The last 10 or 15 years brought forth marked improvements in technology in all facets of the radio business. Transmitter technology is no exception. Today, transmitting equipment is more reliable and far more stable than the older models. A transmitter's design and its microprocessor and computerized monitoring of critical circuitry all but eliminate the problems of interference or illegal operation.

FM exciters have built-in loss of frequency lock circuits that shut an exciter off should it begin to drift. Most modern transmitters come with "auto power" circuitry designed to keep an FM transmitter working at 100 percent licensed power.

This continuing process, however, also underscores broadcast engineers evolving role in today's station. No longer are they sitting at the transmitter site preventing oscillator drift — today engineers require far more demanding and sophisticated skills, including sufficient and varied enough knowledge to successfully interconnect a facility full of hardware and software, digital toys, old analog boxes, etc. then troubleshoot any and all equipment that fails in the chain.

Unattended operation of broadcast transmitters makes sense and the commission made a decision that will ease unnecessary burdens on radio stations. The move also marks another step in the radical evolution of broadcast engineering. Engineers wanting a long and successful career in broadcasting should heed the road signs and buckle up for the ride ahead.

--- RW

short and stable, i.e. above the short-wave frequencies, greater than 30 MHz. That's why the first commercial FM broadcast band was from 42 to 50 MHz.

However as early as 1937, the effects of multipath propagation distortion on FM broadcast signals on this band was reported. An amateur radio enthusiast wrote it up in QST magazine.

Also, the late '30s saw the peak of one the 11-year solar sunspot cycles. This produced a lot of long distance propagation at frequencies well above the upper edge of the short-wave band (30 MHz). As a result, 40 MHz television signals from England were frequently received in the United States (and vice versa) via the ionosphere's F-layer.

E-layer excitation allowed frequent reception of 42 to 50 MHz FM broadcast signals from up to about 1000 miles away. (F-layer reception of some of these stations was also reported in England.) As there were a number of stations on each frequency, this led to rather interesting reception effects as various signals captured the receiver. This kind of propagation produces clean single paths so FM signals fared well.

Incidentally, FM is still used on the short-wave bands by amateur radio operators. Narrowband (+5 kHz) FM is employed by FM repeaters operating at around 29.6 MHz for country- and worldwide communications. Even though the deviation is so much less (which gives better immunity to multipath propagation), the distortion is still sometimes awful due to multipath propagation.

However, just to highlight the susceptibility of FM to multipath effects, 10-meter (29 MHz) and 6-meter (52 MHz) amateur narrowband FM radio signals which have been propagated via an aurora are completely useless. This is because the auroral curtain, while strongly reflective, is very unstable. It is rapidly changing and moving (gives Doppler shifts) all the time. As a result, it both amplitude- and frequencymodulates signals reflected off of it.

The received signals are fairly strong. AM signals are distorted but usually readable; FM signals are totally distorted to the point of unintelligibility. You can actually 'hear' the modulating rumble of the auroral curtain on signals by using suitable AM and FM receivers. This is just about the worst case of multipath propagation that I can think of!

In the late '70s, engineers at the BBC noticed that their digital audio links (and even low bit-rate services) on FM relays were having problems. The digital modulation scheme used appeared quite robust on paper so they were puzzled. Is it any surprise that the problem was traced to the effects of multipath propagation even on line-of-sight microwave circuits?

Right now, I think that 'conventional' FM receivers are about as good as they can be for mitigation of the effects of multipath in terms of their sensitivity, bandpass group delay, hard limiting, capture ratio and AM rejection characteristics. Techniques for receiver threshold extension exist which, under some circumstances, can reduce digital bit error rates.

But I think for now that we need to stick to things that are known to reduce multipath propagation effects at the receiver. For example, use of horizontally-polarized transmitting antennas, and avoidance of vertical, linear angle, and circular polarization which are known to produce more multipath effects. Highly directional, horizontally polarized receiving antennas need to be used

John Sehring Baker, MT

# NRSC Nearing High Speed Standard

▶ continued from page 1

deploy 200 STIC-equipped vehicles in Atlanta from April through December

### Compatibility

With more and more data being packed into the FM band, the new high speed standard may have to co-exist someday with an in-band, on-channel (IBOC) digital audio radio station, Radio Broadcast Data System (RBDS), and other subcarriers whose rental income is an extra revenue source for FM stations.

In August 1994, the National Association of Broadcasters (NAB) sent a letter to the proponents encouraging them to make sure their systems were compatible with other subcarriers especially those at 67 kHz. The NAB estimat-

ment Jim Chadwick pointed out that analog radio will be around for a long time. He said because the phase out period recommended by the Federal Communications Commission (FCC) usually is 15 years, "we have a long time to plan." He added that he expects ITS to mature before the turn of the century and long before DAB replaces analog broadcasting.

According to Chadwick, the FHA has several requirements that a voluntary standard must meet to be used for ITS: it must be able to be used nationwide: to process a large volume of data; and to cover a large area with a single station because state and local governments cannot afford to lease many subcarriers.

"We feel for the ITS application, the

data rate, and error correction.

He added that the lab tests "are far from the only criteria that needs to be used in examining a system." He pointed out that compatibility with subcarriers and expense of building receivers should also be considered.

Expense has been one of the main criti-

cisms of the Mitre system.

"Our prototype costs a lot of money as prototypes typically do," said Chadwick. He said to save time the company used a lot of "off the shelf signal processing components" which had more horsepower than would ordinarily be necessary.

Chadwick said that if STIC becomes the standard, the millions of radios being built will bring down the final cost of receivers.

"Once they become ubiquitous, the cost just drops like a stone," he said.

# Manufacturer Questions Need for New Standard

by Lynn Meadows

WASHINGTON As the FM High Speed Data Subcommittee train moves closer to finding a voluntary standard for high speed subcarriers, some members are trying to disembark or looking for the brakes.

Eric Small, president of Modulation Sciences Inc., informed the subcommittee of the National Radio Systems Committee (NRSC) in late August that his company "has been advised by its attorney to cease further participation in the activities of the subcommittee.

In a three page letter, Small outlined several administrative blunders including inadequate meeting notices, failure to publish meeting minutes, and sketchiness as to what rules govern the committee.

A 1989 version of the rules indicates that "meeting notices are issued by the EIA office approximately four weeks prior to the meeting date." When Small questioned why members did not receive a four week notice, he was told the language in that section of the 1989 rules was "not mandatory, but precatory and descriptive in nature.'

The Electronic Industries Association (EIA), one of the sponsors of the NRSC, said that the EIA policy that does apply dates to a 1981 set of rules which require only a two week notice for meetings.

"I still don't get any notifications even though I have been to half a dozen meetings," said Miller (Mo) Gardner, president of Mainstream Data. Gardner has made a point of mentioning the lack of notice, but without success.

Tom Mock, director of CEG Engineering for the EIA, is the administrator for the subcommittee this year. Co-sponsors, the EIA and National Association of Broadcasters (NAB) administer the committee in alternate years.

Mock said that the date of the next meeting is announced at each meeting so those in attendance are aware of it. He admits that the minutes are not always mailed to everybody but are usually available at the meetings.

Michael Rau, co-chairman of the subcommittee and president of the Radio Data Group, said questioning the rules is an old strategy and one way to prevent a standard. He said the points in Small's letter "really are irrelevant to the goals of the committee."

Small is concerned because the EIA is a member of the American National Standards Institute (ANSI). Small said that ANSI rules require a consensus of interested parties and there are risks in doing standards work if rules are not being followed.

Dave Wilson, staff engineer for the NAB, said that the high speed FM subcarrier standard would be a voluntary one that will "place no restrictions on what broadcasters or subcarrier service providers can do with FM subcarrier capacity.

Gardner, whose company uses both FM subcarriers and a satellite system to provide services to information providers like UPI and Reuters saw no point to this.

'My big objection is to the whole concept. A voluntary standard is no standard at all," he said.

According to Wilson, the U.S. Department of Transportation is interested in a standard for use with its intelligent vehicle applications and has been "a major participant in the NRSC's standardization effort."

Gardner said he does not think a standard is necessary for the intelligent vehi-

"They need a system, but they don't need a standard," he said. "Let the Department of Transportation choose any system that meets its needs and go out and lease subcarriers."

Wilson countered that it may be easier for receiver manufacturers, "particularly those that will be designing equipment for intelligent vehicles, to implement a standard that has been approved by an industrywide standards body such as the NRSC.

Data Broadcasting Corp. leases subcarriers to send stock quotes, news, sports and other information to hand held receivers. Grant Mader, vice president of information systems, questions the wisdom of setting a standard when other subcarriers are being developed that may be twice as fast. Others agree that the proponent systems may be outdated one day by newer and faster subcarrier systems.

'Constant advancement in technology and standards is a fact of life," Wilson. "If subcarrier technology advances to the point that a new, higherspeed standard is appropriate, the NRSC can always look at revising its high-speed standard — or adopting a new one that time." (3)

# The NAB estimated that "the value of existing 67 kHz subcarrier leases to the broadcast industry is almost \$19 million annually."

ed that "the value of existing 67 kHz subcarrier leases to the broadcast industry is almost \$19 million annually."

In response, Gaskill said the Seiko system can "cut and flip" the spectrum allowing it to hop from 66.5 to 85.5 kHz subcarrier center frequencies. The Mitre system operates at either 72.2 or 85.5 kHz and is capable of sharing the band with another subcarrier.

The Digital DJ system, FM Subcarrier Information Service (FMSS), is a modified version of the Data Radio Channel (DARC) system that NHK uses in Japan.

FMSS spreads from 60 to 90 kHz on the band and uses Level Shifted Minimum Shift Keying (MSK) to level shift the injection. Phil Moore, senior RF engineer for Digital DJ, said the wide bandwidth holds up in a mobile environment.

Although FMSS will not be compatible with other subcarriers, Moore said the wide bandwidth may be an advantage.

"We think that is why our system performs better than any of the other systems because of the wide bandwidth and LMSK modulation method," said Moore.

# **IBOC**

Digital DJ is optimistic that FMSS is compatible with IBOC systems.

"From the preliminary testing of the IBOC systems, it should be compatible, said Moore. The HSDS system from Seiko was tested in the recent DAB lab tests

STIC from Mitre is not compatible with IBOC digital radio. Chief Engineer

STIC system is superior," said Chadwick. He praised the Seiko system as "very, very innovative technology." He added, however, that the protocols and modulation schemes in the HSDS system are aimed at getting a "short message to one user" and use several FM stations to do so. In an analogy. Chadwick said no one uses a car to reach the moon, and it is not efficient to take the space shuttle to the beach.

# **Commercial uses**

HSDS is used commercially on stations in San Diego, Calif., Seattle, Portland, Ore., Los Angeles and the Netherlands. The system provides a paging service to wristwatch pagers. Gaskill says the HSDS protocol is capable of much more than paging.

Digital DJ is taking different approach according to Moore. Stations can choose different categories such as news, sports or stocks from a database depending on their audience. The information is downloaded to their system and broadcast on the subcarrier.

FMSS has been tested in Los Vegas and San Jose. The next test is set for early 1996 in San Francisco. At the NAB Radio Show in September, Sanyo unveiled its new car stereo that can receive FMSS. According to Moore, 100,000 DARC receivers are sold every month in Japan.

We really are looking forward to an independent review," said Chadwick. Gaskill said the tests will test the lower



# INTERNATIONAL UPDATE

# BBC Switches on National DAB Service

by Ted Tait

**LONDON** On Sept. 27, the British Broadcasting Corporation (BBC) switched on its Digital Audio Broadcasting (DAB) service.

BBC Network Radio Managing Director Liz Forgan described the event as the "dawn of the third age of radio, the technological progression from AM, which is now 100 years old, and FM, now 50 years old, into the digital multimedia world of the 21st century."

The Radio Theatre of Broadcasting House, headquarters of BBC Radio in the heart of the city, housed the presentation unveiling the new service.

### Services

Eureka-147, which has been adopted as a DAB worldwide standard, was the system the BBC decided to use to launch its National Service. The decision was made after the U.K. government allocated 12.5 MHz of spectrum for DAB — between 217.5 and 230 MHz — enough for 7 multiplex broadcasts.

Each multiplex is a digital pipeline of 2.3 millions bits of data that can be allocated to provide numerous services. The BBC National Service will use a single DAB multiplex that will allow it to broadcast all the national networks and still have room for additional material.

Radio 1, 2, 3 and 4 are heard in highquality stereo and Radio 5 in high quality mono. These broadcasts will not require all the data in the multiplex and, with the extra space, the BBC plans to introduce and experiment with several new services. These will include live broadcasts from the House of Commons, extra sports commentaries to complement the existing Radio 5 Live service and programs from BBC World Service.

# Radio on demand

Also announced was an entirely new service called BBC NOW, which will be a rolling 10-minute package of news, sport, weather, traffic and program information to be launched in 1996.

While it can be heard in real time, the BBC hopes to work with receiver manufacturers to create units that will store these broadcasts and play them back at the press of a button. The units would provide listeners with the latest information they want instantly, rather than having to wait for a traffic report.

The same could be done with text data on a receiver with a small display screen. There is a wide range of possibilities that could feature weather maps.

With the introduction of DAB service, the BBC hopes to accomplish several goals. First, to push ahead the development and implementation of DAB in general.

Until this point, manufacturers have been reluctant to create receivers because of the lack of DAB broadcasts and, hence, a market. Also, broadcasters have been reluctant to transmit DAB because of a lack of receivers.

The BBC hopes to be instrumental in helping to eliminate this cycle. Forgan described it as "a strategic move to signal determined commitment and to build the consumer interest, which will give the receiver manufacturers a market. The BBC is no stranger to this pioneering role."

Second, by being one of the first developers, the BBC hopes to learn some valuable lessons early in the DAB game. It hopes to help shape the services and products available for it, such as receivers capable of working with the BBC NOW service.

"By being in at the very beginning of DAB, we are placed uniquely to influ-

The BBC hopes that even the least technically inclined listeners would be able to use and get more out of DAB easily. Other features being explored include electronic newspaper transmissions, pictures, fax, differential Global Positioning Service (GPS), paging and more.

Songs playing can be accompanied by data describing artists and titles. Programs can include schedules for the future and a variety of other information.

# By being one of the first developers, the BBC hopes to learn some valuable lessons early in the DAB game.

ence its development and build the kind of radio service listeners of the future will value," Forgan said.

# More than just a radio

Obviously, all the possibilities have not been explored yet.

Data will allow the listener more control and choice, hopefully with an easier interface than even standard radios of today. With use of menu driven screens, listeners could choose from the types of service they want to hear and see, rather than having to remember frequencies.

The nature of DAB will allow the BBC to change what is being sent at any time, whether it be audio, text or visual.

In fact, the data rate of the audio can be changed to accommodate the particular program being sent. Without announcing the changes to see what effect the listeners perceive, the BBC plans to experiment by adjusting bit rates, and therefore audio quality, based upon program content.

Audio data rates can be adjusted from 32 kilobits per second (kbps) to 384 kbps. The idea is to use only as much data as is needed. Talk programs, for


example, would be allocated less data than music, and therefore, free up space for other programs and information during that time. Efficient use is the goal.

At the moment there are five DAB transmitters in the area surrounding London, providing coverage for about 20 percent of the U.K. population. By March 1998, 27 transmitters will reach about 60 percent of the population. The BBC is working directly with GEC Marconi Communications Ltd. in the development of the transmitters and other DAB equipment.

The BBC always has had a strong commitment to radio, and it hopes that the advance into DAB will allow radio to "retain its place as a vibrant, creative, informative and flexible medium in the new communications age."

# **Question:**

Ever wonder
why transmitter
manufacturers operate
Altronic dummy loads
at NAB and other
trade shows?



# **Answer:**

The best performance and the most dependable dummy loads built.



# ALTRONIC RESEARCH INC.

WATER AND AIR COOLED MODELS FROM 1000 WATTS TO 1,500,000 WATTS

> P.O. Box 249 Yellville, AR 72687 (501) 449-4093

YOU GET MESSAGE Nokia sells numeric, alphanumeric and non-paging SCA receivers in more than 20 countries worldwide. FM subcarrier technology is a fast and cost-effective way to provide paging and other services on a local, regional and especially nationwide basis. Existing FM radio network can be utilized to provide you with paging coverage that is unmatched by any other paging systems. For more information, get in touch with Nokia, the leading supplier of FM subcarrier pagers. **PAGING** Nokia Paging Inc., 12345 Starkey Rd., Suite A, Largo, FL 34643 Tel. (813) 532-4241, Fax: (813) 531-4847

Circle (46) On Reader Service Card

Circle (197) On Reader Service Card

# Your Best ISDN Solution.





# Money Back Guaranteed!

Only CDQPrima™ with MUSICAM® is guaranteed to make your ISDN digital audio sound the best!

MUSICAM® is today's digital audio standard.

Only MUSICAM® has enhancements designed to sound best over ISDN phone lines. Only MUSICAM-USA® gives you a 30-day money back guarantee.

Don't just take our word . . .

Ask over 10,000 MUSICAM® codec users worldwide

**Ask USA Digital Radio DAB** 

Ask RCA DirecTV, LucasFilm and Top Recording Studios

We <u>guarantee</u> compatibility with MPEG II.

Prima will even make your other brand decoder sound great!

Don't stake your next ISDN remote on five-year old Layer III or Layer II technology.

Call MUSICAM-USA® for the facts!

World Radio History



670 North Beers Street Building 4 Holmdel, NJ 07733 USA Tel: (908) 739-5600 Fax: (908) 739-1818

Formerly:

Cornorate Computer System



# Germany Launches DAB in Bavaria

continued from page 1

selected people in the state. According to Helwin Lesch, president, Bayerische Medien Technik GmbH, the company responsible for coordinating this project, there are not 4,000 receivers available to start with, but he expected that problem to be solved within a relatively short period of time.

It was announced some time ago that Grundig would be supplying receivers for the project. Its new DAB receiver, the DCR1000DAB, is designed for mobile use. It was recently announced that Bosch/Blaupunkt would also have receivers available for the DAB project, which include a small screen for viewing the data transmission services.

The first of the receivers were given out to dignitaries, politicians and researchers. The cost of the receivers, which would normally be quite high, is being underwritten by the project.

# Behind the scenes

While many of the people participating in the tests will be enjoying the services of DAB, a wide variety of studies will be going on behind the scenes, including: investigating the willingness of the public

to accept the technology and the programming, as well as comprehensive technical measurements to make sure that Eureka-147 system is performing as well as expected.

# Unique cooperation

What also makes the Bavarian project somewhat unique is the cooperation between the public and private stations. Programs covering the entire test area include five programs from the public station, Bayerischer Rundfunk, and Antenne Bayern, the largest private station in Bavaria, that is broadcasting its regular program and an additional new one for DAB.

For the program-related data programs for the entire area, there are eight groups sending out programming. They include Bayerischer Rundfunk, Antenne Bayern, RT.1, More and More Communications and Fraunhofer Gesellschaft.

The pilot project is also transmitting separate regional programming into both Munich and Nurnberg, and beginning in the spring of 1996, separate regional programming will also be available for Ingolstadt.

The stations providing regional programming for Munich are all private, including Radio Energy, Aravelle, Charivari, and VIVA 2. Arabelle and Charivari are also distributing programrelated data services. The list of stations for Nurnberg includes three programs from Funkhaus Nurnberg, Radio Energy, and Radio Fantasy.

The competition for program distribution for the entire area was quite fierce. Thirty-one different stations and groups applied for the three transmission channels being offered, in the end two of the three went to "the Antenne" as Antenne Bayern is known.

Antenne Bayem is using the opportunity to rock Bavaria in a whole new way. The second frequency it was awarded is being used for the start of an Album Oriented Rock (AOR) station. The president of Antenne Bayern, Karl Heinz Hoerhammer believes that the AOR format will not only attract younger listeners but will show off the technical superiority of the DAB system.

Meanwhile, Bmt's Lesch said that from the start Bavaria was committed to making this a joint effort between the public and private stations and he is quite pleased of the level of cooperation to date. He, along with the other groups involved are convinced that sharing the airwaves is the only way DAB will be a public success in Bavaria.

# AES Dazzles with Wide Display of Innovations

**NEW YORK** "Audio in an Interactive World" was held here Oct. 6 through 9 at the Jacob K. Javitz Convention Center. The event set an attendance record of more than 18,000 participants and over 350 exhibitors.

Broadcasters present at the 1995 Audio Engineering Society convention saw the differences remaining between audio products and techniques for radio, music production, video posting and multimedia continue to blur. The digital infiltration continues into all fields, offering power and speed to users.

However, modern-day analog technology


well. Both Roland and Fairlight presented compelling demonstrations of their products' capabilities in this field.

A notable entry in the DAW marketplace came from Fostex, as it debuted its new DMT-8 system: a portable recorder/editor which physically resembles a portable tape multitrack recorder.

Software-driven DAWS for MAC and PC platforms have gone beyond mouse control. Vestax is currently prototyping a MIDI-based fader board to be offered with their HDR line of hard disk recorders.

### Where the crowds were

Exceptional interest was generated by Yamaha's new 02R digital console. Audio



Attendees Entering Exhibition Hall at Jacob Javitz Center

on compression techniques presented by Sony.

Of particular interest was the appearance of Viglione from the Buffalo FCC office, who quipped, "This is my first farewell appearance," a reference to the phasing out of the Buffalo Field Office.

Viglione's topics included updates on the implementation of the new EAS system, the deadlines for stations to be in compliance and the wait for equipment to be type-accepted by the commission for EAS operation.

Viglione turned to the issue of tower ownership and how changes are being made in the applications process, as applied to modifying and registering towers. According to Viglione, these changes can eliminate as many as 10 to 20 forms now filed by tower owners and occupants.

Changes are also under way in the tower violations process. In the past, all occupants on a tower received notice of one or more violations. Now the owner of the structure will be the only one cited.

While generally known by most engineers but hardly ever said, Viglione told the roomful of SBE members and guests the FCC will no longer conduct random inspections of radio stations, but will perform inspections on receipt of a complaint. When asked by one station owner who will be responsible for "policing" their stations, Viglione called for a conscientious, voluntary effort on behalf of SBE engineers to do so.

The Central New York chapter 22 has been recognized by the SBE several times in the past for the quality of their regional conventions. Both local and out-of-state attendance at the 1995 conference proved this to be an accurate assessment.

continues to flourish as well with an abundance of new tube equipment, processing technology and a series of analog workshops

show, the keynote speech had a passionate theme. Producer Phil Ramone stressed a need to "reach somebody emotionally" with audio; an objective easily missed in a tidal wave of technology.

# DAW of a new day

Digital audio workstations (DAWs) at the AES show came with a flurry of new features. Now a single system can be appropriate for both radio and music production with only a software alteration. Systems with optional video or timecode sync can

professionals from broadcast, music production and video attended continuing demonstration workshops on the mixer.

Alesis and Panasonic debuted enhanced versions of the Alesis ADAT modular digital multitrack recorder. The basic design was released in 1991 and uses standard VHS videocassettes to record eight tracks of high quality-digital audio (look for details on both machines in Studio Sessions in this issue of RW).

Fairlight and Sonic Solutions conducted ongoing demonstrations of audio-forvideo systems. Spectral's radio production suite drew broadcasters and radio production directors.

Laptop workstations were also in big demand, as evidenced by Roland's DM-

continued on page 11

# Syracuse SBE Draws

by Alan R. Peterson

SYRACUSE, N.Y. There is a reason the Central New York chapter of the Society of Broadcast Engineers regional convention has such widespread recognition: They put on a very elaborate show.

So much so, the event drew engineers from hundreds of miles away, including Northern Pennsylvania, Massachusetts and Canada. Unofficial attendance figures from convention chairman John W. Soergel placed the number at more than 430 guests and 200 vendor personnel.

The annual conference and convention for SBE chapter 22 was held Sept. 29 at the Sheraton Inn in Liverpool, N.Y., a suburb of Syracuse. Fittingly enough, the Sheraton is located on Electronics Parkway here.

Highlights of the regional convention included technical papers, a tour of a remote production van and a visit from Dave Viglione of the Buffalo, N.Y., FCC office.

Exhibitors took up two large rooms in the complex with nearly 80 booths occupied by manufacturers, distributors and services. Among the more notable names, Sony Electronics, who possessed one entire wall of exhibitor space; Northeast Broadcast Labs, showing off digital equipment from Roland and Arrakis; and Nynex, with a compelling audio-video ISDN demonstration.

Syracuse-based companies were on display as well, including Wheatstone (broadcast and production consoles) and Benchmark (analog and digital mic preamps and distribution

Technical papers were primarily video-oriented but included topics of interest to radio engineers. Among them, a talk on the Tektronix Time Domain Reflectometer and a workshop

Although new technology carried the

perform post-production for television as

# Audiences never age.

# Music never changes.

# Formats always stay the same.

# And Digital is just a passing phase.



# Damn.

We created the first successful all-digital sound processor to give FM stations absolute flexibility. Be able to adapt to new music, personalities, or formats. Tailor sound to attract new audiences. And have the ability to upgrade with simple, inexpensive software—instead of tossing out an entire capital investment.

Somehow, that makes a lot more sense to us than trying to compete in today's radio market with outdated analog technology. But we could be wrong. Dead wrong. After all, digital could be just a passing phase. Elvis could really be living in Cincinnati. And WKRP could be the future Damn.



A Harman International Company

# Innovations Dazzle at AES

continued from page 9

800 system, the SADiE portable and the afore-mentioned Fostex DMT-8.

### Recordable media

CD recorders are no longer hefty components requiring several rack units of space. Recorders and duplicators are now small enough to occupy a drive space in a PC. Hardware from Yamaha, K&S Jukeboxes, Digital Audio Labs, IPC Technologies and others were shown by Revelation Products Corporation. Desktop production and simultaneous duplication of 20 CD-Rs or CD-ROMs per pass is possible with this new technology.

Of particular interest was the inclusion of Iomega removable disk drives in E-mu and Roland products. The Iomega JAZ consists of two hard disk-type platters in a hefty composite case. When inserted into an Iomega drive, a rigid steel band is pushed aside to offer the read-write heads access to the disk surfaces.

In their basic device configuration, the JAZ can store I GB of sample memory or audio data. It will be interesting to see if any other companies adopt the Iomega device as a new default standard for high-capacity removable audio media.

Magnetic tape is not down for the count just yet. Exhibitors proudly displayed analog and digital tape-based recorders, including Tascam's portable multitracks. Digital units from Alesis, Fostex, Nagra, Otari, Sony and Studer rounded out the exhibitors of tape-based recorders.

The latest incarnation of Otari's classic 5050 two-track analog reel recorder was shown at their booth, along with the comment "We still make and sell a lot of these machines."

## Technology

New DSP developments from Motorola have yielded the 56009 Digital Signal Processor.

While not yet available, the 56009 is derived from Motorola's Symphony family of processors, with enhanced features such as large on-chip memory (without retrieving external code), an 80 MHz internal clock and the capability to process a variety of digital audio compression functions. Present applications requiring this much processing power include Dolby AC-3, MPEG Layer II and Digital Theater Systems.

The 56009 joins the 56004 processor, which is used extensively in digital EQ, automotive sound systems and audio/video receivers.

Analog Devices, Inc. conducted live demonstrations of their award-winning analog and digital signal processing circuitry. These devices have found their way into consumer and professional audio applications and broadcast equipment.

# Compression and transmission

Products and methods of audio data compression and transmission were of great interest to broadcasters.

Audio Processing Technology displayed the DRT-128 Digital Reporter Terminal, designed for outside broadcast of news and sports events and delivery of high-quality audio over ISDN lines. For PC audio, the ACE100 Range expansion card and X-Console software combine to form a newsroom audio editor capable of recording and replaying compressed and uncompressed audio.

Dolby Laboratories featured the DolbyFAX system. This uses ISDN lines to transmit high-quality digital audio for professional recording, film and video applications.

Comrex Corporation drew interest with the DX200 digital codec, capable of CDquality real-time audio. Comrex products are available for G.722, apt-X and MPEG Layer II algorithms and suitable for a number of applications and budgets.

CCS Musicam demonstrated their program delivery service for transmission and storage of Musicam-encoded broadcast material. The system allows for transmission, storage and auditioning of audio and a "cart wall" environment for archiving.

### Seminars and speeches

The keynote address was delivered Friday afternoon Oct. 6 by eight-time Grammy winner Phil Ramone. The message delivered was simple and direct: "Reach someone emotionally ... find the emotional tie between musicality and technology."

With the importance of audio-for-video and enhanced technologies such as three-dimensional sound, Ramone's message to go for the emotion of the audience — not just a technically-perfect sound — was an important one.

Broadcast interest was high for a talk given by John McCarthy and John Stewart of the Canadian Broadcasting Corporation: "Producing Radio Drama Using Networked Digital Audio Workstations".

Slides of the new state of the art facility drew reactions from the audience, including shots of a fully-equipped kitchen/bathroom for ambient effects, multitrack music rooms and a hallway with trapdoors revealing various surfaces to enhance real footstep effects.

A surprise was waiting for participants in the "New Solution to the Unbalanced-to-Balanced Interconnect Problem," hosted by Rob Silfvast of Euphonix Inc.

The patented method uses only a single resistor in a key location to achieve the noise-rejection capabilities of a balanced audio circuit. Comparisons to this method were drawn to direct boxes and transformers, but the data proved the single-resistor method to be sound.

"Audio Compression for Network Transmission" drew an audience interested in sending audio over the Internet, and a two-part session on "Low Bit-Rate Audio" gave members a greater understanding of data compression methods and advantages.

Engineers interested in studio design and equipment had their choice of sessions on "Acoustic Diffusion", "Aurilization and Room Acoustics" and "Perception and Subjective Evaluation".

"The ISDN Studio" workshop was presented Sunday, Oct. 8, with demonstrations, discussions and slides of various ways studios can use the power of ISDN. While concentrating mostly on studio/artist integration, information at this workshop was of great value to broadcasters looking to enhance their station's versatility with remote ISDN broadcast capability.

iiity.

Look for a review of new products exhibited at the AES Convention in the Nov. 15 RW.

# Country King Of the Radio

by Lynn Meadows

**NEW YORK** "Everybody's gone country," sings Alan Jackson at the end of his popular single and that applies to radio too.

applies to radio too.

Country remains the leading radio format according to the Katz Radio Group's report, National Format Averages for spring 1995. The report tracked programming performance over the past 10 years.

The report indicated that '70s, oldies, urban AC and alternative rock formats also experienced gains. News/talk stations were still doing well — thanks to the O.J. Simpson trial.

While the number of country stations increased, the Katz Radio Group indicated that the format had fractionalized into two groups with one targeted to younger, rock-based listeners and another aimed at older, soft/gold oriented listeners.

There was a large increase in the number of stations with an alternative/modern rock format. Katz concluded that the format had risen above "niche" status to be a strong player in many markets.

Gold-formatted stations were also doing well despite the increase in '70s-based programming formats. According to the Katz Radio Group, this was extra proof that "'70s oldies and gold stations appeal to two different groups of listeners"

The report showed that urban AC also attracted new stations but not at the expense of urban contemporary formats. The Katz summary said that "the average market now has more stations appealing to the black audience and more crossover listening is taking place."

The Katz Radio Group analyzed 4,065 radio stations in 161 Arbitron markets to produce the figures for the study on format classification.

# Liability Rule Opens Coffers

**WASHINGTON** Monetary relief may be in your future if your station uses an underground storage tank (UST) to store petroleum for your generator.

The EPA issued a Lender Liability Rule in September that will make it easier for owners of USTs to get the capital necessary to upgrade their tanks.

By Dec. 22, 1998, all USTs must be protected against corrosion and have spill and overfill prevention devices. That means tanks installed before Dec. 22, 1988, have to be replaced or upgraded.

In the past, some lenders were hesitant to make loans to owners if the property used as collateral contained a UST. Lenders worried that they would be burdened with the environmental responsibilities if they had to foreclose on such a property.

"Until now, EPA believes that concerns over environmental liability have made a significant number of lenders reluctant to make loans to otherwise credit-worthy owners and operators of USTs," the rule read.

The EPA's new rule takes effect Dec. 6. A lender will be exempt from compliance with UST requirements on three conditions: it holds an ownership interest on the property as collateral; it does not engage in petroleum production, refining and marketing; and it does not participate in the management or operation of the LIST.


Unless another operator at the site can be held responsible for UST regulatory compliance, however, the lender will be responsible for emptying and closing the UST within 60 days after a foreclosure.

By making lenders feel more at ease about their responsibilities, the new Lender Liability Rule should open up the coffers for stations needing capital to make UST improve-

- Lynn Meadows

# HNAT HINDESjine

# **FM ULTRAMOD**



The UM-2000 is a self contained split band stereo FM processor, with AGC and an - ultra transparent - digital stereo generator. Designed to give you concert quality, at a price you will like.

Contact us for details and dealer information.

audio processing hnaturally HNAT HINDES line

42 Elaine st. Thompson, Ct. (860) 935-9066, 935-9242, fax (860) 935-9919

# ROOTS OF RADIO

# Radios Were Not Built in a Day

by Dan Hindman

**BUFFALO, N.Y.** On the anniversary of radio, let me try to explain the difficulties I had to overcome as a small boy just to bring "music" into our home.

In the 1930s, radio was having a good start and I was about 10 years old. I remember going to someone else's house to see and listen to a radio. It was the first time I ever had a chance to put on a set of earphones and listen to someone talking or playing music. The owner mentioned how much better his radio was than the old crystal set he had.

# No money

Because I did not have any money, a crystal set looked pretty good to me. The only way to get a set was to make one. I went to the library to get some information but old magazines provided most of the detail.

First, I had to make the crystal — a small piece of lead with imperfections on the top to create a rectifying action.

I had a little area in the basement next to the coal bin where I built things too dirty to build upstairs. I put some lead BBs (air gun pellets) in an old iron spoon and inserted the spoon into the flames of our hot water heater. When the lead melted to a liquid, I poured it into a metal bottle cap with the diameter of a dime.

Then, before the lead had a chance to

cool, I dropped a little yellow sulfur on top. The sulfur smoked and turned black and when it cooled, it formed the basic crystal which is the heart of the crystal set.

Of course, a year later it was possible to buy a crystal ready made using a piece of galena (lead oxide) in place of the burned sulfur.

Some of our wealthier neighbors had battery radios. On the floor behind their radios was a line of batteries that was connected to the radio. Every night when they turned the radio off, they would connect all the batteries to a battery charger so the next night they could listen to the radio again. At that time, everyone would sit around the radio with earphones on their heads to listen.

Earphones were not too hard to come by because the new radios came with loud speakers. Needless to say people preferred to listen without earphones which left a few earphones around that a 10 year old boy could have for cutting a few lawns.

### Heavy sounds

The earphones were heavy weights consisting of two coils of very fine wire. The coils were wound on a soft iron form shaped like a spool of thread.

Lying across but not quite touching the two spools was an iron diaphragm. The electrical signal passed through the coil vibrating the diaphragm at the same speed as the signal passing through the coils. Up until a few years ago, your telephone receiver was basically the same old earthone.

Getting back to the crystal set, one of the problems was finding enough wire to wind what was then called the tuning coil. I also had to find enough wire to suspend an aerial (antenna) high and 200 A crystal set was a great idea if you lived in a town with just one radio station. If there were more than one station in town, you would hear the strongest station the loudest with the other stations in the background. Sometimes the other stations were just as loud depending on their power and location.

Your choices were to adjust the turns on the tuning coil or wait until the other stations went off the air and only one remained.

I had two major problems building my

# The tube was cool so I removed it. I could remove seven of the tubes and the radio worked just as well.

feet long. I managed to get enough wire for our antenna and turning coil by taking apart electric motors, transformers, and anything else with wire.

The basic construction of a crystal set consists of a long high antenna connected to one end of the tuning coil. The other end of the coil was connected to ground. The local radio station transmitted its signal that was collected by the antenna. The signal would pass through the coil to ground. If the coil was wound to favor the local radio station with the correct number of turns, a stronger signal would be available to travel to the crystal.

### Cat's whiskers

To get the processed signal out of the crystal and sent to the earphone, I had to find the best spot or location on the crystal. To accomplish this, I used a "cat's whisker." A cat's whisker consists of a piece of spring wire, fastened close to the crystal but not touching and capable of being bent and loosely positioned on the crystal.

With everything wired correctly, I would put on the earphones and adjust the cat's whisker until I heard a station. If anyone walked by while I was listening, it would vibrate the cat's whisker and I would have to reposition it to get the station back.

first crystal set: my father and my mother.

I did all my crystal making in the basement and my father thought I would burn the house down. I guess I would feel the same way if I saw my 10-year-old son run across the basement with a red hot spoon full of melted lead, pour it into a bottle cap sitting on a wooden box, and throw yellow sulfur into the lead. This filled our basement with smoke and left a pungent odor that lasted several weeks.

### Unbelievable

My mother could not believe that music could come from the air without batteries or being connected to the house current. Sometimes a strong station would come on the air and she could hear it if the earphones were just laying on the table.

Sometimes, I picked up out-of-town stations late at night by waiting for the local stations to go off the air. My mother would come into my room just to make sure I was not connected to any form of power that could cause problems.

Radios were improving by then. Instead of batteries, they operated on regular house current. People would buy a radio based on how many tubes it had — just like buying a car and people bragging about the number of cylinders. Everyone

continued on page 22



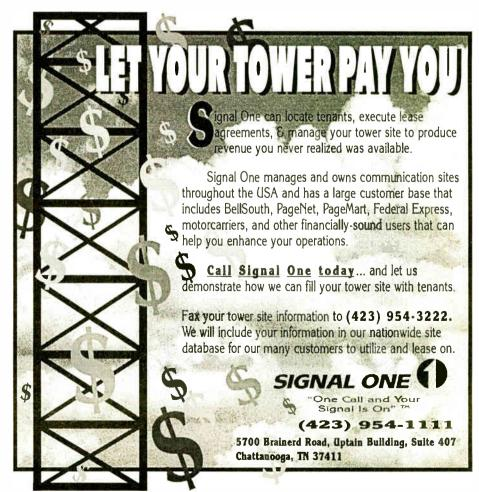
**FM and TV-BTSC AUDIO PROOF TESTING** is reduced from hours to minutes with System One from Audio Precision... Automatic proofs run properly at constant deviation, plotting the required generator amplitude... and when finished, the results are stored in graphic form for your records.

**SPLIT SITE** proofs are simple with System One's available separate generator and analyzer configuration. With immediate capability to view and control both instruments, it's like being in two places at once.

**THE REST OF THE TIME** System One is the universal audio test set for maintaining any audio device or channel... STLs, consoles, carts, cassettes and RDATs, digital recorders and workstations...System One is the only product that can completely test both your analog and digital audio.



Circle (190) On Reader Service Card



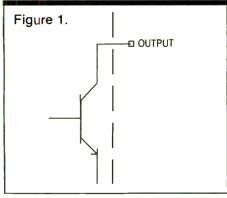
# BOTTOMLINE BROADCASTER

# Create an Organized Studio Wiring Scheme

by James Murphy

**MORGANTOWN, W.Va.** It seems that every time I install a new piece of audio equipment, I end up connecting at least as many, if not more, control circuits.

I remember back in the old days (pttooey), the only wire you needed when installing consoles, tape recorders or phone equipment was just shielded audio cable. Nowadays we have tallies, open collectors, input data and dry closures;



not to mention RS-232 and even parallel connections. More often than not these newfangled turbo-gizmos required multiconductor cables just to accommodate the control circuits.

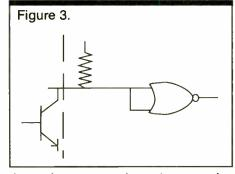
By the time you add a few of these magic boxes into your scheme — if you do not have some kind of system — it will look as though some giant bird has been making trips to the scrap wire heap and is building a nest in your equipment racks.

Before we go any further into systems, we

might explain the different types of inputs and outputs to help you understand the importance of having an organized method of handling them.

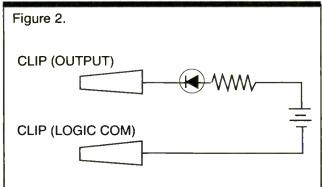
are off, so keep your external voltage supply low.

All that having been said, now you can determine if the output is working properly. Connect the clip to an output and the other end to a logic common, then set



the equipment to activate the respective output. The LED will light when the output becomes active or "turns on."

This type of output should only be used to drive a lamp or relay. If you try to interface this output into digital logic using a pull-up resistor or similar scheme as shown in Figure 3, remember that the collector does not sink completely to ground. In fact, the voltage level drops to only about 1.2 V. This is not considered a valid logic-Low condition and might cause erratic logic behavior.



In our example the output of the NOR gate would not go high at turn-on.

The best way to interface with this type

of output is with a reed relay properly protected by a diode and used with a voltage of 5 to 12 V. Use the dry contacts of this relay to perform logic or to control external functions. Used with a pull-up resistor, the relay contacts will provide proper logic levels to downstream gates, albeit at a slower transition.

### Inputs

Figure 4 shows a typical transistor input. This type requires a logic-High condition, or voltage transition, which will provide the base current necessary for turn-on.

This circuit is rare, mainly due to the narrow input requirements. Placing too much voltage at the input can easily destroy the BE junction while insufficient bias can cause erratic or sometimes bizarre behavior of the equipment. As a cure, most manufacturers have gone to opto-isolator circuitry to make input requirements more (geek term) "user friendly."

Figure 5 shows the topology of an optical-isolator circuit in a chip. The transistor will perform the necessary input change in logic when the diode is "light-

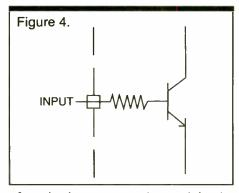
ed." This can be done by placing a negative voltage at the cathode or a positive voltage at the anode, whichever protocol the equipment uses.

The idea here is: If the diode is forward-biased to any reasonable level, the transistor will do its job.

As I said, when you begin connecting these inputs and outputs to various distribution amplifiers, switchers, routers and consoles, wiring can become a mess. A little thought and preparation can avert this wiring jungle, and can

make troubleshooting much easier when the time comes.

In Figure 6, we use a terminal block that should be mounted in an accessible, well-lighted place. It doesn't matter what type

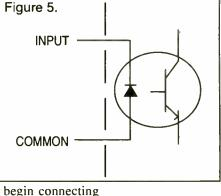


of termination you use as long as it is adequate for present and future connections.

Incidentally, it is wise to terminate all connections to the equipment. Don't fall into the trap of thinking that you are going to use only those inputs required at the outset. Eventually you will use them all. Trust me.

The wiring scheme is simple. Connect the positive side of the (external) power supply

to the top termination. This should be protected. Next, jumper down the block every other termination, and mark these as "Pull-up 1," "Pull-up 2," and so on. Connect the negative side of the power supply to the bottom terminal, then on to the equipment's logic common.



# **More connections**

Next, connect each output from the equipment to the even terminations down the block. Mark them "Out 1," et al., to continued on page 14

# Outputs

Most outputs in modern equipment are called open collector, or just OC for short.


Figure 1 shows the internal schematic of this type of output. The first thing to remember about this output is that you cannot check its operation with an ohmmeter. In fact, the meter should read infinity with the equipment off because you are reading across two PN back-to-back junctions.

To determine if this output is working properly, you essentially need to wire it up. This circuit requires a load and supply in order to operate. If you cannot do that, you will need to construct a test circuit similar to that shown in Figure 2. With these few components, you can determine whether an OC circuit is turning on or not.

If you build this, limit the circuit to approximately 20 milliamperes (mA) to keep from burning out the equipment's output transistors. Most of them will handle more, but check your service manual before you exceed 20 mA. If you use a 9 V battery, use a 470 ohm resistor. Adjust this resistor value if you use a higher supply.

Understand the output transistors will have this voltage across them when they

# Your Listeners Are Ready For RDS/RBDS... Are You?



**Available through:** ▲ Broadcasters General Store ▲ Harris Allied ▲ RF Specialties

his year, RDS/RBDS consumer radios are being purchased by your listening audience, which means the time is right to pursue the revenue opportunities RDS/RBDS has to offer.

RE AMERICA continues its tradition as the leader in RDS/RBDS technology, now with a family of products. Whether you choose the RE 533 for single-user datacasting or the RE 532 for multi-user datacasting, RE has the right encoder to meet your budget and operational

RE takes the risk out of choosing an RDS/RBDS encoder by employing flashprom technology in both the RE 533 and the RE 532. Future upgrades and enhancements are simply downloaded via disc software available from RE. You make the choice, the RE family has got you covered.



31029 Center Ridge Rd. Westlake, Ohio 44145 Phone: (216) 871-7617 A Fax: (216) 871-4303

# FEEDLINE

# Use Vectors to Understand DA Patterns

by W.C. Alexander

**DALLAS** How do all those towers make the station directional? I have had station owners, managers, program directors and listeners ask me that question countless times over the years.

One way is to use a bunch of techno-jargon. Remember what they taught you in college? Either dazzle 'em with brilliance or baffle 'em with ... well, you know.

Another option is to get out a pen and paper and sketch out a simple vector diagram of a two-tower, zero-null array. This is most likely what your college instructor used to introduce you to the principles of directional antenna operation, and it works!

Beyond the curiosity of nontechnical people who are exposed to or otherwise involved in some way with a directional antenna (DA), I have gotten a lot of blank stares from station engineers, too. These people are supposed to know exactly how all this stuff works, right? Well, maybe not.

I have found that most engineers who have not had a good deal of experience with DA design and tune-up often have only a surface knowledge of DA theory. A lot of station engineers that have been charged with the maintenance and wellbeing of one or more complex directional antenna systems fall into this category. They understand the basics and know the significance of antenna monitor indications and base current values, but when something goes wrong, they do not have a clear idea of which way to go.

An understanding of complex numbers, some basic directional antenna theory and skills in the use of vector addition can point these folks in the right direction.

# The vector formula

As a first step to understanding the use of vectors, we need to take a glassy-eyed look at the DA vector formula in its entirety. This will give the mathematicians who are reading this something to do while laying the foundation for some (much) simpler

calculations later for the rest of us. The equation to express vectors for a directional array is the same equation that can be used to calculate the pattern shape for a directional array of *n* towers.

This equation is:

$$E = \sum_{k=1}^{k=n} E_k f_k(\Theta) \angle \beta_k$$

Where:

E = total effective field strength vector at unit distance (P) for the antenna array with respect to the voltage vector reference axis.

ence axis.  $k = k^{th}$  tower in the directional antenna array.

n =total number of towers in the array.

 $E_k$  = magnitude of the field strength at unit distance in the horizontal plane produced by the  $k^{th}$  tower acting alone.

 $f_k(\theta)$  = vertical radiation characteristic of the  $k^{th}$  tower.

 $\Theta$  = elevation angle of the observation point (P) being measured up from the horizon in degrees.

$$\beta_k = S_k cos(\Phi_k - \Phi) + W_k$$

(Phase relation of the field strength at the observation point P for the  $k^{th}$  tower taken with respect to the voltage vector reference axis.  $S_k cos(\Phi_k - \Phi)$  is the space phasing portion of  $\beta_k$  due to the location of the  $k^{th}$  tower and  $W_k$  is the phasing portion of  $\beta_k$ .)

Where

 $S_k$  = electrical length of spacing of the kth tower in the horizontal plane from the space reference point.

 $\Phi_k$  = true horizontal azimuth orientation of the  $k^{th}$  tower with respect to the space reference axis.

 $\Phi$  = true horizontal azimuth angle of the direction to the reference point (P) measured clockwise from true north.

 $W_k$  = time phasing portion of  $\beta_k$  due to the electrical phase angle of the voltage (or current) in the  $k^{th}$  tower taken with respect to the voltage vector reference axis.

Got all that? Yeah, me too.

This equation, when applied to a directional array, will yield a complex number that represents the field strength and phase of the signal arriving at a particular observation point from each element in the array. I will not try to explain the use of the formula in its entirety but rather will use part of it to plot vectors.

### An easier way

To see the vectors for a particular azimuth, all we really need to know are the theoretical parameters and the following formula:

$$\beta_k = \Theta_k + [S_k \cos(\Phi - \Phi_k)]$$

Where:

 $\beta_k$  = phase relation of the field from tower k on the specified azimuth.

 $\Theta_k$  = phase of tower k with respect to the reference tower.

 $S_k$  = electrical length spacing of tower k from the reference tower.

 $\Phi$  = true horizontal azimuth angle for which the vector is being calculated.

 $\Phi_k$  = true horizontal azimuth orientation of tower k from the reference tower.

If you look closely, you will see that this is actually the rotational portion of the other formula. At first glance, it looks a

lot easier, but what are all those variables? Look at a typical set of directional antenna theoretical parameters and see if things start to make sense. Look at Table 1.

TABLE 1.

Tower 1	<u>Field</u>	Phase	Spacing	Orientation
	1.000	O	O	O
2	1.000	90	90	0

Does this look familiar? It should. These are the theoretical parameters of a typical two-tower directional array. Every DA has a set that includes the same parameters. The values listed under the "Field" heading are ratios. All other values are in electrical degrees. The reference tower is tower 1. Plug these parameters into the vector formula and see what happens.

 $\Theta_k$ : This is the phase of the tower with respect to the reference tower. In this case, the phase of the reference tower with respect to itself is zero, and the phase of tower 2 with respect to the reference tower is 90 degrees.

 $S_k$ : This is the spacing of the tower, in electrical degrees, from the reference tower. In this case, the spacing of the reference tower with respect to itself is zero, and the spacing of tower 2 with respect to the reference tower is 90 degrees.

 $\Phi_k$ : This is the orientation of the tower, in electrical degrees, from the reference continued on page 16

# **Organized Wiring Scheme**

continued from page 13

match the pull-ups directly above them.

Voilà. You now have an organized, systematic wiring scheme requiring only a single-pair cable to energize a relay or a lamp. This will prevent the nightmarish scenario of running a single wire to a relay and a single conductor back to a supply; a situation that will — at some point in the future — send the most learned colleague to the nearest aspirin bottle or pub mumbling your name peppered with expletives.

Inputs can be handled the same way. If a negative supply is needed, simply terminate the negative and fan it up the block, then connect the positive to the block's first terminal and on to the equipment. The inputs are then terminated between the voltage terminals and labeled as "Input 1," "Return 2," and so on.

Again this permits a paired cable to be

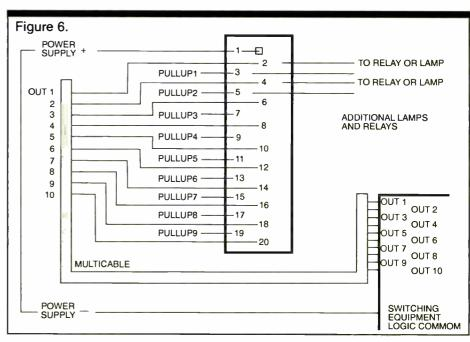
run to a set of switch contacts or relay contacts. Closure activates the opto-coupler, and the rest is, well, magic.

Some equipment will permit you to connect to its internal supply, but usually the manufacturer requires you to supply your own pull-up. This is wise thinking as it prevents external short circuits from spiking or sinking a bus that could damage computer and memory components.

Although it will take a bit more time at the outset, you will be rewarded many times over when you need to troubleshoot or add new functions. If you don't have the parts in your junk box for this one, you had better look for a new junk box.

Jim Murphy is director of engineering for the West Virginia Radio Corporation. He can be reached via e-mail at jmurphywv@aol.com or by telephone at 304-296-0029.





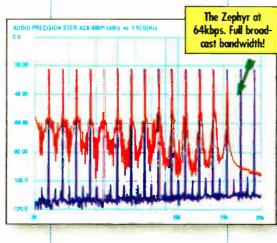
# Compatibility, Confidence, and Cost Savings

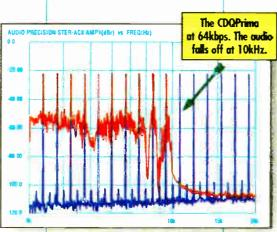


- Designed by Telos specifically for radio applications on ISDN and Switched 56.
- Clean, uncluttered front panel for simple operation. Full metering, call duration timer, headphone jack, and mic/line inputs.
- Built-in input protection limiter. When your talent screams, your audio does not distort.
- RS-232 bidirectional date at 9600 baud for communications and control. Windows-based software included free.
- Four end-to-end "contact closures" for remote machine control.
- Optional AES/EBU input/output module.
- The ideal solution for remote broadcasts, ad hoc networks, voiceavers, distribution of commercials, backup to satellite and microwave links, and many other applications.

ports, news, voiceovers. and most other remote broadcast applications are mono. Before Zephyr, the choice was between sacrificing fidelity or using multiple ISDN channels. Not so for Zephyr users who spent the last two years enjoying better sound and lower transmission

costs





On just one of the two digital channels of an ISDN circuit, Zephyr's Layer III delivers 15kHz mono audio.

And it yields the same results with a Switched 56 circuit.

Other schemes offer a meager

7kHz to 10kHz

audio.

Zephyr reliably
provides more than
just the superior mono
and stereo quality
of Layer III. With
Layer II and G.722
no product lets you
easily connect to
more sites than Zephyr.



only from



2101 Superior Avenue Cleveland, Ohio 44114 +1.216.241.7225 FAX: +1.216.241.4103 email: info@zephyr.com

# Only Zephyr Has...

- Full compatibility with Zephyrs used by broadcasters worldwide, as well as backward compatibility with all Layer II implementations, such as MUSICAM.
- A split channel mode that allows you to transmit two different mono programs to two separate locations using just one ISDN circuit and one Zephyr.
- An integrated terminal adapter designed for the non-technical operator. Setting up a remote is as easy as sending a fax.
- Telos quality and value resulting from over a decade exclusively dedicated to products for the broadcast-to-telephone interface



The Best Way to Hear from There™



Telos Systems, the Telos logo, Zephyr, and The Best Way To Hear From There are trademarks of TLS Corporation. All other trademarks are property of their respective holders.

Graphs are produced using the protocol Audio Precision Tech Note #14. Complete test results available upon request.

# **Understanding Patterns**

tower. In this case, the orientation of the reference tower with respect to itself is zero, and the orientation of tower 2 with respect to the reference tower is 0 degrees, or true north.

 $\Phi$ . This is the azimuth from the center of the array to the observation point. Another way to express this is as the azimuth on which we wish to compute the vectors.

Start with  $\Phi = 0^{\circ}$  true. When we plug in all the parameters for tower 1 (the reference tower), we come up with a value of 0 degrees. This is the same as the phase of tower 1, and this will always be true of the reference tower.

If the phase of the reference tower had

been other than 0 degrees, the formula would have yielded whatever the phase of the reference tower was. In other words, it is not necessary to run the reference tower through the formula - only the other towers in the array. Just know the field and phase of the reference tower. The complex number representing the vector for tower <1 at an azimuth of 0 degrees true, then, is 1.000∠0°.

### The second tower

Now run the parameters for tower 2 through the formula. When I did this, I came up with a phase of 180 degrees, so the vector for tower 2 at an azimuth of 0 degrees true is 1.000∠180°.

With these numbers in hand, plot them on a piece of paper. You will need nothing more than a ruler and protractor. Starting near the center of the page, make a dot to represent the starting point. Using the protractor and ruler, draw a line 1.0 inch long at an angle of 0 degrees, or straight up on the page. This represents the vector of tower 1.

Now, move the protractor to the end of this line (the north end) and draw the vector for tower 2. This line, 1.0 inches long at an angle of 180 degrees (or straight down), will lie back over and completely cover the tower 1 vector, with the end falling back at the starting point. The resultant vector is the distance and angle between the starting point and the end of the tower 2 vector. Since these points coincide, the resultant vector is  $0 \angle 0^{\circ}$ .

This vector diagram for an azimuth of 0

degrees true shows graphically how at that azimuth the signals from the two towers completely cancel one another.

### New heading

Now try the same thing at an azimuth of 180 degrees true. Remember that the vector for the reference tower is always the same; in this case 1.000∠0°. Plugging parameters of tower 2 and a 180 degree azimuth into our formula, a vector of 1.000∠0° comes up. Draw the two vectors on paper, and it is easily seen that the vector from tower 2 completely adds to the vector from tower 1, yielding a resultant vector of 2.000∠0°.

Now try something in between. Plug in an azimuth of 90 degrees true and tower 2's parameters, and you should come up with a tower 2 vector for 90 degrees true of 1.000∠90°. Draw tower 1's vector of 1.0 inch at an angle of 0 degrees, then draw tower 2's 1-inch, 90 degree vector onto the end of that. If you measure the resultant vector, you will find it is 1.414 inches in length at an angle of 45 degrees.

You can see from this graphical representation that the signals from towers 1 and 2 partially add to produce a field that is greater than the field of either one, but less than the sum of the two combined. If you run the same problem for an azimuth of 270 degrees true, you will come up with the same vector.

Go ahead and try this at other inbetween azimuths. When you get closer to 0 degrees, you get more cancellation of the two signals; when you get closer to 180 degrees, you get more addition.

What if you have more than two towers? Simple. Calculate the vector for *each* tower and draw it onto the end of the preceding vector. The resultant vector will still be from the starting point to the end of the last vector. When dealing with more than two towers, label the vectors as you draw them. It is easy to lose track if you forget to label them.

# Now the vectors

Now that we have all these vectors, we have at our disposal a method of graphically depicting what is happening on any given azimuth with an array. This is particularly helpful when setting up an array or working to correct a problem.

By plotting the vectors on a given radial, you can see how different towers interact to create the resultant field on that radial. Many monitor points are on null radials, where complete or nearcomplete cancellation occurs. By plotting the vectors, you can visualize how towers pair-up on the radial.

In more complex arrays, pairs of towers often cancel other pairs of towers. Using vectors, you can get a mind picture of the best way to go about array adjustment.

What happens when you cannot achieve a null on a given radial? Often, this is caused by reradiation, which introduces an unknown or error vector into the equation. This is beyond the scope of this discussion, but I mention it because it is a common occurrence. More often than not, however, the effects of reradiation are very localized and do not affect an entire radial.

By bettering your own understanding of directional antenna theory, not only will you improve your own stock-in-trade, but maybe you will not get so many blank stares when you explain the mystery of the directional array to the general manager's golfing buddies.

Chris Alexander is the director of engineering at Crawford Broadcasting in Dallas. He can be reached at 214-445-







Digital Courier's Way.

# Say Goodbye To Couriers And Dubs.

This is supposed to be the digital age. So why are you still waiting around for couriers. analog dubs or satellite feeds?

Join the Digital Courier International network. It's a fast, digital solution for audio delivery.

With DCI you can ship and receive CD quality audio spots over phone lines. In fact, commercials can be delivered to you from across the continent in as little as one hour. With traffic instructions attached.

This will cut down on the missed air dates and make-goods that you get all too often using couriers, satellite

feeds and any other digital delivery system.

DCI is the only two-way audio distribution network in the world that connects radio stations, production studios and distribution houses, too.



There's no charge to receive spots. We'll even pay for the lines and a 486 PC. All this for a one-time installation fee of only \$250.

So stop messing around with analog dubs. Join Digital Courier International today.

Call Toll-Free 1-800-488-2021 for more information.











Comrex NEXUS ISDN Codec

Comrex Codec Buddy



Telos Zephyr™





CCS Audio Products CDQPrima Series Codecs

# Telos Zephyr™ Digital Network Audio Transceiver





The best way to bear from there TM

ephyr makes transmitting CD quality audio as easy as sending a fax. Integrating the most advanced audio coding and digital telephone technologies in a single unit, Zephyr is the perfect choice for news, sports, music, and production.

On just one ISDN circuit, Zephyr can transmit two-way 20kHz stereo audio plus ancıllary data virtually anywhere in the world.

To code the audio signals for transmission, Zephyr uses ISO/MPEG Layer III. To most listeners, the coded/decoded audio cannot be distinguished from the source.

In addition to Layer III, Zephyr also incorporates the ISO/MPEG Layer II and G.722 coding schemes. Coding on the transmit and receive paths can be independently selected from the three offered schemes to achieve the compatibility and performance appropriate to your application.

The ISDN terminal adapter built into Zephyr was designed by Telos specifically for broadcast and professional audio applications.

The controls are straightforward for easy operation by non-technical users. Zephyr includes full metering, a headphone jack, mic/line inputs, input protection limiting, and the capability to be remotely controlled.

Call the Harris Allied Broadcast Sales Center for complete ordering information.

Stereo models with terminal adapter start at \$4980.



1-800-622-0022

### Features

- Both the superior audio of Layer III and compatibility with installed Layer II-only codecs.
- Only Layer III permits mono 15kHz operation on a single ISDN "B" channel or one Switched 56 line.
- Unique split channel mode allows you to send two different mono programs to two separate locations using just one ISDN circuit.
- Clean, uncluttered front panel for simple operation.
- Built-in terminal adapter with auto-dialer and ISDN telephone mode that permits standard voicegrade calls to a Plain Old Telephone Service (POTS) phone.
- RS232 bi-directional data at 9600 baud for communications and control. Windows-based software included free.
- Four end-to-end "contact closures" for remote machine control.
- Built-in protection limiter. When your talent screams, your audio does not distort.
- The ideal solution for remote broadcasts, ad hoc networks, voiceovers, distribution of commercials, backup to satellite and microwave links, and many other applications.
- The finest sound, the easiest to use, and the most compatible.

# CCS Audio Products CDQPrima™ Series Codecs

### Features

- CCS MUSICAM® is compatible with all ISO/MPEG Layer II codecs.
- Integrated Support Processor does more so your work is easier.
- World power supply.
- 18 Bit A/D and D/A converters gives you increased signal-to-noise ratio for better audio sound.
- Plug-in communications interface modules compatible with all CDQPrima configurations.
- AES/EBU interface doesn't require a slot and gives you industry standard direct digital input and output.
- Alterable control store to download software changes locally or via an RS232 connection.
- Back lit LCD display.
- Inbuilt dial keypad lets you dial with no need for separate terminal adapters.
- Full remote computer control lets you set up feed without being there.
- Ancillary RS232 data so you can have e-mail or a broadcast messaging system anywhere you deliver digital audio.
- Room for additional compression algorithms allows your CDQPrima to grow as perceptual coding technologies continue to evolve.



Intelligent codees with the world's best sound

DQPrima codecs are breakthrough technology. The CDQPrima codec series is the third generation of CCS codecs containing MUSICAM®, the first and only compatible digital audio enhancement to MPEG Layer II. Unlike any codec before, CDQPrima goes beyond the basic function of simply transporting audio and ancillary data. CDQPrima gives you tools and capabilities unavailable and unimagined in any other audio transport product.

All CDQPrima series codecs are implemented using the same fundamental technological concepts. User selectable optional features permit the configuration of customized codecs which are completely off-the-shelf. Every CDQPrima is a 19-inch rack-mountable unit equipped with an international power supply and gold plated Neutrik® audio input and output connectors.

All units are both encode and decode and offer mono, dual mono, stereo or joint stereo operation over an impressive range of transmission and sampling rates.

You can upgrade CDQPrima at any time as your needs become more sophisticated.

Using advanced DSP technology and an Integrated Support Processor with the power of a PC, CDQPrima is the worldclass codec. And CCS MUSICAM® assures you of the world's best audio possible.

Call the Harris Allied Broadcast Sales Center for complete ordering information and pricing.



# Comrex NEXUS ISDN CODEC & CODEC BUDDY



ne nt

or ch

3),

OF

Id

to





he NEW Comrex NEXUS combines a Comrex "turbo" G.722 codec, BONDING terminal adapter and NTI into a solidly built, easy-to-use, economical package. The NEXUS front panel keypad and LCD make terminal adapter setup a snap, and dialing is simple with the ten number auto-dial feature. There is a microphone or line level selectable input and the audio output is a variable mix of codec return and local program.

MODEL: NEXUS ISDN CODEC LIST PRICE: \$2200

implify your ISDN remotes with the Codec Buddy, a versatile four channel mixer designed to be used with a digital audio codec. The Buddy handles the program mix, headphones, codec return audio, communications and an adjustable PA feed of program and/or codec return in a rugged, compact console—loaded with extras. The headphone mixer allows users to make customized cue selections and adjust levels individually. A POTS interface is built in for communications, and there's a frequency extender for program backup.

MODEL: CODEC BUDDY LIST PRICE: \$1900 OPTION: Travel Case \$175



1-800-622-0022 FAX 317-966-0623

Web Site: http://www.broadcast.harris.com

### **FEATURES**

### **NEXUS ISDN CODEC**

- Low Delay 15kHz Bidirectional Audio on ISDN
- Built-in ISDN Terminal Adapter and NTI
- Compatible with Standard G.792 Codecs
- Very Easy Setup

### **CODEC BUDDY**

- Four Mixing Channels (2 mic/line)
- Four Headphone Outputs
- Custom Monitor Mix with Station Talkback
- Special Mix for PA System
- Built-in Frequency Extender for Backup

PRICES, SPECIFICATIONS AND PRODUCTS ARE SUBJECT TO CHANGE WITHOUT NOTICE

©1995 HARRIS CORP. 10/1/95 SHC

# Relays Simplify AM Parameter Changes

Simple Circuit Provides Momentary Closure Output That Can Be Used to Switch AM Transmitter Day/Night

### by Bob Henry

\*\*BUQUERQUE, N.M. With the v AM stations I have worked at, my perience has shown well-intended DJs operators-on-duty) frequently forget change power and/or pattern for prerrise and post-sunset authorization.

byiously, the solution to this problem is incorporate a timer; the On state would for sunrise parameters and the Off state the sunset parameters. Interfacing one, ugh, is another problem.

he quick and easy solution would be to

must occur as close as possible to the correct times. This is very important.

Since this is a two-state time switch, this system would probably not be useful for stations that have three or more transmitter operation parameters to change throughout a 24-hour period. However, if all that is needed is a sunrise/sunset adjustment, this circuit can prove advantageous.

# Circuit description

Generally, all that is needed are momentary contact closures to make the switch, so the circuits described are designed to

C1 through the coil of relay K2. This causes K2 to energize until C1 is charged. In both Figure 1 and Figure 2, the diodes provide isolation that prevent C1 from discharging back through the

Parts List for Figure 2.

C1, D1, D2: same as figure 1 K1: SPTT (triple-throw) relay, 12 V coil

relay coil of K1 when power is removed.

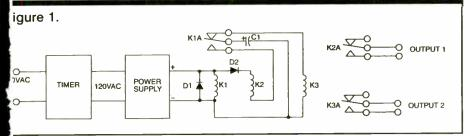
At this point, K1 relaxes and switches
C1 across the coil of K3. K3 then
becomes energized until C1 is discharged. When this happens, K3 relaxes.

K1 is energized, C1 (being discharged) is switched across Output 1 and C2 is switched to R1 where it is discharged.

When power is removed from the coil of K1, it relaxes and the discharged C2 is switched to Output 2. Now, C1 is switched to R1 where it is then discharged.

K1 can have a 120 VAC coil, which can be used with the timer described above. A 120 VAC coil prevents the need of having a power supply to operate the relay. However, a DC relay and power supply will work as well.

Figure 3A shows an example of a logictype input similar to what is found in digital remote controls and how the circuit



t connect a timer and relay together. e normally open (N.O.) contacts uld operate the On/Raise function of a nsmitter and the normally closed .C.) contacts would handle the f/Lower inputs. This is not a good a, as it is comparable to someone ding their finger on the Up or Down tton continuously after the control nmand had taken place.

nagine starting your car and then leave the key turned over to the "start" sition after the engine is already runng. You can see the problems this suld cause.

# lays to the rescue

lere now is the solution to the problem: simple circuit that will provide a mentary closure output that can be ed to switch an AM transmitter ween daytime and nighttime operating make one or the other "output" contacts momentarily close for about one second (depending on the size of the capacitor and the relay coil resistance).

Relays provide real foolproof contact

# Parts List for Figure 1.

C1: 470 mfd/25V D1, D2: 1N914 (or better) K1, K2, K3: SPDT relay, 320 ohm coil (Radio Shack 275-241)

closures and can generally be interfaced directly with an existing system. Such a circuit can be located at either the transmitter site or at the studio remote control.

All the parts can be obtained at a local Radio Shack, but because these circuits are not critical, "junk box" parts could be used with a little experimentation and electronic common sense.

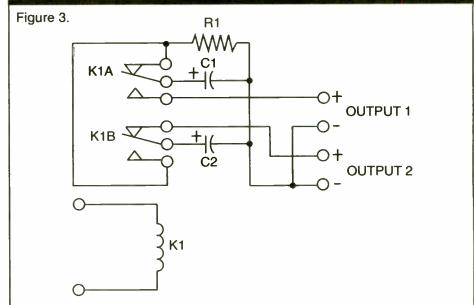


Figure 2 works in a similar way, but only two relays are used, due to the additional set of contacts shown on relay K1.

Here, C1 is both charged and discharged through the coil of K2. This means K2 will momentarily energize once power is applied and again when power is removed. The contacts of K1 simply route this momentary closure to Output 1 or Output 2.

Figure 3 shows just one DPDT relay with two capacitors and a resistor. The capacitor being switched to one of the outputs can perform a "momentary closure" from the + to the - in that the discharged cap acts as a short until it

shown in Figure 3 could be used. The value of pullup resistor R determines how long C1 and C2 take to charge. A 100

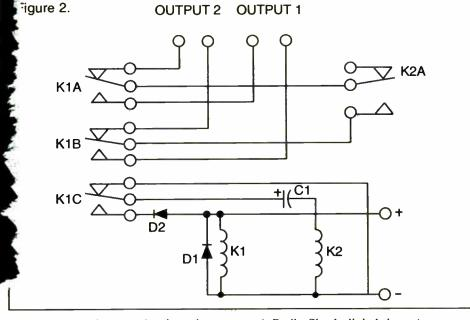
Parts List for Figure 3.

1, C2: 100 mfd/25V

K1: DPDT relay (see text)
R1: 10-100 ohm, 0.5 W

mfd capacitor has been chosen as a garden variety value for this purpose and should work satisfactorily.

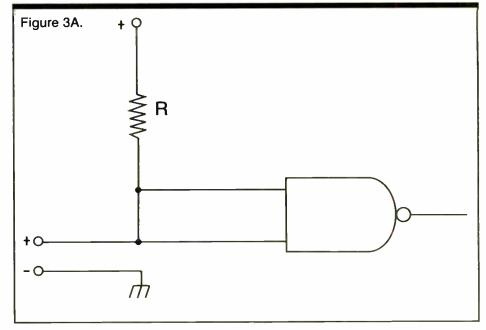
Relays are easy to use and are still commonly available. In circuits such as these, they provide simple, cost effective and



parameters. As long as the timer is programmed to do so, the switching will occur every day at the same time.

A couple of significant points to remember: The switching intervals of the timer need to be changed once a month to correspond with the sunrise and sunset times for the coverage area. The timer also must be fairly accurate, since switching the transmitter parameters A Radio Shack digital timer (part number 63-891) is used for its accuracy, simple operation and battery backup in case of power outage. The power supply is a 120VAC-to-12VDC wall wart that should provide no less than 50 milliamps. I was lazy and bought one rather than build one.

In Figure 1, DC voltage is applied to relay K1's coil. When energized, the N.O. contacts close, charging capacitor



becomes charged, at which point it looks like an open.

This is particularly useful for logic level switching requirements, such as is found in most logic-based remote controls (Figure 3A). It involves switching either C1 or C2 to one of the two outputs. When

foolproof solutions to circuit requirements that may have been thought to be done only in more complex ways.

Bob Henry is on the engineering staff of KRQE-TV in Albuquerque, N.M. He can be reached at 505-243-2285.

# INSIGHT ON RULES

# FCC OKs Unattended Transmitter Operation

### by Harold Hallikainen

**SAN LUIS OBISPO, Calif.** On Oct. 2, the Federal Communications Commission (FCC) adopted rules that will allow unattended operation of broadcast transmitters. At this writing, the Report and Order is not yet available, but we can get an idea of the rules from an email exchange I had with FCC staff.

By the time this article is published, the full text of the Report and Order should be available on the Internet and on our fax server. I've noted that the FCC's gopher server seems to have more complete indexing of files than either the Web or ftp server, so you may want to check

there. There will be pointers to all related documents on our web server.

The Uniform Resource Locators for each of these sources are listed in table 1. Further, the EAS Memorandum Opinion and Order on the Petitions for Reconsideration is expected shortly. The integration of EAS with unattended operation promises major changes in the industry over the next couple years. I will keep you informed of the details on unattended, EAS, and other technical regulation concerns.

# No ATS required

In the NPRM, the FCC asked whether stations electing to run unattended should

be required to have automatic monitoring and control equipment similar to the existing Automatic Transmission System requirements, or are transmitters stable enough to not require external automatic control equipment? The FCC decided to leave this up to the station. Further, if automatic monitoring was required, what parameters should be monitored?

The current practice, exercised by many stations, of determining transmitter output power frequently while not frequently determining the modulation level or carrier frequency does not, to me, put priority on the parameter most likely to cause interference. In nondirectional stations

without mode changes, it appears the parameter most likely to cause interference, especially in AM stations, is modulation, yet continuous monitoring of modulation was not required.

It would make little sense for the commission to require the monitoring of the number two or three likely cause of interference while not requiring monitori the number one cause. Therefore, appears, the commission decided to be the decision to the stations. They will redictate what parameters must be most tored, but will continue to require stations to comply with all limits on the station license or in the Rules. It appears to FCC will not cite a station for insufficient telemetry or control (except for of requirement outlined below).

The FCC will cite stations for operation beyond the terms of the station license. Rules, whether the station knew of suroperation or not.

In summary, no ATS required, but kee the station legal!

# Three hour shutdown

Should a station discover it is operatibeyond the terms of its license in a maner that could cause interference (ov power operation, overmodulation, off fiquency, DA parameters outside limit the station must correct the situation

Table 1 - Finding the Source Document

FCC Web Server FCC Gopher Server FCC FTP Server H & F Web Server H&F Fax Server http://fcc.gov/ fcc.gov fcc.gov http://slonet.org/~hhallii 805-541-0201

shut down within three hours of discoveing the condition.

The NPRM originally proposed the exising three minute shutdown requirement the ATS rules be extended to the new rule Most commenters suggested this coucause loss of service to the public by coditions not likely to cause interference They suggested a longer period of time allow stations an opportunity to try to corect the condition before a shutdown.

The FCC adopted the existing existing three hour limit on operation with loss telemetry.

# Three minute shutdown

The FCC did maintain a three minutes shutdown requirement for serious interference conditions where the FC requests the station to shut down. A station must have the capability of shutting down the transmitter within three minute receiving an FCC request.

The NPRM discussed an "on-call per son database." They did not adopt such database, instead relying on existir informal contacts the FCC has with stations (phone number lists, etc.).

The NPRM also discussed adopting a contact person posting requirement similar to that required on translator stations. They did not adopt this requirement on unattended broadcast stations, but did not change the requirement on translators.

It appears quite possible for there to be no on-call person (the whole staff is out of town on vacation) when the FCC wants a station shut down. They are taking the risk that this will happen infrequently. Further, of course, stations should infrequently be in

continued on next page



Buy an audio codec from just about anybody other than RE and you may get more than you bargained for-hopeless operational procedures, non-standard compression protocols and limited connectivity.

Then again, you may get less. Less bandwidth. Fewer compression options. No service.

Let's face it. There are a lot of products out there that promise you the world, yet corrupt your signal and complicate your life. You simply cannot. afford non-standard audio codecs. That's why when the time comes to look at your audio transmission needs, you'll want to take a closer look at RE.

RE offers ISO/MPEG Layer II audio compression, which is the most widely used high-fidelity audio compression algorithm in the industry. We're the only company in the world that can offer you half sampling frequencies for a choice of six different sampling rates, and bandwidths up to a full 20kHz. We're also the company to provide

CRC scale factors to protect your audio from transmission errors. And when it comes to compression and compatibility, our implementation of ISO/MPEG Layer II has been thoroughly checked and tested by the IRT in Munich-part of the very team that invented the standard in the first place.

With several outstanding RE Easy ISDN packages to choose from, why not give us a call? For further information, contact RE at (216) 871-7617

- Full 20 kHz bandwidth
- Choice of six sampling frequencies
- Outstanding audio quality even at low bit rates
- Simple encoder operation
- Auto-configuring decoder for easy set-up
- IRT-tested ISO/MPEG Layer II compression
- 6.722 for full hi-directional communication and cue channels
- Optional AES/EBU digital audio



RE AMERICA, INC. • Telephone: (+1) (216) 871-7617 • Telefax: (+1) (216) 871-4303 • RE JAPAN CO., LTD. • Telephone: (+81) 03-3320-0460 • Telefax: (+81) 03-3320-0497 • RE DEUTSCHLAND GMBH • Telephone: (+49) 02461-6803-0 • Telefax: (+49) 02461-56831 • RE UK LTD. • Telephone: (+44) (01734) 731119 • Telefax: (+44) (01734) 731190 • RE INTERNATIONAL AS • Telephone: (+45) 39 17 00 00 • Telefax: (+45) 39 17 00 10 • Plus 30 authorized distributors worldwide.

a condition requiring an FCC requested shutdown. A review of FCC CIB activities (available on the Net) shows they often have to go out in the field to shut down transmitters in other services (especially paging transmitters, marine radios with stuck microphone keys, and Emergency Locator Transmitters), but I have not seen report of such action against a broadcast station.

# Pure dial-up OK

The FCC deleted the old "fail safe" requirement, which required a continuous circuit between the control point and the transmitter, years ago. However, a clarification of the rules issued later indicated that either continuous control or some alternate means of shutting down the transmitter was

# A good log will indicate the station has a history of compliance with the technical requirements of the license.

required. Many commenters on this NPRM suggested that dial-up circuits are more reliable than dedicated circuits, so this provision was not necessary.

A continuous circuit has a "failure mode" advantage in that circuit failures put the station in a non-interfering condition (off the air). Dial-up circuit failures leave the transmitter in its existing state, possibly causing interference, especially if mode changes are missed.

In my comments, I suggested the commission get rid of the "alternate circuit" requirement. As an alternative, I suggested an hourly handshake between the control point and the transmitter site with a three hour shutdown. Those stations using DTMF telephones as the control point control unit could call the transmitter site once an hour and send a DTMF sequence to reset a timer (perhaps a low cost timer

outside the remote control unit).

The commission found this requirement unnecessary. Stations may utilize dial-up circuits with no backup circuit to meet the three minute shutdown requirement discussed above. While the FCC is not specifying requirements on these control mechanisms, I would expect stations to be cited for operating outside licensed parameters if they do so, or be cited for failing to shut down on an FCC request if they are unable to do so within three minutes, perhaps during a station inspection.

### Non-approved DAs OK

The NPRM asked if directional stations with non-approved sampling systems should be allowed to run unattended. My

comments indicated there was little difference in interference potential between unattended stations with approved or non-approved sampling systems. AFCCE suggested unattended not be authorized for non-approved sampling sys-

tems as an inducement for those stations to upgrade their sampling systems.

The FCC decided that non-approved DAs could run unattended under the same rules as those with approved sampling systems. Note that the previously mentioned lack of a requirement for an ATS or AMC system applies to directional (and television) stations also. It is up to the station to determine what measures are required to insure compliance with the license terms.

The FCC will not judge the measures you take. It will, however, cite the station for out-of-tolerance operation.

# **Tower light checks**

Comments on the NPRM varied from "no frequent inspection required, since there have been no aviation accidents due to lack of lighting," to a required "success

reporting" instead of "failure reporting" if automatic tower light alarms are used. The FCC decided that automatic alarms could report failures only, if desired, to the licensee, and optionally to the FAA. Further, the once-per-day tower light inspection still stands, so stations that run unattended could have an operator present for the five minutes or so required to complete the existing daily tower light observation.

Stations that elect to run unattended may continue to do manual tower light inspections. Automatic alarms will not be required.

Those stations desiring to continue using operators no longer need to utilize licensed operators (typically holding a Restricted Permit). Note that the chief operator requirements still remain, and the chief operator is required to hold an RP. No wait for EAS required.

In comments filed on this NPRM, several commenters indicated that it appeared difficult to automate the existing EBS, so unat-

tended operation may as well be held off until EAS is in place, because EAS was designed with automation in mind. NAB commented that it was possible to automate EBS, so no wait for EAS was necessary. The FCC agreed. In our discussions, Jim McNally of the FCC said, "Broadcasters will probably need to informally develop a temporary standard for an 'end of alert' tone. Probably something similar to distinguish between a national and a local alert. If some consensus can be reached on resolving those problems, automating the EBS may not be very difficult."

### Waivers

It appears to me that such a consensus could make a system work, but not be compliant with the current EBS rules. As such, I'd expect stations hoping to use unattended before EAS is in place to file waiver requests. I have heard proposals to use one of the two existing EBS tones as

continued on page 21

# The Wizard<sup>™</sup> has gone STEREO!

The new DIGITAL FMSA-I gives The Wizard System unmatched stereo monitoring capabilities. . .



Superlative stereo performance. Linear-phase filters that reveal the true performance of your audio processing. The stability of digital stereo demodulation. The sophisticated graphical presentation of The Wizard. And—with the RS-232 port—operation on site or off.

Contact Belar today for more details on what should be *your* next modulation monitor





# **EVERY**FM station

Has subcarriers for RBDS, data services, or other applications, especially when those subcarriers generate revenue

Uses a microwave STL

Includes composite clipping in their processing

Wants to regain lost modulation

Seeks to reduce multipath related distortion

The Dividend Composite Filter reduces noise often generated by audio processing and STLs in the upper composite spectrum from 53kHz to 99kHz. Now you can protect your subcarrier signals, regain lost modulation, reduce multipath related distortion, and maintain signal integrity for only \$1195.

the dividend composite filter



2101 SUPERIOR AVENUE, CLEVELAND, OHIO 44114 · TEL: (216) 241-3343 · FAX: (216) 241-4103

# **Products & Services Showcase**

For more information on the products shown below, circle the appropriate Reader Service No.(s) on the enclosed Subscription/Reader Service card or contact the advertiser directly.







# **FM Antennas**

Leading the Way in High Performance Antennas



# Contact Jimmie Joynt



Factory Direct Sales Ph 800/279-3326 Fax 800/644-5958

17194 Preston RD #123-297 Dallas, TX 75248

**READER SERVICE NO. 3** 

Can we make you

# 6db Louder?

(Probably not but...)

We can supply you with all of your computer needs!



If you need computer systems, hardware, software, memory, modems, cables, etc... for ANY application (on-air, sales, traffic, etc.) at your broadcast facility... call us!

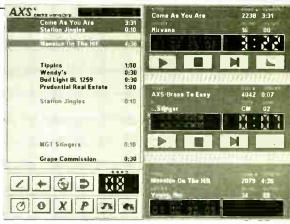
Broadcast Computer Distributors

WE KNOW RADIO

1-800-670-2743

(And use the money you save to buy that new processor you've been wanting!)

**READER SERVICE NO. 205** 



# AXS

The Management

800-334-7823 • 817-625-9761 FAX 817-624-9741 P.O. Box 1-36457 Fort Worth, TX 76136

1700+ Stations • Our 14th Year

READER SERVICE NO. 49

# With its HI-GAIN mode for Power-Mac\* and other digital editor sound cards



Get MATCHBOX II to convert your Power-Mac\* audio to balanced professional levels!

Only MATCHBOX II has programmable gain that's optimized for digital editor sound cards.

15,000 units in use worldwide!

- HI-GAIN mode for digital editors
- All four outputs adjustable
- Pro-grade gold-plated RCA jacks
- Over 110 dB dynamic range
- ♦ Self-contained power supply

Power-Mac is a trademark of Apple Computer

READER SERVICE NO. 31

# STAY ON THE AIR ...AND MORE!

HENRY

ENGINEERING

TEL (818) 355-3656 FAX (818) 355-0077 FAX-on-Demand Doc #120 (818) 355-4210



Service & Affordable Quality for Over 23 Years



1500 Capital Avenue Plano Texas 75074-8118 (214) 424-8585 1-800-327-6901

FAX (214) 423-6334

**READER SERVICE NO. 198** 

# AXS (Ax'-sess)... Jocks Love It!

AXS is an entirely new approach to digital audio controllers. It starts with superb audio using the premium quality apt-X<sup>TM</sup> system. AXS is easy to learn, easy to use, and powerful beyond words.

**AXS** is a modular design that begins as a simple cart replacement and grows to any combination of CD, hard disk, satellite or specialty programming with ease.

**AXS** has all the sophisticated feature options including device independent multi-channel background audio record and replay. Macro programming makes tough to run event sequences easy. Software drives a powerful programmable real time IOMAP.

**Jocks love AXS:** A fast 99 page, 28 button Jock F/X panel that can be time linked and remote wired is standard.

Use a software driven four-channel stereo audio switcher with on-screen control or the powerful eight-channel dual-buss routing switcher, or include both if you wish. AXS is controlled through a trackball, touchscreen, keyboard, buttonbox, telco or remote modem.

AXS Systems...

From \$6000.00 using your 486 computers and hard disks.

# **Unattended Operation**

an EOM indicator. I have also heard of a station that was granted a waiver based on a system that merely rebroadcast the EBS receiver on receiving the EBS attention signal, then "timed out" after a few minutes, returning to normal programming. I have not heard of proposals to distinguish between national, state, and local EBS activations, though if a station elects to carry all of these automatically, it appears such a distinction may not be necessary.

In seeking waivers of the existing EBS requirements, stations may want to outline how they will rebroadcast emergency information, how they will return to normal programming, whether they have a method of broadcasting the scripts from the EBS checklist, whether they will regenerate the EBS attention signal, how they will comply with EBS test logging requirements, etc.

My guess is that the FCC will go with the National Association of Broadcasters (NAB) suggestion of requiring EAS to be in place July 1, 1997 (as opposed to the current July 1, 1996). It is up to you to decide if temporary measures are worth the effort or if you wish to just be an "early adopter" of EAS.

### Minimal unattended

Once a station has EAS installed or has figured out a way to handle EBS, it appears a station has considerable leeway in how it operates its transmitter. While it appears that no local on-call person is required, any such person must be able to shut the transmitter down within three minutes of an FCC request. That person legally need not be able to determine any operating parameters.

No notice to the FCC is required of how to reach that person. Indeed, everyone could be on vacation.

Stations with no tower lights or mode changes have it pretty easy, once

**MOVING?...** 

Don't leave us behind!

Mail or fax

your current label

and new address

(with effective date) to:

Circulation, RW,

PO Box 1214 Falls Church, VA

22041

FAX 703-998-2966.

Address changes will be processed within four weeks of receipt.

Thanks!

EBS/EAS requirements are complied with. These stations can just turn on the transmitter and leave it running, provided they can shut the station down within three minutes of an FCC request. This requirement can be easily met with a minimal dial-up control

Stations with tower lights and/or mode changes may choose to run with an operator during the times that the mode changes are being made and the tower lights are being checked. This could be the station manager calling the transmitter site from home. A trip to the studio or the transmitter would not be required. Stations need not install

automatic equipment to handle mode changes or tower light checks, thought they certainly may.

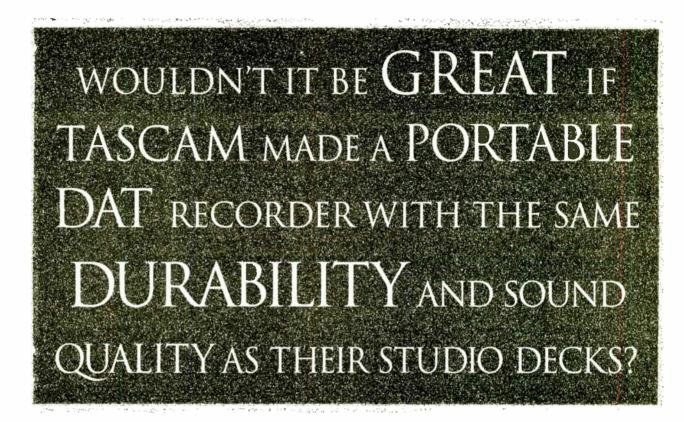
### **Effective date**

New rules typically are effective 30 days after they are published in the Federal Register, unless petitions for reconsideration are filed (as was done with EAS). Check your library, check the above listed net and fax sources, or check the next issue of RW for more details.

# Developing an audit trail

Though the FCC will not require automatic equipment or telemetry to guarantee in-tolerance operation, it still requires intolerance operation. This being the case, stations may want to continue to do frequent parameter logging either through frequent transmitter site inspections, frequent telemetry checks, or automatic logging. A good log will indicate to an FCC inspector that the station has a history of compliance with the technical requirements of the station license and the Rules. The commission has granted stations unprecedented freedom. Use it wisely.

Harold Hallikainen wrote this on the plane back from the Alaska Broadcasters Association meeting in Anchorage. He is president of Hallikainen & Friends, a manufacturer of transmitter control and telemetry equipment. He teaches electronics at Cuesta College and is an avid contra dancer (joining the Dancing Bears for a dance in Anchorage). Reach him at 805-541-0200 (voice), 805-541-0201 (fax) or hhallika@slonet.org (email) and http://slonet.org/~hhallika/ on the World Wide Web.



# It's here. The TASCAM DA-PI. The ideal portable DAT for field recording in broadcast applications.

You need a durable and high-quality DAT recorder for your team to take into the field. You'll get higher quality digital audio, plus be able to dump it to a digital audio workstation for quick and easy editing. That's why TASCAM makes the DA-P1. It has the features demanded by broadcast professionals. Things like XLR-type MIC/LINE inputs with phantom power so you can use a wide range of microphones and

input devices. A 20dB pad, and a versatile, easyto-read display. But field reporters and production personnel will love the DA-P1s extended life 2-hour battery that recharges in just 17 hours.

II you can get the DA-P1 back from your field personnel, you'll find it performs outstanding in the studio, too.

With a built-in S/PDIF direct digital I/O, it integrates with DAWs, and other digital gear. Also, it supports multiple sample rates (48, 44.1 and 32 kHz)

**DA-PI** and utilizes next-generation A/D and D/A converters delivering studio-DAT quality sound.

Standard accessories include a shoulder belt, AC adapter and battery — carrying case optional.

So if you're torn between a new recorder for the field, or a DAT for the "B" suite, think no more. Pick up a DA-P1. You get the best of both

> DA-P1, you may want to buy two. So get to your dealer today and order your new portable DAT rom TASCAM

worlds. In fact, once you get your hands on a

TASCAM.

# WORKBENCH

# **Power Supply Heat Failure Problems**

by John Bisset

**SPRINGFIELD, Va.** This column has long been a clearing house for tips for owners of Scientific Atlanta satellite receiving equipment. Aaron Wasilewski, director of engineering for Northwest Broadcasting in Washington state continues the compendium.

Aaron mentions the "SA Quick Fix" for power supply trouble, which was discussed in one of the inaugural *Workbench* columns. It consists of jumpering the front panel test points of the working power supply up to the test points of the bad power supply, to allow both sides to operate. (Make sure the dead supply is turned off!).

Even Scientific Atlanta will tell you such a fix should only be temporary, and that steps should be taken to replace the downed supply before more damage occurs.

At this point, you can have the supply repaired — which isn't cheap; or you can buy a new supply, which is even more expensive. Aaron writes of a simpler fix, with an added bonus. Try replacing the +15 VDC supply with a SOLA Model SLD-15-3030-15. This is a dual +15

VDC, which, when wired correctly, can give you the dual DC with the correct polarity, and with better regulation.

This particular supply will allow a draw of 3 amps, which means you could run both sections of one system with this sole supply.

The only down side is that the SOLA supply is not the same size as the LAMB-DA, which means it must be externally mounted from the chassis. A simple wiring modification can make this possible. Also remember that you'll need to retain the +5 VDC supplied from the other module in the same chassis where the LAMBDA resided.

I mentioned that Aaron wrote of a big bonus. Here it is: The most prevalent cause of the LAMBDA supply failures is not the fault of the supply itself. The real killer is the heat generated from within the chassis that doesn't really have anywhere to go except the relatively small ventilating slots in the chassis housing.

Almost all of the capacitors, when exposed to this environment, will suffer extensive damage in a short period of time. Such results include poorer regulation, electrolytic caps drying out, and heat stress to other components in the

supply. Aaron found that a muffin fan, operated at 110 VAC can be installed in the same mounting area where the defunct +15 VDC supply sat.

When choosing a fan, the only restriction is that it be slim enough to fit within the confines of the power supply module slide. The 110V AC was chosen because it is present for the supply that sat in this elot

Aaron also included some particulars regarding purchase of the supply. It can be purchased thru Newark for \$120 plus shipping and tax, or bought through any SOLA dealer. That is nearly one sixth the cost of a new LAMBDA supply.

Just as it's good insurance to have a spare LNA on the shelf, Aaron suggests picking up one of these supplies and keep it on the shelf too. The next time the power supply fails, you'll be the apple of the general manager's eye when you get the dish up and running in five minutes!

Thanks to both Aaron Wasilewski of KMWX/KFFM and Bob Maxwell at KUTI/KXDD for giving us another way to stretch a buck in this time of shrinking engineering budgets!

\* \* \*

Criss Onan sells Broadcast Electronics' hard drive systems, and sent e-mail to our AOL address praising the review of the "Breathe Right" strips. If you snore, you've got to pick up a pack — you won't believe how much better you'll sleep!

Criss also wrote to say that BE's new

AV-AIR screen is working. It is as simple as drag and drop. Combined with BE's less expensive play/play daughter-board and the dropping prices of 9GB hard drives, the computer invasion rolls on. If you'd like more information on the BE system, you can call Criss at 716-223-3659.

\* \* \*

Speaking of computers, we offered some tips on SCSI cabling and the use of terminators awhile back, and Robert Cham of RPCommunications in Bristol, Vt., wrote with a few of his own. While configuring a MAC system consisting of an SE30 with a 50 MHz accelerator, an internal 520MB hard disk doubled with Stacker, a full page monochrome monitor (1 bit video makes for faster performance), and a non-postscript laser printer, everything was SCSI interfaced.

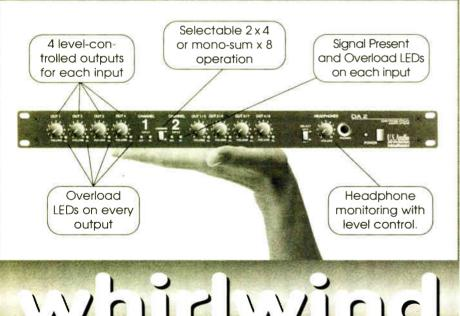
Following all the rules left the MAC looking in vain for the hard drive. What finally worked was terminating only the internal hard drive, and leaving the other end of the SCSI chain floating. Similarly, when using five or more SCSI devices (don't forget that the computer counts as one), Robert has had to terminate both ends of the chain and one device in the middle of the chain.

His basic message is "all rules are off, except possibly a terminator at the head of the chain" when following the rules doesn't work. What's nice about this cutand-try method is that you can't harm anything by experimenting with terminator placement. If you come up with the wrong solution, the hardware just won't work. Robert's word of caution, however,

continued on page 35

# SUPERIOR DISTRIBUTION

The DA-2 Distribution Amplifier from U.S. Audio™



Superior sonic performance, an extra measure of flexibility, and rock-solid construction make the DA-2 distribution amplifier another winner from U.S.Audio. Switch-selectable to 2x4 or mono-sum x8 operation, each line level output and input features an XLR connector and active signal balancing. An output isolation transformer unit is also available.

Like all of the U.S.Audio series, the DA-2 is engineered and built in the U.S. to

deliver the performance you want and the reliability we're famous for.

Call today for more information on the DA



more information on the DA-2. It's the superior DA.

99 LING RD .. ROCHESTER .. NY .. 14612 .. PHONE ±1, 716-668-8829 .. FAX ±1, 716-866-8980

# Building Radio Sets

continued from page 12

thought the more tubes a radio had determined the distance you could receive stations from and controlled the volume of distant stations.

When the battery eliminators were really eliminated and radios plugged into any wall socket, my folks bought a radio. This was one of their largest purchases and they were proud of it — all 12 tubes.

# In tube heaven

The radio was called a Radiola and it consisted of a table with a built in speaker. The radio was about three feet long with a hinged cover on top. The hinged cover was said to be for service but I think it was really used to show any visitors your 12 tubes.

I need not mention that this radio was also my pride and joy. I would bring my friends in to show them all the tubes.

One day, while I was showing one of my friends the radio, I opened the top cover and noticed one of the tubes was not glowing. The tube was cool to the touch so I removed it. I discovered that I could remove seven of the tubes and the radio worked just as well.

Whenever a tube went bad, we would remove one of the "extra" tubes and put it in place of the tube that failed. Years later, I found a radio exactly the same at the Henry Ford Museum in Dearborn, Mich. If I could find one today, I would probably buy it for old times sake.

When working with the crystal sets, I learned that the earphones I used could also be used as a microphone. I separated the phones from the head band and connected two long wires between the separate phones. You could speak into one and listen out of the other. This method was better than the two tin cans and string method because you did not have to be in "line of sight."

Using the earphones as a telephone had other advantages. I placed one earphone next to my father's radio speaker compartment and ran two wires out of the back of the radio, outside the house, and up to my room.

I connected the wires to the other earphone and was able to listen to the radio downstairs while I was in bed upstairs. This worked until my mother found the wires going up the outside of the house to my room.

Of course, my mother did not appreciate this for another reason: if the radio was not on, the earphone acted as a microphone and picked up any sound or conversations in the room.

So much for falling asleep to music.

Dan Hindman, now retired, has been taking things apart and putting them together all his life. He is currently learning the innards of his new home computer.

Golf pros spend could be perfecting their golf small beautiful producers would like to the same, but simply don't have the time. That's why Orban designed the DSE 7000 workstation specifically for radio. It's the fastest, easiest to learn, and the most powerful.

Spots that took fifteen minutes, now take five. Your production staff can be more creative and productive at the same time. Bottom line— it will make your station movey. The DSE is all you need.

Over 90% of our customers where receive a DSE demo buy at least one. The line forms at the production room where the DSE is. Your production staff and on-air talent will want more than one. There simply is no competition.

And don't worry about costly software upgrades in the future. Unlike other systems, with the DSE they're free.

The Orban DSE 7000 is so fast and chicient you'll have more time for ther things— like golf. Why not hallenge Scott to a round!

Call our Broadcast Sales Center to receive a complimentary copy of a DSE video and to schedule a demo. Scott or any member of our sales staff will be happy to talk to you.

"I'll demo a DSE 7000 anywhere, anytime and prove it's the best digital workstation."
--Scott Beeler
Broadcast Center Sales Manager

11111

orban

HARRIS

1-800-622-0022 Fax 317-966-0623

DSE 7000

# OUR PHYSICAL CONSOLE ISN'T AN OPTION. IT'S THE WHOLE IDEA.



# Random Access Digital Audio Production by SoundLink.

No mousing. No fumbling. And no nonsense. We designed the

SoundLink Digital Audio Production System just as our most demanding customers asked us to: Without compromise.

We built an intuitive,
full-featured console to
give you complete control
of random-access digital
recording, editing and
audio mixing. Along with
digital signal processing,
machine control, MIDI

"It's one dequipment don't have
- Fred H
KLAX
Spani
"This is the room soluting conficted to the model of th

So if you're working in radio or any other audio environment, now you can enjoy all the benefits of random-access digital editing with

"SoundLink has not only made every production operation faster, it's also expanded my

analog equipment."
Rick Wiggins, Creative Director WJR-AM, Detroit Capital Cities/ABC, Inc.

creative capabilities to include

things I could never tackle with

"It's one of the few pieces of equipment at the station I don't have to worry about."

 Fred Holub, Chief Engineer KLAX-FM/KXED-AM, LA Spanish Broadcasting System

"This is the 90s production room solution. Its integrated digital console, storage and editing combine to make one of the most efficient and cleanest operating studios you can find anywhere."

 Roy Pressman, Tech. Director WLVE-FM/WZTA-FM/WINZ-AM Paxson Broadcasting, Miami

the advanced features you need.

And instead of being forced to

work on an imaginary desktop, you get all the comfort of the real thing.

Best of all, SoundLink is a perfectly integrated system, rock-solid and hassle-free—not a fragile mix of components.

For more information, just pick up your physical telephone and call Korg Professional Audio at 800-645-3188, ext. 280.

If you need complete control over your digital production, anything less really isn't an option.



© 1994 Korg USA, 89 Frost St., Westbury, NY 11590. SoundLink is a registered trademark of Korg USA.

# Studi® Sessions

Mel Lambert reveals new ADAT decks See page 30

Equipment and Applications for Radio Production and Recording

PRODUCT EVALUATION

# 360 Systems Makes Instant Friends

by Chris O'Brien

**WASHINGTON** I kept telling myself, "it's only a review."

Upon opening the box from 360 Systems I was a little bit cautious about Instant Replay, the new fast access digital audio recorder. Sure it was sleek and attractive, with all those light-up buttons to push. Sure, it won the RW Cool Stuff award, but was it a real audio tool?


"Basically, this thing is a box with a lot of 'hot keys' and a four hour stereo hard drive," I said. Suddenly I realized that I had just said a four-hour stereo hard drive.

"Tons of glitches, I'll bet. Well, I'll just see about this Instant Replay."

### Day 1: Setup

Making sure to look at the clock prior to hooking up the Instant Replay, I noted the time. It was 9:30 a.m.

Connections looked pretty simple; standard XLRs in and out. Once the XLRs were plugged in, I nervously reached for the power switch. Ah, the familiar sound of a hard drive coming up to speed. Time check, 9:33 a.m.



360 Systems' Instant Replay

"Three minutes for setup," I said to myself, "something is going to go wrong, I know." I took a deep breath and reached for the play button. The studio monitors were instantly filled with an unbelievably clear and crisp sounding stream of sound effects! Time check, 9:35 a.m.

In only five minutes time I was up and running on the new Instant Replay from 360 Systems.

Impressed at the ease of operation and setup I took a moment to browse through the manual. After all, who looks at manuals first? The language of the manual was straightforward and very minimal on the "engineerese."

# On a rampage

To truly put Instant Replay through its paces, I pulled the production director aside and requested an abundance of spots requiring sound effects be assigned to the airstaff. A true test of this machine would be the announcers: always in a rush to complete their production and

easily ticked off when they have to seek out sound effects from our ancient vinyl library.

"At last, 360 Systems," I thought to myself, "I may like you, but they never will. They hate everything." I chuckled as I returned to my office.

Shortly after 11 a.m., I heard the oohs and aahs pouring out of the production studio.

"Quick," I said to the production director, "This should be good."

To my surprise the announcers had rallied around Instant Replay and were taking turns at hitting hot keys, instantly jumping from sound effect to sound effect. And I mean instantly: there was no pause what-so-ever between sound effects. What a fast machine!

The announcers had been taken by storm by Instant Replay, which meant my mission to play devil's advocate had now become even more difficult.

# Day Two: a closer look

The owner of the radio station decided to take a look at Instant Replay. I was certain this seasoned veteran could point out a few minor faults.

"Wow! This is fabulous!" my boss exclaimed, "We should get this for our new studio!"

Before I could bring up the fact that I had already spent a lot of his money on brand new studios, he was busy pushing buttons and admiring the sleek design and small profile (15 x 9 x 5 inches) of Instant Replay. Yet another person hooked by 360 Systems. This

new machine was not only functional, it was hypnotic.

By the end of the second day at the Thunder 107.7 studios, Instant Replay had been in use numerous times. In every instance it proved effective and efficient. And I must admit, the test was over for me. I was now convinced that Instant Replay was indeed a legitimate audio tool.

And all humor aside, I was extremely impressed by the device.

# **Brass tacks**

Instant Replay is offered with 3.5-inch internal hard disks which store Dolby AC-2 coded audio, and can be expanded to eight hours. The model I tested (DR-550-4) stores a total of four hours of stereo audio. Unlike tape cartridges of finite length, there is no limit to individual cut lengths stored on the drive. If you had a file that was an hour long, you could store it as a single cut with three hours of time remaining on the hard disk.

Realistically, Instant Replay should be used to store many cuts. For example, a four-hour drive allows you to archive 240 60-second commercials or 480 30-second spots.

Instant Replay is a real champ in a morning show environment. Normally with carts, it takes time to locate a desired effect and trigger it without missing "the moment." Instant Replay can have station jingles, weather and traffic sounders, sound effects and contest drops loaded for playback. When the show's direction changes, talent is ready with immediate access to suitable audio. Rapid access and instantaneous playback of effects make it a natural performer in fast-moving studios.

# Perfectly portable

Instant Replay's portability has made it a favorite with Charlie Bird, a semiretired music director for NBC. According to 360 System's Steve Gordoni, Bird selects music he requires for a project, assembles it into an Instant Replay, and is ready to carry it all to an assignment. The material is in the sequence he wants it to be, and all in clean digital audio.

Imagine bringing an entire show's worth of recorded bits, comedy songs and effects to work in one 10-pound box. All elements can be pre-staged in the desired order without tying up a production room to do it.

A very efficient hard drive is at the core of the Instant Replay and it requires regular maintenance (as does any hard drive). You can defrag the drive in about 30 minutes to an hour and upon completion a simple hard reboot is all that is required to get the unit back on line and in action.

Among the other features I like is the printer port. I am able to print out an inventory of all the sound stored on Instant Replay. This is particularly handy in the show prep and production arenas.

The absolute best feature of Instant

Replay is D-Net file transfer. Files can be exchanged between 360 Systems' product line through its D-NET network. Single cuts or contents of an entire disk can be moved digitally between machines at eight times normal speed via the AES/EBU ports.

Speaking of digital capabilities, Instant Replay comes with a built-in sample rate converter, allowing it to accept 32 or 44.1 kHz digital audio. Instant Replay con-



verts incoming sample rates to 48 kHz for processing and storage. All in all quite a machine.

If I could make any suggestion to 360 Systems it would be to manufacture a rackmount version of Instant Replay. Its Digi-Cart system comes close, but this machine is tough to beat.

Instant Replay runs between \$2400 and \$2900, depending on your supplier. I suggest you shop around. Figuring the total price of a quality stereo record/play cart deck, four hours of carts, a standalone digital sample rate converter and what it costs to store and maintain it all, 360 System's Instant Replay is worthy of its *Cool Stuff* honors from **RW**.

For those of you who would like to try the Instant Replay for yourself, go get your own. I am buying this one!

Chris O'Brien is program director for WRCY-FM "Thunder 107.7" in Manassas, Va. (Washington). Chris is available for questions or comments at 703-631-2577 or e-mail at chobrien@aol.com



**World Radio History** 

# Portables

The new SADiE Portable. The first portable digital audio workstation.

SADiE customized
Pentium Portable PC
Digital, analogue and
time-code cards
SADiE software V.2.2
Four Gigabyte
removable SCSI drive
Headphone amp
Switchable power supply
Lightweight flight-case

Price \$13,995.00

Studio Audio Digital Equipment Inc. 1808 West End Avenue Suite 1119 Nashville TN 37203

Tel: 615 327 1140 Fax: 615 327 1699 Grde (131) On Render Service Cord

# Live Multitracking for Broadcast

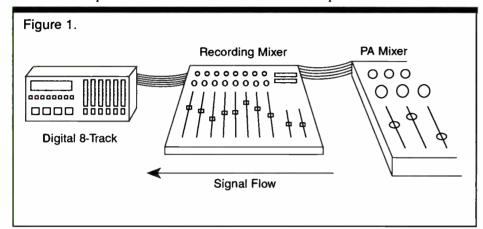
by Bruce Bartlett with Jenny Bartlett

ELKHART, Ind. It is easier than ever to do a multitrack recording of a concert for broadcast. All you may need is a small mixer, a digital eight-track recorder and cables. To illustrate this recording method, here is a story right from the trenches.

I was asked by our local public radio station, WVPE-FM, to record a blues concert. The tape was to be broadcast a

I asked the PA engineer what kind of output connectors his board had. They were +4 dBm phone jacks. My mixer inputs are -10 dBV phone jacks, so I built several 12 dB pads and put them in-line with the cables feeding my mixer. This prevented the PA mixer feeds from overloading my mixer inputs.

The night before the concert, I formatted the Hi-8 mm recording tape using a special technique which greatly reduces the risk of drop-outs:



month later. We considered two different ways to record the concert: Either split the mics to feed both the P.A. mixer and the recording mixer or take direct-outs and group-outs from the PA mixer into the recording mixer.

Which option is best? A mic splitter is expensive but provides isolation from any level imbalances or distortion happening at the PA mixer. Taking feeds from the PA mixer costs little, but you need to depend on the skill of the PA engineer to give you clean signals.

Since I trusted the PA engineer - Phil Toepp — to do a good job, we went with the PA mixer feeds.

# **Making tracks**

A week before the concert, Phil and I consulted with each other and came up with these track assignments:

- 1: Drums submix (from PA mixer group out)
- 2: Kick (from PA mixer direct out)
- 3: Bass (direct out)
- 4: Guitar (direct out)
- 5: Guitar (direct out)
- 6: Synth (direct out)
- 7: Vocals submix (group out)
- 8: Audience (my own mic)

Since the direct outputs were pre-fader, PA fader moves would not affect the recording levels.

The PA mixer outputs described fed my 8 x 2 recording mixer. The recording mixer's direct outs fed a Tascam DA-88 modular digital multitrack (Figure 1). I used the mixer to set recording levels for the DA-88.

I could have mixed live to two-track DAT, but my mixer was next to the PA mixer where the band's sound was very loud. It is difficult to monitor and mix over headphones in that situation, so I opted to record to multitrack and mix

This method does take longer, but it results in a much better mix. And because all you do is set recording levels, the pressure is off during the concert.

- 1. Fast-forward the tape to the end and rewind to the top. This loosens the tape pack for smoother motion and distributes the tape lubricants more evenly
- 2. Clean the heads with a dry tape cleaner.
- 3. Format the tape.

This procedure assures a clean format track that is essential to prevent glitches and dropouts.

# Sound check

A few hours before the concert, I set up equipment, plugged everything in and cleaned the heads one last time.

Now came the scary part. I turned up each fader to listen for room noise. Most of the channels were OK, but two of them had a loud buzz. Was it caused by the connection between the two mixing boards?

It turned out that one channel's buzz was due to a bad snake pair between the stage and PA mixer. The other buzz was from a DI box not connected to anything. Finally the band arrived and set up.

When the PA engineer plugged into the synth amplifier output, we heard a loud buzz again. The synth amp was defective. We ended up miking the amp's speaker.

A quick sound check followed. After the PA engineer set levels and tweaked the mix, I adjusted the recording levels going to the multitrack. Once the levels were set, I could pretty much take it easy and enjoy the concert.

We heard some buzz in the bass guitar signal. Apparently the guitar cord was picking up interference from stage lighting. Cutting EQ at 10 kHz removed most

During intermission I recorded audience noise (room tone) for later use. In the broadcast production of the concert, announcers will talk over the recorded audience noise, in order to sound like they are at the concert.

### Fix in the mix

The next day in the studio, I played the eight-track tape through the mixer. The kick drum sounded "papery," so I cut EQ at 400 Hz. A great kick sound emerged — a powerful low-end thump plus a clear click.

Sometimes a little leakage is a good thing. The guitar and drums sounded dry until I brought up the vocal mics. The leakage into the vocal mics added life to the sound.

Thanks to the digital multitrack, we ended up with a mix that we were happy to play on the air.

Bruce Bartlett is a microphone engineer and technical writer, and the author of Practical Recording Techniques published by Howard Sams. Jenny Bartlett is a technical writer. Bruce can be reached at 219-294-8388.

# Nice Pad You Have Here

Not everybody needs an eight-track feed from a PA console, but we all need this circuit. Pads for reducing a balanced +4 dB signal to -10 dB unbalanced for interfacing with semipro equipment are essential tools in the clever producer's bag of tricks

Figure 2 shows how to accomplish this. The resistive L-pad circuit presents the proper loading necessary to reduce levels to a point tame enough for -10 dB

The entire pad circuit can be wired inside the XLR shell with small precision resistors. Several such connectors should be constructed in different configurations; such as XLR to quarter-inch, TRS to mini-plug... whatever connections you predict you

to make.

will eventually have If you hear distor-

Figure 2. Cable Shield

tion when the pad is in use, omit or lift the connection to XLR Pin 1.

It is wise to build a couple of "gender-swapped" pads as well. In spite of best intentions, there are times you will encounter connections that go against the "signal-follows-prong-direction" custom for XLRs. Be ready for anything, even the dreaded Pin 3 Hot syndrome.

Label these connectors clearly as 12 dB pads, so in the heat of battle they will not be mistaken for simple adapters when grabbing connectors out of the bag.

-Bruce Bartlett

# STATION/STUDIO SERVICES

# BUY-OUT MUSIC - \$99 Sixty 60-second music beds for .. \$99 198:30 &:60 music beds for ....\$198 120 production effects "Zings, Zaps and Zoodads" for ......\$99 122 New Lasers & Sweepers for ...\$99 For FREE DETAILS on production music, sound effects, call Ghostwriters (612) 522-6256 **READER SERVICE 106**

# THE BROADCASTER **COLLECTION** of SOUND EFFECTS! Over 500 broadcast quality Sound Effects on 8 CDs organized by subject!

Animals - 93 Tracks Transportation 1 - 51 Tracks Transportation 2 - 69 Tracks Machinery - 58 Tracks Backgrounds - 47 Tracks Military - 92 Tracks Environment - 50 Tracks Household - 88 Tracks

All 8 for ONLY \$150.00! ORDER TODAY and receive FREE our 2 Volume VOICES OF HISTORY CD with mo than 49 famous speeches from the next! CREDIT CARD ORDERS - CALL TOLL FREE

> **VALENTINO MUSIC** Executive Blvd. Elmstord, NY 1052. 800-223-6278 FAX 914-347-4764

**READER SERVICE 174** 

# **427 SOUND EFFECTS** \$89.00

For a 5-CD set with a 30-day money-back guarantee.

Take an extra \$10 off if you mention this ad!

Send \$79 to Ghostwriters 2412 Unity Ave. N., Dept. RW Minneapolis, MN 55422

> For credit card orders call (612) 522-6256

**READER SERVICE 106** 

# **ATTENTION PROVIDERS!**

Promote your services to Radio World's 18,000+ readers. Reach Radio Station and Recording Studio owners/managers and engineers with your message. For information on affordable advertising call Simone at 1-800-336-3045.

# **DIGITAL DOMAIN**

# Enhancements to ADAT Tape Format

by Mel Lambert

**LOS ANGELES** In the early days of consumer video, we had Beta and VHS. It was not long before the technically-superior format was eclipsed by the one promoted more aggressively.

In the world of low-cost modular digital multitracks (MDMs), it might seem surprising that two rival formats have retained separate market shares. Introduced in 1991 as the world's first modular digital eight-track selling for less than \$4,000, the Alesis ADAT format utilizes standard S-VHS tapes running at three times normal consumer VCR speeds.

The Tascam DTRS format uses Hi-8 videocassettes running approximately 10 percent faster than home camcorders. To complete the overview, Fostex offers the ADAT-compatible RD-8 recorder, while Sony recently unveiled the PCM-800 DTRS-compatible machine.

By and large, Tascam/Sony DTRS digital multitracks have found their way into the post-production market, where their enhanced lock-to-timecode and faster search-to-cue speeds have make the hardware more appropriate.

ADAT machines — primarily because of their lower costs and market profile — have found greater appeal within project

studios and related industries, including radio production. Industry insiders tell me that there are in excess of 65,000 ADAT machines in use

around the world.

# Raising the stakes

Now, the format war is destined to enter a new phase, with Alesis recently revealing a double ace up its collective sleeve.

Unveiled at the recent AES convention in New York, the firm's dramatically improved ADAT-XT machine addresses many of the operational limitations that held back the original ADAT. I predict an even more profound impact will be made from the fact that Panasonic BTSC now has joined the "ADAT Fraternity" with its new MDA-1, a unit that bears a remarkable resemblance to the XT.

# Industry insiders tell me that there are in excess of 65,000 ADAT machines in use around the world.

Both of these new machines will sell from less than \$4,000; there is expected to be a close-to-\$500 price differential between the slightly more inexpensive ADAT-XT and the more enhanced MDA-1. Alesis will be building both machines in its West Los Angeles manufacturing complex

In essence, Alesis has taken the original ADAT digital eight-track and incorporated a number of features that were previously offered on the optional BRC remote control. In addition, the transport's operating software was completely rewritten, resulting in a claimed four-times improvement in fast-forward, rewind and search-to-cue speeds, without sacrificing gentle tape handling.

An efficient electronic interface constantly monitors all transport status modes, "intelligently" memorizing appropriate locate points and then providing optimum transport response. A Dynamic Braking System enables the XT transport to move quickly between locate points, effectively eliminating the possibility of overshooting or undershooting specific time references. A laudable achievement indeed. And, yes, all existing ADAT tapes will be fully compatible with these new offerings.

# On-board editing

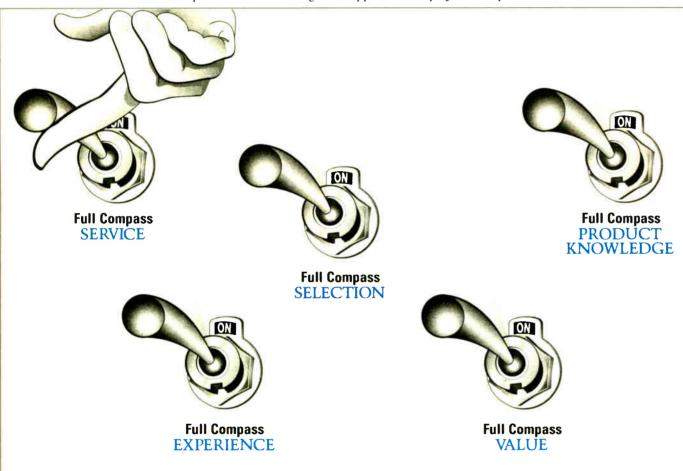
Other features include on-board digital editing, with direct track-to-track copy, programmable track delay and programmable tape offset. This allows individual or groups of ADAT tracks to be delayed against one another, to correct, for example, inter-mic distances on a multi-mic array.

There is an on-board 10-memory auto-locator (with auto-play, auto-return and auto-record loop functions), 20-bit/8X oversampling A/D converters and 18-bit/128X oversampling DACs and selectable 44.1 or 48 kHz sampling rates for full compatibility with DATs, workstation, CD-Rs and related projects.

Input/output connections are made via unbalanced -10 dB RCA connectors, servo-balanced +4 dB through a single multiway ELCO connector and multichannel ODI digital I/O.

The XT's Track Copy creates a digital clone of a single track or a group of tracks, allowing assembly of composite tracks for digital editing. Tape Offset enables shifting of time reference between multiple units, allowing composite performances to be duplicated, assembled and then edited with a claimed accuracy of 10 ms. Track Delay enables the time reference of a track to be delayed up to 170 ms. Shifting tracks using the Track Delay facilitates changing the feel of a song or fixing slight

continued on page 35



# Full Compass. Make the Switch.

With more than 350 product lines, superb pricing, and a sales staff that knows the business, it's time to switch to the best supplier of audio and video gear. Call right now to place an order, check a price, or request a catalog. 1-800-356-5844.



### LINE-OUT

# Live Multitracking for Broadcast

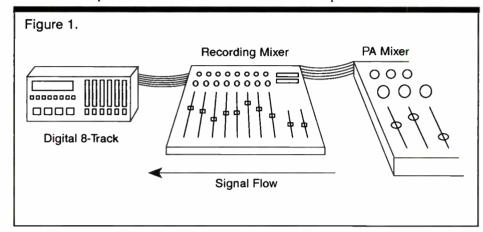
by Bruce Bartlett with Jenny Bartlett

**ELKHART, Ind.** It is easier than ever to do a multitrack recording of a concert for broadcast. All you may need is a small mixer, a digital eight-track recorder and cables. To illustrate this recording method, here is a story right from the trenches.

I was asked by our local public radio station, WVPE-FM, to record a blues concert. The tape was to be broadcast a

I asked the PA engineer what kind of output connectors his board had. They were +4 dBm phone jacks. My mixer inputs are -10 dBV phone jacks, so I built several 12 dB pads and put them in-line with the cables feeding my mixer. This prevented the PA mixer feeds from overloading my mixer inputs.

The night before the concert, I formatted the Hi-8 mm recording tape using a special technique which greatly reduces the risk of drop-outs:



month later. We considered two different ways to record the concert: Either split the mics to feed both the P.A. mixer and the recording mixer or take direct-outs and group-outs from the PA mixer into the recording mixer.

Which option is best? A mic splitter is expensive but provides isolation from any level imbalances or distortion happening at the PA mixer. Taking feeds from the PA mixer costs little, but you need to depend on the skill of the PA engineer to give you clean signals.

Since I trusted the PA engineer — Phil Toepp — to do a good job, we went with the PA mixer feeds.

# Making tracks

A week before the concert, Phil and I consulted with each other and came up with these track assignments:

- 1: Drums submix (from PA mixer group out)
- 2: Kick (from PA mixer direct out)
- 3: Bass (direct out)
- 4: Guitar (direct out) 5: Guitar (direct out)
- 6: Synth (direct out)
- 7: Vocals submix (group out)
- 8: Audience (my own mic)

Since the direct outputs were pre-fader, PA fader moves would not affect the recording levels.

The PA mixer outputs described fed my 8 x 2 recording mixer. The recording mixer's direct outs fed a Tascam DA-88 modular digital multitrack (Figure 1). I used the mixer to set recording levels for the DA-88.

I could have mixed live to two-track DAT, but my mixer was next to the PA mixer where the band's sound was very loud. It is difficult to monitor and mix over headphones in that situation, so I opted to record to multitrack and mix later.

This method does take longer, but it results in a much better mix. And because all you do is set recording levels, the pressure is off during the concert.

- 1. Fast-forward the tape to the end and rewind to the top. This loosens the tape pack for smoother motion and distributes the tape lubricants more evenly.
- 2. Clean the heads with a dry tape cleaner.
- 3. Format the tape.

This procedure assures a clean format track that is essential to prevent glitches and dropouts.

# Sound check

A few hours before the concert, I set up equip ...ent, plugged everything in and cleaned the heads one last time.

Now came the scary part. I turned up each fader to listen for room noise. Most of the channels were OK, but two of them had a loud buzz. Was it caused by the connection between the two mixing boards?

It turned out that one channel's buzz was due to a bad snake pair between the stage and PA mixer. The other buzz was from a DI box not connected to anything.

Finally the band arrived and set up. When the PA engineer plugged into the synth amplifier output, we heard a loud buzz again. The synth amp was defective. We ended up miking the amp's speaker.

A quick sound check followed. After the PA engineer set levels and tweaked the mix, I adjusted the recording levels going to the multitrack. Once the levels were set, I could pretty much take it easy and enjoy the concert.

We heard some buzz in the bass guitar signal. Apparently the guitar cord was picking up interference from stage lighting. Cutting EQ at 10 kHz removed most of the buzz.

During intermission I recorded audience noise (room tone) for later use. In the broadcast production of the concert, announcers will talk over the recorded audience noise, in order to sound like they are at the concert.

# Fix in the mix

The next day in the studio, I played the eight-track tape through the mixer. The kick drum sounded "papery," so I cut EQ at 400 Hz. A great kick sound emerged — a powerful low-end thump plus a clear click.

Sometimes a little leakage is a good thing. The guitar and drums sounded dry until I brought up the vocal mics. The leakage into the vocal mics added life to the sound.

Thanks to the digital multitrack, we ended up with a mix that we were happy to play on the air.

Bruce Bartlett is a microphone engineer and technical writer, and the author of Practical Recording Techniques published by Howard Sams. Jenny Bartlett is a technical writer. Bruce can be reached at 219-294-8388.

# Nice Pad You Have Here

Not everybody needs an eight-track feed from a PA console, but we all need this circuit. Pads for reducing a balanced +4 dB signal to -10 dB unbalanced for interfacing with semipro equipment are essential tools in the clever producer's bag of tricks.

Figure 2 shows how to accomplish this. The resistive L-pad circuit presents the proper loading necessary to reduce levels to a point tame enough for -10 dB inputs.

The entire pad circuit can be wired inside the XLR shell with small precision

resistors. Several such connectors should be constructed in different configurations; such as XLR to quarter-inch, TRS to mini-plug... whatever connections you predict you will eventually have to make.

Female XLR

Female XLR

Phone or Phono Plug

To +4
Balanced
Output

1.5 k

To -10
Unbalanced
Input

If you hear distor-

tion when the pad is in use, omit or lift the connection to XLR Pin 1.

It is wise to build a couple of "gender-swapped" pads as well. In spite of best intentions, there are times you will encounter connections that go against the "signal-follows-prong-direction" custom for XLRs. Be ready for anything, even the dreaded Pin 3 Hot syndrome.

Label these connectors clearly as 12 dB pads, so in the heat of battle they will not be mistaken for simple adapters when grabbing connectors out of the bag.

-Bruce Bartlett

# STATION/STUDIO SERVICES

# BUY-OUT MUSIC — \$99 Sixty 60-second music beds for ... \$198 198:30 &:60 music beds for ... \$198 120 production effects "Zings, Zaps and Zoodads" for ...... \$99 122 New Lasers & Sweepers for ... \$99 For FREE DETAILS on production music, sound effects, call Ghostwriters (612) 522-6256 READER SERVICE 106

# THE BROADCASTER COLLECTION of SOUND EFFECTS! Over 500 broadcast quality Sound Effects on 8 CDs organized by subject!

Animals - 93 Tracks
Transportation 1 - 51 Tracks
Machinery - 58 Tracks
All 8 for ONLY \$150,00! ORDER TODAY and receive
FREE our 2 Volume VOICES OF HISTORY CD with more than 49 famous speeches from the past!

CREDIT CARD ORDERS - CALL TOLL FREE

VALENTINO MUSIC
500 Executive Blvd. Elmsford, NY 10523
800-223-6278. FAX 914-347-4764

**READER SERVICE 174** 

# 427 SOUND EFFECTS \$89.00

For a 5-CD set with a 30-day money-back guarantee.

Take an extra \$10 off if you mention this ad!

Send \$79 to Ghostwriters 2412 Unity Ave. N., Dept. RW Minneapolis, MN 55422 For credit card orders call

(612) 522-6256

READER SERVICE 106

# ATTENTION PROVIDERS!

Promote your services to **Radio World's** 18,000+ readers. Reach Radio Station and Recording Studio owners/managers and engineers with your message. For information on affordable advertising call **Simone** at **1-800-336-3045**.

# Focus Group Was 'Remotely' Entertaining

by Alan R. Peterson

**WASHINGTON** Few moments in the biz are more rewarding than helping decide on the future product line of a major broadcast equipment manufacturer. The skills and knowledge a broadcaster gains from using such products over the years is highly valued by the people who design and build the stuff.

While at the New Orleans Radio Show, I was pleased to participate in a focus group for a leading manufacturer of telephone interfaces and remote controls. This forced me to be uncomfortably serious for at least four hours; for anyone who knows me well, this was a major effort on my part.

You must know I am the sort of man who gleefully mangles consumer surveys by returning postcards filled with totally fabricated data. Telemarketing machines that randomly call me with prerecorded pitches don't stand a chance when I give responses to their prompts.

Why, somewhere on the dial at this very moment, some poor jock is cueing up "Which Way You Going, Billy" or "Pac Man Fever," thanks to my (ha ha) participation in some consultant's auditorium music test.

But this time it was different. The company I sat in with makes products that

jocks use every time they are in the studio. I was not about to complicate the issue for my fellow performers. Where even the occasional weekenders better know the studio up and down, the last thing they need is a phone box that is impossible to work. Naturally I was happy to be of service.

Plus, we all got fed ... DJs always come a'running when they hear that free dinner bell.

# The screening process

My contribution to the phone discussion was minimal, but I will be interested to see if my sole suggestion gets implemented. I'm not about to give away any proprietary pizza recipes, but I will say it has to do with consolidating the number of CRT displays in the control room.

Between the hard-disk commercial playback monitor, the screen displaying transmitter status, the weather radar direct from the airport, the call-screening monitor, the CCTV security system for the parking lot and the jock's own portable TV to watch "Animaniacs" at 4 o'clock, the average radio personality is getting a daily four-hour skull X-ray. Something has to be done. Maybe now it will.

My real pride and joy came from my participation in the remote control applications discussion. Dealing with these boxes can be likened to a visit from the devil. Whether they are the early Step/Home "ricka-ticka" jobs or the telemetric wizards of today, remote controls have always had a love-hate relationship with jocks.

Those old steppers would go out of sync and knock the AM off the air while jocks thought they were reading FM plates. False levels of AM antenna base currents were routinely logged when readings were taken during modulation. And who has never experienced a panic attack going through 3-Raise-7-Raise-Raise-8-Lower-10-Raise-Home? Except, of course, before sunrise in winter, when it was 1-Raise-3-Raise-6-Lower-14-Raise-7-11-

Don't even get
me started on the ones
that talk to you over the
phone in synthesized
English.

Open 24 hours.

This is why I was enthused about the company's new concept for a remote control device. Again, not going into dirty details, it is computerized, simple, can quantize and read nearly anything and — with the proper modular interface — could probably even fire up the coffee maker a half hour before the morning man arrived. Very tasty indeed.

But will jocks understand it? The simplest remote I ever used was the oldie with the phone dial. Dial "2" and get plate voltage. Dial "7" and verify the tower lights worked. As computerized as the main studio is getting, a huge number of jocks still know squat about computers; a good chunk of that group simply

refuses to learn. How will they react to yet another computer in the control room?

### Just read on

Which is why I am proposing my own criteria for a new and improved noncomputerized remote control here in RW.

(Attention manufacturers: My idea is free. You are welcome to steal it for next year's NAB show.)

This remote control should be capable of simple, discreet on and off functions to provide power to specific components.

It should be designed to easily interface with those components that require power management. A standardized AC plug-in protocol is recommended.

The actual user interface should be 100-percent transparent; a user should not

be conscious of its presence, only its function. Control over power switching and distribution should be performed with an absolute minimum of operator involvement. User commands should be simple to comprehend and easy to execute.

Finally, the actual control unit should be unobtrusive and located out of the traffic path so as not to interfere with the jock's duties or take up valuable rack space.

Sound like something you'd like at your station? Well, it already exists and you can buy it today. Not from a broadcast supplier but from late-night TV commercials.

Clap-on (clap, clap) ... Clap-off (clap, clap) ....

EASILY

INSTANTLY

INEXPENSIVELY



micro sound

MicroSound gives you prestine audio quality, at every sample rate used worldwide and handles any project length with ease. The 56-bit DSP Windows™ based MicroEditor™ software gives you unequalled creative freedom — every sound free floating in an audio palette, digitally mixing up to 100 tracks whenever required! This PC based workstation uses DOS format drives and files. Noise removal software and Video or SMPTE sync-lock resolve are also available.

Quality Digital Audio Workstations Since 1977

Circle (90) On Reader Service Card

# Micro Technology Unlimited

Call, Email, or fax for free literature, Today!!

PO Box 21061, Raleigh, NC 27619-1061 USA Voice: 1-919-870-0344

Fax: 1-919-870-7163 Email: info@mtu.com Internet: http://www.mtu.com

Dealer/distributor opportunities available.

Inovonics, Inc. 1305 FAIR AVE., SANTA CRUZ, CA 95060 U.S.A. TEL: (408) 458-0552 — FAX: (408) 458-0554

other in-house functions.

**World Radio History** 

9

Circle (103) On Reader Service Card

... with these two, brand-new products, INOVONICS has you covered, coming and going!

710 ENCODER: Just \$995 and no computer

required! The non-volatile memory holds 16 separate frames of program and format identifiers,

alternate frequencies, radiotext messages and traffic or emergency flags. A built-in data interface lets you upgrade later to full dynamic operation for revenue-

**510 DECODER:** Connects to your existing FM

Mod-Monitor. The front-panel LCD display shows

RBDS injection level and allows you to scroll through

and read all the data groups. An RS-232 port gives unlimited access to raw RBDS data for telemetry and

generating paging, GPS, coupons, contests, etc.

# **Products & Services Showcase**

For more information on the products shown below, circle the appropriate Reader Service No.(s) on the enclosed Subscription/Reader Service card or contact the advertiser directly.



#### Econco **REBUILT POWER TUBES**



Approximately One Half the Cost of New

3,000 Hour Unconditional Guarantee

Call for Our Price List

Econco 1318 Commerce Ave. Woodland, CA 95695 Phone: 916-662-7553 Fax: 916-666-7760 Telex: 176756 Toll Free: 800-532-6626 From Canada: 800-848-8841

**READER SERVICE NO. 175** 

#### The CircuitWerkes AC-2 Autocoupler



#### More Features. Better Price.

- Auto-connect and disconnect. Can be combined with
- FCC Pt.68 registered.
- > Two-Year limited warranty
- LED Indicators for audio clipping, incoming rings and line status
- Answers on user selectable number of rings.
- > Momentary or latching dry contacts at pickup. Momentary open collector
- > Defeatable pickup inbibit function for eart decks, etc.


output at pickup.

- CircuitWerkes DTMF decoder board to form an inexpensive dial-up DTMF remote control
- Optional ComboLok
- provides for secured access. Suggested list only \$199.

#### **CircuitWerkes**

6212 SW 8th Place Gainesville, Florida 32607 (904) 331-5999 fax (904) 331-6999

#### **READER SERVICE NO. 11**



- CUSTOM ANTENNA PHASING SYSTEMS
- ANTENNA CONTROL SYSTEMS
- AM/MF ANTENNA TUNING UNITS
- DIPLEXERS & MULTIPLEXERS
- TRANSMITTER COMBINERS
- DUMMYLOADS (WITH MATCHING NETWORK)
- ASSOCIATED RF COMPONENTS
- CALL OR FAX FOR MORE INFORMATION

# PHASETEK IN

550 CALIFORNIA RD. UNIT 11 QUAKERTOWN, PA 18951

PHONE: 215-536-6648 FAX: 215-536-7180

READER SERVICE NO. 64

Quality\* Power Tubes

4CX5000A/81704

CX3500A

4CX1600B

4CX1500A

4CX800A

4CX400A

4CX350AC

Svetlana

#### **ERI FILTER FEATURES**

#### **Superior Performance**

- Self-regulating temperature compensator
- · Diminished need for forced air cooling
- High power rating

#### High Efficiency - Reduced Loss

- All copper construction (98%)
- · Silver plated internal components

#### **Increased Frequency Stability**

· Circular cylinder cavities

Modular construction

· 3 day emergency service

Uniform expansion

Easy installation

· Stock components

**Availability** 

- · Increased mechanical stability
- Adjustable under full power +200 kHz

State Building 12 Station combiner component

ERI filters and combiners have served the broadcast industry for over 20 years. Our past dedication is your future guarantee.



7777 GARDNER ROAD • CHANDLER, IN 47610 • (812) 925-6000

Typical ERI combiner module similar to the Empire

based on high quality. Manufactured in · Honest prices based Russia's largest power tube factory. on quality at low cost.

· Shipment from USA stock.

**Broadcasters** Phone: 205-882-1344 FAX: 205-880-8077 800-239-6900

· Watch this list grow.

3CX15000H3

3CX15.000A7

3CX15,000A3

3CX15,000H3

3CX10,000H3

3CX10.000A7

3CX3000F7/8162

3CX3000A7

3CX2500H3

3CX2500F3/8251

3CX2500A3/8161

4CX15,000A/8281

4CX.10,000D/8171

Phone US: 800-578-3852 Int'l & US: 415-233-0429 FAX: 415-233-0439

OEMs. Distributors

Generous\* warranty

4X350A/8321

4CX250R/7580W

4CX250BT

4CX250BC/8957

4CX250B/7203

4X150A/7034

5CX1500B

5CX1500A

YC130/9019

8560AS

811A

833A

833C

SK300A

**READER SERVICE NO. 130** 

#### THE CELLULAR DIFFERENCE

- Easy to Use
- Reliable
- Cost Efficient Portable
- Flexible



Technology & convenience combine to bring you on-the-spot remote broadcast capabilities with excellent sound quality. Cellular transceiver, frequency extender, and mixer all in one! Powered by Ni-cad rechargeable batteries or AC power supply - utilizes cellular technology or land lines.

For more information call

1-800-852-1333

**READER SERVICE NO. 6** 

# Get rid of your %\$#@& patch bays and try this for a switch





Do your audio routing through a Zercom Patch Switch system. Easy to install and use, a Patch Switch system provides you with front panel access to an unlimited number of input sources (by bussing units), Stereo or Mono selection, Phase reversal, signal summing, and a PCB that's set up for easy installation of audio pads. The enclosed audio switches have been tested to over 1,000,000 cycles for dependable performance.

And best of all... it's a Zercom product with a two year warranty



The Zercom 'PS-2' Patch Switch

P.O. Box 84, Zercom Drive Merrifield, Minnesota 56465-0084 218/765-3151-Fax 218/765-3900

Available through all major dealers

READER SERVICE NO. 181

DIGITAL DOMAIN

# Enhancements to ADAT Tape Format

by Mel Lambert

**LOS ANGELES** In the early days of consumer video, we had Beta and VHS. It was not long before the technically-superior format was eclipsed by the one promoted more aggressively.

In the world of low-cost modular digital multitracks (MDMs), it might seem surprising that two rival formats have retained separate market shares. Introduced in 1991 as the world's first modular digital eight-track selling for less than \$4,000, the Alesis ADAT format utilizes standard S-VHS tapes running at three times normal consumer VCR speeds.

The Tascam DTRS format uses Hi-8 videocassettes running approximately 10 percent faster than home camcorders. To complete the overview, Fostex offers the ADAT-compatible RD-8 recorder, while Sony recently unveiled the PCM-800 DTRS-compatible machine.

By and large, Tascam/Sony DTRS digital multitracks have found their way into the post-production market, where their enhanced lock-to-timecode and faster search-to-cue speeds have make the hardware more appropriate.

ADAT machines — primarily because of their lower costs and market profile — have found greater appeal within project

studios and related industries, including radio production. Industry insiders tell me that there are in excess of 65,000

ADAT machines in use around the world.

#### Raising the stakes

Now, the format war is destined to enter a new phase, with Alesis recently revealing a double ace up its collective sleeve.

Unveiled at the recent AES convention in New York, the firm's dramatically improved ADAT-XT machine addresses

many of the operational limitations that held back the original ADAT. I predict an even more profound impact will be made from the fact that Panasonic BTSC now has joined the "ADAT Fraternity" with its new MDA-1, a unit that bears a remarkable resemblance to the XT

# Industry insiders tell me that there are in excess of 65,000 ADAT machines in use around the world.

Both of these new machines will sell from less than \$4,000; there is expected to be a close-to-\$500 price differential between the slightly more inexpensive ADAT-XT and the more enhanced MDA-1. Alesis will be building both machines in its West Los Angeles manufacturing complex.

In essence, Alesis has taken the original ADAT digital eight-track and incorporated a number of features that were previously offered on the optional BRC remote control. In addition, the transport's operating software was completely rewritten, resulting in a claimed four-times improvement in fast-forward, rewind and search-to-cue speeds, without sacrificing gentle tape handling.

An efficient electronic interface constantly monitors all transport status modes, "intelligently" memorizing appropriate locate points and then providing optimum transport response. A Dynamic Braking System enables the XT transport to move quickly between locate points, effectively eliminating the possibility of overshooting or undershooting specific time references. A laudable achievement indeed. And, yes, all existing ADAT tapes will be fully compatible with these new offerings.

#### On-board editing

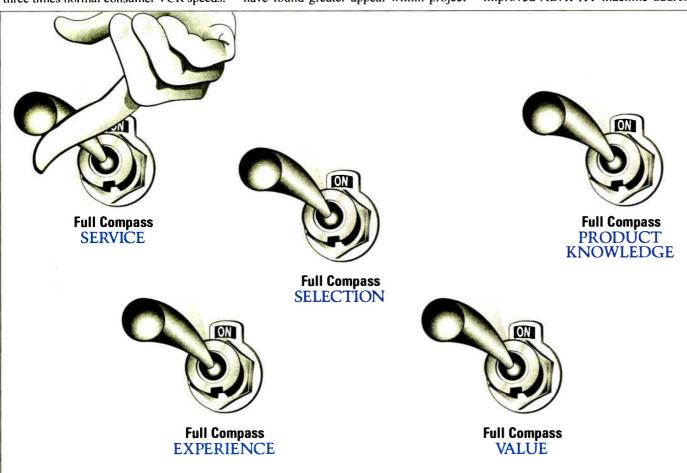
Other features include on-board digital editing, with direct track-to-track copy, programmable track delay and programmable tape offset. This allows individual or groups of ADAT tracks to be delayed against one another, to correct, for example, inter-mic distances on a multi-mic array.

There is an on-board 10-memory auto-locator (with auto-play, auto-return and auto-record loop functions), 20-bit/8X oversampling A/D converters and 18-bit/128X oversampling DACs and selectable 44.1 or 48 kHz sampling rates for full compatibility with DATs, workstation, CD-Rs and related projects.

Input/output connections are made via unbalanced -10 dB RCA connectors, servo-balanced +4 dB through a single multiway ELCO connector and multichannel ODI digital I/O.

The XT's Track Copy creates a digital clone of a single track or a group of tracks, allowing assembly of composite tracks for digital editing. Tape Offset enables shifting of time reference between multiple units, allowing composite performances to be duplicated, assembled and then edited with a claimed accuracy of 10 ms. Track Delay enables the time reference of a track to be delayed up to 170 ms. Shifting tracks using the Track Delay facilitates changing the feel of a song or fixing slight

continued on page 35



# Full Compass. Make the Switch.

With more than 350 product lines, superb pricing, and a sales staff that knows the business, it's time to switch to the best supplier of audio and video gear. Call right now to place an order, check a price, or request a catalog. 1-800-356-5844.



1-800-356-5844 • Over 350 Product Lines



Denon's MD Cart™ Recorders and Players are the modern choice for *any* application that requires repeated recording and playback of audio, from broadcast to post-production. Why? Compared to NAB tape carts, the MiniDisc is free from wow,

flutter, jamming, stretching, wrinkling, drop-outs and shedding.

MiniDisc's advantages (including *full* inter-machine, inter-brand compatibility) are quickly making it *the* universal standard. Compared to other digital formats,

Denon's MD Cart technology offers the lowest cost per Megabyte of storage, shirtpocket trans-

portability, and non-contact, optical media reliability.

Obviously, once you've chosen MiniDisc, your next decision is which MD to buy. Features like serial and parallel interfaces, digital and analog signal inputs and outputs, external sychronization, and MD  $Remote^{\mathsf{TM}}$  software (see side bar), make Denon MD Cart the obvious choice.



Denon's MD Remote™

Software, running under

Windows™, offers a graphical
interface for fast, easy control
of all functions and modes on
any Denon MD Cart machine,
including automatic dubbing
of tracks or discs between
machines, complete with titles
and cue-point information.



DN-990R MD Cart™ Recorder (shown) and the DN-980R/ DN-995R machines



#### PRODUCT EVALUATION

# **Sampling Spots with Roland MS-1**

by Don Davis with Alan Peterson

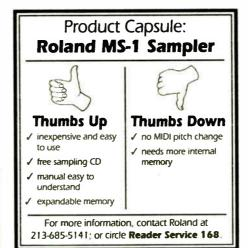
**BALTIMORE** Recently, Jack Daniels Productions was asked to test out a Roland MS-1 tabletop sampler.

We are a production house specializing in "hype" commercials. Club owners and concert promoters look to us for spots that are real clutter-busters. We create our characteristic "Jack Daniels" sound with special EQ and compression tailoring and quick jump-cut music tracks. In evaluating the Roland MS-1, I kept this concept in mind to see how adaptable the unit would be to our everyday operation.


The MS-1 is a table-top sampler that weighs less than two pounds. There are eight pads on the surface of the unit that play back a desired sample when pressed (also controllable via MIDI). A 16-character LCD screen displays information on MIDI channels, time remaining in memory, record level and more.

Internal memory is only 384KB, but Roland R-DAC compression technology allows extended sampling time for this finite amount of RAM. At a standard sample rate of 32 kHz, the MS-1 can hold nearly 28 seconds of mono audio. (The MS-1 can sample mono or stereo sources at mic or line level.)

Memory can be enhanced with the addition of PCMCIA "flash disk" memory cards. With a 20-meg card, users can store approximately 25 minutes of audio at 32 kHz; somewhat less when sampling



in Action.



VoxPro™ is the first Digital Sound Editing System specifically designed to replace reel-to-reel tape recorders used on the air.

Now you can record and edit phone bits, contests, actualities, sound effects and more— on the fly, with speed and precision.

VoxPro operates like a word processor for sound. It begins by providing true one-touch recording.

Editing and playback couldn't get any easier than with VoxPro's "cut, copy and paste."

Unlike any other— VoxPro is fast. It's simple. And it's designed to meet the special needs of the on-air broadcast professional.



#### FREE VIDEO

See why VoxPro is the largest selling digital phone editor in the world. See it in action— on the air, in news-talk, country

and rock formats—all in a special VoxPro video. Also featured is a four minute tutorial showing the VoxPro basics and why it's so quick and easy to learn.

Once you see this video, you'll know why VoxPro is the perfect reel-to-reel replacement in control and news rooms. Call us toll-free for your complimentary copy.

1-800-622-0022



©1995 Harris Corp.

at the top rate of 44.1 kHz.

The demo program that came packaged with the MS-1 was a fun-sounding hip-hop loop. Clearly, this was one of the

uses the sampler was meant to address when released. I was more interested in how it worked in radio production.

#### **Cutting spots**

The MS-1 was right on the money when I needed background noise or a sampled effect—fight bells and a synth flyby. I tried sampling voice to see how well it could handle "drops." When adding the sampled vocal effect during cre-

ation of a basic voice track, the quality of the sample did not stand up; it was not crystal clear. It was clear enough for home use, however.

This could be due to the sampling rate that was selected or the chosen input level on the MS-1; this must be carefully set, as it is very easy to overload. I ended up not using sampled voice on any of our client spots, but did get to use background-effect samples on 10 spots produced here at Jack Daniels.

In effect, the MS-1 came in handy as a multiple "cart" deck filled with the effects we needed instant access to.

#### Free CD

Samples can come from anywhere, but Roland packed the MS-1 with a CD containing 99 samples so users can begin assembling grooves right away.

The CD features drum patterns, vocal effects and instrument sounds that can be sampled and looped into the MS-1. The sounds are very realistic and lifelike, and I almost wanted to keep the CD after sending back the MS-1, but was eager to incorporate our own samples and use them in the "heat of the battle."

Recording into the machine is fairly easy. Hit the red Record button, and the display prompts you to assign the sound to a pad. Choose the button you want. then hit the red button again. The MS-1 begins sampling and will stop when

memory runs out or the red button is punched a third time. The MS-1 allows truncating a sample to eliminate dead space before and after the chosen sound element.

The memory capacity was not as long as I would have liked since the unit did not come with a PCMCIA card. As it was, I needed multiple short samples, so the Roland's eight samples per bank and four-voice playback worked for this task.

#### Please hold

The MS-1 keys behave much like a keyboard sampler would, inasmuch as you need to hold down a pad to complete playback of a sound. Lift your finger, and the sound ends. I found that somewhat distracting, especially when playing several samples concurrently.

Roland included the option to "hold" a sample in the MS-1, but this involves another keystroke to engage the feature. If you want to get a drum loop going and build elements on top for a music bed, the Hold feature is desirable.

MIDI function only allows triggering of a sample; the pitch does not transpose if playing the MS-I from a MIDI keyboard.

Finally, in a welcome move, the Roland manual is easy to understand. In the section on sample editing, however, the



Roland MS-1: Tabletop Sampling

manual contains diagrams showing edit points along a waveform. To the uninitiated, this may give the impression that waveforms can be displayed on the LCD screen for editing. The display will show start and end points in numerical form, but not as a wave.

#### Conclusion


The field of performers and studios requiring low-cost sampling is crowded and the next real step up from the Roland would probably be a pricier Akai S01 or S950 sampler. Roland makes the highend S-760 rackmount sampler as well, but this is much more expensive.

There is only so much one can expect from an inexpensive sampler. As an idea "scratchpad" (comparable in concept to a portable multitrack cassette deck), a stutter-box or a device to assemble rudimentary hip-hop loops, the MS-1 is a capable, easy-to-use sampler.

It could be fun for jocks to load show sound effects and play them back live at club gigs or remote broadcasts. Stations and studios looking to experiment with sampling or adding this capability to a budget keyboard may want to investigate the MS-1.

#### 000

Don "Double D" Davis is associate producer with Jack Daniels Productions and air talent on WXYV-FM, Baltimore. Alan Peterson is technical editor of RW.





don't be afraid of market dominance





# Digital Satellite Distribution FAQs

by Rich Rarey

**WASHINGTON** This month, it seemed appropriate to take a peek at the changes in the Public Radio Satellite System. This new digital system offers tremendous possibilities to public radio broadcasters and to commercial broadcasters who wish to use the system to distribute programs to their subscribers.

While extensive documentation on the new system is distributed with the downlink equipment, public station engineers and producers have asked questions that are not covered in the manuals or video.

I asked Greg Monti, technical manager of the Future Interconnection System Project Office (FISPO) to answer some frequently asked questions, or FAQs.

Greg has a deep working knowledge about the system's design and implementation, and has graciously given us access to his FAQ. Reproduced below are the highlights of Greg's entire FAQ.

Q: What are the main features of the new Satellite Operating Support System (SOSS)?

A: Custom software will run under the IBM OS/2 Warp operating system on an IBM-compatible PC. A real-time, runtime operating system called Quadron Control Facility will run on a high-

speed serial port co-processor card called an ARTIC within the PC. The custom software set will let you do the following:

- set up the computer and its peripherals to match station preferences;
- receive, view, copy, extract, sort, filter and print DACS messages;
- receive satellite transmission schedule:
- electronically mark which satellite transmissions you want to capture and to assign demods and tape recorders to capture them;
- type in local events that can be used to record feeds from other audio services or to automate your radio station.

In the new DACS (Direct Access Communication System), each message will consist of a header that contains the "to," "from" and keywords, the message in plain ASCII text, and an optional binary attachment which can be a file of any size or format.

Many e-mail systems allow file attachments to messages and the new DACS system will allow them, too. The person sending the DACS message (whether they are at NPR or calling in on a modem) will be able to specify and load in a file to be the binary attachment for each message they send.

For example the binary attachment could be:

- a word processing document in Microsoft Word or Word Perfect (Mac, DOS, or WIN format);
- a .tif graphic file that the receiving user can import into a drawing or graphics program;
- a Microsoft Excel 3-D pie chart graphic or Lotus 1-2-3 spreadsheet;
- it could be a piece of software intended to be shared with the stations, a copy of a database readable in dBase, or a file of simple text that a station can format and use in its own way later;
- it could be an audio or video file in .Wav, .Au, .Ra, .Avi or other format.

You will be able to use the binary attachment feature to send out:

- art work promoting a program or series, or for use in station program guides;
- format clocks for programs;
- charts and tables showing pricing, rights, availability or other aspects of programs;
- annotated drafts of contracts or other legal documents;
- electronic advertising slicks.

**Q:** What is the bandwidth and response of the new satellite channels?

A: For the 256,000 bits per second (bps) discrete stereo channels used for standard public radio service, the RF bandwidth is 307.2 kHz. For the 128,000 bps mono channels used for standard public radio service, the RF bandwidth is 153.6 kHz.

Frequency response for the standard public radio service channels is 15 Hz - 20 kHz, ±0.5 dB. The demods also support data rates of 192 and 64 kbps which will not be part of Public Radio Standard Channel service.

If an independent producer or distributor were to buy a channel of either of those sizes and proper coding, the demod could receive them. The RF bandwidth for 192,000 bits per second is 230.4 kHz. Response is 15 Hz - 20 KHz, ±0.5 dB. The RF bandwidth for 64,000 bits per second is 76.8 kHz.

Only the 128 kbps mono channel is equivalent to an analog channel in the old Public Radio Satellite System. By comparison, a mono, full-bandwidth channel in the old analog system occupied 180 kHz of RF bandwidth and has an audio bandwidth of 15 kHz,  $\pm 0.8$  dB. So, the digital system is slightly more spectrum efficient.

Q: What is the S/N ratio?

A: Better than 82 dB, from peak clipping point of +18 dBu to the unweighted noise floor measured out to 22 kHz. In the analog system, this figure is 75 dB, unweighted.

Q: How much crosstalk is there between sides of stereo pairs, particularly at high frequencies?

A: Better than 80 dB down at any frequency at the maximum level of +18 dBu. The analog figure is "better than 85 dB," which would be 10 dB below its

own noise floor.

**Q:** How will the new Audio Recording Automation (ARA) system interface with the hard disk audio storage and retrieval system I am planning to buy?

A: The short answer is the SOSS will interface to your hard disk system the same way it interfaces to a tape recorder, through contact closures.

**Q:** One of the digital outputs of the new demods will be ISO/MPEG Layer 2 format. Can I record this signal on a hard drive storage system directly?

**A:** Probably. Media Touch Systems has introduced such a system with Layer 2 in and out. Expect some other manufacturers to follow suit.

Before choosing a hard disk storage system with Layer 2 inputs and outputs, ask the manufacturer the following questions:

• What modes and data rates are supported? Possible modes are mono, discrete stereo and joint stereo.



Possible data rates in the PRSS are 64, 128, 192 and 256 kbps. The standard channels will only be in 128 kbps mono or 256 kbps discrete stereo.

- Do the beginnings and ends of individual recorded items on the hard disk occur at the boundaries between Layer 2 frames?
- Can items be cued up, including back-cueing, to determine the start of the desired audio?
- Does the system depend on the oneframe error concealment inherent in the algorithm or are full error detection and correction features provided?

Q: Can the taping of desired programs be scheduled from more than one OS/2-based computer? Theoretically, assuming multiple OS/2 machines, can I distribute the function of tape-scheduling across our LAN?

A: Yes. The OS/2 Schedule Editor and DACS Viewer applications can be networked. The contract we have with IBM requires them to test and to successfully implement networking using one combination of network environments which NPR must choose. We polled stations to see what LAN types were already in use. The most common was Novell Netware over twisted pair ethernet.

The main caveat: The ARA/DACS PC should not be used as a file server. Use another computer for that. The file server does not need to be running OS/2, even if it's a peer-to-peer network.

Detailed instructions for how to do it will be included in the documentation that is delivered with the DACS/ARA PC, software and training video.


\_\_\_\_

Rich Rarey is technical director of NPR's All Things Considered. For a complete e-mail copy of Greg Monti's FAQ, please send your request to the E-mail address rrarey@npr.org

# SATELLITE SYSTEMS

# Excellent SERVICE

Satellite Systems repairs and rebuilds all major brands of satellite equipment, including the Fairchild Dart 384 and Scientific Atlanta. Our turn-around time averages 24-hours. We also provide preand post-service support along with a 90-day warrranty.



615 East Brookside Colorado Springs, CO 80906 Ph: (719) 634-6319 Fx: (719) 635-8151

# Alesis, Panasonic ADAT Machines

continued from page 30

timing errors.

For enhanced transport stability — and improved rigidity in rackmount applications — the new machine features a custom-designed, die-cast aluminum chassis that is said to eliminate flex and torque on internal parts.

A new multi-element vacuum-fluorescent display provides normal or enlarged meter scales of record and playback levels (with three modes of peak display) as well as absolute/relative tape counter

As with current ADAT machines, record times are approximately 40 minutes for an standard ST-120 S-VHS tape, dependent upon sample rate. This figure increases to approximately 70 minutes with ST-180 tapes. And, of course, multiple ADAT-XT machines can be hooked together via timecode sync to provide enhanced track capacity.

#### **Notable differences**

To offer a concerted front against the immediate competition, both the Alesis ADAT-XT and Panasonic MDA-1 are virtually identical in appearance, features and physical I/Os. There are notable exceptions, however. The ADAT-XT is finished in a dark, brushed aluminum finish, while the MDA-1 matches the light gray coloring used on the new SV-4100 Pro-DAT machine. In addition, unlike the XT's single ELCO connector for +4 dBu I/Os, the MDA-1 features multiple XLR connectors.

Finally, the MDA's analog output circuits are equipped with muting relays



continued from page 22

is to power down everything before changing anything.

Not only is it important to keep the SCSI cables short, but it has been Robert's experience that placement also has an effect. After all, we are dealing with transmission lines.

A final tip is to beware of using the same SCSI address for more than one device. The results are erratic performance which can lead to system crashes. The problem is very hard to troubleshoot. Robert suggests reading the manuals, and learning how to set the addresses. Again, don't forget the computer itself. Robert Cham can be reached in Vermont at 802-453-4369.

Trying to pick up a few extra bucks for the holidays? Take five minutes and jot down some of your best tips for the Workbench column. RW will provide you with a handsome honorarium (\$\$\$), and the published submission will qualify for SBE Certification cred-

John Bisset is a principal with Multiphase, a contract engineering and special projects company based in Washington, DC. He can be reached at 703-323-7180. Fax submissions to 703-764-0751. Reach him on-line at wrwbench@aol.com Printed submissions qualify for SBE Certification credit.

and feature a proprietary Panasonic circuit topology with servo-balanced, capacitor-coupled ports. The use of muting relays on the outputs is

described as greatly improving the unit's signal to noise ratio in stop mode, while also preventing power on/off transients and other funnies that can cause speaker damage.

I expect that the availability of this duo of new, enhanced ADAT-

compatible machines from two leading vendors will help strengthen the format's position within the recording and production marketplace and attract more followers from the radio-production industry

I wonder, however, how they will fare in

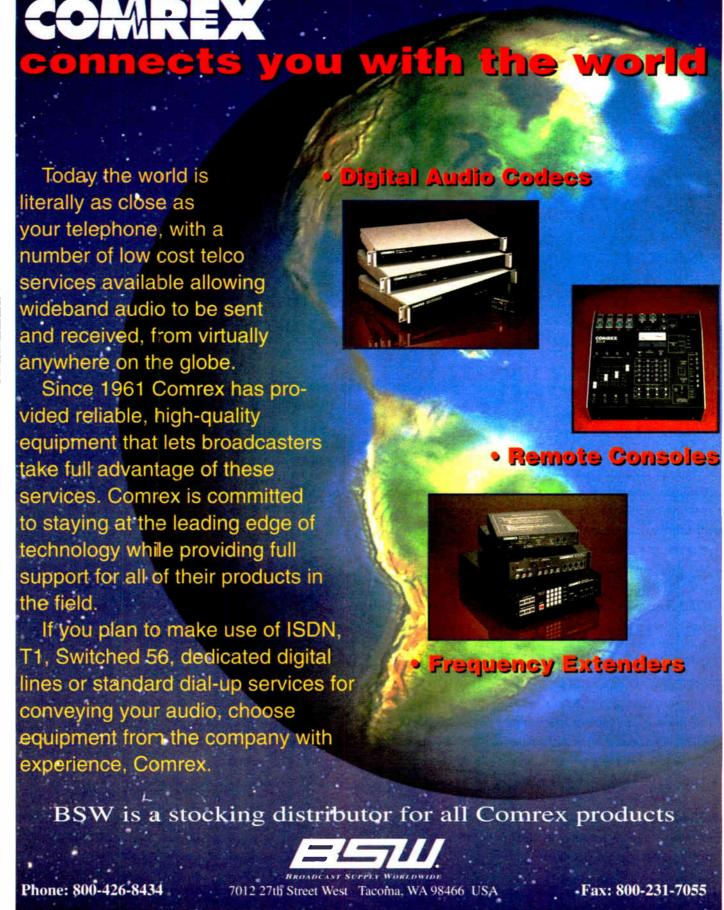
ADAT-XT machines can be hooked together to provide enhanced track capability.

> the long term against the new generation of low-cost recorders based upon fast hard drives and removable Magnetic-Optical


(MO) media. Time indeed will tell.

With reference to last month's column spotlighting the new Fairlight Dali-2T two-track recorder/editor, I failed to mention that the unit comes complete with PD Coding and related software for use with external CD-R recorders. In this way, material edited on the Dali-2T can be offloaded directly to a CD-R drive while preparing jingles, ads, station promos and other material intended for CD playback.


Mel Lambert has been intimately involved with the production and broadcast industries on both sides of the Atlantic for almost 20 years. Now principal of Media&Marketing, a Los Angelesbased consulting service for the professional audio industry, he can be reached at e-mail mediapr@aol.com or telephone 818-753-9510.








The Elegant dalet Solution



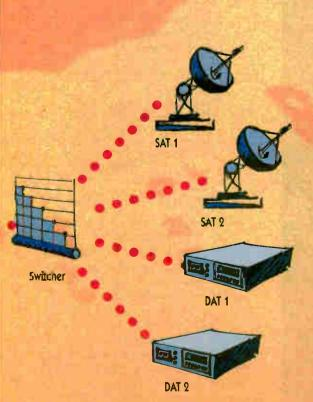
**Programming Segues** 

and Voice-Overs



**Production** 





# **Broadcasting Solutions For:**

- Cart Replacement
- Satellite Automation
- Music Automation
- Live Assist
- Multitrack Editing
- Text and Audio for News

# **Elegant Architecture:**

- Windows™ Multitasking
- Standard PC Networks
- Central Storage
- Unlimited Storage / Users
- Expandable
- User-Configurable

# More Than 1000 Users Worldwide!





KKND
Tucson, Arizona

Kerry Fink, GM, Mix 106
Gainesville (Atlanta), Georgia

"We have been using the Dalet System since June 1993.
We have been so pleased with its performance and development that we are implementing the system in our network studios for the "Music Of Your Life" satellite network that we are currently developing."
Kerry Fink

Dalet Digital Media Systems 285 West Broadway, Suite 605 - New York, NY 10013 Phone: 1 (212) 370 0665

Dalet Express Fax Line:

1 (800) 257 1223

#### PRODUCER'S FILE

# fordable beyerdynamic MC 834

BALTIMORE In the condenser microphone marketing domain, there appears to be a price boundary. I noticed it most recently in comments on the net. Lots of requests for information about condenser mics for less than \$1,000.

It probably has something to do with the addition of another digit (\$999 to \$1,000) and how much the market is willing to pay for a certain quality level of an existing technology.

It also has something to do with the "maximum sell point" - the highest figure at which an acceptable amount of

product may be sold. Pricing the mic more than that point means reduced sales. It's like peaking the grids and dipping the plates, only with money.

Anyway, that is where the beyer MC 834 (\$999) is priced.

#### The goods

The MC 834 is a large, singlediaphragm, internally-charged condenser microphone. It uses the same preamp and electronics as beyer's MC 740 five-pattern mic. The MC 834 has only one pattern (cardioid), requires 12-48VDC phantom power and is equipped with -10 and -20 Db pads and low-frequency roll-offs at 80 Hz and 160 Hz.

According to the generic frequency response curve in the documentation, the MC 834 is flat from about 125 Hz to 1.5 kHz, it takes a decibel lift around 3 kHz, comes back down and wiggles a bit until at 9 kHz, it forms a +2 dB plateau that begins tapering off at about 15 kHz. By 20 kHz, it's 4 dB down.

Meanwhile, back on the bottom, the bass starts rolling off smoothly at about 125 Hz and is 4 dB down at 40 Hz. After reading the specs, the MC 834 sounded like I expected it to when plugged into an Amek/Neve 9098 mic preamp.

The MC 834 has a relatively high output; at least 6 to 8 dB higher than the Gefell UM70, and 2 to 3 dB greater than the Gefell M900. This may be a plus if you have mic preamps that are somewhat noisy at high gain, but it also means you need to adjust your preamp levels before any evaluation. The MC 834 will handle SPLs of 130 dB without padding. Above 130 dB, the -10 dB and -20 dB pads will come in handy.


Because the body is very sensitive to handling and vibration, the optional EA834 suspension mount (\$139) should continued on page 41

# PRODUCT

Companies with new product announcements for Studio Sessions Product Guide should send them to Radio World, c/o Studio Sessions

**GUIDE** 

Editor, 5827 Columbia Pike, 3rd floor, Falls Church, Va. 22041



#### **Fostex Digital Eight-Track Recorder**

Fostex Corp. of America announced the introduction of the DMT-8 compact harddisk recorder/mixer/editor.

Comparable in appearance and function to cassette-style multitrack recorders, the DMT-8 records CD-quality, 16-bit data to an internal 540 MB hard drive, providing 12.5 minutes of recording time across all eight tracks. The front panel includes a jog wheel and large fluorescent meter that displays absolute time, MIDI time code or beat/bar information.

The self-contained recorder includes an 8 x 4 x 2 analog mixer with 2 aux sends and 2 stereo returns and dual parametric EQ.

Digital editing is nondestructive and performed through several cut/copy/paste editing keys.

Suggested price of the DMT-8 is \$2,795. For more information, contact Fostex at 310-921-1112 or circle Reader Service *203*.



#### **Mothers Cassette Duplicator**

Now! Recording Systems of New York is importing the Mothers M-2010 cassette duplicator. The M-2010 is for studios and stations needing multiple dubs of commercial or jingle demos and clean copies of seminar or lecture material.

As a master recorder, the M-2010 can produce 10 original first-generation audio cassettes from any line source. As a cassette-to-cassette duplicator, it can dub nine stereo/mono tapes in real-time or 2x speed.

For information, contact Now! Recording Systems at 212-768-7800 or circle Reader Service 5.





Mosele

Moseley Associates Inc. 111 Castilian Drive Santa Barbara, CA 93117 Voice (805) 968-9621 Fax (805) 685-9638

HEN Moseley introduced the DSP 6000 in 1992 it was immediately acclaimed by the broadcast industry as THE digital STL solution. Here's why. The DSP 6000 virtually eliminates the problems associated with conventional analog transmission such as noise due to signal fades, birdies from intermod interference, and lack of spectrum for multiple audio feeds to LMA and Duopoly transmitter sites. Almost three years later, the DSP 6000 is the de-facto industry standard for sonic clarity and reliability with sales approaching 2,000 installations worldwide. But you probably already knew all of that stuff, right?

What you may not have known, is that the DSP 6000 also works in conjunction with your existing Moseley analog composite STLs! If you've invested in a Moseley PCL 505/C, 600, 606, 606/C or 6000, a few simple modifications convert your entire system to digital! And it won't cost a pot of gold (just under \$6,000). Call us for modification instructions, or better yet, ship us your STL and for a mere hundred bucks, we'll make the modifications and do the setup

Isn't it time you stopped chasing rainbows and started enjoying the sonic clarity of digital? "Digitally clear. Clearly digital. Just the way we planned it." ▼

# Do you want a better sounding station? CRL Systems can help you.

No matter the size of your station or the size of your budget.

#### DP-100 FM DIGITAL PROCESSOR




The NEXT GENERATION of FM Audio processing has arrived. Our newest system, the **DP-100**, uses the latest in 32 bit floating point DSP technology to bring your station to a new level of sound quality that will attract and hold your listening audience. CRL's **DP-100** will give your station a natural sound with superior loudness and outstanding audio clarity.

Unlike other systems, the **DP-100** is based on a 100% digital platform. Our exclusive GUI operating menu system lets you harness its full

power with only a few finger strokes. Of course we offer full RS-232 remote control, a wide variety of program presets and multiple level password protection. The **DP-100** consists of an wideband leveling AGC, 5 band compressor and multi-band limiter. The **DP-100** offers two composite outputs, AES/EBU, fiber optic and analog outputs. Four internal expansion ports make the **DP-100** ready for the future. The **DP-100** is your answer to staying ahead of the competition!

#### THE SIGNATURE SERIES FM PROCESSOR



Looking for real value in a processing system? Then CRL's **Signature Series** is for you! Our two unit system is perfect for those with split-site processing needs.

Our popular **Audio Signature** is an easy to use AGC / four band Compressor that features program pre-sets and full RS-232 remote control.

Our powerful multi-band Limiter, the **Modulation Signature** is combined with a digitally synthesized Stereo Generator. Plus, our exclusive stereo soundfield enhancement circuitry is included.

Tired of the flat sound that your old 8100 delivers? The **Signature Series** will deliver the competitive sound you need at a very affordable price!

#### THE AMIGO FM AUDIO PROCESSOR



The **Amigo** FM is a complete FM processing system in a single rack high chassis. It includes a wide range dual band AGC (over 25 dB), transfer function multi-band Limiting and a drift free digitally synthesized Stereo Generator. The **Amigo** FM is a very popular upgrade from the old 8000 and

will provide you with years of rock stable operation. The Amigo works well with any format. Internal processing options let you tailor the **Amigo** to fit your station's needs. The **Amigo** costs much less than you might think and delivers much more!

# Discover how good a CRL system will make your station sound!

Call today about our two-week demo program. Try a CRL audio processing system on your station today.



#### Circuit Research Labs, Inc.

2522 West Geneva Drive • Tempe Arizona 85282 USA 602 438-0888 • 800 535-7648 • Fax 602 438-8227 E-mail: crl@crlsystems.com • Web site:http://www.crlsystems.com

#### SHORT TAKE

# MR-1 Has Tiny Price

by Alan R. Peterson

**ROCHESTER, N.Y.** For years, customers have griped about the price of digital processors. Manufacturers listened.

Digital reverbs evolved from the twogrand Yamaha REV-7 to the killer \$300 devices we have now. Given the over-\$10,000 price tag of analog plate reverbs once upon a time, this is a revolutionary achievement.

Was it enough? Evidently not, because everybody screamed "make it less expensive!"

Well, now you've done it. Applied Research and Technology (ART) of

audio~metrics"

Rochester, N.Y., recently answered the challenge and introduced the MR-1 digital reverb; a full 16-bit reverb processor in a durable steel case no bigger than a portable CD player.

To get cheaper reverb than this, you would have to mic an empty coffee can; the MR-1 lists for only \$159.

Certainly there are limitations. The reverb is solely mono; there are only 16 programs to pick from, and the enclosure is not a rackmount unit. But for the price, the plugin-and-go MR-1 is an enormous value.

The steel case provides remarkable protection against RF and hard knocks. Additional shielding is provided right

DA-16000 Multi-Amp

on the double-sided PC board in the form of etched ground planes on the soldered side. ART's own proprietary DSP chip provides the brainpower, and a socketed ROM containing the sixteen programs runs the show.

Two simple dials control effect mix and program selection, a pair of buttons selects mic- or line-level (-10 dB) in and out and, yes Virginia, there is a real live Bypass switch.

Being a tabletop device, the MR-I is free to be located where it is comfortable

and easy to reach by the user. The three cables that need to be connected to the unit might be cumbersome, but this is a small tradeoff given the low cost of the MR-1.

Sixteen-bit reverb may not get much less expensive than this. For smaller commercial project studios or a jock's home production rig, the MR-1 is worth looking into.

For more information, contact ART at 716-436-2720 or circle Reader Service 13.

# Expand Board Inputs With 'Audio' Switcher

by Alan R. Peterson

**WASHINGTON** What do you do when the production board runs out of inputs and the budget won't allow for a new console? Get an audio switcher.

Normally a fixture in the main control room, a production room switcher can add 10 or more stereo inputs to one fader.

Stations that have gone a long time between major equipment upgrades are of a bigger, more powerful console. Until the comptroller caves in and buys one, the most economical solution is a simple audio switcher.

Typical units are shown here: a Zercom PS-2 and a Conex AS-101, both stereo 10-in by 1-out switchers. Many manufacturers build similar devices, including Broadcast Tools, 360 Systems, and Henry Manufacturing. Switchers can be passive or active devices and some allow users to trim levels



A Source Switcher from Zercom ...

The Last DA
You'll Ever Have to Buy.

Until now you had to pay a premium price for an audio distribution amplifier with specifications like these:

- Super Low Noise
- Extra Low Distortion
- Value Priced
- Toroidal Power Transformer
- ✓ Audio Presence & Overload Indicators
- ✓ Four Separate Audio Sections

But now we bring you the Audio-Metrics DA-16000 Multi-Amp, the last distribution amplifier you'll ever have to buy.

That's because the DA-16000 is configurable as a quad, stereo, or 16 output mono DA.

Its variable input gain and individually adjustable output attenuators provide a full 48 dB range of amplification. And, the four sets of audio presence and overload LED indicators provide excellent full-time indication of each channel's status and performance.

But most importantly, the careful circuit design, high quality components, and toroidal power supply yield the best noise and distortion specifications available in any DA— at any price!

The DA-16000 is truly a transparent link in your audio chain.

This is definitely the last distribution amplifier you'll ever have to buy. Call the pros at Harris Allied for yours.

1-800-622-0022 Fax 317-966-0623




©1995 Harris Corp.

experiencing growth problems in main and secondary production rooms. Many early upgrades were designed to accommodate the technology of a former era; a couple of turntables, reel decks, cart machines, mics and a cassette deck.

so every input hits the board at +4 dB.

The idea is to devote a single fader on the console to the switcher to handle lesser-used inputs not often combined with each other. For example, satellite services, a spot delivery system, two Marti channels,



... and one from Conex; both useful in production room.

Along came multitrack tape, eating up four to eight inputs. New CD players needed to coexist with turntables, so two more inputs disappeared. In came the DAT deck and out went another channel. Finally, the foldback for the special effects box took away the audition bus and that last fader at the end of the console.

#### Until the transition

Today's studio still requires most of these while making the transition to the next level, which will likely include a hard disk playback device, several satellite services, a dial-up spot delivery system (DGS, et al.) and a digital audio workstation.

Optional inputs might include MIDI music feeds, patch lines for a field cassette/ DAT recorder, a portable DJ turntable rig for airing live urban mix shows and perhaps a newly-acquired LMA piped through the studio between production projects.

Naturally, the answer lies in the purchase

an optional MIDI rack and a pair each of -10 and +4 line inputs all can be assigned inputs on the switcher.

#### **OMG** lines

Those extra line-ins are sometimes referred to as "OMG lines," as in "Oh, My God (I need another input!)." These serve to connect to DJ rigs, VCR audio outputs for lifting TV sound bites, a submix board for blending live music to air or anything requiring a quick, clean connection directly into the production console.

Audio switchers can begin as low as \$250 and head into the thousands, depending on your need. The Zercom shown here is under \$400, the Conex lists for under \$900.

You may get a nasty look for wanting to buy more gear, but the price of a switcher is a fraction of what a new console would cost and would get the job done while leaving jocks with the familiar feel of a console they already know. Until it's time for the big upgrade, switch to a switcher.

Gircle (194) On Reader Service Card

# Testing beyerdynamic's MC 834

be used to prevent vibrations from crawling in through the stand. You can save \$50 by ordering the MC 834 mic with the EA834 mount together as an "834 Set" at \$1,099.

#### Polar response

The side-to-side high-frequency polar response is moderately wide, which may be a benefit for voice applications where the talent needs to move around

**Product Capsule:** beyerdynamic MC 834 Thumbs Up Thumbs Down ✓ high output low proximity effect For more information, contact bever at 516-293-3200; or circle Reader Service 41

somewhat. The mic nulls nicely at 90 degrees off axis, and even though it is a cardioid pattern, the unit is sensitive to both low and high frequencies from the

If you have really good ears and are planning to hang the MC 834 such that the back of it is near any hard reflective surfaces, you will want to make sure that pickup from the rear of the pattern is not adding any unwanted reflected sound. Using my voice, I worked the mic around both hard wood and glass surfaces with only very minor audible reflections.

The proximity effect doesn't really kick in until you are three inches or closer. However, I found that my usual positioning of the mic (45 degrees off the side of



beyerdynamic MC834 Mic with Optional Suspension Mount

my mouth, and two to three inches away, with no pop filter) resulted in unacceptable popping.

1 went to "Plan B:" positioning the mic above my mouth several inches out and angled downwards towards my mouth. Because the off-axis high-frequency response of the mic is as good as it is, that worked, but it took some getting used to.

I then tried both coarse and smooth foam pop filters and a mesh screen filter. Foam balls work well, but they also knock off a noticeable amount of top end.

Of the two foam balls, the coarse filter worked the best. With it, I was able to work the mic in my usual position without popping.

At that position, I was back to being within two inches of the mic so the proximity effect boosted the bass in my voice nicely. The mesh filter did a similar job but left the mic sounding slightly more open.

Incidently, I've seen some smaller mesh filters recently about three inches in diameter. I don't know who makes them or how much they cost, but they are a lot easier to work with than the larger ones.

I tried the mic through both the

Amek/Neve 9098 System preamp and the Mackie 1604. The MC 834 has neither the full bottom nor the top-end sizzle of the AKG 414. It has less bottom but slightly more sizzle than a Neumann U87. It has less proximity than either.

#### The sound

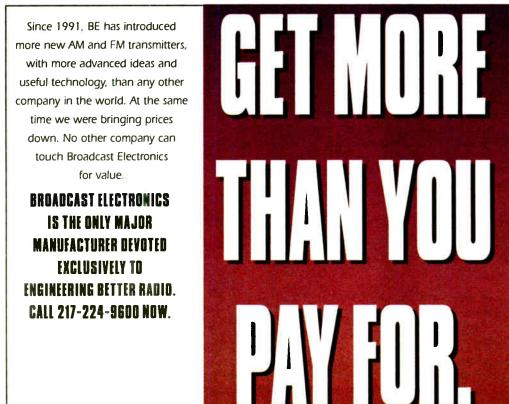
The 9098 was smoother, whereas the edge on the sizzle hardened slightly using the 1604's preamps. The 9098 gave the MC 834 a warmer, more pronounced mid bass. The Mackie 1604 made the mic sound a bit stark.

In a second "male-voice" trial comparing the MC 834 with a Neumann U87 and AKG C414, using API mic preamps, the MC 834 was almost identical in sound to the U87 at a working distance of 10 to 12 inches. I also noticed that while the MC 834 had as much bottom as the C414, it was higher in frequency than the C414.


Microphone choices are the result of very personal and subjective criteria as much as they are the result of matching the right specs to the right application. If you like the idea of a high-output, singlepattern condenser mic, but have found them too sensitive to low frequencies, try the beyer MC 834.

#### 000

Ty Ford voices and produces audio tracks for a wide variety of commercial purposes. When not in session, he can be reached via e-mail at Tford1010@ aol.com or by phone at 410-889-6201.



- Exciters that deliver CD-quality sound for under \$5400. Broadcast Electronics FX-50 exciter technology is unsurpassed.
- Transmitters with redundant PAs and power supplies that plug in from the front panel.
- AM transmitters with switching power supplies; they sound great at .1% or 100% output power.
- Transmitters with no plate blocking capacitors or sliding contacts to fail.
- Transmitters you can buy for under \$6000.
- All with 24-hour support.





4100 N. 24th Street/P.O. Box 3606/Quincy, IL 62305-3606/(217)224-9600/Fax: (217)224-9607

©1995 BROADCAST ELECTRONICS, INC.

# Why is the 1200-10S the *Hottest* console for Radio?



- **A** 10 channel, dual stereo output, professional console for only \$3,495.
- Ultra high performance for digital sources such as CD's & workstations.
- Totally DC controlled for ultimate reliability and long troublefree life.
- Penny and Giles slide faders. Rugged and durable with solid oak trim.
- Ideal for On Air, Production, & News studios in any market size !!!

As the #1 manufacturer of audio consoles, digital workstations, and studio furniture systems for radio--- Arrakis products provide you with unparalleled features, performance, and reliability. And with nearly 4,000 Arrakis consoles sold in the last 10 years alone, you can be assured that Arrakis is the #1 choice of broadcasters across the country--- and of such prestigious broadcasters as Sony Worldwide Networks in Manhattan and the United States Air Force around the world. The choice of Arrakis is the choice of the leader.

#### **Features**

The 1200 series is a full featured radio broadcast console and is available in five or ten channel models. The ten channel model, featured in this ad, has two stereo outputs: Program and Audition. All stereo outputs feature mono mixdown, and the console has an internally assignable mix minus bus for use with telephone hybrids. Each console channel has a momentary, lighted, on-off switch below the fader which also actuates an isolated start relay for source equipment. The Monitor-headphone system is stereo, selects the main program buses plus two external off air inputs, and features a talkback input with dim logic. Cue is available as Autocue into the monitor system or as an independent output. The console is single input per channel with two unwired remote selector switches of six inputs each, raising the total number of console inputs to 20.

#### Performance

Designed for the radio station of the digital '90's, the 1200 series high performance console has a dynamic range of over 100dB which makes it ideal for use with digital audio sources such as CD players and digital audio workstations. High quality mic preamps assures you of the lowest noise and distortion that current technology can provide. Active balanced in and out, the 1200 is the high performance, professional solution to your studio's needs.

Rugged Reliability

For the ultimate in reliability, the 1200 series console is fully DC controlled. There is no audio to drop out or become noisy on any fader or program switch. Penny and Giles faders, 5 million operation channel on-off switches, and ITT Schadow switches assure a

1200-5S for only \$1,795



long life. Use of heavy hardened aluminum panels, epoxy paint, and solid oak trim will provide a durable and attractive appearance through the years.

Compact, feature laden, high performance, and reliable- the 1200 series console line meets all of the needs for the professional broadcast studio of the '90's. --- Choose Arrakis and choose the leader.---

for more information call... (303) 224-2248

in some areas, call (970) 224-2248

only \$3,495









# **BUYERS GUIDE**

**FM Transmission & RDS** 

SPECIAL REPORT

# **Evolving with RBDS Technology**

#### by William Ammons Circuit Research Labs

New Promotional Methods and New Revenue Streams for Your Station The RBDS (Radio Broadcast Data System) standard allows your station to transmit additional information like the artist's name, song title, or additional promotional information. These new information streams consist of your station's call letters, format, updates of time/date display and program service text. In addition, some of the new smart radios allow for radio text reception, which enables you to send for information like the artist's name, song title or additional promotional information.

In addition, the RBDS system has some non-public data streams that give your station potential revenue sources. These include paging networks, global positioning information and sign/billboard control. New applications such as stolen

ator for phase reference. The RBDS generator then adds the RBDS subcarrier to the FM stereo program and any SCA subcarriers now in use.

#### The RBDS signal

The RBDS signal is transmitted as a bi-phase coded signal with a date rate of 1187.5 bps. The signal is made up of 16 possible data groups. Each data group has four blocks of information with each block being 26 bits long. Each block of 26 bits contains 16 bits of usable information or data and 10 bits of check word or error correction (see figure 2).

#### **Data groups**

Of the 16 data groups available under the RBDS standard, 13 of them are currently defined (see figure 3). The three undefined groups await future applications. Your station could be the one to come up with new uses or applications. The newest generation of RBDS generator, the CRL SC-100 is DSP (Digital Signal Processing) based,

each of the 16 groups. The automated tuning features found on "smart radios" use the PI code as signal identification. Many of the enhanced services that RBDS offers also use the PI code as the station identifier.

#### Radio text

The RBDS Radio Text (RT) is a message up to 64 characters in length and can give your listener information like the artist's name and title of the song. Other applications include promotional messages and advertising. Some radios will scroll this text across it's LCD display while others will require the listener to step through the message in eight character segments.

A full function RBDS generator such as the SC-100 will allow you to store a number of text messages and send them by time of day or in a sequenced order. Messages can also be sent real-time by RS-232 data communication. In addition, stations that use automation systems will be able to have radio text information loaded directly into the RBDS generator.

#### Program type

Have you ever traveled by car out of your area and wanted to listen to a particular type of format? With the new "smart radios" you have a choice of up to 31 different program types (PTY) (see figure 4). On "smart radios" that are equipped with PTY search, you scan through format types on your radio. Then select the format you want and your "smart radio" will scan the entire FM band for those

stations putting out a RBDS PTY code that matches. The radio will then que up on the first matching PTY found and let you scroll through others that it has found.

#### **Alternate frequency**

Now picture yourself driving along in a car that has a RBDS "smart radio." The signal of the station you are listening to becomes weak. If that station is using RBDS and has a translator, the Alternate Frequency (AF) portion of the RBDS signal has automated tuning information available. If the "smart radio" has AF, the radio may be switched on to seek the alternate frequency. You are kept tuned to your favorite program. This feature was mainly designed for networks and stations that have translators. The RBDS standard supports a list of up to 25 AF's.

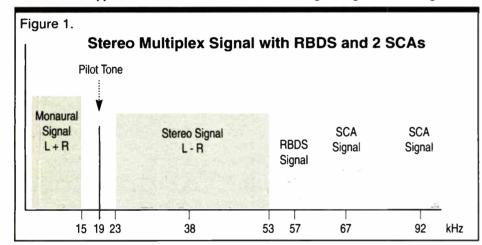
#### Future "smart radios"

Future generations of "smart radios" may be able to tune to alternate stations by Program Type Name (PTYN) or Extended Other Network (EON) information. This will allow some creative ways of letting a listener stay tuned to a particular syndicated program or network as they drive from city to city.

Ideas to make the applications a reality are now being developed. The use of PIN (Program Item Number) will allow a listener to program his radio to turn on when a certain program begins. Some radios will even be able to start a cassette recorder/player to tape the desired program.

#### Traffic Announcements

With urban traffic that seems to get worse every year, the new generation of "smart radios" will give your listener a helping hand with traffic delays. The continued on page 45



credit card notification services and newspaper teletext are quickly coming on line. As these services become available, their providers will want to lease parts of your RBDS signal.

What is the RBDS Standard and how does it Work?

The RBDS system for FM radio stations is an outgrowth of the RDS (Radio Data System) that has been used in Europe for some time. The RDBS standard was developed for the U.S. radio market and is a close sister to the RDS standard.

#### **Transmitting RBDS**

The RBDS signal is transmitted on your FM station on a 57 kHz subcarrier. The RBDS signal is inserted between your station's normal stereo signal and any SCA carriers that you now use. The RBDS signal is quite narrow in bandwidth and is normally injected at only two percent of the total modulation (see figure 1). The RBDS signal uses your station's stereo pilot signal as a reference to insure interference-free operation with your current signal.

The RBDS generator is usually placed at the same location as your stereo generator. A sample of the stereo generator's output signal is used by the RBDS generwhich makes it easy to add new data groups by simple-to-install software updates.

Many of the older RBDS generator/ encoders on the market today were not designed to support all of the defined groups. In addition, many of these older designs cannot be upgraded to support new groups and uses in the future.

What exactly will the RBDS "Smart Radio" give my listeners?

#### **New information**

There are a number of additional information sources that the new "smart radios" give their owners. Use their features to help your station's identity stand out even more. For the mobile listener, most "smart radios" will display the station's program service (PS) name. The PS is up to eight characters in length. For example, your PS could be ROCK 97, HOT 102, WQFQ 103 or contain a sports message like GO SUNS. Or you could change the PS message by time of day for different dayparts and program themes.

#### PI code

The program identification (PI) is a unique code for each station. This PI code is transmitted at the beginning of



# **Products & Services Showcase**

For more information on the products shown below, circle the appropriate Reader Service No.(s) on the enclosed Subscription/Reader Service card or contact the advertiser directly.

#### TWO NEW ADDITIONS TO THE **COAXIAL DYNAMICS WATTCHMAN®** TRANSMITTER PROTECTION SYSTEMS NEW!

Models 81081 and 81082 with 15/30/60 kw Meter Scales

WATTCHMAN—protects your transmitter and



NEW 1
4-1/16 and 6-1/8
series line sections
and elements to add to our exciting

transmission line system. A permanent 19 inch rack installation used with any dual socket line section 7/8", 1-5/8", 3-1/8" and elements (additional) to monitor CW, TV, and FM power. Model 81070 features two easily read meters to monitor both forward and reflected power. The reflected meter provides a front panel adjustable set point which controls the trip level for fast transmitter shut down and alarm. Abnormal load conditions quickly cause transmitter shut down in less than 15 milliseconds including control relay. Both visual and audible alarms indicate system malfunction. Contacts provided for remote alarm and reset switching.

Contact us for your nearest authorized Coaxial Dynamics Representative or Distributor in our World Wide Sales Network




|COAXIAL DYNAMICS, INC.

15210 Industrial Parkway • Cleveland, Ohio 44135 (216) 267-2233 or 1-800-COAXIAL • Fax: (216) 267-3142 Service and Dependability... A Part of Every Product

#### **READER SERVICE NO. 4**

Superior Broadcast Products Désigned and built to be the best 150 and 300 watt FM Transmitters



#### Standard Features:

- · Frequency Agile lets you change frequency in minutes
- · Overload Protection for Ref.
- Power, Current, Temp Remote Control Interface Built In
- Overload Led's for Ref.
- Power, Current, Temp
- · LED Read out for modulation
- and deviation
- Front panel power adjustment

Receiver

- Full Metering of Forward Power, Ref. Power, Current, and B+
- MPX and Mono inputs on rear panel One year limited warranty
- 115/230 volts 50/60 CPS
- Excellent signal quality and reliability
- · Ease of Installation
- Meets or exceeds FCC specifications

E-100

SCPC BROADCAST AUDIO RECEIVER

New, affordable, frequency-agile receiver, direct channel entry by keyboard, selectable companding 1:1, 2:1, 3:1, wide/narrow bandwidth, de-emphasis selectable, 950-1450 MHz, line output 600 ohms, muting,

transponder agile, LNB power supply, 50-channel memory, full baseband output, high-quality audio. Every

needed feature at a sensible price (lowest in the industry). Write or call for full information on this quality

UNIVERSAL ELECTRONICS, INC. 4555 Groves Road, Suite 12 Columbus, OH 43232

**READER SERVICE NO. 39** 

Communications Specialists

- · Rugged construction for durability
- All modules plug in from front

receiver—the answer for your station. Networks call for prices.

Optional Plug in Modules: Compressor/Limiter...Stereo Generator... Automatic Station ID

#### Superior Broadcast Products

3941 Legacy Dr, Suite 204-208B Plano, TX 75023 Ph: 800/695-7919 Fax: 800/644-5958

**READER SERVICE NO. 156** 

# Freeland Products, Inc.

Power Tube Rebuilders Since 1940

#### **AVERAGE SAVINGS OF 50% OFF NEW TUBE COSTS**

RADIO • TV • INDUSTRIAL APPLICATION UHF • KLYSTRONS



CALL OR WRITE FOR YOUR FREE PRODUCT INFORMATION PACKET

**75412 HIGHWAY 25 COVINGTON, LOUISIANA 70435** (504) 893-1243 • FAX (504) 892-7323 1 (800) 624-7626

#### **READER SERVICE NO. 87**

#### Excalibur Electronics CDA-1

Composite Distribution Amplifier



This 1 in, 3 out distribution amplifier allows you to distribute stereo composite and/or subcarrier signals as easily as audio.

- DC-100 kHz frequency response
- 90 dB signal/noise ratio
- +6 dB to -20 dB gain range
- Individual 20-turn output trimmers
- ◆ 1¾" rack mount enclosure


EXCALIBUR ELECTRONICS, INC., CHANTILLY, VIRGINIA Please circle our bingo number for a data sheet and a dealer list.

#### A Broadcast Industry

Cartridge Recorder / Reproducer Mono R/P Stereo R/P

(F.O.B. Factory - U.S. \$)

**RELIABLE / RUGGED** PROFESSIONAL DESIGN



**DL** Series

# **AUDI-CORD** CORPORATION

1845 West Hovey Avenue Normal, Illinois 61761 USA Phone 309-452-9461 Fax 309-452-0893

Available Through Your Regular Distributor

**READER SERVICE NO. 177** 

## Attention Advertisers!

Reach 18,000+ broadcast professionals! Radio World's Product

Showcase provides a perfect medium for test marketing your products and services. It's an efficient, effective and affordable advertising option.

Product Showcase ads always get impressive results!

"It Works! It's Great!"

For more information. including rates and deadlines, fax your sales representative at

1-703-998-2966

or call 1-800-336-3045

**World Radio History** 

Phone: (614) 866-4605 Fax: (614) 866-1201

# **RBDS Is Smart Radio**

▶ continued from page 43

Traffic Announcements (TA) section of group zero allows your station to transmit an announcement flag that will either stop a cassette being played or turn the radio up to a preset volume level. This feature allows your traffic announcements to get through to your driving listeners. Future generations of "smart radios" may also have the ability to let the listener know when newscasts are coming up.

#### Time and date updates

Group four of the RBDS standard transmits the time, day, month and year to the listener's "smart radio." This time-keeping function is done

seven. You can quickly form a paging network that equals your current coverage area. You can lease group seven out or use it for in-house applications. If you are using the CRL SC-100 you have two powerful terminal paging options available to you:

#### Full TNPP paging

The first option is the ability to lease out group seven to an outside party for a large paging system. The lessee would then install a paging terminal at the location of the RBDS generator and collate paging messages from phone lines or satellite sources. Your FM station's RBDS signal can support up to 10,000 pagers and provides a coverage area of at

Figure 2. **RBDS Signal Structure** 16 data GROUPS possible 104 bits each **BLOCK 2** BLOCK 3 **BLOCK 4** BLOCK 1 26 bits 26 bits 26 bits 26 bits Check WORD Information WORD 10 bits 16 bits

once a minute and will change the time on the listener's "smart radio" when passing through different time zones or at the change to and from daylight savings time. Newer radios that have the CT (Clock Time) feature set the time within one minute of finding an RBDS station.

What else can RBDS do for my station? How can my station use RBDS to make money today?

#### Multi-point communication link

Your RBDS signal is a point-to-multipoint communication link. This means that the signal is sent from one location to many receiving locations. The value of this system is that the cost of the transmission hardware is fixed. As you send messages or data out to more locations, the cost per message goes down. The RBDS offers a number of non-public features that your station can use to generate new revenue streams. As you take advantage of each new service your revenue streams increase.

#### Non-public messages

These non-public messages/text services use groups three, five, six and seven of the RBDS signal. You can lease out portions of your RBDS signal to various providers or use them for inhouse applications. Be sure that the RBDS generator you choose fully supports these data groups. Not all generators support or can be upgraded to fully take advantage of these new revenue sources.

#### **RBDS** paging

On of the most exciting aspects of advanced RBDS features are the paging applications that are available on group least equal to your one millivolt contour. The CRL SC-100 fully supports the Telocator Network Paging Protocol (TNPP) industry standard.

#### In-house paging

The second paging option that the CRL SC-100 supports is a self-contained "in-house" paging program. No additional paging terminal is needed. The control program works from either the front panel keyboard or via the Windows VT-100 dumb terminal program. A built-in directory lets you enter the name, pager number and the number of pager repeats desired. To send a message, look up the directory location, type in the message and hit "enter." This is a perfect system for your station's staff. You own the equipment and transmitter, so there are no monthly fees. The built-in system supports up to 300 pagers. You might want to lease out part of your in-house system to selected advertisers, etc.

#### Sign control

You probably have seen articles that talk about automated billboards and LED sign displays. These new promotional tools can be controlled from group six of the RBDS signal. Group six is called the "In-House Applications Group." In addition, this data group has other potential applications including network switching and special ID signals.

The billboard/sign control capability is by far the most popular use for group six. The data is picked up by special FM RBDS receivers and converted to a data stream which is sent to the billboard or LED sign controller. Each billboard or sign can have an individual address. This allows many different promotional messages to be sent in a short period of time. While many think of billboards and

signs as fixed-location promotions, LED sign boards could be easily mounted in city buses or mass transit transfer points. Each receiving location uses a small RBDS data receiver. Since each receiving location is addressable, you could feed news texts to transit stations, advertising to on-board bus signs and control highway billboards at the same time.

#### **Expanded LAN system**

Group six of the RBDS signal can be compared to an expanded wireless LAN (Local Area Network). By using this portion of the RBDS signal, you can send simplex messages or updates to many other networks.

Let us say that your station has a wide coverage and advertising sales area. Instead of your sales staff first driving to the station to pick up daily reports, call sheets and advertising slot avails, this data can be sent via group six to their home computers. They could drive from home directly to their first client armed with upto-the-minute information. An inexpensive RBDS receiver PC card is now available that will allow many pages of text information to be sent. In many cases you will only need an hour or so for all data updates. You could also lease out unused blocks of time to other parties.

#### Global positioning

Group three of the RBDS signal has been defined for Differential Global Positioning (DGPS) use. The GPS is a multi-satellite


system that uses small hand-held receivers to show a person's location within a few hundred feet. The receiver reads signals from several satellites and then computes the physical location and elevation of the receiver. Depending on the number of satellite signals that are available and the technical refinement of the receiver, the accuracy is usually limited to around 330 feet (100 meters).

Do you like to fish? Have you ever wanted to find that special fishing hole out on the lake again? Here is how your RBDS signal will help you out. The RBDS signal is used as a refinement source by the DGPS receiver to correct small amounts of error that are introduced by atmospheric conditions, Selective Availability errors and relative angle to the satellite. The local DGPS correction information transmitted by RBDS signal allows the accuracy of the DGPS receiver to be much greater (typical accuracy is 20 feet or closer). On your next fishing trip, take your DGPS receiver with you. If you find a good fishing hole, store its location in the receiver's memory.

You can lease out group three of your RBDS signal to a DGPS receiver company. They will come to your transmitter location and verify the tower's physical location down to the foot. Then they will connect their terminal with localizer information updates to your RBDS generator. These DGPS updates are constantly being calculated and sent out. The continued on page 46

It's No Accident...

# WE'RE THE BEST BY DESIGN



#### THE PENETRATOR SERIES

"The Industry Standard for Quality and Performance"

Excellent VSWR and Bandwidth
Factory Tuned on a Similar Tower
Rugged Mechanical Construction
DC Grounded at Every Bay for
Maximum Lightning Protection

FCC Directionalization

Multi-channel Operation Available

Various Power Levels Available



When You Want More Than Just An Antenna

Made in USA since 1954

JAMPRO ANTENNAS, INC. P.O. Box 292880 JAMPRO RF SYSTEMS, INC. P.O. Box 293296 Sacramento, CA 95829 USA FAX (916) 383–1182

Sacramento, CA 95829 USA Phone (916) 383–1177

Circle (125) On Reader Service Card


USER REPORT

# BE FM-20B Pleases the Hard to Satisfy

by Marty Wind Executive V.P./G.M. KLUX(FM)/KHOY(FM) Diocesan **Telecommunications** Corp.

#### **CORPUS CHRISTI, Texas**

Over years of consulting, systems design and station management, I have had experience with just about every major manufacturer of FM and AM transmitters. A tough guy



KLUX upgrades with the BE FM-20B

to please, I am one of those dreaded "neat freaks" who feels that doing it right makes maintenance easy and pays big dividends in the long run. For me, Broadcast Electronics FM transmitters do it right and are a continuing source of satisfaction and pride in our multistation operation. The BE FM-20B is no exception.

In 1988, our flagship station,

products are made in the U.S.A.

noncommercial KLUX(FM) on Channel 208, was granted a CP to upgrade. The upgrade was unique because it involved a master antenna/combiner operation that affected local TV channel 6. We succeeded in obtaining authority to exceed the ERP levels set by FCC interference rules by more than 400 percent. By advance agreement, continuing the operation was contingent on operational stability and noninterference with channel 6.

At that time we selected the newly released BE FM-20B. We were especially interested in this single-tube transmitter because of the folded half-wave output cavity and its integrated second harmonic suppressor, which works on the second harmonic at its source, maintaining maximum efficiency.

The BE Automatic Power Control (APC) was not new to us by virtue of its presence in our other BE transmitters. The APC took on a new importance, though, as it would afford the easy starts and exacting output power

control (typically ±1 percent) demanded by our agreement with channel 6.

#### The need to know

More Reasons to Choose Gepco

Cost-effective. Quality Crafted. Your choice of cable type, length and

manufactures custom cable assembles, audio and video snakes, breakout boxes, panels, patch bay wiring harnesses, direct boxes and prepackaged

cable assemblies for point-of-sale display. All Gepco cable and custom

We are authorized distributors for ADC, Kings, Neutrik, Switchcraft,

1-800-966-0069

Ask your Gepco sales representative for a free catalog

Cable, Connectors and Custom Products

GEP (

EDAC and many more. Gepco stocks audio and video cable in bulk and

will custom-cut to any length requirement for no extra charge.

color from our extensive selection. Delivered to you on time. Gepco

The MVDS (Microprocessor Video Diagnostic System) metering via the integral CRT in conjunction with extensive analog metering satisfied my need to know what was going on, especially in relation to

the VSWR and the match between the PA and IPA sections. If you have never experienced the bar graph display on the MVDS as a tuning aid, you need to check it out at the next convention.

#### Little downtime

We ordered the FM-20B in the configuration that allowed

auxiliary) in the cramped transmitter vault. We also included the filament voltage regulator option, MT3 expansion interface with RC-1 remote control, as well as the three-phase AC metering package (which proved very valuable when the power company dropped a phase).

We received one of the first

expected and no problems regarding channel 6. Since 1989, with the exception of some 50 hours of downtime for semiannual maintenance or utility failures, we have only lost 23 hours of full-power airtime due to failures on the FM-20B. Twenty of those hours were the result of shipping time required to obtain a replacement neutralization capacitor that failed during a surge accompanying a lightning strike.

The only other problem was the early failure of a small switching transistor in the FX-50 exciter that erroneously indicated an AFC fault and opened the interlocks. Not bad for five years.

Also to be noted is the resolution of problems initially encountered with the life of the Eimac 4CX12000A tube in this transmitter. Our original 4CX12000A failed after only 6,000 hours — an unacceptable life span.

continued on page 48

#### For me, Broadcast Electronics FM transmitters do it right and are a source of satisfaction.

us to locate the HV power supply in a separate cabinet. This configuration permitted us to line up the FM-20B with the older FM-3.5 (now our

FM-20Bs and began 24-hour operation in December 1989. We continue to operate today at the original licensed power levels with all the stability we

# RBDS Evolving Radio

continued from page 45 addition of group three does not diminish the use of any other RBDS groups.

How do I get started with RBDS?

#### **Installing RBDS**

If you currently broadcast in stereo, there are no modifications needed to your transmitter. Adding RBDS is an easy job for your engineering staff. For example, it only takes about 10 minutes to do the base installation of the CRL SC-100 RBDS generator. The quality of your stereo signal.

#### **RBDS** signal calibration

When using the CRL SC-100 RBDS generator you do not need additional modulation monitoring equipment to do the initial setup. The 57 kHz RBDS signal is far below the normal program level of your station's signal. On conventional stereo modulation monitors it would be very hard to read the exact level of the RBDS signal as a percentage of program level. A better way to calibrate the RBDS signal is to compare it to the stereo pilot signal. In just a few minutes you can enter all of the standard "smart radio" information. If you were using enhanced features such as the "in-house" paging program, a 20 pager network could be set up in about 15 minutes.

#### **RBDS** signal security

Since the RBDS generator will be possibly having several different people feeding it information, there needs to be some access management. The CRL SC-100 has three assignable password levels that restrict access to various parts of the programs that can be based upon the user's skill level or iob-related duties. This ensures that unauthorized personnel will

not cause illegal operation of the unit or change programmed information.

That is all there is to setting up RBDS in your station. You can install the RBDS generator and program in all of the "smart radio" information in iust a few minutes. You can then program other features and

groups as you begin to use them. There is no extra license requirement or need to notify the FCC about your RBDS startup.

What can I expect in the future from RBDS technology?

#### **Future enhancements**

You can expect a lot of enhancements from RBDS in the next year or two. Currently there are three undefined data groups that are in search of applications. In addition, Emergency Warning System information will be made available over group nine. Enhanced Other Networks (EON) will be made available on later generations of "smart radios." The EON information continued on page 63

#### **RBDS Data Groups**

Group 0 - Basic Tuning/ Switching

Group 1 - Program Item Number

Group 2 - Radio Text

Group 3 - GPS

Group 4 - Clock Time & Date

Group 5 - Transparent Data Channels

Group 6 - In House Applications

Group 7 - Radio Paging Services

Group 8 - Traffic Message Channel (TMC)

Group 9 - Emergency Warning Systems

Group 10 - PTY Names

Group 11 - Undefined

Group 12 - Undefined

Group 13 - Undefined

Group 14 - Enhanced Other Networks

Group 15 - Fast Tuning & Switching Info

SC-100 does not require a PC for the initial setup or static operation of the unit. The RBDS generator is installed where your station's current stereo generator is located. For stations that use a composite Studio-to-Transmitter Link (STL) system, the RBDS generator is usually installed in your studio.

There are two ways of connecting the RBDS generator to your current stereo signal. One method is to insert the RBDS generator in your signal path after the stereo generator. The other is to take a sample of your stereo generator's output and feed it to the RBDS generator as a phase reference signal. The RBDS generator is then fed into a Multiplex port on the exciter or composite STL. Both

This signal is read on most highquality modulation monitors.

The CRL SC-100 has an internal test function that allows it to be quickly calibrated to your current stereo signal. The SC-100 develops a 19 kHz test signal (the same as your stereo pilot signal) which is read on your existing modulation monitor. You then calibrate the SC-100 to read 10 percent pilot injection. The whole procedure takes about 30 seconds. No other RBDS generator offers you this quick and very accurate method of calibration.


#### Data entry

All of the standard information can be entered from the front panel of the keyboard of the SC-100 or via the RS-232 PC connection.

hook-up methods maintain the

312-733-9555 Fax: 312-733-6416 TOLL-FREE: 1-800-966-0069 Circle (140) On Reader Service Card

GEPCO INTERNATIONAL, INC. 2225 W. Hubbard, Chicago IL 60612



Before considering anything drastic, maybe you should consider the amazing TeleHybrid. You no longer need to run a separate analog line each time you want to connect broadcast equipment to your digital phone system. With a TeleHybrid, there's no need for an expensive analog card in your PBX, no need to tap into your fax machine line, none of the jerry rigging that can make your life so miserable. (Okay, you do have to plug your phone and audio console into the TeleHybrid, but that's about as complicated as it gets.) And once you've done that, going on-air with a caller is as



OUR DIGITAL TELEHYBRID CONNECTS
ANY DIGITAL OR ANALOG PHONE TO YOUR
BROADCASTING GEAR.

simple as lifting the handset of your phone and placing it on the TeleHybrid. Plus, you'll get clean, crisp audio and all of your phone's built-in capabilities like conferencing, speed dial and multiple lines. To find out more about the TeleHybrid, give us a call.



USER REPORT

# The Bee Is Buzzing with Quantum

by Pryor E. Neuber Jr. President and GM Bee Radio Network Marnu Inc.

**MIFFLINBURG, Pa.** When a radio station contemplates the replacement of its transmitter, the decision all too often becomes a compromise between what the engineer wants and what the station can afford.

QEI Corp. is one of the few companies to succeed at bridging this gap. Here at WWBE(FM) and WWBV(FM) — the Bee Radio Network — we now have two OEI transmitters in service. Both have

been working very well with minimal maintenance and/or attention.

#### Immediately on air

We are extremely pleased with our most recent addition, the QEI Quantum 3.6 kW, for our WWBE facility. The transmitter arrived in beautiful condition and immediately put us on the air at our newly authorized power when connected to the electrical power and coaxial transmission line. The ease of placing this transmitter into service was amazing. The QEI operates significantly quieter than the transmitter it replaced, occupies less than a quarter of the floor space and produces

twice the power at an amazingly efficient 73.5 percent.

Advances in combiner and amplifier design developed by QEI have allowed for significant technological improvements with little impact on pricing. Our QEI Quantum solid-state FM transmitter was actually priced less than some of its competitor's tube models

If you are accustomed to looking at older tube transmitter designs, the QEI Quantum's looks might surprise you. No tuning controls to adjust, no external power supply — just a big on and off button and a power raise and lower

switch. The Quantum solid-state offers simplicity of operation and eliminates costly maintenance associated with tube transmitters.

#### **Increased efficiency**

By adding the desired number of 600 W FET amplifier modules, power levels between 1.2 and 9.6 kW may be achieved, affording us the ability to buy precisely the power level required. This unique feature not only reduced the initial cost but also increased the overall electrical efficiency by operating at the designed power level.

Modularity of the amplifier also reduces the chance of off-air failure by using the inherent redundancy of multiple amplifiers in place of a single tube.

The QEI Quantum transmitter design offers simplicity and performance. We are sure this new QEI transmitter will function with the same dependability that we have experienced with our other QEI transmitter at the WWBV facility.

For information, contact Jeff Detweiler in New Jersey at 800-334-9154; fax: 609-629-1751; or circle Reader Service 170.

# Satisfied With BE

continued from page 46

The BE engineering staff was responsive, and after discussions with Varian in conjunction with research from other owners, revised the nominal filament voltage setting and published a revised filament maintenance program utilizing a 105 percent power knee concept.

The result: Our current 4CX12000A has more than 40,500 hours of airtime and is still going strong. Incidentally, Varian replaced that first tube at no charge.

#### **Notable highlights**

Other notable highlights of this transmitter include its high efficiency. Operating by the direct method, we nominally achieve an efficiency of 78 percent after giving up approximately 1 percent for optimum AM noise and headroom.

Automatic restarts after power interruptions are another plus. Generally, the only time we touch the "plate switch" is for semiannual maintenance.


While the feature has fortunately never been called upon in our FM-20B operation, the VSWR power foldback—integral to the Automatic Power Control—has prevented catastrophic damage in our other installations on several occasions.

For you other neat freaks out there, check out the AM noise measurement port on the APC panel. We keep a scope connected to it all the time.

The FM-20B continues to represent quality, stability and no-hassle maintenance. Its ease of tuning, metering, computer-grade components, engineering and construction design have continued to impress me over the years. The best thing this neat freak can say about this piece of equipment is that, if the occasion arises, we would purchase another one.

For information, contact Tim Bealor in Illinois at 217-224-9600; fax: 217-224-9607; or circle Reader Service 162.





WHR Series **STABILINE**° Voltage Regulators for radio and television broadcasting installations.

#### Superior power conditioning to safeguard your business investment.

All delicate electronic devices, including your station transmitters, are designed to perform within a certain voltage range.

More often than not, however, the voltage that reaches your critical operating equipment is highly inconsistent or "dirty" because of power line disturbances like sags, surges, spikes and brownouts. And dirty power can wreak havoc with your broadcast system, mobile production vehicles or remote transmitter sites causing equipment malfunction, hardware/software damage or reduced power tube life.

#### Don't become a victim of polluted power lines!

Cost-effective WHR Series STABILINE® Voltage Regulators prevent power quality problems from attacking your vulnerable electronics. The preferred choice of broadcasters worldwide for use with transmitters, receiving sta-

tions, studios and mobile production units, these high power regulators automatically feed voltage sensitive equipment a constant voltage level – even when the power line input voltage and system load vary widely. STABILINE® – the preferred choice of broadcasters worldwide.



## The industry's most extensive list of standard options and features:

- Output voltage maintained to ±1%
- Power ratings from 2 to 1680 kVA
- 99% typical efficiency
- High overload capacity
- No waveform distortionMaintenance bypass switch
- High energy transient suppression
- Zig-zag neutral generation
- Input voltage range alarm contacts
- Frequency trip meter and ammeters
- Analog or digital control
- Single or individual phase control
- Single or three-phase models19-inch rack mount versions
- 19-inch rack mount version
   All voltages up to 660 V
- · Tropicalization treatment

For catalog or more information, call, write or fax Ted Gladis.



383 Middle Street Bristol, CT 06010 USA Telephone: 860-585-4500 Fax: 860-582-3784



# What do these numbers have in common? 94,608,000. 1,576,800. 26,280. 1,095. 36.

**3.** 

The Clearly Digital answer?
They all represent the length of warranty on Harris' DIGIT™, the world's only truly digital FM exciter. And, whether you look at these numbers by seconds, minutes, hours, days, months or years, they add up to the *only* 3-year FM digital exciter warranty in broadcasting!

That's just the beginning. Consider that:

✓ **Only** DIGIT has an AES/EBU digital input that lets you deliver true CD-quality audio to your listeners.

✓ **Only** DIGIT has a DSP digital stereo generator that provides unsurpassed stereo performance with inaudible



noise and distortion.

✓ **Only** DIGIT has a DCL, a secret weapon that eliminates overmodulation peaks and provides the loudest, cleanest signal on the dial.

✓ **Only** DIGIT--standard in all Harris tube and solid state FM transmitters above 1 kilowatt--gives you assurance that you can upgrade from an analog to an all-digital air-chain quickly and easily when you are ready.

These are only some of the reasons why more than 400 FM stations have chosen to put DIGIT's advantages to work for them. To find out how you can begin your journey to a 100% digital FM station with one step--the purchase of a

DIGIT Digital FM Exciter, please give us a call. Our friendly staff would love to hear from you.

U.S. and Canada: Telephone 217-222-8200 Fax 217-224-1439

Elsewhere: Telephone 217-222-8290 Fax 217-224-2764



#### SPECIAL REPORT

# Turn Billboards into MusicBoards

by Allen Hartle President The Smart Radio Store

**BELLEVUE, Wash.** Imagine driving down the highway and seeing an enormous radio with your station's call letters and a display showing the song and artist on right now. Think about the promotional possibilities. That is what a few of my associates and I did a few years back.

As a result, we devised MusicBoard, which takes information from a station's playlist and sends it for display to RDS radios, billboards or LED messaging signs. Critical to the success of MusicBoard is a

reliable way to send a data stream to a display. Originally we used SCAs and even phone lines. Now, thanks to RDS technology, MusicBoard's promotional potential has become affordable as well as reliable.

#### Manual or automatic

MusicBoard is basically IBM-compatible software developed to import information from the station's music database. MusicBoard works with just about every music selection program available and is compatible with automated stations as well as those that rely on a database but play selections manually.

The entire system is designed to be

integrated seamlessly into a station's studio. The station has the flexibility to three-dimensional radio measuring 24 feet across and 10 feet high. A 14-foot by three-foot display shows the title and artist as songs are played. It was probably unintentional, but these turned out to be the largest RBDS radios ever.

For information, contact Allen Hartle in



A MusicBoard attracts the attention of Philadelphia drivers.

operate the system automatically or manually and provide a number of userdefined parameters: for example, "three in a row" song selections.

When a station's music director prints the music log for the next day, the log also gets printed to a computer file for MusicBoard to use. The MusicBoard computer can be hardwired to the music source of the control room console and operate automatically or it can be operated manually by clicking one or more music selections from the playlist.

MusicBoard "reads" a start pulse from selections and also knows the time of each selection. The software prepares it for the RBDS system and the information is delivered to the RBDS encoder for insertion into the RBDS stream. The data is broadcast along with an FM station's audio on the 57 kHz subcarrier.

At the display end, a Modulation Sciences Inc. RDS-X data receiver decodes the information for the display or readout. The RDS-X receives the signal and filters out all but the MusicBoard data. The RDS-X is flexible enough to be configured for the exact application needed and its diversity antenna makes sure the strongest signal is received.

The billboards, and more recently, LED signs are specially designed to work with MusicBoard software. The MusicBoard system makes sure the song title and artist are displayed. If a station is between songs, pre-recorded messages promoting the station appear.

#### **More options**

RDS is fast becoming a technology that gives stations more options than ever. Recently, we unveiled two new products. The first uses MusicBoard to display song and artist on portable LED message signs. This is ideal for station reception areas or remote broadcasts for a "Now Playing" display.

The second gives stations the option to make money using RDS and our software to operate a completely independent information service for private businesses. LED signs anywhere could be used to display sports scores, business and stock information, news headlines and even advertising and promotional messages. The service could be sold to advertisers to bring in additional revenue. We call this new service RadioACTIVE.

The Electronic Industries Assocaition (EIA) selected our software for its RDS promotion to the top 25 markets. We have placed billboards in major markets like Houston, Los Angeles, Seattle, Philadelphia, San Diego, Atlanta and even Paris and the United Kingdom.

And about that gigantic radio. Many of our stations' billboard designs feature a

Washington state at 206-641-9043; fax: 206-562-9566; World Wide Web: http://www.rbds.com/rbds or circle Reader Service 114.

SPECIAL REPORT

# MSI RDS-X Offers Compatibility

by Allen Hartle President The Smart Radio Store

**BELLEVUE, Wash.** Using billboards and LEDs for station promotions, songs, and even to generate revenue as information services would not be possible without a reliable RDS data receiver to convert the RBDS data stream into information that can be read and displayed.

Addressability and selectable functions, along with reliable reception of the RDS subcarrier are also critical.

#### Relevant data only

Compatible with the MusicBoard and RadioACTIVE products we offer, the RDS-X from Modulation Sciences Inc. is a flexible receiver that can be configured to output only the data relevant to a particular need. The addressability of the receiver lets a single RBDS data stream be used for multiple simultaneous applications while the receiver's selectivity allows us to extract just the data needed for each service.

The RDS-X has diversity reception with inputs for two antennas. This means the receiver will switch to the best signal to ensure reliable operation. The RDS-X is easy to set up and has an audio output so it can play a musical selection even as it displays the name of the song being played.

#### Important information

The front readout of the RDS-X provides important information about its operation, which is invaluable when you are on a boom 80 feet in the air installing a station's billboard.

There are not many choices when a good RDS data receiver is needed. The MSI RDS-X is necessary for any station that wants to make the best use of MusicBoard and RadioACTIVE to reap the benefits of RDS technology.

For information, contact Eric Small in New Jersey at 800-826-2603, or circle Reader Service 52.



# Showcase Your Equipment.

Think of our Audio-Metrics Studio Furniture as a series of modular and reconfigurable bulletproof cases— cases that go together to

showcase and house your digital and analog equipment.

Sturdy knockdown hardware speeds on-site assembly and ensures precision. A unique lock-together hardware system allows simple, quick construction by a single person. The structural integrity achieved is that of a built-in-the-shop, custom cabinet.

A variety of standard components are available and can be mixed and matched

or we will build any variety of furniture modules to fit your exact studio requirements.

Sit-down or stand-up operation heights are standard. A variety of colors are available to choose from or we'll customize to any laminate or finish.

Enhance your studio with modular furniture that is practical, functional and cost effective. Showcase your equipment with Audio-Metrics.

1-800-622-0022 Fax 317-966-0623



©1995 Harris Corp

(1) Console Counter Top

(3) Basic Modules

(1) Equipment Rack

(2) End Panels

# **Products & Services Showcase**

For more information on the products shown below, circle the appropriate Reader Service No.(s) on the enclosed Subscription/Reader Service card or contact the advertiser directly.

#### THE FINEST STUDIO SYSTEMS IN THE BROADCAST BUSINESS



Audio Broadcast Group Inc.

Studio Furniture & Prewired Systems

Your studio environment specialists for the last 35 years.

We Are The Industry Standard.

For additional information on how we can serve you, please call today.

200 Fareway Drive, Suite 2 Smithfield, North Carolina 27577 Phone: 800-369-7623 Fax: 919-934-8120

SOUTHEASTERN SALES OFFICE MAIN SALES OFFICE 2342 S. Division Avenue P.O. Box 1638 Phone: 800-999-9281 Phone: 800-999-9281 Fax: 616-452-1652 Fax: 805-273-3321 Fax: 616-452-1652

**WESTERN SALES OFFICE** 

For 35 years

4BG st Group, Inc.

YOU MAY ALSO REACH US ANYTIME VIA ELECTRONIC MAIL 75371.144

cServe: internet

support@abg.com

**READER SERVICE NO. 204** 



#### HOW CAN I FIND TIME TO DRIVE TO THE TRANSMITTER???

Why drive when you can call? Using Monroe's 6000 Series Remote Controls and your telephone, two-way radio, microwave link or other audio path you can have complete control over a remote. For over 15 years, Monroe Electronics has supplied the broadcast industry with reliable and affordable DTMF remote control systems. control systems

Let us help reduce your driving time, call Monroe Electronics today at (800) 821-6001.

Distributor and Representative inquiries invited.

ME MONROE ELECTRONICS LYNDONVILLE, NY 14098

800 821 6001 716 765 2254 FAX 716 765 9330

**READER SERVICE NO. 195** 





**DIGITAL** ON-AIR SOLUTIONS

- Feature Rich Live Assist and Walk Away
- On-Line Redundancy...No Black Box
- The Best Integrated Play List Scheduler (Music & Breaks) & On-Air Playback
- Dolby AC2 Overlapping Hard Disk Audio
- · Music on Hard Disk and/or CD Jukeboxes
- Provide Computers/Players & Save \$\$\$ or Buy/Lease From Us

WEST/INT'L 310/670-7500 FAX 310/670-0133

**EAST** 803/370-2400 FAX 803/370-2314

**READER SERVICE NO. 109** 

# REPLACE 16 PATCHCORDS IN A GLE KEYSTROKE



AM-16 SERIES PROGRAMMABLE AUDIO SWITCHER

- □ 16x l6 switching matrix, balanced inputs & outputs □ Non-volatile storage of 100 programs □ Serial interface □ Expandable to 5 levels deep □ Multi-station remote control □ Level adjustment for each input □ Exceptional audio performance

Routing multi-channel audio and time code signals electronically outperforms patch bays for speed and reliability. The AM-16 allows for a variety of system configurations in small to medium size applications and is priced far less than any other alternative a complete 16 x 16 matrix for only \$1.495

36 Systems

5321 STERLING CENTER DRIVE. WESTLAKE VILLAGE, CA 91361 PHONE (818) 991-0360 FAX (818) 991-1360

READER SERVICE NO. 3

#### For Rigid Line & Components

Facing a "right now" emergency? Planning a new installation? Upgrading your facility? Whatever the need, MYAT is the solution. MYAT products are quality-built for maximum performance and long life. And we take delivery commitments seriously.

Call your favorite RF distributor or MYAT direct at 201-767-5380, or fax 201-767-4147 for our complete catalog and reference guide.





**READER SERVICE NO. 32** 

#### **Attention** Advertisers:



Combine Direct Mail With Advertising in a Total Marketing Package!

RADIO WORLD reaches 18,000+ equipment buying prospects. The list can be customized for your specific needs. Select by geographic region. firm type, occupational breakdown or other sub-divisions.

> Call Christopher Rucas at 800-336-3045

> > for more information!

# FM Transmitters - Translators - Amplifiers

20 watt FM Translator




- Frequency Agile both input & output
- High quality preformance
- One year limited warranty
- Station ID available

\$2,990.00

#### **FM AMPLIFIERS**

500 watt ..... \$4,500.00



2.500 & 5000 watt FM Transmitter Single Tube for dependable low cost operation

Complete with Solid State exciter and IPA 2,500 watt ......\$12,9900.00 5,000 watt ......\$24,9900.00

Limiter, Station ID & Remoter Interface - \$4,500.00

DB Factory Direct Sales 17194 Preston Rd #123-297 Dallas TX, 75248 Ph 214/335-3425 800/279-3326 Fax 214/377-4625

READER SERVICE NO. 28

# **Products & Services Showcase**

For more information on the products shown below, circle the appropriate Reader Service No.(s) on the enclosed Subscription/Reader Service card or contact the advertiser directly.



# DIELECTRIC

## FOR ALL YOUR RF NEEDS!

\*ANTENNAS

\*FILTERS

\*SWITCHES

\*TRANSMISSION LINE

\*COMBINERS

\*LOADS

Dielectric's unique anechoic chamber antenna measurement system translates directional pattern requirements into specific solutions for YOUR station.

#### **CALL TODAY!**

P.O. Box 949 Raymond, ME USA (207) 655-4555 Fax (207) 655-7120

**READER SERVICE NO. 213** 

# ONLY COOL-AMP SILVERPLATES ON THE JOB.

ductivity for copper, brass, bronze contacts. Prevents power loss from oxidation. Applies easily on-the-job. Even outperforms electroplating



in recent tests. Time proven since 1944.

# CONDUCTO-LUBE. THE SILVER-BASED CONDUCTIVE LUBRICANT.

The upstart, since 1952. Developed for switches. Uses continue to expand to all applications needing a conductive lubricant.

ORDER FACTORY DIRECT: 503-624-6436

Conducto Lube

COUL-AMP

**READER SERVICE NO. 208** 

#### Airborne Pattern Studies

DIELECTRIC COMMUNICATIONS

Can Solve Market Coverage Mysteries!

- ☑ FM and TV Channels 2-69
- ☑ Simultaneous H&V Measurements
- ☑ Azimuth *and Elevation Patterns*
- ☑ All-Digital Data Acquisition & Processing
- ☑ Pre- and Post-flight Calibration☑ 60dB range, 0.25dB accuracy, 0.02dB
- resolution, 20000 sample-pairs typical 
  ☑ Report available within 24 hours of flight
- ✓ Animated elevation display on your PC
- ☑ FAA-Certified Bell 206B3 Helicopters equipped with Differential GPS

A State-of-the-Science™ service Ask your consultant and ask for us

## Air System Technologies

Dallas, Texas 500-448-9660 FAA-Certified aircraft based also in Chicago • Denver • Miami • Pittsburgh

**READER SERVICE NO. 15** 

#### **VACUUM CAPACITORS**



- Variable or Fixed Types
- Capacitance ranges from 3pF to 6600pF
- Peak Test Voltages to 100kV
- Current Ratings to 1000 amperes

Ideal for Semiconductor Fabrication, Broadcasting, RF Heating/Drving, Medical (MRI), Avionics, Scientific, and other RF power applications.


#### COMET North America, Inc.



89 Taylor Avenue, Norwalk, CT 06854 USA Phone (203) 852-1231 Fax (203) 838-3827

**READER SERVICE NO. 17** 

# The MicMan™Jr. - A 2 Channel Preamp



The MicMan™ Jr. Portable Mic Preamp

- 1 dB noise figure
- Gain range +26 to +82 dB

enchmark

- 0.001% THD @ 1 kHz, @ A=40 dB
- 160 kHz bandwidth for transparent sound
- Fixed, (external PS-1), or portable use
- Uses standard alkaline batteries
- +12 or +48 V phantom microphone power
- Great value-\$425 with external power supply!

BENCHMARK MEDIA SYSTEMS, INC. Phone 800-262-4675, FAX 315-437-8119

**READER SERVICE NO. 154** 

# \* Attention Advertisers

Reach 18,000+ broadcast equipment buying prospects at AM, FM and AM/FM radio stations, networks and groups, recording studios, engineering and consulting firms every month.

Products & Services Showcase appears in every issue of Radio World. For detailed information, contact your advertising representative!

RADIO WORLD Tel: 1-800-336-3045
FAX: 703-998-2966

**World Radio History** 

USER REPORT

# Harris Digit Creates Excitement

by Andy Laird Vice President Engineering/Radio Group Heritage Media Corp.

**SANTA CLARITA, Calif.** Late last summer, Geoffrey Mendenhall of Harris Allied called with an offer to audition the Digit FM Exciter with a digital AES/EBU input.

This digital FM exciter had been on the market for a year with an analog composite input module. The exciter design includes an alternate AES/EBU digital input module containing a DSP-based stereo generator and digital composite processor. The alternate digital input module would be ready later in the fall and an exciter would be made available if we were interested.

Well, we were interested. Our new station in Milwaukee, WEZW(FM), was in

The DJs
noticed the clarity
improvements
without any
negative comments.
Jackpot!

the process of moving to the southwest side of town to join our other stations there. We were going to use a T-1 circuit as a main STL, and we had a budget to replace a first-tier but tired 10-year-old exciter.

#### Sonic qualities

WEZW is a lightly processed, soft AC station, and with the digitally transparent, non-bit-rate-reduced T-1 STL, we would be able to judge the sonic qualities of the new exciter. The test was on.

There are two distinct differences between the Digit and other exciters: a digital modulator that generates the complete waveform and the direct AES/EBU digital input module.

Most exciters apply the output of a stereo generator (composite analog) to a voltage-controlled oscillator (VCO) to generate modulation. The average VCO frequency is held on center channel with a phase-locked loop (PLL). These designs include distortion-canceling circuits to make the VCO more linear and, usually, a dual-speed PLL. The PLL is fast so the exciter will lock onto center frequency rapidly upon turn-on and then slow down so low-frequency transients do not unlock the PLL.

The Digit uses a VCO/PLL circuit to establish the center frequency, but it is not modulated. It acts only as a local oscillator (LO). The modulation takes place in the digital modulator module. A 32-bit numerically controlled oscillator (NCO) generates the complete modulated FM waveform.

The output of the NCO is then converted to a precise, conventional FM signal and passed through a bandpass filter. The output frequency is around 5 MHz. An upconverter module mixes the output of the digital modulator module with the LO in a single stage to reach the assigned carrier frequency. This new design eliminates PLL problems (overshoots and

unlocks with heavy, clipped low-frequency processing) and promises lower noise and distortion.

#### Look ahead

The digital input module provides a direct AES/EBU digital input, a digital stereo generator, digital composite peak limiter and a digitally generated peak reading (0.25 percent accuracy) modulation indicator. The AES/EBU input automatically accepts any rate from 20.8 kHz to 56 kHz. There are also three analog subcarrier inputs in the range of 57 to 92 kHz. The input signals are converted to the composite digital format needed by the digital modulator module.

Stereo is generated in the digital domain using a digital signal processor (DSP). A digital baseband composite limiter is active with the DSP stereo generator. WAVES L-1 Ultramaximizer employs "look-ahead" techniques for control of peaks before overmodulation occurs. It can be adjusted and turned on and off remotely and has no effect on the purity of the pilot or SCAs.


We used the supplied standard rack mount kit, which includes extender rails to mount the Digit in a rack next to the transmitter. Adjustments for the SCA level, main channel deviation, limiter threshold and pilot level are on the top of the digital input module mounted on the back. These controls are accessed by sliding the exciter out on its rack rails. Cable dressing should therefore take into account the sliding in and out of the exciter while it is operating.

There are DIP switches within the module for selecting the normal operating mode. To get to them you need to remove the module, then the module case cover. The Digit came set just the way we wanted: stereo mode selected, AES/EBU input mode selected and no pre-emphasis.

The AES/EBU input can be muted remotely, automatically rescaling the SCA input gains to allow SCA-2 to be used as an analog composite input (an emergency analog composite input back-up mode). This backup mode is really handy, as our T-1 circuit has had its share of problems. A T-1 mute alarm is used to switch off the AES/EBU input and

continued on page 54

# The FM Transmitter of Choice



## Integrated Transmitter Systems by **CROWN**®

#### **Applications**

- ☐ Suited for FM translator service
- ☐ Ideal for satellite or terrestrial-fed systems
- Use it as a stand-alone transmitter
- ☐ Use it as a stand-alone exciter with composite input
- ☐ Use it as an FM exciter with built-in IPA
- ☐ Great for community and campus radio
- □ A perfect backup transmitter system

#### Models

- ☐ FM30, adjustable from 3 to 33 watts output
- ☐ FM100, adjustable from 20 to 110 watts output
- ☐ FM250, adjustable from 20 to 250 watts output
- ☐ FM500, 50 to 500 watts (available third quarter '95)

#### **Integrated System Components**

- ☐ FM exciter (digitally tunable, frequency-agile)
- □ Audio processor (with compressor/limiter)
- □ Stereo Generator
- □ RF Amplifier
- □ Lowpass Filter
- ☐ New, optional FM Receiver Module
- New, optional FSK IDer

#### **Features**

- ☐ Excellent signal quality and reliable performance
- ☐ Lightweight, compact, easily shipped worldwide
- ☐ 110/120 VAC, 220/240 VAC or DC powered
- Built-in digital metering and diagnostics
- ☐ User tunable from 88 to 108 MHz
- ☐ Optional tuning for 65–73 MHz in 10 kHz steps
- Modular, flexible design
- ☐ Fully illustrated and detailed user information
- □ Type notified for FCC part 73 & 74; meets FCC, DOC, and CCIR requirements
- Quick setup; designed for easy installation even by non-technical people

For more information, contact Crown Broadcast Sales at (219) 294–8050 or fax (219) 294–8302.



A Division of Crown International, Inc. 1718 West Mishawaka Road Elkhart, Indiana 46515-1000 Phone: (219) 294–8050; FAX: (219) 294–8302

# **Harris Digit Creates Excitement**

unmute the output of our backup 950 composite STL. It has automatically covered T-1 outages while the local telephone company spent months finding an intermittent problem in our circuit.

#### Few adjustments

After the exciter is mounted, you can hook up cables for power, in/out and remotes. A "D" connector on the rear panel is used to access the remote control functions. An optional D-to-terminal strip accessory is available. The only adjustments necessary are deviation, limiter and pilot levels (on the digital input module)

and RF output for correct drive to the transmitter (made from the front panel). The DSP stereo generator requires no adjustments.

The front panel includes fault indicators for RF mute, SWR, temperature and PLL. The modulation-level display is a bar graph made up of three 10-segment LEDs

Auto-ranging is provided for full scale of 15 percent when the modulation level falls below 15 percent. A 3.5-segment LCD is used for forward power, reflected power, PA amps and PA volts parameters.

Power output adjustment and the display are controlled by four buttons below serves as a DC power indicator for the four power supplies.

The top cover allows easy access to the internal modules. The two screws holding the VCO module tight for shipping need to be removed. That is all there is to the installation.

Working with LeRoy Wolniakowski, our director of engineering WEMP(AM)/WMYX(FM)/WEZW, we installed the Digit in one evening. We decided to perform a "subjective proof" at that point and come back the next night for measurements. The studio move, T-1 STL and installation of the processor at the transmitter site had been completed two months before we installed the Digit. The only additional change we made upon installation was placing a digital I/O card into the audio processor to provide the stereo AES/EBU feed to the Digit. The processor's stereo generator is still used to feed the auxiliary transmitter.

#### Noise reduction

We listened for 10 minutes while driving from the transmitter and shared our first impressions: a substantial reduction in noise. The old exciter was no slouch. Digit composite processor. Addition of subcarriers still does not change the noise floor (most of our stations have at least one subcarrier).

#### **Different formats**


We have been so impressed that we now have five Digits on the air (four have T-1 STLs and one is co-located) and are waiting for the delivery of our sixth. The stations' formats are all different (smooth jazz, oldies, classic rock, soft AC and hot AC), but the results have been the same: amazed employees.

If you are not heavily processed, you will hear things you have never heard before — maybe some problems in other audio gear in your system. We found an annoying distortion problem in a broadcast chain effects processor at one of our installations. The processor is gone.

We have observed no overshoot. What your processor puts in, you get out. Subsonics? No problem. Your peak ceiling will be reproduced absolutely.

The digital composite processor definitely has a characteristic sound that is somewhat different from a normal analog composite clipper. It stops modulation with no overshoot or wideband composite artifacts. Where we are trying to be what I like to call "pseudo hi-fi," I think the composite clipper is too audible.

Where we process more aggressively, we have found small amounts are useful



The Harris Digit offers plenty to get excited about.

Stereo noise measurements constantly came in at -66 to -67 dB. But in the car, the noise floor was obviously improved. Critical listening in the hotel and later at the studios revealed a much clearer high end with the low end gaining better definition and punch.

We were concerned with DJs being able to deal with any additional digital delay. They noticed the clarity improvements without any negative comments. Jackpot!

The following night, proof measurements revealed only the limits of our test equipment. All the stereo measurements came in at the specified performance of modulation monitors and generator/analyzer. Stereo L or R distortion crept up to about 0.4 percent at 15 kHz due, I think, to a slightly narrow transmitter and antenna bandwidth. You will need the best test equipment to make any meaningful measurements of this exciter.

A careful check with an audio spectrum analyzer reveals the noise floor to be about -79 dB with a possible rise to -77 dB at 100 kHz. This measurement may have been limited by the quality of our main channel monitor demodulator. With heavy modulation, the protection around either side of the pilot goes to the noise

Zooming in on the pilot reveals no modulation sidebands. Above 53 kHz is nothing but the unchanged noise floor; no intermod products even when using the

and unobtrusive. It also could be useful if you are using a bit-rate-reduced 950 MHz STL and you must locate the processor at the studio. While I have not tried this because all our installations have the processor at the transmitter, the overshoot caused by the bit rate reduction might be fixable with the digital composite processor without much sonic loss.


#### Do not get caught

Do not make the mistake we made at one of our installations with the AES/EBU digital input. We got caught without AES/EBU-specific cable and used a 20-foot microphone line to get it on. All the fine detail in the audio was lost until we replaced it with the proper cable.

What do you do if your favorite processor does not have a digital audio output? Get a high-class A-to-D converter. Eliminate the self-contained stereo generator if it has one. You will be impressed.

Our experience with the Digit is best illustrated by a new transmitter installation, again by Wolniakowski at WMYX. I flew in for the final tests and proof. We left the building laughing in amazement. In our almost 70 years of combined experience in this business, we have never seen anything close to the performance we measured that night.

For information, contact Daryl Buechting in Indiana at 217-221-7405; fax: 217-222-0581; or circle Reader Service 157.



## Arrakis furniture is #1 ...

- Off the shelf -or- Custom
- Easy to design & assemble
- Very fast delivery !!!

call today to find out why Arrakis studio furniture is the choice of broadcasters worldwide... from Moscow, to Tokyo, to Manhattan...



(303) 224-2248

or (970) 224-2248

1995 Arrakis Systems inc. 2619 Midpoint Drive, Fort Collins, CO. 80525

# RDS#SCA?

STATE OF THE ART SUBCARRIER PRODUCTS FROM THE WORLDWIDE LEADER IN SUBCARRIER TECHNOLOGY.

# **RDS-1 Generator**

The RDS-1 is a PC expansion card supplied with software to turn any PC ('286 or better) into a



powerful cost effective RDS encoder/subcarrier generator. Store up to 255 radiotext messages of unlimited length, and run full RDS automation locally or by remote control. Buy the PC card and software, or buy the broadcast quality rack mounted PC system preloaded with your messages to go on the air. The RDS-1 is the only fully software definable RDS generator available.

# RDS-MA & PRD-3000 Monitor-Analyzer Test System



The RDS-MA is a complete RDS receiver, monitor and analyzer test system (with or without the PC) enabling you to test your RDS system performance off the air, off your transmitter or in the studio; and to check

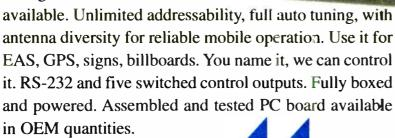
out your competition!

Or choose the

PRD-3000 Monitor/ Analyzer unit only, supplied with the software to turn your laptop PC into an RDS subcarrier test facility (using the serial port). The only fully software definable RDS test equipment available.

# RDS-X Professional Data Receivers

The only professional user configurable RDS data receiver



# SCA-186 SIDEKICK® SCA Audio Generator

The worldwide standard for professional and reliable performance. Quartz controlled stability. Built-in modulation monitor. Integrated audio processor provides best possible audio quality. Built-in noise generator and incidental noise meter for optimum transmitter adjustment and lowest possible cross-talk. Composite loop-



Highest data rate throughput with async or sync operation. Quartz controlled subcarrier synthesizer. Built-in error test generator. Controlled baseband spectrum for minimum bandwidth. Built-in peak deviation meter. Standard RS-232/422 data input. The workhorse of the radio industry for stock quotation and radio data transmission.

# **SCA Receivers**

Data SCA receivers quoted in many configurations; fully packaged and as OEM assembled circuit boards. Customization to suit specific needs available.

# Regain Modulation Lost To SCA

Get Eric Small's technical paper describing how to prevent power loss in your main program when running SCA or RDS. The secret is out.

Call or fax for our RDS/SCA Info Package. In the US, call toll free (800) 826-2603

#### MODULATION SCIENCES INC.

12A WORLD'S FAIR DRIVE SOMERSET NJ 08873 TEL (908) 302-3090 FAX (908) 302-0206

> Grde (†35) On Reader Service Card World Radio History

#### USER REPORT

# ECO-6, MK-22 Are Straightforward

by Paul Titchenal Senior Engineer Titchenal and Associates

**Owatanna, Minn.** I first heard of **Energy-Onix** transmitters in 1988 when I was approached by a salesman from a California equipment supplier about purchasing them for the radio station group where I was the chief engineer.

I did check out Energy-Onix transmitters, and what I saw from this fledgling company was great promise for the future. That did not surprise me since the founder of Energy-Onix is Bernie Wise, who in 1962 introduced the first grounded-grid transmitters to the FM marketplace. Even with his

strong legacy in broadcast transmitters, however, I shied away from this upstart company in favor of the more established manufacturers.

#### Rest is history

I continued to watch as Energy-Onix transmitters quickly evolved into a product on par with the big three transmitter makers in both features and quality. I kept a careful eye on it for several years to see that the quality of its product remained at this level. I also watched for stability in the company to ensure longevity. You can appreciate my position. I could not recommend a transmitter until I was sure of the product and the manufacturer.

Just before NAB 1994, I was invited again to stop by the Energy-Onix booth and see the new products being offered. I accepted, and as they say, the rest is history.

Since then I have purchased four Energy-Onix transmitters for my clients and installed two more for owners who purchased them on their own.

The first, an MK-22, was installed at KABD(FM) in Brainerd, Minn. This transmitter has operated nonstop, 24 hours a day, with no problems since I installed it in June 1994.


My second MK-22 installation was in June of this year in Springfield, Minn. This transmitter is performing almost identical to factory test data at 18 kW.

The ECO-6 installed at KLKK(FM) in Clear Lake, lowa, late this spring is also operating flawlessly. It is my opinion that this ECO transmitter design is one of the best in the industry.

#### Quick installation

The installation of the ECO-6, like that of its MK Series cousins, was simple and straightforward. It took only two hours from the time it was unloaded until it was totally operational at full power.

This quick setup reflects the company's preparation and testing of the transmitter prior to shipment and ... a well-written technical manual. The installation and tuning instructions in the manual are precise and accurate. 1



The Energy-Onix is quick to install.

found the same to be true with the ECO 10 and MK-30 I installed.

My recent visit to the factory made me appreciate even more the care put into the construction of these products. Being a small company, it takes a personal interest in its customers. You will find its product prices are lower, but do not think less of its products because of that lower price. The company has less overhead and passes the savings on to the customers.

#### No questions

This is one company every owner, manager and engineer should get to know better. Energy-Onix has now been in business for eight years and has delivered several hundred transmitters here and around the world. There should be no question of longevity, company stability or product quality.

For information, contact Ernie Belanger in New York at 518-828-1690; fax: 518-828-8476; or circle **Reader Service 48**.

# Bradley & Telos Didn't Just Ride The Talk Show Wave...



# We Helped Create It!



Where Service

**And Engineering** 

Make The

Difference

#### Phones For Every Kind Of Talk Show

More than a decade ago, Bradley Broadcast Sales and Telos Systems introduced the Telos 10, the first broadcast product to use digital signal processing. Since then, Telos products have put the power of great phones into the hands of broadcasters around the world. No one has more experience with Telos technology than Bradley Broadcast Sales.


#### The 100 Delta Digital Hybrid

For the very best broadcast phone quality, choose the

100 Delta. It provides natural, two-way conversation even on the toughest lines and includes a
remarkable digital dynamic equalizer that automatically corrects spectral degradation on every call.

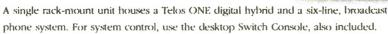
#### The ONE Digital Hybrid

Fast, automatic digital nulling allows smooth conversation without speaker-phone effects, level problems, and distortion. The ONE can be ordered in a rack chassis or compact modem-style case. Or choose the ONE plus ONE, a dual hybrid with built-in mix-minus matrix.



#### The ONE-x-Stx Talk Show System

This affordable system includes all of the telephone interface and control equipment needed for talk show programming.



#### Bradley Knows Telos

No one knows Telos better than Bradley does. Call us. We'll help you connect to your callers with great phones.

#### CALL TOLL FREE: 1-800-732-7665

Bradley Broadcast Sales • 12401 Twinbrook Parkway • Rockville, MD 20852 • 800-732-7665 • FAX: 301-230-6526

USER REPORT

# Continental Shift for CHFI(FM)

by Harvey Parent Transmitter Supervisor Rogers Broadcasting Ltd.

**TORONTO** Even though both of our Collins 831G2 transmitters, originally installed in 1975, were performing well, CHFI(FM) decided it was time to

selecting the replacement.

The 816R evolved from the basic design of the Collins 831G transmitter, and over the years, Continental incorporated many improvements to make a good design exceptional. The cabinet dimensions of the new transmitter are identical to those of the old transmitter,

ing forward/reverse power, which puts the RF output flange approximately one inch higher than on the old transmitter. A flexible Heliax line section was used to connect the RF output to the coaxial transfer switch, as the original hard line section would no longer line up.

Control interface wiring to the 377D2 transmitter controller was straightforward, as Continental provides a separate terminal strip on the 816R to accommodate it. The 820B exciter was removed from the transmitter and


Dynamics 3 1/8-inch line section at

the top of the PA cabinet for monitor-

installed in the rack located between our transmitters. This allows us to keep the connecting cables between our stereo generators and exciter composite inputs as short as possible to minimize RF pickup.

With the wiring completed, the transmitter filaments were switched on and preliminary checks were performed. All interlock and time delay circuits checked OK. Plate voltage was then applied, and the output power ramped up to 100 percent as set during the acceptance tests at the factory. After a short warm-up period, we adjusted the tuning controls adjusted to minimize synchronous AM noise and checked the PA efficiency. Then we put the transmitter on the air.

AM synchronous noise is typically continued on page 59



Harvey Parent and Craig Sopen install their Continental 816R.

replace one of them with a Continental 816R-2C 21.5 kW transmitter. Superior performance, increased reliability and ease of servicing were factors considered when

which made the installation easy. The PA air exhaust outlet and AC wiring entry are located in the same position as on the 831G.

The new transmitter uses a Coaxial

SPECIAL REPORT

# RDS-1 Decoder by Belar Simplifies RDS Setup

by Gerald M. LeBow President Sage Altering Systems Inc. and Director of Engineering Radio Equity Systems


**STAMFORD, Conn.** RDS (or RBDS as it is known in the United States) was initially developed as a paging format in the late 1970s in Europe but subsequently found its place as an auxiliary communication service for broadcasters and commercial users.

are not canceled with the 19 kHz pilot.

RDS encoders have been available for a number of years. Few RDS decoders, however, are available, prompting many companies to develop their own specialized RDS decoding schemes to monitor the transmitted data and set RDS transmission parameters.

Sage Alerting Systems deploys RDS technology for emergency warning.

Until recently, Sage used its own RDS decoders connected to a personal computer



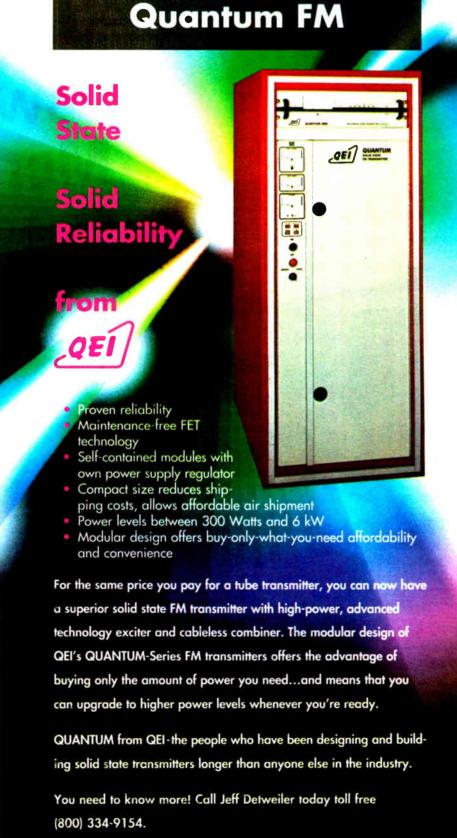
Belar's RDS-1 can tap the potential of RBDS transmissions.

RDS was widely adopted worldwide and gained significant recognition in the United States over the last two years. More than 500 RDS stations are on the air in the United States today and more are coming on each month.

RDS is a well-organized digital data subcarrier transmission system utilizing 57 kHz, the third harmonic of the 19 kHz stereo pilot. The use of 57 kHz is significant in that it virtually eliminates the effects of multipath on main and subchannel signals. This is quite different from subcarrier frequencies, which to determine what bits are set in what groups and what data values are transmitted. It was at the 1995 NAB Convention in Las Vegas that we first saw the Belar RDS-1 decoder, ready to take composite baseband from a receiver and decode all aspects of RDS data and non-channel signals.

#### Set-up menu

The RDS-1 has a menu allowing a user to set up the initialization parameters of an RDS station, such as RDS continued on page 58



Tel (800) 334-9154

Fax (609) 629-1751

(609) 728-2020

24-Hour Service Hotline

**QEI** Corporation

Williamstown, NJ 08094

One Airport Drive • P.O. Box 805

# Simplifying RDS Setup

continued from page 57

injection level, RDS phase, block error rate, level of the 19 kHz pilot and total modulation.

Before purchasing the RDS-1 we would set phase using a two-channel oscilloscope and a baseband receiver. This method was not terribly accurate. It is important that the RDS phase be set properly to minimize the effect of RDS injection on the composite signal and also to improve substantially RDS decoding with digital RDS decoders, which detect zero crossings. These zero crossings need to be in synchronization with those of the 19 kHz pilot in order to effectively decode them.

My first experience with the RDS-1 was with its companion FM baseband receiver, the FMRR-4, mounted in a compact traveling case. I took it to WKDN(FM) in Camden, N.J., to check the set-up of the RDS encoder and verify the data groups. Once plugged in, it took only a few seconds to get to the menu that showed RDS injection, RDS phase, 19 pilot injection, total modulation level and block error.

To verify the accuracy of this unit, I took along a spectrum analyzer that could accurately ratio the 19 kHz pilot injection to the 57 kHz injection. Using the station's modulation monitor to determine the absolute level of the 19 kHz pilot, it was easy to see how many dB down the

57 kHz was and to ratio the two to get an absolute value for the 57 kHz injection. The RDS-1 and the spectrum units analyzed agreed almost exactly.

#### First lesson

Setting phase was my first lesson about the RDS-1 that was not in the book. The phase window, as I subsequently learned, is only ±30 degrees from 0 phase. If the phase falls outside of this window, the display shows four stars with a + or - but no value. I quickly determined that if you continuously rock the phase by 50 degrees, eventually you will come into the ±30 degrees window and be able to set phase correctly. Lo and behold, the phase setting on a second station I was monitoring was approximately 14 degrees off; we quickly reset using the RDS-1.

The next series of menus deals with the groups that are active and the data that is contained within them. With the RDS-1 it is possible to look at every group from 0 to 15 A/B, including those groups that are defined and those still undefined. It is also possible to see the value in any given block as a hex value or as an ASCII value. This is quite helpful in reading out text messages that are sent via RDS. While the RDS-1 does not provide a binary representation of each bit and block, it provides enough information for most applications.

The unit allows the decoding of the basic functions of RDS, including PTY (Program Type), PI (Program Identification), TP and TA (Traffic Program and Traffic Announcement) and such dynamic functions as radio RT (Radio Text), EWS (Emergency Warning System), DGPS (Differential Global Position Satellite Systems) and The RDS-1 is fully equipped to decode paging services using this 7A Group. An extensive set of menus and submenus are available to optimize paging performance. It is also possible to modify RDS-1 parameters, such as integration time, to optimize it for your particular application. A new software package allows the RDS-1 to connect to a PC via an RS-232 for a graphic and comprehensive display of all data.

#### Learning tricks

Along with all these positive features are some drawbacks. The menus within menus of the first version of the RDS-1 are sometimes elusive and confusing when trying to get from point A to point B. Four arrow keys are used to scroll through the menus. Sometimes I found myself stuck in a loop from which I could not readily extricate myself. In time I learned some tricks.

The other minor problem with the RDS-1 is that the RDS light on the front panel tends to illuminate whenever there is information or energy around 57 kHz. This is often the case with non-RDS stations that have poorly optimized stereo generators with third harmonic energy, stations that composite clip and have a significant amount of "trash" in their baseband, or stations with broadband subcarriers on 67-69 kHz that bleed into the 57 kHz region. Therefore, both the RDS light and the sync light will be on for a valid signal.

Recently, Belar updated the software to make the RDS-1 more user-friendly and intuitive. The company offered us a free upgrade that we plan to take advantage of soon.

The RDS-I has become an invaluable tool for my associates and me as we travel around the country and the world setting up RDS stations for emergency alert purposes. The total modulation display digital accuracy correlated well with total modulation as measured with a spectrum analyzer and impressed many station engineers who were still using old analog modulation meters.

The ability to see all the RDS data as it is being transmitted and to set parameters while monitoring in real time makes the RDS-1 the ideal companion for either an individual station wanting to monitor its own RDS transmission or for systems providers installing numerous RDS systems.

For information, contact David Hirsch in Pennsylvania at 610-687-5550; fax: 610-687-2686; or circle Reader Service 9.

# More Powerful. More Efficient.

Nautel Solid State Modular AM & FM Transmitters



**AM Power Module** 

#### 12 kW & 60 kW AM

New Design Nautel 12 kW and 60 kW AM transmitters deliver power and modulation capability to spare.

Energy costs are lower than ever with overall efficiency typically 85–88%.

Only Nautel offers complete duplication of exciters and on-air serviceability of modules to keep you broadcasting.


Nautel - Continuing 25 Years of Solid State Leadership.

#### 10 kW & 20 kW FM

The Nautel FM10 offers 11 kW solid state FM power capability in a single cabinet. A 20 kW combined system is also available.

The highest AC to RF efficiency of any solid state FM transmitter means less waste energy and cool reliable operation.

The Nautel design keeps you on the air even with a module removed for service.



FM Power Module



Contact us for more information about our full range of AM and FM transmitters.

Nautical Electronic Laboratories Limited Hacketts Cove RR #1 Tantallon, Nova Scotia, Canada BOJ 3J0 Phone: (902) 823-2233 Fax: (902) 823-3183 Nautel Maine Inc. 201 Target Industrial Circle Bangor, Maine 04401 U.S.A. Phone: (207) 947-8200 Fax: (207) 947-3693

USER REPORT

# WAFR(FM) Declares Crown the King

by Tom Scott Director of Engineering American Family Radio Station WAFR(FM)

**TUPELO, Miss.** At American Family Radio, we have finalized an adoption.

We were already a large family of stations and translator sites extending from North Dakota to Texas, from North Carolina to Washington state. After searching for reliable, easy-to-maintain transmitters that would minimize our expenses, we incorporated Crown Broadcast transmitters into our family.

Our experience with Crown Broadcast transmitters began with beta test units and has continued through full-production models. We have not been disappointed. Crown transmitters provide the all-in-one, reliable transmitter package are looking for. We have nearly 80 Crown units in the field, including several of the FM30, FM100, FM200 and FM250 models.

The Crown well-thought-out FM200 is representative of the family. More than just an exciter or amplifier, the FM200 is a self-contained transmission system that is especially good for satellite delivery. One box does it all.

The FM200 combines audio processing, stereo generation and RF generation in

one compact, easily portable unit, making it an economical and flexible standalone or standby transmitter. Its integrated design makes installation quick and easy, requiring only an audio source (L/R stereo or composite signal), an antenna and a power source to operate as a complete 200 W FM station. It is an excellent, low-cost upgrade for any station but especially for small stations wanting to upgrade from old exciters or audio processors, while upgrading their old tube IPA to a reliable solid state IPA.

#### Easy troubleshooting

We use the Crown FM200 primarily in a translator function for our group of stations. It is especially useful to us in this application because many of our translator facilities are manned by non-technical people. When problems occur, the FM200's simple, built-in digital multimeter displays readings clearly, allowing nontechnical staff to easily relay troubleshooting information to our engineers.

Should out-of-field servicing be required, the unit's portability and ease of installation make removal and replacement of the transmitter a quick and simple exercise. The FM200's automatic FSK identification and its automatic shut-off feature for loss of audio

programming are also helpful characteristics for our facilities.

Because the FM200 is frequency-agile, it also provides an excellent backup for our Class A and higher stations. If the exciter or IPA of one of our bigger transmitters fails, we can easily dial up the correct frequency on one of our Crown Broadcast units and use it to drive the larger transmitter.

The FM200 has been highly reliable. In fact, because our experience with Crown transmitters goes back to beta test units, we have been able to observe and participate in the refining process. In early beta units we made some modifications for cooling. We also made observations about the low-pass filter, the power supply and the cooling of the power supply that have led to product improvements.

The only production problem we have observed in the FM200 involved inconsistency in soldering techniques in the power amp section when the unit first went into production. When this problem was brought to Crown's attention, it was quickly corrected.

No matter how satisfactory a piece of equipment is, we can always think of ways to make it better. We asked Crown for composite input and subcarrier input on the back of the transmitter box. The

company has done it. We asked for an upgrade to a 250 W amp. Crown is now producing it.

It would be nice to have the switch that sets input levels at 6 dB or 12 dB upgraded to an adjustable input control so that we could tweak it. While the present switch works fine, an adjustable control would be a nice plus. We haven't told Crown yet, but experience tells us that if we do, the modification is likely to be made. Crown does respond to its customers' needs and requests.

#### **Excellent customer service**

When we went shopping for transmitters, we wanted to minimize expense, simplify maintenance and improve reliability. Crown Broadcast not only fulfilled those wishes but also provided excellent customer service as a bonus. We have experienced superb follow-through and an overall good working relationship with Crown Broadcast's sales and customer service staff.

It might be suggested that the amount of Crown equipment we buy influences the amount of service we receive. On the other hand, perhaps we buy a lot of Crown equipment because of the excellent service that accompanies the quality product we receive.

For information on Crown Broadcast products, contact Crown Broadcast Sales in Indiana at 219-294-8050; fax: 219-294-8222; AT&T e-mail: mpotterbaum. com or circle Reader Service 209.

#### USER REPORT

# Shift at CHFI (FM)

continued from page 57

10 dB better, and more stable than on the 831G2, thanks to the solid state IPA stage. We have been getting 12,000 to 16,000 hours of life from the 4CX1500A PA tube in the 831G, and expect even longer tube life from the 816R as it operates at higher plate voltage/lower plate current.

Easy servicing

Servicing of the 816R is easier because all the assemblies are readily accessible. The PA bias supply and 28 V DC supply, which were difficult to get to in the old transmitter, are easily accessible on the 816R swing-out rear panel. Another improvement is that the SCR control cards and filament regulator card are now mounted in the front-panel card cage. An array of 23 panel-mounted LEDs on the front of the transmitter provide status indications of all important points of the control circuitry.

Continental offers comprehensive technical support 24 hours a day and an extensive stock of spares, should you require any items quickly. The company also conducts transmitter training seminars to allow maintenance personnel to gain valuable, indepth understanding of the operation of the transmitter circuits.

I would like to thank Sean East, sales representative, Applied Electronics Limited, Mississauga, Ontario, and Steve Claterbaugh, Manager, Canadian Broadcast Sales, Continental Electronics, Dallas, for their assistance in coordinating delivery of the transmitter.

Anyone considering the purchase of a new FM transmitter should check out the performance, specs and features of the 816R series of transmitters. You will like what you see.

For information, contact Steve Claterbaugh in Texas at 800-733-5011; fax: 214-381-4949; or circle Reader Service 105.

# **MOVING?...**

Don't leave us behind!

Mail or fax
your current label
and new address
(with effective date) to:
Circulation, RW,
PO Box 1214
Falls Church, VA
22041
or
FAX 703-998-2966.

Address changes
will be processed
within four weeks of receipt.

Thanks!





#### . . . he is optimizing his audio processing!

You no longer have to compromise your station's sound. Format changes, audience profile variations and cut-to-cut music inconsistencies present challenges that no ordinary processor can hope to deal with. That's why Inovonics pioneered the *Programmable* Processor.

Our Model 250 behaves just like five independent audio processing chains. The AGC action, Compression, Equalization and Limiting of each of these chains can be custom-tailored to any specific audio feed or to any station format. This gives precisely the proper processing to make any program source or format sound its very best. No compromise.

Controlled by station automation, a time clock, or simple manual selection, the 250 provides processing which can change with your programming throughout the broadcast day. What's more, our RS-232 Interface Option can put the 250 under continuous computer control with almost endless processing possibilities.

Has the Inovonics 250 proved to be ahead of its time, or haven't you been keeping up?



MODEL 250 - PROGRAMMABLE BROADCAST AUDIO PROCESSING

Inovonics, Inc.

1305 Fair Avenue FAX: (408) 458-0554 FAX: (408) 458-0554



Circle (8) On Reader Service Card

# **Products & Services Showcase**

For more information on the products shown below, circle the appropriate Reader Service No.(s) on the enclosed Subscription/Reader Service card or contact the advertiser directly.

#### **AUTO-ANSWER TELEPHONE COUPLER**

Ideal for unattended situations such as listen lines, IFB feeds, dial-up networks, remote transmitter sites & satellite links.

- Clean connection to phone line
- Easy to install
- Send or receive program
- F.C.C. registered



Comrex Corp., 65 Nonset Path, Acton, MA 01720 Tel: 1-800-237-1776 Fax: 508 635-0401

**READER SERVICE NO. 24** 

# DON'T BUY A DIGITAL **AUDIO SYSTEM UNTIL YOU TALK TO US!**

The Digital Juke Box

Digital Broadcast Automation

More Features

- + Less Money
- = A much better deal



Listen-Up Software One Eleven Sandy Ave Moundsville, WV 26041

(304) 845-4767 Phone 304) 845-0038 Fax

**READER SERVICE NO. 68** 

Shively FM Antennas offer standard features often unique in the industry: Our unique fine-matching transformer, included as standard equipment on Shively commercial antennas, can correct VSWR mismatches of up to 1.5:1 to compensate for tower effects. Unlike most others, it is tunable both under power and pressure, so it requires no disassembly of the system, and no adjusting of taped slugs for tuning. This means a better match, with less rigging time and costs. Watch future issues of Radio World for other unique Shively features.

19 Harrison Road, Bridgton, ME 04009 207-647-3327 FAX 207-647-8273

**READER SERVICE NO. 47** 

#### **WEATHER RADIO**



Price \$540.00

Sensitivity .28 microvolts for 12 dB quieting. All 3 frequencies. Alert tone demutes receiver, closes relay and gates audio to 600 ohm rear terminals. Another set of rear terminals has continuous 600 ohm audio output. Double conversion crystal controlled, crystal filter in first I.F., ceramic filter in second I.F. Dual gate MOS FET front end. 50 ohm coaxial input. Adjacent channel (j25 kHz) down to 70 dB. 19" rack mount, 31/2" H, all metal enclosure. In stock—available for immediate delivery.

#### GORMAN REDLICH MFG. CO

257 W. Union St. • Athens, Ohio 45701 Phone 614-593-3150 • FAX 614-592-3898

**READER SERVICE NO. 66** 



makes **Lightning Prevention** Easy!



Write to us today for a FREE brochure!

P.O. Box 2548, Farmington, NM 87499

Call (505) 325-5336 FAX (505) 326-2337

**READER SERVICE NO. 42** 

#### **ARE YOU LOOKING FOR A COST EFFECTIVE ALTERNATIVE TO MANUFACTURER SERVICE?**

#### SERVICE, REPAIR & CALIBRATION


- STL's RPU's TSL's
- Exciters AM/FM Broadcast Monitors •

Remote Control Systems

- SPECIALIZING IN **EQUIPMENT BY**
- Belar Marti •
- Moseley McMartin • TET • And others...
- > An authorized (

#### IN CASE OF EMERGENCY

We can help get you back on the air with our STL Loaner Program. We have STL's available that will be set to your frequency prior to shipping. We also provide over-the-phone technical assistance.




2198 Hubbard Lane, Grants Pass, OR 97527

(503) 471-2262

**READER SERVICE NO. 134** 

## **B-SERIES FM BROADCAST POWER AMPLIFIERS**



Reliability through design is the key to the B-series power amplifiers



Silicon Valley Power Amplifiers, a quality supplier of OEM modules is now producing a range of compact power amplifers. All units are complete with rack slide ready to install in a 19" rack system

Power outputs 150W to 1250W

For prices and delivery CALL 1-800-986-9700

**READER SERVICE NO. 180** 

## Attention Advertisers!

Reach 18,000 + broadcasting professionals! RADIO WORLD's Product Showcase provides a perfect medium for test marketing your products and services. It's an efficient, effective and affordable advertising option! For more information, including rates and deadlines, fax your sales representative at

1-703-998-2966 or call

1-800-336-3045



# **TECHNOLOGY UPDATES**

#### RE AMERICA

#### RE America's RE 532 RDS/RBDS Encoder Full Of Features, Meets Specs

**WESTLAKE, Ohio** RE America recently introduced the RE 532 single-rack space RDS/RBDS encoder, the company's third-generation encoder for the U.S. marketplace. This full-featured unit meets full RDS/RBDS specifications and data input management.

Ancillary RDS/RBDS data services such as paging (Group 7A) and differential global positioning (DGPS, Group 3A) transmissions on the RDS/RBDS subcarrier are emerging as major revenue sources for broadcasters.

The RE 532 manages these services and maintains the integrity of the broadcaster's RDS/RBDS data. All five data ports may be prioritized with inherent system security.

The RE 532 can be operated as a stand-alone subcarrier generator or as a composite loop-through, in-line adder. The product comes complete with user-friendly PC control software.

Ultimately, other playlist software products also may interface transparently to the RE 532. Modem communications for data control can be accomplished through any Hayes-compatible modem over standard dial-up phone lines.

The unit is flexible enough to be installed at any FM broadcast facility, whether



located at the studio or transmitter site. Multi-user data management may be handled efficiently with the RE 532 hardware platform, which allows configurable priority and security through five separate RE 532 data ports. External clock sync and remote switching control are also provided from the auxiliary remote port.

The 532 features 16 data records stored in non-volatile memory. It includes a keypad for easy setup

adjustments, as well as a back-lit LCD, both on the front panel. Also featured are two discrete pilot sync inputs for main and backup transmitters.

For information, contact Ron Caird in Ohio at 216-871-7617; fax: 216-871-4303; or circle Reader Service 74.

LMA/DUOPOLY

CONTOUR MAPS

The **DATAWORLD** LMA/DUOPOLY

Market Survey Contour maps

verification of overlapping and

AM 5 mV/m and FM 3.16 mV/m

City Grade contours are shown in

full color, including transmitter site indicator. The map is supported

with a printout showing all of the

stations which appear on the map.

Daily updating of DATAWORLD'S

OTHER MAP OPTIONS

AM and FM databases protects

SHADOWING (TERRAIN

CONTOUR COVERAGE

POPULATION DENSITY

ZIP CODE BOUNDARIES

RECEIVED SIGNAL LEVEL

SHIELDING)

against errors and omissions.

present a precise electronic

intersecting contours.

#### MARTI ELECTRONICS

#### ME-40 FM Exciter by Marti Serves Multiple Purposes, Is Loaded with Options

**CLEBURNE, Texas** Marti Electronics introduced the new ME-40, a 40 W, frequency-agile synthesized FM exciter. Specifications on the ME-40 include: total harmonic distortion plus noise, 0.05 percent or less; SMPTE intermodulation distortion, 0.05 percent or less; phase response, ±0.25 degrees from linear phase and FM signal-to-noise above 80 dB.



The ME-40 also features a 40 W output, which can be continuously adjusted between 4 and 40 W and a peakhold baseband modulation LED display.

A test multimeter with forward and reverse power ranges is also included, along with full remote control capability and three subcarrier inputs (including one that is ready to accept RDS input). In addition, the ME-40 is self-contained and protected from VSWR, high temperatures and over-current power conditions.

Topping off the ME-40's list of features are its capability to function as a standalone 40 W transmitter or replacement exciter (without modifications) and a full two-year limited warranty.

For information call Ron W. Pohler in Texas at 817-645-9163; fax: 817-641-3869; or circle Reader Service 115.

#### NAUTEL

#### Nautel FM10 Transmitter And Digital FM Exciter Cool, Reliable

**BANGOR, Maine** The Nautel FM10 is a solid state modular 10 kW transmitter incorporating a 50 W exciter that employs Direct Digital Synthesis (DDS) technology to create the FM signal.

The exciter, with direct digital interface, accepts AES/EBU formatted input, making an all-digital path from the studio to the FM modulator possible. Modulation created in the digital domain results in a perfectly linear system. The exciter is also available with an alternative analog interface for use with standard composite input. This may later be field-upgraded to direct digital input.

Overall efficiency of the transmitter is typically 65 percent, resulting in low power consumption and cool, reliable operation with 40 percent less heat than conventional solid state designs.

**Inovonics Introduces** 

Simple, Straightforward

FM Stereo Generator

SANTA CRUZ, Calif. Inovonics

Inc. offers its newly designed Model

The new design reflects the refine-

ment of the digital synthesis approach

to pilot and subcarrier generation,

INOVONICS

708 FM stereo generator.

Thirty-six RF amplifiers mounted in six power modules are combined using a single stage combiner to achieve 11 kW capability. Nautel's patented 60 degree combiner provides failure isolation without the use of imbalance loads and their associated heat dissipation. This prevents thermal stress even when operating with some amplifiers removed for service. Power amplifier repairs can be made by direct replacement of the MOSFETs without interrupting the transmission.

The IPA Module uses two identical amplifiers that operate reliably at just half of their rated dissipation level. A patch cable is provided to allow the substitution of the IPA using a power module.

Separate switching regulator modules provide redundancy of DC supplies to each power module and IPA while a three-phase AC line transformer is retained to ensure good overall isolation. The FM10 power supply system meets stringent international standards for low-line current distortion and has a near unity

power factor. Current ratings of the service entrance and standby generator may thus be kept at a minimum.

Nautel's design is optimized to achieve maximum operating efficiency at the customer's operating frequency. Should a frequency change become necessary in the field, it may be accomplished by retuning the amplifiers and combiner. No component changes are required other than switching the length of the coaxial cables from the amplifiers to the combiner.

The complete transmitter, including the harmonic filter and directional coupler, occupies just two and one-half feet by three and one-half feet of floor space in a single six-foot cabinet.

A range of 20 kW transmitter configurations are also available, including switching or switchless combined systems with automatically controlled main/alternate exciters.

For information, contact Gary Manteuffel in Maine at 207-947-8200; fax: 207-947-3693; or circle **Reader Service 36**.

# SPECIAL REQUIREMENTS

WHO ARE YOUR LISTENERS?

1990 CENSUS

1990 BUREAU OF CENSUS POPULATION COUNTING

- Comprehensive Ethnic and Demographic Data
- Ethnic/Demographic Data Available for Each Zip Code Within Coverage Area
- Age Analysis Reflected in Ethnic Breakout
- Resolution Increased to Block Level
- Percent of County Coverage Shown

#### ETHNIC PIE-CHART DISPLAY

 Projects Ethnic Population in Multi-Color Pie Chart Form

– dataworld®—

800-368-5754 FAX: 301-656-5341

O'SHOOT PAS SMITHANS CAME INDVONICS

resulting in specification and audible performance improvements.

A prime feature of the Model 708 is front-panel metering, which eliminates the need for outboard test gear for proper setup. Other features include internal combining for two RDS or SCA subcarriers, proprietary filter overshoot compensation and a built-in composite clipper.

Composite clipping (variable between 0 and 3 dB) is somewhat mitigated by

performing this function prior to the injection of the stereo pilot and auxiliary subcarriers and before the final output filter.

Finally, the 708 is kept simple with second-sourced parts and straightforward circuitry that is explained in detail.

For information, contact Jim Wood in California at 408-458-0552; fax: 408-458-0554; or circle Reader Service 38.

POWER



# **RBDS Evolving Radio**

continued from page 46

(uses group 14) will allow more information to the listener about other alternate frequency stations.

The data in groups five, six and seven have many applications that service providers would like to use. Services that will want your RBDS signal include utility power control, stolen credit card notification services, electronic transmission of newspapers and periodicals, distribution of software and password updates, just to name a few. The key to being able to take advantage of these new services is to invest in a RBDS generator that will grow as you do. Many RBDS generators provide only basic RBDS data and cannot be upgraded or cannot support all available RBDS data groups.

Since your RBDS generator will be doing a number of things at once, you will want an RBDS generator that has quite a bit of built-in automation capability. You need a system that will sequence billboard sign messages, automate paging functions and provide full use of transparent data services.

#### High-speed data services

You probably have read about proposals for high-speed data services that will be used in the future. Today's RBDS standard is compatible with these new services. The CRL SC-100 supports these new high-speed services via an internal expansion PCB port. A DSP subcarrier generator PCB that will handle all types of future high-speed data as they become available will be offered soon. Or this new DSP subcarrier card can be used as one or two conventional SCA generators. Instead of buying a complete new unit, the SC-100 can be upgraded with an additional board.

As this paper is being written, we are coming up with new products to make your use of RBDS easier and more profitable. The convenience and features of the SC-100 were thought of by our customers. We use the latest in DSP smart technology to keep the SC-100 the most flexible and powerful RBDS generator on

# Program Type PTY Codes for the U.S.


7 Adult Hits ADL 8 Soft Rock SOF 9 Top 40 TOP 10 Country COU 11 Oldies OLD 12 Soft SOF 13 Nostalgia NOS 14 Jazz JAZ 15 Classical CLA 16 R&B R_& 17 Soft R&B SOF 18 Language LAN 20 Relig. Talk REL 21 Personality PEF	DRM PRTS C C K _ROCK T_HIT T_ROCK _40 JINTRY PIES FT STALGA Z SSICL
23-29 Spare	
30 Emergency Test TES	ST
31 Emergency ALE	RT!

the market. Our system is one that will grow with you for years to come. We have a commitment of over 20 years in the broadcast equipment industry with thousands of stations using our equipment. We understand your need in today's very competitive marketplace. And we provide full support for the unity you buy today, or that very first unit made many years ago. Become an SC-100 owner today - experience all of what RBDS can do for your station.

Above text is reprinted from CRL's "RBDS for your Station" booklet. For more information contact Bill Ammons at 800-535-7648; or e-mail: crlsystems.com or circle Reader Service 78

# RBDS Reference Information/Glossary and Appendix

	Commo	n Terms Used in RBDS	PS-	Program Service Name
A	F-	Alternate Frequency	PTY-	Program Type Code
C	T-	Clock Time and Date	PTYN-	Program Type Name
C	GPS-	Differential Global	RBDS-	Radio Broadcast Data
		Positioning Service		System
E	ON-	Enhanced Other	RDS-	Radio Data System
		Networks	RP-	Radio Paging
E	WS-	Emergency Warning	RT-	Radio Text
		System	TA-	Traffic
0	SPS-	Global Positioning		Announcements
		System	TDC-	Transparent Data
1	H-	In-House Application		Channel
F	9 -	Program Identification	TNPP-	Telocator Network
		Code		Paging Protocol
F	PIN-	Program Item	TP-	Traffic Program
		Number		Identifier



635 Massachusetts Ave., NW., Washington, DC 20001-3753 • (202) 414-2626


# MARKETPLACE

#### Recently Introduced Products for the Radio Broadcast Professional

#### **Two New Oscilloscopes**

Fluke offers two new oscilloscope models to the market with its PM 3370A and PM 3390A. The 3370A and 3390A are two-channel models featuring bandwidths up to 60 and 200 MHz, respectively.

The PM 3370A has simultaneous 100



MS/s sampling, while the 3390A features an equivalent time sampling performance of 25 GS/s. Both models have a standard RS-232 interface that supports full remote control and enables direct connection to a PC, printer or modem.

For information, contact the company in Washington at 800-443-5853; fax: 206-356-5116; or circle **Reader Service 91**.

#### **Cord Jackets**

The Cord Products Division of Belden Wire & Cable introduces three new jacket colors for its plastic-jacketed cord products. Called PowerBrite, these highly

visible colors are initially being offered in neon-like shades of pink, green and yellow.

The colors are useful for applications where a number of power cords are utilized in the same area or where limited work space makes it difficult to identify or classify cables. Initially, these new jacket colors can be ordered with two new series of shorter length, detachable power cords from Belden.

For information, contact the company in Indiana at 800-246-2673, or circle Reader Service 29.

#### **Master Clocks**

ESE has added two units to its Master Clock System Family. The ES-126 and ES-127 display time and date side-by-side



in the same enclosure. Viewability of up to 50 feet is possible with two display sizes.

Both units feature a 12-digit ESE Serial Time Code Reader that displays six digits of time and six digits of date in a yellow LED. The displays on the 126 are 0.56 inches high in a single rackmount enclosure and one inch high in a three and one-half inch rackmount enclosure.

For information, contact the company in California at 310-322-2136; or circle Reader Service 80.

# Antenna/Power Distribution System

The Sennheiser DAS4015 antenna/power distribution system is designed to be used with up to four EK4015-UHF frequencyagile diversity receivers. The DAS4015 also offers a compact, DC-powered RF system for location film and broadcast.

The DAS4015 uses the standard fourpin Cannon plug for its required 12 to 18 VDC powering, making it adaptable to standard rechargeable batteries. The DAS4015 in turn supplies power to each of the receivers and active antennas.

For information, contact Joe Ciaudelli in Connecticut at 860-434-9190, or circle Reader Service 172.

#### **Wireless Transceiver**

RF Industries, Ltd. is shipping its new wireless communications transceiver, the Neulink 9600. The Neulink 9600 incorporates a communications protocol that enhances the performance of digital radio communications. A general purpose wireless communications radio, the Neulink 9600 is designed for a variety of applications, including integrating the modern transceiver into a Global Positioning Satellite (GPS) tracking and location system.

For information, contact Les Perlman in San Diego at 800-233-1728; fax: 619-549-6345; or circle **Reader Service 138.** 

#### **Cassette Deck Recorders**

The PMD501 and PMD502 from Marantz Professional Products are rackmountable cassette deck recorders designed for commercial applications. Both decks offer two motors, two heads, Dolby B NR, a headphone output with level control and mount into three rack spaces without additional hardware or modification.

Extra features on the PMD502 include +/- 15 percent pitch control, defeatable automatic level control, dual quarter-inch microphone inputs and an output level control. Both models come with an RC-5 serial remote control bus that is compatible with other major remote control systems.




For information, contact Julie M. Clark in Michigan at 616-683-4400, or circle Reader Service 182.

#### Maximized Light Intensity

Lumex Opto/Components Inc. has introduced a new family of surface-mount (SMT) "Power LEDs" that provide maximized light intensity for their size. The intended applications for the LEDs include computers and peripherals, personal digital assistants, phones, pagers and all types of miniaturized, hand-held electronics.

A combination of inherently brighter



"Power Chips," built-in molded white reflectors that maximize the spread of photons from the chips and opaque, hightemperature composite materials with insert-molded solder pads result in increased light intensity.

The LEDs are available in all standard colors, including blue and amber. Power requirements are two to 20 milliamps, with forward voltage of 1.3 to 2.8 v (Vf).

For information, contact the company at 708-359-2790; fax: 800-944-2790; or circle Reader Service 117.

#### **Automatic Mixing Controller**

Dan Dugan Sound Design's new Model D1 is an eight-channel automatic mixing controller designed for simple operation by the elimination of rarely used functions and controls. The D1 features an allsteel cabinet and can be patched into the insert point of mixing boards to provide transparent, no-gating automatic mixing while keeping all of the board's features. Since the D1 is compatible with Dan Dugan Sound Design's Model D, the two can be linked together for up to 100 inputs.

For information, contact Dan Dugan in California at 415-821-9776, or circle Reader Service 118.

#### TECHNOLOGY UPDATE-

## CCA Offers Dependability

**FAIRBURN, Ga.** CCA has been building radio transmitters for stations in small, medium and top radio markets for 30 years. CCA FM transmitters are available in power levels from 2.5 kW to 65 kW. Utilizing reliable relaylogic technology that is easily adaptable to all remote control systems, CCA FM transmitters provide maximum transmitters.

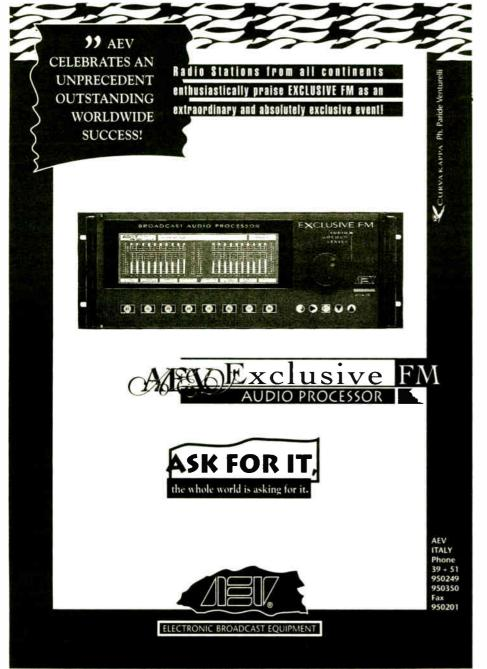
mum dependability.

CCA's grounded-grid triodes offer

high-performance on-air sound with low power bills. Triode-based FM transmitters are provided by CCA along with its FM100GS and FM60G exciters. CCA transmitters provide the quality needed by today's digital audio sources.

CCA provides a three-year warranty on all of its FM transmitters along with 24hour technical service and parts availability to support stations worldwide.

For information, contact Howard Ginsberg in Georgia at 770-964-3530; fax: 770-964-2222; or circle Reader Service 120.



# Radio World

# **Broadcast Equipment Exchange**

"Broadcast Equipment Exchange" accepts no responsibility for the condition of the equipment listed or for the specifics of transactions made between buyers and sellers.

#### RADIO RESOURCES

Do you want to save dollars on your next equipment purchase? We have quality Pre-Owned equipment from CD players to transmitters available Also, you can have a one page list of selected items automatically faxed to you once each month by calling us with your fax #, and ask to be added to our Pre-Owned Equipment Specials fax list. This service is free to you by calling 1-800-547-2346.

Do you have excess equipment? Call or fax us with a list of the equipment you no longer need and we will try to turn it into cash for you. We have ready buyers for many different items.

Equipment for rent? Call us if you need a Potomac AM or FM Field Strength Meter, Delta Impedence Bridge, Receiver Generator, or Spectrum Analyzer. You can rent these items for a week or longer if needed.

For competitive prices on new equipment items just give us a call for a price quote.

Call Steve or Chuck 1-800-54 RADIO 1-410-783-4635 (FAX)

Circle (69) On Reader Service Card

#### AMPLIFIERS

#### Want To Seli

Crown DC 150A pwr amp, \$250; Southwest Tech 215A, stereo pwr amp, \$95; Altec 1568A, 50 W tube pwr amp, \$150. D Lundy, Lundy Rcdng, Cumberland Gap Pkwy, Heidrick KY 40949, 606-546-6650.

McCurdy 504 audio DA frames (4), \$350/ea + shp; Hedco dual audio DA in rk mt frame, \$200 + shp; Dukane #60 W PA amp, \$75 + shp; dbx 157 decilinear NR units (5), \$100/all: Crown (3) pwr amps. \$275 ea. C Slayton, 738 Jellison Blvd, Duncanville TX 75116. 214-283RTS-405 stereo TT preamp (2), \$140/ea + shipping. B Lord, 3824 SW Myrtle St, Seattle WA 98126. 206-932-4839.

Symetrics headphone amp, \$180. L Houck, Rollin Rcdg, 208 River Ranch Rd, Boerne TX 78006. 210-537-5494.

#### **Want To Buy**

QEI 675T300 or 500, wking or not. P Lopeman, 4359 S Howell Ave, Milwaukee WI 53207. 414-482-2638.

RCA BA-13A program amp w/shelf & knobs if possible. D Dintenfass, Transcription Service, 7549 27th Ave NW, Seattle WA 98117. Fax 206-784-6963.

Tube Hi-Fi, speakers, tubes. Altec, Marantz, McIntosh, Western Electric, coax/triax and corner speakers, tubes-VT-4C, 845's, etc. 405-737-3312 FAX: 405-737-3355.

Tube Fairchild, McIntosh, Marantz, limiters, record cutting lathes. 612-869-4963.

#### ANTENNAS/ TOWERS/CABLES

#### **Want To Sell**

200', UTC-280 flanged, tube leg triangular, 18" face, galvanized inside and out, nds repainting, no hardware or insulator, exc cond, down and ready for pu, \$2500; 10' sections (6), rigid 1 5/8" interbay line w/squar flanges, no bullets, \$200 + shp; stainless steel brackets (8) for face mting antenna/interbay line to 24" twr, \$50/ea, \$350/all + shp. C Glasgow, KROP, 120 S Plaza, Brawley CA 92227. 619-344-1300.

#### **FM-Antennas**

Brand New, as low as 695.00 per bay Jimmie Joynt Factory Direct Sales 800/279-3326

ADC doube TRS patch cords, 3 ft, \$5/ea. C Slayton, 738 Jellison Blvd, Duncanville TX 75116. 214-283-3311

280' tower, 13 sections of 20', 1 section of 10'. On the ground & ready to ship. Matching top beacon also avail, call for details. D Lacy, Mtn States Bdctg, Colorado Springs CO. 719-636-2470.

#### 3" HELIAX STANDARD COAXIAL CABLE

50-Ohm, unused, cut to length. Priced below market. Shipped instantly. Call Basic Wire & Cable (NANCY) 800-227-4292 FAX: 312-539-3500

**AM phasor**, 2-twr in cabinet, plus misc ATU components. B Campbell, KRIG, POB 877, Bartlesville OK 74005. 918-333-7943.

Collins 37 hor 40 kW 4 bay 95.3; ERI-4 CP 95.3; Phelps Dodge 3 bay CP 100.95. JB Crawley, POB 185, Campbellsville KY 42719-0185. 502-465-5764 or 502-465-8884.

# TOWER LIGHTING CONTROLS

Far Aviation Obstruction Lights, Beacons, and Strobe Light Systems.



Photoelectric controls that conform to FAA requirements for airway abstructian lighting. A wide variety at models also available an a custom basis.

#### A PRECISION

PRECISION MULTIPLE CONTROLS, INC 33 Greenwood Ave •Midland Pk NJ 07432 TEI (201) 444-0600 • Fax (201) 445 8575

ERI 300', 3-1/8 rigid transmission line, \$2000. C Marker, WHWL, 130 Carmen Dr, Marquette MI 49855. 906-249-1423.

Rohn 200', 20' sections, inc top light beacon, 2 side lights, bolts, guy cables, on the ground, gd cond. Barry, 207-255-3140.

#### Want To Buy

**200' Heliax line, 1** 5/8" or 3". J Powley, 1512 Sherwood Dr, Reidsville NC 27320. 910-342-1843.

**Multi bay antenna** suitable for FM w/C-2 upgrade appvl, must be tunable to 99.3. Andy. 520-855-9000.

10-12 bay high pwr FM on or near 93.3 mHz; Arrakis Digilink, prefer recent mdl. E Moody, KJEM, 216 N Main St, Bentonville AR 72712. 501-273-9039

Any light weight 6 or 8 bay hor only on 98.5 MHz. F Hollon, WAHI, Rt 1 Box 72, Plymouth IL 62367. 217-

High Power FM on or near 107.1, prefer 8, 10 or 12 bay; also high power FM, 8, 10 or 12-bay on or near 105.9. B Michaels, Unique Bdcting, POB 2537, Bay City TX 77414 409-244-4170

#### AUDIO PRODUCTION

#### Want To Sell

AKG BX-10 stereo revb unit, \$100 + shp; Urei 530 dual graphic EQ, \$100 + shp; CBS 4110 FM stereo Volumax, \$50 + shp; ADC Icon audio block (12), \$20/ea + shp; ADC (12) older type icon audio blocks, \$20/ea; Pultec EQH-2, prgm EQ, tube type, \$575; Urei 565 filter set, little dipper, \$300 + shp. C Slayton, 738 Jellison Blvd, Duncanville TX 75116. 214-283-3311.

Attec 9069 B variable hi/pass filter, 600 ohms; Altec 9068-B variable lo/pass filter 600 ohms, rack mt pr, \$200; dbx 222 type II NR system, \$475. D Lundy, Lundy Rcdng, Cumberland Gap Pkwy, Heidrick KY 40949. 606-546-6650.

dbx 503 expander/comp \$350; Orban 414-A stereo compressor, \$425/BO; Orban 245-E stereo synthesizer; Ross 15 band stereo EQ/Audimax and Volumanx compressor; Altec 352-A. T Coffman, Rolltop Music, POB 17203, San Diego CA 92177. 619-571-5031.

#### ADC PATCH CORDS NEW T.T. sale-\$6.95 NEW 1/4" sale-\$8.95

patchbays and used equipment too! audio village 619/320-0728

Roland 2450/2453 event cntrlr and prgmable clock, \$50. Joe, JCF Labs, POB 184, Lincoln city. 97367, 503-994-9023

dbx 3bx dynamic range expdr, 3 bands, perf cond w/manuals, \$150; Tascam PE-40, 4 band, 4 chnl parametric EQ, rk mt, perf cond, w/manual, \$200. D Green, Moonlight Rec, 3433 Winifred, Ft Worth TX 76133. 817-346-6228

Inovonics 231 MAP II mulitband processor, mono, rk mt, gd cond, \$300; Gates Solid Statesman, \$150; Harris/UPI satellite rcvr and digital prgm decoder, \$200 + shp. C Glasgow, KROP, 120 S Plaza, Brawley CA 92227. 619-344-1300.

QEI stereo generator, exc cond, \$400. J Pittmann, 12104 Old Hwy 169, Hibbings MN 55746. 218-263-3000.

Roland D110 synth module, \$250; Opcode Studio 3 Midi interface, \$150; Onkyo TX15 and Harman Kardon 330C, tuner/amp, \$75. Fitzmusic, 37-75 63rd, Woodside NY 11377. 718-446-3857.

Shure M67 mixers (2), exc cond, \$100/ea; Shure M-68 mixer, exc cond, \$75; Koss headphones (4), \$100/all; Furman RV-1 reverb, \$100. L Wagner, Ardnigva Radio Network, POB 1788, Orlando FL 32802. 407-299-1299.

Teletronics LA-2A vintage tube compressor, gd cond, \$2500; Pultec MEQ-5, mid range EQ, tubes gd cond, \$1000. Joe, JCF Labs, POB 184, Lincoln city, 97367, 503-994-9023.

Valley People 400 mic processor, \$295. GMI Media Grp, 206-839-9414.

California Digital Digimod 2000 cards, 1622-XT for Optimod 8100 w/XT chassis, new in box, \$750/BO. M Guthrie, WFNS, 7201 E Hillsborough Ave, Tampa FL 33610. 813-620-9100.

Eventide H-910 Harmonizer, old but works well, \$650. J Winters, Winterssound, 45 E Washington St, Elizabethtown PA 17022. 717-367-

Lexicon PCM-70 classic reverb, \$1350; dbx 503 expander/comp, \$350; Roland SRV 2000 classic reverb, \$525/BO; Orban 245-E stereo synthesizer; Audimax & Volumax compressors, Altec 352-A vintage audio mixer. T Coffman, Rolltop Music, POB 17203, San Diego CA 92177. 619-571-5031.

dbx 166 stereo compressor, \$350. W Gunn, 619-320-0728.

#### **Want To Buy**

MXR Neve API, EQ, mic-pres, delays. T Coffman, Rolltop Music, POB 17203, San Diego CA 92177. 619-571-5031.

MXR-Neve-API EQ's, mic-pres, delays, etc. T Coffman, Rolltop Music, POB 17203, San Diego CA 92177, 619-571-5031.

#### AUTOMATION EQUIPMENT

#### Want To Sell

Sony CD Jukebox (2), w/SMC cntrlr, 1 exc cond, 1 nds repair, \$850/BO. G Johnson, WLDY, POB 351, Ladysmith WI 54848. 715-532-5588.

Broadcast Electronics Core 2000, 3 yrs old, inc NSM 3101 (2), 100 disk CD player, Pioneer TM-2, 18 disk player, source cards (7), serial card, exc cond, \$12,000 + shipping. P Reilly, KGRC Radio, 314-221-2221

Cetec 700 automation system all or parts, level 2, 5046 event memory, terminal, numerous source cards, 250 Carosel parts, spar IC's, more. E Moody, KJEM, 216 N Main St, Bentonville AR 72712. 501-273-9039.

Cetec 7000 automation system w/encoder & cables, (3) ITC PB reels w/racks, (3) IGM 42 tray Go-Carts w/racks, (2) IGM 24 tray Go-Carts w/racks, printer & paper. All machines rebuilt & in gd working cond, BO for all. T Yarbrough, WEDT, 1201 S College St, Winchester TN 37398. 615-967-2201.

SMC MSP automation system, works good, complete w/all manuals, battery backup & 25/1000 Hz tone generator. SMC green racks (3) mdl 452 Carousel (2) ARS 1000 reel PB (3) single cart PB (2) 10 chnl switcher. You pick up in Southern Virginia, \$2250. H Espravnik, WVCP, 1360 Nashville Pike, Gallatin TN 37066. 615-452-8600 or 615-452-3983.

#### CART MACHINES

#### Want To Seli

**BE** stereo cart machine (3), exc cond, \$1200. J Pittmann, 12104 Old Hwy 169, Hibbings MN 55746. 218-263-3000.

#### No matter how you stack it...

# 神門

# Nobody reconditions tape heads like JRF.

- Heads restored to new performance spec at a fraction of new cost
- Cart machines and all open reel formats
- Full line of replacement heads for all manufacturers

Experience the difference experience makes. Ask around, Nobody treats *you* or your heads better than JRF.



249 Kennedy Rd., Greendell, NJ 07839 (201) 579-5773 Fax (201) 579-6021

UMC Beaucart 11-113-001 PB unit, gd cond, \$175 incl shipping. D Aloisi, Heart Radio Productions, POB 280, Purchase NY 10577. 914-698-5217

ITC 3D 3 deck stereo P/B unit, fair cond, \$250 + shp; BE mono daul cart unit, one R/P, one play only, \$100 + shp. C Slayton, 738 Jellison Blvd, Duncanville TX 75116. 214-283-3311.

# HALL Electronics

706 Rose Hill Drive Charlottesville VA 22901

Stay Legal With Great Processing and Great Pricing!

#### MicroCon Systems Ltd.

FM FlexiMod System One



#### LIST \$ 1,195

The FM FlexiMod composite processor will improve your sound, extend your coverage, and keep you legal. The FM Fleximod represents a new generation of computer-designed composite processors. It will improve the sound and coverage of any FM station that uses it ...regardless of format! MicroCon garantees it, or your money back in 30 days.



List \$ 2,995.

The ULTRAMOD UM 2000 is a self-contained FM processing system incorporating a split band stereo audio processor with an ultra transparent digital stereo generator.

Call us for the Best New & Completely Rebuilt Equipment! (804) 984-HALL (4255) Fax: (804) 984-FAXX (3299)

#### **CART MACHINES...WTS**

CRL APP-300 (2), excellent condition, \$500, J. Pittmann, 12104 Old Hwy 169, Hibbings MN 55746. 218-263-3000

ITC S/P, gd cond. P Lopeman, 4359 S Howell Ave, Milwaukee WI 53207. 414-482-2638



ITC SP, stereo play, 3 tones; Tapecaster 700P, mono play, both quaranteed exc cond w/manuals. \$495/both. K Lamson, 510-447 7405

Tapecaster cart machines (2), 700-P, factory re-built, one spare me \$200 + shpg. B Barrett, KZPI FM, Deming NM. 615-399-8059.

Tapecaster RP, 6 hrs running time, as new w/secondary cue tone generator and detector. R Franklin, Supersound Studios, POB 1, Norristown PA 19404, 215-646-

ITC record amps, 3 tone, stereo \$350 or mono \$250. W Gunn, 619-320-0728.

#### **Want To Buy**

ITC, BE, Fidelipac cart machines: single, triple, mono, stereo, play & record/play. Call M O'Drobinak @ 619-758-0888

#### **COMPUTERS**

#### Want To Sell

Olympia dot matrix prntr, \$75 NY 11377, 718-446-3857.

#### **Want To Buy**

Tandy 6000 HD with at least one floppy drive. Mel Crosby, 408-363-

#### CONSOLES

#### Want To Sell

Harris 5 chnl stereo console, \$300 + shp. C Slayton, 738 Jellison Blvd, Duncanville TX 75116. 214-283-3311

Harris Gates Dualux II AM & FM. 8 channel stereo, \$800. D Lundy, Lundy Rcdng, Cumberland Gap Pkwy, Heidrick KY 40949. 606-546-

**Shure 200M** prologue mic mixers (4), as new, \$85/ea. L Houck, Rolling Recording, 208 River Ranch Rd, Boerne TX 78006. 210-537-

Soundcraft 400B roding mixer 16x4x2m 4 band British EQ, VGC w/manual, \$950/BO + shipping. Ed, 8 Knot St, E Patchogue NY 11772. 516-654-8306.

Tangent 1202-A 12 channel input. stereo output, mono output, slide pots, pre & post efx, reverb, EQ on each input, excellent condition, \$800 + shipping. S Lawson, KAK Productions, 928 Hyland Dr, Santa Rosa CA 95401, 707-528-4055,

Autogram IC-10 mono/stereo 28 stereo inputs, like new, BO. J Price, 214-321-6580.

Wheatstone A20 2 mic, 10 line timer, line selector, A/B select, gd cond, \$4500/BO. R Scott, WHFS, 8201 Corporate Dr, Landover MD 20785. 301-306-0991.

Ramko DC-8M 8 chnl/32 input mixer w/aud & pqm outputs, adv features, spme spare parts, manual \$650 + shp. C Glasgow, KROP, 120 S Plaza, Brawley CA 92227. 619-344-1300

Cetec 5 channel mono console mounted in portable cab with cue speaker, program speaker, \$350. E Moody, KJEM, 216 N Main St, Bentonville AR 72712, 501-273-

Harris Stereo 80 console, \$300. KCMG, 800 N Hubbard, Mtn Grove MO 65711. 417-926-4650.

Russko 5 chnl mono console, great shape, \$100 + shipping. B Barrett, KZPI FM, Deming NM. 615-399-8059.

Gates Yard board, new tubes. \$395. W Gunn, 619-320-0728.

#### Want To Buy

API/Neve whole or parts, wking or not. T Coffman, Rolltop Music, POB 17203, San Diego CA 92177. 619-

Arrakis slide pot, any model. P Lopeman, 4359 S Howell Ave, Milwaukee WI 53207. 414-482-

API, Neve, whole or parts, working or not. T Coffman, Rolltop Music, POB 17203, San Diego CA 92177. 619-571-5031.

#### DISCO-PRO SOUND **EQUIPMENT**

#### Want To Sell

White 4002 1/3 octave EQ, perf cond with box and manuals, \$200 D Green, Moonlight Recording, 3433 Winifred, Ft Worth TX 76133, 817-

#### FINANCIAL SERVICES

#### \$ \$ \$ \$ \$ DO YOU NEED CASH

to fund new or used equipment? Call 1-800-549-8539 for FREE RECORDED MESSAGE, 24 hours, to hear about our quick-approval, fixed-rate, long and short-term lease-to-own programs. Ther you can apply by FAX, 24 hours a day.

## FINANCING

#### **LOANS BY PHONE** (800) 699-FLEX

- We finance all types of Broadcasting Equipment
- Flexible Credit Criteria
- Flexible Payment Plans
- No Down Payment, No Payments



To apply or request additional informa call Jeff Wetter

FLEX LEASE, Inc.

# EQUIPMENT FINANCING

ON ALL RADIO EQUIPMENT

- Easy to qualify
- Fixed-rate, long-term leases Any new or used equipment
- 100% financing, no down payment
- No financials required under \$50,000
- Refinancing existing equipment



Call Mark Wilson (800) 275-0185

#### LIMITERS

#### **Want To Sell**

Audimax 4440-A, Volumax 4400-A. T Coffman, Rollton Music, POB 17203, San Diego CA 92177. 619-571-5031.

CVS Volumax 4110, compressor/ limiter, good condition, \$500. J Pittmann, 12104 Old Hwy 169, Hibbings MN 55746. 218-263

dbx 165A (2), compressor/limiter \$250/ea + shipping; Urei dual LA-3A limiters, rack mount, \$450 + shipping; dbx 160 limiter, older type, rack mount, \$200 + shipping. C Slayton, 738 Jellison Blvd, Duncanville TX 75116. 214-283-

Gates 994-6543-001 (2) clean, work well, \$50/ea + shipping. Ed, 8 Knot St, E Patchogue NY 11772. 516-654-8306.

Orban Optimod 8000 A, gd cond. P Lopeman, 4359 S Howell Ave, Milwaukee WI 53207, 414-482-

Urei 1176LN pk limiter, \$250 + shp; Eventide (2) omnipressor limiters, \$100/both. C Slayton, 738 Jellison Blvd, Duncanville TX 75116. 214-283-3311.

Audimax 4440-A compressor; Volumax 4000A compressor. T Coffman, Rolltop Music, POB 17203, San Diego CA 92177. 619-571-5031.

#### **Want To Buy**

Gates, Inovonics, Fairchild, RCA Urei, Teletronics, solid state, tube. T Coffman, Rolltop Music, POB 17203, San Diego CA 92177. 619-

Gates M6467 FM top level amplifier. F Hollon, WAHI, Rt 1 Box 72, Plymouth IL 62367. 217-392-2340.

Gates, Inovonics, Fairchild, RCA, UREI, Teletronics (all types), solid state & tube. T Coffman, Rolltop Music, POB 17203, San Diego CA 92177. 619-571-5031

Teletronix LA-2A's, UREI LA-3A's & LA-4's, Fairchild 660's & 670's, any Pultec EQ's & any other old tube compressor/limiters, call after 3PM CST, 214-271-7625.

#### MICROPHONES

#### Want To Sell

EV 6x9 B lavolier, \$20; EV RE-50. \$30; EV DS-35, \$60; Realistic hand held UNI (3), \$20/ea; Atlas (6), desk mic stands, \$5/ea; Alias (6), desk mic stands, \$5/ea; Canare mic cables, 25', \$10 ea. L Houck, Rolling Recording, 208 River Ranch Rd, Boerne TX 78006. 210-537-

Shure SM5B, make offer. P Lopeman, 4359 S Howell Ave. Milwaukee WI 53207. 414-482-2638

AKG D-140 dynamic cardioid mics \$225/pair. R Streicher, Pacific A/V Enter, 545 Cloverleaf Way Monrovia CA 91016. 818-359-

Sennheiser Binaural MKE 2002 mic with head & all adapters & cables, excellent condition with carrying cases, \$300. J Swartz, Face Company, 237 Frost Ave, Rochester NY 14608, 716-235-4928.

EV PL20 (RE20) mics, good condition, \$325; RCA 77DX mics, re-conditioned with new ribbons: Neumann KM84 pair. W Gunn, 619-320-0728

#### **Want To Buy**

Neumann U87 wking or not. P Lopeman, 4359 S Howell Ave, Milwaukee WI 53207, 414-482-2638.

RCA 77 DX, Shure green bullet original. T Coffman, Rolltop Music, POB 17203, San Diego CA 92177. 619-571-5031

77-DX's, 44-BX's, WE KU-3A's On-Air lights, recording lights & audition lights. Top price paid. Fast response. Bill Bryant Mgmt, 2601 Hills-boro Rd, G12, Nashville TN 37212. 615-269-6131, FAX: 615-292-3434,

RCA 77-DX's & 44-BX's, any other RCA ribbon mics, on-air lights, call after 3PM CST, 214-271-7625

#### **MISCELLANEOUS**

#### **Want To Sell**

ADC TRS patch bays (16) top row punches on rear and bottom row is wired to campe approx 20 ft, \$125/ea + shp; ADC Pro-patch bays (2), \$#125 ea + shp; ADC TT pro-patch bay, \$175; ADC I-WS QCP wall mt panels, \$100/ea; Tellabs 248 RF (3), RF tight case for 4008 amp cards, \$35/ea + shp. C Slayton, 738 Jellison Blvd, Duncanville TX 75116, 214-283-3311.

#### THE BIRTHDAY LIST

Over 4,000 B-days from AC, CHR, CR, ROCK COUNTRY OLDIES actors famous neonle s more. Reol nomes, AKAs & their bonds. Star fresh & localized. Laser printed & ready for you 3-hole binder. Send \$36.95 & \$3.00 s+h to: B-Day List PO Box 1234, Mt. Shasta, CA 96067

Maxitel Sports remote telephone mixer, \$150; NEC 616 telphone systems incl KS and 6 multiline telephones, \$375. E Moody, KJEM, 216 N Main St. Bentonville AR 72712. 501-273-9039.

Motorola AM stereo system, #1400 exciter, #1410 monitor, good condi tion, Best Offer. M Lamb, Cypress nmunications, 415-331-4867.

Gentner SPH-3A analog hybrid. w/manual & remote connector. \$500. S Schwieger, WXLO, 250 Commercial St, Worcester MA 01608. 508-752-1045.

HP 7550A graphics plotter, \$150+ shp. C Slayton, 738 Jellison Blvd, Duncanville TX 75116. 214-283-

#### SAE 3200 digital FM tuner, rotary tuning, 5 1/4" high rack mount, \$150

+ shipping. S Lawson, KAK Productions, 928 Hyland Dr, Santa Rosa CA 95401. 707-528-4055.

Magnavox antique, flr standing w/built in amp, \$150. L Wagner, Ard-nigva Radio Network, POB 1788, Orlando FL 32802. 407-299-1299.

Rotron Blowers for Elcom, Horris, CCA, CSI, McMortin, rebuilt Horris, CCA, CSI, McMortin, rebuil & new. Goodrich Enterprises Inc 11435 Manderson St. Omoha, NE 68164 402 493 1886 FAX 402 493 6821

Paradyne 4951-03 equipment rack, black, full set blank covers, \$175. B Lord, 3824 SW Myrtle St, Seattle WA 98126. 206-932-4839.

Columbia C6046 27 or audio cable 2 line shield, \$5/ft; McMartin EBX-2 monitor, \$85: Gates automatic tape contrl, 19" rk mt, \$75. D Lundy, Lund-Rcdg, Cumberland Gap Pkwy, Heidrick KY 40949. 606-546-6650.

Realistic PRS 100 UHF-fm transcievers (3), \$95/ea; NiCad battery chargers (10), 9v, \$5 ea; Dynamic MC-101 (5), \$15 ea. L Houck, Rolling Rcdng, 208 River Ranch Rd, Boerne TX 78006. 210-537-5494.

ADC/TRIMN TRS audio patch cables, 6' (6); 4' (84); 3' (52); 2' (74); 1' (17); 6" (4); \$2.50/ea or \$400/all. C Slayton, 738 Jellison Blvd, Duncanville TX 75116. 214-283-3311.

#### **Want To Buy**

Eventide time delay cards for BD-955. P Lopeman, 4359 S Howell Ave, Milwaukee WI 53207. 414-482-

Manual for Digital DSP-103 TBC w/schematics; RCA bdg limiter manual & schematics: Ball TE9RT 7-010-0105 schematics. R Perrine, Imagination Industry, 2475 State Rd #22, Cuyahoga Falls, OH 44223. 216-929-3712.

UTC input bridging xmtrs such as A-18, A-19, HA-104, HA-106, LS-19, LS-21, LS-40. Any single piece. L Blackmon, BQ Studio, Larson Rd. #4, N Reading MA 01864. FAX 508-668-8973

Jazz record collections, 10' LP/12" LP be-bop, swing, dixie, highest prices paid. B Rose, Program Recordings, 228 East 10th, NYNY 10003. 212-674-3060.

#### MONITORS

#### **Want To Sell**

Custom built 3 way spkrs, \$300. Fitzmusic, 37-75 63rd, Woodside NY 11377, 718-446-3857.

Simpson 3.5" audio VU meters (50), \$15/ea + shp. C Slayton, 738 Jellison Blvd, Duncanville TX 75116. 214-283-3311.

#### **RECEIVERS & TRANSCEIVERS**

#### Want To Sell

Conex 25 Hz tone decoder/sensor, \$100 + shpg; Gorman-Redlich EBS encoder/decoder, adaptable, \$100 + shoq. B Barrett, KZPI FM, Deming NM. 615-399-8059.

#### SCA RECEIVERS—ALL TYPES

Reading Service / Ethnic / Data Will work to meet your receiver needs

DAYTON INDUSTRIAL CORP. (Manufacturer) 2237 Industrial Boulevard Sarasota, FL 34234 Tel: 813 351 4454 FAX: 6081

Repco repeater, VHF/UHF duplex, S/A rcvr, 4/0 series w/spectrum display w/423 plug-in freq 2200-2300; mono 410 (3) less spectrum disp, BO/trade of educ radio stn gear. Barry, 207-255-3140.

Surplus R1051D/URN rcvr 2-30 MHz, BO or trade. Barry, 207-255-4722

#### **Want To Buy**

Marti remote broadcast equipment & antenna. M Grubbs, KRNH, 1216-A Sidney Baker, Kerrville TX 78028.

Potomac FIM-21, will pay \$2000 cash. B Walker, 713-452-5645.

#### RECORDERS

#### Want To Sell

ITC R/P, stereo, gd cond, \$550. J Pittmann, 12104 Old Hwy 169, Hibbings MN 55746. 218-263-3000.

## PHONE: 703-998-7600 FAX: 703-998-2966

Call Simone Mullins, Classified Ad Manager, to reserve space in the next issue. Use your credit card to pay, we now accept VISA and MASTERCARD.

# Radi® W®rld

5827 Columbia Pike, 3rd Floor • Falls Church, VA 22041

#### Select from these categories for best ad positioning:

Acoustics Amplifiers Antennas & Towers & Cables Audio Production (Other) Brokers
Business Opportunities art Machines CD Players Computers Disco-Pro Sound Equip.

Leasing Limiters Microphones Miscellane**o**us Monitors Receivers & Transceivers Recorders Remote & Microwave Equip Satellite Equipment

Stereo Generators Tapes, Carts & Reels
Tax Deductable Equipment Test Equipment Transmitter/Exciters **Training Services** Tubes Turntables Positions Wanted Help Wanted

#### Classified Advertising Rates Effective January 1, 1995

	1X	3x	6x	12x
1-9 col inch (per inch)	\$60	58	54	49
10-19 col inch (per inch)	55	52	49	44
Distributor Directory	100	95	90	85
Professional Card	65	60	55	50
Classified Line Ad		\$1.50 per word		
Blind Box Ad		\$10 additional		

To compute ad costs: Multiply the number of ad inches (columns x inches) by the desired rate schedule for your per unit cost. Example: a 3" ad at the 1x rate is \$180, at the 3x rate \$174, at the 6x rate \$162, at the 12x rate \$147, etc.

#### RECORDERS...WTS

Ampex 440 R-R. \$250: Ampex 440, \$150; Ampex 440 elec, \$100; Scully 280 R-R, \$250; MCI JH 110B 2 trk console, \$1400; Magnecorder PT 6 R-R tube collectable, exc. \$350; Magne-corter PT 6 tube elec-\$125. D Lundy, Lundy Rodng, Cumberland Gap Pkwy, Heidrick KY 40949. 606-546-6650.

Studer A810, 2 trk, mint cond, \$1750/BO. P Lopeman, 4359 S Howell Ave, Milwaukee WI 53207. 414-482-2638.

Otari 5050-SHD 8 trk 1/2" newly rebuilt, heads have full, life left, \$1800. W Gunn 619-320-0728.

Recorded Pro V mono 16:1 1 master 14 slaves in 3 units, \$2400; Tascam MS 2640 master & 5 stereo slaves, chrome or Ferrex, \$3900 excel cond Custom Recording, 803-295-2011.

Magacord 10-22 1/4" R-R, 2 trk/4 trk, 7.5-15 ips w/sync, gd cond, spare chassis, \$300; Tascam 22-2, 1/4" R-R, 2 trk, 2 chnl, 7.5-15 ips VGC, \$400. Joe, JCF Labs, POB 184, Lincoln city, 97367, 503-994-

Audio Technica RMX64, 4 trk R/P 6 chnl mixer, 6 in, 4 out, 2 cue sends, parametric EQ, \$450. Fitzmusic, 37-75 63rd, Woodside NY 11377. 718-446-3857

#### REVOX PARTS/SERVICE

Cassette-CD-Open reel NOS PR99 repros Capstan resurfacing, ALL BRANDS

JM TECHNICAL ARTS 30 Music Sq. W. #156 Nashville, TN 37203 (615) 244-6892

Studer A274 4 trk. R-R. as new \$2600, 4 trks of Dolby SR NR. \$1000, R Scott, WHFS, 8201 Corporate Dr, Landover MD 20785. 301-306-0991

Scully '100' recorders, record/play amplifiers, 8, 16, 24 track heads Sequoia Electronics, 4646 Hounds haven Way, San Jose CA 95111. 408-363-1646.

**EVANS ASSOCIATES** 

Consulting Communications Engineers

TV • FM • AM • ITFS • Satellite

FCC Applications, Design and Field Engineering

Video/Data/Voice • Light Fiber &

210 S. Main Street

Thiensville, WI 53092

(414) 242-6000 • FAX (414) 242-6045

Member AFCCE

Ampex ATR-700 2 chnl mono, no oxidized, BO. C Kocsis, 703-913-

ITC SP Stereo R/P cart deck (3 cue) nds new play head, \$250 + shp; Ampex 440B, \$50 + shp; Ampex 440C stereo, in floor case, \$350 shp: Multisync spd cntrl for 440 B. \$350 + shp. C Slayton, 738 Jellison Blvd, Duncanville TX 75116. 214-

MIC JH 110B. 2 trk, roll around cabinet, gd cond. J Gelo, 941-642-6899.

ITC Reel-to-Reel Specialists. Complete stock of spare parts. Motor rebuilding and heads for both reel-to-reel and cart machines

INTERNATIONAL PO Box 1555 Mtn View CA 94042 U.S.A

Inside USA: 1-800-848-4428 Outside USA: 1-408-739-9740 FAX: 1-408-739-0809

Teac Tascam 25 stereo R/P reel deck (2); Teac/Tascam A 6010 stereo R/P reel deck, needs work of for parts, BO any/all + shipping. L Frasier, WDGC, 4436 Main St. Downers Grove IL 60515. 708-271-

Telex Copyette 1 & 3, cassette duplicator, \$450, L Houck, Rollin Rcdg, 208 River Ranch Rd, Boerne TX 78006, 210-537-5494,

#### HEAD RELAPPING/ REPLACEMENT

All tape and film formats 30 years experience



708-358-4622

Revox A-77 (4), some work, some tor parts, \$100/BO. M Grubbs, KRNH, 1216-A Sidney Baker, Kerrville TX 78028. 210-896-4990.



Nagra 4-S stereo sync machine. \$4500. W Gunn, 619-320-0728

UHER 4400 Report Monitor, current model in excellent condition, \$650; JHER 4400IC stereo, as is, \$125. S & G Electronic, 215-474-7663.

Studer A710 stereo cassette deck Dolby B & C, \$595. R Sumner, CAVU Corp, 44632 Guilford Dr, Ashburn VA 22011, 703-450-2288.

Sony MCI JH24 24 trk analog, 80 hrs. use, \$14,500/bo. CZ, 212-265-6060

Teac 4-trk R/P, vgc, \$500. J Winters, Winterssound, 45 E Washington St, Elizabethtown PA 17022, 717-367-1119

Studer B-67, 7.5-15-30 ips, 1/4" 2trk complete w/remote control, owners manual & transport cover, unused for few years, has been fully serviced & in excel cond w/gd heads, \$1600. R Streicher, Pacific A/V Enter, 545 Cloverleaf Way, Monrovia CA 91016, 818-359-8012.

#### REMOTE & **MICROWAVE EQUIP**

Want To Sell

MCI 10 W, xmtr/rcvr, type appvd, \$3250. P Lopeman, 4359 S Howell Ave, Milwaukee WI 53207. 414-482-

Moseley PCL 600C STL on 94.6 mHz. Joe, JCF Labs, POB 184, Lincoln city, 97367, 503-994-9023.

# RENT IT HERE! Call Steve Kirsch for Details SILVER LAKE AUDIO • 516

Otari 7308 8 trk 1" recdr, low hrs, exc heads, w/remote, \$1500; Scully 280, 1" 8 trk, \$800; Ampex 1100 tape deck, \$500; Ampex 440 (several), 1/4", \$250-\$500. L Wagner, Ardnigva Radio Network, POB 1788. Orlando FL 32802, 407-299-1299.

MCI JH-110B in console w/extra electronics, manual, \$1000/BO: Ampex AG-440C, 4 trk, 1/2" w extras, mint, \$750/BO; Scully 280 4 , 1/2", \$500/BO, all + shippin Ed, 8 Knot St, E Patchoque NY 11772. 516-654-8306

Ampex ATR100 taperecorders for parts. Circuit cards, heads, motors, machine parts, or electronic parts. Call 818-907-5161.

Marti RMC2 xmtr remote cntrl, \$400 + shp. C Slayton, 738 Jellison Blvd, Duncanville TX 75116. 214-283-3311

#### WE RENT TELOS ZEPHYR アプラグ CCS "Prima" Codecs COMREX 610-642-0978

**Zercom** telephone hybrid, never used, \$250 + shipping. B Barrett, KZPI FM, Deming NM. 615-399-

# CONSULTANTS

#### **Consulting Communications Engineers**

- Station improvement and modernization
- FCC Applications and Field Engineering
- Frequency Searches and Coordination
- AM-FM-CATV-ITES-LPTV

#### OWL ENGINEERING, INC. 1-800-797-1338

306 W. County Road. F, St. Paul, MN 55112 (612)631-1338 "Me

#### PC - SOFTWARE

AM FM TV Search Programs Contour Mapping-STL Paths RF HAZ-1990 POP Count FAA Tower-Draw Tower

1

b

**Doug Vernier** Broadcast Consultant 1600 Picturesque Dr Cedar Falls, 1A 50613

800-743-DOUG

#### MULLANEY ENGINEERING, INC.

Consulting Engineers

\*Design & Optimization of
AM Directional Arrays

\*Analysis for New Allocation,
Site Relocation, And Upgrades
AM-FM TV LPTV Wireless Cable
(MDS/MMDS/ITFS/OFS)
vironmental Radiation Analysis
•Field Work
•Expert Testimony

9049 Shady Grove Court Gaithersburg, MD 20877 Phone: (301) 921-0115 Fax: (301) 590-9757

#### Mirkwood Engineering Services

Broadcast and Telecommunications Consultants

Multidiscipline Engineering and Planning Firm including • Application & Allocation Services • Project, Engineering & Construction Management • Site Acquisition

 Bural & Remote Site Installations ce • Studio Design & Installation 50 Park Ave. Claremont, NH 03743 (603) 542-6784

E. HAROLD MUNN, JR.

& ASSOCIATES, INC.

Broadcast Engineering

Consultants

AM - FM - TV

WAYNE S. REESE PRESIDENT

Box 220, 100 Airport Rd.

Coldwater, MI 49036

517-278-7339

## MLJ

Moffet, Larson & Johnson, Inc. Consulting Telecommunications Engineers

1110 North Glehe Red, #800 Arlington, VA 22201

(703) 741-3500 FAX: (703) 741-0312

Member AFCCE

#### ELECOMMUNICATIONS CONSULTANTS

ALLOCATION STUDIES

▼ Applications ▼ Appraisals ▼ Inspections ▼ Local & Wide Area Computer Network Computer System Designs

44 Bow Circle #B, Hilton Head Is., SC 2992 803-785-4445 fax 803-842-3371

AM, FM, TV, LPTV

Microwave Design ▼ Specialized

# SERVICES

#### T. Z. Sawyer Technical Consultants AM-FM-TV-LPTV

- FCC Applications & Exhibits Frequency Studies
- Experimental Authorizations Class Upgrades
- AM Directional Antennas • High Power Antenna Arrays
- STL Applications
- Station Inspections

**1-800-255-2632** 

FAX: (301) 913-5799 • 6204 Highland Dr. • Chevy Chase, MD 20815

#### **Preletech, Inc.** BROADCAST CONSULTANTS

AND ENGINEERS

- FCC Applications & Field Engineeri
   Frequency Searches & Coordination
   Tower Erection & Maintenance
- Facility Design & Const
   CONTAC

3400 Michig 23400 Michigan Ave Dearborn, MI 48124

(313) 562-6873

## Kenneth W. Hoehn

#### HARRIS ALLIED PARTS AND TECHNICAL

SUPPORT Now we can be reached online via e-mail.,

TSUPPORT@HARRIS.COM

For your parts needs or with any technical problems you're having

#### **FM TRANSMITTER** HELPLINE

24 Hour Emergency **Phone Consultation** 

Specializing in: CCA/CSI

Arcing Problems
 AEL FM Transmitters

MBE Enterprises

#### Pager 818-604-7925

#### COMREX and GENTNER

1, 2 & 3-Line Extender Systems Now With The New TELOS ZEPHYR MARTI VHF/UHF RPU Systems ISDN & Switched-56 Systems Call or FAX Dwight Weller

Baltimore, Maryland Phone: (410 or 800) 252-8351 FAX: (410) 252-4261

# **Tower Sales & Erection**

TOWERCOMM

#### Don't Gamble with your Advertising Dollars!

Advertise in Radio World and reach 18,000+ subscribers.

Call Simone at 800-336-3045 today!

#### GRAHAM BROCK, INC.

Full Service From Allocation to Operation AM/FM/TV/AUX Services: Field Work: Antenna and Facilities Design

912-638-8028

202-393-5133

#### BROADCAST TECHNICAL CONSULTANTS

#### Where In The World Are You?

Reach radio professionals worldwide by advertising in Radio World's international edition.

Call Simone for more information 1-800-336-3045

## REMOTE EQUIPMENT RENTALS

WELLER AUDIO-VISUAL ENGINEERING

#### REMOTE BROADCASTS IN THE U.K. AND EUROPE

Planning remotes from the U.K. or Europe? organize venues for your show

· we provide temporary equipment live links via ISDN/Switched 56

· we help you line-up guests Contact London (44) 181 442 8900 Wired for Sound Ltd., London U.K.

Contact Radio World Newspaper for availabilities Falls Church VA P.O. Box 1214



1-800-336-3045



#### REMOTE/MICRO EQUIP...WTS

Gates Twinsistor M-5168, 2 channel, solide state, battery pow-ered with VU meter, line out with spec sheet schematics & operations info, \$125. G Gibbs, KMNS, 901 Steuben St, Sioux City IA 51102 712-258-0628.

Studer automatic hybrid, 2 line telephone interface with manual. \$495; Comrex PLX portable single line frequency extender, \$250. R Sumner, CAVU Corporation, 44632 Guilford Dr. Ashburn VA 22011. 703-450-2288.

#### **Want To Buy**

Symetrix SX 203 telephone interface, any condition. Jim, 800-365-2268 ext 240.

#### SATELLITE **EQUIPMENT**

#### Want To Sell

Scientific Atlanta set w/SEDAT card, \$2500. P Lopeman, 4359 S Howell Ave, Milwaukee WI 53207



#### REPAIR

- •all major brands of satellite equipment, including the Fairchild Dart 384 and Scientific Atlanta
- · average 24-hour turnaround time
- pre-and post-service technical support
- 90-day warranty (with exception of shipping charges)

#### SALES

- Zephyrus SCPC receiver
- Jones Satellite Networks
- other available models

#### Just call and ask!

Satellite Systems, Inc. 615 East Brookside Colorado Springs, CO 80906 (719)634-6319 Fx: (719)635-8151

Wegener 1601 for Country coast to coast, \$325; Wegener 1601 for Westwood One Country. G Perry,

#### **Want To Buy**

Sedat card for Fairchild Dart 384 receiver. GM, KWED, POB 1600. Seguin TX 78155. 210-379-2234.

#### SOFTWARE/ DATABASES

**Want To Sell** 

Ron Balonis' Broadcast Engineer's COMPUTER TOOLBOX programs make the computer into a very smart technical assistant. For details, write COMPUTER TOOLBOXES, 118 Rice St., Trucksville, PA 18708.

#### lable TRAFFIC & BILLING

PC SOFTWARE for DIGILINK & other popular digital systems. Excellen for non-automated stations, too Try it for 60 days. No obligation. For demo, call ABA Software

(813) 643-3689

#### **STATIONS**

#### **Want To Sell**

5 kW AM, 1410 kHz/200+ W night, 2 twr DA, perfect owner/operator, serious inquiries only, \$135,000. K Kuenzie, KFXE, 511 W 5th St. Washington MO 63090, 314-239-

5 kW AM station, 1410 kHz/200+ watts night, 2 tower DA, Cuba MO, owner/operator FM possible. \$135,000 serious only. K Kuenzie, KFXE, 511 W 5th St, Washington MO 63090, 314-239-6800,

5 kW AM, 1410 kHz, 200+ W night 2 tower DA, Cuba MO, perfect owner/operator possible, serious inquiries only, \$135,000. K Kuenzie. KFXE, 511 W 5th St, Washington MO 63090. 314-239-6800.

Southeast Class-A FM with C3 construction permit to reach half million. Owner retiring. Send inquiries to: Radio World, POB 1214, Falls Church VA 22041. Attn: Box #95-10-18-1RW

#### TAPES/CARTS/REELS & CD's

BASF/Scotch (20) grey & white plastic library boxes for 7" reels, including Scotch 3M empty 7" metal reels (20), \$50. D Green, Moonlight Recording, 3433 Winifred. Ft Worth TX 76133. 817-346

C-90 duplication overrun, new, 1st qual, \$.20/each in 1000 quantity/S.25 in 500 quantity. L Wagner, Ardnigva Radio Network, POB 1788, Orlando FL 32802. 407-299-

Carts (300), various length, fair/ good condition, \$200. J Pittmann, 12104 Old Hwy 169, Hibbings MN 55746, 218-263-3000.

Gold Mastercarts (500), music length, some shorter lengths available, excellent condition, \$50/100 + shipping. E Moody, KJEM, 216 N Main St, Bentonville AR 72712. 501-273-9039

Music libraries, MOR (1), Soft Contemporary/MOR (1), Rock and Roll (1), on Ampex 456 10.5 metal reels; 1100+ LP's, Big Band/MOR, Contemporary, Rock and Roll. J Gelo. 941-642-6899.

Scotchcart II, 3.5 minute (300), very good condition, \$1.90/each + shipping. B Lord, 3824 SW Myrtle St, Seattle WA 98126. 206-932-

Christmas music on 10.5" reels Emphasis on traditional carols & songs of Christ's birth. Ampex 406 tape with box & accompanying playsheet for \$2.50 + shipping. R Snavely, Family Life Network, POB 506, Bath NY 14810. 607-8776-

Classic rock library from 60's & 70's on vinyl, cassettes, reels, \$250. Empty 7 & 10.5" reels new & used, \$35 + shpg. D Pulwers, 703-578-

Pams Jingles reference tapes from the years of 1951-1976, available from every radio market in the US, Canada & Europe, call after 3PM CST, 214-271-7625

#### TAX DEDUCTIBLE

Non-commercial staation seeks donation of stereo control board in good conditino, five channel or more, prefer complete with all manuals, would like ADM board or similar, tax deductible receipt for value will pay shipping. J Cutroni, 508-

Non-profit org seeks doantion of Orban 9100A AM mono or stereo multiband processsor, will provide letter. K Hutcheson, KBIB, RT1 Box 95-C, Marion TX 78124. 210-914-2083.

#### TEST EQUIPMENT

#### Want To Sell

Carron STE-100, stereo phase enhancer, \$150 + shpg. C Slayton, 738 Jellison Blvd, Duncanville TX 75116. 214-283-3311

JDR 2000 Oscilloscope, \$150. L Houck, Rolling Recording, 208 River Ranch Rd, Boerne TX 78006. 210-537-5494

HP 141 spectrum anly with 8553, 8532 plug-ins, Tek Scope 5110 with 5A15N (2) 5b10N time base: PR57 Sencore Powerit, Phoenix mico System 5500 data communications analyzer, Tek 520A vectorscope, Tek 147 NTS generator, Best Offer/or trade for educational gear or recording studio equipment for educational station. Barry, 207-255

Henry Mix-Minus box, new, \$40 + shpg. B Barrett, KZPI FM, Deming NM 615-399-8059

Potomac Instruments AA-51 audio analyzer with IX-51 input transformer, \$1200. R Sumner, CAVU Corporation, 44632 Guilford Dr. Ashburn VA 22011. 703-450

Anritsu MW98A fiber optic analyzer with MH925A plug in for nanometer single mode, \$1000; Halcyon 802A, porcol analyzer and data link monitor, \$500, Joe, JCF Labs, POB 184, Lincoln city, 97367, 503-994-9023

Potomac Instruments AM-19 2 tower antenna monitor, \$1000. B Campbell, KRIG, POB 877, Bartlesville OK 74005, 918-333-7943.

#### TRANSMITTERS

**Want To Sell** 

#### **FM-Transmitters**

Translators & Amplifiers Solid State 15 watt to 6 Kw. Jimmie Joynt Factory Direct Sales 800/279-3326

QEI amplifiers, exciters and stereo generators. All are reconditioned and are tuned and tested on your frequency. 6 month warranty is included. If you want quality used equipment, call or fax 609-232-1625 and ask for Bob Brown.

# BESCO World Leader in AM - FM Transmitters

"Now in our <u>30th</u> year"

#### 91 AM & FM **Pre-Owned Units** in Stock

✓ ALL - Powers

✓ ALL - Manufacturers ✓ ALL - Instruction Books

✓ ALL - Complete

✓ ALL - Spares

Call and take advantage of our liberal trade-in plan. Tune and test on your frequency, available on site. Complete inventory on

Phone: 214-630-3600 Fax: 214-226-9416

Gates BC1F 1000 watt AM transmitter, \$1000, KCMG, 800 N Hubbard, Mtn Grove MO 65711. 417-926-4650.

#### **CONTACTORS** BY GELECO «

Ph: (416) 421-5631 Fax: (416) 421-3880

Power Pax FM exciter, 5-30 watts. works great, tuned to your frequency. \$400 + shipping. B Barrett. KZPI FM, Deming NM. 615-399-

#### **NEW McMARTIN** BF-5K

Lowest priced tube replacements

5500 W FM, broadband grounded grid output circuit, VSWR protection, excellent efficiency 75-80% automatic recycling & overload status. Fully remote controlled. FCC approved to 5500 watts.

#### Goodrich Enterprises, Inc.

11435 Manderson Street Omaha, NE 68164 402-493-1886 FAX: 402-493-6821

CCA FM-10000D 10 kW FM transmitter, less exciter, Includes spares harmonic filter, directional coupler & AC panel breaker boxes, call for details. D Lacy, Mtn States Broadcasting, Colorado Springs CO. 719-636-2470

Visual Electronics DFM-5KB, 5000 W single phase, \$4750. P Lopeman, 4359 S Howell Ave, Milwaukee WI 53207. 414-482-2638.

RCA 5 kW transmitter, just removed from service, works great, you haul, \$4900. G Wyatt, WPSL, 8245 Business Park Dr. Port St Lucie FL 34952. 407-340-1590.

New McMartin 20 W. BFM-8000 FM exiters. New McMartin IBM10050 FM relas/rebroadt ast rcvrs; also some used McMartin B910 exiters 15W. Goodrich Enter., 11435 Manderson St., Omaha, M. 68164, 402-493-1886 - fax 402-493-6821

Used equipment for sale: Belar SCM-1, Belar RFA-1, Belar FMS-1, Belar FMM-1, Moseley MRC 1600 system, TFT EBS receiver/generator, Gentner patch panel, and Harris racks. Call Transcom Corporation 800-441-8454 or 215-884-

RCA BTA 5 F 5 kW AM, excellent condition, all manuals, flr layouts, \$7500 + shipping & handling. G Heidenfeldt, WRGH, 2880 W Lake Rd, Wilson NY 14172. 716-751-

# DISTRIBUTOR DIRECTORY

The following distributors serving the broadcast industry would be glad to help you with any of your requirements.

> ...country, top 40, news, urban, talk, jazz, the classics, mixed bag...

RADIO! The beat goes on!

#### CROUSE-KIMZEY OF ANNAPOLIS

tops in broadcast equipment 1-800-955-6800 ask for Kathleen

#### **CORNELL-DUBILIER MICA CAPACITORS**

FROM STOCK

JENNINGS VACUUM CAPACITORS

**FROM STOCK** 

JENNINGS VACUUM **RELAYS** SURCOM ASSOCIATES, INC.

2215 Faraday Ave., Suite A Carlsbad, California 92008 (619) 438-4420 Fax: (619) 438-4759

# ADVERTISE! in RADIO WORLD's Broadcast Equipment Exchange CALL 703-998-7600

## MARATHON PRODUCTS COMPANY

#### **Audio Cartridge** Rebuilding Division

Rebuilding/reloading, like new, all brands, any length up to & including 3.5 minutes, \$1.95 for Standard Tape, \$2.15 ea. for HOLN Tape. FOB out plant, 48 hrs delivery. (New rate effective 3/1/95)

#### New NAB Marathon cartridges prices on request.

35 Years professional experience! Lifetime member AES R.D. MYERS Sr. Manufacturers of Audio Devices, Continuous Tape Mag.

69 Sandersdale Rd. Charlton, MA 01507 1-508-248-3157 or 1-508-853-0988

Circle (2) On Reader Service Card



1 kW FM 1978 Collins 831C-2

2.5 kW FM 1983 Harris FM2.5K

FM 1978 CCA 40E

10 kW FM 1971 Collins 830F-1B

20 kW FM 1974 Collins/Cont 816R-2

Harris FM2.5K

Gates FM5B

RCA BTF 10D

RCA BTF 20E1

FM 1978

FM 1968

FM 1968

Please print and include all information:

5 kW FM 196?

2.5 kW

4 kW

10 kW

20 kW

Contact Name

Company/Station

Address

City/State

Zip Code

Telephone

TRANSCOM COR

Serving the Broadcast Industry Since 1978

Fine Used AM & FM Transmitters

and Also New Equipment

For the best deals on Celwave products,

Andrew cable and Shively antennas.

1077 Rydal Road #101

Rydal PA 19046 800-441-8454 • 215-884-0888 • FAX No. 215-884-0738

Circle (21) On Reader Service Card

ACTION-GRAM

EQUIPMENT LISTINGS Radio World's Broadcast Equipment Exchange provides a FREE isting service for radio stations and recording studios only. All other end users will be charged. Simply send your listings to us, following the example below. Please indicate in which category you would like your list-

ing to appear. Mail your listings to the address below. Thank you



#### **Broadcast Technology** Company

# ВТ

PO Box 751 Lamar, Colorado 81052 tel: 719-336-3902

10 - 25 kW FM in lower portion of FM band. E Moody, KJEM, 216 N Main St. Bentonville AR 72712. 501-

FM 15-20 kW with exciter, spare order. Andy, 520-855-9000.

#### **B-500 BROADBAND FM AMPLIFIER**

#### EATURES: • 100% solid state

- · No tuning required
- Rugged power supply
- VSWR, current, & temperature overloads
- Power trim standard
- Full remote control capability, with outputs for all main parameters
- FCC notified
- 600 W max output

#### **Want To Buy**

parts, manuals, must be in working

20 kW FM with exciter, prefer Harris. BE or Continental, clean, will consider PU in NE or midwest. D Payne, WZPL, 317-879-9999

CSI or CCA 12 kW 20 kW or 27.5 kW FM. J Wilkinson, 801-231-7099.

kW, prefer 1975/newer, working or not. P Lopeman, 4359 S Howell Ave. Milwaukee WI 53207, 414-482-

McMartin AM/FM transmitter, any model, exciter or stereo modules Goodrich Ent. 11435 Manderson. Omaha NE 68164. 402-493-1886.

#### TUBES

**Want To Sell** 

#### **ECONCO**

Quality Rebuilt Tubes

Approximately 1/2 the Cost of New

Call for Our Price List

800-532-6626 916-662-7553

#### FAX 916-666-7760

Circle (155) On Reader Service Card

# Broadcastino Excellence

#### Power You Can Trust

#### Worldwide **Power Tube** Leadership

- · Largest Selection
- Applications Support
- · Committed to Quality Made in U.S.A

Call 800-414-8823 Int'l. (415) 592-1221



Circle (20 ) On Reader Service Card



Quality\* Power Tubes

3CX15000H3 3CX15,000A7 4CX400A 4CX350AC 3CX15.000A3 4X350A 8321 3CX15,000H3 4CX250R/7580W 3CX10.000H3 3CX10,000H3 3CX10,000A7 3CX3000F7/8162 3CX3000A7 3CX2500H3 3CX2500F3/8251 3CX2500A3 8161 4CX15,000A/8281 4CX10,000D, 8171 4CX250BT 4CX250BC/8957 4CX250B 7203 5CX1500B

5CX1500A 4CX10,000D 8171 YC130 9019 4CX5000A/8170 8560AS 4CX3500A 811A 833A 833C

Watch this list grow

4CX1600B

4CX1500A

Shipment from USA stock Manufactured in Russia's largest power tube factory Generous' warranty based on high quality. Honest prices based on quality at low cost

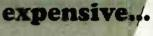
Broadcasters Phone: 800-239-6900 205-882-1344 FAX: 205-880-8077 OEMs, Distributors Phone US: 800-578-3852

FAX: 415-233-0439 Circle (67) On Reader Service Card

# Purple Processor ...

Finally! A loud, clear an DYNAMIC FM processor without the grunge! We can prove it! Call 1.800.732.7665 for a DEMO

# If you think a new, top quality FM transmitter is



# Think Again!

- Reliable Grounded Grid Design Solid State IPA Doubles as Emergency Transmitter
- Simple Straight Forward Controller
- VSWR Foldback & Protection
- Automatic Power Output Control
- ✓ Built-in Line Surge Protection Field Proven Standard Parts
- BUDGET PRICED!

The "ECO Series"... has ARRIVED!

"The Transmitter People"

752 Warren Street, Hudson NY 12534

518-828-1690 FAX: 518-828-8476

Circle (44) On Reader Service Card

In Powers to 11 KW

Radio World FREE each month J No ار Yes Signature Date Please Circle only one enty for each category: I. Type of Firm D. Combination AM/FM station F. Recording Studio A. Commercial AM station K. Radio Station Services B. Commercial FM station G.TV station/teleprod facility H. Consultant/ind engieer C. Educational FM station E.Network/group owner I. Mfg, distributor or dealer Brokers, dealers, manufacturers and other J. Other II. Job Function

E. News operations

F. Other (specify)

I would like to receive or continue receiving

1 kW AM 1966 Gates BC1G

10 kW AM 1974 CSIT-10-A

5 kW AM 1977

5 kW AM 1979 Continental 315R1

RCA BTA 5L

5 kW AM 1978 Harris MW5A/B

organizations who are not legitimate end users can participate in the Broadcast Equipment Exchange on a paid basis. Line ad B. General management listings & display advertising are available on C. Engineering a per word or per inch basis D. Programming/production

WTS - WTB - Category: Make: Model: Brief Description:

\*Clasing for listings is every other Friday. Please be aware that it does take approximately 1 month for your listings to appear. They will then appear for only 2 issues. If more time is needed, please re-submit your listings

Brcadcast Equipment Exchange Tel 703-998-7600 PO Box 1214, Falls Church, VA USA 22041 Fax 703-998-2966

**World Radio History** 

Page

#### TUBES...WTS

#### FOR THE BEST PRICE

& 24 Hr service on transmitting tubes all Goodrich Ent Inc at 402-493-1886 day or night, FAX 402-493-6821.

#### **Want To Buy**

4X150A, 4CX250B, 4-400, 4-1000, 807, 833, 8874, 8877, RCA, Amperex, EIMAC, etc. Westgate

3CX30000A7 and 5CX1500B. P Lopeman, 4359 S Howell Ave. Milwaukee WI 53207. 414-482-

#### **WANTED!** Transmitting Tubes

We BUY & SELL all types of transmitting/receiving tubes

**C&N Electronics** Harold Bramstedt 6104 Egg Lake Road Hugo, MN 55038

(612) 429-9397 ext.23 (800) 421-9397 ext. 23 FAX (612) 429-0292

Circle (216) On Reader Service Card

#### **TURNTABLES**

#### **Want To Sell**

Collins pre amp (5) phono EQ, \$50/ea: RCA BQ51 TT, cabinet stereo or mono preamp, \$250. D Lundy, Lundy Rcdng, Cumberland Gap Pkwy, Heidrick KY 40949. 606-546-6650

Henry Eng universal TT controller \$40 + shipping; Technics SP-10MK II (2) w/ith base, Audio Technica tone arms. \$100/ea. C Slayton, 738 Jellison Blvd, Duncanville TX 75116. 214-283-3311.

#### EMPLOYMENT

To place ads in this section, use the ActionGram form. To respond to box numbers, write Radio World, PO Box 1214, Falls Church, VA 22041. Attn:

#### **HELP WANTED**

#### FM BROADCAST ENGINEER character, previous and current employ ment in rated markets, knowledge an experience in contemporary theory and practice. Resume to: Chris Hicks, 900 East Washington St., Suite 315, Colton CA 92324. No calls EOE/EEO

ENGINEER: WFLS AM-FM/WYSK FM has an opening for an experi-enced engineer with FCC General License and prelerably SBE certification. Our state-of-the-art facilit requires maintenance of AM and FN transmitters, digital studios and ana log equipment. Our company is newspaper-owned with attractive benefits and growth opportunities. Please send resume to:

#### Human Resource WFLS/WYSK RADIO

616 Amelia St Fredericksburg, VA 22401 Equal Opportunity Employer

#### DIRECTOR OF ENGINEERING NORTHERN LIGHTS PUBLIC RADIO

PUBLIC RADIO

ALTHOUGH II'S A HALE-TIME JOB

AT NLPR. MARKET IS IN DIRE

NEED OF AN OTHER ENGINER

FOR CONTRACT WORK. TAKE YOUR

PICK OF STATIONS TO WORK WITH.

NLPR HAS 3 CO-LOCATED

STATIONS NEAR STUDIOS, 4

TRANSLATORS. MOST EQUIPMENT

OF RECENT VINTAGE. MINIMUM 2

YEARS PROFESSIONAL EXPERI
ENCEL LENT UNIVERSITY FRINGES.

WOMEN AND MINORITY APPLI
CANTS WELCOME. PERSONNEL

SERVICES, BOX BOID, GRAND

FORKS, NO 58202-8010.

DPEN UNTIL FILLED. QUESTIONS:

#### **POSITIONS WANTED**

Chief engineer, AM &/or FM, former CE Houston, Miami, Boston, Ft. Lauderdale, FCC general, ham, non-drinker. M Gottesman, 758 St Michael St #1005, Mobile AL 36602-1326.

Young, energetic sports guy w/over 6 yrs exper & strong prod skills looking to move up, self-motivated & willing to relocate. Derek, 505-392-5367.

Help me! Young bdcting grad looking for progressive stn to asssist my plans for world domination, will divide Nova Scotia, Mara, 405-631-8484.

#### **HELP WANTED**

KLUC/KXNO Radio has an opening for a Chief Engineer. Requirements Must have a strong background in commercial radio including studio and trans-mitter maintenance and remote broadcasts. Must know all facets of operation of high power FM and directional AM stations. Computer experience, including knowledge of Novell necessary SBE certification a plus. Letter and resume should be sent to: Robert Reymont, Director of Radio Engineering, Nationwide Communications Inc., PO Box 5159, Mesa AZ 85211. 602-964-4000. Nationwide Communications Inc is an equal opportunity employer and we encourage women and minori-ties to appty. It is the policy of KLUC/KXNO and Nationwide Communications Inc. to provide equal employment opportunity to all qualified persons regardless of race, sex, color, national origin or religion in all terms

Due to VOA downsizing, prof annor for adult std or news-talk a brd op and prod. Alex, 513-777-8423.

Freelance Mix show/club DJ avail for digitally rcded, custom music mixes. 6 yrs club & radio exper, mix show programming, on-air & pro, set your station apart from the rest. Dave, 313-483-

Good PR skills, great motivator, very interested in sales, good team plyr w/lots of talent, eager & ready to work, you be the judge. Rick, 405-386-6524.

Looking for a different voice for your commercials, VOs, liners & open & closes, give me a call, the first one is on me, incl standard ground delivery, will write &/or produce, when you call ask about our royalty-free buyout, customized jingles, rock bottom prices.

My girtfriend found out about my love affair w/radio & left me\_brice "The Otaffair w/radio & left me, bring "The Slug Bodean Show" to your station. Russ, 307-362-7211.

Program directors; have you been interested in a very knowledgeable DJ specializing in vintage Soul music w/a great personality that can enhance your bottom line by doing a 4-hour (moming, afternoon, evening) show? Free one hour audio tape to see if I can do something for your radio station, The Greg Foster R&B Radio Show, audio enter tainment at it's very best! 800-770-7878

Design/Construction Engineer seeks position in San Diego, 14 yers exp in major mkt networ/radio and post prod audio studios, avail as staff or freelance, John, 914-477-0117

DVERTISER INDEX

Radio World assumes no liability for inaccuracy.

No.	Advertiser	No.	No.	
51	360 Systems	3	65	
64	AEV SNC	98	40	
6	ATI	25	32	
52	Air System Technologies	15	23	
7	Altronic Research	197	49	
54	Arrakis	173	50	
42	Arrakis	27	20	
44	Audi-Cord Corporation	177	14	
51	Audio Broadcast Group	204	11	
12	Audio Precision	190	59	
71	Auditronics	107	28	
20	Autogram Corporation	198	60	J Squ
20	Avcom of Virginia	10	45	J Sqt
35	BSW	110	24	
19	Belar	100	1	
52	Benchmark Media Systems	154	60	
56	Bradley Broadcast	71	68	, A.
20	Broadcast Computer Distributo		28	Micro
20	Broadcast Devices, Inc.	88	55	N
41	Broadcast Electronics	215	51	ľ
4	Burk Technology	99	38	
70	C&N Electronics	216	8	
1	CCA Electronics	18	51	
69	CPI	20	63	N
39	CRL	127	58	
29	Cellcast/Artran	6	7	Nok
29	Circuit Werkes	11	10	
44	Coaxial Dynamics	4	62	
52	Comet North America	17	52	
3	Communications Data Service		29	
60	Comrex	24	51	
3	Continental Electronics	152	57	
52	Cool-Amp	208	18	
60	Cortana	42	13	
53	Crown Broadcast	50	65	
19			43	
33	Cutting Edge	201 70	2	Re
51	Cutting Edge		34	Sa
36.37	DB Factory Direct Sales Dalet	28	60	S
61	Datet Dataworld	89	12	
31	Denon Electronics	146 214	60	s
52	Dielectric Communications	214	26	Studio
16	Digital Courier International		44	Super
69	Econco	142 155	48	Oupen
29	Econco		69	Svet
29	Electronic Research Inc.	175	29	Svet
69		112	21	3460
44	Energy-Onix	44	15	
20	Excalibur	196	20	
44	Factory Direct Sales	3		
30	Freeland Products, Inc.	87	69	, ,
	Full Compass Sound	33	44	U
47	Gentner	16	27	
46	Gepco International	140	72	

65	Hall Electronics	23
40	Harris Allied	194
32	Harris Allied	158
23	Harris Allied	210
49	Harris Allied	111
50	Harris Allied	7
20	Henry Engineering	31
14	Henry Radio	76
11	Hnat Hindes	14
59	Inovonics	8
28	Inovonics	103
60		134
45	J Squared Technical Service	
	Jampro	125
24	Korg	65
60	Listen-Up Software	68
68	Marathon Products	2
28	Micro Technology Unlimited	90
55	Modulation Sciences	135
51	Monroe Electronics	195
38	Moseley	178
8	Musicam USA	62
51	Myat Inc.	32
63	National Public Radio	122
58	Nautel	54
7	Nokia Mobile Phones Ltd	46
10	Orban	126
62	Otari	148
52	PTEK	113
29	Phasetek	64
51	Pristine Systems	109
57	QEI	93
18	RE America	185
13	RE America	34
65	Radio Resources	69
43	Radio Spirits	116
2	Register Data Systems	124
34	Catallita Systems Inc	176
60	Satellite Systems, Inc.	_
12	Shively Laboratories	47
60	Signal One	30
	Silicon Valley Power	180
26	Studio Audio Digital Equipment	131
44	Superior Broadcaast Products	156
48	Superior Electric	167
69	Svetlana Electron Devices	67
29	Svetlana Electron Devices	130
21	Tascam/Teac	133
15	Telos Systems	59
20	The Management	49
69	Transcom Corp.	21
44	Universal Electronics	39
27	Valentino Music	174
72	Wheatstone	40
22	Whirlwind	51
29	Zercom	181
Ad T-	affic Coordinator	, laglage
		y Jackson

Advertiser

Publisher .Stevan B. Dana ....Carmel King Marketing Consultant ...Al Leon ..Eva Marie Kreit ....Lisa Stafford Marketing Assistant Publication/Desktop Systems Mgr .. ...Julianne Shannon Stone Classified/Showcase Production Coordinator. ...Vicky Baron

Ghostwriters

Gorman Redlich

Ad Traffic Coordinator Ad Production Coordinator Production Assistants	Lisa Lyons .Trina Masters, James Cornett
Ad Coordination Manager Circulation Director Circulation Manager	Simone Mullins Eleya Finch Steven Bowman
Accounts Receivable	Steve Berto

#### Advertising Sales Representation

106

ravelusing saies representatives			
U.S.East: Skip Tash	703-998-7600 Fax: 703-998-2966		
U.S. West: Dale Tucker	916-721-3410 Fax: 916-729-0810		
	+1-703-998-7600 Fax: +1-998-2966		
	+39-2-7030-0310 Fax: +39-2-7030-0211		
Japan: Eiji Yoshikawa	+81-3-3327-2688 Fax: +81-3-3327-3010		

Free Subscriptions are available upon request to professional broadcasting and audiovisual equipment users. For address changes, send current and new address to RW a month in advance at P.O. Box 1214, Falls Church, VA 22041 Unsolicited manuscripts are welcomed for review; send to the attention of the appropriate editor.

#### SUBSCRIPTION/READER SERVICE FORM

# **Radi®W®rld**

## FREE Subscription/Renewal Card

would like to receive or continue receiving Radio World FREE each month. 

Yes 

No

Signature	Date
Please print and include all inform	ation
Name	Title
Company/Station	
Address	
City	State ZIP
Business Telephone ( )	
Please check only one entry for ea	ach category
I. Type of Firm	
□ D. Combination AM/FM station	on ☐ F. Recording Studio
<ul> <li>A. Commercial AM station</li> </ul>	□ K. Radio Station Services
□ B. Commercial FM station	□ G.TV station/teleprod facility
□ C.Educational FM station	☐ H.Consultant/ind engineer

#### II. Job Function

A. Ownership B. General management C. Engineering

□ E. Network/group owner

D.Programming/production

#### **Reader Service**

November 1, 1995 Use until March 1, 1996 Please first fill out contact information at left.
Then check each advertisement for corresponding number and circle below.

Purchasing Authority

1. Recommend 2. Specify 3. Approve

021 043 065 087 109 131 153 175 197 219

22 044 066 088 110 132 154 176 198 220

Copy & Mail to: Radio World, PO Box 1214, Falls Church, VA 22041, or FAX to: 703-998-2966

I. Mfg, distributor or dealer

☐ J. Other

☐ G.Sales

E. News operations

☐ F. Other (specify)



Take note of these

#### **UPCOMING DEADLINES**


Deadline for November 29 issue: November 3

Deadline for December 13 issue is:

November 27

Deadline for December 27 issue:

December 9



# The Auditronics 801 Clean Air Policy.

What we surround ourselves with says a lot. The Auditronics 801 series says you won't settle for anything less than pure, seamless audio. More standard features than the others. Tomorrow's technology with the freedom to add options. The 801 says you know that when you own the best, the sky's the limit. Write or call for a free brochure.



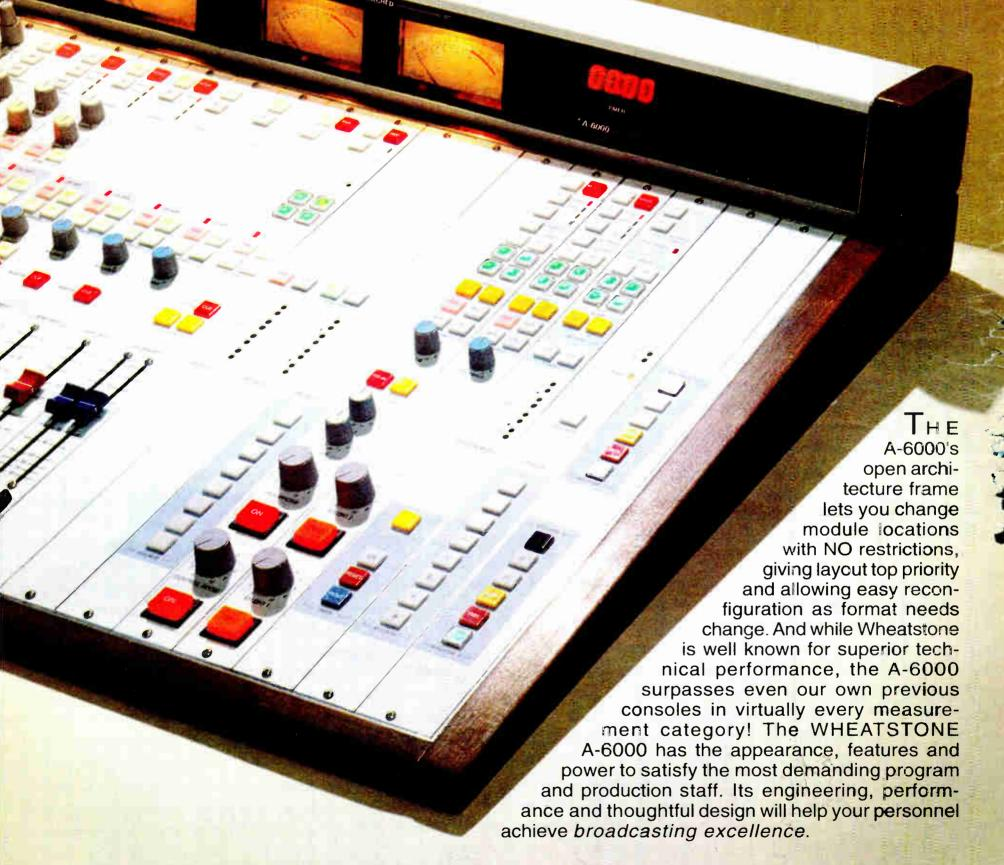
The Sound Of Perfection



3750 Old Getwell Road, Memphis, TN 38118 901-362-1350, FAX: 901-365-8629

Circle (107) On Reader Service Card





A-6000 BROADCAST CONSOLE

7305 Performance Drive, Syracuse, NY. 13212 (tel 315-452-5000 / fax 315-452-0160)

