## THE ETUDE August 1940 Price 25 Cents music magazine

SANDA JEARS

World Radio History

## "Those Who Read and Study Move Ahead

### While Lazy Minds Lie Asleep In Bed"

Will not the reading of one or more of these books during this summer be a good use of leisure moments?

### IDEAS FOR YOUNG PIANO TEACHERS By Harriette Dexter Bosworth

This practical little volume is intended to assist the young piano teacher or the parent who supervises a child's work. It shows how to present the technical and esthetic points of piano playing in the most sympathetic and intimate manner. The author soes beyond mere technical means; she delves into child psychology and the reactions of various types of pupils to the understanding and sympathetic teacher.

### Price, 60 Cents

### MUSICAL INSTRUMENTS By Edgar Stillman Kelley, Mus. Doc.

Third Year in "A Study Course in Music Understanding"

In a series of entertaining and informing chapters Dr. Kelley treats of Primitive and Oriental instruments, of their successors in Mediaeval Europe, and then of the instruments in use in the modern orchestra. Chapters are also given to the piano and the organ. A final chapter deals with the orchestra itself as the crowning achievement in musical expression.

Cloth Bound-Price, \$1.50

### CLEARCUT SPEECH IN SONG By Clara Kathleen Rogers

Mrs. Rogers is acknowledged as a national authority on diction in singing and speaking. A few of the twenty chapter headings: Classi-fication of Consonants, Exercises to Promote Flexibility, Analysis of Yowels, Positions of Tongue, Breathing, Clear Enunciation on High Notes, Enphasis, Recitatives. Fully illustrated with musical quotations and pronouncing exercises.

Price, 60 Cents

### MASTERS OF THE SYMPHONY By Percy Goetschius, Mus. Doc.

Fifth Year in "A Study Course in Music Understanding" Adopted by The National Federation of Music Clubs

In this notable work, richly illustrated with music quotations, Dr. Goetachius has given students a thoughtful and erudite survey of the Symphony and its development from its genesis to the present day. The Epilogue is devoted to American Symphonic Writers.

Cloth Bound-Price, \$2.00

### THE FUNDAMENTALS OF MUSIC By Karl Wilson Gehrkens

First Year in "A Study Course in Music Understanding" An authoritative presentation of the fundamentals of music for busy people. Its eight chapters treat of Notation, Rhythm, the Melodic, Harmonic, and Polyphonic elements in music; and of Form and Design, Accustics, Expression and Interpretation. Fully illustrated and gives ample lists of reference books for collateral reading, together with lists of phonograph records and player-rolls that illustrate the text. 18 illus-trations and 136 music cuts, 211 pages.

Cloth Bound-Price, \$1.50

### THE WHY AND HOW OF MUSIC STUDY By Charles H. Farnsworth

Professor Farnsworth was for many years head of the School Music Department, Teachers College, Columbia University, New York. He is a national authority on music and pedagogy. Contents: Study and Talent, Discovering Our Talent, Filling Our Study to Our Talent, Mental Activities in Music Study and Their Application, Relation Between Teacher and Pupil.

### Price, 60 Cents

### TWENTY LESSONS IN CONDUCTING By Karl Wilson Gehrkens

As a first book it is a manual of practice by which baton technic can be secured. Success in conducting depends upon the acquirement of the fundamentals so clearly taught in this book. Music scores are provided that cover each problem, and cuts illustrate the rhythm for baton movements.

Price, 60 Cents

### EPOCHS IN MUSICAL PROGRESS By Clarence G. Hamilton

Fourth Year in "A Study Course in Music Understanding" Adopted by The National Federation of Music Clubs

To appreciate the music one hears, the listener should have some under-standing of the trend of musical development and some knowledge of what has gone before. This volume gives a bird's-eye view of the field of musical endeavor and traces the story of its growth. Its eight chapters are illustrated, pictorially and musically, and give lists of reference books for collateral reading and phonograph records and player-rolls which illustrate the text.

Cloth Bound-Price, \$1.50

### THE AMBITIOUS LISTENER By Leo Rich Lewis

Professor Lewis, Director of the Music Department at Tufts College, is well known in both Europe and America for his lecture work. A saving sense of humor makes this book an easy approach to appreci-ation of master-works in music. The musical examples are given in full in the companion book, Masterpiece of Music.

Price, 60 Cents

### MASTERPIECES OF MUSIC Compiled by Leo Rich Lewis

Pocket piano scores from Bach, Handel, Haydn, Mozart, Beethoven, Mendelssohn and Brahms. Every measure is numbered to correspond with references in the text of *The Ambitious Listener* by the same author. Price, 60 Cents

### HOW A DEPENDABLE PIANO TECHNIC WAS WON By Harriette Brower

By Harrielle Brower The author made a lifelong study of the most practical methods for solving piano students' problems. Her book gives a common-sense-way of studying the piano and its music. It is written in an informal style as a series of letters. Some of the subjects covered are: Scal-Playing, Staccato Chords, The Marcato Touch, Arpeggios. Illustrated with thematic passages and diagrams showing correct finger and wrist movement.

Price, 60 Cents

#### FUNDAMENTALS OF VOICE TRAINING By D. A. Clippinger

By D. A. Clippinger Member of American Academy of Teachers of Singing, one of Chicago's leading teachers of the voice, organizer and conductor of the Chicago's Madrigal Club and other choruses. Author of Head Voice and Other Problems; Systematic Voice Training, etc. Covers such questions as: Is the Tone True to Pitchi Has It the Right Power? Is It Resonant or Breathy? Is It Steady or Unsteady? Is the Breath Support Right? Is the Vocal Organ Free from Tension? Is the Tone Emotional? Is It Produced without Efort? Tone, Diction, Interpretation, Practice, Technic, Use of Imagination, etc.

Price, 60 Cents

#### **OUTLINES OF MUSIC HISTORY** By Clarence G. Hamilton

This revised and augmented edition of a well-known work is a clear-cut and up-to-date history book for class use or general reading. In addi-tion to the eighteen pages of illustrative music listed at front of the book, there are reference groups of outside reading material at the end of each chapter. The volume itself is copiously illustrated by pictures, maps and chronological tables.

Cloth Bound-Price, \$2.25

PUBLISHED BY

#### PSYCHOLOGY FOR THE MUSIC TEACHER By Walter Samuel Swisher

By Watter Samilet Swatter Swat

Price 60 Cents

FROM SONG TO SYMPHONY By Daniel Gregory Mason

Second Year in "A Study Course in Music Understanding" Adopted by The National Federation of Music Clubs Adopted by The National Federation of Music Clubs This Manual of Music Appreciation presents the chief types of musical art in their sequence from the folk song to the fully developed sym-phony of today. It assists readers to distinguish the masterpieces of music, to understand their significance and respond to their appeal. Fully illustrated, and lists reference books for collateral reading and phonograph records and player-rolls that illustrate the text. An authori-tative and stimulating handbook for students and general readers; and its purpose is the cultivation of discriminating listeners.

Cloth Bound-Price, \$1.50

### MUSIC IN WORSHIP By Walter Samuel Swisher

The author is clergyman, organist, musical enthusiast, and special student of psychology. His book is a text for both organist and minister. Contents: The Spirit of Worship, Unity of the Service, Function of the Service Prelude, Graded Liste of Church Music, Liste of Anthems for Various Services, Principles on Which Production of Good Music Rests, Bibliography, Function of the Anthem, The Hymn, Choir and Organ, Thematics.

#### Price, 60 Cents

MUSIC CLUB PROGRAMS FROM ALL NATIONS By Arthur Elson

By Artnur Elson Besides outlining the various schools of music and giving short, concise biographies of those composers whom we know as the outstanding ex-ponents of each school, this book presents a series of varied programs to be used by clubs and other organizations, together with a series of pro-grams on the great masters of music, and con modern chamber music. Also included is a questionnaire at the end of each chapter and more than one hundred portraits.

Cloth Bound-Price, \$2.50

#### THE VIOLIN STUDENT'S VOCABULARY By Eugene Gruenberg

The author's lifelong devotion to the violin, both as an artist and as a distinguished pedagog, finds expression in this valuable handbook which tells every violin player and student concisely and exactly what he needs to know of musical terms, the rudiments of musical knowledge, practicing, the famous violinists, famous violin and bow-makers, with an historical sketch of the violin and bow. Illustrated with musicauotations.

#### Price, 60 Cents

#### MUSIC APPRECIATION By Clarence G. Hamilton

By Clarence O. Hamilton Based on methods of literary criticism, this unique book is for those who wish to listen to music with quickened hearing and real understanding. There are numerous suggestions for supplementary reading and a bountful supply of portraits, diagrams and music cuts. The illustrative examples of piano pieces and songs are available in the separate volume Typical Piano Pieces and Songs, (Price, \$1.50). Cloth Bound—Price, \$2.50

### HISTORY OF PUBLIC SCHOOL MUSIC By Edward Bailey Birge

A pioneer work, in a new revised edition, giving for the first time a story of the evolution of school music in our country from its feeble begin-ning to its present great development. Richly illustrated with music quotations from early music books and with portraits of the principal educators from Lowell Mason to date. Indispensable for everyone inter-ested in school music and its history.

Cloth Bound-Price, \$2.00

## INTRODUCTION TO MUSIC APPRECIATION AND HISTORY By Dorothy Tremble Moyer

Adopted for use by the Division of University Extension in Massachusetts

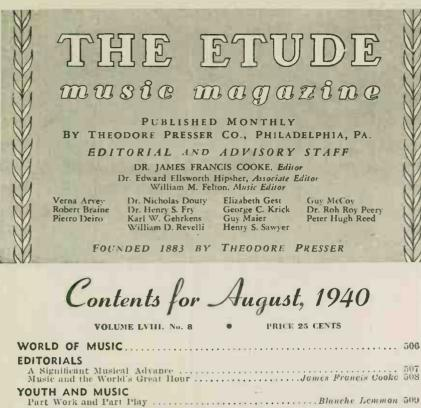
In Massachusetts This book gives an understanding of the form, traits and history of music, in a concise series of chapters, free from all technical language, and traverses the story of music from its primitive origins to the present day. Different forms, styles, schools and periods are lucidly explained with the help of many illustrations. Each chapter includes review ques-tions, and a list of phonograph records. At the close of the book is a Chronological Table of both musical and contemporary events. Equally valuable for use by classes in any educational institution or for indivi-dual study. 14 illustrations, 75 music cuts, 141 pages.

Cloth Bound-Price, \$1.50

Oliver Ditson Company

Theodore Presser Co., Distributors 1712 Chestnut Street, Philadelphia, Penna.

World Radio History



MUSIC AND CULTURE

The Mental Approach to Singing	510
Music All Around the Fair	511
A Story Book Recital	012
Hill Billy and "River" Songs at Their Source	013
Music Can Work Miracles	914
Protecting Your Piano Investment	515
The Miraculous Case of Blind Tom	517
The "Shorter Road" to Fine Singing	525

### MUSIC IN THE HOME

Music Along the Networks	521
MUSIC AND STUDY Making Practice Produce	512
Thends And Dorsonulities	12.13
How to Give Life to the Hymn	-)-1
The Teacher's Round Table	529
Questions and Answers	.1.511
The Double Pass	.).)]
Flowers of a Great Musical Epoch	.)
Memorizing Accordion Music	565
Niccolò Paganini, Guitarist	001
MUSIC	
Classic and Contemporary Selections	
Theme, from Introduction, Piano Concerto in Bb minor, Op. 23 Tschaikowsku-Fillmore	725
Etude On 10 No. 3	5:.6
Dancing Sunheams	138
Shower of Jewels	.140
Boots and Saddles	544
Dream of Pierrot	546
Vocal and Instrumental Compositions	
Recompense (Vocal)	547
How Beautiful on the Mountains (Vocal)	5.5()
At Dawning (Flute & Piano)	551
Delightful Pieces for Young Players	
Song of the Shearer	
The The Alternative Advantage Advantage Advantage Advantage Advantage Advantage Advantage Advantage Advantage A	552
Little Brook A-Murmuring	552
Little Brook A-Murmuring Ada May Piaget Birds on the Wing Prederic Emerson Farrar Sancy Jenny Wren Alexander Bennett	552 558 554
Little Brook A-Murmuring	552 558 554
Little Brook A-Murmuring Ada May Piaget Birds on the Wing Prederic Emerson Farrar Sancy Jenny Wren Alexander Bennett	552 558 554 554
Little Brook A-Murmuring Ada May Piaget Birds on the Wing Prederic Emerson Farrar Sancy Jenny Wren Alexander Bennett The Sandman's Song Richard L. Brace THE JUNIOR ETUDE Elizabeth Gest	552 558 554 554
Little Brook A-Murmuring Ada May Piaget Birds on the Wing Prederic Emerson Farrar Sancy Jenny Wren Alexander Bennett The Sandman's Song Richard L. Bruce THE JUNIOR ETUDE Elizabeth Gest	552 558 554 554 572
Little Brook A-Murmuring Ada May Piaget Birds on the Wing Prederic Emerson Farrar Sancy Jenny Wren Alexander Bennett The Sandman's Song Richard L. Bruce THE JUNIOR ETUDE Elizabeth Gest MISCELLANEOUS The Sound Track of Yesterday and Today Arthur Jeffrey Fifer Verse Aver This Month	552 558 554 554 572 572 516 516
Little Brook A-Murmuring Ada May Piaget Birds on the Wing Server Emerson Farrar Sancy Jenny Wren Alexander Bennett The Sandman's Song Richard L. Bruce THE JUNIOR ETUDE Elizabeth Gest MISCELLANEOUS The Sound Track of Yesterday and Today Arthur Jeffrey Fifty Years Ago This Month How to Increase Expansion of the Hand Stella Whitson-Holmes	552 558 554 554 572 516 516 524
Little Brook A-Mirmuring       Ada May Piaget         Birds on the Wing       Frederic Emerson Farrar         Sancy Jenny Wren       Alexander Bennett         The Sandman's Song       Richard L. Bruce         THE JUNIOR ETUDE       Elizabeth Gest         MISCELLANEOUS       Fifty Years Ago This Month         How to Increase Explansion of the Hand       Stella Whitson-Holmes         Putting the Finger on the Spot       Michael Condey         Total Watt Reading       Glibmore Ward Bruant	552 553 554 554 572 516 524 524 524 524 524 524
Little Brook A-Murmuring       Ada May Piaget         Birds on the Wing       Prederic Emerson Farrar         Saucy Jenny Wren       Alexander Bennett         The Sandman's Song       Richard L. Bruce         THE JUNIOR ETUDE       Elizabeth Gest         MiSCELLANEOUS       The Sound Track of Yesterday and Today         They Years Ago This Month       Stella Whitson-Rolmes         How to Increase Expansion of the Hand       Stella Whitson-Rolmes         Putting the Finger on the Spot       Michael Conley         Tests in Sight Reading       Gilmore Ward Bryant	552 558 554 554 572 516 524 524 524 526 526
Little Brook A-Murmuring       Ada May Piaget         Birds on the Wing       Frederic Emersson Farrar         Saucy Jenny Wren       Alexander Bennett         The Sandman's Song       Richard L. Brace         THE JUNIOR ETUDE       Elizabeth Gest         MiSCELLANEOUS       Fifty Years Ago This Month         How to Increase Expansion of the Hand       Stella Whitson-Holmes         Putting the Finger on the Spot       Michael Conley         The Scale Monntain       Still Regard         The Scale Monntain       Nice Langley         Four Strings and Four Fingers       J. W. Hulf	552 558 554 554 572 516 524 524 526 526 532
Little Brook A-Murmuring       Ada May Piaget         Birds on the Wing       Prederic Emerson Farrar         Saucy Jenny Wren       Alexander Bennett         The Sandman's Song       Richard L. Bruce         THE JUNIOR ETUDE       Elizabeth Gest         MiSCELLANEOUS       Elizabeth Gest         The Sound Track of Yesterday and Today       Arthur Jeffrey         Fifty Years Ago This Month       Stella Whitson-Itolines         How to Increase Expansion of the Hand       Stella Whitson-Itolines         Putting the Finger on the Spot       Michael Conley         Fosts in Sight Reading       Gilmore Ward Bruget         The Scale Monntain       Nina Langley         Poice Questions Answered       Dr. Nicholas Douty         Organ and Choir Questions Answered       Dr. Nicholas Douty	552 553 554 554 572 516 524 526 526 526 532 535
Little Brook A-Murmuring       Ada May Piaget         Birds on the Wing       Frederic Emerson Farrar         Sancy Jenny Wren       Alexander Bennett         The Sandman's Song       Richard L. Bruce         THE JUNIOR ETUDE       Elizabeth Gest         MISCELLANEOUS       Fifty Years Ago This Month         How to Increase Expansion of the Hand       Stella Whitson-Holmes         Putting the Finger on the Spot       Michard E Contey         The Scale Montain       Stella Whitson-Holmes         Pour Strings and Four Fingers       J. W. Budf         Voice Questions Answered       Dr. Nicholas Donty         Organ and Choir Questions Answered       Berny Scott Brainet	552 553 554 572 516 524 524 524 526 5324 5226 5326 5355 5559 5559 561
Little Brook A-Murmuring       Ada May Piaget         Birds on the Wing       Prederic Emerson Farrar         Saucy Jenny Wren       Alexander Bennett         The Sandman's Song       Richard L. Bruce         THE JUNIOR ETUDE       Elizabeth Gest         MiSCELLANEOUS       Elizabeth Gest         The Sound Track of Yesterday and Today       Arthur Jeffrey         Fifty Years Ago This Month       Stella Whitson-Itolines         How to Increase Expansion of the Hand       Stella Whitson-Itolines         Putting the Finger on the Spot       Michael Conley         Fosts in Sight Reading       Gilmore Ward Bruget         The Scale Monntain       Nina Langley         Poice Questions Answered       Dr. Nicholas Douty         Organ and Choir Questions Answered       Dr. Nicholas Douty	552 5553 5554 572 516 524 526 524 5226 5255 5551 5551 5551 5551 5551 5551 5551 5551 5551 5551 5552

Entered as second-class matter January 16, 1884, at the P. O. at Phila., Pa., under the Act of March 3, 1879. Copyright, 1940, by Theodore Presser Co. for U. S. A. and Great Britain.

and Great Britain. \$2.50 a year in U. S. A. and Possessions, Argentina, Bolivia, Brazil, Colombia, Costa Rica, Cuba, Dominican Republic, Ecuador, El Salvador, Guatemala, Mexico, Nicaragua, Paraguay, Republic of Honduras, Spain, Peru and Uruguay. Canada and New-foundand, \$2.75 a year, All other countries, \$3.50 a year. Single copy, Price 25 cents.



## THURLOW LIEURANCE

The American Composer Who Has Revealed So Successfully

.60

40

50

50

.50

.50

40

.40

50

.40

.50

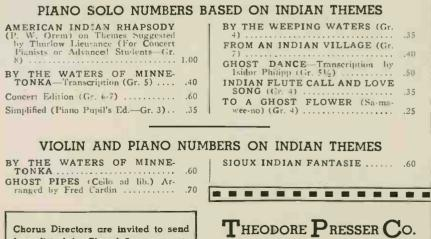
The Beauty, Romance, and Tribal Lore In the Music of the North American 

THURLOW LIEURANCE was born at Oskaloosa, Iowa, March 21. 1878. He served as Chief Musician of the 22nd Kansas Infantry during the Spanish-American War and after-wards studied at the Cincinnati College of Music and with Herman Bellstedt. At great physical sacrifice he has recorded hundreds of aboriginal melodies, many of which are in the Smithsonian Institution and other museums. His harmonized transcriptions of these Indian melodies reveal fine musicianship and have brought him world-wide acclaim. Dr. Lieurance's numerous original compositions such as "Romance in A", "Felice" (Waltz Song), "The Angelus", and others place him high in the ranks of American compos.rs.

### INDIAN SONGS

BY THE WATERS OF MINNE- TONKA (A Sioux Love Song)		MY LARK, MY LOVE (Range E-
High Voice (Original Concert Edition) Viola or Flute ad lib. (Range E -	(0)	F-sharp)
F-sharp) Low Voice (Original Concert Edition)	.60	NEENAH (Sepirit Maiden) Flute or
Violan or Flute ad lib. (Range d-flat E flat)	.60	Violin ad lb. (Range d-flat g flat) O'ER THE INDIAN CRADLE
Orchestral Ace. to Low Key (G-flat)	.50	(Range E a)
High Voice (Retital Edition -Easier Piano Accompaniment) (Range F-g)	.60	RUE (Puebla Love Song) Iligh Voice Violin or Flute Obbl. (Range E g)
Low Voice (Recita) Edition Easier Piano Accompaniment (Range d-E)	.60	Low Voice Violin or Flute Obbl. (Range c E-flat)
BY WEEPING WATERS (Range d-flat -D)	.50	SAD MOON OF FALLING LEAF High Voice (Range c g)
DYING MOON FLOWER (c -E)	.40	Low Voice (Rang b-flat—F)
FROM GHOST DANCE CANYON High Voice (Range g-sharp-I sharp).	.50	SA-MA-WEE-NO (Little Sweetheart)
Low Voice (Range 1-a)	.50	(Menominee Love Song) Violin Obbl. Medium Voice (Range F F)
GHOST PIPES High Voice (Range	.50	THE SPIRIT OF WANNA High Voice (Range F F)
Lew Voice (b-E)	.50	Low Voice (Range d-D)
HER BLANKET (From the Navaio) (Range d-sharp-+)	.35	You So) Medium or Low Voice
HYMN TO THE SUN GOD (Range c -i-flat)	.50	(Range d -D)
INDIAN SPRING BIRD (Ski-bi-bi-	.50	THE WEAVER (The Blanket-Her Rosary) Medium or Low Voice
la) High Voice (Range E- a)	.50	(Range h-#at—E)
Medium High Voice (Range d-g)	.50	High Voice Flute Obbl. (Range d
Medium Voice (Range c-F)	.50	g)
Low Voice (Range b -E)	.50	Low Voice (Range bE)
LOVE SONG (From the Red Willow Purblos) (Range c-D)	.35	WI-UM (A Pueblo Lullaby) (Range d E)
The shows concepts only a partial	list of	the Indian Songe which Dr. Lieurance

The above represents only a partial list of the Indian Songs which Dr. Lieurance has transcribed and harmonized.



for a list of the Choral Arrangements of Indian Numbers by Thurlow Lieurance.

### TO A GHOST FLOWER (Sa-ma-wee-no) (Gr. 4) .25 SIOUX INDIAN FANTASIE ...... .60

THEODORE PRESSER  $C_0$ . 1712 CHESTNUT STREET PHILADELPHIA, PENNA.

THE WORLD OF MUSIC



VERSE, a bright light in that brilliant constellation of American musicians of two and three decades ago, passed away on June 8th, aged sixty-eight. His "The Pipe of Desire", the first American opera presented by the Me-

FREDERIC S. CON-

\*

\*

tropolitan Opera company was given March 18, 1910, with Alfred Hertz conducting, and with an all-American cast including Louise Homer, Riccardo Martin, Clarence Whitehill and Herbert Witherspoon. Mr. Converse was a native of Newton, Massachusetts and became one of America's most distinguished composers and teachers. In 1899 he was appointed teacher of harmony at the New England Conservatory of Music; from 1921 to 1930 was head of the theory department; and from 1930 till 1938, when he resigned, was dean of the school.

THE NATIONAL MUSIC CAMP at Interlochen, Michigan, opened its thirteenth session on June 23 and will close August 18, with Dr. Joseph E. Maddy again at the helm. The faculty includes skilled teachers of all the orchestral instruments and in departments of musical theory.

MANUEL PONCE, widely known Mexican composer, because of his so popular *Estrellita*, has had his *Perdi in Amor* sung at the Palacio de Bellas Artes (Palace of Fine Arts) of Mexico City. He was the teacher of the internationally known composer and conductor, Carlos Cha-



vez; and his "Chapultepec Symphony" has been on a program of the Philadelphia Orchestra with Leopold Stokowski conducting.

THE CASAVANT SOCIETY of Montreal closed the activities of its third season with a festival concert in the Church of St. Andrew and St. Paul, in which ten leading organists of the city participated, five French and five English, with the programs in both languages to accommodate the residents of this bilingual community.

DR. FREDERICK A. STOCK, conductor of the Chicago Symphony Orchestra, was honored in the third week of May at a dinner by the Arts Club. A program of his works followed the dinner, in which Clair Dux sang a group of his songs, and Dr. Stock's "First Quartet" was played by the Philharmonic String Quartet.

### HERE, THERE AND EVERYWHERE IN THE MUSICAL WORLD

GUY MAIER received on June 14th the degree of Doctor of Music, from the Sherwood School of Music of Chicago.

\*

NEW GLASGOW, NOVA SCOTIA, has its Evening News with a weekly column (and a half) devoted to musical discussions and news, under the capable editing of Eric L. Armstrong. An example worthy of emulation by many of our newspapers outside the metropolitan centers.

AMERICAN OPERA SINGERS are expected to have unusual opportunities with the Metropolitan Opera Company, for the coming season, as European artists will find difficulty in leaving their native lands.

"THE PRODIGAL SON (A Sermon in Swing)", by Philadelphia's gifted composer, Robert Elmore, had its world première on May 27th, at the spring concert of the Girard Trust Company Glee Club, of Philadelphia, with Robert B. Reed conducting.

THE PENNSYLVANIA PHILHARMONIC ORCHESTRA SOCIETY of Philadelphia gave on May 10 its last concert of the season, with Luigi Carnevale conducting. The "Italian Symphony" of Mendelssohn was the chief orchestral number; and Emily Mickunas, coloratura soprano, won a vociferous encore for her interpretation of *Ah! fors'e lui* from Verdi's "La Traviata" and the "Mad Scene" from Jonizetti's "Lucia di Lammermoor."

Competitions

PRIZES OF \$250 AND \$150 are offered by the Sigma Alpha Iota sorority for a work for string orchestra and one for violin, viola or violoncello solo with piano accompaniment. Entrances close February 1, 1941, and further information from Mrs. Merle E. Finch, 3806 North Kostner Avenue, Chicago, Illinois.

THE W. W. KIMBALL PRIZE of One Hundred Dollars for a solo vocal setting of a poem of the composer's choice, is offered under the auspices of the Chicago Singing Teachers Guild. Registrations close October 15, and particulars from Walter Allen Stults, P. O. Box 694, Evanston, Illinois.

A PRIZE OF ONE HUNDRED DOL-LARS for the best Anthem submitted before January 1. 1941, is offered under the auspices of the American Guild of Organists, with the H. W. Gray Company as

its donor. Full information from American Guild of Organists, 630 Fifth Avenue, New York City.

A PRIZE FOR WOMEN COMPOSERS is offered by the Women's Symphony Society of Boston, for a work of symphonic proportions. The field is national; the competition closes November 1, 1940; and full information may be had from Mrs. Elizabeth Grant, 74 Marlborough Street, Boston, Massachusetts.

A NATIONAL CONTEST, open to native or naturalized American composers, by the National Federation of Music Clubs, offers prizes for vocal solo with piano accompaniment, piano solo, two-piano composition, two violins and piano, and full orchestra. Complete particulars from Miss Helen Gunderson, School of Music, State University, Baton Rouge, Louisiana.

MME. NATALIE RIMSKY-KORSAKOFF, daughter of Alexandra, only sister of Peter Ilych Tschaikowsky, the composer, has written an autobiography in which she reveals "Uncle Petia" as a warmhearted, affectionate "third parent" to his sister's children.

MORE MOZART DISCOVERIES, this time at the Strahow Monastery of Prague, and consisting of a piano sonata for four hands and a collection of pieces in the form of canons for strings, are said to be about to be made available for admirers of this master.



THE APOLLO CLUB, oldest of Chicago's important musical organizations, closed its season with a performance on April 30th of Mendelssohn's masterpiece, the "Elijah." Edgar Nelson, for many years conductor of the organization, led the interpretation, and the chief

soloists were Naomi Cullen Cook, soprano; Ruth Heiser, contralto; Robert Kessler, tenor; and Mark Love, bass.



ROSA NEWMARCH, eminent musicologist and translator, died April 10, at Worthing, England, aged eightythree. In 1897 she began her visits for study at the Imperial Library of St. Petersburg, which resulted in her notable works sponsoring the

works sponsoring the Russian composers, and her contributions on Russian music for the second edition of Grove's Dictionary of Music and Musicians. She was program annotator for Sir Henry Wood's concerts at Queen's Hall, from 1908 till 1927. She was also for long an apostle to Britain for Sibelius and his works.

\*

A HUGE ALL-DAY ACCORDION FESTI-VAL, with an intermission only long enough for a picnic lunch, is scheduled for August 4th at the State Park near La Salle, Illinois. Accordion bands from all parts of the state will appear, and many prominent virtuosi of the popular instrument will take part.

THE PHOTO-ELECTRIC PHONOGRAPH, a revolutionary invention for sound reproduction from any flat record, was exhibited on June 10, by Philco, in Chicago. Sound is conveyed, not by a rigid steel needle which cuts the record but by a featherweight sapphire tip which glides through the sound grooves, then through it to a tiny paper-thin mirror about the size of the little finger nail, and thence by light to a photo-electric cell to be amplified. Results: Changing of needle once in eight or ten years; life of records increased tenfold; needle scratch or hum reduced to almost inaudible minimum; far superior tonal integrity.

MARIAN ANDERSON gave on May 26th her fifth concert for the present season in Carnegie Hall, New York.

IN THE "SAVE THE METROPOLITAN" campaign for a million dollars, seventyfour percent of the subscriptions came from residents outside the metropolitan district of New York, and one-third of the money came from radio listeners.

THE ANN ARBOR MAY FESTIVAL, in the second week of the month, drew an attendance of thirty thousand. The Philadelphia Orchestra, returning for its fifth consecutive engagement, bpened the event with an all-Russian program. Dr. Eugene Ormandy conducted and Alexander Kipnis was soloist, with Tschaikowsky's "Fifth Symphony" closing the evening, in honor of the composer's birthday anniversary. (Continued on Page 576)

THE ETUDE

World Radio History

## A Significant Musical Advance

N O MATTER how fine an artist interpreter may be, no matter how capable the teacher, no matter how gifted the pupil, all are helpless without fine instruments. Most intelligent musicians realize this dependence upon the manufacturer of instruments, and manufacturers know that their instruments without players are about as useful as aeroplanes without skilled pilots. Therefore the thirty-ninth Annual Convention and Exhibition of the National Association of Music Merchants, held at the Hotel Stevens in Chicago (the largest hotel in the world), July 30th to August 1st, is of importance to both musicians and

manufacturers. The manufacturers have no other market except among those to whom this magazine makes a direct appeal, that is, those in the musical home, as well as the concert performer, the student and the teacher. For this reason we believe that our readers should have a very direct interest in the significance of this convention and exhibition, the largest of its kind in the world.

Those who attend the great convention are almost exclusively business men, that is, the dealers who sell instruments to the public, manufacturers of musical instruments of all kinds, and those who deal in the materials that go into these instruments. It is the dealer, face to face with the purchaser, who influences the vast stream of sales. The chief objective of the members is to promote the business interests of their firms, to do everything possible to produce profits, to

insure a balance sheet at the end of the year that will make the owners of the business and their creditors cheer with delight. This coming exhibition is all "music"; but there will be very little heard about the educational, sociological, entertainment and inspirational value of music at this convention.

ing

Yet every one of these hard-headed business men knows that his very industrial and commercial lifeblood depends upon musical interest and music study. Shut down the schools, the conservatories and the private music teachers, the concerts, the orchestras, the musical newspapers, and the musical magazines (the self-starters of musical activity), and thousands of chimneys would be smokeless, thousands of wheels would be idle, and thousands of workers would be unemployed.

This convention is, however, very significant to all those who are interested in the artistic side of music. The manufacturers and dealers represented make a very valuable contribution to the work of musical education. Their advertisements in musical publications and in the general press have great promotional value for all music workers. Moreover, their activities form an important barometer of the state of musical demand in our country.

Through the kindness of the Executive Secretary of the Association, Mr. W. A. Mennie, and of Mr. Fred A. Holtz, President of the National Association of Band Instrument Manufacturers, we have secured the following interesting facts. "This year's 'show' will be the largest ever held. The exhibition is one of the greatest of its kind in all history. It will be about fifty times as comprehensive as the musical instrument exhibit at the World's Fair. Two hundred and

> fifty rooms in the huge Hotel Stevens will be occupied by every imaginable kind of musical merchandise, valued at many millions of dollars. Between three and four thousand dealers will attend. Entries for exhibits have come from all parts of America. Over four entire floors of the great hotel will be devoted to the convention."

> In the year 1939 the piano industry produced a total of 114,043 pianos (17.18 percent grands, 82.82 percent vertical). This was the largest piano production year since 1929, when 120,754 pianos were manufactured. It is now estimated that the 1940 production will easily exceed that of 1929. These figures and estimates are official and put to rest the false and ridiculous reports that the piano is a "declining" instrument. To the contrary, it is advancing by leaps and bounds. All but two piano manufacturers

of America, are members of the Association. All manufacturers, however, furnish the Association with reports so that there can be no question about the figures here given.

Band instrument manufacturers report an increase of 24.37 percent in 1939 over 1938. January, 1940, was 5.21 percent over 1939. In fact, the entire musical instrument manufacturing industry, including mechanical instruments, shows a really magnificent progress.

All manner of subjects are upon the program for discussion. Do not think that these clear minded, straight thinking American business men are blind to the fact that the demand for standards, as well as advantageous prices, affect all trade. We hear a great deal about the reverent care which the European craftsmen, in their tiny workshops of past years, took of their handmade instruments. The importance of the handicraft of a master workman should never be belittled. The great manufacturers of America lay great importance upon their old employees—expert workmen with eyes and hands trained by long and precious experience.

Continued on Page 576



Ten years ago blue-nosed pessimists everywhere were shout-

have taken its place." Exactly the contrary is true. Over five

times as many instruments were sold last year as during any year of the depression.

The piano is done, the radio and the talking machine

Editorial

## Music and the World's Great Hour

### A SPECIAL EDITORIAL BY JAMES FRANCIS COUKE

A<sup>S</sup> WE HAVE repeatedly emphasized, THE ETUDE MUSIC MAGAZINE is obviously and definitely not a political publication and is devoted entirely to the art of music, to music education and to the employment of this beautiful art in the promotion of the highest interests of the state and the individual. Future readers of THE ETUDE may depend upon finding in its pages only stimulating, inspiring, activating and diverting articles and compositions of an ever-increasing interest, each issue a wel-

come release from a torn and troubled world. In keeping with the staunch Americanism of its founder, the late Theodore Presser, THE ETUDE upholds those principles and patriotic ideals which have marked the highest in the manhood and womanhood in our land.

At this great moment, we feel that music, more than ever before, is invaluable to all to whom it is available. Our foremost national concern, at this hour when our government has decreed a huge expenditure of money for defense purposes, is to stabilize our daily life so that we, as a people, in all businesses and all professions, may meet the new conditions and support the program of our government. This means going about our business with a new and higher faith in our national destiny, unafraid and resolute. The promotion of the government program must come from the people, and this insists that a sane and confident attitude must be preserved if business is to be maintained at the highest possible level.

Let there be in our land far more music than ever before, and let us

emphasize those things which make for steadfast patriotism, the highest conceptions of Americanism, and for the fortification of those ideals which have made America what it is and what it must remain. Music unifies and inspires. It is the spiritual, patriotic bulwark of our land. The very opening notes of *The Stars and Stripes Forever* fill us with a deep personal significance of the American tradition and what it means to the world. Let us all attend to business and mind our business, undisturbed by needless fears but, at the same time, taking every last care to preserve our national safety. America is greater now than it ever has been in the past. Our personal responsibility in upholding lofty and exalting ideals for the protection of the higher and finer development of the human race never has been so great as at this moment.

Our schools, our churches and our radio stations will provide us with fine, courageous, heartening music, as we cheerfully march ahead in the great work which God has given us to do. There cannot be too much stimulating music to wipe out the toxic pessimism with which a few timid souls view the future.

THE ETUDE has continually pointed out that one of the greatest advantages of acquiring a musical education is that those who have mastered a degree of ability in playing and singing have a means of turning to the art as to a sanctuary in which they are, for the time being, safe from the corrosive thoughts which otherwise might lead to their ruin. When one is absorbed in playing a masterpiece, one cannot think of anything else; his whole being is literally consecrated to the music. All psychologists are agreed that the mental rest achieved in this way is invaluable. We once saw in Florence a painting in which two men and a woman

> were escaping from brigands. They were crossing the threshold of a church portal, beside which a priest stood with upraised arm. Once in that sanctuary they would be safe. Music is one of the great sanctuaries of civilization, to which one may repair with the feeling of safety from the mental tribulations of the time.


> Parents who are now looking into the future should realize that the study of music has become a "must" subject for the child who will confront the great tomorrow. The child who does not have this training and discipline will be seriously handicapped in his competition with those who are in possession of it.

> The word to America now is not to put up the sign "Business as Usual" but of "Business as Never Before"; and when we speak of business in music we mean that every one of us must redouble his efforts to produce greater and finer artistic results, to secure more pupils, and to promote music more enthusiastically. This is our greatest hour of opportunity in music. Grasp it by doing your part every moment of your waking hours,

to keep our national progress upon an even keel. Most of all, let us, who strive for success in our national advance, remember the words of Charles Kingsley when he wrote:

"The men whom I have seen succeed have always been cheerful and hopeful, who went about their business with a smile on their faces and took the changes and chances of this mortal life like men."

> Keep Strong; keep Resolute; keep Loyal! Join in our great Pæan of Liberty for All! June 17th, 1940



THE SHRINE OF LIBERTY The Tower of Independence Hall in Philadelphia, from which the Liberty Bell rang out its message of freedom to the world. The bell now rests in the first floor hallway, directly under this tower.

Youth and Music

## Part Work and Part Play

By

The National Music Camp Choir

raises youthful voices in a psalm of praise in rehearsal for a radio program.

OYS AND GIRLS loved National Music Camp when it consisted of only three classrooms and one upright piano, and when the warmest water around the place was to be found in the two adjacent lakes. That was in 1928, the year of its founding. Now, twelve years later, more than three hundred young people are devoted to this camp near Interlochen, Michigan, which has expanded till it has one hundred and ten buildings, ranging from a large hotel and a stage that seats three hundred to dormitories and practice chambers, eighty pianos, one hundred other instruments, a large radio studio, a \$30,000 music library, 1,000 recorded masterpieces, complete electrical transcribing equipment, and hot water in every tub and shower equipped bathroom!

For one thing, the delightful physical features of the camp have remained the same: five hundred acres of pine woods, two small lakes, crystal clear, invigorating northern Michigan air. And, for another, the aim of the camp's founders has also remained unchanged: to give young Americans a summer workshop where they may develop their talents singly and together. In those two constant factors lie the chief reasons for the camp's growth and following, reasons that outshine any and all of the added embellishments. And so long as they are there, affording opportunities for musical, physical and spiritual

development, there will probably be no ritardando or diminuendo in popularity of the camp.

It all started with the unwillingness of the National High School Orchestra to disband. These young instrument players, who had been brought together from more than thirty states in 1926 and 1927, to play for various educational conferences, wanted to go on doing a splendid job of ensemble playing where and when there was a place and time for more protracted activity. From that point the project developed into a camp suited to their needs, went on till it included young bands and choirs, instruction by distinguished musicians, opportunity to play and sing great works

in complete and well balanced groups under noted conductors, and at length spread out its wings to take in radio, drama and art. Now approximately two hundred high school pupils, one hundred college students, and a few adults, all develop their talents at Interlochen each July and August and in this rustic setting have the recreational time of their lives as well, dancing. picnicking, swimming, boating and playing games. In addition they acquire a valuable skill: how to get along with others-learn there, as the camp director, Dr. Maddy, phrases it, how to take their part in the ensemble of life.

Blanche Lemmon

### Visiting Celebrities

Typical days at camp are mixed in with special ones when the campers go somewhere: or a composer or publisher gives the camp a composition dedicated to Interlochen; or a scholarship is awarded by an outside agency; or distinguished visitors drop in, which happens often-for it seems, as one member facetiously but truthfully said of these noted guests, "The woods is full of 'em!" There are indeed so many of these noted visitors that we must perforce leave out the entire roster of names, and the gifts are so numerous that we have time to tell of only two. The first gift ever presented is a march, Northern Pines, treasured particularly because it was penned for the camp by America's "March King", John Philip Sousa, not long before he died; the other is Samuel Goldwyn's gift presentation last year of the film, "They Shall Have Music." While all gifts are appreciated this last one evoked thrills as well as gratitude. For in this motion picture, as you will recall, the great violinist, Jascha Heifetz, was starred--what a treat!---and he played with a group of talented young musicians-"just kids" like the campers.

National Music Camp student

finds inspiration for modern har-

monies while relaxing on the beach


at Interlochen.

But the thrill of seeing those boys and girls on the screen was but a forerunner to the excitement of seeing themselves occupy that position. When the campers see their picture—for they are to take part in a motion picture this yearyouthful hearts will probably pound and bound and interfere with normal breathing in quite unexpected fashion. But think of the fun of seeing just how a picture is made! And taking part in it yourself! And having the able assistance of two singing stars from Paramount Studios, Allan Jones and Susanna Foster! And having it called "Interlochen"!

The campers have experienced two other thrills in going to the Chicago World's Fair in 1933 and to New York last year to take part in the Fair there. How to transport three hundred campers and two hundred musical instruments presented just a few problems; for, together with food, music, a staff of counselors, a doctor and a nurse, librarians, a stage crew, a dietitian, a cafeteria

supervisor and her assistants, camp executives and baggage, they formed what might be termed a cumbersome outfit to move. But two baggage cars, two buffet cars and seven passenger cars—an entire train, in other words-solved the problems and encompassed the whole, giving seats and cubic feet to everybody and everything. And off to New York they went last year, in this fashion, to give eleven noteworthy concerts in five days.

Each week the Orchestra, Band and Choir broadcast a concert; and that, too, is stimulating, both to do and to hear about by way of the mailbag. This summer, for the tenth consecutive year, the National (Continued on Page 566)



Dr. Joseph E. Maddy conducts the 150 piece National High School Orchestra in the famous Interlochen Bowl.

AUGUST, 1940

**Music and Culture** 

## The Mental Approach to Singing

A Conference with

Jessica Dragonette



### Secured Expressly for The Etude By ROSE HEYLBUT

S INCE THE MECHANICS of singing are invisible, we must master them in terms of our sensations; and the ability to perceive instruction and translate it into terms of physical sensation engages the mind as well as the larynx. For that reason, the mental approach to singing is quite as important as any exercise of vocalization. It would be presumptuous of me to venture a pronouncement as to what others should do, but I am happy to tell of my own approach to singing.

Voice should be the spontaneous expression of one's personality. A great master once told me that voice study may be made the means of discovering the soul forces which, combined with physical energies, make up the personality. When one considers that the voice is used continually, in singing and speaking, to express the most complicated personal thought and feeling, it is amazing to observe the casual treatment it receives. Voice should be an inspiration, and everyone should study it, for reasons of general health, if for no other. But before the singer can attempt musical expression, he must have the tools of his craft under control.

### A Lesson from Nature

The tools of the singing art are many and varied; but it is most helpful to regard them in the light of the single, unified process of singing. One must learn to breathe, to regulate breath, to resonate the tone; but all these necessary functions must be coördinated into the unified process of singing. The whole being must be receptive

and active, if the tone is to have spontaneity.

Have you ever watched a canary sing, marveling at the full outpouring of tone that comes from so tiny an organism? It should be a lesson to any singer, demonstrating that the amount of breath is not nearly so important as the instinctive feeling of what to do with it. As one watches the bird, it will be observed that not only its throat, but also its entire body, thrills and vibrates in its song. That is quite as it should be. The throat gives out the sound, but the entire body sings! I like to think of the singing body as a single large larynx. The breath must play freely through the respiratory tract. The fact that both the voice box and the great supporting abdominal muscles lie toward the front of the body leads to the mistaken impression that breathing is a localized affair. The sooner we correct that impression the better. The diaphragm is attached also to the spine. Thus, the singing breath must vitalize not merely the front of the body but even the entire thoracic cavity. I prefer the expression "full breath" to "deep breath", because the latter encourages an erroneous idea as to the direction it must take. The depth of the breath is not more important than the fulness with which it vitalizes the entire body.

The diaphragm forms the floor of the breathing box. Its action can be felt by taking quick breathes, in and out. Shaped something like an inverted basin, its descent in the center forces out the outer rim, causing an expansion at the waistline. The combination of diaphragmatic breathing and rib breathing (the powerful *latissimus dorsi* group of muscles are attached to the ribs in front, pass around the sides under the arms, and are attached under the shoulders at the back) makes possible the fullest stretch of the lungs, and this is the best approach to breath control.

Another expression that can confuse the singer is "to hold the breath." The breath should not be held. It should be released and allowed to play freely through the body, quite as it does when one takes exercise. Here again it is helpful to turn to other fields for models. Have you ever watched a diver? Does he take a "deep" breath and then "hold" it? Never! He takes a full breath, and adjusts its emission to suit the distance and duration of his plunge. That is exactly what the singer must do. Breath must be taken fully; allowed to play freely within the body; and emitted tonally, to suit the length and intensity of the musical phrase. It is as great a mistake to take too much breath for a short phrase as to take too little for a long one. The mental preparation of a phrase always must come first. Every tone must be heard mentally, before it is sungotherwise there is no bearing true witness to the message of the notes before the singer. The only time the breath is held is when, in rhythmic breathing exercises, we consciously hold it after inhaling, thus forcing attention on the center of psychic and nervous energy, the solar plexus.

### Resonance a Vital Factor

The carrying power of good tone depends on resonance more than on volume of breath. That, precisely, is the secret of our canary. It is a fact that a person of small stature, who resonates tone correctly, can be heard farther than one of larger frame who shouts on force. I am a rather small person, myself, yet I have no difficulty in singing to orchestral accompaniment, in an auditorium seating upwards of eight thousand people.

The secret of resonance is to remember that tone seeks a cave in which to be amplified. If it is not amplified, or res- (*Continued on Page* 556)

HE FIRST IMPRESSION of the New York World's Fair is one of satisfying artistic completeness. The writer, familiar with the Fair of 1939, made these notes for The Etude in May, shortly after the opening of the 1940 Fair. Before the visitor has had time to orient himself among the buildings, before he has made up his mind whether he wants to begin his tour with Ford motors, the Telephone Company's electrical talking boy, the House of Jewels, the Acquacade, or just something to eat, he is struck by an accumulation of sights and sounds that batter against his senses in an invitation to pleasuretrees and flowering gardens; waterways, fountains; gleaming sculptures hidden away in unexpected corners and ranging in subject from the heroic "Four Freedoms" or Paul Manship's "Time And The Fates of Man" sundial, to the bizarre "Fountain of The Atom"; people riding in motor chairs, people picnicking on benches; and over and under and around it all, the throb of music.

Beside seeing things at the Fair, the music lover finds plenty to which to listen. The policy of the Fair is to stimulate mood, and music is used as one of the chief mood creators. Actually, there are three varieties of music at the Fair. In the Amusement Area. the visitor finds regular musical performances, comparable with the best in Broadway theatrical entertainment. Featured here are "The Streets of Paris" and "The American Jubilee", the latter starring Lucy Monroe and with Don Voorhees conducting a thirty-piece orchestra. In the General Exhibit Area, many of the individual displays include musical performances of one kind or another as part of their "shows." At the much thronged Ford Exhibit, Ferde Grofé, the distinguished American composer, leads his Novachord Ensemble in "The Music World of Tomorrow", an entertaining program that arouses interest in these extraordinary instruments, reproducing electrically the sounds of the various orchestral choirs. Other special exhibits that make use of music are the Palestine Building, The Metropolitan Life, The Equitable Life, The Federal Works, and the Temple of Religion. where splendid choir work adds much to the atmosphere.

### Where Music Prevails

Most interesting of all, though, is the musical project carried out by the Fair Corporation itself, quite apart from individual exhibits. The throb of music, that greets the visitor the mo-

Music All Around the Fait

THE KEYNOTE OF THE GREAT WORLD'S FAIR Wiedlander's heroic sculptured figures, "The Four Freedoms", with the symbolic Trylon and Perisphere in the background, make this twilight picture by Hans one of the finest taken at the Fair.

Leonard Warrener



A MAGNIFICENT VISTA James Earle Fraser's sixty foot Statue of George Washington, with the stately United States Building one quarter of a mile distant in the background.

World Radio History

ment he enters, is sent out across the Fair grounds over a Public Address, or loudspeaker, system, with only a few minutes' interval between selections. The programs, broadcast along the Theme Channel (extending from the central Trylon and Perisphere down Constitution Mall to the Court of Peace), are made up entirely of classics and lighter classics. The selections are chosen to fit the mood of serenity that prevails in this setting of fountains and gardens; and care is exercised that the pieces shall suit even the time of day at which they are played. These programs involve an interesting change of policy. Last year, the majority of the selections sent out over the Public Address system were of a distinctly popular nature, and the return to the classics is immensely encouraging. If the better melodies were not also better liked. the change would never have been made. This season, the popular tunes are broadcast along the Amusement Area zone only. The selections here include marches, hit tunes, and musical comedy airs. The music is played phonographically and broadcast from a central point on the Fair grounds.

On the Lagoon of Nations, under a ceiling defined by searchlights and open sky, a nightly spectacle is offered, combining music and ballets with the magnificent visual values of the setting itself. These nightly displays again point to a change in policy that must be entered on the credit side for music. During the 1939 Fair, music's place in the Lagoon spectacles was chiefly that of time keeping accompaniment. The composition of the entertainments was based on color, form, and motion; they were designed to tell a story; and music was used merely as obbligato, to emphasize the changes of lighting and grouping. This year, the policy has been exactly reversed. First emphasis is laid upon music. Musical masterpieces have been chosen for performance, and the forms and colors of the visual spectacle serve as background. Two of the 1939 presentations have been retained to alternate with three new 1940 spectacles, so that the public may have an opportunity to compare these two divergent types of expression.

The spectacles offer interesting variety. Two were specially composed by Robert Russell Bennett. The first, "The Spirit of George Washington", is a dramatic presentation, conveying the spiritual influence of Washington, during and since the Revolution. It opens with the "Call of The Nations", a brief (Continued on Page 568)

**Music and Culture** 

A Story Book Recital By M. Agatha Sister M. Agatha

The object of this recital, which has been tried out in a school with fine results, is to introduce a large number of students, and to give as many pupils as possible "something to do." Its performance length is approximately forty minutes; but this depends very largely upon the number of pieces that have been introduced.—EDITOR'S NOTE.

### Cast of Characters

Alice-A little girl who doesn't like to prac-

Fairy—Who tries to teach Alice a lesson.

Other characters who help with the lesson: Betty Blue, Cinderella, Red Riding Hood, Snow White, Ming Low, Wing Foo, Sing Lee, Farmer's Wife, King Cole, Fiddlers Three, Mother Goose, Queen and Knave of Hearts, Little Bo Peep, Mistress Mary, Goldie Locks, Raggedy Ann, Jack and Jill, Jack Be Nimble, Boy Blue, Mr. and Mrs. Jack Sprat, Curly Locks, Polly and Sukey, Lucy Locket, Kitty Fisher, Mrs. MacGreggor, Mother Hubbard, Polly and Molly. Mrs. Peter Pumpkin Eater, and Little Miss Lily.

(All pieces played will be selected from the appended list.)

ALICE (entering with an armful of school books): Mother! (Flings books on table, hat and coat on davenport; listens, says louder): Mother!! (Looks puzzled; listens; goes to door at left and calls upstairs): MO-THER!!! (Still no answer; walks back to table. Suddenly—): Oh that's right. Mother told me she would not be here tonight and that I was supposed to practice. I suppose I might as well get it over with. (Gets clock; sets it on piano; gets out music; bcgins to play very loudly and badly; scales, exercises, new piece; keeps jumping up to look at clock; plays Peter Pumpkin Eater, and other similar pieces.) I'll see if I can play my recital piece.

(Plays correctly.)

Oh, I hate to practice.

(Gets up; goes over to table, picks up book.) I think I'll read a while and then I'll feel more like it.

(Reading title.)

"Nursery Rhymes." I wish I were Little Bo Peep, or Jack Sprat, or—or someone who didn't have to play the old piano.

(Picks up another book.)

"Children of Many Lands." It doesn't say in our Geography that the children in China have to practice.

(Takes book, "Snow White", and goes over to davenport; reads a few lines aloud, looks at pictures and gradually falls asleep.) (Enter Fairy.)

FAIRY: Poor Alice! You are mistaken. There

are many who love to play the piano.

(Slowly backs out door. Alice awakes as Fairy disappears.)

ALICE: Why—why, I'm almost sure I saw a fairy just now.

(Enter Betty Blue, limping and crying.)

BETTY BLUE: I've lost-my holiday shoe.

ALICE (going over to console her): Why you must be Betty Blue.

CINDERELLA (entering) : Did I hear someone say she lost a slipper? I did that once.

ALICE AND BETTY: Cinderella!

CINDERELLA: I had a wonderful time at that Ball. I can still hear the music. It went like this. (She plays a piece.)

ALICE; I didn't know you could play.

CINDERELLA: I had always wanted to play and now that I am a princess, I have a beautiful piano to play on.

BETTY BLUE: I practice every day too.

ALICE: Oh, Betty Blue, please play a piece for me. (*Betty plays.*)

ALICE: That was lovely.

CINDERELLA: Come, Betty Blue. I'll help you find your shoe. (To Alice) Goodbye.

ALICE: Well, they do play the Piano! (*Enter Red Riding Hood*) Oh, hello, Red Riding Hood. Are you on your way to see your Grandmother?

RED RIDING HOOD: Yes, but I'm not afraid since the old wolf is dead. I did get caught in a rain storm once. This is the way it sounded.

(She plays.)

SNOW WHITE (entering as Red Riding Hood finishes): That's Rain in the Woods, isn't it? I know because it is the same woods that the dwarfs live in.

RED RIDING HOOD: That's right. Now, Snow White, play a piece for Alice, and I'll wait for you.

(Snow White plays. As she finishes, a noise is heard outside with crys of "Help! Help!")

RED RIDING HOOD: Oh, come quick, let's go! It may be another wolf.

SNOW WHITE: Or another wicked queen!

(They run out. Three Chinamen run in followed by Farmer's Wife with knife. She has hold of last Chinaman's pigtail.)

CHINAMEN: Help! Help! She thinkee we thlee blind mice.

ALICE: Oh please be careful! Here, give me that knife.

MING LOW (bowing profoundly): Thankee! I play a piece for Missie.

(Plays. While Ming Low plays, other two Chinamen whisper together.)

WING FOO: We play too.

(They play duet, Wing Foo.)

ALICE: Thank you. Now Mrs. Farmer, I'd like to hear you play.

MRS. FARMER: Well, I'll play about the three blind mice.

(As she comes to the piano the Chinamen back away and, when she is not looking, they slip out.)

ALICE: I could just hear those three big chops at the end. Here is your knife, but please be careful.

(Exit Farmer's wife.)

I wonder if I am going to have any more company. (*Picks up "Nursery Rhymes.*" *Reads.*) Old King Cole was a merry old soul, and a--

(Enter King Cole, followed by Fiddlers.

All carry violins.)

KING COLE: Did I hear my name?

ALICE: Why, King Cole, can you play the violin?

KING COLE: Yes. You see, after hearing my Fiddlers Three so much, I decided I wanted to play too.

ALICE: I have a piece about King Cole. Do you think you could play it?

KING COLE: We can try.

ALICE: But it's a duet. Who will play it with me?

KING COLE (looking around. Sees Mother Goose who has just come in): Perhaps Mother Goose will help us out.

(They play.)

ALICE: Now that was real nice, I think. Who is the Queen of Storyland?

(Heard outside: "Bring back those tarts!" Knave laughs.)

KING COLE: If I am not mistaken, the Queen of Hearts is right outside.

(Knave runs in followed by Queen. When Knave sees King, he quickly gives back the tarts.)

KING COLE: Here you two! Stop your quarreling and play a piece for Alice.

ALICE: Oh please do. Here I'll hold those tarts and they'll be perfectly safe.

QUEEN: Well, don't let the Knave get them. (Queen and Knave play duet.)

KING COLE: We must be on our way, but I'm sure Mother Goose will call some more of her

children to play for you. Goodbye.

Mother Goose (goes to door and calls): Little Bo Peep, Mistress Mary, Goldie Locks.

(They enter bringing Raggedy Ann.)

GOLDIE LOCKS: Raggedy Ann was playing with us so we brought her along.

Mother Goose: That's fine. (Calling again.)

Jack and Jill! (No response.) (Jack and Jill running in. Jack falls down and

Jill on top.)

MOTHER GOOSE: Oh, did you hurt yourselves.

JACK (rubbing his head): I don't think so. MOTHER GOOSE (calling): Jack Be Nimble, Boy

Blue, Mr. and Mrs. Jack Sprat, Curly Locks, Polly and Sukey, Lucy Locket and Kitty Fisher.

(All come in but Boy Blue.)

Where is Boy Blue?

JACK BE NIMBLE: I suppose he is asleep again. Shall I go wake him?

Mother Goose: Thank you Jack. (Jack goes out) Now I want you to play for Miss Alice.

LITTLE BO PEEP: Oh, may I be first?

(Mother Goose nods and, while Bo Peep plays, she gets some knitting out of her bag, sits in a chair near the piano and supervises the program. Alice stands near her.)

MISTRESS MARY: Goldie Locks and I know a duet. (Continued on Page 558)

## Hill Billy and "River" Songs at Their Source

Notes of an Active Collector in Discovering American Folk Songs

By Sidney Snook

E ASKED FOR SONGS. Antique collectors are a zealous lot. Stamp collectors are given to frantic appeals. Collectors of old bottles grow ecstatic at the sight of another old bottle, and collectors of firearms are ready to do battle with all comers for the sake of an ancient weapon. But the gathering of old songs is by far the simplest and one of the most satisfying forms of the collecting mania. The only requirement is to find somebody who knows a song, the particular kind that happens to be desired, and will sing it for you.

Obviously, the first move of one wishing to collect Kentucky mountain ballads is to find a horse. An automobile will not do, for one must needs go up and down the branches and across "yon holler." Or, if he wants to garner the pic-

turesque tunes sung by the roustabouts on the river boats in the golden era of steamboating, he must haunt the levees of the river towns and make friends of all the old rivermen.

### The Hunt Is On

Up in the Kentucky mountains we soon were hearing the "song ballets", telling their tales of high adventure and tragic love, which have resounded in the hills since the day the grandmothers and grandfathers, and greatgrandmothers and greatgrandfathers, of the singers came over from England and Scotland. In the river towns we heard the lusty tunes that rang across the water when the laden packets, gay and proud and with a clang of bells, cleared the harbor at Nashville, Cincinnati, or Paducah, or some other early river port.

"Maybe old Tom Turner knows some"; or "try Aunt Sarah Allen; she might sing for you—" "And where does Aunt Sarah live?" "Hit's about three miles up the next draw\_\_\_\_"

It would prove to be six or eight or ten miles, but that did not matter. If they said Aunt Sarah or Aunt Somebody Else might be persuaded to sing the old songs,

An old Kentucky mountaineer-the

"dulcimer man"—who played accompaniments to the "song ballets"

on the instrument he had made.

then she had to be found as soon as possible. There were long mountain miles to be covered, but there were long midsummer days in which to do it. It meant long walks and long rides through the rocky creek beds and around mountainsides; but there was always an unfailing hospitality and

a real interest awaiting in the little mountain cabins at the end of the trail.

"Howdy", called from the gate, was greeted by kindliness and a hearty invitation to "light and come in." "Want us to sing? Yes, Ma'm, we know the old ballets." And soon they would be singing with a will.

Often the neighbors would all gather around. Word of the "goings-on" had been spread the grapevine way. If one person failed to remember all the verses of a certain song, which, perhaps, he had not sung for many years, then somebody else would strive earnestly to help him out. Time meant nothing in the passage of the long, drowsy afternoons. The little group would assemble quietly on the tiny front porch. often as many as twelve to fifteen, and sing together.

There was solemnity, but there was no embarra.sment.

no restraint, little protest. None of the hesitant deprecation which says, "Oh, I can't sing. I'm no singer. I have no voice." Nothing at all like that. Whether or not they had a voice made no differ-



(Above) The Nashville, Tennessee, Levee in 1864 with a line of Cumberland River packets taking on freight. Among the old steamboats at the landing are the Mercury, Palestine, Lizzie Martin, and Revenue. (Left) Captain John Carroll, singer of river songs, who, at 88 years, is the oldest living steamboat pilot on the western rivers. On the river since boyhood, he is still at the wheel of boats going up the Cumberland River.

ence. Perhaps it was just a sing-song monotone, a sort of rhythmic moan.

When it was noontime or suppertime, the invitation would be given readily, "come in and eat." There would be two extra plates on the table for the meal, which consisted usually of hog meat and combread and green

beans and, maybe, tomatoes or corn. The two guests and the men of the household would sit down and eat. The women would eat afterward. Two strangers—"furriners", if you please—dropping in from some far place, was not in the least disconcerting in the mountain home.

In countless verses, with repetition of words and slight variation of tone, they would tell the tale of some fair damsel and her knightly lover. Usually they would end on a note of tragedy with the noble hero and lovely heroine buried in lonely graves. A thread of melancholy was woven throughout most of the songs, but occasionally there would be a sparkling tune of the "play parties" that rippled and danced like a mountain branch in fair weather. Soon the unhappy Barbara Allen and Fair Elinor and The Turkish Lady were looked upon as our familiar friends, so often were their stories heard in song.

A bare, unpainted little frame building that served as postoffice and general store was tucked away in a hollow at the head of a creek. One morning a group had come in for mail and provisions. Certainly, if people will sing, they can sing at the general store and postoffice "up the hollow", as well as at any other place. Presently they were singing, these men and women of the hill country, gathered around the porch steps. All joined in while their "nags", bearing saddlebags laden for the ride back home, waited patiently and switched flies in the summer sun. Nobody minded having his picture taken.

### A Mountain Minstrel

Then we found Aunt Jane Miller. It seemed everybody knew Aunt Jane. They would always say, "Aunt Jane knows all the old time songs." She lived "up the creek, (*Continued on Page* 555)

### **Music and Culture**

T WAS DURING THE RETREAT FROM MONS in the First World War. One British regiment, worn out by weeks of constant fighting, collapsed in the square of St. Quentin, too exhausted to care if they were captured. Lieut .-General Sir "Tom" Bridges knew that the advancing German army was just behind them. Yet

it seemed impossible to rally the men, practically unconscious from fatigue.

Facing the square was a deserted toy shop. In a few minutes Sir Tom appeared, a toy drum slung about his neck and a shrill penny whistle clamped in his teeth, playing The British Grenadier and Tipperary with gusto. He marched around the square playing for all he was worth. Weary heads began to lift wonderingly from the cobblestones. As the soldiers sat up Sir Tom's trumpeter distributed the shop's supply of mouth organs. In ten minutes the regiment, weariness forgotten, was up and playing Tipperary. Their vigor restored by music, they marched away, whistling gayly and to safety.

Music can accomplish wonders in almost any situation. It can stimulate the most apathetic individual. Jungle music is being used in a New York psychiatric ward to solve the inner difficulties of so-called problem children. Dr. Lauretta Bender and Miss Franziska Boss, an exponent of the modern dance, found that the use of the tom-tom, drum and gong, and other primitive musical instruments, in Bellevue Hospital, had successfully stimulated children into spontaneous dances during which many of their inner problems were solved.

### A Road to the Mind

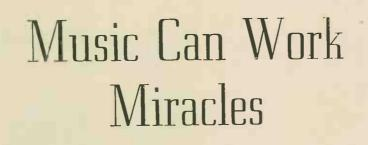
It has been found that vibrations of percussion instruments provide a stimulus for overcoming inhibitions in the children and are a decided help in provoking reactions and reënforcing them when they start to appear on the platform. Music thus provides an insight into the working of the child's mind and brings its conflicts to light where they may be studied and the proper readjustments made.

Also at Bellevue, Iso Briselli, Russian violinist, gave a most interesting recital. He was playing to the inmates of the psychopathic ward. He had been yearning to play to such an audience since he discovered that music soothed his stricken mother when sedatives had failed. The New York Hospital Musical Committee gave him his opportunity. The performance led off a series of experiments to evaluate music's effects on the emotionally unbalanced.

Under the magic of Briselli's music, the faces of Bellevue's "semidisturbed" women assumed calmed expressions. Some swayed to the rhythm. Others tapped the time with their feet. A few sang. They were all happy. Their emotions were soothed and they felt inwardly satisfied.

A very interesting evaluation of the effects of

music on the mentally unbalanced was conducted by Dr. Earl D. Bond, in Philadelphia. His patient was a young woman of twenty-nine, who suffered all sorts of aches, pains and other distressing symptoms, mostly of mental origin. She was interested in music. She was taught to sing and to play the violin. The more interested she became in music, the greater was the improvement in her mental health and her physical condition.



Why "Singing in the Bath tub" is Good for Your Eqo

Dr. Edward Podolsky

Who Has Made Wide Research in Musical Therapeutics

After a year of musical treatment her mother wrote, "It is wonderful to see the change in a year. Instead of wandering pitifully about the house with a hot water bottle for her pains, she is busy every minute and cheerfully trying to help others." The patient herself remarked, "I am growing happy from the inside. I think I begin to manage my emotions instead of allowing a stampede of forces within. I am alive with ambition."

#### A Boon to Humanity

"Music gives one a moral uplift," is the belief of Bruno Walter, world famous conductor. Singing, he believes, is a wonderful exercise for the emotions. A community sing is a good way to get over petty troubles. The benefits of music are by no means limited entirely to the performers. It draws the audience into the same magic circle, whether it numbers five or five thousand. They are swept away by the same wave of harmony and raised to the same emotional heights. Under the magic of music our personalities go through a sort of dissociation which results in their fusion into a single entity. Music, carrying us away irresistibly like a powerful stream of love, breaks down the barriers that have grown around each

individual. The human soul, condemned to dwell within itself as in a prison cell, is suddenly transported into the sublime regions of music, and enters into an uninhibited relationship with the rest of the universe.

Singing is always beneficial, whether done in groups or in the bath tub. Singing in the bath tub has, lately, attracted the attention of musicians, psychologists and physicists. Singing in the bath tub sounds very good because the

hard surfaces reënforce even the feeblest sounds and make them sound magnificent, say the physicists. Singing in the bath tub is also good for one's ego, say the psychologists. The unrestricted expression of self increases the ego by achieving a perfect escapist outlet. Everyone should sing in the bath tub. It is good for the soul.

### No Bad Music

Some one once said of pie that there is no such thing as bad pie, but some pies are better than others. This epigram applies just as accurately to music. The right music for you is the music you happen to like. If it makes you feel better to play Just a Song at Twilight on the piano with one finger, then you are justified in playing it. Music is a very personal thing. It can be made to help you over periods of emotional, mental and physical upheavel. Some people forget the troubles and trials of life by playing or listening to Beethoven's "Concerto in C Major." Some enjoy a snappy overture, like "William Tell" or "Poet and Peasant" or the old descriptive piano solo, The Charge of the Light Brigade. It takes no great time to find out what musical composition will work wonders for you.

Insomnia may be aided by music. A man has said to me, "If I do not think I shall sleep

I play Schumann's Traumerei." Even if you cannot play sleep may be wooed by listening to recorded musical selections. The music should be soft and lulling. It is all a matter of personal preference, and the wide selection of recorded music, at the present time available, should enable you to find the pieces you can use to woo sleep.

Music is a tonic to the emotions. "If I feel suicidal," a friend said to me, "I like to listen to Gershwin's Rhapsody in Blue. The sheer scarlet of the brass in this composition would lift anyone out of the dumps."

It has been found that music can be used with benefit every minute of the day. All over the world, in civilized as well as in barbarous countries, those who labor love to sing to soften their tasks. Among the peasants and working classes song is an habitual accompaniment to work. There are handmill songs, water drawing songs, and songs that accompany ploughing, planting, mowing, harvesting, fruit packing, and dozens of other duties.

#### An Honorable Lineage

From the earliest times the value of music at the dinner table was (Continued on Page 562)

## Protecting Your Piano Investment

Millions and Millions of Dollars Are Invested in Pianos in America, yet Few Know how to Protect Their Instruments

**E** VERY PIANO OWNER, at some time or another, regards his instrument as an investment. For a while he may see that it is kept in proper repair, even as he would his car. But he loses interest in it, now and again tending to let it fall into disuse, either through lack of proper knowledge regarding its care, or through pressing circumstances. Yet we all—piano owners, listeners,

students, performers and teachers—need continually to be reminded that *If an Investment* Such As a Piano Is a Real Investment Then It Is Worth Taking Care Of.

In recent years it has become more and more the duty of the Piano Service man to educate (or should one say, reëducate?) the piano owner to a few fundamental facts concerning the instrument. These facts can be summarized by asking this question: "Is the ordinary piano really an investment?" To assume that it is, is assuming too much; because the piano owner is unaware of the how and why of the care of the piano. But point out to him that after he has spent anywhere from five hundred to five thousand dollars for a single instrument, he did originally look upon it as any investment; that he expected it to function as a piece of furniture; that he also expected it to act as an educator, and that in so far as it has fulfilled these conditions he still looks upon it as an investment. Then he will see the point. Some one or more of these conditions must have been met, otherwise the piano would not have remained as long as it has in the home. Obviously some point of information is lacking. What can it be?

Once the piano owner is convinced that his piano represents a genuine investment, and he usually does when he buys it, he is then apt to forget the next question which is necessarily implied: "How am I to keep up this Investment and secure the maximum use, enjoyment and pleasure out of it?"

#### A Sermon on Service

This article is written to enable the piano owner to do just that. For it outlines definitely certain steps to be taken regarding the care of the piano, which will enhance its value and life.

In considering the care of the piano, three main topics should be thought of:

1. The Room;

2. The Piano;

3. The Ornaments.

At a first glance the first two may seem thoroughly sensible, the third somewhat funny. But not so. The reason why will soon become apparent.

First, then, the Room. The reader may recall that an ordinary piano contains about sixteen thousand parts; that its two hundred or more strings produce a strain of between fifteen and twenty tons, equal to a crane lifting a modern electric street car off the tracks; and that these parts of the piano become affected at all seasons

Harold J. Morris

of the year. What a tremendous influence the temperature of a room must have on a piano!

Maintain an even temperature (60 degrees Fahrenheit) in the music room during all seasons of the year, if you would keep your piano in order. Seasonal atmospheric change is the real reason why a piano goes out of correct tune; why the keyboard responds sluggishly at times; and why it sounds better on some days than on others.

Again, keep the windows shut during wet days. In damp weather, strings rust, action parts move sluggishly, keys stick, various parts of the action and of cloth bushings swell.

See that all irregular drafts and currents of air inside the room or building are properly controlled and not allowed to circulate too freely in the room. A draft is as bad for a piano as it is for a human being, but the piano can take more draft and stand it longer.

Second, about the piano itself. Three points are conspicuous for its care:

1. The placing of the piano in the room,

2. Professional service regarding the piano,

3. The personal care which the piano owner himself is able to perform.

#### The Center of the Picture

The placing of the piano is most important. Placing a piano in another position of the same room, or in an entirely different room, is often all that is needed to make it sound right. First, do not place the piano where furnace or heater pipes are near, nor beside a steam or hot air radiator, nor alongside hot air registers, nor near an open grate (such as a fireplace or other similar heater), nor near a hot stove, nor finally where direct sunlight will shine on any part of the instrument. This will avoid having heat of any kind cause the varnish to check or blister, the sounding board to crack or various action parts to rattle. Second, select a space for the piano against an inside wall, away from any of the heating apparatus mentioned before. Be sure that air is able to circulate around the instrument by placing it about six inches from the wall(s). This ensures more even temperature, avoidance of "heat pains", and less danger of the various parts of the action "acting up". A piano is made of wood, metal and felt. The continued expansion and contraction of the wood. and occasionally of the metal, naturally alters the pitch of the instrument and changes the tone.

Professional service for the piano is a necessity

today. Consider the piano tuner. Most people have the idea that he is a man who merely tunes the strings of a piano, a conception far from the truth. For tuning the strings of a piano is but one small part of the tuner's task. There are four main jobs which a piano service man must perform to do his job thoroughly.

1. Tune the strings of the piano;

2. Regulate the action;

3. Adjust various parts for tone quality;

4. Clean the entire piano and its parts, as protection against dirt, mice and moths. Yet each piano varies with the actual amount and quality of work required to service the instrument and to put it in first class condition again.

The work of the piano service man is to put the instrument in condition for proper playing. To do this, considerable knowledge, skill and craftsmanship are essential.

### Let Care Be Regular

Every piano should be serviced in these four ways. At least twice a year, and preferably three or four times, depending on the condition it is in at the beginning of each season.

A piano badly out of tune, unregulated, maladjusted in regard to tone and moth eaten in parts, or otherwise subjected to the ravages of mice or dirt is both a source of annoyance to performers, listeners, teachers and students; and bad for ear training purposes. With the advent of the radio a few years ago and now (1940) television, the average musical person has had his hearing immensely sharpened. The result is that out of tune instruments are apt to be kept out of hearing and sight while, rightly enough, the radio and other means of musical reproduction are a resort for whatever music is required.

Moreover, the student should have his instrument, no matter what the cost or quality of the piano itself, in as perfect condition for playing as is possible. Many teachers and students recognize that ear training is really a matter of mind training, and that when the ear is trained to a pitch badly outside the normal one the pitch to which the ear is trained comes to be accepted as the main and correct one, simply out of repeated hearing. Bad habits of listening can be traced in part at least to badly out of tune instruments.

To get rid of these difficulties, have your plano serviced twice a year at least, by a competent piano service man. Request him at least to tune, regulate and tone adjust your instrument. See that the piano is serviced to suit you. Then you will be able to get better musical results all around, and you may even be surprised at your own performance.

The third point concerns the instrument itself and is of real interest to the reader, in that it is the personal care which the piano owner himself gives to the piano. Five important items to be considered are:

1. Cleaning the case and the keys,

2. Dusting the case and the keys,

### **Music and Culture**

- 3. Handling the lid properly,
- 4. The player himself,
- 5. The casters.

Cleaning the keys and the external case can be done quite easily. For the external piano case get a bottle of reliable (trade marked—and do not accept a substitute) piano polish. Follow the directions on the bottle and apply this to the case two or three times a year. To clean (at least twice a month) the piano keys use a clean damp rag, with water only, then apply a dry (chamois) rag. Alcohol injures the black keys and the varnish too. Avoid it.

Dust the keys and the case with a chamois cloth or cheesecloth three or four times a week at least. Keep the top lid of the piano shut while dusting, to keep dust and dirt out of the interfor.

To prevent discoloration of the ivories, keep the lid over the keys open during the day. Close it, at night.

The player himself is, or should be, vitally concerned with the care of the piano. He should note well these two points which concern, first his finger nails, and second his feet. First, keep the finger nails trimmed sufficiently short so as not to make the name board of the piano look as if it had been through two great wars. Observe this simple point and make the name board look better. Teachers and others, who have to use their pianos much, may think of buying one of the celluloid or other specially made for the purpose shields, to be placed over the name board. And, in regard to the feet. If the player has a habit of kicking up the lower board near and around the pedals, get a piece of medium weight cardboard; glue some green or other colored felt to this and hang it over the pedals and next to the board. This will prevent too great damage being done to the lower board. Finally, put pedal feet covers or slippers on the pedal feet. This will prevent players from wearing out the pedals unduly and will preserve somewhat the metallic luster of the pedal feet.

Casters are useful in preventing the piano scratching up the floors. For this purpose use either caster cups such as wooden ones with cork or felt bottoms; or bakelite; or porcelain; or caster insulators such as glass ones (potted or clear crystal glass).

These few personal "chores" done regularly will add greatly to the appearance and sound of any piano. The piano owner who does them may be astonished at the contrast between the simplicity of the remedies and the results, musically and in looks.

### No Corral of Monstrosities

A third topic in considering the care of the piano is that of ornaments. By ornaments are meant small articles placed on top of the piano to make it look "more like a piece of furniture." Now the fact is that a piano in itself is and should be regarded as a piece of furniture par excellence. It needs nothing outside itself to help it become decorative, nor does it require special placing in the midst of other furniture either to hide it away or to show it off.

To those piano owners who insist on putting things on top of the piano this can be said: put only photographs on top, if there must be anything. Be sure these have either very solid frames or else no frames at all. Bric-a-brac, china and all such articles should be kept on a mantel piece or in a china display cabinet.

This leads to the final point concerning ornaments, and it concerns noises generally. Jarring, jingling noises may be (*Continued on Page* 571)

### The Sound Track of Yesterday and Today By Arthur Jeffrey

Y OU REMEMBER HER. Exactly five minutes before the picture started she would march down the aisle, her music under her arm, her chewing-gum already in her mouth. In a moment the light would be snapped on above the piano in the pit and, after a few experimental scales, the "overture" would begin. When the title of the feature was flashed on the screen, the music changed abruptly, and thereafter it followed, in its unique fashion, the action of the otherwise silent film.

Her day is over, but her influence lingers. For the girl who used to pound out the accompani-

## FIFTY YEARS AGO THIS MONTH

MRS. JOHN CURWEN, an eminent English teacher of her day, wrote for the *Journal of Education* of London, and was quoted in THE ETUDE:

"A few only may become fine performers; all, or nearly all, can learn to be good listeners. While we train the fingers to perform, let us train the ear to hear; to observe beauty of *musical* form, color, light, and shade; and then even those who from one cause or another abandon the practice of an instrument will never lose their interest in music as an art, and when they go to a concert they will be able to form a more or less intelligent opinion of the merits of a composition, without waiting for the verdict of the daily papers. . . . .

"It is evident that, to secure this intelligent appreciation of music, we must cultivate all sides of the subject. It has been truly said that a musician must 'hear with the eye and see with the ear.' The child who is practicing sight-singing is learning to hear with his eye, for what he sees on the printed page must be heard with his mental ear before he can sing it; and we must so cultivate his ear that the musical sounds which he receives shall take the form of notation before his mental vision. The musical profession is just beginning to wake up to the necessity of ear training, and an ear-test of a simple kind is added to some of the practical examinations. Such ear-tests are necessarily haphazard and tentative at present, for the musical profession (outside our Tonic Sol-fa kingdom) has not got any system of ear-training, but it is at least a move in the right direction. Ear-training, to be effectual, must begin with the child's first music lessons, and grow with his growth.

"Another necessity to the intelligent appreciation of music is familiarity with musical form, a subject totally neglected in elementary teaching. Yet a little child can be taught from the very beginning to observe imitations of rhythm and melodic sequence, and he will take a far greater interest in a little piece when he knows something about its construction, just as he delights in picking a flower to pieces and learning about its parts. The elements of musical form are far more valuable to the amateur than the elements of harmony, and easier to acquire; therefore, form should come first. When the pupil enters on more serious study, form gives life to the dry bones of harmony, and it is a mistake to postpone it until the student begins to study composition."

ment to the old-time flickers was the precursor of the modern masters who compile the musical scores of today's talkies. Her place is now taken by such men.as Alfred Newman, who supervised the musical score of "They Shall Have Music"; Franz Waxman, who has to his credit the scores of scores of films; and Reginald LeBorg, who has been responsible for the musical sequence of such films as "One Night of Love", "The Great Waltz", "The Certain Age", and, more recently, David O. Selznick's "Intermezzo," starring Leslie Howard and the lovely young Swedish discovery, Ingrid Bergman. In all these men, and the many others who create the musical backgrounds of today's films, the "Girl Behind the Upright" has been reincarnated.

### A Bygone Heroine at the Piano

LeBorg, representing his profession, pays public tribute to this heroine of the silent days:

"She may not have been a virtuoso, and she may have limited her piano selections to the most hackneved old chestnuts, but she must be given credit for having first taught audiences to experience motion pictures with both their visual and auditory senses. She helped them, moreover, to associate the musical backgrounds with the action on the screen, whether she played Hearts and Flowers during the romantic interludes, or the 'Pathetique' for a death scene, and thus laid the foundation for us. By the time the talkies came in, picture goers had learned to expect this musical fillip with their films, and today we 'musical directors' continue in the tradition set by the girl who used to play the Light Cavalry March when the sheriff's posse was closing in on the cattle rustler.

"Of course the art has been vastly advanced since those days. Reputable musicians and composers are employed by all the studios to compile the scores for modern motion pictures. Extensive musical libraries are ransacked to provide the selections, and, if the exactly right number cannot be found, a new one is written to order. Just as in the silent days, however, the musical score is planned to qualify and explain the action on the screen, and to supply the psychological undertones which can be conveyed only by the medium of music."

### Music the Soul of Movies

His contribution to "Intermezzo, A Love Story", is cited by LeBorg as a good example of what is entailed in a modern motion picture score. As the story concerns the romance of a world famous violinist and his young accompanist, music plays an integral part in the action of the picture itself. But, more important, is the background music which underlines with emphasis the plot of the film.

Christian Sinding's famous *Rustle of Spring*, for instance, is the musical motif of the picture, connoting the love between the musician and the girl; and it is played wherever they appear together, thus forming a thread which weaves its pattern throughout the film. On the other hand, the title song by Heinz Provost symbolizes the devotion of the violinist for his wife and suggests the transience of his affair with the younger woman. There are other themes too, all representing various moods and phases of the film, combining to form its musical score.

Yet, with all the modern improvements that have been incorporated into the musical sound track of modern productions, the application of psychology, and the employment of the world's greatest talents, there still remains the ghost of the girl in the orchestra pit, pounding out the phantasmal chords of *O Promise Me*. A NEGRO WOMAN standing on the slave block and holding to her breast a pulpy black bundle of humanity, her twentyfirst child! As she was being bid on by the slave owners, the auctioneer shouted, "We'll throw in the pickaninny!"

It may seem almost incredible but in less than twenty years the "pickaninny", grown into a man, had created a furore in all parts of the world by his playing the piano. Great musicians heard and were amazed and many gave him severe tests of ear and memory, for he was blind and entirely untaught musically. His genius and the exquisite beauty of his playing aroused the admiration of all kinds of people, from the uneducated to those of the highest culture, who were thrilled and amazed at what they heard.


Blind Tom was born May 25, 1849, near Columbus, Georgia. His parents were common field hands of pure Negro blood. Blind from birth, Tom learned nothing from sight, and in infancy he showed little intelligent interest in anything. However, almost as a baby he manifested a strange interest and fondness for sounds, as well as an amazing talent for imitating any sound he heard; and his memory seemed to register anything from long conversations to musical tones. He loved to be out of doors, and the night seemed especially to fascinate him. Thus, whenever his mother failed to lock her door, he would escape and get out, playing about as in the day. Could it have been that when "the harsh noises of our day" were silenced, he heard sounds that did not penetrate to our duller ears?

### An Early Start

His marked musical talent was noticeable before he was two years of age; but it was not until he was about four that a piano was installed in the home of his owner, Gen. Bethune. When anyone played Tom would listen, and it is easy to understand that the melodies he heard. and perhaps some original musical ideas, were being stowed away in his mind to be used when opportunity should come to him. The opportunity came when he escaped from his mother's room in the night. He found the door and piano open and began his first playing. Thus, before daybreak, some one was awakened by the piano. He played on until the family came down at the usual hour. Although the performance (his first) was far from perfect, it seemed mar-

velous to them as they stood about watching him. He played with both hands, using white and black keys.

After this experience, he was given access to the piano. He is said to have played everything he heard, and then began creating his own compositions imitating the various phases of nature



## The Miraculous Case of Blind Tom

The Enigma of the Famous Musical Genius Who Astonished the World

Eugenie B. Abbott

—the wind, the trees, and the birds. It would seem that all nature must have been whispering to him of her beauties, giving him a vision of loveliness unseen and unheard by those who had the full development of human sight and intellect. Someone has said, "There is no art about him. God has given him a guide, but it is a silent one, that of nature herself." When Tom was less than five years old he listened during a severe thunder storm; and as it ended he immediately went to the piano and played what seemed to represent quite clearly the rain, wind and thunder. This was given on his pro-

gram as The Rain Storm. Much has been said and written of his extreme bodily activity. As he could not well join other children in play, and lack of sight limited him to small spaces, instinct would have led him to develop exercises of his own, which naturally would consist of jumping, whirling, twisting of legs and arms. Whatever the cause of the intensity of action carried on throughout the years, it could easily be attributed to a very sensitive, nervous temperament, which must have suffered under the constant giving of concerts and exploitation of him, partially as a doer of tricks, for the crowds to laugh at.

### Tom Takes a Lesson

Tom was nature's child, and lived in a mental world of his own, a world of music. We know the great Beethoven loved the out of doors, and received from nature messages of harmony and beauty which inspired his greatest compositions. To this blind, uneducated Negro also must have come many lovely messages of harmony and beauty; and, from what might seem to be mental darkness, there were haunting memories of beauty which he persistently reached out to receive. This may be illustrated by the following story.

When a girl not yet twenty-one, I went to the old town of Winchester, Virginia, to teach music in a private school. One day it was announced that Blind Tom would give a concert. Great interest was expressed over the approaching event. I was filled with curiosity to hear this Negro, but most of all, to be convinced of his power to imitate any composition; and was hopeful there would be played something quite difficult.

The moment arrived when the invitation was given from the stage for someone in the audience to play for Tom to imitate. The request came for me to play. The choice I made was the Heller transcription of Schubert's *Die Forelle (The Trout)*. As I took my seat at the piano the manager said, "not too long a piece." I told him I would stop when about half way through. As I played I sensed that Tom was reacting to the music in a way that affected the audience with a suppressed desire to relieve themselves in merriment.

The manager again came to me and said, "Go right on." After I finished he announced that, as Tom had heard this composition before, he would ask the young lacy to play something else. I chose one of the simpler Chopin waltzes, which Tom imitated very well. (Continued on Page 564)

## Record Releases of Dominating Interest

Peter Hugh Reed

AGANINI WAS NOT a great composer and his output was limited. His greatest fame, of course, was as a violin virtuoso. But since his "Twenty-four Caprices" are actually lessons in various technical problems, which, taken as a whole, constitute a treatise on his technic, the issuance of these pieces in two album sets was the wisest observation any record company could have made in honor of the recent centenary of the composer's death. Victor makes this contribution with the nineteen year old violinist, Ossy Renardy, as the performer. Renardy, who specializes in the playing of Paganini's compositions, gives highly commendable performances of the first twelve Caprices (album M-672). There are recorded examples of more remarkable renditions of a couple of these, such as the A minor No. 5 and E major No. 9, by the more mature artists, Primrose and Szigeti; but this fact need not detain the violin student interested in the series as a whole, for Renardy has given admirable performances. The album of the second twelve Caprices was not at hand when this review was written.

Paganini's "Grand Quartet in E major", issued by Royale, also as a centenary gesture (set 27), hardly represents the composer in a favorable light. Reminiscent of Rossini and Schubert, the music is lacking in distinction and originality and is far too redundant for its own good. As a novelty it may find some appeal. It is excellently performed by the York String Quartet, although not entirely satisfactorily recorded.

Honoring the centenary on last May 7th, of Tschaikowsky's birth, Columbia has issued a new recording of the master's "Fifth Symphony"; and both Columbia and Royale have issued recordings of his "Quartet in D major, Op. 11." Tschaikowsky's "Fifth Symphony" is perhaps his most popular. It is a work that, according to many writers, embodies a program in which the "tread of an inexorable fate" intrudes upon all four movements. The late Philip Hale contended that it awakens in the listener "the haunting, unanswerable questions of life and death that concern us directly and personally." Rodzinski, conducting the Cleveland Symphony Orchestra, gives an objective reading of this music; he strives to make a universal program out of what is generally regarded as a personal one. There will be those who will contend that his performance is preferable to Stokowski's more highly personalized one. In our estimation, neither conductor has given the really definitive reading, although our preference leans toward the Rodzinski version. As a recording the latter is a magnificent achievement in orchestral reproduction.

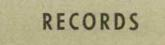
Tschaikowsky's "Quartet in D major, Op. 11", was his first composition to find wide appeal outside of Russia. The youthful exuberance of its outer movements and the poetic sensitivity of its famous Andante cantabile are among its chief attributes. It is good to have this quartet recorded in its entirety—to hear the Andante as Tschaikowsky planned it to be heard. The Roth String Quartet plays this work for Columbia (set M-407), and for Royale the performers are the New York Philharmonic String Quartet (set 33). Neither of these performances does the composition full justice, and both are unevenly played. The newly reorganized Roth Quartet gives a



ARTUR RODZINSKI

more unified performance here than in its recent Haydn set, but while warmer in tonal quality than the more rugged performance of the Philharmonic group (composed of first desk men from the famous New York Philharmonic-Symphony Orchestra), the Roths lack much of the latter's verve and assurance. From a reproductive standpoint, the Roth set is greatly preferable.

Among recent orchestral releases Dvořák's "Second Symphony", as played by the Czech Philharmonic Orchestra under the direction of Vaclav Talich (Victor set M-663), is an eminently worth while composition. It is, perhaps, the most notable and interesting of the Czech master's



symphonies on records. Although the influence of Brahms is apparent in the melodies and harmonies of this music, no one but Dvořák, one feels, could have written it. The performance by one of Europe's finest orchestras (now disbanded) is a consummate one.

There is admirable detailed transparency in Bruno Walter's reading of Berlioz's "Fantastic Symphony" (Victor set M-662). It is not often that we hear this music played with such finesse and sensitivity. Although Walter does not whip up the melodramatic excitement of the latter part of the work, as do some other conductors, he none the less conveys its programmatic implications. In the beautiful, Beethovenish *pastorale* movement, his reading is memorable. The recording, made in France (the orchestra is that of the Paris Conservatory), is excellently contrived.

The Philadelphia Orchestra, under Eugene Ormandy's direction, gives a polished and luminous performance of Ravel's "Second Suite from Daphnis and Chloë" (Victor set M-667). The tonal splendors of this score, one of Ravel's best, are notably revealed by Victor's recording engineers. For instrumental coloring and shimmering nuance this set is one of the best extant.

Liszt's fourth tone poem, *Orpheus*, is a work of romantic ardor. Its poetic lyricism and thematic unity will surprise those who contend that Liszt is only a capricious genius. Inspired by Gluck's opera of the same name, the work depicts Orpheus singing and playing, revealing to "all humanity the beneficent power" of his art. Howard Barlow and the Columbia Broadcasting Symphony Orchestra give an admirable performance of this music (Columbia album X-165).

Arthur Fiedler, conducting the Boston "Pops" Orchestra, plays four novelty waltzes by Johann Strauss (Victor set M-665). Two of these, the "New Vienna Waltz" and the "Cagliostro Waltz", are as irresistible as any of the composer's threequarter time dances on records. On Victor discs 4489 and 4490, Fiedler turns his attentions to some "Austrian Peasant Dances", appropriately playing them in a manner reminiscent of Kursaal and beer garden bands.

Although Benno Moiseiwitsch, with the London Philharmonic Orchestra under the direction of Walter Goehr, gives a technically competent rendition of Rachmaninoff's "Second Piano Concerto" (Victor set M-666), he does not succeed in effacing the memory of the performance of ten years ago by the composer, and Stokowski and the Philadelphia Orchestra. The romantic sentiment of this work found more sympathetic interpreters in the older set; however, those who prefer reproductive superiority will find the Moiseiwitsch performance more satisfactory.

The Busch Quartet plays an early Schubert "Quartet, No. 8, in B-flat major" (written in the composer's seventeenth year), with wholly admirable expressiveness (Victor set M-670). Not one of Schubert's greatest chamber scores, there are, nevertheless, enjoyable sections throughout, especially in the tender slow movement and in the sparkling *finale*.

Chopin's Berceuse in D-flat major, Op. 57 is a shimmeringly ornamental piece of tonal poetry. It is played with rare fluidity and nuance by Alexander Brailowsky (Continued on Page 576)



Allan Jones as a Grecian lover sings to Rosemary Lane in "The Boys from Syracuse."

IDSUMMER SEES an important innovation in the field of motion picture musical comedy. The film is Deanna Durbin's "Spring Parade" (Universal), and the innovation is the use of a musical comedy written especially for the screen, without previous presentation on the stage. While motion picture music has progressed in quality and value along with the improvement in camera and soundtrack technics, Hollywood never has had the courage to produce an untried light opera. The films of this type that have been made-"Desert Song", "Naughty Marietta", "Rio Rita", "New Moon", and "Irene"-all were adapted for the screen from successful stage productions. "Spring Parade" pioneers a field that should be rich in promise.

Universal producer Joe Pasternak is responsible for the innovation. Miss Durbin has completed seven pictures, all built around the young star's person, with music playing an incidental rele. Now Mr. Pasternak wanted a vehicle where music and star could share the honors. About this time, Adolf Hitler marched into Vienna and a certain Robert Stolz marched out. Mr. Stolz is responsible for the success of fifty-two foreign screen operettas, and his "Zwei Herzen in Drei Viertel Takt" ("Two Hearts in Waltz Time") took America by storm, Looking for a new home and new opportunity, Mr. Stolz found Hollywood and Mr. Pasternak; looking for new musical material, Pasternak found Stolz.

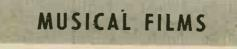
To Robert Stolz Mr. Pasternak brings the finest technical achievements the composer has ever had the good fortune to command. In a recent interview he expressed the opinion that American orchestras have the finest instrumentalists in the world; he can "hardly wait to get his hands on the baton." To Mr. Pasternak, Robert Stolz brings a solid background of distinguished musical achievement. At the age of seven Stolz was touring Europe as a concert pianist. At twenty he had won his spurs as a symphony conductor, a career which he continued when he began the composition of lighter music. He has been for many years, an annual guest conductor with the B.B.C. Symphony Orchestra in London;

and in Europe he ranks, as a conductor, higher even than as composer. In addition to his fiftytwo film musicals, Mr. Stolz is the composer of thirty-eight stage operettas, including the successful "Wild Violets", which ran for four hundred performances in London (and which may be seen on Broadway in the fall), twelve hundred popular songs, a sizable number of suites and orchestral works, and one grand opera, "Roses of The Madonna."

Most of the music for "Spring Parade" was written in Paris, but the score was completed in New York. Henry Koster, who worked with Stolz in his foreign screen operettas, will direct as he has most of the Durbin films. Formation of the Durbin-Stolz-Pasternak-Koster quartette assures an auspicious début for original screen operetta in America, and, with a composer as prolific as Mr. Stolz in the vanguard, the future of this new and interesting form of screen entertainment looks immensely encouraging. Anyone who remembers "Two Hearts in Waltz Time" (and who can forget it?) will want to give Robert Stolz a hearty American welcome.

Another, and purely American, popular musical art form reaches the screen with the presentation of "The Boys from Syracuse", Universal's screen version of the Rodgers and Hart Broadway musical hit, which is based (very lightly!) on Shakespeare's "A Comedy of Errors."

Richard Rodgers and Lorenz Hart, together with George and Ira Gershwin, Cole Porter, Irving Berlin and a few others, have raised the level of popular music to the status of an American art. The Rodgers-Hart score for "The Boys from Syracuse" is considered the best of a long line of successful stage musicals, among them "Babes in Arms", "I Married An Angel", "I'd Rather Be Right", "Dearest Enemy", "The Con-necticut Yankee", "Too Many Girls", and "Higher and Higher." In addition to the songs from the stage production (among them the popular This Can't Be Love, Sing for Your Supper, Falling In Love With Love, and the comedy tune,



He and She), Rodgers and Hart have composed two new songs for the motion picture version. One of them, The Greeks Have No Word For It, is sung by Martha Raye, with a chorus and ballet in the background. The other, Who Are You? is

sung by Allan Jones and Rosemary Lane. Besides Allan Jones, Martha Raye, and Rosemary Lane, the cast includes Joe Penner, Irene Hervey, Charles Butterworth, Alan Mowbray, Eric Blore, and Samuel S. Hinds. The picture is directed by Edward Sutherland, with musical direction under the baton of Charles Previn.

The motion picture career of William Holden is progressing along instrumental lines. In "Golden Boy" Holden played the violin. In Wesley Ruggles' production of "Arizona" (Columbia Pictures), he lets go on the banjo; and Holden's performance on that lusty instrument will be



William Holden accompanies himself on the banjo when he serenades Jean Arthur in Columbia's new musical picture "Arizona."

no mere stage property. He has long been at work acquiring technical mastery of the twanging strings, and has taken as his own the typical pioneer song of Civil War days, Betsy from Pike.

According to Morris Stoloff, head of Columbia's music department, Betsy will, in all likelihood, lilt its way through the picture as theme song, winding like a brilliant thread through all the multifarious musical material created (and unearthed by laborious and accurate research) for the film.

His work on the musical score of "Arizona" is one of the most interesting assignments Mr. Stoloff has had in his four years with Columbia, during which period (Continued on Page 569)

# The Etude Music Lover's Bookshelf B. Meredith Cadman

### FOR THE WELL-TEMPERED PIANO CHILD

Music in the Home

Your grandfather's grandfather had a spot in his education which was probably skipped in your bringing up throughout the years. He was regaled with precious precepts. What is a precious precept? Solomon knew all about them, but he called them proverbs. Down through the centuries it has been the habit of men of all lands in all tongues to crystallize their common sense into little thought nuggets. Plutarch used to say, "He is a fool who lets slip a bird in the hand for a bird in the bush." Cervantes doctored that up to read, "A bird in the hand is worth two in the bush." Ben Jonson repeated it in "Volpone", and thousands of people have repeated it since then right down to Sigmund Spaeth, who jovially says it in music, and Tony Sarg, who merrily says it in cartoons (in two olors) in a new book called "Maxims to Music." Some smart somebody put these two livelyminded men to work upon this unusual juvenile volume. First there is the cartoon, then a comment in text and then a musical setting of each maxim to some widely known melody. This is surely a far more agreeable and civilized means of impressing the wisdom of these venerable and revered maxims upon the jittery youngsters of today than having them copy them over and over again in a dreary classroom on a germ varnished slate, as did their ancestors.

Whatever you may think about the value of precepts in education, there is no question that these things stick in the youthful mind and may help to steer the youngsters through many dangerous life channels. Understand, the pieces in this book are not designed to be played by the child, but to be played to the child by those who undertake to protect themselves from the surging prodigies of today by keeping them profitably entertained through learning in agreeable fashion the maxims, mottoes and traditional sayings to which many of the parents of yesterday attributed their virtues. It is a charming gift book. "Maxims to Music"

Authors: Sigmund Spaeth and Tony Sarg Pages: 64 (8" x 11") Price: \$2.00 Publisher: Robert M. McBride & Company

MUSIC IN THE DAYS OF GOOD QUEEN BESS

From 1558 to 1625 creative development in England was so great that many feel that never since then has genius soared so high in Albion. Dr. Morrison Comegys Boyd, for many years Professor of Music at the University of Pennsylvania, has chosen to make this copious and fruitful period of sixty-seven years his field for many interesting musical explorations in those gay and treacherous days when two monarchs, Queen Elizabeth and King James, ruled the land.

Elizabeth's father, Henry VIII, was no mean musician for his times, and he was almost as proud as Nero of his gifts, but with more reason, for if we are to believe Erasmus, bluff King Hal, composed a service of four, five and six parts. According to other Italian reports, Henry, in addition to starring as Bluebeard and disposing of most of his wives, was an extraordinarily gifted man, speaking many languages and playing many difficult instruments skillfully.

It is not surprising then that his daughter Elizabeth had strong musical inclinations and studied the art many years with Roger Ascham. Not only did she sing and play, but also, stated by herself, she composed ballets for her corps of sixty musicians.

James I, on the other hand, was not musical. He did, however, give both his sons, Henry and Charles, a good musical education.

Dr. Boyd has dug long and deep in musical archives to produce this scholarly work and his excavations are most effective. More than this, his work is not, like some books of this type, infected with pedantry so that no one but a book worm could possibly be captivated by it. His




DR. MORRISON C. BOYD at the Console of the Cyrus H. K. Curtis Organ in The University of Pennsylvania Irvine Auditorium in Philadelphia, Pennsylvania.

chapters upon Church Music, Madrigals, Songs, Instrumental Music, and Music on the Stage, are revealing. One of the most important chapters in the book is that devoted to the Musical Theory of the age. The book is carefully documented and is a very worthy achievement for Dr. Boyd and the institution with which he is identified. "Elizabethan Music and Musical Criticism" Author: Morrison Comegys Boyd Pages: 363 Price: \$3.50

Publishers: University of Pennsylvania Press

### New BUSONI MATERIAL

La Rassegna Musicale, directed by Guido M. Gatti, presented in its January issue (which was



Any book listed in this department may be secured from THE ETUDE MUSIC MAGAZINE at the price given plus the slight charge for mail delivery.

the first volume of the thirteenth year of that excellent magazine which for twenty-one years was issued in Turin, Italy, under the name of I!Pianoforte) an entire number devoted to Ferruccio Busoni, possibly the greatest of all pianists of Italian birth. The issue consists of eightyeight pages of carefully presented material. The initial article in the series of fifteen is an admirable estimate of Busoni as a pianist, by Alfredo Casella. The cost of each issue in Italian currency is five lire. Busoni admirers will find this work in Italian to be admirable material for reference

La Rassegna Musicale Pages: 88 Price: L. 5

### MUSIC AT THE GOLDEN GATE

Whether you are a New Dealer or an Old Dealer will make little difference when you come to survey one phase of the work of the W. P. A. Music Project in California. We refer to the voluminous mimeographed volumes detailing the history of music in California. This work has been ably done under the supervision of Cornel Lengyel. Ten volumes have been scheduled, the fourth of which, "Celebrities in El Dorado," has just appeared.

In its two hundred and seventy pages, the editorial staff of the Music Project, including some score of participants, have amply proved that they have not accepted government funds without giving something of permanent value in the musical historical records of our country. If this were to be done in each state of the Union, historians of the future could work with far more ease and assurance. The volume is filled with interesting data and biographies about musicians who have appeared in California. It covers the years from 1850 to 1906, as well as lists of prominent visiting musicians from 1850 to 1940. As a reference aid to students, this should be invaluable in the future.

The pages of this unusual work of research reveal many striking and romantic figures. Among them was Eliza Biscaccianti, daughter of an Italian violinist and orchestra leader who married the organist of the famous Handel and Haydn Society of Boston, her birthplace. Eliza was born in 1824. She made her New York debut in "La Sonnambula" in 1847. Her husband, Biscaccianti, inaugurated San Francisco's first grand opera season in 1852 at the (Continued on Page 566)

World Radio History

**B** ACK IN 1936, Mme. Yolando Mero-Irion, chairman of the Women's National Radio Committee, asked the broadcasting industry why there was a definite lowering of the standard of reproduction during the summer. It can be assumed that the inquiry was leveled generally at the many replacements of prominent sponsored hours. It is said that the broadcasters themselves see no reason for the change in program fare in the summer, and that they have spent large sums in surveys of listeners' preferences, to prove that people want the same sort of musical fare all the year round; but it appears the men who sign the checks for the big air shows cannot be convinced.

The question of the standards of summer radio programs is one of those annual conditions, which, as Mark Twain said of the weather, people discuss but never do anything about. Twain's witticism, however, in this case is good only for a laugh; for, while people cannot do anything about the weather, they can help to alter the quality of radio fare in the summer. Proper protests in sufficient proportions from music clubs, educators, radio listeners and musicians should in time convince those who need to be convinced that people's tastes do not change automatically when the leaves turn green, and again when they become brown.

Just because music moves into the open (so to speak) during the summer months does not of a necessity mean that it has to take a lighter form. When we read about melodies chosen especially to "soothe the summer mood", we cannot help but feel that the listener's intelligence is being underrated If we like good music



Alfred Wallenstein conducting a Mozart opera broadcast as seen through the control window.

in the winter, we like it in the summer; if we like popular music at any time, we like it all year round. When we read statements like "Music that soothes—music that satisfies—music for the summer", we are inclined to think that broadcasters are confusing soft drinks with music. Summer or winter, spring or fall, genuine music lovers always like good music.

Judging from comments we have heard, two broadcasts, among the prominent summer replacements, loom out not only as worth while additions to the summer fare, but also as worthy of a sustaining place on their respective networks. One of these is the Columbia Broadcasting

## Music in the Home Music in the Home By By Alfred Lindsay Morgan

Symphony program, directed by Howard Barlow, and heard Sunday afternoons in place of the Philharmonic-Symphony Orchestra; and the other is the Sunday Night Concert, now featuring a symphony orchestra, heard over the NBC-Blue Network. The type of program that Barlow features is frequently off the beaten path and shows an enterprise that many other conductors might do well to emulate.

Interest in the NBC Sunday Night Concert has been heightened recently by the inclusion of a group of distinguished visiting conductors, replacing Dr. Black while on his vacation. The latest of the visiting conductors is Erich Leinsdorf. the brilliant young Wagnerian director of the Metropolitan Opera Company. He will be

heard through September 8th; and for the remaining three concerts of the series Izler Solomon, conductor of the Illinois Symphony Orchestra, will officiate. This Sunday Night Concert, which originally featured Frank Black and his String Symphony, might well continue with that chamber orchestra throughout the year, for Black and his String Symphony was one of the best programs of its kind that radio has sponsored.

A replacement, which originates out of the idea that summer listeners require a different type of show, is the Ford Summer Hour (Sunday nights) featuring Jessica Dragonette, James Newill, and Leith Steven and his orchestra. The show is a good one with cleverly devised programs; one that may well find a permanent place on the airways. Although it probably does not replace the Ford Symphony Hour for the many who follow that program regularly,

it undoubtedly attracts an equally large number of listeners. For audiences vary, and well they may. Miss Dragonette is a definite radio personality and a gifted singer, and her contributions to the program are always enjoyable.

Replacing the regular sponsored Saturday morning broadcasts of various musical conservatories, Columbia recently has introduced a new series which deserves to be heard at a more ad-



World Radio History

vantageous time of day, as well as to be carried on through the winter. We refer to the broadcasts of the Dorian String Quartet (11:05 to 11:30 AM, EDST) and Vera Brodsky, the pianist (11:30 AM to 12 Noon, EDST). The Dorian Quartet specializes in the performance of contemporary works, and its playing has been widely praised for its precision and fluidity. Vera Brodsky, turning her attention, during recent broadcasts, to the piano works of Brahms, has given further evidences of her sound musicianship.

It looks as though Deems Taylor's brand of music chatter is just what the radio public wants, for the noted composer, critic and author has been reappointed as intermission commentator for the New York Philharmonic-Symphony Orchestra broadcasts this coming season. Taylor first became the intermission commentator with the opening of the 1936-37 season, and since that date with one exception, has spoken in every broadcast—one hundred and nine talks in all. Taylor's informal, somewhat confiding, manner has won him praise from listening millions in the Americas and overseas. His style has been called thought provoking, and it has considerably influenced radio commentary.

"So You Think You Know Music", the Columbia Network Musiquiz (heard on Sundays 2:35 to 3:00 PM, EDST) observed its first birthday in early summer. Overflowing with anniversary spirits, Ted Cott, its youthful and facile master of ceremonies, gave out some interesting statistics about the program for the first year. In the first place, Mr. Cott wants it known that the one hundred and ninety-six contestants who took part during the first year have a right to think they know music. No less than 67.7 per cent gave correct answers to Cott's questions. Dividing the participants into three groups, the following are the respective music quotients: Laymen, 61.9; popular musicians, 68.8; classical musicians, 72.3. "Women," Cott says, "outnumbered seven to four by men, outscored the men, six to five. Of the entire number of correct answers, 52.3 per cent, the highest, was given by the classical musicians. But check this off to just plain John Music-Lover: the highest number of perfect scores was rung up by laymen, who got six. Only four professionals hit the mark, three of them being opera singers and the other the pianist, Moriz Rosenthal." The contestants ranged in age from six to seventy-eight.

At the end of its fifth season on the air, the Cincinnati Conservatory of Music conducted its annual poll for request selections to fill its season end broadcasts. The results were most interesting. It was found that the "Fifth Symphony" of Beethoven still remains the indisputable favorite of all symphonic works. (Continued on Page 568)

## Making Practice Produce

A Nine Months Program Designed to Compel Results

<sup>By</sup> Bradwell Clarke

THE CHIEF AND MOST IMPORTANT activity in the development of musical accomplishment is practice. No amount of musical study can make up for a lack of musical practice. For musical ability is essentially the expression of musical art rather than a knowledge of it. Knowledge, experience and understanding are all, of course, desirable; but trained facility of execution is the very basis of musicianship.

So it behooves the earnest teacher of music to know something of the physiological and psychological processes involved when continuous daily practice is being established as a lifelong habit. Waste of time and effort in the practice habits of the average student is widely current, and in many cases mistakes of procedure, which practically nullify all possibilities of musical achievement, are allowed to enter in or are even introduced. Also this is one of the fundamental reasons behind the desultory practice and lack of interest on the part of pupils that so plagues the teacher. For human nature unconsciously senses useless efforts, as a consequence of which the fires of enthusiasm have nothing upon which to feed.

Long ago physical culturists learned that long continued repetition of light or non-concentrative (that is, non-attention demanding) exercises were worse than useless. For they not only produced no real development but actually proved a drain on the present level of constitutional strength. Similarly the old fashioned educational practices of mere repetition of studies, notably the memorizing of poem after poem, as a means to intellectual development had to be abandoned as non-productive of the ends sought. It is finally becoming understood that all physiological development, and psychological too (which is but a realignment of the physical cells of the nerves and brain), is predicated on conscious or attention-demanding practices.

### What is Practice?

Practice in music means the cultivation of skill and facility of bodily execution in the production of music. It is the very wonderful process of converting conscious, deliberate, attention-demanding, and usually slow physical movements, into subconscious, automatic and often highly speeded actions. It is a process by which we make use of the remarkable automatic habit function of the body. This function is resident in the involuntary nervous system, over which we have no conscious control, its expression being at all times spontaneous.

But there is a way in which our efforts can be amplified through the medium of this "habit" mind. And the word "habit" is the key thereto.

Any conscious movement habitually practiced becomes a habit, that is, an automatic function of the involuntary nervous system. Note the word "conscious" in relation to movement. The habitual practice must be conscious.

If a detail of manual execution, of which the student is only partially conscious, is practiced habitually, only the conscious part will become an automatic habit. This is the explanation of why so many students of music reach only a mediocre skill. They never have cultivated a full consciousness of every movement that they practice. Mistakes in performance indicate unconscious practice of the faulty detail.

Thus it is obvious that the only way to practice is slowly enough to keep, at all times, fully conscious of the movements we are seeking to make automatic habits. Also no more difficulty should be present in our exercises than we can consciously attend to. No effort at speed is necessary! For no physical development occurs during practice, merely from the execution of speed. And development is the reason for practicing.

Consciously directed movements are what produce development. Hence, as soon as an exercise is mastered (in the sense of someone being able to perform it smoothly, deliberately and without effort of attention), the student should move on to a new and slightly more difficult one. Speed is merely intensity of nervous effort and has nothing to do with the production of development. In fact, speed itself is at all times dependent on executional development. Therefore one's efforts very properly should be directed to the kind of practice that produces development. The necessary speed will always be available if full development of the habit function is achieved.

Incidentally this feature of speed has a definite limiting factor determined by the amount of one's vitality. Its ultimate possibilities vary greatly among individuals.

The student's pieces for exhibitional performance should be kept far enough behind the exercises, in point of difficulty of execution, so that the necessary speed for their performance comes without effort.

Summarizing, practice should be slow enough at all times for one to be fully aware of just what movements are being executed, and the exercise should always be simple enough to fall well within the grasp of the attention.

A procedure of training along these lines will lay a foundation of absolutely flawless technic. It will lift the function of execution out of the realm of consciousness on to the plane of the subconscious, the autematic habit mind—freeing the attention for the more important work of

interpreting the "genius" of musical composition. And this brings us to the difference between practice and performance.

Practice is conscious attention to the technic of execution. Performance is conscious preoccupation with the composer's mood or the piece's tonal modes.

### **Practice Periods**

The cyclic periods of growth, as they appertain to the physical organism, have an all important bearing on the amount of time that should be devoted to practice. The recurrent cycle of growth, as manifested in all cellular organisms, is a period of about thirty days.

In any line of application in which results are predicated on development (which is growth), it takes about a month to start the first beginnings and about three months before any real progress is apparent. This explains why the new student seems to get no results at first and must persist in his efforts if he is to make any showing at all. In some nine months from the start, if the application has been steady, the speed of growth is progressing at its maximum. From this point on the rate of development begins to decline till at the end of about two years from the original start, it practically ceases, the maximum development having been attained, in so far as was possible within the degree of the student's endowment. From here on practice merely sustains the state of development or at best varies the facility of its employment.

This law of growth has another phase of manifestation determined by the state of maturity reached in the organism. In human beings maturity is reached at about twenty-eight years of age, and a student who is not yet mature, if he continues his application, will have, in addition to his two-year foundation, the added growth endued by the years necessary to the completion of his maturity. In other words a ten year old student will go much farther in five or ten years of study than will a thirty year old one; though at the end of the first two years of study, the thirty year old person will show infinitely more accomplishment, because of the fact that he has much more natural endowment at that age to work on, than has the ten year old.

### Timing the Practice

The length of time to practice is also of great importance. In the early stages of study, when intensing of effort (concentration) is practically nil, twice a day is none too often. From a half to no more than an hour each time is sufficient. The guide to this is fatigue, as no development is possible after such a condition sets in. Later, as the power of intensive application increases, the time should be reduced to a single daily period of one to two hours.

After five or six months, a natural division in the application should gradually come about in which a discrimination is made between practice and performance (exercises and pieces). The former are the basis of one's development, the latter the fruit of it. The teacher who uses pieces for development work neutralizes much of the pupil's efforts and also confuses the pupil's grasp of his own progress.

From this point on the exercises should be progressively increased in intensity (by this is meant more difficult to master) and the time of practice shortened. More development can be gained from short practice of hard exercises than from long practice of comparatively easy ones. For it must be remembered that it is the employment of the consciousness rather than the manipulation of the fingers that stimulates (*Continued on Page* 556)

T MAY SEEM STRANGE and even fantastic to make the assertion that chords in music bear a very close relationship to human personalities. Yet this idea is the underlying reason for which music is recognized as being a vital, warm, pulsating language. This is why music is, perhaps, the most nearly human of all the arts, the most sympathetic, most understandable, and the most universal mode of emotional expression, having no specific nationality but having a universal appeal. In other words, music is a human as well as a spiritual food, for which people do hunger. Just as we note the spirituality of this expression, music, so is it also natural for us to compare and parallel this art with human elements or traits of character as we understand and observe them. Chords, then, which comprise music (and, for that matter, even single tones, whose number of vibrations characterize them) retain and maintain their individualities as do human beings. Thus we hear the expressions "key color" and "chord color." Color in this use is understood to denote quality. They might be termed (and aptly) "key personality" and "chord personality."

In analyzing triads, it is interesting to note the various personalities represented.

A major triad would seem to express definitely a fact which is not to be disputed. Perhaps, then, this is an individual who is sure of his position without being too selfassertive.

A minor triad may appear to be a trifle in doubt as to the authenticity of his assertion; less positive as to the quality of his power.

A diminished triad is so humble as to be almost inferior in his feeling of unsureness of the situation.

An augmented triad is large, virile and dictatorial. He is self-important and aggressive. His leadership is not to be denied.



In the same manner are seventh chords identified as to color, quality or personality. The dominant seventh chord is a very decisive expression, and one which is so commonly heard as to be pleasantly consonant whether or not it moves into the tonic triad, a progression to which the ear is ordinarily accustomed. It is without doubt, commanding and dominating in a dignified manner.



The diminished seventh chord is equally important but less decisive in its expression of individuality. It is inclined to be a delicate and sensitive person, soft and yielding. Its flexibility is its outstanding feature, as it adapts itself easily and readily to any signature at a moment's notice, because of its many possible enharmonic spellings.

For instance:



These chords are identical to the ear but not to the eye or to the theoretical signature. Their dif-

## Chords Are Personalities



HELEN DALLAM

Helen Dallam

ferent spellings indicate the fact that they are not in the same key. The diminished seventh chord is easy to listen to and to appreciate, its beauty being unexcelled, perhaps, in comparison with its worthy confréres.

The secondary seventh chords are not less beautiful but are perhaps not equally familiar in sound to the average ear. Those which comprise major seventh intervals are no doubt the most expressively but pleasingly dissonant harmonies of all. The tonic and subdominant sevenths in major and the tonic, mediant and sub-mediant sevenths in the minor keys contain major sevenths which are unusually colorful and powerful when used with discrimination. It will be noted that their foundation triads vary. The large seventh depicts an expansiveness not found in minor and diminished seventh chords.



The seventh chords containing minor triads and minor sevenths are more placid expressions than those just mentioned.



But even these seem stronger than those which are made up of a diminished triad and minor seventh.



It is a simple matter to summarize and classify these chords into separate compartments of the imagination, just as one discriminates between persons of his acquaintanceship. Some strongly resemble others and are said to belong to the same family, such as being dominant or subdominant in quality. These families differ from one another, however, so that each steadily and emphatically maintains his individual classification.

One might imagine these various seventh chords as expressing the following emotions:

Major triad and minor seventh (primary): consonant and commanding.

Diminished triad and diminished seventh (primary): delicate and appealing. Sensitive. Major triad and major seventh (secondary): dissonant and dominating.

Minor triad and minor seventh (secondary): tractable and complacent.

Diminished triad and minor seventh secondary): humbly apologetic.

Minor triad and major seventh (secondary): questioning; restless; requiring fulfillment.

Augmented triad and major seventh (secondary): attractively dissonant, depicting power and aggressiveness.

These seventh chords all have natural tendency paths of procedure, which are known as regular resolutions and which sound so natural as to border upon the prosaic if used to too great extent.

The  $V_7$  to I;  $II_7$  to V;  $III_7$  to VI;  $IV_7$  to VII°; VI<sub>7</sub> to II; VII<sub>7</sub> to I and I<sub>7</sub> to IV are regular resolutions. It is interesting and necessary to experiment with every conceivable combination of chords, chaining them together into all kinds of lovely patterns. The results are sometimes surprising to the uninitiated ear which has learned to take for granted certain somewhat monotonous progressions leading safely homeward. Surprises are beautiful and exhilarating. These deviations from the "straight and narrow" are called irregular progressions and they should be used, for variety, nine times out of ten except in the event that an expression of finality be desired, as in a cadence.

There may be a difference of opinion concerning the beauty of the acknowledged dissonant

### **Music and Study**

tonic and mediant seventh chords in the minor mode. In four part writing these harmonies may seem to be somewhat jarring at first; but they are really exciting when used pianistically or orchestrally where they show more lovely character than in four part composition.

The tonic seventh in minor keys is somewhat aggressive because of its major seventh, but it is not so much so as the mediant seventh of the minor, because in the former, a minor triad forms the foundation of the structure whereas in the latter, an augmented triad is the foundation. The second named combination causes an extreme dissonance, but it is beautifully dissonant. The submediant seventh chord of the minor is also a dominating powerful personality, due to the fact that it contains a major triad and a major seventh like its prototypes, the tonic and subdominant sevenths in major keys.

Thus we have represented many traits of character. This so-called portrayal of emotion is caused by the various combinations of triads and sevenths, with the resultant interesting personalities.

Likewise the ninth, eleventh and thirteenth chords may be catalogued as well as the augmented sixth family, the 6+, 6+ and 6+ chords, 4 5 3 3

plus the many alterations possible to all chords. Including all this added material, there is almost no conceivable limit to the vocabulary of music.

After having identified the various triads and seventh chords in the major and minor modes (for these modes do differ somewhat in classification), it is most illuminating as well as gratifying to discover these "old friends" in compositions played and studied.

It is understood, of course, that only harmonizations belonging to a stated key signature have been discussed in this article. Altered chords and those of transitional or modulatory nature have not found place in this short exposition. Only when chords, belonging to the given key, become easily recognized is it wise to discuss those which are foreign to a given tonality. Naturally all of this so called basic material should be thoroughly understood before music analysis is advisable.

No doubt it is true that all imaginations are not fanciful and that perhaps all musicians do not think and express themselves in accordance with the views herein offered; but it may be helpful to some persons who are inarticulate on this subject to crystallize their thoughts into something beautifully tangible as well as tangibly beautiful, rather than to consider music as a stereotyped system of whole steps and half steps and angular lines which must eventually meet at some point or other. Do not try to make them meet.

Music is flexible, not uncompromising. It partakes alike of the spiritual and the human elements. Therefore it should be regarded so if one is to derive the fullest benefits from this most wonderfully expressive of all arts.

### Art Grows With Effort

"Whatever success has come my way, I attribute very largely to having had to make my living while I was studying—and I have been studying all my life. I have learned things that have helped me on nearly every occasion when I have appeared in public. That is one of the joys of the artist's life."—John Coates, eminent British baritone.

### How to Increase Expansion of the Hand By Stella Whitson-Holmes

U NDOUBTEDLY SOME of our most promising piano students are those handicapped by short fingers which cause them to have a short "reach." This is one of the most frequent causes of poor octave playing; and, whether from a false sense of inferiority or from fact, these students always feel hampered in playing music of much difficulty, and they fall out of practice easily.

Consequently, while bewailing short fingers, this type of student goes through the years seeking, from this book and that, such studies as will improve his reach without causing undue stiffening. As always, if such a study can be found independently of any book, the student will have something that will be of instant use.

The most useful study for this purpose, of which we have knowledge, is one which, like all good studies, does at once a number of things for the student. It develops good, firm, clear octaves, strengthens the forearm muscles, and trains the student in musical theory, as well as accomplishing the purpose for which it was especially devised. Best of all, this study is not one that is so athletic as to breed tension in the mind or stiffening in the muscles.

Briefly, the student builds it for himself upon the chromatic scale played in slow octaves. As the example shows, the student strikes the octave C (being careful to relax immediately) and holds it down.



While sustaining it, he plays all the minor thirds to be found within the octave using the second and third, and the second and fourth fingers. It is the playing of these thirds, while holding the octave, that develops strength in the forearm muscles; and, as this strength develops, the study becomes easier to play.

Primarily, as has been said, this study is meant to be a means of developing stretch between the fingers; and the student will be amazed at his growth in this direction with but very little slow, careful practice in which he has fulfilled the requirements of aimed stroke and immediate relaxation, the latter especially in regard to the octave. The octaves are, of course, C, C-sharp, D, D-sharp, E, F, F-sharp, G, G-sharp, A, Asharp, B, and on to C again—the entire octave. While it may appear that both hands could be played together, this is not advisable—at least not for a long time— as this would naturally increase the aptitude for stiffness.

Most short fingered students will have difficulty

in keeping the fifth finger in place while the first ascending third is played. In this case, it is better to let go the upper octave note, if to do so will prevent stiffening. Then depress it silently in order to sustain it over the other thirds. As the practice continues, the student will experience satisfaction in finding that he need never lift the fifth at all—full proof that the desired expansion is taking place.

For the very small hand, the following may be welcomed as a preparatory study.



As a primary study for strengthening the forearm muscles, this study will be found less strenuous than the first.

### Putting the Finger on the Spot By Michael Conley

Nothing impresses a patient so quickly and strongly as to have a doctor diagnose instantly the patient's malady. When a pupil goes to a teacher he wants to have his faults corrected as soon as possible and to have his weaknesses removed.

A few decades ago it was the fashion for certain teachers to have the pupil play a piece, whereupon the teacher made a wry face and, speaking ex cathedra, announced with solemnity and finality that everything was so bad that the only way in which the situation could be saved was to forget all that one had done and to start again at the beginning. There seems to have been an impression that Leschetizky favored this plan when he sent his pupils to his Vorbereiter ("advance preparers," or preparatory teachers). True, he frequently put these pupils through a definite drill, such as that outlined in the exercises to be found in Marie Prentner's "The Modern Pianist (The Leschetizky Method)," to be supplemented by Czerny studies, such as those found in the three volumes of Czerny-Liebling studies. He did not, however, intimate that all that the student had learned was wasted. He merely insisted that the pupil have a period of training with certain hand and arm conditions.

Once we had a pupil who aspired to play octaves. At her first lessons she did not realize that her hand was abnormally small. Obviously all octave playing was injurious. The first thing to do was to expand the hand, which, when one knows how, is through the process of contraction alternating with expansion. In three months the pupil's hand was ready, and in less than another month she was playing octaves fluently.

"It is entirely insufficient to accept music as a sequence or a combination of tones that 'sounds nice.' It would be just as reasonable to regard a meal as something that tastes nice whereas of course the meal has a meaning and a use beyond mere taste: its purpose is to sustain life and the question of taste is merely incidental to the larger issue. Music therefore may sound nice but we desire to arrive at some explanation far transcending this."—H. Ernest Hunt. Is THERE A SHORTER ROAD to a singing voice? Experience answers in the affirmative. Through what means is it made shorter? Observance of, and adherence to actualities. What are those actualities? That singing, compared to speaking, is a supernormal effort. That breath capacity, retention, pressure, and outgoing control; flexibility of the muscles of the vocal apparatus; the breath resisting powers of the vocal ligaments; range, power and control of the voice; all are extraordinary.

Therefore, as the ordinary never was known to incite the extraordinary, the most direct road, and hence the shorter road, will be that which demands at the outset, the extraordinary.

#### Some Fundamentals

1. Of exercises for the development of breath capacity, retention, pressure, and outgoing control, the following have proved to be among the most effective:

a. Using a pillow, sit on the floor, about two feet from some heavy piece of furniture under which the toes may be placed. Fold the arms, stiffen the neck, and lower the body *almost* to the floor, then raise it back to the sitting position.

b. Remove the pillow, and lie stretched out on the floor.

c. Interlace the fingers back of the head, bring the elbows as near as possible to the floor, and contract the abdomen.

d. Take a deep breath and try to hold it while inhaling and exhaling twenty-five times through the widely dilated nostrils—similar to panting—directing the intaken air backward to a point far down the spine. The sound of air passing through the nostrils should be made as loud as possible. Increase the number of "pantings" until a count of seventy-five has been reached.

2. For breath retention:

a. Stand with the back to the wall, with the head, base of the spine, and the heels, each touching the wall.

b. Interlace the fingers back of the head, and bring the elbows in contact with the wall. Holding the position, fill the lungs, bring the lips tightly together, hold the breath for five slow counts, then allow it to escape very, very slowly between the resisting lips.

3. For breath pressure development:

a. Stand erect, with the chest elevated, and the hands on the hips.

b. Fill the lungs, bring the lips very tightly together and force the intaken air between the strongly resisting lips, or, in other words, let there be a contest between the pressure exerted by the diaphragm and abdominal muscles and the resistance of the lips. The idea is that of giving the expiratory organs something against which they can exert their pressure; and this is the only possible means to the end. It is very important that no part of the expired air be allowed to escape through the nose, as that would reduce the lip resistance and the effort thus be made useless. Should dizziness be experienced, cease the exercise for the time being. These exercises must be made as much a daily routine as the practice of vocal exercises.

4. Included in the many "roads" are:

a. Insistence upon an ideal tone before muscular flexibility, which makes possible the ideal tone, has been established.

b. Calling to assistance an exaggerated positioning of the lips for vowels, which later must be corrected.

c. Awaiting the establishment of one note before higher notes are attempted, thereby de-

## "The Shorter Road" to Fine Singing

By William G. Armstrong

laying desirable extension of the vocal range. d. Starting with single sustained tones which

stiffen the voice, thereby delaying muscular flexibility; or with slowly sung intervals and sustained high notes, the former inducing a lazy habit, and the latter causing fatigue of the undeveloped vocal apparatus.

e. Indefinite use of a given vowel, which again delays muscular flexibility, because muscular flexibility demands many muscular adjustments, and one vowel causes but one, whereas many vowels cause many.

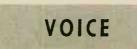
f. Lastly, the inconsistent of inconsistencies, instruction of the student to relax.

This last statement calls for substantiation, hence a word. Every physical effort, no matter how insignificant, even to picking up a pin from a table, involves muscular contraction. Question: How much more of a physical effort is singing than picking up a pin? Great singers do not sing without effort; and to hide this effort is a part of their art.

#### Posture and Relaxation

The proper posture of the singer is head up, chest elevated, and abdomen contracted. Can one assume this posture and at the same time relax? What in particular, is there in it that would relax the throat? Were the throat relaxed there would be no contraction of muscles which approximate the vocal ligaments for the creation of voice, and no contraction of muscles which by contraction draw the organs into positions for various sounds. Actually, it is not relaxation, but dilation, of the throat that is needed; and, actually, even dilation of the throat is not possible without contraction of certain muscles: so why preach relaxation? A slight darkening of tone causes considerable dilation of the throat; therefore, when needed, a slight darkening of tone should replace instruction to relax. A tone resultant from muscular relaxation is a hooty tone.

If, instead of all the foregoing, we start with exercises and instructions relative thereto—not one, but a number, so as to leave nothing for tomorrow that can be approached today with safety—do we not enter upon the more intelligent, direct, and hence shorter road. Let these exercises be such as will develop free muscular action and



flexibility of the jaw; that will correct enunciation of vowels and articulation of consonants without contortion of the lips; that will demand more than ordinary physical energy; that will awaken higher and higher notes without strain upon the undeveloped vocal apparatus, thereby increasing range by leaps and, bounds. Let us demand control of the voice at the outset; and conquest is certain.

Progress depends upon the student's attitude toward exercises. Should practice of them be pleasant—and in singing of them the student is doing, in a small way, what great artists do in a big way—there are established the great essentials, that is, bouyancy of spirit, free and spontaneous nervous activity and muscular response, plus the encouraging thought of making immediate progress. The student, who just loves her exercises, makes rapid progress. Let us study a few of them.

Here is one that was a favorite of Mme. Anna Lankow, familiar to grand opera attendants of a generation ago.

An De ynh de ynh de ynh de

There are no less than thirteen reasons for initial use of *staccato* notes; but always they should be struck downward to the chest, and not upward to the forehead or nose. Of all media, no others equal them in the number of influences exerted.

They bring out, immediately, the characteristic lofty quality of the female voice, so that no time is lost in fussing with registers to develop it.

They, at the cutset, call upon the vocal ligaments (vocal cords) for a clean cut attack, minus the perceptible "click" of the more decided glottis stroke.

They furnish a mild but effective exercise for strengthening the vocal muscles to resist extraordinary breath pressure. The effort made to produce them demands a repeated energetic expiration—the basis of power of tone.

They show, as nothing else, any injury to the vocal ligaments, thereby guiding the procedure of the teacher.

As the resultant tone is the only one that cannot be forced, they bring out the individuality of the voice lost through either unconscious imitation, tonal preference, or false classification. As they are productive of the purest of tones, they give to the student the sensation that accompanies pure tone.

They guard against an initial introduction of tone too heavy to be carried into the high range.

They awaken higher and higher notes preparatory to sustaining them; and hence, without the strain upon the larynx of the beginner arising from premature sustaining of high notes.

They, alone, give a freely emitted tone.

They direct, focus, and "place" tone; and hence placement of tone comes naturally.

They prevent an early acquirement of the vicious *tremolo*, because a *tremolo* is caused by unsteadiness of the cartilages (arytenoid) to which the back ends of the ligaments are attached; which unsteadiness is prevented through a strengthening of the muscles which hold the cartilages adjusted.

They carry the voice safely over the vital interval, E to F-sharp, on the fourth space and fifth line of the treble staff.

And, finally—we mention it because of its significance—they may, with safety, be sung by young children.

But always they must be struck downward to the chest; for, as the resultant tone is essentially feminine, and hence extremely "heady"—they are capable of developing tonal superficiality.

Here is another valuable exercise,



The notes marked *staccato* are to be shortly and sharply thrown off; and the object is the awakening of higher and higher notes, preparatory to sustaining them. The abrupt stopping of the low notes, instead of allowing them to dwindle away, and further control of the respiratory action of the diaphragm and abdominal muscles, are developed. Starting at G—second line of treble staff —the tone is to be slightly darkened as the voice descends.

Here we have another of the famous Lankow studies:

Ex. 3 สารระบบวิวาร h de vah de vah dah e dah e dah e dah e 
 de ye de ye de ye de \_\_ de \_\_

 ah\_\_\_ ah\_\_\_ ah\_\_\_ ah\_\_\_ ah\_\_\_

 ai\_\_\_ eh\_\_\_ ah\_\_\_ aw\_\_\_ 00\_\_

Accent the first note of each pair but slightly, and touch the second note a bit more lightly.

Ex.4	
Ah	Tommo
6.	
ah	

The staccato and grouped notes of Exercise 4 are to be sung sprightly, mirthfully, and for the purpose of assuring free nervous activity and muscular response.



(Continued on Page 556)

### Tests in Sight Reading By Gilmore Ward Bryant

Mr. Bryant of Durham, N. C., who has taught for over fifty years in the South, estimates that he has given 200,000 music lessons.—EDITOR'S NOTE.

The part the eyes take in sight reading is often neglected by those who envy others who are good sight readers.

The slang expression, "get an eyeful," is quite significant in this instance. How much can you see with your eyes at one glance? In the reading of words the eyes are trained to take in as many as sixteen, or more, letters at a glance and to group them into words. Not only the position of the notes, on, above and below the staff, but their rhythmical value must be observed, by the sight reader of music.

Have you ever tried taking a piece of plain paper and a card and placing it over a piece of music, then cut an opening so as to expose one, two, three or four measures? Start with one measure; place the card over the piece, then look at the measure, while counting as slowly as one count to each second, or with the metronome set at sixty, with one beat to an eighth note, that is eight in a measure of four-four time. This should be adequate to photograph a measure at a time on the mind.

Turn away from the music and write what you have seen on a piece of music paper. Compare it with the original measure and see how accurate you are. Proceed in the same way until you can write a number of measures accurately. Then reduce the counts to four and proceed with the other measures. Next reduce the counts to two and finally to one. Follow this with an opening in the paper to accommodate two measures. Having done this a number of times, with writing out the notes, try the same plan with another piece and play the measures upon the piano.

In a similar way every skillful sight reader forms the practice of reading ahead, two, three, four, five or six measures at a time. This is really more eye than finger work. Finger facility must be acquired without the aid of the eyes.

One of the most remarkable sight readers I ever have known was Carlyle Petersilea with whom I studied at the Petersilea Academy of Music in Boston. This man was such an astonishing sight reader that he could read from four measures to a whole page of complicated music at a glance. Of course this was largely a gift, but much can be done by practice.

Church music written on four staves offers excellent training in sight reading, because of the frequent change of chords and the position of the voices which places the soprano next to the bass and the tenor at the top when, of course, the tenor must be played next to the bass with the soprano at the top and alto between tenor and soprano.

### The Scale Mountain By Nina Langley

Whether or not the child "hates" scales and exercises depends to a great extent upon the teacher and her attitude. If the teacher sits by during the lesson looking like a thundercloud, "hearing scales," and registering disapproval, of course the child will dislike them. We have yet to meet the child, however, who does not become enthusiastic over the "Scale Mountain."

This may be made from a piece of stiff cardboard, cut in the shape of a triangle, eight or nine inches high and about five inches wide at the base. Twenty-four divisions are made by ruling lines across the triangle, one for each major and one for each minor scale (either harmonic or melodic form).

Then a lot of wee flags are made from colored cardboard or paper, about three quarters of an inch long—a different color for each of the pupils. These are fastened on pins which are then placed in a row in the bottom division of the "scalemountain." The race is to see who can first scale (in two senses) the mountain; and even the sight of all the little gay flags at the bottom fills the child with a thrill.

Each teacher may use her own way of conducting the climb. The writer's method was to give the child a chance to climb at every alternate lesson, and to let him climb as many or as few as he cared to. If he stuck at A major one week (we used to allow three tries, to give confidence to the shy ones), then the little flag would chronicle his achievement, and next week he would start off from this point. There was no question of speed or style; if the notes and fingers were right, up went the flag.

The concentration of the first set of pupils on whom we experimented with the "scale mountain" was wonderful to see. Once having understood the make-up of the minor scales, they would pick out one after another in their eagerness to climb. They used to long for "scale day." A tremendous keenness had set in.

When at last someone had reached the top, and that little flag stood proudly there like an explorer in a strange land, it could not be claimed that the climber still remembered all the scales he had so laboriously acquired—any more than the traveler would perhaps remember every step of the way over which he had come. No. But that little competition had done its particular piece of work. Now it will be up to the teacher to invent another one. There are many features to be considered in perfect scales, such as accurate fingering, absolutely even time, rates of speed, in one note to a count, two notes to a count, three notes or four notes to a count, legato throughout, staccato throughout, four counts of legato and four beats of staccato alternating, and dozens of others that the ingenious teacher can devise as new ways of climbing the "Scale Mountain."

And in such way will the inventive teacher carry her pupils cheerfully over what is usually considered the "bugbear" of scales.

### Stir Your Own Mentality

"Songs with breathing places carefully noted are frequently followed according to direction, with no thought on the part of the pupil. Think things out for yourself; exercise your mind as to the reason why. Take up songs without a teacher; develop your own mentality and individuality. You cannot always have a master by you."—Lillian Nordica.

## How to Give Life to the Hymn

Grving D. Bartley

M Playing as something of secondary importance to their other duties, and consequently give it little consideration. The truth of the matter is, that an organist can make or mar a church service, depending upon how much study and sympathetic consideration he gives to hymm playing. He can make the audience want to sing, or he can play in such an indifferent manner that every hymn is torture for the congregation.

It goes without saying that the first requisite of good hymn playing is absolute accuracy. Every one of the four voices should be played as written, so that the choir and the singers in the congregation, who are able to sing parts, shall not be hampered by clashes of harmony which result if the organist tries to improve upon it. The practice of adding other notes of the chord, although indulged in by many organists, is not to be recommended, as these notes often weaken rather than strengthen the effect when the wrong member of the chord is doubled. Certainly one does not risk criticism if he plays exactly what is before him on the printed page.

Hymns must be played *legato*; it is the only touch that is effective. To be truly beautiful, they should "flow." A *staccato* chord or two, however, when used judiciously, is good, as, for instance, when the first chord of a hymn occurs on the last beat of the measure. An effect of this sort provides an accent that can be obtained in no other way on the organ.



The bass part may or may not be played with the left hand, on the manuals; and it is just as correct to play only the tenor with the left hand, provided that all manuals are coupled to the Pedal. The only advantage of having the left hand play the bass part is that it is excellent training for the organist, in case he should be required to play those same hymns on the piano. In Example 1 it would be necessary, on the second chord, for the right hand to take three notes, because of the distance between the bass and tenor parts being too great a stretch for the left hand. Although this principle is a simple one, many pianists fail to realize that there is seldom any necessity of omitting any notes from the chord of a hymn.

In order to produce legato on the organ, all notes on the same pitch except the soprano must be tied. It is very important that the soprano always be articulated well, when a series of notes are on the same pitch. How unrecognizable the Doxology would be if all the B's near the beginning were not restruck. In the Gloria Patri it would be well to raise the F's in the

soprano and the A's in the tenor very decisively.



Or in this case the pedal note in the bass could be sustained and all the chords raised, as played on the piano, in order to help establish the rhythm.



The aim to be kept in mind in playing for singing is to hold the congregation together and to make them as well as the choir want to sing. Therefore unerring rhythm is to be strived for; there is little danger of playing too metronomically, as the slightest deviation in *tempe* is noticed by the members of the congregation and causes them to lose confidence if they find themselves "singing alone."

The first concern of the organist is to lead the congregation, and this means to be always a fraction of a beat ahead of it. The organist should



**World Radio History** 



The Organ in St. Edward's Church, Palm Beach, Florida, Notice the wide distribution of the pipes, which may have both its advantages and its disadvantages in the problems of ensembles of the groupings of varied tone colors.

take great care that the *tempo* set for the announcement of the hymn coincides exactly with the speed he wishes the congregation to take. Of all things, be sure that the "playing out" of the hymn is not slower than the proper *tempo*. "Large bodies move slowly", and a congregation has never been known gradually to accelerate its *tempo* as a hymn progressed. An organist can do much to educate a group not to drag, which is a common fault of many congregations. Gradually they realize, subconsciously perhaps, that there is no place for stragglers.

Possibly some of the paragraphs already given may sound heartless and merciless towards the congregation, but they are not meant in that way. As stated before, the aim of the organist should be to create a desire in the congregation to sing, and I am contending that it is easier, and likewise more enjoyable, to sing at a brisk tempo than at a slow, lifeless one. It takes much more breath to sing at a dragging pace, besides converting an inspiring hymn into a deadly one. It must be said that the organist should possess sincerity of purpose and never rush the tempo of hymns to the point that they sound sacrilegious. From personal observations, it would seem that the great majority of organists play too slowly rather than too fast.

Whereas a *legato* touch is to be commended in hymn playing, we do not mean to advocate that there shall be no breaks or phrasing in the course of the hymn. The organist should watch every stanza, as it is being sung, and phrase it correctly. Generally the musical phrase is four measures in length and it is at the end of the phrase that the hands (and pedals) should be lifted. If the final note is four beats, play it for three beats and rest on the last count. Similarly a three-beat note could be cut down to two or two and a half beats (with the required rests to fill out the measure), and so on. This (*Continued on Page* 558)

## The Teacher's Round Table

### Melody Playing

I would be very grateful to you, and I am sure that also other teachers would be, if you could give us some help in how to play a melody so that it will really "sing." Are there any rules that artists follow? And if there are, can they be stated simply enough to help the ordinary teacher or student?—A. B., Oregon.

Your question is a corker! It is so important that I am throwing overboard all my other jobs to tackle it at once. Yes, tone and melody playing are like the weather; everybody talks and complains endlessly, but no one does anything about them. Pianists, with the wide range of harmonic palette at their disposal, are too prone to beg the issue, covering up melodic defects by an overlay of chord color or contrapuntal texture. How easy it is to forget that the world loves music for its melody—for the heart touching quality that emerges when a simple tune is poetically played.

Right here I want to say, do not believe those who claim that melody playing is wholly a matter of instinct, and that only those persons gifted by the gods with a magical touch can play sympathetically. Any pianist can shape and color a melody beautifully, if he will take pains to learn, musically and pianistically, how to treat and project the long and short phrase groups and the individual tones which comprise them. To this end I am here submitting Twenty-four Points on Melody Playing, which, thoroughly studied, will give practical aid in developing a lyric style. My only regret is that space prohibits a thorough elucidation of each item. But, if you will take a page of a melodic piece, like Chopin's Etude in E major, Op. 10, No. 3, printed on page 536 of this issue, trying first to apply each point, and only later correlating these with the "master lesson", most of the doubtful matters will be cleared up. And. I am sure that it will give your approach to melody playing more confidence.

### Twenty-four Points on Melody Playing

1. Take the melody out of the piece and play it without harmonies, as expressively as possible, using only one or two fingers in exaggerated full arm touch; use the damper and soft pedals freely for color and richness.

2. Now play it with simple chord harmonies in the left hand—one chord to a measure, or with a "ground" bass tone on the first of the measure and a higher up chord on a later measure swing. (Use damper and soft pedal.)

3. Now play the melody as it is written (right and left hand), straightforwardly in time, but slightly faster than it should go, and with about thirty-three percent more tone than you think it should have. (This last is to assure better "projection.") Do not slacken the *tempo*. Keep moving!

4. It is now time to consider details. Go over the piece again to guard against melodic thinness in areas higher than the C above middle C; and always play



By Guy Maier Noted Disputs

Conducted Monthly

Noted Pianist and Music Educator

Correspondents with this Department are requested to limit Letters to One Hundred and Fifty Words.

### MELODY PLAYING

This poem was written by Anna Wallace of Jackson, Mississippi, after one of Mr. Maier's classes in Melody Playing.

I am a Melody, traveling through space to distant, sunlit gcals. Sometimes I rise quietly, like incense, and float along the lowlands.

Other times I dash into ecstatic, joyous heights before I'm recaptured in falling spray.

As I move from point to point I leave a design of delicate tracery.

I avoid jagged edges and soften my repetitions; I persuade, not command, the hearts of men.

Along the way I may pause at refreshing cadences, but I can never stop

Nor grow weary; for have I not tasted of Elysian springs?

I am newer sad: 'tis only the hurt of beauty that makes men think so.

Observe my tiniest places, they are my jewels; polish them well, they will reward you!

Although borne on the breeze of rhythm and amused by its scintillating undulations,

And through diffused with the colors of changing harmonies, Intensified and urged by their dissonances and momentarily lulled by their consonances,

I am not bound by these, my brothers of a more earthly lineage; For, like love, heaven sent and heaven returning. I must be untrammeled and free to go my way!

tones in this upper register, with especial fullness and richness.

5. With a red pencil underline short sequential melodic groups, and repetitions of motives or patterns; work out plans for their interesting, vital treatment, such as marked contrasts, quick *diminuendi* or *crescendi*. different touches, and any other shades of touch or phrasing that may come to mind.

6. With a green pencil mark longer divisions of phrases or periods (active and passive) which answer or complement each other; also recurrences or repetitions of the theme which can be treated "reminiscently." Approach these, as in No. 5, by strong contrasts, with much difference of *forte* and *piano*, of activity and rest, and so on.

7. Guard against dynamic accents on strong beats; disregard bar lines; and

avoid abrupt accents on first notes of phrases.

8. Move toward long note objectives. Do not accent such a long tone (even if the music calls for a *crescendo* up to it); but, after an imperceptible pause, stress it poetically. In other words, phrase up to the "climax" note, and make a surprise effect on this tone by playing it with a poetic (soft) accent. Remember that the highest point of a phrase group is not necessarily the *loudest*, but the most emotionally moving.

9. Crescendi, diminuendi, accelerandi and ritardandi should be delayed in the phrase until the last possible moment. "Go," or "come around" the corner convincingly. Beware of the too long a ritardando or diminuendo.

10. Make full arm phrase circles, or "bows", as long and wide as possible, in

order to avoid single tone, percussive results. Guard against pushed, pressed or squeezed tones.

11. Decide where to apply varied singing touches. If one touch chosen does not permit the phrase free, flowing expression, try another.

12. Give all short melodic notes more than ample time, in order to give them their true "place in the sun." (Sixteenths, short notes after "dots", and so on, must be played smoothly, to round out melodic contours.)

13. Go over the melody, carefully marking all repeated melodic tones, or similar tones which closely follow each other. These must be treated very sensitively—both rhythmically and tonally to insure natural melodic flow and to avoid bumpiness or hardness. This is one of the most important, but least understood and most flagrantly ignored, points in melodic piano playing.

14. Also, for the above reasons, play all notes which come after long, full ones with less volume of tone.

15. Watch carefully to taper off phrases as quietly and gently as possible; it is usually best to play the last note with a light, quick up-touch.

### That Precious Soft Pedal

16. Use the soft pedal often, not only for softness but also for color change. Employ true *pianissimo*, but be careful of its carrying power. Plan several measures of complete *pianissimo* repose ("let down") in the course of the piece, preferably during the final statement of the melody.

17. Be constantly on guard against losing melodic vitality; and, the moment this occurs, "pick up" the melody dynamically and rhythmically.

18. Except where specifically marked, avoid sudden contrasts (in single tones) of loud and soft, fast or slow.

19. Beware of excessive *rubato*. To test this, use a metronome; and, if the phrase as a whole comes out in time, the *rubato* is probably not excessive. Depend more on dynamic gradation than rhythmic license.

20. Avoid emphasizing two themes at the same time; play imitations with much less tone than the principal theme; and be sure that entrances of new voices are distinctly marked, and that the disappearing voice has dissolved before the other takes its place.

21. Often a change of fingering will mold a phrase more satisfactorily. Avoid using the thumb at beginnings of phrases or on accentuated tones.

22. Treat a series of melodic notes of the same value carefully; and divide such a series into answering or complementary phrase lines. If the phrase still lacks shape and beauty, it often can be brought to life by "singing" a suitable word text to its tones.

23. Use as much damper pedal as possible, to insure tonal richness. Full, sonorous left hand ground tones not only give warm overtones but also are indispensable for damper pedal use. Often a (Continued on Page 569) A PARADOXICAL SITUATION exists among the instrumental organizations in the American musical scene. Professionally, the great orchestras outweigh in number and personnel the symphonic band in many cities the symphony orchestra is an established part of musical life and the civic band is non-existent or struggling for recognition. On the other hand, in the vast educational system bands predominate, not only in number, but also in quality and extent of performance.

There is, of course, a certain overlapping of musical instruments in both band and orchestra, for the wind instruments of the band have an important place in the orchestra. But by far the greatest group of instruments in the orchestra is the strings, and this group has no place in the band. The inconsistency of this situation gives rise to many questions, the one most often asked being, "Why is there such a lack of orchestras in our schools?" Why, too, is the band superior to the orchestra in our school system, both in quality of performance and in musical function?

One cannot help but wonder what becomes of the thousands of wind instrument players who each year leave our schools, and perhaps we can wonder from what sources the great orchestras draw their stringed instrument players. Indicative of the status of orchestras in our school system was a recent contest at which the writer was an adjudicator. Taking part in the event was a total of seventy-four bands and but twelve orchestras, six of which could hardly be called orchestras, since they were really small bands with a few violins and a piano assisting the winds and percussion.

While it is true that mere numbers do not necessarily mean a high quality of performance, the fact remains that so long as the membership of the string groups in our instrumental program is meager, it is not a question of how capable or proficent our school orchestras are but of whether or not they exist! Surely the situation is one to be of interest and concern to all music educators. There are a few outstanding high school orchestras, and it must be stated that remarkable progress has been made by school orchestras in the past decade. Yet in making a comparison with band progress, there is certainly a need for attention to the improvement of the present and future of the school orchestra.

Why, then, are our school orchestras inferior to our bands? The answer is quite simple—too few of our students are participating in the school orchestral program, or such a program has not been instituted. There are natural psychological reasons why by far the greater number of musically minded children enroll in band classes as against string classes. In the first place, probably, they make this choice because the wind instruments are not so difficult to learn to play as the stringed instruments. At least, in our opinion, it takes less time and talent to attain a certain degree of proficiency as a wind instrument performer than it does to reach the same degree of proficiency upon the stringed instruments.

It is not our wish to convey the impression that we consider any instrument easy to master. So far as a final mastery of any instrument, wind or string, is concerned, there must be considerable talent, excellent instruction, infinite patience,

The School Orchestra Program By William D. Revelli

> and much sacrifice on the part of the student. The mastery of a stringed instrument, however, involves so many more complicated musical, mechanical, and physical difficulties, that it is only the greatly talented and intensely interested student who can appreciate and overcome these difficulties.

#### **Problems Peculiar to Strings**

For example, there is the problem of violin position. It is no small achievement merely to hold the violin in proper position, for it requires that the left hand and arm be held in a position which is relaxed, comfortable, and "easy" as well as suitable to good performance. In the acquisition of this simple skill, considerable time, practice and patience must be spent, whereas the problem of how to hold a wood wind instrument is comparatively easily solved. Added to the problem of holding the violin or violoncello is that of holding the bow, plus the ability to draw it across the open strings with a straight, even, controlled. relaxed stroke. So it is apparent that the initial problems of students of stringed instruments are greater than those encountered by wind instrument students. This fact is one of several reasons why we find so few of our young musicians electing the strings in preference to the winds or percussion.

Moving from the problem of stringed instrument position, a second cause for desertion to the ranks of wind instrument players is that it takes longer to achieve a musical tone upon the strings than it does to produce one upon a wind instrument. Without the guidance of a competent string teacher, students can scarcely expect to produce a fairly acceptable tone upon the instrument. There are so many phases of training and performance which are involved in the production of a good tone upon string instruments that a private tutor is all but indispensable. This is not true of the wood wind, brass, and percussion instruments, as experience has shown that these groups can be taught successfully in large classes.



and even in the early period of their training. The results which have been secured by our school bands show to a great extent the high quality of performance which can be attained by these groups without the aid of private instruction; although it is naturally desirable to have private attention, and often essential when the student has reached an advanced level of playing capability.

Normally, then, the wind player can reach a more advanced stage of musical development in a shorter period of time than can the string player. That is one of the reasons for the larger number of students preparing for bands than for orchestras. The situation calls for increased membership in the string classes, increased interest in school orchestras and their functions, increased incentive to the musical beginner to study stringed instruments. Until this has been attained, our school orchestras can be scarcely expected to equal the

quality of work and importance of our school bands.

We have mentioned the psychological incentives attracting so many of our students to bands. The school band is popular and attractive because of its uniforms, the glamour and spirit of the parade, the very sound of the band itself. Due to its versatility and its mobility, the band is constantly before the public. In the fall it has its gridiron shows; in the winter its basketball performances, in addition to its round of concert appearances; and in the spring its outdoor concerts and pageants. These many and varied appearances attract the young, energetic, music minded American school boy and girl. Important too is the fact that parents have been stimulated to interest and pride in the school band-in some places to the extent that it becomes the community band.

All this is very fine—it does a lot for the cause of music, for the community, for the band field itself; but the orchestra, in the meantime, has been more or less out of the "public eye." The very fact that the orchestra is limited in the variety of activities which it may attempt has an adverse effect on the school and community interest in the program of the orchestra. One does not expect to find the orchestra in brilliant uniform, or taking part in pageants; by its very nature the scope of its activities is limited. Added to this is the important fact that so few of our instrumental programs provide for beginning the study of the strings at an early age. There is a decided lack of string classes in our grade and junior high school programs. Since it is hardly possible to secure satisfactory results by beginning string study in the high school, this problem is a serious one. To play a stringed instrument the student must have a well trained ear, and the technical and tonal problems must have been efficiently taught during the earlier years and not left to the four years of the student's high school period.

It is an interesting and almost puzzling thing to note the number of girls that are participating in the school orchestras. When we observe the preponderance of girls in the string bass and violoncello sections of our school orchestras, we might well be inclined (*Continued on Page* 563)

### **Music and Study**

### Close Harmony for Women's Voices

Q. Please explain how "close harmony," as sung by radio teams, is arranged for treble voices.—F. B. K.

A. Since I am no authority on this matter, I consulted an arranger of modern dance music who gave me the following information: The voices are kept very close together so that there is never more than an octave between the highest and lowest parts. As a result there are very small intervals between the parts, and the adjacent voices often move in consecutive seconds. The effect desired is that of a solid block of color rather than a melody line with accompaniment, or an independent voice leading as in counterpoint. At times the melody is found in an inner voice. Many non-harmonic tones are added, especially the sixth above the root, and the ninth in 7th chords (frequently the lowered ninth). No tone is ever doubled. Thus the opening bars of Sweet Genevieve might be arranged in the following manner:



### Is Absolute Pitch an Advantage or a Disadvantage?

Q. 1. I have often read that absolute pitch is a valuable gift. I have this gift, but find that it hinders rather than helps me. I have had occasion to play on planos which were a half step flat; and, if I am reading from notes or have the composition memorized, the notes sound wrong. I tried to learn to play the clarinet but could not force my mind to the realization that B-flat on the clarinet sounds a whole tone lower than the same note on the plano. Can you tell me how this possession of absolute pitch can be an aid to my music rather than a hindrance? 2. Will you recommend a harmony text

2. Will you recommend a harmony text which I can study by myself?—E. T. S.

A. 1. Absolute pitch, like everything else, has both advantages and disadvantages; and the troubles you mention are the greatest disadvantages caused by this so-called gift. But try to balance them with the following advantages which it brings:

(a) More definite hearing:

Since the person with absolute pitch knows exactly every note he hears, he hears much more precisely than does the person without this

## Questions and

Answers

A Music Information Service

Karl W. Gehrkens Conducted By

Professor of School Music, Oberlin College

Musical Editor, Webster's New International Dictionary

No quession will be answered in THE ETUDE unless accompanied by the full name and address of the inquirer. Only initials, or pseudonym given, will be published.

capacity. You will find that after you understand harmony you will be able to grasp the chord structure of pieces you hear with far more clarity than most people. And because you hear more concretely, you should be able to remember better the compositions you hear.

(b) More precise auditory imagery: The ability to look at notes and hear how they sound is indispensable to every musician, and the possessor of absolute pitch can do this far better than anyone else.

(c) Aid to the conductor:

1. The problem of discovering errors made by instruments which transpose large intervals, as the French and English horns, is baffling to most conductors who are not highly skilled. But absolute pitch enables the conductor to discover these errors much more quickly and easily, provided, of eourse, that he understands all problems of transposition, as every conductor should.

2. It helps the choral conductor to check intonation quickly.

The two problems you mention are really not so great when you consider that it is disconcerting to any pianist, whether he possesses absolute pitch or not, to have to play on an instrument which is a half step flat; and the matter of playing the clarinet can be remedied by your learning to transpose, a thing all well trained musicians should be able to do. Even though the possession of absolute pitch does have disadvantages, the gains that result from it are undoubtedly greater than the losses, so you should count yourself fortunate in having this much coveted possession.

2. I would recommend "Harmony for Ear, Eye, and Keyboard" by A. E. Heacox. This book can be obtained through the publishers of THE ETUDE.



### The Tempo of a Modern Composition

Q. Will you please answer these questions regarding the tcmpo of Abram Chasins Nocturne in G minor?

I. The metronome marking on the first page is j = 108. The first score on page two is marked *un poco allegro*. Should this be j = 112?

be j = 112? 2. The fourth score on Page 2 is marked *più mosso.* At what speed should this be played? Is the *tempo* constant over to *Tempo* 1?

3. I thought nocturnes were played at a slower tempo.—Mrs. E. M.

A. 1. I feel that M.M. J = 108 is a shade too fast; perhaps about J = 100 at the beginning. I say this knowing that the *tempo* is marked by the man who wrote the *Nocturne*; but, I also know that composers are very unreliable about the tempos of their own works. No doubt because they are so much a part of the man, the tempos change with the moods.

2. The change of tempo at un poco allegro should be so slight as to be scarcely noticed; however, I feel a little motion in the third score on this page. At più mosso it should start at approximately M.M. J = 116. Some might like the tempo constant from here on; however, I feel it a shade faster through the fortissimo passage. This is merely my own personal feeling of course. I think from your letter you have a pretty good idea about the interpretation. If what I say does not seem right, choose your own interpretation as the advice of others about tempos is not always wise to follow if it conflicts with your own opinion or feeling.

3. Usually they are, but not always. The very beautiful *Nocturne in B minor* by Sgambati is about this same type.

### Where Find the Facts of Music?

Q. I am a young woman twenty-four years of age. I have played plano for many years although I have had very few actual lessons. Recently I have developed heart trouble and can practice only fifteen minutes a day. While I lie in bed I do much reading, and should like to learn something about the fundamentals of music, chords, plano technic, and so on. Can you recommend a book which will explain everything a good musician should know about the music he is playing on the plano? Would a music dictionary help?—Mrs. C. F.

A. This is quite an order! But your sincere interest in music is admirable. There is, of course, no one book which explains everything a musician should know. The best I can do is list a few books on various topics which I believe will be helpful to you. For the study of harmony I would recommend "Harmony for Ear, Eye, and Keyboard" by A. E. Heacox; for fundamentals of music I believe my own two books "The Fundamentals of Music," and "Music Notation and Terminology," would be helpful; for piano technic (though this is difficult to obtain from any book), "Rational Principles of Piano Technique" by Alfred Cortot; and "Piano Playing, with Piano Questions Answered" by Josef Hofmann, have many good suggestions. You will also find many fine articles dealing with all these various topics in The Etude Music Magazine.

A music dictionary is always necessary if one is to understand the many terms found in music. My book "Music Notation and Terminology" will probably supply the need; but if you want a more complete dictionary I would recommend "Elson's Music Dictionary."

All the books mentioned may be obtained through the publishers of The Etude.

These books are by no means the only good ones on these topics, nor necessarily the best to fit your individual needs, but I am sure you will find them all useful.

The National Association of Schools of Music has published the most complete list of books dealing with music that I know. This pamphlet is called "List of Books on Music," and recently a supplement to this list has appeared. If you will send thirty-five cents to Burnet C. Tuthill, Southwestern College, Memphis, Tennessee, he will be glad to send you these two booklets.

### **Repeat Signs**

Q. I do not understand about the repeat signs in music. Would you please explain them to me? When a bar is marked like this, what does it mean? —Mrs. R. D. E.



A. When the dots and the heavy (ordouble) bar occur at only one point the understanding is that you are to repeat from the beginning of the composition, or of the movement, in which case the dots are at the left of the bar. But if the repeat sign occurs twice, then the entire section between the two signs is to be repeated. In this case the first sign has the dots at the right of the bar, as in your example, while the second sign has the dots at the left of the bar. Sometimes a single heavy bar is used, but often you will find a double bar. I might tell you that repeats are not so commonly used as formerly, and in many cases sections of works that Haydn, Mozart, and other classical composers intended to be played twice are now played only once.

# The Double Bass By Dr. Alvin C. White

HIS INSTRUMENT is also known as the string bass and the contrabass. It is called the double bass, not because it is double the size of the violoncello but from its early duty of doubling the bass part. It was Gasparo da Salo who, in 1580, gave the instrument its present shape, and his models are the ones now in use. The credit of the invention of the double bass in 1670 has been claimed for Todini, but this can hardly be maintained. The older work of Gasparo da Salo is all important in this connection, and it should be remembered that the supersession of the viols came about gradually.

This is the only one of the bowed family in which the individual features of the old viols are retained, the double bass having the slanting shoulders and flat back of the older instrument; while on the other hand, it has the four corners and the F holes, and in every respect the body of the violin, thus appearing to be a combination of the gamba and the violin, and, therefore, probably of a date anterior to both. It has undergone but few changes since it was known as the violone, the largest viol. A double bass violin, tuned a fourth below the violoncello, and usually

known as the basso da camera, completed the set of instruments in the violin shape, but from the difficulty attending its manipulation, it never came into general use.

The dimensions of one of the world's largest double basses are as follows (four strings): full height, eleven and twothirds feet; weight, about one hundred and fifty pounds; body, eightytwo inches long; width at lower end, fifty-four inches; width at upper end, forty-one inches; depth, fourteen inches; depth from top of bridge to bottom of bass, twenty-eight and one-



Giovanzi Bottesini (1822-1889) (left), perhaps the greatest double bass player of all time. It was commonly said that nothing ever written for the violin was too difficult for him to transfer to his own instrument.

half inches; bridge, thirteen inches high and twelve inches broad; fingerboard, sixty-six and one-half inches long; bow, forty-two inches long.

The dimensions of the Leinster bass in the Victoria and Albert Museum, London, a three stringed instrument of the seventeenth century, Italian make, are: full height, eight feet, seven inches; body, five feet high by three feet, six inches wide; bow two feet, three inches. It was once the property of Domenico Dragonetti, and

was bequeathed by him to the Duke of Leinster who gave it to the Museum. It would be interesting to have the dimensions of the giant bass played by Mr. Boyce at the Westminster Abbey Festival in 1791. This instrument had been made to his order, and was suggested to him after seeing and playing a huge bass made by a man named Martin who kept a public house in Leicestershire, and who appears to have made the construction of musical instruments his hobby. The Martin bass, which was made in 1786, was of such a height that the maker was obliged to cut a hole in the ceiling to let the head through. To tune it the

player had to go to the room above. Huge double bass instruments were the vogue in the eighteenth century. George III of England ordered the making of the largest in that country, which was an imitation of an instrument made by one of the

earlier luthiers of Italy. A huge double bass was used at the monster concert organized by one Dihler at Dresden in 1615. ordered by the Elector of Saxony. Raposki (or Rapocki) of Cracow is said to have brought a double bass which was so heavy that it took eight mules to drag it; and so tall that the player stood on a little ladder. This story is told soberly by grave historians, but was there any Rapocki? Sowinski, in his dictionary of Polish and Slav musicians, has his doubts. Perhaps the tale told of a certain Brundmaus at this festival is of the same coinage. He im-

provised a double bass by means of a windmill on which he stretched great ropes and on which four men played with a piece of notched wood for a bow.

At one time the double bass had six and even





A beautifully modeled double on its owner, Herbert E. bass resting Lodge, a widely known British player of the instrument. A superb study in proportions.

seven strings, but eventually it lost its higher strings and became a three or four stringed instrument, which added greatly to its sonority. The change was received with satisfaction by all lovers of music, and the double bass now had a firm basis for orchestral work and a proper balance of tone against the increasing brilliance of the higher instruments. Mr. Edward Stansfield. the contrabassist of the Hallé Orchestra, and the Liverpool Philharmonic Orchestra, of England, experimented successfully with the making of a five stringed bass. He found that a fine old Forster instrument, which he used for this experiment, was not robust enough to stand the extra strain. Again he made an attempt, this time using a very powerful Italian bass by Luigi Busoni. Again the experiment had to be abandoned; the front of the instrument began to sink, and the back to bulge, and Stansfield was compelled to revert to the old stringing. He eventually set about the construction of a real five stringer. with which he succeeded and which was seen and admired by the eminent conductors. Sir Henry Wood, and Sir Hamilton Harty. The dimensions of the instrument were: width of the upper bout, twenty-two and three quarter inches: the middle sixteen inches; the lower bout, thirty inches; depth, ten inches; thickness of the front under the bridge, eleven-sixteenths of an inch tapering to a quarter of an inch at the sides. The back, which was flat was three-eighths of an inch thick and the ribs one-eighth of an inch. The weight was forty-seven and three quarters pounds.

The most perfect double bass in existence is the famous Raphael Pressenda which was taken from Italy to the United States by Mr. Joseph Virzi, collector, in 1927.

### **Music and Study**

A double bass was made entirely of aluminum in the United States in 1932 and was the first really practical all-metal stringed instrument to be produced. The top, bottom, sides, neck, scroll -- in fact, all parts except the finger board, bridge, tailpiece and sound post-were made of duraluminum, one of the hardest and toughest of metals, drawn and tempered to a degree that makes it practically dent proof. The component parts were welded into a single, inseparable unit. Not a screw or rivet was used in assembling the entire instrument. The fingerboard was of ebony and attached to the aluminum neck by a patented process that precluded all possibility of it becoming loose or rattling. The bass bar was made of a special metal spring and welded to the top at great tension. This instrument has many advantages over the wooden bass, in that it can not crack, split or warp, and is made to last forever. It is as light in weight as a wooden bass, and has a tone that is deep, resonant and of violoncellolike purity. It was made in silver and gold aluminum finish, or natural wood finish, patterned after a fine old bass made by Stradivarius.

### The Manner of Tuning

The double bass was originally mounted with three strings only, the lowest string being A on the first space of the bass clef, then D on the third line, and G on the fourth space. The Italians tuned the highest string to A on the fifth line. At the present time basses with four strings, including a low D on the second added space below the bass staff, is used by all except the Italians and some English players, who prefer the three stringed instrument on account of its greater sonority. For orchestral playing, however, the fourth string has become an absolute necessity, as moden composers frequently use the contra E and F in obbligato passages. In England, up to a recent period, passages like that which opens Mendelssohn's Overture to "Fingal's Cave" had to be spoiled by transposition to the upper octave. This and other musical barbarities were committed until at the Crystal Palace there was adopted the sensible method of having half the number of basses strung with four and the other half with three strings, thus avoiding the mutilation of many phrases which required four stringed instruments.

It is customary to tune either the first or second harmonics rather than the open string, as the actual tones are then more easily recognizable. The first harmonic is produced by touching the string lightly at its center, on the octave above the open string, and bowing strongly. The second harmonic a fifth higher, may be produced by touching the string about four inches above the base of the neck. This is more difficult to produce, but is preferable, since it is then possible to compare it with the unison note which occurs as the third harmonic on the next lower string. For example, the second harmonic on the G string is D, a twelfth higher. This is the same note as the third harmonic on the D string, two octaves above the fundamental note. This fact is useful to know, if the occasion arises for tuning during actual performance. It is much more easy to gauge a unison than a fourth, while something else is going on. There is a saying that "you must tune in fourths until you are an expert; then you will be able to tune exactly as you like -and in any case you will find that you have to tune your fourth string according to the vagaries of each different conductor."

For the double bass the scordatura has been employed only in modern (Continued on Page 560)

### Four Strings and Four Fingers By J. W. Hulff

When taking up the study of the violin it is not alone the young people who have an unexpressed fear of the difficulties that lie before them. Music lovers of middle age will come to the studio and apologetically ask if they are too old to learn to play the violin.

Unfortunately there are many legends and discouraging stories about "the most difficult of all instruments," "the only instrument that has never been mastered by anyone," "the instrument that eventually robs one of all talents except that of violin playing"; and "the instrument that claims eccentricities and a subnormal mentality as the price for virtuosity."

Why not unmask the violin bogy of discouragement at the very first visit of the student and impress upon him the indisputable fact that he has but four fingers, and but four strings upon



which to place them, no matter how proficient he may eventually become?

There are so many living examples of violin virtuosos to whom attention may be called—men who refute the story that good violinists can have no other talents than these of a musician; men who dress and act as you and I; men who do not call attention to their musical talents with the aid of long hair and mannerisms, in public performances.

### The Interest-Incentive

The printed word often carries more weight and is better remembered by the seeker after truth or the one who is discouraged; and for this reason such publications as THE ETUDE should be readily accessible in the studio and the home. Every issue of such a magazine is of help and encouragement.

The new student, especially if he attends a public school, should be made to realize that he will not be forced to take up a professional course of study such as the teacher had to follow in some foreign conservatory. The studies will be, therefore, of such a type that the fundamentals of violin mastery will be acquired without the years of study that are necessary for the player whose life work is to be a violin soloist.

So we would say to the teacher that, whether the student's fear of successful progress is implied or expressed, he should keep continually before the pupil the fact that progress will be satisfactory, that all explanations and advice will be given in simple language and that, after all, we all must learn by our mistakes. And may the teacher never forget, even for a single lesson, that he, as well as the student, should ask questions.

A student who must give of his time at home to study public school lesson assignments should have special home study for the violin. He should be spared repetitions of dry, uninteresting scales and etudes that are intended for those with ample practice time at their disposal. A few condensed and result producing scales, varied from day to day, are better than a monotonous repetition of all the scales every day. A student may use his four fingers on the four strings of his violin and yet not use his two ears. Public school studies cannot be curtailed for those who would learn to play the violin. So why not map out a course of condensed right and left hand work consistent with the time available for the school child?

### Having Ears, We Hear Not

Too much repetition, we again repeat, should be avoided. It kills interest in both the teacher and the student. To illustrate, the writer once had a student who was possessed with the idea that he had no sense of pitch; and, to save time during his lesson periods, he was not required to tune his own instrument. Eventually it was realized that this student could not continue in this way; so one day, after finishing his lesson, he was told to listen to the footfalls on the street as he went home; to note the different auto horns: tc try to distinguish the pitch of street car gongs people's voices and traffic whistles. A few weeks after this experiment that child had no more trouble in tuning his violin. The foregoing is but one illustration of what is meant by asking the teacher to avoid monotony.

It is a good plan to encourage violin students to turn on a radio without first consulting the program of broadcasts. The object is to tune in on a solo or some ensemble work in which one or more violins are heard and to name the players. No two violinists play alike, and soon the student can distinguish the "touch" of the various performers. When he has arrived at this point he should be asked to tell just how he differentiates the tones of one player from another-to analyze and criticise in every little particular the tones, the shading, the bowing, the tempo and, last but not least, the shifting from one position to another; to state if, in his opinion there is too much apparent shifting; to discuss the tone qualities; to state if he thinks the strings are too close to the finger board and to give reasons for his conclusions; to tell if the right arm crushes the tones to a point where the method of attack is faulty; to notice if the violins seem to be in perfect tune and in the most advantageous position relative to the microphone for the best radio reception; and so on.

Would it not be well for teachers to stress the fact that there is nothing so difficult for the violin that it cannot be played, if the *tempo* is made slow enough. Then, let it be impressed upon students that the violin calls for but four strings and four fingers.

# Flowers of a Great Musical Epoch

How to Study the "Preludes" of Chopin

**HE WRITER HAS OFTEN** TALKED with a delightful old lady, Mlle. Gavard, to whom Chopin dedicated the Berceuse. She described how patient her great teacher was. Beginning with the first lesson, he desired to overcome stiffness by playing the scales staccato. He might require a passage to be repeated twenty times without stopping, if he was not satisfied with it. He insisted that practice must be slow and piano. To obtain a pianissimo, the fingers were to be allowed to fall freely and lightly, without weighting, and the wrist was to be held high. "Above all, cultivate beauty of sound", he would say. He believed also that the use of the pedals was an individual matter, a science which could not be reduced to exact rules.

Prelude I, in C major; Agitato. The best way to practice this is to sustain all the notes,



thus, throughout the composition. Sometimes this prelude is played twice in succession, in the repetition increasing the speed somewhat in the middle section, and retarding the movement more toward the end.

Prelude II, in A minor; Lento. Rubinstein said to one of his pupils, "Your life is too happy for you to be able to play this prelude." There is, indeed, in this page, frightful despair, overwhelming grief. Georges Mathias, who knew Chopin so intimately, and loved to talk to the writer about him, has said that Chopin was so sensitive that he perceived a thousand things that others had no hint of; that he suffered over what most people would have regarded with indifference. Practice the bass separately, both arpeggiated and sustained.

Prelude III, in G major; Vivace. Between the preceding page and this one—ethereal, fluent, graceful, truly fairylike—is a contrast of extremes. The bass is to be practiced in G and Gflat, slowly. Repeat each group of notes three times, and use the following rhythms:



M. Isidor Philipp For Over Thirty Years Professor of Pianoforte Playing at the Paris Conservatoire

English Version by FLORENCE LEONARD

M. Philipp, through his entire career, has written so regularly for The Etude that he has become a kind of musical viaduct of thought between American students and teachers and the great Paris Conservatoire. In the first part of this excellent article, he pictures those magnificent days in Paris when the French capital was a splendid garden of genius. Although the following may be read independently of the first section, our readers will find it profitable to re-read this preamble in The Etude of last month. Readers of The Etude will find in the July issue

a master lesson on Chopin's Prelude in C minor.

Prelude IV, in E minor; Lento. Preludes IV and V were played when Chopin was interred in the Madeleine. The words of Shelley apply well to this sad poem: "Our sweetest songs are those that tell of saddest thought." If Chopin had written nothing but this sublime page, he would nevertheless have been Chopin. The first word, and the last, of the art of music, is melody. Without melody there is no music; one has nothing. All the skill in the world cannot conceal the absence of melody.

Prelude V, in D major; Allegro molto. Music that is gay, vivid, transparent. Here is Chopin in a happy mood, a gay mood, with no cares.

It should be practiced at first with each hand separately, sustaining, as far as possible, all the notes. Then use the following three rhythms.

Try it also in double notes.

Prelude VI, in B minor; Lento assai. George Sand relates that on one occasion she was overtaken and endangered by a great storm. When she arrived, very late, at Valdemosa, she found Chopin at the piano. He had just finished this prelude. The rain had ceased, but a few heavy drops were still falling, and she remarked to Chopin that his prelude seemed to reproduce in music the monotony of the drops against the pane. But he protested strongly against the childishness of imitation. "Rightly so," said George Sand. For his genius would naturally be filled with the mysterious harmonies of nature.

Liszt called this prelude "a poem of sadness."

The beautiful melody must be played freely, and with noble expression, by the left hand. The right hand must give a very slight accent to the first of its pair of eighth notes. This will emphasize the dejection, the melancholy, which Chopin wished to express.

Prelude VII, in A major; Andantino. Here is a miniature mazurka. The hand must fall with elasticity upon the keys. These few measures of such exquisite grace may well be played twice over, the second time as if from a distance.

Prelude VIII, in F-sharp minor; Molto agitato. What passion, what fever of restlessness in this prelude! And how, in the figure of triplet eighths which runs through the whole composition, Chopin knew how to avoid monotony!

"On returning from one of my trips of nocturnal exploration," said George

Sand, "I found Chopin at his piano, pale, with haggard eyes, his hair standing on end. And then he played to us the sublime things which he had just created—all that which had come to him in those hours of loneliness and sadness."

Practice this one with each hand separately, sustaining the notes as far as is possible. Practice the right hand in double notes.

Use the following rhythms.



*Prelude IX, in E major; Largo.* Rubinstein said of this prelude that it had the majesty of a cathedral. It is indeed a work of noble beauty and pure grandeur.

Prelude X, in C-sharp minor; Allegro molto. Adorable harmonies which take flight swiftly and lightly.

Prelude XI, in B major; Vivace molto. Another delicious miniature, a miracle of grace and charm. "A ray of sunshine from Chopin," James Huneker has said. Practice the bass, sustaining all the tones as far as possible.

Prelude XII, in G-sharp minor; Presto. What a contrast with the (Continued on Page 560)

### **Music and Study**

## "Etude in E Major, Op. 10, No. 3" By FREDERIC CHOPIN

A MASTER LESSON BY

HAT A TRAGIC STORY would be unfolded if this little masterpiece could tell of the tortured agony it has suffered at the hands of pianists great and small! What hideous distortion the line of its melody and the rhythm of its accompaniment have endured! Yet what a tribute to its beauty that, with all this shameful abuse, it still shines undimmed in the lyric firmament of piano literature, a star of the first magnitude. And what is responsible for the grotesque, twisted treatment? That deadly weapon, rhythmic distortion—in other words, the old familiar *tempo rubato* complex. Pianists, even experienced artists, often play the first page so "freely" that, if an audience had any sense of



Guy Maier in Chopin's garden at Valdemosa.

the ridiculous, it would guffaw at the performance.

Few students realize that the music of the great masters is worked out with such expert craftsmanship that the rhythmic subtleties are written into the music; and that, therefore, in order to carry out the composer's intent it is essential, first to play in time with smooth flowing rhythm, and then to add carefully placed dynamic gradations and nuances, sensitive pedalings and contrasting touches in melody and accompaniment.

I wonder if the revolutionary effects resulting from the use of syncopation were understood by the composers of one hundred years ago. They

Guy Maier The Widely known Pianist and Teacher



Chopin's rooms at Valdemosa.

must have realized that longer notes on "off" beats always result in accents. Yet, why then did they often reënforce such tones with misleading accent signs? No one, who understands syncopation, ever stresses these longer notes; they are allowed to speak gently and unobtrusively for themselves. For example, if you play the first two measures of this *Etude* as Chopin directs, an accent will fall naturally on the eighth note in the accompaniment. What is the result? Since there are three other B's in the left hand and four more in the right hand, the whole structure is put out of balance. The music emerges topheavy; "B's" assail the ears!

Now, play the accompaniment (see illustration) several times pp without pause—no accents anywhere. Use the pedal and play evenly, with no "expression", and with a rather high wrist and gently rolling forearm.

Note how the music instantly comes to life; how the rhythm takes on a hypnotic, swaying quality like the gentle sighing of a cooling breeze; how the accompaniment itself becomes an entity, a finished, lovely shape. It is easy to understand how the accumulative repeated B's, added to the unobtrusive syncopation, give the effect that Chopin wanted—that the accent is not only unnecessary but even harmful. During the study of this *Etude*, I recommend playing these two accompaniment measures before actually starting the piece, to assure a smooth, somnolent flow for the entire first page.

Also, practice Ex. 2, in which the right hand



The Convent of Valdemosa.

accompaniment is played gently non-legato, to give a distinct feeling of difference in touch from the upper, melodic side. The thumb must be kept pp, in order to ward off those inevitable thumb bumps. The sixteenth notes are played with exaggerated forearm rotation, and the melody with a light up touch—more difficult to do than patting the head and circling the tummy at the same time. Note especially the contrast of mfand pp; and be on guard against pressing the melody tones after they have sounded.

Now, try Ex. 3. The right hand plays all melody tones with third finger only, with free full arm touch, with utmost relaxation, but without holding any tone. *Legato* is achieved by using the damper pedal.



As you play this theme alone, examine it carefully; note how consistently it rises to the C-sharp (Measure 3) and falls to the E (Measure 5). Measure 1 rises; Measure 2 falls slightly; Measure 3, extremely active with a slight pause on the following C-sharp; Measure 4 also active to the F-sharp, though less so than Measure 3; Measure 5 subsides beautifully. What superb contour Chopin has given these measures!


Now, as to individual tones, in piano playing one must be constantly on the watch not only for repeated melody tones, (*Continued on Page* 562)

World Radio History

### CLASSIC AND CONTEMPORARY SELECTIONS

### -\*-THEME

From Introduction, Piano Concerto in Bb Minor Tschaikowsky's Piano Concerto in B flat minor is the first of three that he wrote (Opus 23, Opus 44, and Opus 75). This luscious melody is one of the finest from the pen of this great Russian master. The con bravura passage should be played with great fire and force until the subito piano section is introduced. This lyric passage continues with an ever-diminishing effect until the final fortissimo chords. Grade 5.



World Radio History

### Edited by Guy Maier

### ETUDE

Chopin's markings for this Etude are exceptionally detailed and explicit; therefore, no additional directions (except fingerings) are necessary. See another page of this issue for a lesson on this piece by Guy Maier. Grade 7. F. CHOPIN. Op. 10. N



28

40

29

cresc.

THE ETUDE

26

536

3





World Radio History














# SHOWER OF JEWELS BALLET PRISMATIQUE

This brilliant composition falls in the class of those showy pieces, so valuable to the teacher because they sound far more difficult than they really are. It will unquestionably be used to brighten up a spot on many a student's recital program.














Copyright 1940 by Theodore Presser Co. 540

British Copyright secured THE ETUDE

















Copyright 1940 by Theodore Presser Co. 542

Grade 3

British Copyright secured THE ETUDE

FRANK GREY A. S. C. A. P.













AUGUST 1940

543

# EL CAPITAN

MARCH

Sousa himself felt that the march from his fantastic comic opera, "El Capitan," was one of his very best. El Capitan, like Don Quixote, is a bombastic pretender and this whole piece must be rattled off in swashbuckling style. Grade 3.













Copyright 1939 by The John Church Company

International Copyright THE ETUDE













# DREAM OF PIERROT





# HOW BEAUTIFUL ON THE MOUNTAINS





World Radio History

549




World Radio History

550



Gopyright renewal assigned MCMXXXIV to Oliver Ditson Company. Copyright MCMXXXVII by Oliver Ditson Company. International Copyright secured AUGUST 1940 551



552

THE ETUDE



BIRDS ON THE WING









Copyright MCMVII by Oliver Ditson Company AUGUST 1940

International Copyright secured 553

# SAUCY JENNY WREN



Copyright MCMXL by Oliver Ditson Company 554

International Copyright secured THE RTUDE

# Hill Billy and "River" Songs at Their Source

(Continued from Page 513) 'bout three miles or so." Instead of three miles, it must have been twice that.

Aunt Jane, was a sturdy little old woman past ninety, who was stepping briskly along a path with two other women. They all walked with the lithe, free tread of the mountain woman, setting one foot right in front of the other, as the Indian walks. Aunt Jane walked firmly along the path through a stubbly field, despite the fact that she had been sightless for years. Yes, she said simply, she knew all the old songs; had been singing them "nigh on forever." She used to be "a real good singer," she apologized, "but I hain't much good now."

On the little porch of her daughter's home she sat down in a straightbacked hickory chair, folded her full black skirts about her, lighted her little old clay pipe, and began singing her ballads in a thin, wavering voice. So well did she know the ballads and so willing was she to sing them that she sniffed impatiently now and then when we, taking them down on paper, could not catch the words and music as quickly as she thought we should.

"Mercy! Hain't y'all got hit down the late Cecil yet?" Then she would obligingly, al- lore collector.

though a bit scornfully, start all over again. Aunt Jane sang long stories in song about the "far countree" and the children who were sent away "for to study the grammaree" and about the maiden who:

"Slowli-slowli she got up

And slowli she came nigh him; And all she said when she got there.

Young man, I think you're dyin'."

Aunt Jane expected the words to fall straightaway into place, but, to tell the truth, a bit of translation was required. We became so entranced with the syllables of "countree" and "grammaree" that we lapsed into the tongue and passed each other the "sugaree" at breakfast the next morning.

#### A Spring of Siloam

Around Hindman in the "heart of the hills" of Knott county, where is situated the Hindman Mountain Settlement School, lies a fertile field for collection of folklore ballads. The school had its inception thirty-five years ago in the earnest plea of a rugged old mountaineer, "Uncle Solomon", who said that he had no "book l'arnin'", but that he wanted his children and grandchildren to have a chance at some "l'arnin'" and a new and broader life that lay beyond the hills. Numerous ballad collectors have visited Hindman, among them the late Cecil J. Sharpe, English folk-

in the river towns who talked fondly of "the good old river days", but none of them seemed to know any songs. There was an air of diffidence about those approached, which was unlike the attitude of the mountaineers, who accepted the situation in its and their simplicity. "Never could sing a note," some old riverman would mutter in embarrassment. But often he could-and did. It took a bit of coaxing, but finally he would be tapping his foot to the haunting rhythm of some tune that had drifted across the water when cotton bales were being loaded at Memphis or tobacco hogsheads rolled down the levee at Louisville.

There was Captain John Carroll. the oldest living pilot who navigated the rivers in the bygone days. He is eighty-eight now and has spent his life since boyhood on the river boats. Only recently he stood at the wheel in the pilot house of the "Ellen Richardson", out of port at Paducah, and took her up the Cumberland river. Captain Carroll averred solemnly that he had heard roustabouts singing all his life, but that the words and tunes had slipped his memory. Then he thought it over for a while and, a bit later, sitting in his little Paducah home, sang in his trembling tones the tale of "Pharaoh's Children" who "got drowned in the Red Sea", as it was sung years ago, he said, on the Cumberland river steam-

There were any number of people boats backing out of the port at the river towns who talked fondly Nashville.

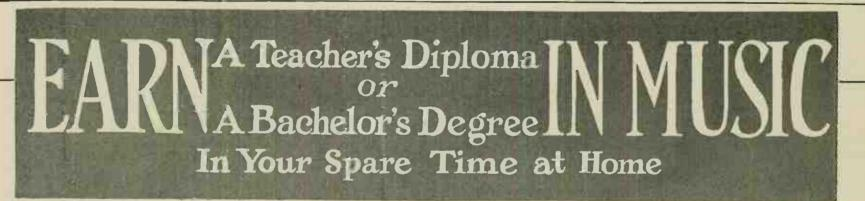
"Ben on the riveh nigh on to all my days, but I'se ninety-seven now, and I jest cain't remembeh." Those early roustabout days of his had become lost in the dim shadows of memory.

But we found others who could remember. The chances were that one riverman who failed to recall any of the bygone songs would think of somebody who could remember them —maybe in Smithland, maybe down at Cairo, or at Memphis or St. Louis.

The song collector, in full swing, will begin soon to wonder why anybody should bother about collecting antique furniture or stamps or bottles or what-not. He will discover there are many kindly, obliging people in the world who like to sing. He will listen to brave tales of olden days. He will hear strange words and music. And he will find it altogether entrancing.

Windjammer: "I graduated in playing the saxophone, from a correspondence school."

Bamboozle: "Well, you sure lost a lot of your mail."



In EVERY COMMUNITY there are ambitious men and women who know the advantages of new inspiration and ideas for their musical advancement. It is to those our Extension Courses are of the greatest benefit. We are the only school giving instruction in music by the Home Study Method which includes in its teaching all the courses necessary to obtain the Degree of Bachelor of Music.

The most successful musician, of course, is the very busy one. Yet he is the one who finds extra time for something worth while. And to such a one Extension courses are the greatest boon. It isn't always possible to give up an interesting class or position and go away for instruction.

This method of study is equally advantageous to the beginner or the amateur. Because the work can be done at home in spare time, with no interference with one's regular work, many minutes each day may be used which ordinarily go to waste.

#### Look Back Over the Last Year

What progress have you made? Ferhaps you have wanted to send for our catalog and sample lessons be-

The Increased Requirement for DEGREES has Resulted in Larger Demands for the ADVANCED COURSES offered by

(Address Dept. A-198) 1525 E. 53rd ST., CHICAGO, ILL.

fore—just to look into them. That is your privilege. We offer them without obligation to you. There is a greater demand all the time for the courses

There is a greater demand all the time for the courses we offer, as they fit teachers for better positions. This is an age of specialization and the specialist is earning fully double or more the salary of a musician with only a general knowledge. Openings in the music field are growing very rapidly. There are big paying positions for those who are ready for them.

Do you hold the Key

to the best teaching

#### position—a Diploma?

It is up to YOU. On your own decision will rest your future success. Fit yourself for a bigger position — demand larger fees. You can do it! ES has Resulted in This great musical organization now in its 37th successful year—has developed and trained many musicians and many successful teachers. To you we offer the same advantages which have been given to them. Now is the opportune time to clip the coupon. Don't wait any longer! The coupon will bring you information about the lessons which will be of untold value. **R** Opportunity—Mail the Coupon TODAY!

l	S		Y	C	וו	U	K		C	1	pp	00	r	tu	in	ui	t y	-	-	M	la	uil		1
	-	-	-	-	-	-	-	-	-	-	=	=	=	-	-	-	-	-	-	-	-	-	-	ş

N	I٧	ERS	TY	EXTENSION	CONSERVATORY,	Dept. A-198	
1	5	25 E	52.	d Street Chi	anda Illinoia		

Please send me catalog, sample lessons and full information regarding course I have marked with an X below.

	Cornet Ear Training and Sight Singing History of Music Saxophone Choral Conducting Piano Accordion Clarinet Banjo Violin Reed Organ Adult or Juvenile
City	State
Are you teaching now?	
you?	you hold a Teacher's Certificate? Have you
studied Harmony?	
of Music 2	

# The Mental Approach to Singing

#### (Continued from Page 510)

onated, in the head cavities ("dans la masque" as the French put it), it will find its way down into the throat. Hence the varieties of white, throaty, or defective tone which trouble many beginners. The structure of the head bones that form the cavities acts in the manner of a sounding board of a violin; and it is the sounding board, not the strings, which imparts its tone to a Stradivarius. Vocal tone always should be amplified in the head chambers of resonance, which must be kept open. free, and unrestricted.

Strong vibration is felt back of the nose and under the eyes, and a forward humming ring gives intensity, carrying power, solidity, and character to the tones. It is powerful and insinuating, allowing the voice to rise above massed orchestral sound. It is the natural overtone to the fundamental tone, the divine spark of sound, which kindles sympathy in one's hearers and assures the singer of harmonious unity between his inner forces and his outer means of expression.

Resonance requires the absence of any obstacles along the way. Thus, great care should be exerted in placing the tongue and holding the lips. The base of the tongue must lie low, and the lips should be as arched, or rounded, as possible. Practice tones on all vowel sounds, seeking this forward, rounded resonance even for those that are not habitually formed by a forward lip position. A good rule is to think "O" even in singing the closed vowel "EE." Experience has taught me that all vowels can thus be given a round, ringing, forward hum, if the organs of speech are carefully adjusted, and if the tones are allowed to ride freely along the palate.

I believe that every singer should learn to dance. There is no better means of mastering rhythm. Many difficulties that seem to be vocal are often the result of some lack of rhythm, and the rhythmic insistence of dancing while practicing helps to overcome them. If you sing a waltz, or a tarantelle, you can improve your rendition by phrasing according to the figures and forms of the dance itself.

#### The Singer and Her Audience

Many have asked whether there are differences of technic for concert and for microphone work. Certainly, there are; but such differences are entirely psychological, never vocal. There is only one way to sing, and that is the right way. Whether one sings into a microphone without studio guests, or faces an audience of thousands, the vocal projection should not vary in any way. What does vary,

response, he gains in more intimate contact with greater numbers. The concert singer derives much encouragement from the human flow of magnetism between himself and his hearers.

The subject of what to sing and where, has been long my hobby, and it was very gratifying to be invited to present my views on the subject before the Music Teachers' Guild of Nebraska, in a lecture given in Omaha, before recent recitals there.

In making a program, the singer must consider the size of the hall, the general type of her audience, and her own best aptitudes. A program in a small hall would differ greatly from a recital in Carnegie Hall, or an outdoor concert. One group at least should always be sung in the language of the audience. A singer, whose best interpretations come to light in the art song, should not offer a program of operatic arias.

Successful programs are planned, not to be "different", but to give pleasure. The performer owes his audience a deal of gratitude, and his program is one means of saying 'Thank You!" More than that, every program an audience hears can make music seem lovelier-or the reverse. Thus, the singer carries a considerable responsibility and it must be reckoned with, in program building.

#### Treasures Worth the Seeking

There are more neglected gems in the realm of song than in any other field of music. Why not chart a song-Baedecker for yourself? Each type, style, and nationality of song carries a hallmark of its own. There are exquisite songs, both sacred and secular, dating as far back as the twelfth century, and reflecting man's eternal and instinctive reaching out for beauty. A good varied program might well contain one or more of these. The singer of scholarly tastes will revel in the varied musical settings for Shakespeare's poems. We can always count on Schubert, Schumann, Mendelssohn, and Brahms for "mood" songs of haunting melody. If the singer wishes to depart from "standard" composers (and there is no valid reason why he should not) a selection of more "striking" appeal may be made from the works of Richard Strauss, Grieg, Tschaikowsky, Moussorgsky, and Rachmaninoff. Or one may choose by nation rather than type, investigating the Italian literature of songs, from Scarlatti to the moderns, Respighi and Castelnuovo-Tedesco; while those who have mastered Spanish will find a wealth of comparatively unexplored material in the songs of Spain, South America, and Mexico.

As to French songs, some feel that they stand as the "bon-bons" of vocal literature, lacking depth and persuasiveness. Personally, I cannot however, is the mental approach, agree with this view. From the old

radio singer loses in direct audience and Massenet, down to Debussy, Duparc, and Milhaud, the vocal literature of France has great charm and fragrance. The songs of Debussy lend themselves especially well to radio recitals, because of their intimate nature. So do folk songs, where music and words are usually born "twins." Poetry is as important as music in radio, where the audience is unseeing as well as unseen. Radio needs the intimate quality. The mechanical nature of radio projection requires a compensating personal touch in the material broadcast. Debussy says that the function of music is "humbly to give pleasure", and nowhere is this artistic creed better demonstrated than in his own songs. It is the finest creed the singer can take for his own, in building his mental approach to his art.

## "The Shorter Road" to Fine Singing (Continued from Page 526)

This Exercise 5 is to be sung with ever increasing rapidity, with articulation of consonants and enunciation of vowels exaggerated; and always, in all exercises, the sensation of a smile. Additional facility of utterance may be acquired through reversing the order of the syllables.

In cases where there is a tendency to contract the throat and stiffen the jaw when changing to a *pianissimo* tone on notes above E-natural (fourth space of treble staff), we have found the use of the combination, oo-wah, together with the thought of resting



the voice upon an elevated chest, and an imaginary stretching of the mouth roof-which arches the soft palate-and a "sighing" of the tone to the region of the bridge of the nose and the forehead, to be most effective.

Light tenors will do well to try



In this exercise, one of twenty consonants—x is omitted—is placed before each vowel, commencing with 1 as it is the only one that assures free action of the tongue, and of the muscles around the root of the tongue, which are directly attached to the larvnx.

Bearing in mind that singing is a supernormal effort, let us tone upnot down—the nervous and muscular systems. Let us give the student a physique to support supernormal effort, breath capacity and pressure to

and the choice of material. What the folk songs, through Gounod, Franck, propel the voice, breath control to govern the voice, muscular flexibility towards range extension and technical facility, and then heap on the idealistic-the more the better.

### Making Practice Produce (Continued from Page 522)

the processes of growth. This shortening of the exercise practice is a benefit to the pupil in time and effort saved, makes it easier for him to maintain his interest, and is a boon to the teacher, in that the pupil returns with his lesson well learned.

By the time the nine months stage is reached the exercises should be practiced only every other day, and for not more than an hour-if that long. The remainder of the time available for practice should be devoted to pieces. Of course these always should be one or two grades behind the exercises. For it is highly important to cultivate the point of view that one phase of the practice is developmental and the other a demonstration of ability because of development. The amount of time to be devoted daily to practicing pieces or musical compositions (in other words, expressing one's ability) is determined solely by fatigue. It is absurd to go on with practice after one has tired. For nothing can be achieved and time and energy are wasted.

There is one other point that cannot be ignored, if a healthy progress is to be maintained. The age old "one day of rest in seven." Industrial records have proven conclusively the wisdom in this. Efficiency falls off rapidly on a seven day a week schedule. This does not mean that the pupil dare not touch his instrument on his "Sunday." Merely that there shall be no serious study.

From the foregoing it will be seen that conscious concentration during practice is what produces the development, and, when this is coördinated to the growth cycles, a sound progress takes place within the quickest possible time. Some, of the principles set forth here may appear a bit radical or dogmatic but they will bear out their correctness if systematically applied. The writer has obtained startling results in special test cases with individuals who were not even musically inclined. These principles offer a concentrated key to a flawless technic in the minimum of time.

#### A Taste for Perfection

"No talent will be pure and correct if from the first lessons the teacher has not sought to inspire the taste for perfection; for, without this taste, the pupil who attempts too difficult music is contented with a moderate degree of perfection, which is a fatal thing in the study of art."-F. Le Couppey.

# **VOICE QUESTIONS**

# Answered by DR. NICHOLAS DOUTY

No question will be answered in THE ETUDE unless accompanied by the full name and address of the inquirer. Only initials, or pseudonym given, will be published.

and address of the inquirer. Only initial Should He Join the U. S. Army? Q I am twenty two and I have a bari-one rules with great possibilities. I do solo where in church, orator o, and concert, in my home town. I am unemployed but I have a charace to join the Army, and I could arrange to do any part of the United States. I wood have to sign up for three years?--D. D. S.

A. Surely the recruiting sergeant could tell you just what your duties would be in the U. S. Army. Ask him to tell you if there would be any place to practice, what hours you would be free, and how often you would have leave. The magnificent physical drill, the open air life, and the good food, all are very fine things for a young man. in peace time, and you would leave the army a finer physical spectimen than you were when you physical specimen than you were when you entered it. Ask the sergeant. He always knows everything in heaven and earth, and the other place too. But I would hate to meet a promising baritone doing Kitchen Police for being A. W. O. L.

Breathing Q. I should like to know how to breather correctly during singing. Some say breather one way, and others say breather another way I should like to know the correct way. I find that I can sing clearer and with bet-ter tone quality if I pay no attention to it. Is it possible that I breather more correctly when I breather that way! 2. Is there a book that I could get that would help me!--A. E. J.

A. Please read W. Warren Shaw's excellent and sensible article upon breathing, in the April, 1939, issue of THE ETUDE. Also my an-swers to several confused breathers in various issues of that magazine. First of all, one must learn to breathe naturally; and, as you have found out to your distress, every de-parture from natural breathing will be at-tended with more difficulty of breath control and poorer tone quality. There are many books which explain breathing anatomically. and many others that will provide you with breathing gymnastics. You may read some of these and practice some of the exercises. However, remember that Nature is the surest guide, and, if you breathe naturally and deeply, you are apt to breathe well.

#### **Questions About Various Subjects**

Q. Please answer the following questions: I. What are the grand scales? Z. Please draw a diagram of head, throat and other organs used for vocal development


and control. 3. Which is best, an early curcer, or early rocalization for pleasure, or years of developmentt

4. Should vocal music be carefully looked over and played one or more times before sing ing?

5. How should vocal music be selected?

5. How should vocal music be selected? 6. Should one be able to sing at sight with-out instrumental accompaniment, and without sheet music as well as with both? 7. Which is best, group or individual sing-ing, for finding faults?--E. E. S.

A. 1. By the expression "Grand Scale" I suppose you mean the Great Scale recom-mended by Lilli Lehmann in her book, "How to Sing".



Sing carefully, with great attention to tone quality and breathing. Transpose to suit the voice. 2. It would not be possible to draw a single diagram representing all the organs used in singing and speaking Quite a number of diagrams would be necessary, and I am afraid

UDE unless accompanied by the full name als, or pseudonym given, will be published.
THE ETUDE could scarcely give us enough room for them all in this column. Prochowsky's "Singing School", Behnke and Pearce's "Voice. Song and Speech", and many other books have excellent diagrams and explanations, and they all may be obtained through the publishers of THE ETUDE.
Certainly the best way to learn how to sing well is to develop body, mind and musicianship, by careful training with a good singing teacher through a number of years. Only a few extraordinarily talented people are able to obtain what you call a career in their earlier years and without an adequate number of lessons. Singing for pleasure, without direction, usually leads to the formation of many vocal faults.
Study your songs carefully, by playing the words over very softly, until you are certain of their correct pronunciation, until you understand their meaning so that both of music and of voice production.
Select songs that lie well in your voice, that have words that are comparatively easy to pronounce and whose words and music and music and production.
To sing well at sight, with or without

appeal to you. 6. To sing well at sight, with or without instrumental accompaniment, is a difficult instrumental accompaniment, is a difficult but very valuable accomplishment, and one that will be of great use to you all through your musical life. I cannot understand the rest of your question. How can one learn to read without having the music? 7. One learns to sing more quickly, and more thoroughly, through individual lessons given by a well trained singing teacher. He can discern and point out mittakes of tone

given by a well trained singing teacher. He can discern and point out mistakes of tone production, phrasing, breathing and pronun-ciation, which might escape his notice in group singing. Group singing is very valu-able to accustom one to part singing, to help one's reading, to develop a sense of ensemble, and to relieve one of nervousness. The two forms of singing should be developed, as nearly as possible, simultaneously.

The Yonng Bass with a Long Range Q. I am eighteen years old, a bass, and I am having trouble with my roice. I used to sing to B below the bass staff, but recently it dropped until I am nore able to sing B-flat below the staff. My range is from the low B-flat to G third line above the staff. How can I develop the love B-flat and C, and how can I clear up the notes above middle C? Before the sudden drop in my roice I could sing the upper G without strain, but of late I cun sing it only with great difficulty. Can you suggest any corrections? Is there any proven way to blend the "false voice" with the higher regis-ier, without a break?—D. C. L. ter, without a break ?- D. C. L.

A.-1. The bass voice is seldom completely settled at the early age of eighteen. Your body is still undergoing those processes of change which turn a youth into a man. These change which tuttergoing those processes of changes which tutter a youth into a man. These changes of both body and mind will continue until you are about twenty-three or four. By that time your voice may be said to be settled. 2. The range you specify is a very long one. It will be valuable to you, if all the tones are of the same quality and volume, and if you can pronounce your words clearly and confortably upon them. Very few of the most famous basses find themselves gifted with such a number of beautiful tones. They usu-ally have to be contented with about two octaves, and they develop and refine these tones until they are completely under con-trol, with every nuance of expression and style. Study, then, the usual exercises: scales, thirds, arpegios, and so on; make yourself a better musician; learn languages; and culti-vate a repertoire so that when your voice vate a repertoint, real larguages, and cutt-vate a repertoint so that when your voice becomes thoroughly settled and reliable, you will not have lost time. Do not attempt to develop your lowest and highest tones by practicing them alone.

practicing them alone. 3. I have discussed in several numbers of THE ETUPE the question of the *fulsctio* voice. Please read these answers. The baritone has less need to experiment with the *falsctio* voice than the tenor; for, after all, the bari-tone has a very manly sound, and the *falsctio* voice has not.





Above is a sample of work done on the Corona Musician's Model, Keyboard #195. Even the amateur typist can copy music neatly, quickly, and accurately.

0	٢	0	1		5		-		H	Ь	-
•	5	73	4	5	6	7	8	9	×	7	
							I			-	
							i		р Ц	1	
a	S	đ	f	g	h	j	К <b>k</b>	1	5	9	
Z	x	C	v	В	N	М			9:		
Z	x	С	v	Ъ	n	m	9	٥	?		

Characters on the Corona Musician's Model. Keyboard #195.

#### Price: Sterling Portable Model \$75.00

L. C. Smith Model slightly higher. Deferred payments may be arranged.

#### Write for Further Information

L. C. SMITH & CORONA TYPEWRITERS INC. SYRACUSE **New York** 

## A Story Book Recital

(Continued from Page 512)

(They play.)

GOLDIE LOCKS: Raggedy Ann knows a piece about swatting a fly.

MOTHER GOOSE: Let's hear it. (Raggedy Ann plays.)

JACK AND JILL: US next?

(Mother Goose nods. They play.

Enter Jack with Boy Blue.) MOTHER GOOSE: So you did find

him. Boy Blue, you had better play your piece before you fall asleep again.

(He plays. In the middle of his piece, Boy Blue starts to fall asleep, and all during the rest of the time, Jack tries to keep him awake.)

JACK BE NIMBLE (shaking Boy Blue): Wake up and finish your piece.

(Boy Blue finishes and Jack plays next.)

MOTHER GOOSE: Mr. and Mrs. Jack Sprat may be next.

(They play a duet.)

CURLY LOCKS: Is it my turn now? (Mother Goose nods. She plays. Then Polly and Sukey play a duet. The door bell rings; Alice goes to door.)

ALICE: Come in, Mother Hubbard and Mrs. MacGreggor. You are just in time to join our Recital. But first you must hear Lucy Locket and Kitty Fisher play their duet.

(Lucy and Kitty play.)

MRS. MACGREGGOR: How nice! Now may I play about that naughty Peter Rabbit that is always getting into our cabbage patch.

(Plays.)

MOTHER HUBBARD: And I'll play about my wonderful dog. This is about the time I went to buy him a wig, and when I came back, he was dancing.

(She plays. As Mother Hubbard finishes, enter Polly and Molly.)

POLLY: Oh dear, what can the matter be?

MOLLY: Johnny's so long at the Fair!

MOTHER GOOSE (putting an arm around each): Never mind, my dears. Play a piece for us and the time will go faster.

(They play Johnny's so Long at the Fair)

MRS. PETER PUMPKIN EATER (running in and looking all around): Oh please hide me. Peter wants to put me in a pumpkin shell!

ALICE: Everyone who comes in here must play a piece.

MRS. PETER: Well if you're sure Peter won't find me, I'll play.

(She plays. At the end, Miss Lily enters followed by other children.) MISS LILY: Are we late? I want to play a piece too.

ALICE: You are just in time. DO IX QUEEN AND KNAVE OF HEARTS play something.

(She plays.)

OTHER CHILDREN: Mother Goose, May we sing a song for Alice?

ALICE: Oh. please do! I wish I had practiced harder. then I could play for you.

FAIRY: I'll play for you.

(The group sing some Mother Goose song.)

MOTHER GOOSE: It's getting late, so let's sing our farewell song for Alice.

(Others come in and all group themselves tableau.)

STORYBOOK LAND

#### (Tune: Santa Claus Land)

You have been to the place we call Storybook Land,

And met all the friends you adore. You have listened to music; of course, now we know

You will practice as never before. Storybook Land, Storybook Land,

practice, and then you'll know The joys of the children of Story-

book Land, And the love of your music will grow. \* \* \*

I. CINDERELLA (Music she heard at the

Ball) Cat. No. Title Composer Gr. ....Slater 2

- 14116
   Cinderella
   .....

   26803
   Silver Slippers
   ....

   F. A.
   ....
   ....

   Williams 31/2 18609 Queen of the Ball Room.
- Rolfe 2 5602 Cinderella ... H. A. Williams 3
- II. BETTY BLUE (Lost her best shoe)

25049 Little Betty Blue....Peery 1 26168 Betty's First Waltz. F. M. Light 1

Step Lightly......H. L. Cramm 1-2

III RED RIDING HOOD (Caught in the rain) 19227 Raindrop Gavotte .

H. L. Cramm 3 26397 Patter Sower...Crammond 3 26397 Patter of the Rain. . Richter 11/2

IV SNOW WHITE (Something about

- Dwarfs) 26361 In the Kingdom of the .Richter 2
- 26375 The Gloopie's Band..... Copeland 2
- 14517 Dance of the Gnomes. F. A. Williams 3 19747 Midgets' Parade....Ewing 21

2162 Prince Charming Gavotte. Rathbun 3

V MING LOW (Solo)

17837	The Three Funny Men. Kern	3
26095	In a Chinese Garden	
	Overholt	2
02495	Chinatown I U Pagers	914

- Chinatown ....J. H. Roge 26310 China Boy ..... Clafflin 2
- VI WING FOO AND SING LEE (Duet) 19260 Chattering Chinaman. Paldi 2 Mr. Ming .. 26056 Baines 3 Wing Foo ... Burleigh-Orem 3 26536
- VII MRS. FARMER (About 3 blind mice) 13996 Three Blind Mice.....Kern 1

		Rolfe	21/2
 		Spaulding	2

VIII MOTHER GOOSE AND ALICE (Duet, while King looks on) 22631 Promenade .....

- .....Cramm 2 26895 King's Review Baines-Hodson 21/2
- (Duet)
  - 4386 Come, Join the Dance. Waltz Schlesinger 1 4837 Jolly Company. Polka.

Schlesinger 1

3241 Come, Dance With me. Webb 3 How to Give Life to

the Hymn

(Continued from Page 527)

practice of phrasing gives the choir

and congregation a chance to

breathe; in fact it forces them to

take a breath so that they are ready

for the next note on time. If the

organist is constantly alert to the

meaning of the words and the punc-

tuation marks, he can do much to

enhance the beauty of the words to

The Prince of Stops

the Great should always be used. It

supports congregational singing as

no other stop is capable of doing,

thereby serving as an admirable lead

for the congregation. Many organists

seem to be wary of using the Diapa-

son, especially if it is unenclosed, as

is often the case on the Great. It

must be remembered that the richest

tones of the organ are those of the

Diapason, and, although the effect

sounds unduly loud to the organist

who may be but a few inches away

from some of its pipes, it produces a

solidity of tone which the manufac-

turers of electronic instruments

would give much to be able to re-

To illustrate on a medium sized

two manual organ what would con-

stitute a good support for singing, a

combination like the following would

Great. Melodia, Viol de gamba,

Swell. Salicional, Gedeckt, Flute 4',

Pedals. Bourdon 16', coupled to

From the above as a basis, if

slightly louder effects are desired, the

Great Octave 4' (which is a small

Open Diapason an octave higher)

may be added. To add brilliancy, a

reed, such as Oboe or Cornopean,

may be drawn along with Sw. to

Sw. 16' and 4'. Gt. to Gt. 4' could be

used also if the effect is not too

"squealy." In this connection it must

be said that freak combinations are

much out of place in hymn playing.

stanzas of hymns. In general allow

an extra measure by lengthening the

last note of the hymn almost twice

its length succeeded by a rest. For

instance, if the last note were a

whole note (four beats), hold it for

seven and rest for one beat, thereby

Let the organist or choir director

bear in mind that hymn singing is

for all. Back in the 16th century

Martin Luther realized that the con-

gregation should have a greater

share in the church ritual and advo-

cated the use of the chorale, the

predecessor to the hymn. Let us keep

Luther's Reformation dear to our

memories and foster the cause of

THE ETUDE

keeping the rhythm intact.

congregational singing.

Be sure to give ample time between

Diapason, coupled to Great

For hymns the Open Diapason on

the worshippers.

produce.

be satisfactory:

Open Diapason

Great and Swell

- X BO-PEEP
  - Little Bo-Peep .... Berwald 2 30363 Miss Bo-Peep ..... H Frolic of the Lambs... 26292 .Hopkins 2 7666 Engelmann 1
- 26482 The Little White Lamb.... Bennett 11/2 13452 Little Bo-Peep. Greenwald 112
- XI MISTRESS MARY AND GOLDIE LOCKS
  - (Duet) ... Fink 21/2
- 9326 Meadow Flowers.....Fink 2 19901 Violets. Intermezzo..Hamer 3
- In a Garden....Spaulding 11/2 13116 25123 Lilac Blossoms
  - Wenrich-Zilcher 3
- XII RAGGEDY ANN (Swatting Fly Piece) 26457 After a Fly....
  - ....Burnam 2 25289 Rag Doll's Lullaby. . Schick 2
- XIII JACK AND JILL (Duet)
- 3796 To the Playground Margstein 2 18249 Head Over Heels. . Sartorio 2-3
- XIV BOY BLUE (Sleepy)
- 24482 Boy Blue and Bo-Peep....
- Johnson 2 17374 Early to Bed . Rolfe
- 13817 Shepherd's Repose. Schmoll 3
- XV JACK BE NIMBLE

26814 Jack, Be Nimble...Burnam 11/2 23957 Jack Jump Over the Can-.Bilbro 2 dlestick 22980 Hop, Skip and Jump. Rolfe 2

XVI MR. AND MRS. JACK SPRAT (Duet) 17473 Comrades Waltz.....Rolfe 2 23373 Frolicking March..Voorhies 3

XVII CURLY LOCKS

16688 Little Golden Locks. Lawson 1 9803 Curly Locks. Waltz...Rowe 2

XVIII POLLY AND SUKEY (Duet) 18898 Sparkling Eyes.... Anthony 21/2 24627 Young Hearts .... Valdemar 21/2

- XIX LUCY LOCKET AND KITTY FISHER (Duet)
- 17541 Cheerful Hearts. . Spaulding 2 17474 Happy Recollections. . Rolfe 2
- XX MRS. MACGREGGOR 19857 The March Hare.
- ...Paldi 2½ 25230 Little Brown Bunny. Hopkins 112 Grey 21 25291 Rabbit Patrol ..... 18412 The Rabbit ..... Baines 21/2 XXI MOTHER HUBBARD (Dog dancing) 23888 Old Mother Hubbard..
  - Johnson 2 12052 Old Mother Hubbard.....
- Rogers 1 14742 Little Dog Game....Rolje 2<sup>1</sup>/<sub>2</sub> 6841 Old Mother Hubbard... Spaulding 2

24741 Joyous Home Coming. . Beer 2

30365 Peter, Peter Pumpkin Eater and Ding Dong Bell (1 piece) ......Berwald 2

6844 Peter, Peter Pumpkin Eater

26141 March of the Pumpkins.

XXV CHILDREN SING MOTHER GOOSE

12049 Four Favorites After Mother

Goose (Suite Complete,

with Words) .....Rogers 1

3707 Marching Song (With

Words)

XXIV MISS LILY

SONG

World Radio History

Spaulding 2

Copeland 2

... Metzler 2

18208 Homeward Bound, Anthony 21/2

XXII POLLY AND MOLLY (Duet)

XXIII MRS. PETER PUMPKIN EATER



TEACHERS —You can encourage parenta to k=ep up children's music lesons if you don't discourage them with the cost of music, CENTURY EDITION -at only loc-keeps the cost of pieces at a minimum -yet, doesn't restrict your teaching in any way.

Remember, this standardized price has not been achieved by printing an inferior Edition. If you are at all skeptheal segarding this, we would urne you most cannestix, for you over sake and for the benefit of your students, that you secure a copy of Century and compare it with any other existing edition which yeu may have or may be familiar with, and we are certain that Century will prove positively and con-clusively that it has no superior.

All the suitable classics and a multitude of Stand-ard modern compositions are available in "CEN-TL'RY" at this tandardized 15c price, irrespective as the methan the Edition contains tra or twenty

Here are a few selected at random from our catalogue:

### CENTURY PIANO SOLOS, 15c ed.

#### VIOLIN AND PIANO DUETS, 15c ea.

Each number has separate parts for Violin & Plano 

2178 1272 1144 2667 1235 1275 2401 1457 1457 1457 1457 1460 2129 1151 500 2666 1744

The Century Catalorus contains over 3,000 compo-sitions consisting of PIANO SOLOS—DUOS and TRIOS—VIOLIM and PIANO—DUOS—TRIOS and QUARTETS—SAXOPHONE and PIANO— MANDOLIN and GUITAR and VOCAL

Ask your dulter for Century music, and if he can't supply you, send you order direct to us Our com-plete catalogue will be mailed you FRLE on request.

CENTURY MUSIC PUBLISHING CO. 254 West 40 St., New York, M. Y.

**URGAN AND CHOIR QUESTIONS** 

## Answered by HENRY S. FRY, Mus. Doc. Ex-Dean of the Pennsylvania Chapter of the A. G. O.

No questions will be answered in THE ETUDE unless accompanied by the full name and address of the inquirer. Only initials, or preudonym given, will be pub-lisbed. Naturally, in fairness to all friends and advertisers, we can express no opinions as to the relative qualities of various instruments.

Q. Will you advise me how I may become an Associate of The American Guild of Organ-ists—what is required and ta whom I should write for full information.—M. C.

A. To become an Associate in The American Guild of Organists it is necessary first to become a Colleague (no examination required) and subsequently to take the neces-sary examination for the Associateship. A letter of inquiry to The American Guild of Organists, Room 3010 International Building, Rockefeller Center, 630 Fifth Avenue, New York City, will bring necessary information.

Q. We have a small, very old, but good pipe organ, hand pumped. We have difficulty pipe organ, and pumper. We have algorithmy in getting some one to pump the instrument. Can you give us a drawing of a hand made pumper! If you cannot help us in this, please give us the names and addresses of some firms that make blowers. Is there such a thing as an air storage tank on the market? I have such ar storage tank on the market 1 have such an arrangement on an automatic electric water pump. My thought is, since the organ has a "blow-off," if an air tank would do the vork we might put in a pump such as the filling stations use for tires.—C. II. W.

From the information we have, the suggestions you make would hardly be prac-tical Hand made pumps have been used, but you might find that type more expensive to construct than the cost of the purchase of a blower, and the latter might prove more satisfactory. Being an old instrument, the organ is probably built on low wind pressure and would not require a large blower. We suggest the installation of a standard blower designed for the particular purpose, and advise you to communicate with one or more of the following firms, asking for in-formation. Give them the specifications of the instrument and the wind pressure, so that they may know what size blower is re-quired. Instruction for installation should accompany the blower, so that it can be in-stalled by local people.

Kinetic Engineering Company, Union and Stewart Avenue, Lansdowne, Pennsylvania. Spencer Turbine Company, Hartford, Connecticut

Zephyr Electric Organ Blower Company,

Orrville, Ohla B. F. Blower Company, Incorporated, 41 Third Street, Fond du Lac, Wisconsin.

After years of piano playing and a desire to play he pipe organ, I now have an opportunity to learn this instrument. I have opportunity to learn this instrument. I have always had the idea that all organs include the Diapason. Principal and Melodia stops, This instrument has none of these stops; and, as so many of the argan pieces in The Elude have stops to be used that do not appear on the organ on which I practice, I am at a lows to know what substitutions to make, I am send my you a list of the stops. Will non please nume stops that will be good substitutes for them. that is, what other stops would make a name stops that will be good substitutes for them, that is, what other stops would make a tone similar to Quintadean and so forth. The stop on both manuals are so much alike. I am not able to clussify the stops as to which are apera tone, flates, reeds and strings. What combination would you advise for hymn play-ing.—G. M. S.

We will endeavor to indicate the quality Α. of the various stops and thus give you some idea of substitutions. The instrument you have is apparently a three stop unit with Sub Bass pedal. These three units are a string, an unimitative flute and a Dulciana (no Open Diapason). The Flute unit is used to produce in the Great organ Bourdon 16', Flute 8, Flute d'Amour 4', and Piccole 2'. In the Swell organ the same unit is used to produce Bourorgan the same that is used to produce Bour-don 16'. Stopped Flute 8', Flute 4' and Nazard  $2^{*}_{3}$ ' The string unit is used to produce in the Great organ Salicional 8' and Violina 4' and in the Swell Organ Viola 8. The Dulciana

unit is used to produce in the Great Organ Dulciana 8' and in the Swell Organ, Dulciana 8' and Dulciana 4'. The Flute and Stopped Flute (the same pipes) might be used as a substitute for Clarabella, Melodia and so forth. The Salicional 8' might be used as a substitute for Gamba, or, with tremolo as a substitute for Gamba, or, with tremolo as a substitute for Vox Celeste. The Dulciana 8' might be used as a substitute for Acelene. The Quintadena is probably a synthetic stop, a combination of the Stopped Flute 8' and Nazard 2%'. The Oboe also probably is syn-thetic and is a combination of Salicional 8' and Nazard 2%'. The Pedal Organ, with the exception of the Sub Bass is also derived from the three units. The classification will be: Dulciana unit—soft organ tone; Salicional— string tone; Flute—unimitative flute family. For playing of hymns for congregational singing you might try full Great organ with-out Bourdon 16' and all the Pedal stops.

Q. I have recently acquired a reed organ bearing the trade mark "Packard Organ" made by The Fort Wayne Organ Co., Fort Wayne, Indiana. Is this company still in existence? I enclose list of slops included in the instrument. They are not marked as to pitch. Can you enlighten me on this point? Do you think these stops a good combination? Con you advise me as to combinations to use. I was told this organ was specially built and not a stock instrument. Is this true? Would it be practical to attack to the two swords?—A.L.B.
A We doubt whether the makers of the

A. We doubt whether the makers of the instrument are still active in the business. We will endeavor to indicate the pitch of the stops, which you can confirm by testing them and noting that 8' is normal pitch (same as piano) and that 4' stops speak an octave higher, and so forth. The following probably are 8' stops: Diapasen-Viola (may be 4') Dulcet Bass. Delicato, Cello, Dulcet Treble, Celeste and Melodia. The Violina and Flute probably are 4' stops. Vox Humana is a tremolo. Octave Coupier brings into action notes an octave away from those being played. 'Forte'' increases the power of the stops be-ng used, similarly to the increase of power ing used, similarily to the increase of power secured by use of knee swell. We cannot supsecured by use of knee swell. We cannot sup-ply the name of the blank stop (name miss-ing). We presume Dulcet Bass and Dulcet Treble to be soft 8' stops. Other 8' stops may be used to increase power, and 4' stops may be used to add brilliancy. We do not know whether the instrument was specially built or not. We advise you to consult a practical organ mechanic as to the changes you sug-gest. A blower probably can be installed gest. A blower probably can be installed.

Q. Enclosed is the operification of a unified Q. Enclosed is the operation of a unified organ which is being isstalled in our church. There are no pistons in complex iscluded, and we have been told they are seld in used by musicians; but we feel they are almost a necessily in a tawn of our size where just the average musician will plan. Will you advise as to this problem, and what is your impres-sions of these specifications for a \$.000 organ? — M. E. M. -M. E. M

We do not agree with the statement that pistons and couplers are seldon used by musicians. When they are svallable they are used. If "full organ" is available on either of your manuals, the instrument being uni-fied, no Swell to Great coupler is necessary. hed, ho Swell to Great coupler is necessary, but only the stops included in your pedal department are available when "full organ" is played—which means that all 4" stops (ex-cept the Flute 4') and all 2 and 23" stops are missing from the pedal. Pistons controlling combinations of stops certainly would be an advantage not only to the novice but also to advantage, not only to the novice but also to the experienced player. The instrument is evidently a four stop unit, with a 12 note Pedal Bourdon, and the price (\$2,000) was ample for an instrument of the specification.



#### NOTES ON THE LITERATURE OF THE PIANO By ALBERT LOCKWOOD

\$2.50 postpaid in the U.S.A.

An artist and teacher lists the composers and their piano music, with keen, delightfully expressed comment and advice to the pianist on the works which should be studied. The author was head of the Piano Department, University of Michigan, Ann Arbor, Michigan.

Order from

THE UNIVERSITY OF MICHIGAN PRESS ANN ARBOR, MICH 311 MAYNARD ST



## The Double Bass

#### (Continued from Page 532)

works. Hector Berlioz in his standard textbook on "Instrumentation" suggests that, in order to secure more open strings, several of the basses should tune in perfect fifths, a suggestion which has not received. much practical endorsement, probably because requiring for its full effects strings of abnormal construction. With his suggestion the first string is tuned to the A on the fifth line of the bass staff; the second string to D on the third line: the third string to G on the first line; and the fourth string to C on the second leger line below the staff. Up to the present time the scordatura of the double bass has been chiefly confined to the alteration of the E or fourth string. Thus Johannes Brahms directs that "some double basses tune the E string down to D." Richard Wagner, for the Introduction to "Das Rheingold", directs that half his double basses tune their E strings down to E-flat; while in the second act of his "Tristan und Isolde" he orders that two basses, for a few measures, tune their E strings down to C-sharp. All this, obviously, to secure a lower fundamental tone, for it is quite sure that the violin is the leader of the orchestra, and the double bass is the foundation, and the sustaining tonal energy of an adequate bass section is thrilling to hear.

#### Position in Playing

The position when playing is generally as follows; the instrument is tilted slightly backwards and sideways to the right, so that the right upper bout of the back rests against the player's body. The left leg is then placed close up to the back so that by raising the heel the knee is brought into contact with it, affording a support for the instrument. The right foot is placed firmly about a foot to the right and a little to the rear of the back. The table of the instrument will now be making a facing angle of about forty-five degrees with the player, and, by varying this with the left knee, he is given access to all the strings for bowing. The player's body should lean slightly forward for the same reason and also to counteract the weight of the bass against him. The correct placing of the right foot will ensure this. No attempt should be made to clutch the instrument round the neck with the left hand, as any fingering technic thus will be utterly impossible.

It is usual, in a long work or concert, to sit down while playing, a tall stool being provided for the purpose. In this case the right leg will be brought forward so that it extends along the side of the instrument, giving it additional support. Sometimes a convenient cross-bar on the

stool enables the player to support Czartoryski (whom the writer often his left heel comfortably.

The student is advised to stand while practicing. The player is somewhat under a disadvantage in rapid passages, as the strings of the instrument do not respond to the bow with the spontaneity of the higher stringed instruments; and, furthermore, the left hand has comparatively large distances to traverse on the finger board. The fingering is accomplished on the principle of a single whole tone for the span of the left hand, the second finger being used for intermediate half tones. Sometimes, however, considerable technical dexterity is exacted from double bass players. Pizzicato and tremolo both are effective on the instrument. The former was discovered not so long ago by jazz players, and a bass "slapper" was immediately added to every up to date dance band. Muted tones are never found in double bass music, for a mute suitable for use on the instrument would be an impossibility, weighing about two pounds.

# Flowers of a Great Musical Epoch

#### (Continued from Page 533)

preceding prelude! Storms are hurled from the clouds. The expression is somber and tragic. Practice with each hand separately. Shift the accent of the right hand thus:



Lento. A priceless jewel. One of Chopin's biographers, Willeby, considers it the most beautiful of all the preludes. Kleczinski and Mathias are of the same opinion. The middle section is ecstatic in feeling, while the close, with its unexpected modulations and the touching song of the two voices, speaks of a troubled soul.

Prelude XIV, in E-flat minor; Allegro. Georges Mathias is authority for the observation that this page must be given a dramatic interpretation, and that the indication, pesante. is not to be taken tco literally. Some rhythms to be applied in practice are:



tenuto. Georges Mathias, Stephen Heller, the great artist Alkan, Prince

met at the home of Mathias), all these heard Chopin play, and all agreed that as a pianist he was unique. All said that his hand had a matchless suppleness, that his legato was ideal, that his knowledge of pedaling surpassed anything that could be imagined, and that he had great power at his command, despite the legend to the contrary. "His pianissimo was so delicate," said Moscheles, "that he did not need to make use of a fortissimo."

Thus, then he played the Prelude XV

Chopin often required that, at the same time, the accompaniment should maintain strictly uniform tempo, while the part which sang the melody should be allowed freedom of expression, occasionally a change of movement. It was thus that the rubato of Chopin was played.

Prelude XVI. in B-flat minor: Presto con fuoco. Of extraordinary vehemence, a transport of feverish movement, this composition is one of the most magnificent of all the twentyfive masterpieces of preludes. The line persisting in the right hand, the powerful bass figures, all have a tremendous effect. Care must be taken that the bass is not so heavy as to crush the line of the right hand.

Several rhythms are useful for the development of this melody of the right hand.

Ex.10	

Practice them forte, mezzoforte and pianissimo.

Prelude XVII, in A-flat major; Allegretto. "This is a little romance that must be told with the fingers," said Rubinstein. Niecks compared this piece with the "Songs Without Words" of Mendelssohn. When some one made this comparison to Mendelssohn himself, gifted writer of the "Midsummer Night's Dream" music, he replied, "Yes, I love this composition. I cannot say how much, nor for what reason. But I can assure you that I never could have written it."

Prelude XVIII. in F minor: Allegro molto. A dramatic memory. A sketch of a vocal recitative interrupted by chords from an orchestra, perhaps the fragment of a still more important composition.

Prelude XIX, in E-flat major; Vivace. A masterpiece of grace and delicacy, a dance of elves.

Practice it by holding as many notes as possible, and mezzoforte. Its chief rhythms are:



Prelude XX, in C minor; Largo. A magnificent chorale, beginning f, continuing p, and ending pp. Multum in parvo (much in little)

Prelude XXI, in B-flat major; Cantabile. This work can compare with the most poetic nocturnes of the master. Practice the double notes in the left hand slowly and legatissimo.

Prelude XXII. in G minor: Molto agitato. Chopin expresses with the same power of art all feelings. whether the most tender, the most passionate, or the most lofty.

Prelude XXIII, in F major; Moderato. A short composition, of exquisite grace. The sixteenths of the right hand must float upon the melody, skimming above it. There is nothing to equal these few lines, so light, so fluid, so ethereal, so imponderable. And how the close is made distant and mysterious by the strange E-flat of the last measure!

Prelude XXIV, in D minor; Allegro appassionato. Carried along at a furious pace, this prelude seems like some tropical storm shot through with terrific lightning. It may be thought of as a pendant to the beautiful Etude in C minor, Op. 25, No. 12. It is the mightiest of the preludes, and, in spite of its brevity, may well be considered one of the great masterpieces of Chopin; one of the masterpieces of all music.

Prelude XXV, in C-sharp minor; Sostenuto. This prelude, Op. 45, is the only composition, outside the twentyfour in the famous Op. 28, to which Chopin gave this title, and perhaps for the want of a more apt classification. It starts with an introductory phrase rather suggestive of the beginning of Mendelssohn's Song Without Words, No. 2, and then drifts into a melody that James Huneker characterized as, "Oh, so Brahmsian, that bittersweet lingering, that spiritual reverie in which the musical idea is gently propelled, as if in some elusive dream.

As it comes to a close there is a fascinating Cadenza, to be played a piacere and piano (perhaps pianissimo), the ending of which antedated by about fifteen years a leitmotif which Wagner assigned to the gesture with which Alberich greets the first rays of the rising sun as they faintly outline the Rheingold.

If it is not one of the composer's most popular works, it holds a subtle charm well worth the seeking after. Of this one Chopin wrote. "It is well modulated"; and well is the proper expletive, for in its middle section it smoothly glides as far afield as the key of G-flat major and its relative E-flat minor, and then melliflously meanders through several tonalities till again it rests on the doorstep of its home key. Following the Cadenza there is a transient modulation into D major and back again to some delicious closing measures in E major. \* \* \*

"Music is a shower-bath of the soul." -Schopenauer.

# **VIOLIN QUESTIONS**

# Answered by **BOBERT BRAINE**

No questions will be answered in THE ETEDE unless accompanied by the full name and address of the inquirer. Only initials, or pseudonym given, will be published.

Cleaning the Bow D. G. J.—Your letter fails to state whether it is the stick of the bow or the hair, which you want to clean. If it is the stick, you can clean it with Liquid Veneer. Shake the bottle ucroughly; then saturate about one yard of cheese cloth with Laquid Veneer, and rub the stick of the bow with it. Then polish with a dry piece of cheese cloth. If the hair of the bow is very much sofied, take a clean tooth brush, wet it, and rub lightly over a cake of Ivery soap. Rub the bristles of the tooth brush over the hair of the bow, which should first be tightened, until the hairs are thoroughly cleaned. Then wash out the tooth brush. until be tightened, until the hairs are thoroughly cleaned. Then wash out the tooth brush. until the bristles are free from soap, and rub the hairs of the bow until the soap is removed. After the hairs are dry, the bow may be thoroughly rosined.

Names of Famous Violins Y. J. K.—The names, by which the famous violins of the Cremona makers are known, were not bestowed on them by the makers themselves, who never named their violins. Some of these names may interest our violin readers. Thy are as follows: The Paganini, made by Antonius Stradivarius, dated 1724; The Spanish Strad, 1723; The Duke of Edin-burgh Strad, 1722; The Ludwig Strad. 1734; The Earl Strad, 1722; The Healy Strad. 1711; The Banner Strad. 1717; The Artot Strad. 1729: The Jansa Strad. 1721: The Bott Strad. The Banner Strad. 1717; The Artot Strad. 1722; The Jansa Strad, 1721; The Bott Strad. 1722; The Kreisler Strad, 1721; The Colossus Strad, 1716; The Lord Nelson Strad, 1690. In a future issue will be given the names of

famous Guarnerius, Bergonzi, Amati, and other violins which have been so named by owners, collectors, and others.

On Stage Fright L. H. T.-Many violin students have the idea that they are the only ones who suffer from stage fright and consequently dare not play in public. This is a great mistake. Al-most every violin student suffers from ner-vousness and stage fright, at first, and it requires a long time, in some cases to over-

come it. Some never do. Helen Timerman, in her excellent little book on, "How to Produce a Beautiful Tone on the Violin," says, on this subject; "First of all, analyze your nervousness. Determine evactly why you are panic stricken at the thought of playing before a crowd. Perhaps you are inclined to be over ambitious-are given to undertaking works so difficult that given to undertaking works so difficult that you are barely able to get through them. If you are, then the *principal* reason for your nervousness is discovered. Many a musician attributes to stage fright, what, in reality, is nothing but a subconscious dread of breaking down, or doing badly. He is far less disturbed by his listeners, than by the diffi-cult concepte or program he has undertaken

disturbed by his listeners, than by the diffi-cult concerto or program he has undertaken to execute; but, failing to recognize the cause of his perturbed state of mind, he takes no steps to prevent its recurrence. "Do not make the same mistake. Restrict your programs, so that you can know ab-solutely that they contain nothing you need dread; the certainty that one is technically master of a composition gives self-assurance and confidence. Choose for your selections, pieces so well within your capacity that you will be free to concentrate entirely upon them—and upon keeping your head. "Until the day comes when an audience no

them—and upon keeping your head. "Until the day comes when an audience no longer bothers you, force yourself to play constantly for crowds. Never pass by an op-portunity to take part in an entertainment of any sort, for nothing will so effectually cure nervousness as repeated public appear-ances. But treat your public playing seri-ously; never allow it to become a hit-or-miss affair. miss affair.

"On the day of a concert be careful to avoid overdoing. Use your brain rather than your muscles, and exact results from each minute of work; for, if you tire yourself out, your performance will suffer." Miss Timerman was a pupli of César Thom-son, the famous Belgian virtuoso, in Brussels.

An Obscure Maker A.E.T.—In my catalogs of old violin makers, the nearest I can find to Sawicki, a violin maker of Vienna about 1795, the name is Savitsky, who worked in Vienna in the eight-Savitzky, who worked in Vienna in the eight-eenth century. Neither was of much note as the authorities give them only a line or two. There are thousands of obscure violin makers, especially in Europe, of which the world knows nothing. The Sawicki violins may be very good for all that.

Aluminum Bow Tip J. H. L.—Practically all large music houses keep aluminum tips with which violin bows that have had the tips broken can be repaired. Send the broken tip to the music house so that you will be sure to get the right size. It requires quite a bit of skill to adjust the tip, so if you cannot do it yourself, get a good violin repairer to do it for you. Aluminum is a very light metal, so that these tips do not unduly increase the weight of the upper part of the bow.

A Cork Separates the Knuckles J. N.—As you have a copy of The Etude for June, 1939, containing an article, "A Cork Helps the Adult Beginner in Violin Playing," I think you cannot help but understand it, if you study it carefully. The idea is to insert corks between the knuckles of the fingers to give them the proper support The corks obuild give them the proper spread. The corks should measure from one-half to three-quarters of an inch at the larger end, inserted at the an inch at the larger end, inserted at the knuckles between the first and second fingers of the left hand. This is to insure the proper spread of the fingers. If, after studying the article, you cannot understand it, take it to a good violin teacher and he can explain it to you in a few minutes. The cork should be of the proper size to insure the correct distance between the fingers

#### Best Wood for Bows

H. T.—Pernambuco, a wood found in the jungles and forests of Brazil and other South Jungles and forests of Brazil and other South American countries, is the ideal wood for making violin bows. It is of a reddish color and extremely elastic. It is extensively used for dye stuffs. It has a biting, aromatic taste; and if you were to take a piece of this wood to a bow maker to learn if it is genuine Pernambuco, his test, no doubt, would be to put it in his mouth and taste it.

Three "Old" Violins N. T. W. 1—Of the three violins you own, the two labeled Antonius Stradivarius, are practically certain to be copies. There is not one chance in 50,000 that either of them is a real Strad, notwithstanding the fact that they have been in your family for a hundred years. The country is full of "fake" Strads. Still, it is not actually impossible that they should be genuine. Miracles do happen once in a while. 2. In the case of your third violin, the Salzard, there is more chance of its be-ing g-nuine, as this maker was not so famous. Salzard worked in Mirecourt from 1830-1840, and made some excellent violins. A leading American dealer offers a Salzard for one hun-dred twenty-five dollars. The violin is de-scribed as follows, "Stradivarius model. Back scribed as follows, "Stradivarius model. Back is fashioned of one piece of plain maple. Top, spruce of rather wide grain. Reddish brown varnish. Good condition and tone." 3. A genuine Stradivarius sells for \$25,000, if in good condition, or even more in the case

of exceptional instruments. 4. The best way to learn to tell a genuine

Strad from a copy is to become an assistant to a violin maker or repairer. If your employer to a violin maker or repairer. If your employer is willing to devote a great deal of time to your progress, and if he makes and repairs really good instruments, you may be able to learn to distinguish the true from the false after about ten years experience. Judging the work of great violins is a most difficult oc-cupation. The fact is, there is only a handful of real experts in this country, and not many even in Europe. There are more really expert violin judges in London, than in any other city in the world. city in the world.



## "Etude in E Major, Op. 10. No. 3"-Master Lesson

#### (Continued from Page 534)

but also for similar tones located near each other. These should be treated carefully, and approached with different touches and stresses. Thus, of the two E's (Measure 1), the second is very lightly and unobtrusively played; of the three G-sharps, (Measure 2) the second is loudest, played after a scarcely perceptible pause-while the last is softest. The entire first page should be treated in this way.

Now, add the left hand accompaniment to the theme; play it pp, with full "bottom" E's and B's.



This is to hear and feel the melody and accompaniment in perfect juxtaposition. (If only one had a third hand to play those pesky right hand accompanying sixteenth notes!) Now, with this ideal sound in your ears, play again the two measures of Ex. 1 (lightest possible thumb in right hand), then, adding the melody, continue with the Etude as it is written. Do not play "freely" except where Chopin indicates, in measures 7 and 8, 15 and 16, and 20.

An occasional, slight, scarcely perceptible pause before long notes will take the place of those ill advised accents so often indicated (as in measures 2, 3, 4, 5, and others.) The effect should be that of a deep sigh. Avoid pausing too often or too long. The tenuto chord in Measure 8 may be slightly rolled; measures 9 and 10 should be pp; Measure 14, mp; Measure 15, mf; Measure 16 (first half), f, second half, ff; slight pause before the ff chord in Measure 17, which may be played this way:



Do not diminish too soon in measures 18 and 19. It is wise to emphasize the first four sixteenth notes in the right hand accompaniment of measures 17, 18, 19 and 20, in order better to sustain the long melody tone. Measure 20 is done very slowly, with a good, solid (though ppp) bottom E.

I always advise students to play slow, lyric pages faster than they think necessary, in order to sustain the long, lustrous line of the melody; therefore, to most pianists I recommend the speed of f = 56 to 60 for this

avoid a cut-up and disjointed melodic Measure 52; Section 4, to first chord waiting slightly on first chords; hold effect, unless note values are strictly regarded and accents avoided. The effect to achieve is, I think, one of youthful fervor-pure, confident, trusting and not overly impassioned. \* \* \*

The poco piu animato (Measure 21), should give the effect of a shy, hesitant awakening—about J = 54 to 58. There are lovely modesty and purity in the curve of each questioning phrase. There are tender glances and soft caresses. With each measure the music becomes more alive, more confident. Light contrast of f and p, gentle rubati, scarcely perceptible pauses, surprising syncopations, all are indicated by Chopin's phrasing-which must be scrupulously followed. Note the use of dots in the inner voices in Measures 30, 31, 34 and 35. These are used in place of ties. By Measure 38, the tempo has warmed to J = 72 to 76; and, from then on until the beginning of the impassioned passage in sixths in Measure 46, the thermometer rises to J = 84 to 88. If, after this, the indicator rises to J = 100 in measures 50 to 53, you may be well content. From a short ritardando in Measure 53, the tempo reverts to J = 60 (or even less) in Measure 54, gradually subsiding to the tempo primo in Measure 62.

It is less contracting if the right hand legato in measures 21 to 29 is observed only for the upper tones; do not worry about connecting or holding the lower notes. The passage in measures 32 to 33, and 36 and 37, should be sometimes practiced with accents on the second notes of the two-note phrases, also in very rapid groups of twos and fours, with pauses for instantaneous placement over the group following. In those tricky measures 38 to 41 it is well to think of the two-note phrasing consistently used by Chopin in this part of the Etude, thus,



but accent strongly the first chords of measures 39 to 42. Practice each hand separately until it can play faster than is required for hands together. Also practice rapidly in rhythms of

Ex.7

Measure 39, mf; Measure 40, f; Measure 41, ff. High wrists and swift, relaxed preparation are necessary for measures 42 to 45. Small hands may play the passages in measures 42 and 44 with both hands, all top tones right hand, bottom notes left hand.

Now, for that famous, and cruel, passage in sixths in measures 46 to 53. Memorize it in sections: Section 1, Measure 46 to first chord of Measure 48; Section 2, to first chord Meas-

Measure 53, Section 6, to first chord Measure 54. (Note irregularity of groupings.)

Learn each group, first, hands singly, then together; hold the wrists very high, fingers close to keys and pointed like flexible sticks of wood. In practicing the two-note phrase groups, it is very important to feel the arms alternately turning in and out, even if the second notes are accented, thus:



Pause and rest the hands in lap after each section; play very slowly with *forte* tone. Avoid accelerating; note that the hands always play similar tones but go in opposite directions. If you cannot play measures 46 to 53 slowly and rapidly by memory, with each hand separately, you do not know them!

For rapid practice (without pedal, and not too long at a "sitting") use these rhythms and accents:

In those strangly troubled measures, 54 to 59, the last eighth notes in both hands should be accented, this time like heavy sighs. But be sure to let down-relax! The return of the theme in Measure 62 is pp until Measure 66 (soft pedal), played with calm detachment-like the clear but remote remembrance of an enriching experience lived long ago.

Artists sometimes make a surprise effect in measures 69-70 by following the *crescendo* in Measure 69 with a slight pause, and playing the chord in Measure 70 softly (but richly). In measures 71 and 72 a more flowing effect is made by bringing out the first sixteenth note in the melody (middle of measure), rather than stressing the long quarter note. In measures 73-74 where this note is tied, the accent is made in the accompaniment. Do not diminuendo or ritardando too much before Measure 75; use damper and soft pedal for entire measures 75 and 76, gently bringing out B's and E's in bass; much ritardando; play the last chord in Measure 77 ppp; and change pedal after the chord has sounded.

Pertinent pedal pointers for measures 21-54: from Measure 21 to 31, use only quick touches of "top" pedal; measures 32-33, and 36-37, pedal to changes of harmony; measures 38-47, pedal each measure through to first chord of following measure, then suddenly, off; be sure to clear away all conflicting harmonies at beginfirst page. Even so, it is difficult to ure 50; Section 3, to fifth chord in ning of measures 42, 44 and 46, by expert."-Henri Deering, pianist.

Measure 53; Section 5, to fifth chord the B major harmony on the tremendous climax of Measure 46 as long as possible; if necessary for sonorous "bottom", play the lowest octave B on the piano instead of the one written; try to hold the pedal to the beginning of Measure 48; after this, it may be changed every four sixteenths; again, be sure to clear off the harmonies for the B major chord in Measure 54, by a sharp accent and by holding the chord longer than required.

> The danger of excessive contraction throughout the piece is minimized by remembering that fluency in right hand double note playing is best attained through free rotational balance of both sides of the hand. After all, what is this Etude but a study in double notes-thirds, fourths, fifths and sixths? Yet, because of the beauty of the music, one is seldom aware of this; and too rare, alas, is the teacher who calls his students' attention to it. Like the other Chopin Etudes, this one must be drilled and excavated through many a year before it will give up all of its priceless treasure. But even if the reward is only a jewel or two, the digging will be worth the while!

# Music Can Work Miracles

#### (Continued from Page 514)

realized. It was for this reason that Epictetus called a table without music a manger; and because of the realization of this fact, musicians were considered a dining necessity and were rarely absent from the feasts and banquets of the Greeks and Romans. It was several centuries later that Sir Thomas More, in his "Commonwealth," provided for music at the meals of every class in a model community. And not long thereafter the satirical Voltaire was led to observe that people were in the habit of going to the opera in order to digest the dinner they had previously eaten.

Physiologists have, within recent years, evaluated the actual effects of music. These effects are real and measurable. They are distinctly beneficial. Summarized in a few sentences they are:

1. Music may increase or decrease the rate of the heart beats.

2. It increases metabolism (the inner workings of the human body). 3. It accelerates breathing, and decreases its regularity.

4. It increases or decreases muscular energy, depending upon the type of music played.

5. It has definite effects upon the mind. \* \* \* \*

"The chief end of music is emotional enjoyment, and the ordinary listener is much nearer to the spirit of the composer than the musical

# The School Orchestra Program

#### (Continued from Page 529)

to think that it is unlawful for the young male student to study or play these instruments. It is not unusual to find violoncello and bass viol sections composed entirely of girls, and while this sort of situation cannot be condemned, there are certain inadequacies which should be avoided. We have frequently witnessed small young ladies struggling with the bass viol, when physically they would be far better able to handle a smaller instrument.

#### Seeking the Solution

In order to improve the quality and capabilities of school orchestras, it will be necessary to urge not only an increase in membership (at early ages) in string classes, but also an equal interest in the strings for both boys and girls. The explanation for a situation in which girls are handling string bass and violoncello probably lies in the fact that they are piano students, and with their ability to read music, the string bass serves as a good orchestral transfer or double. Yet we believe that, through no fault of their own, most of these young women do not have the physical strength to secure the tonal sonority and volume necessary for adequate performance of these instruments. This situation does not exist with the band, as its varied appeal attracts both boys and girls.

How can we best meet and solve the problems which have prevented a better growth of our school orchestras? Perhaps we can give our attention to a few suggestions for meeting and improving the current situation.

Without doubt there are definitely enough instrumentally minded students to maintain both a band and an orchestra for the average school. It is possible that in the very small school systems a lack of enrollment would prohibit the maintenance of both, but these cases are not typical. The support of both is particularly possible because a great many of the wood wind and brass players may be available for performance in both organizations. The problem does lie in the building up of string membership and sources in order to achieve the objective. An increase ir piano classes in the early elementary grades would do much for this cause. The piano serves as an excellent background in the training of prospective string players, for it not only develops the musical ear but also gives the child a background in harmony so valuable to the string student. After a year or two of piano class, depending upon the age and progress of the student, we would then recommend transfer to the violin class. This would take place during the child's entrance into either the fifth or sixth grade. The classes should be small, with not more than five or six students to a class, and should consist of violins alone, until at least the seventh grade.

Large string classes are responsible for so much of the inferior string playing found in our school orchestras; and just as much of the mediocre playing of some of our school bands is directly due to overlarge beginning wind classes. In the seventh grade, we would suggest the transfer of violin players to the viola, the violoncello and the bass viol, with extreme care and consideration being given to their adaptation to the particular instrument to which they have been transferred, both physically and musically. During this period of their training considerable attention must be given to the students on violoncello, viola, and bass viol, and the more important part of the string program should consist of string orchestra and string ensemble. A full orchestra rehearsal could be held at one period each week-preferably, if possible, on Saturday morning, as this will permit the wind and percussion players to attend the rehearsal without having it conflict with their regular school day schedule.

These early violin classes are the most neglected part of the string program, and until we have a much larger number of students participating in these violin classes, our orchestras will not advance to the so desirable status we seek for them.

It is extremely important for music educators and instrumental directors to observe the causes for trends in choice of instruments by children who are interested in music. If there is excessive lure to playing in bands, it can be met with more motivation. or more appeal to the young student to engage in orchestral activity, and particularly in string performance. The establishment of such motivation is truly a challenge to the instructor, a challenge both to his methods and to his ingenuity. We have found that far greater numbers of students abandon the stringed instruments in the early stages than abandon wind instruments. Much of this "mortality" rate is due first to the difficulty of the strings as compared with the winds, and secondly the lack of motivation for continuing in the string classes.

#### The Lure of Public Performance

It is at this point that we should prepare the class in strings for public performance, using preparatory material which is melodic, tuneful, and interesting to these youngsters. Too often in the past, dry, non-melodic material has been the beginner's lot, and pe haps it is a type of boredom or monotony which causes these beginning classes to dwindle gradually almost to nothing. Obviously, we do not mean to say that the string (Continued on Page 564)

# AMERICAN CONSERVATORY & MUSIC

#### CHICAGO

#### 55th SEASON

**Professional and Teaching Engagements** 

-Although the management does not guarantee positions, it has been most successful in assisting students to find remunerative situations in colleges, academics, music schools and in concert, opera, radia, orchestra, lyceum and cheir work.

Tuition is reasonable in keeping with the times and may be paid in convenient installments. Complete particulars given in catalog which will be mailed on request.

Students' Self Help—The management makes every endeavor to assist newsy students to find part-time employment. Many find work as teachers, accompanists or part-time positions working for commercial houses, etc.

Fall Term Starts September 12th.

Founded in 1886 by John J. Hattstaedt, today The American Conservatory of Music is outstanding among institutions for music education in this country. Its graduates are to be found occupying positions of honor and responsibility in every department of music.

Member of the National Association of Schools of Music

The Faculty-One hundred and thirty artist teachers, many of national and international reputation.

Accredited Courses are offered in Piano, Vocal, Violin, Organ, Orchestra and Band Instruments. Public School Music, Children's Piano Work, Class Piano, Musical Theory, Dramatic Art and Dancing.

Degrees—Bachelor of Music. Bachelor of Music Education, Master of Music and Master of Music Education are conferred by authority of the State of Illinois and recognized as a guarantee of accomplishment

Dormitories Desirable living and boarding accommodations can be secured at the Conservatory Dormitories at moderate rates. Particulars on request.

For free catalog address John R. Hattstaedt Pres.

AMERICAN CONSERVATORY OF MUSIC 576 Kimball Hall, Chicago, Ill.



# The School Orchestra Program

#### (Continued from Page 563)

classes must be exploited before they are prepared, but rather that material which combines adequate student training technics and suitable program material be utilized in having stringed instrument players perform publicly

Individual string players should be encouraged to perform before their fellow students, in the assembly programs, before parent-teacher or other school and community groups. It is this activity that will evoke a high pitch of interest and enthusiasm from members of the string class, and there is the additional advantage that one of the primary problems-that of motivation-will have been eclipsed. There is in existence in our music literature quite a bit of worthy material which is sufficiently simple that it can be used very appropriately in this project. The need is for greater outlet, for more frequent public performance on the part of string players. In the case of bands, we have perhaps gone to excess in that respect.

In working out plans for rehearsals of strings and orchestra, we would suggest that during the junior high school period there be three string ensemble rehearsals per week, with two full orchestra rehearsals, or, if this is not possible, a schedule of string rehearsals daily with one full orchestra rehearsal on Saturday, as was suggested for the seventh grade. Naturally, the strings require much more instruction and guidance than the winds, yet we frequently find schedules which make no provision for the division or separation of the strings from the full orchestra. In the high school, much can be done with the choir groups which, up to the present time, have not been given due attention. There are numerous orchestral arrangements of excellent vocal numbers, many of which have not been performed often enough. Also this field provides the orchestra with beautiful choral works which have been limited in the past to the piano.

It must be emphasized that the schedule of the band and orchestra groups in our schools is of vital importance. Too often we find that the band and orchestra are rehearsing on alternate days; and that while this staggered schedule does not often harm the band, it does have an adverse effect on the orchestra. We must constantly bear in mind that string players cannot make progress with the same rapidity as the wind players, and therefore it should be a rule that the strings meet daily. In fact, it is possible to achieve good results only when the curriculum permits a daily rehearsal of each of the groups. Without an effective, playing short portions, perhaps a

section, the orchestra never can rise above mediocrity.

Ensemble groups among the strings, chamber groups, and solo performances, all should be fostered and encouraged as much as possible among our high school string players. Herein lies the root of the lack of personnel in the orchestras of our schools, and the lack of allure in the activity of these organizations. There is no real basis for saying that our schools are not prepared to support both organizations, the band and the orchestra. The average school can, and, with proper inspiration and support, the orchestra will prosper.

The orchestra is a treasured instrumental organization. It has anthat it has vitality and immortality. We wish to pride ourselves on the musical education proffered the young people of America. Yet, for educational breadth and for wide musical background, we shall be failing sadly if we overlook the development and eventual progress of our school orchestras.

## The Miraculous Case of Blind Tom (Continued from Page 517)

During the intermission, Tom's manager came to me and asked if I would give Tom a lesson on Die Forelle in the morning. Then came the explanation of his strange behavior during my playing of Die Forelle. Tom had heard this piece played somewhere in his travels two or three years before, and he was charmed with it. His manager had no idea what it was, and Tom could not remember enough to make anyone understand what he desired. He was eager to learn it and they kept up the search, taking him to music stores, to teachers, and to fine pianists, but no one understood. Now you can imagine what happened when this blind man, called an imbecile, heard the music he had tried so long to find? He went almost wild with joy which, as always, he was expressing through extreme bodily activity. This was going on behind me as I played.

The following morning, Tom and his manager arrived at the school. He was a man of medium height, a rather large body, strong and physically vigorous. During the entire lesson he was quiet and gentle, although he expressed great intensity of feeling. He had delicately formed flexible hands, for which the piano keyboard held no difficulties. He had gained great dexterity in his long years of playing, usually playing eight hours a day. At first I played through the entire composition, then the lesson consisted of my

well prepared, fine sounding string few complete phrases. During my playing Tom stood tense, all his being focused on the music. When he had heard a certain amount he indicated by words and sounds that he desired to play.

Perhaps I would be asked to play a second or third time these short bits, Tom listening most intently. Then he would sit at the piano, playing what I had done. He instantly recognized any wrong note he played and would shake his head, uttering disapproving sounds, and motion for me to play again. Anything he got pleased him greatly; but what he did not get annoyed him. When he felt satisfied we would go on, doing another portion in the same way; but the lesson consisted in my giving tiquity and prestige, but more than what he mentally reached out to receive. When we had accomplished a certain amount, we would go back and piece the parts together.

> Thus we went on for four hours of almost absolute concentration. I do not remember that he ever wavered from the subject in hand. This I think would be considered as almost impossible by a person having his full mental faculties. At the end of this period he knew the composition and played it very acceptably. He had a fine instinctive feeling for the music and worked to get all the variations of shade and color just as I had played it. Two months later Tom returned for another engagement, and I was asked to give him a second lesson on Die Forelle before the concert. This lesson lasted only two hours and was spent entirely on interpretation. That evening Die Forelle was programmed, and I thought that I was almost listening to my own performance.

#### A Start to Fame

Blind Tom's concert career really began at the age of eight years in and near Columbus, Georgia. General Bethune went on tour with him in 1861, his first concert being given in New York on January 15th of that year. Afterward they toured Europe where he played during the years of the Civil War.

Amazing differences of opinion have been expressed in regard to this strange character. James M. Trotter writes, in "Music and Some Highly Musical People", "Who ever heard of an idiot possessing such memory, such fineness of musical sensibility, such order, such method, as he displays? Let us call it the embodiment, the soul of music, and there rest our investigations."

#### On Parnassus

When I heard him he had been playing many years and meeting many distinguished musicians. In 1866 he was thoroughly tested by Ignaz Moscheles, who pronounced Tom as marvelously gifted by nature. Moscheles had him imitate a short original rhythmical piece and parts of other compositions, and he even

placed his hands on the keys at random, Tom naming every note played. H. S. Oakley, Professor of Music at the University of Edinburgh, states: "I played on the organ, an instrument to which he is unaccustomed, parts of a Mendelssohn song, a few bars from a Bach Fugue, both of which he produced after a single hearing; a song of my own, which he could not possibly have heard, much of which he repeated. He not only can name any note chord or discord which is struck, but also can give the exact pitch of any note he is asked to sing, and that whilst any amount of discordant noise is made on the organ to disturb his meditations." This test was given when Tom was seventeen years of age.

In the list of his program music are given concertos by Beethoven, Chopin and Mendelssohn; six sonatas by Beethoven; and a long list of works by the great composers. Much of his own descriptive music and scngs he played and sang. When he died it was claimed he had a repertoire of over seven thousand pieces.

#### A Talent Unique

Blind Tom's originality and marvelous musical gifts, which included musical inspiration, intuition, memory and imitation, made him unique; probably the most amazing musical prodigy that has ever been known.

His affairs got into the courts many times. The widow of John Bethune (who had married Albert T. Lerche, a lawyer), after a long fight in the courts with her fatherin-law, General Bethune, finally succeeded to the immensely valuable guardianship of the blind musician. From then on he lived in Mrs. Lerche's apartment in Hoboken. He was kept much secluded, but appeared almost constantly in vaudeville. His name, Thomas Green Bethune, was changed to Thomas Wiggins. Of the fifty families in the building, only a few knew there was an old Negro living there; but sometimes exquisite piano playing was heard coming from Mrs. Lerche's apartment, with no one knowing it was produced by Blind Tom.

I will touch but briefly the last pathetic days of Tom's life. Three weeks before his death he suffered a paralytic stroke which affected his right arm and upper side. Again and again he tried to play, but when he found that his right hand would not play and the left hand brought only discords, he wept like a child and said, "Tom's fingers won't play no mo'."

Saturday evening, June 13, 1908, he again went to the piano and began softly singing, but his voice broke. Sobbing, he rose and said, "I'm done, all gone, missus;" and then was heard a faint cry, and a thump on the floor.

Blind Tom had gone on, Music was his life; and when he could play "no mo'", he could not stay.

# THE PIANO ACCORDION

# Memorizing Accordion Music

T IS INTERESTING, and also surprising, to find how many accordionists have convinced themselves that it is impossible to memorize. When such a statement is made to a teacher he usually tries to be diplomatic and offer helpful suggestions. What a shock it would be to some students if a teacher came out bluntly and told them that the reason they cannot memorize is because they do not put forth the necessary effort. Perhaps they may be energetic about all other phases of practice but indolent when it comes to memorizing.

The idea seems prevalent that memorizing is a special talent bestowed upon a chosen few. We admit that many accordionists have no difficulty along this line and can discard their notes after a few rehearsals of a selection. It is, however, a debatable question whether this is a special talent or whether they unconsciously employ a certain "system" when learning a new selection and coordinate their faculties so there is a perfect combination of seeing the notes, hearing the tones inwardly and then retaining them.

If we were to analyze the practice of such students we would probably find that they use more than their fingers. They actually think and hear each tone mentally while playing it. They do not merely play the notes and allow their minds to wander to other things. It is not strange that some students never memorize, because they may be generous with their energy when applied to the action part of their practice but are unwilling (or shall we say lazy?), when it comes to concentrated thinking. They use only a small portion hearsals. A third system stresses the of their mental equipment.

Accordion music is much easier to memorize than piano music as the accompaniment is simplified by the mechanical combination of chords While the pianist must often think of a group of four or five notes for the left hand, the accordionist needs merely to think of which button to push and can devote most of his attention to the music for the right hand.

#### **Practical Suggestions**

Volumes could be written on the subject of memorizing but we shall try to condense some suggestions which are intended solely for those students who have hitherto convinced themselves that it was absolutely impossible for them to memorize.

We often hear the statement, "I would give anything if I could

By	5 : 00
Dietro	Deiro
- 10-	

As Told to ElVera Collins

memorize." Taking such students at their word, we ask them if they are willing to do the necessary preliminary work to make memorizing easy. We believe we can prove that, while it is easier for some than others, it certainly is possible for all.

Students may wonder what connection there is between memorizing and a thorough knowledge of all scales, elementary harmony, the formation of chords and also ear training. These represent the equipment necessary if one would reduce his work to a minimum.

There are numerous so called systems for memorizing, and each one has its advocates who vouch for it, to say nothing of the many who just naturally memorize without a conscious system. Three of these systems are more common than others. One of them is memorizing through the fingers by numerous repetitions. This is an easy method, as the fingers unconsciously weave out the pattern on the keyboard, but it is one of the least dependable because the slightest distraction when playing in public will confuse the accordionist and he will find it hard to get back to the theme unless he starts from the beginning.

Another popular system is by mentally photographing the music. Some students claim they can picture the entire printed page after a few reimportance of the melodic line of a composition and it is this which is memorized first.

We cannot select any particular one of these systems and recommend it above another, but we believe that the blending of the three methods would establish a dependable system of memorizing, provided the student concentrates while he practices.

Memorizing will always be difficult until a student reaches a point where he can think a tone mentally. Ear training is a help for this, and students can accomplish much in this line working by themselves. The best way to learn the sounds of the tones is to begin with C on the piano keyboard and learn the whole and half steps up and down the scale, and then to learn the intervals such as seconds, thirds, fourths, fifths and so on. Continued practice of this (Continued on Page 566)

### 1867-Seventy-Fourth Year-1940

# CHICAGO MUSICAL COLLEGE

RUDOLPH GANZ, President

Member of the North Central Association of Colleges and Secondary Schools; Institutional member of the National Association of Schools of Music.

A Professional school of music conferring accredited Bachelor and Master of Music Degrees with major in Piano, Voice, Violin, 'Cello, Organ, Orchestral Instruments, Musicology, or Composition.

> Faculty of internationally and nationally famous artist teachers.

Student aid available to a number of deserving students.

FALL SEMESTER OPENS MONDAY, SEPTEMBER 9.

Write now for Free Catalogue; Address the Registrar

# CHICAGO MUSICAL COLLEGE

R. A. Elmquist, Business Manager 64 EAST VAN BUREN STREET, CHICAGO, ILLINOIS

A Teaching Aid and A Reading Delight!

Chapter Headings of a few of the many subjects covered in this volume

covered in this volume How Music Began What Polyphonic Music Was and How It Came to Be What Early England Gave to Music The Wondertul Bach Family and Some Musicians Who Lived at the Same Time How the Organ, the Violin, and he Piano Influenced the Art of Music

Music Johann Sebastian Bach, the Greatest

Johann Sebastian Bach, the Greatest of the Polyphonists Franz Joseph Haydn and the De-velopment of the Sonata and the Symphony Christoph Willibald Ritter von Gluck and the Reform of the Opera

Gluck and the Reform of the Opera Rehert Schumann and the Age of Musical Romance Some Famous Opera Writers of the Nineteenth Century Richard Wagner and "the Music of the Future" Great French Composers of the Nineteenth Century The Modern Art-song and Its Com-posers

posers Recent Great Virtuosos of the Piano

Music in America Masters of the Early Twentieth

Century Newer American Musical Lights

## STANDARD HISTORY OF MUSIC

Latest Revised and Enlarged Edition

#### By JAMES FRANCIS COOKE

The author, who is esteemed here and abroad as an au-tority and a gifted writer on music subjects, has drawn on his rich reservoirs of experience gathered from teach-ing, research, travel, and personal acquaintance with world-noted music folk to make possible the interest content, judicious scope and practical arrangemess of this book. In a style rivalling a graphic, well-told tale, this book successfully fulfills its mission to impart a use-fucts, instruments, and composers to the epoch-making ducation, in our social life, in the band and orclestra index the subject clear, interesting, and entertaining a story lesson assignment and is followed by a set of test May of Europe are also great teaching aids. It incluses way of hundreds of numes and phonetically gives the proun-citation of hundreds of numes and world of foreign origin, Nearly 900, names and well over 100 subjects are increased world this a superb, permanently valuable reference

Cloth Bound-Price, \$1.50

THEODORE PRESSER CO. Everything In Music Publications 1712 CHESTNUT ST., PHILA., PA.

# Part Work and Part Play paragraphs which are representa-tive:

#### (Continued from Page 509)

Broadcasting Company will pick up these concerts in the Interlochen Bowl and send them over a nationwide network. As their program goes on the air each week their signature is heard—a hauntingly lovely strain which they call their Interlochen Theme: the first part of the Andante movement of Dr. Howard Hanson's "Second Symphony ('Romantic')." The camp has a particular interest in this symphony, for part of it was written amid their pines; furthermore they have genuine affection for the man who wrote it. Dr. Hanson was one of their first guest conductors; for in 1928 he toiled over two miles of sandy road to see the newborn camp and to praise it. And ever since that time he has watched its growth with sincere interest, returning again and again to take part in its music.

#### The Camp Schedule

Typical days at camp, of which we spoke a few paragraphs back, run according to a schedule which combines work with healthful recreation and play. Here, for example, is the routine followed by a girl majoring in Band.

- 7:00 Setting up exercises
- 7:30 Breakfast
- 8:00 Make bed, clean cabin
- 8:30 Tennis or private practice
- 9:40 Composition class
- 10:50 Drum majoring class
- 12:00 Dinner and rest period
- 1:30 Band rehearsal
- 3:10 Band section rehearsal
- 3:50 Radio Guild, or private practice: (Private Lesson Tuesday) 5:00 Swim
- 6:00 Supper and rest period
- 7:30 Monday: Camp party Thursday: Faculty recital Friday: Band sightreading
- 9:40 In cabin
- 10:00 Taps

Monday is free day of the week, except for short rehearsal periods in the morning for the Orchestra, Band and Choir. Monday afternoons, therefore, are devoted to organized sports, tournaments and meets, picnics, or an occasional trip to Traverse City (fifteen miles north). And in the evening is held the week's big social event: an all-camp party and dance.

There is published at the camp each week a little magazine that is as sprightly and humorous as a scherzo-and appropriately so, for "Scherzo" is its name. Its pages list scheduled events and programs and affairs, and they reflect, too, the busyness and bustle and fun and exuberance of the camp. Because we believe you will enjoy its word pictures of youthful appetites and imaginations at work, a few of its items are produced. They are just random

"After the fourth week weighingin at Boys' and Girls' Camps, it's a good old custom to get out the adding machine and figure out just why, despite hard work and strenuous sports, campers gain weight as well as musicianship and sun tan. For our enlightenment, dietitian Priscilla Boyce offers a few sample figures out of a voluminous list of fruits, vegetables, and other edibles consumed by our young army. In one day, she says, we consume 75 gallons of milk and 5 of cream; 200 pounds of potatoes; 24 pounds of butter. A single serving 'round of cherry pie takes 75 pounds of pitted cherries; Sunday ice cream dessert means 15 gallons of that delicious strawberry. For Sunday dinner we eat 300 pounds of chicken, 100 pounds of trout. And the bread man brings us 780 loaves a week!

"Just to prove that a touch of swing only makes for greater enjoyment of Bach, Beethoven, and Brahms, Girls' Cabin 4 is at the moment displaying twenty-one pictures of Artie Shaw, with and without handmade mustaches. Artie is not lonesome, though, being surrounded by assorted movie stars, track heroes, unnamed handsome males . .

"Dick Weekes of Berea, Kentucky, who came to Interlochen to play trumpet in both band and orchestra this year, joined one of his friends in bicycling all the way from his home to the National Music Camp. He made the trip in seven days of steady riding, with two additional days for recovering from riding 110 miles in one day. The trip, according to his cyclometer, registered 760.2 miles. The boys slept under trees on golf courses, in barns and in state parks. Meals, they tried to buy from farmers, but they were usually accepted as non-paying guests.

'Dick Weekes, Harold Crandall, Charles McWhorter are now proud zoo, located-beach, raft, and allbehind the pop stand. The 6 turassorted tadpoles are all happy and growing. .

Association made the picture 'They Shall Have Music' their director promised them ice cream cones. do it again,' yelled the director ... muscles. Forty-five more cones went down

as a reward for an excellent broadspecial bouquet of appreciationone hundred forty-four cones, with individual choices of flavor! . . ."

of the "Scherzo" we just had to go to the refrigerator to see if that leftover piece of pie was there waiting and to begin to prove that it is posfor us, and then to sit on the back steps in the sunshine while we ate it. And after reading half a dozen more we were reminded of an adage, wished we had something more to eat, and enjoyed a conviction. You'll know the adage, we think, when we tell you the conviction. It's this: we're convinced that the mixture of work and play to be found at National Music Camp will keep Jack and the rest at Interlochen from becoming dull boys!

# Memorizing Accordion Music

#### (Continued from Page 565)

kind will enable the student to identify tones by the sound. This is a solution to the problem of accordionists who can think a melody, can sing it, and yet cannot play it because they have no idea what the notes are.

#### Analyze Before Playing

When learning a new selection a student should automatically first observe the key and the metre. Those with a knowledge of harmony immediately call to mind the three principal chords in that key, and this simplifies memorizing because most accordion music moves along in about the same progressional form. Harmony is also an aid in memorizing the harmonization filled in under the melodic line in the music for the right hand.

Memorizing should be begun on managers of the first Interlochen simple selections which present no technical difficulties. The reason why students c'ten fail is because they tles, 19 crawfish, 1 horned toad, and have no interest in memorizing elementary music and they wait until they are playing complicated selec-"When the boys and girls of tions and then try to memorize the California Junior Symphony them. Would it not seem absurd if an accordionist refused to practice technical studies until he began to play selections requiring dexterity? After downing one apiece, they Let us remember that the mind blew their lines . . . 'All right, let's needs training just as much as the

Selections are divided into phrases the warm and eager throats . . . or musical sentences, sometimes 'How many times can we make it?' called questions and answers. One asked nine-year-old Jacqueline phrase usually suggests another, so Nash, the singing prodigy of the the first few are the hardest to picture ... 'This,' declared the di- memorize. We suggest that either rector, 'is a take.' ... So for ninety four or eight measures be selected, cones it was a take. . . At the In- depending upon the theme. These terlochen the orchestra rates cones should be thoroughly memorized be-

without a take. One of the scholar- fore proceeding to the next eight. ship donors of the camp wired that After the entire selection has been memorized it should be rehearsed cast concert the orchestra members frequently. Occasional reference were to get a cone apiece as his should be made to the notes, so that any errors may be detected.

Accordion music cannot be played with freedom and expression until it After reading half a dozen copies has been memorized. We urge all students to stop making the statement that they cannot memorize sible.

> Pietro Deiro will answer questions about accordion playing. Letters should be addressed to him in care of The Etude, 1712 Chestnut Street, Philadelphia, Pennsylvania.

#### Accordion Questions Answered

Q. I should like to be informed of the steps necessary to join the American Accordion Association, and to be officially recognized as a teacher .---A.H., California.

A. We suggest that you write to the National Secretary of the A.A.A. at 117 West 48th Street, New York, N. Y.

\* \* \*

Q. Are there any concertos written for the accordion with orchestral accompaniment?-J.H., California.

A. We regret that we do not know of any. A few accordionists have composed concertos; but, so far as we know, they never have been published.

# Music Lover's Bookshelf

(Continued from Page 520)

American Theatre. Eliza was compared with Jenny Lind, who never appeared in California.

After many vicissitudes, success proved too much for her and she took to drink, gradually sinking until she was reduced to appearing in a burlesque show in the Bella Union, a gambling hell. Somehow, she regained control of herself and was able to get to Lima, Peru, where she again triumphed in opera. She amassed a fortune and moved to Milan, Italy, where she met with great success as a vocal teacher. A second husband, a military officer, absconded with her fortune, and in her last hours we find the old lady dying in 1896, in the home for artists which Rossini provided in Paris. Hollywood some day will surely capture this story for the films.

Unfortunately the Music Project Volumes are not for sale, but are for public reference purposes only. Libraries and schools that are interested may write to the Works Projects Administration, History of Music Project, 1157 Mason Street, San Francisco, California, care of Cornel Lengyel, Supervisor.

FRETTER INSTRUMENTS

# Niccolò Paganini, Guitarist

George C. Krick

TICCOLÒ PAGANINI was born in Genoa, Italy, October 27, 1782 and died in Nice May 27. 1840. Who has not heard of Paganini? Tongues and pens have vied with each other in celebrating his wonderful powers and recording his extraordinary genius. The excitement produced throughout Europe by his marvelous manipulation of the violin remains unparalleled in musical history; but although there exists a whole realm of literature on this artist as a wizard of the violin, his mastery of the guitar and his great fondness for it have received but meagre and scanty recognition. There is no doubt that his intimate association with the guitar and mandolin exerted a powerful influence over his violin playing, helping to form that individuality and peculiarity of style which placed him far in advance of all other violin virtuosi.

His father, Antonio, a store keeper and amateur musician, was quite a skillful performer on the mandolin and gave all his leisure time to the study and practice of it. The boy Niccolò showed his musical talent at a tender age and his father gave him instruction on the mandolin and later handed him over to more skillful teachers. Being compelled to practice many hours daily, he soon outstripped his father's musical knowledge, and when five years of age he was placed under Servetto for instruction on violin and six months later he continued his studies with Costa, the foremost violinist in Genoa. Under his tuition young Niccolò made such rapid progress that at eight years of age he was performing three times a week in the churches and also at private musicales. About the year 1795 young Paganini was placed under Alessandro Rolla, a famous violin virtuoso residing in Parma. Rolla was also an accomplished guitarist and frequently accompanied his pupil on the guitar, and it is quite probable that at this period Paganini became interested in this instrument. At fifteen years of age he began his concert tours through Italy and for several years he was flattered to intoxication by his rapid successes and the

unbounded enthusiasm which greeted his many public appearances as violin virtuoso.

The year 1801, however, saw a remarkable change in his mode of life. Notwithstanding his remarkably successful career as violinist, he put aside the violin, which had been the means of bringing him such fame, and for more than three years devoted himself entirely to the study of the guitar. During this period he was living at the chateau of a lady of rank, and the guitar was her favorite instrument. Paganini gave himself up to the practice of the guitar as eagerly and with the same amount of concentration as he had previously done on the violin, and his mastery of the instrument was so thorough and rapid that his performances became as celebrated as those of the guitar virtuoso Regondi. Schilling says of him: "Niccolò Paganini is such a great master of the guitar that it is hard to decide whether he is greater on the violin or guitar." Douburg in his notice of Paganini says, respecting this period of his life: "To those early days belong also the fact of Paganini's passion for the guitar, nor did he resume in earnest that peculiar symbol of his greatness, the violin, till after the lapse of three years." Riemann in his account of the artist says: "He played the guitar as an amateur, but with the skill of a virtuoso." Ferdinand Carulli, the guitar virtuoso, says in his famous method: "The fact may not be generally known that Paganini was a fine performer on the guitar and that he composed most of his airs on this instrument, arranging and amplifying them afterwards for the violin according to his fancy."

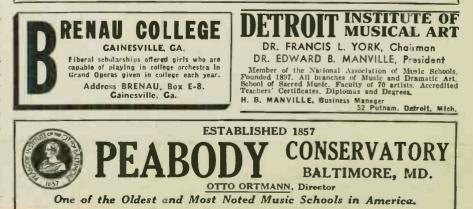
#### Public Performances

Paganini was intimate and performed in public with the leading guitar virtuosi of that time, and the guitar exercised a great influence and fascination over his musical nature. During his whole career he employed it as his accompanying instrument with his pupils and musical friends; and the majority of his compositions published during his lifetime include a part for the guitar. This was the instrument he fondled and caressed during those long periods of illness, when his strength was not sufficient for him to resort to the more exacting position required by the violin. To an intimate friend inquiring of Paganini his reason for devoting so much (Continued on Page 571)



Confers Bachelor of Music Degree, Master of Music Degree, Artist Diploma Faculty of Nationally Known Musicians

BERYL RUBINSTEIN, Director, 2605 Euclid Avenue, Cleveland, Ohio



# Music All Around the Fair

#### (Continued from Page 511)

musical theme which serves as prelude to each spectacle. Bennett's second piece of fountain music is "The World and The Cathedral." The fountain displays are designed by Jean Labatut and are under the technical direction of John G. Lawrence. The three new fountain spectacles are based on familiar classics. "Finland" combines Sibelius' stirring Finlandia, with a march by the same composer, written in 1918, when Finland was struggling for independence, and never before performed in this country. "The Saga of The Titans" makes use of Wagner's Magic Fire Music and The Ride of The Valkyries. "All America" is an experiment in the more popular vein, including Victor Herbert's Pan Americana and Sousa's Stars and Stripes Forever.

#### Music From Far and Near

The Fair's daily Special Events include concerts by high school glee clubs and bands, invited from all parts of the country to give New York an earful of home talent. The young members of these organizations are given passes to the Fair Grounds as well as to many of the "extra admission" attractions, in exchange for their musical services.

The American Common program series (held on the beautiful restored site of last year's Russian Pavilion) emphasizes the Fair's theme of "Peace and Freedom", by presenting foreign music in a novel way. During twenty-four weeks, twenty-four different nations are to be musically saluted, not as foreign lands but as the foreign elements that make America. Orchestra selections, folk songs, and folk dances combine in colorful programs, the goal of which is to stress the union rather than the separateness of the sources from which America springs; the brotherhood of art expressed through the spirit of democracy.

The most important single factor in the Fair's music, though, is the World's Fair Band, conducted by Captain Eugene La Barre, who is also Director of The Fair's Music, and composer of the theme song, Peace and Freedom. A direct descendant of Benjamin Franklin, Captain La Barre combines the artistic integrity and the forthright American breeziness that represent the best in our native music. He was formerly cornet soloist with both Sousa's and Pryor's bands; reorganized the remaining men of Sousa's band into a new group in 1934, and was later appointed Director of The New York City Police Band, with the rank of Captain. The organization he directs at the Fair is perhaps the finest concert band in he hears the music streaming out awards to five NBC Network pro-

been assembled from the most distinguished performers in their fields. They include E. Wall, W. Tong, H. Stambaugh, J. Perfetto, C. Schumann, L. Del Negro, and N. Mac-Pherson, all of the old Sousa band; A. Maly. distinguished oboist; H. Devries, first flute of the NBC Symphony Orchestra: E. Bendozzi. J. Manuti, and S. Mantia, of the Metropolitan Opera Orchestra; S. Feinsmith, famous bass clarinetist; R. Gormar, of the Paul Whiteman orchestra; C. Hazlett, saxophonist (who invented the saxophone subtone for microphone use): B. Ladd, saxophonist and ocarina soloist, known to radio listeners for his work on the Major Bowes' Sunday program; and Del Staigers, eminent cornet soloist. The band includes a contra E-flat clarinet, never before used in band work, and calculated to bring out new depth and firmness from the reed section.

#### Music Night and Day

The band plays both seen and unseen. It gives two daily concerts (visible) in the band shell on the American Common (one from onethirty to two-thirty in the afternoon, and one from six to seven in the evening); and it plays again for the nightly Lagoon Spectacle at nine, from a building equipped with a loud speaker, to send the music soaring out over the water. Captain La Barre does not see the fountains from his broadcasting studio; he follows the spectacle by means of a stop watch and diagrams. Special could ment of such intricacy has been designed that at the touch of a control a thousand fountain jets are released from invisible sources, or towers of flame spring alive, joining with the uprushing water in an arresting struggle between the two elements.

The band's programs are calculated to please all tastes and to present all types of good music, from symphonies to popular hits. If there is any leaning of emphasis, it is towards Sousa, whose marches are included as frequently as possible, with some half dozen of Sousa's own men giving them the drive they need. A typical program includes Thomas's Overture to "Mignon" (with The Woodpecker's Song as an encore), a Sousa march. Sinding's Rustle of Spring, and Howdy. Afternoon and evening concerts present different programs, and each is heard each day for a week. The more elaborate programs for the Lagoon spectacles are planned for the season. All three programs are rehearsed in the band building, off Constitution Mall, in the same studio from which the Lagoon music is broadcast. Oddly enough, there is an echo just outside the north door of the building, and if the visitor stands in just the right spot at just the right moment,

existence. Its fifty-six members have of the door and reverberating back to him, as though mountains were before him instead of the Heinz Building.

Then he will probably visit the Heinz Building and be offered a sample of beans and a souvenir pin in the form of a tiny pickle. Over, and under, and through it all, comes the throb of music; so that, whatever other interests take him to the Fair, the music lover will find the musical program well worth investigation.

# Music Along the Networks

#### (Continued from Page 521)

Next in favor was Tschaikowsky's Overture, Romeo and Juliet, Approximately thirty-eight per cent of the votes were for Beethoven, with seventeen per cent of these naming the "Fifth" as the most popular Beethoven work. Tschaikowsky obtained twenty-three per cent of the ballots, with his Overture, Romeo and Juliet. claiming seventeen per cent of these. Brahms ran third with the majority of the votes for his "Piano Concerto No. 2, in B-flat"; and Mozart came fourth with one fifth of the votes for his Overture to "The Marriage of Figaro" and a large percentage for his "Quintet for Clarinet and Strings." Bach received seven per cent of the votes.

Mozart may have ranked fourth in the above poll, but he seems to rank first with a large group of Mutual's radio listeners, according to Alfred Wallenstein, who has been featuring the music of Mozart in weekly broadcasts the better part of the past two years. Wallenstein's broadcasts of the complete piano concertos of Mozart, with Nadia Reisenberg as soloist. found so much favor with the public that he was compelled to repeat part of the series. During the late spring and through the better part of the summer, the conductor has presented a series of Mozart opera broadcasts (Saturday nights-Mutual Network), the like of which has never before been heard on radio. These programs have attracted unusually wide attention, not only because Wallenstein selected seldom heard operas (many of these had never before been heard on the air and several had never before been presented in this country), but because of the fine ensemble and spirit of the performances. The high quality of the vocal artistry at all times substantiated the conductor's belief in his American singers. Although these opera broadcasts have been removed from the air, we are given to understand that every effort will be made to restore them at an early date.

The Women's National Radio Committee at the Eleventh Institute for Education by Radio, held at Ohio University last spring, gave first grams. These were the "Meet Mr. Weeks" broadcast of "What Makes an American"; the University of Chicago Round Table discussions; the program, "America Calling"; the "Cavalcade of America" broadcast entitled "Abraham Lincoln"; and "Student Councils and Student Government", a broadcast by the Student Council of the Chicago Public Schools.

The recent series of Promenade Concerts of the Toronto Symphony Orchestra, heard Thursdays from 9 to 10 PM, EDST NBC (Blue Network) was a concrete manifestation of the Canadian spirit to carry on during troubled times. The conductor-pianist, Reginald Stewart, proved himself once again not only an able director but also a good program maker. Mr. Stewart founded these concerts in 1934 as an experiment, but it did not take a half dozen programs to show that public interest would sustain them. His concerts are patterned on the famous Promenade Concert series established in London by Sir Henry Wood. If English listeners heard these programs via short wave, we can well believe that they were gratified to find, in these grave times, the spirit of Sir Henry carried on overseas.

If you never have listened to Morton Gould and his Orchestra on a Monday night, we recommend that you do so (Mutual Network). Arranger, composer and conductor. Gould has been termed the "representative of the musical hopes of America." Such men as Stokowski, Reiner and Wallenstein have paid him great tribute. Gould's arrangements are not only different but also original and imaginative. And he writes and arranges sinfoniettas and swing songs, fox-trots and folk compositions. In the near future, we will tell you more about him; but in the meantime, we recommend you tune in on a Gould show and find out for yourself why it is called "different."

You are going to read a lot about Frequency Modulation from now on, but do not think right away that you must throw your old radio away in its favor. There is no question that Frequency Modulation is the last word in radio reproduction but it requires special set-ups and expensive equipment to do it full justice. Since the Federal Communications Commission has granted wave lengths to FM, we undoubtedly will have fully one hundred stations using it by next January first. But, according to radio authorities, it is doubtful if FM will entirely displace regular broadcasting during the lifetime of the set you now own. An FM adapter can be added to your present set, but before you do this, make certain you have the equipment to reproduce the advantages it has to offer (it will not function successfully through a small speaker), otherwise you will find an FM adapter sounds very little, if any, better than a regular set.

Yella Pessl, the harpsichordist,

who has done much to explode the tending to instruments as well as to oft-advanced theory that the harpsichord is a museum piece, was recently engaged for a Columbia network series of recitals five times weekly at her own harpsichord. Her programs comprise not only old harpsichord music but also modern works that have been written for it since interest in the instrument has been revived in recent years. "I hope to show," she says, "that the harpsichord, by its adaptability to modern forms, is not an obsolete instrument. I do not regard the harpsichord as an early model of the piano, but hold to the belief that the instruments are separate and distinct. The piano must not be considered to have replaced the harpsichord, any more than concrete can be said to have superseded marble. They are two different things Miss Pessl is heard Sundays 11:15 to 11:30 AM; Mondays and Tuesdays 5:15 to 5:30 PM: Thursdays 3:35 to 3:45 PM; and Saturdays 6:30 to 6:45 PM (all EDST -Columbia Network).

### Film Music for the New Season (Continued from Page 519)

he has taken the musical credits for "You Can't Take It With You", "Mr. Smith Goes To Washington", and "Golden Boy." "Arizona", however, posed problems of its own.

Set in the early days of our country's history, when covered wagons were rolling their way to new frontiers, the picture demands widely differentiated types of music. It must have the kind of pioneer songs of which Betsy is typical; in addition, there must be patriotic and marching songs for both the Union and Confederate armies. And weaving in and out of these, there must be Mexican music (largely derived from the Spanish), and, for added color, primitive Indian chants. These last have been supplied by original music, composed by Stoloff and his assistants, using the drum beats of original Indian rhythms.

An enormous amount of musical research has gone into the work. Stoloff assigned a young Spaniard, Edward Durante, to investigate and bring back the necessary Spanish and Mexican folk songs, while Paul Mertz, as musical adviser, took over the actual Arizona territory, picking up colorful types of songs and dance rhythms to be used in the Fiesta scenes, where Mexican and early American airs are woven into a bright background of contrapuntal harmony. In these scenes, Mexicans and covered-wagon pioneers vie with each other for the attention of the listening crowds, each group featuring songs and dances of its own.

The greatest care has been exercised that no anachronism shall creep into the picture, research ex-

the music itself. Violin, bass viol, and banjo were popular in Civil War times, but, according to Mr. Stoloff. many instruments in use today were unknown then and, contrariwise, a number of instruments then popular have fallen into disuse. Important among these now outmoded instruments are a group of "valve brasses", which were rediscovered by dint of industrious prowling about in museums and second hand shops. Another instrument popular in the days of the film's action is described by Stoloff as "a toy harp." It looks rather like a child's version of the instrument, and there was some uncertainty as to where the thing might be found. Then, by sheer accident, Stoloff, one day in Los Angeles, stumbled upon an old blind street musician, plucking the strings of the very instrument needed. The blind musician and his instrument were straightway taken to the studio, where the ancient harp was photographed, measured, and later duplicated by the property department.

At the present writing, Mr. Stoloff has not yet decided upon the number of men who will comprise his orchestra for the background music of "Arizona": since he wants a rich and impressive volume of sound, however, it will doubtless be supplied by a full symphony orchestra, directed by himself. In addition to the Betsy theme, there will be identifying leitmotifs for the leading characters. The story of "Arizona" is adapted from a Saturday Evening Post serial by Clarence Budington Kelland, and the cast includes Jean Arthur, William Holden, and Warren William.

# The Teacher's **Round Table**

(Continued from Page 528)

phrase will come to life when a longer pedal line is employed.

24. Study carefully the relationship of the accompaniment to the melody. Ask these questions:

a. Does the greatest possible difference in quality and dynamics exist between melody and accompaniment? Is the accompaniment soft enough? Is it played with a different touch than the melody?

b. Is the melody supported richly enough by the accompaniment (with its strong, basic ground tones)?

c. Does the accompaniment flow sufficiently, giving the melody live rhythmic support? It is too slow or too "pokey"?

d. If the same hand has melody and also accompaniment, is the tonal treatment contrasted? (Flowing accompaniments are usually played with a gently rotative non-legato down touch, and its melody with an up-touch.)

e. When long melody notes "hold over", is the accompaniment vital and full enough to bridge the gap?



Choose from 18 inspiring courses preparing for all phases of the musical profession. Sherwood training is professional training under teachers who are also noted musicians, and who give you the benefit of their varied experience and methods.

Accredited instruction. Courses

Institutional Member of the National Association of Schools of Music.

lead to certificates, di-

plomas, and degrees in

piano, violin. cello, voice, organ,

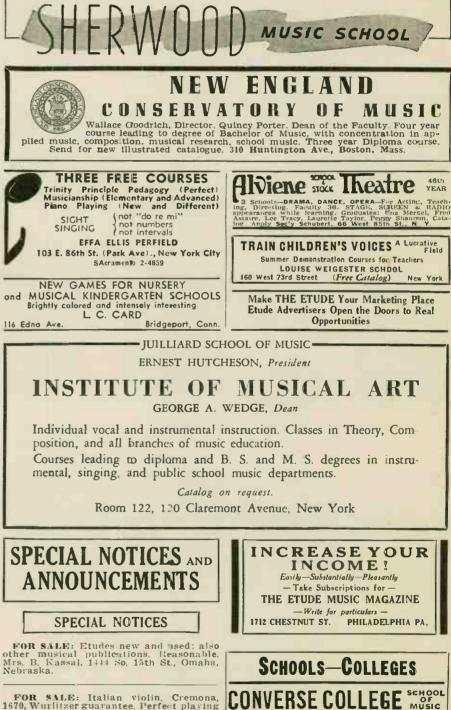
wind instruments, theory, composi-

tion, public school music. conducting.

erate cost. Write for catalog. 410 S.

Michigan Ave., Chicago, Ill.

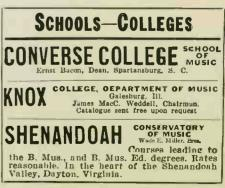
Dormitory accommodations at mod-



FOR SALE: Italian violin, Cremona, 1670, Wurlitzer guarantee, Perfect playing order, beautiful tone Sell for \$375.00-half Wurlitzer's valuation. R. F. c/o The half . Etude.

**ANNOUNCEMENTS** 

**PLAY PIANO JAZZ** like dance and radio players. Quick mail course Informa-tion free Erskine Studio, \$10E East 14th Street, Oakland, Calif.



# The Etude Historical Musical Portrait Series

An Alphabetical Serial Collection of

The World's Best Known Musicians

This series, which began alphabetically, in Feb-ruary 1932, concluded in the issue of May 1940. This supplementary group includes a number of names omitted from the original list.



Edward J. de Coppet--B. New York, May 28, 1855; d. there Apr. 30, 1916, Distinguished patron of nuske; founder of the Flonzaley Quartet, con-sidered in its day unsurpassed among ensemble groups.



Bernhard Cossmann-B. Des sau, May 17, 1822; d. Frank-fort, May 7, 1910. Comp., violoncellist. Soloist with Gewandhaus Orch. Was prof. at Moseow Cons. and at Frankfort Cons.

h ya



William George Cusins-B. London, Oct. 14, 1833; d. Remonelianps, Aug. 31, 1893. Coup., could, organisk. From 1867-83 cond., London Philh. O. Was p of. at H. A. M.; Trinity Coll.; Guildhall Sch.



Giuseppe Danise—IL Naple Jan. 11, 4883. Barione die-gan career as tenor). Début in Naples, 1906. Metropoli-tan Opera début, 1920. Has appeared at leading theaters Europe and America.



Henri Deering—It. St. Louis, Mo., Nov. 1894. Planist. Studied with Philipp and Artur Schnabel. Début, New York, 1925. Soloist with San Francisco Symph. O.; Cleve-land Ordi.; and others.



Désiré Defauw-B. Ghent, Belgium, Sept. 5, 1885. Cond., Fur, member, Allied String Qt. Cond. of symphony orch. In America as guest cond., NBC Symphony Orch.

Etude readers desiring additional sopies of this page and pages previously published are referred to the directions for securing them in the *Pub-lisher's Notes* section of this issue.







Paul Ertef-B. Posen, Ger., Jan. 22, 1865; d. Berlin, Feb. 11, 1933. Comp., mus. critic, teacher. Frem 1879 active in Berlin. Wrote operas, sym-phonics, piano wks., and pcs. for violin and piano.



Virgil Fox-Ynung American organist. Studied at Peabody Cons. and in Europe with Marcel Dupré. Many success-ful tours, Europe and Amer-ica. Head of organ dept., Peabody Cons., Baitimore.



Pater Hartmann (Paul von An der Lan-Hochbrunn)—H. Salurn, Ger., Dec. 21, 1863; d. Munich, Dec. 6, 1014. Ch. comp. Cond. own oratorios in V. S., 1906-07. His works incl. also masses & org. pcs.



Karl L. King-B. Canton, Ohio. Comp., bandmaster. Past pres., Iowa Bandmas-ters Assn., and Amer. Band-masters Assn. Cond., Fort Dodge (Iowa) Munic. Band. Has written much band mu.







THE ETUDE



Demetrius Jounis -B. Athens, G. eece, D.C. 21, 1886. Violin-ist, noted pedagog, Was prof. at State Cons., Salonika, Master classes, N. Y. and Los Augeles since 1922. Fublid, valuable teaching material.



Max Ettinger-B. Lemberg, Dec. 27, 1874. Comp. From 1900-20 in Munich; from 1929-29 in Leipzig; 1929-39 in Berlin, Has written operas, orchi. and choral works, and chamber music.



Walter C. Galo—B. Cam-bridge, Mass.; d. Greenwich, Scotland, Baritone, Studied Comn., Feb. 25, 1938. Comp., with Any Sherwin, London. S. P. Warren and Frank Dam-New York début, 1924. Solo-rosch. Fo:17 yrs., priv. orgnst. to A. Carnegie. Wrote ch. mu.



Cleo Alien Hibbs-B. Colfax, Iowa, Oct. 12, 1907, Comp., pinitst. teacher. For some perial Cons., Vienna, Début years has been active in Los Angeles. His comps. include piano pieces, and sorgs. Elsa Hilger-B. Austria. Julius Huehn-B. Massachu-Stat. Bass-baritone. Studied at Julius Graduate School. Coventry, Eng. Comp., orgast. Graduate School H. N. Y. Coratoriz Soc. Sang with Chi-ber, Merro Opera Co.

570











4















Karl Elmendorff—B. Düssel-dorf, Jan. 25, 1891. Cord. From 1925-32, Kapellm. of Stattsoper, Munich, Was for-nerly in Düsseldorf and Bay-reuth. Since 1932 opera cond., Wiesbaden.





Jan Kiepura-Polisho: eratte tenor. Diébut, Warsaw in 1925, San: leading tenor foles In Vienna; Berlin State Op.; La Scala, Milan; and with Otherago Opera. In 1938, phony Or. Since 1921, with début with Metro. Opera Co.

## Protecting Your Piano Investment (Continued from Page 516)

sometimes heard when the piano is being played. Removal of all objects from the top of the piano will probably eliminate some of these noises. Other causes of sympathetic vibration are small objects on tables or on the mantelpiece, or on stands around the piano; pictures, window panes, loose electrical fixtures, and innumerable others. In short, almost anything can be made to respond to the sympathetic vibrations induced by the vibrating strings.

The value of the piano to any one individual varies greatly. From the small boy or girl who struggles to climb on top of the piano bench to strike those fascinating black and white keys, "to make the box speak," to the master player who, regardless of his technical abilities, actually does make it talk, this may seem a very great distance. But is it really? For, regardless of the distance between the two extremes in achievement, both performers are dependent upon one condition to obtain their best results: a plano, properly serviced in the way of correct tuning, adequate regulating, sufficient tone adjustment and a host of other fac- attention to the guitar, he replied: tors which all too often we are apt "I love it for its harmonies, it is my to overlook.

A surgeon must see that his instruments are ever in order; a painter must be sure of his tools-paints, canvases and brushes; a carpenter must be certain his implements are adequate; can a musician, or, for that matter, any musically minded person do any less than see that his instrument, the piano, is brought to and kept in thoroughly adequate shape?

The piano owner can further the use and life of his instrument in these ways:

1. Maintain an even temperature in the music room during all seasons of the year (60-70 degrees Fahrenheit).

2. Keep windows and doors shut on wet, damp days. Also control any stray drafts.

3. See that the piano is placed properly along an inside wall, and six inches away from it. Also away from any and all heating apparatus.

4. Have the piano thoroughly serviced by a competent piano service expert, at least twice a year, or more according to condition.

5. Clean the keys several times a month, with water and a clean damp cloth; use chamois to dry. Clean the case with a reliable piano polish two or three times a year.

6. Dust the keys and the case at least three or four times a week (keep the top lid shut during this).

7. Keep the lid over the keys open during the day to prevent discoloration of the ivories. Close it at night

8. Suggest strongly that all players keep finger nails properly trimmed so as not to scratch up the name board; and handle their feet properly.

9. Keep ornaments off the piano top and on anything else in the room.

10. Discover and remove, or change the position of, any objects in the room which contribute to making sympathetic vibration.

Remember that your piano represents an investment. Are you securing the maximum use, enjoyment and pleasure out of it? If not, are you going to do something about it to see that you do? Your piane is of value to you only in so far as you take proper care of it and use it to produce music which brings ever increasing beauty through educational, cultural and human growth.

## Niccolo Paqanini, Guitarist

(Continued from Page 567) constant companion on all my travels "

In the year 1805 Paganini with his violin again started out on a concert tour and the following years were a series of brilliant triumphs, which it is not necessary to enumerate.

While in Paris, Paganini frequently visited J. B. Vuillaume the violin maker, and on one occasion took a fancy to a guitar made by Grobert of Mirecourt. Vuillaume graciously placed this guitar at his disposal during his visit. When ready to leave Paris, Paganini returned the instrument after writing his autograph in ink on its unvarnished top near the left side of the bridge. Later this instrument was presented to Hector Berlioz, who also was a guitar enthusiast and who placed his autograph on the top opposite to that of the other immortal name, and today this historical instrument is preserved in the Museum of the Paris.

#### Last Years

Paganini was a very intimate friend of the guitar virtuoso Luigi Legnani and they often toured together giving joint concerts. In the summer of 1834 Legnani spent several months at the Villa Gajona, Paganini's country residence, where natas for Violin and Guitar, Op. 3"; they occupied their time rehearsing new compositions, and in October, 1836, they appeared together at con-

# WHERE SHALL I GO TO STUDY?



trip to Nice to avoid the winter of Violin and Guitar." National Conservatory of Music, northern Italy proved his last journey.

It is a significant fact that all of the compostiions of Paganini, with but one exception, contained parts for the guitar, this only exception being the "Twenty-four Caprices for Violin, Op. 1." The best known of the others are: "Six Sonatas for Violin and Guitar. Op. 2"; "Six So-"Three Grand Quartets for Violin, Viola, Violoncello and Guitar, Op. 4"; "Three Grand Quartets for Violin, certs in Parma and other cities in Viola, Violoncello and Guitar, Op. 5"; northern Italy. Several trips to Paris "Nine Quartets for Violin, Viola, and London followed, but in the fall Violoncello and Guitar," without


#### \* \* \* \* \*

#### They Say-

"Even a small talent developed along its own lines is best. Therefore young people should have courage; for only in that way will they trust themselves to be creative artists-Leopold Stokowski.

\* \* \*

"If a community declines to encourage its own makers of music, the expenditure of large sums on listening to imported performers will not save it from getting musically upon the down grade."-"C.A.T." in Leicester Chronicle.



#### Girls' Names in Music By Mrs. Paul Rhodes

(Blanks to be filled with girls' names)

To a Wild — — — —	MacDowell
on the Shore	Irish Folk Song
Oh,	Foster
Laurie	Scotch Folk Sc
Rose	Friml
Night	Palmgren
The Bells of Saint's	A. Emmett Ada
Put the Kettle On	English Folk Se
Porgy and	Gershwin
——— in our Ally	Scotch Folk So
Mah Lindy	Strickland
Für	Beethoven
Who is	Schubert
Was a Lady	Foster
's Dream Waltz	Beethoven
Lee	Stephen Adams
Insuers on Next Page	

ng ms mg 10

#### Wire Grass By Ruby Louis Wheeler

son, and he played lots of wrong notes.

"Ned," said his teacher, "let us stop a minute and relax. Is that the way you practiced at home this week?"

"Yes, Miss Laurence, I suppose it is," he replied.

"But you know," she continued, "if you play wrong notes day after day, the habit will grow on you and later it will be very hard to overcome. If you play a passage right the first time, it is more or less easy to play it right the second time, and the third and fourth times. Do you remember when you planted your garden in the spring how you had to hoe and rake the ground every few days to keep down the weeds, especially that troublesome wire grass that grew so rapidly?"

"Oh, I remember that tough old

Ned had just begun his music les- wire grass, all right," Ned agreed. "And if you had not kept it under control it would have spread its roots in all direction in less than no time and your garden would have become a tangled mass of weeds. And what would it be looking like now?" asked his thoughtful teacher.

"I know I worked hard on that proposition at first, but it was worth it because now the garden is great."

"So it is with practicing habits. Habits of carelessness and wrong notes are much like wire grass-extremely hard to get rid of after they get a good start, but by a little careful work at the beginning they can be kept down to a minimum."

On the way home Ned decided to do a little raking and hoeing on his bad habits in music, as he had done with his wire grass, and now his musical garden is thriving as well as his flower garden.

#### The World's Oldest Instruments

NoBODY really knows where or when music began, but it must have been always one of the arts of the human race. Perhaps in the beginning it was not considered an art at all, but a vital necessity, as food and shelter, air and water.

In the Book of Psalms, No. 137, second verse (No. 136 in Douay version) we read on the willows in the midst thereof we hung up our instruments, for they that led us into captivity required of us a song."

These instruments are thought to have been "Kissars," or "Kinnors." The one in the picture is in the South Kensington Museum in London, having been presented to the museum by the Viceroy of Egypt.

The strings were made of camel-gut and it was played with a plectrum made of horn.

These instruments are considered to be among the most ancient ones known.

Ancient Egyptian Kissar, now in British Museum

#### The Mischievous Music Characters

#### By Rena Idella Carver

at the clock, and sighed. "Oh, my! Fifteen minutes more." She turned to her music again and gasped with astonishment.

**1**. **2**. **3**. **4**. **5**. **6**. **7**. **8**. **9**.

10. 11.

12. 13. 14. 15. 16

In place of the printed title of the Scherzo, there was an odd arrangement of letters which had no meaning. "I thought I would play a joke on Ruthella. She never pronounces my name correctly, so I wondered if she would know the difference if I did not spell it right. Ho, ho, ho!" and the jolly voice of Scherzo broke into a hearty laugh.

"She can't imagine how fast I really go," said Prestissimo. "I should go this way." With that he began whirling around so fast that it made Ruthella dizzy to watch him.

The Brace began to twist and turn saying that he was tired of holding things together for people who did not care. With a snap he broke in the middle, and the pieces flew in opposite directions

"For years and years I've stayed where the composers put me. Things are so dull now that I have decided to take a little trip," declared the Bass Clef. He made a great big leap and landed clumsily upon Treble Clef's tiny feet.

With a silvery laugh dainty Treble Clef interrupted Bass Clef's profuse apologies. "I've wanted to travel and see the world for a long time. Now is my chance," she confided, as she adjusted a lovely pair of wings and was wafted away.


"We are called Sharps and we are too sharp to stay here any longer. Ruthella forgets to use us, so away we go," sang a bright, snappy chorus. Before Ruthella could wink her eyes they scattered, fell like shooting stars, and settled in queer places on the page. "The composer placed us here to tell what the metre is," complained the Time Signature. "We stand here motionless by the hour, but as long as these children put four beats in one measure, two in the next and listen to us only once in a while, we might as well go for a spin." And the figures began turning over and over.

"Attention," a crisp voice rang out so suddenly that Ruthella jumped. All the Bar Lines had become stalwart soldiers. "For centuries there were no Bar Lines in music.

RUTHELLA stopped practicing, looked around Then people requested us to come. so that they would be able to read music more quickly and understand it better. We have faithfully performed our duties ever since and we are not appreciated. To-day we leave for happier lands. Forward, March!" In perfect step they marched away.

With a grin and a chuckle Crescendo swiftly opened and closed like a fan. "Oh, ho, I surely must stretch."

There was a twinkle in Repeat Mark's eyes. He became smaller and smaller and vanished from view.



Mischievous Music Characters

"Hooray! My name is Double Sharp," shouted that individual, "But here I am an accidental," he gurgled as he bumped into F-sharp.

"They call me Natural. I'm going to make myself comfortable and take a nap," beamed D-natural.

There was a great noise and commotion. Joyous giggles were heard among the lines and spaces, for they were trying to turn somersaults. They looked so funny; and the Notes, Sharps, and Rests tumbled about and cut such cute capers, that Ruthella burst out laughing and clapped her hands with glee.

At that moment the clock began to strike six. Quick as a flash the Lines and Spaces assumed their former places in the Great Staff, the Clefs flew home, the Sharps fluttered back, the Time Signatures quit spinning, the Notes scrambled for their positions and the Bar Lines came racing home. The confusion was over and everything in order before the clock had finished striking.

'Since they have given me such a fine treat, I am going to make them all glad that they are in Music Land. I shall practice fifteen minutes extra every day. I know they will be surprised and happy," smiled Ruthella as she briskly set to work.

THE ETUDE

# Dorothy's Preparedness Day

By Gladys M. Stein

and nothing interesting to do, sighed my house and help me with mine?" Beatrice. "Guess I'll go over to she asked. "Then," she added, "we Dorothy's home, and see what she is could go to the store together. I need doing.

Dorothy was busy mending her music. "I'm having a Preparedness Day," she explained. "I've covered my newer music books with cellophane to keep them from getting dirty, and I've patched all the others which were torn, with strong mending tape."

"Aren't you getting ahead of the season?" Beatrice asked. "We don't begin our piano lessons until school starts."

"I know that," Dorothy answered; "but I have more spare time now than I'll have then. Mother asked the tuner to come tomorrow to put the piano in condition, and this morning I arranged for my lesson period with Miss Anderson. This afternoon," she continued, "I'm going down to the music store to buy work."

marked Beatrice "If I help you with heat."

A Musical Tool Chest By Marjorie Knox

If it required tools to build a good I have some birds-not in a cagemusician just as it does to build a fine house, how many of the following tools would you need to use?

1. A plane for smoothing down rough places in my scale passages. 2. A hammer to pound new ideas into my head because I am either too slow or too lazy a thinker.

3. A sharpener to sharpen my ears so that I will listen well for mistakes.

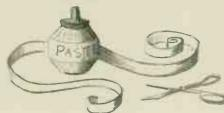
4. A hoe to hoe out bad habit weeds which I have allowed to grow up in my playing.

5. A shovel for digging deep into musical knowledge and piling it up for future use.

6. A saw to help me keep sawing away at the logs of music study until some day I will have smooth planks of musical accomplishment.



Junior Music Club, Baraboo, Wisconsin



On their way to the store that afternoon Dorothy told Beatrice how she was reviewing several of her old pieces, exercises, and scales each day in order to refresh her mind on the work she had done the previous year. In this way she hoped to be able to begin working on new material at the very first lesson, without wasting two or three weeks getting back into practice as in former years.

"I think I'll do the same thing!" a new staff book for my written declared Beatrice. "And many thanks for sharing your Preparedness Day "Well, since you're getting ready I with me. It has been so interesting might as well do the same," re- that I haven't even noticed the

#### My Birds By Frances Gorman Risser

They're always gay and free, They are the notes that flit about Upon the staff, you see!

I know their names, and where they perch, Each in its favored spot.

Sometimes they have a sharp or flat, Flagged stems, or a black dot.

But I'm not fooled by anything These birdies do, you see,

I know them well-they're A, B, C, And D, E, F, and G!

# Musical Cake

### By Grace Eaton Clark

Onc cgg (egg of common sense) One cup sugar (sugar of patience and interest)

One cup milk (milk of human kindness) Two cups flour (flour of will power and determination)

Traspoonful baking powder (powder of inspiration)

Teaspoonful flavoring (flavor oi imagination)

Mix all together carefully. Bake well in oven of daily practice.

#### **Listening** Lessons By E. A. G.

"Just another hot summer day, your mending, will you come over to You ALL probably play the Prelude in A major, by Chopin, if you happen to be in that state of advancement; but in any case, you hear it frequently-very, very frequently, in fact,


> The next time you hear it, listen to it and see if it is well played, even if you are the performer yourself.

> The dotted eighth and sixteenth, followed by the three quarter-note chords, are the features of this prelude. How often the half note of the third chord is cheated of its full time value! And this is apt to happen in every alternate measure.

> In the twelfth measure comes the larger chord, a dominant seventh on F-sharp. This proves too big for some hands to reach and, in such a case, leave a note or two out if you cannot reach it conveniently;

#### Answers to Girls' Names in Music

1. Rose; 2. Molly: 3. Susanna: 4. Annie; 5. Marie: 6. May: 7. Mary: 8. Polly; 9. Bess: 10. Sally: 11. Lou; 12. Elise; 13. Sylvia; 14. Nellie; 15. Gertrude; 16. Nancy.



Dear Junior Etude: I am sending you a picture of our Music Club. Some children are in costume for the playlet, "Mozart and the Princess." which we found in The Etude. After the play we sang a group of songs by Mczart. We enjoyed read-ing about him in books from the school

Ing about him in books from the school library. At our club meetings we have musical games and puzzles that our teacher finds in the Junior Etude. We also have a memory card box. Whenever we memorize a piece at our lessons we make out a card with the name on one side and the pupil's name on the other side. Then at our meetings we take the other side. Then at our meetings we take turns drawing cards to see who plays and what piece. That makes us keep up our memorized pieces so we don't all of we don't forget them. From vour friend,

#### Kathryn Karch. Wisconsin.

DEAR JUNIOR ETUDE: We have read so many interesting letters that have been sent to you that we thought you would like to hear about our (lub. The name of our club is "The St. Cecilia's Music Club." We have fifteen members in our club and we meet each month. All of our meet-ings are spent in studying the lives of com-Last May we gave a recital and the money Last May we gave a recital and the money equipment for our music studio. We are sending you a picture that was taken at eur recital. From your friend. GLORIA KHANTKREMER, Minnesota

DEAR JUNIOR ETUDE: I am only four years old but I can play over sixty pieces on the piene ; and I have played over the radio six times. My mother is a piano teacher, so she helps me with my pieces. From your friend. LUCH LE MAY WHITINGER (Age 4). Michigan

As usual the JUNIOR ETUDE contests will be omitted during July and August. The next contest will appear in the September issue.

but in any case play the chord without hesitation and exactly on the first beat of the measure. Many players cause a delay here, searching for the chord, and this spoils the piece. If you are guilty of this, you should practice this spot very carefully. It is an important place; and the chord should be ready and not hiding somewhere to be searched for. Make a retard if you wish, but not a hesitation.



Remember rhythm and time should never be disturbed while the player hunts for notes. That is not good playing.

LISTEN carefully to this.

#### The Fish Pond By Gertrude Greenhalgh Walker

This is an amusing and instructive game for a club meeting. Also it is doubly attractive because all needed articles may be made by children.

Cut out a great many little fishes from a sheet of cardboard; or, if you prefer, buy a cut out book of fishes already colored. Punch a little hole in each of their eyes, and then paste a small piece of cardboard on one side of each fish so they will stand up and appear to be swimming.

On the side of the fish away from the player write a musical question. For example-What is a Mazurka? or, Name the relative minor key that has four sharps in its signature.


Then make your fish lines. Use bent pins for hooks, a piece of string for a line and a meat skewer for a pole.

Provide each player with a line; and when a player hooks a fish he must answer correctly the question written on the reverse side of the fish. If not correctly answered, the fish must be returned to the Pond. The person keeping the most fish is declared winner, and a small prize may be awarded.

Green cellophane paper arranged in waves, with little shells and florist's grass representing seaweed, make a most realistic pond.



St. Cecilia Club, Jordan, Minnesota



"Some people feel they are fooling everybody but in reality the only ones being fooled are themselves". Unfortunately there are some teachers and some professional performers who never bother about things until the last minute. No professional musical engagement nor any music tuition obligation should be taken so lightly that little or no advance consideration or preparation is given to it. Teachers or performers flustered by the uncertainties of last minute attention to details give themselves away to their audiences or their pupils, whereas the teacher or performer who has all preparations well in hand is impressive with his or her better poise and self assurance.

Last-minute rushings with certain-tooccur disappointments are too high a price to pay for the complete forgetfulness during vacation days of the new music season's responsibilities. With the Theodore Presser Co.'s liberal examination and return privileges and the readiness to include summertime music orders as part of next season's purchases, or selections obtained for examination, private teachers, school music educators, college faculty members, choirmasters, choral directors, and other active music workers need have no hesitancy in ordering music now in readiness for next season's needs.

Write today for a selection package of music in the classifications in which you are interested, requesting that this music be charged to you "On Sale" and sent for examination with full return privileges, and with the understanding that returns and settlement do not have to be made any earlier than were requests sent in to us in September or October.

THE THRESHOLD OF MUSIC, A Layman's Guide to the Fascinating Language of Music, by Lawrence Abbott-In this soon-to.bepublished book, Mr. Abbott opens the doors to intelligent musical understanding and appreciation in a way that makes learning a pleasure.

No cut-and-dried text with involved rules and intricate problems is this book, but a readable, intimate, common sense presentation of those essentials which lead to an understanding of form in music. Innumerable musical examples quoted from modern as well as classic compositions serve to illustrate and clarify the many points and problems covered. With the knowledge gained, listening to fine music on records, at concerts, or over the

# PROFESSIONAL PRE-SEASON PREPARA. TIONS—Some old sage once said that Advance of Publication Offers

-August 1940 -

All of the books in this list are in An of the books in this list are in preparation for publication. The low Advance Offer Cash Prices apply only to orders placed Now. Delivery (postpaid) will be made when the books are published. Paragraphs describing each publication follow on these pages.

CHILD'S OWN BOOK-DVOŘÁK-TAPPER. .10 JACK AND THE BEANSTALK—STORY WITH MUSIC FOR THE PIANO—RICHTER...... .25 MAGIC FEATHER OF MOTHER GOOSE, THE-JUVENILE OPERETTA-AUSTIN AND SAWYER.... MELODIES EVERYONE LOVES-PIANO-FELTON. 40 MY OWN HYMN BOOK-EASY PIANO COLLEC-TION RICHTER .30 POEMS FOR PETER-ROTE SONGS-RICHTER...... SONGS FROM MOTHER GOOSE-HOMER SONGS OF STIPHEN FOSTER-PIANO-RICHTER .30 THRESHOLD OF MUSIC, THE-ABBOTT. 1.25

TWELVE PREIUDES FROM THE "WELL-TEM-PERED CLAVICHORD" (BACH)—PIANO—ED. BY LINDQUIST

WHIN THE MOON RISES—MUSICAL COMEDY— KOHLMANN .40

air becomes a delight impossible of attainment before. Along with this greater enjoyment will come the ability to converse intelligently on matters of musical interest.

While Mr. Abbott, who is the able assistant of Dr. Walter Damrosch in the preparation of the NBC Music Appreciation Hours, has directed his efforts toward the enlightenment of those individuals with little or no musical training, his presentation of this subject is so clear and logical that teachers and students of harmony and composition will find it a valuable addition to their libraries.

Single copies of The Threshold of Music may now be ordered at the special advance of publication cash price of \$1.25, delivery to be made as soon as published.

THE COVER FOR THIS MONTH-These are the days when outdoor recreation and relaxation make the minutes of each day seem like thirty-second notes being played at presto tempo. Fortunate indeed are those who, in the midst of the fast pace of vacation days, are equipped to take time to relax in the music they are able to bring forth from an instrument. The art work on this cover is from the brush of the Philadelphia artist, Verna Shaffer, and the photographic additions are from the library of H. Armstrong Roberts, of Philadelphia.

Songs) Texts by Lysbeth Boyd Borie, Set to Music by Ada Richter-A wealth of childpoetry and music is to be found in this collection of rote songs. Those well-versed in the poetry of childhood need no introduction to Mrs. Borie. Her Peoms for Peter and More Poems for Peter have appealed to children and adults alike. Mrs. Borie wrote the poetry for her own son, setting to rhyme the events and humor relative to child life. Mrs. Richter, a successful piano teacher and composer, has enhanced the poetry with a rich melodic and rhythmic musical setting.

Exquisite illustrations in color appear throughout the book. These vivid representations of the texts will undoubtedly promote a greater interest and an added enjoyment for child readers and singers.

This unique collection of rote songs would be a valuable addition to home and school libraries.

Parents and teachers seeking the best in literature, music, and art for children will avail themselves of the advance of publication cash offer of 50 cents for a single copy, delivery to be made when the book is published.

SONGS FROM MOTHER GOOSE, Set to Music by Sidney Homer-The Mother Goose rhymes and jingles are so much a part of child-life that some might mistake this as a collection of simple little songs for little youngsters only to sing. It is more than that, since these are artistic musical settings of thirty-five Mother Goose selections that have a simplicity that makes them suitable for children to sing, yet that simplicity can be an added charm to these songs when they are handled artistically by a singer of professional ability. Thus they may be described as songs for children big or little, and in the family, mother and father could have a great time entering into the singing of them with their children. In general, the songs are in the range from the first line below the Treble Clef to the top line of the Treble Clef.

This new edition of these traditional songs by the well-known American composer, Sidney Homer, is now being offered in advance of publication for the low cash price of 40 cents, postpaid-delivery to be made just as soon as the book is received from the printers.

MELODIES EVERYONE LOVES, A Collection of Piano Pieces for the Grown-Up Music Lover, Compiled and Arranged by William M. Felton-In scrutinizing the contents



.40

of this volume it is not likely that many would visualize anyone but an advanced performer using it. The compositions of Tschaikowsky, Rossini, Moszkowski, Gounod, Strauss, Waldteufel, Drigo, Chaminade, Delibes, Massenet, etc., have always been played by first-

rate musicians but heretofore could only he heard and admired by the less experienced ones. Times have changed, however, and now, with so many people enjoying wonderful musical experiences through the medium of recordings, radio, sound movies, and concerts of all types, there is an ever-increasing demand for good simplified arrangements of this high type of music.

The author, already established in this field by virtue of his Grown-Up Beginner's Book for the Piano, met this need with his highly successful Play With Pleasure. Greatly encouraged by the im-

POEMS FOR PETER (A Book of Rote mediate and universal acceptance of this volume, Mr. Felton has arranged another group of numbers which will be published in this aptly called collection, Melodies Everyone Loves. Running in grades 3 to 5, the music in this compilation is so well arranged and so carefully fingered and phrased that it will be apropos not only for the "older beginner" but also for progressing young students who are capable of playing octaves.

The advance of publication offer price on this book in effect now during its preparation, for residents of the U.S.A. and Its Possessions, is 40 cents, postpaid.

SONGS OF STEPHEN FOSTER, In Easy Arrangements for Piano, by Ada Richter-A new piano book by Ada Richter has come to be an event in music circles, and

readers of these columns invariably have given an enthusiastic response to such an announcement. Richter's earliest Mrs. work, My First Song Book (75c), has been eminently successful and has been



followed in rapid succession by other excellent books. Our readers who are teachers of piano are familiar with her works, such as Play and Sing (75c), Cinderella (60c), Kindergarten Class Book (\$1.00), and Christmas Carols for Piano Duet (75c)

This very successful teacher of piano has an unusual ability for recognizing definite needs in teaching material and has the experience to put her ideas into practical and workable form. Mrs Richter has prepared a book which we feel will be widely acclaimed by teachers everywhere, particularly because of the ever-growing interest in Stephen Foster's melodies. As in her earlier books, she has brought within the playing range of first and second grade students the best compositions by this writer of our finest folk material.

All of the familiar Foster songs are here, and some which are not so well known-twenty-eight songs in all. Everybody knows Beautiful Dreamer, Jeanie, Old Black Joe, My Old Kentucky Home, and others in this group, but the compiler wisely includes such lovely ballads as Open Thy Lattice, Love, Happy Hours at Home, Come Where My Love Lies Dreaming, Gentle Annie, and others which deserve to be better known, as well as songs of a lighter character which show the versatility of the composer. The Glendy Burk, Down Among the Cane Brakes, If You've Only Got a Moustache, and Ring de Banjo. The appeal of this collection goes way beyond the young child for which it is prepared, of course, as parents will gather round the piano to hear these fine old songs, and many grown-up players will derive much satisfaction from the easy-to-play arrangements

The words of the songs are included with the music, and the book is attractively illustrated with clever line drawings depicting the incidents of the songs. An interesting "life of the composer" is a feature of the book and the title page presents a beautiful portrait of Foster done in color lithography.

Final work on this timely and exceptional book is rapidly nearing completion and this offer will be open for a very limited time only. To be assured of a first-from-the-press copy, send your order now at our low advance of publication cash price, 30 cents, postpaid.

ADVIRTISEMENT

CHILD'S OWN BOOK OF GREAT MUSI- tinuously interesting on its own merits. CIANS-DVORAK, by Thomas Tapper-This biographical sketch of Dvořák accomplishes a three-fold purpose; in an

interesting manner it introduces Dvořák to the young musician, correlates music with arts and crafts and English, and supplies "busy work" for school and home hours. This series is an ideal foundation upon which to build future interest in



music appreciation. Student interest is fostered by the child's participation. It is truly the "Child's Own Book", for in it are contained cut-out pictures which he pastes, a needle and silk cord for binding the book "art style". He is also given the opportunity to turn "writer" for in the back is ample space for him to write his own biography of Dvořák. The last page promotes a desire to hear and recognize good music, keep a record of performances and dates attended.

It is hoped that the Dvořák booklet will be ready for the new season's study groups. The 16 other booklets, previously published, that may be obtained present biographies of Bach, Beethoven, Brahms, Chopin, Grieg, Handel, Haydn, Liszt, MacDowell, Mendelssohn, Mozart, Schubert, Schumann, Tschaikowsky, Verdi. and Wagner. Each is priced at 20 cents.

While the Dvořák booklet is in preparation for publication a single copy may be ordered at the special advance price, 10 cents, postpaid, delivery to be made when the book is ready

WHEN THE MOON RISES, A Musical Comedy in Two Acts, Book and Lyrics by Juanita Austin, Music by Clarence Kohlmann-This new musical comedy promises to be one of Kohlmann's best. Certainly, it is destined to set a new high in appeal to senior high school "thespians" and community groups and prove a real delight for their audiences.

The lead parts call for five men and four women singers, with small speaking parts only for three men. Vocal ensembles are chiefly for mixed choruses and in common with the solos and duets for the main characters, possess a tunefulness that is so characteristic of all Kohlmann's creations.

When the Moon Rises is a full evening's entertainment, lasting about two hours. The book, by the highly successful Juanita Austin, is particularly good with an interesting plot involving gypsies and the guests of a fashionable New England summer resort. The gypsies' threat to a popular concert artist, an ex-member of their band, promises fulfillment "when the moon rises." Only one scenic setting is required.

A complete Stage Manager's Guide and Orchestration will be obtainable on a rental basis. Now, in advance of publication, a single copy only of the Vocal Score, containing complete dialog, words and music, may be ordered at the special introductory price, 40 cents, postpaid.

JACK AND THE BEANSTALK, A Story With Music for the Piano, by Ada Richter-Not so very long ago music teachers of all ages would have wondered what such a title had to do with music study. Young. er teachers, brought up among modern methods, are on the lookout for such material. Progressive older teachers also are seeing that young pupils need these added touches of familiar lore to interest them in musical study, and to hold that interest until the study becomes con-

The author, Mrs. Ada Richter, was quick to see the value of associating the study of piano music with the interesting continuity of familiar stories. The overcoming of successive obstacles, lined up with the mastering of finger problems, did the trick, as can be seen by analyzing her successful publication. Cinderella. In other words, this one example proves beyond doubt the value of supplementary material in teaching music.

This new book will contain ten numbers, the average grade of which is 2 to 212. A few titles and their separate problems are here mentioned: "Climbing the Beanstalk" (broken triads), "The Hen" (all the notes well under the hand), "The Giant and His Wife" (musical dialog). "The Golden Harp" (broken chords), and others equally good.

Between each number is enough text to sustain the continuity of the story.

By means of our advance of publication plan a single copy of Jack and the Beanstalk may be ordered now by remitting 25 cents, the book to be forwarded to advance subscribers postpaid, when published.

MY OWN HYMN BOOK, Favorite Hymns in Easy Arrangements for Piano, by Ada Richter-Hymn tunes are written primarily for singing, and groups of tones which sound so harmonious as vocal chords are sometimes awkward to reproduce on the piano, because they are too spread out to lie easily under the hands. That is why pupils who have studied music for years often find it difficult to play simple hymns with ease No such difficulty will appear in these new adaptations of the beloved hymns as arranged for piano by Ada Richter.

The hymns represented are classified into two sections. "Hymns for Every Day" include the famous hymns such as Rock of Ages; Nearer, My God, to Thee; Faith of our Fathers; Come, Thou Almighty King; and others of a general type. "Hymns for Special Occasions" present seasonal music for Easter, Christmas, and Thanksgiving, and hymns suitable for Missionary Services and Gospel Meetings. Among these are Come, Ye Faithful, Raise the Strain; Joy to the World; O Little Town of Bethlehem; Come, Ye Thankful People, Come; From Greenland's Icy Mountains; He Leadeth Me; Blessed Assurance; and O Happy Day.

In advance of publication, a single copy of this book may be ordered at 30 cents, postpaid. No sales will be made outside of the United States and Its Possessions.

THE MAGIC FEATHER OF MOTHER GOOSE, An Operetta for Children, Book and Lyrics by Juanita Austin, Music by Henry S. Sawyer-The story of Mother Goose is an ideal libretto for a

young people's operetta, especially when the dialog is natural and conversational, artificial and not habyish as is too often the case. The nine principal characters

and even the group of tots in this musical version will feel perfectly at ease enacting their roles as guests of Artie's birthday party, where Mothor Goose amuses the little ones by changing the doubting older children into the familiar nursery book characters and then back again, after having some difficulty with her magic feather.

ADVERTISEMENT

Furthermore, the children will be delighted with this story because it reveals the identity of the historical figures about whom some of the best Mother Goose jingles were written.

Of course, the score, which is extremely melodious, embodies no part singing and the sprightly tunes are kept within the comfortable range of an octave and one note from middle C. Likewise the dances, although colorful and characteristic, are short and simple.

In staging this 45 minute production there is no necessity for an elaborate set, althougn undoubtedly, the book and music are worthy of the best that can be provided. The costumes are, for the most part, nothing more than the usual "party clothes" that every child is sure to have.

A single copy of this operetta may be ordered now at the special advance of publication cash price of 30 cents, postpaid.

TWELVE PRELUDES, From the "Well-Tempered Clarichord." Book I, by Johann Sebastian Bach, Compiled by Orville A. Lindquist-When Bach began to work on

the "Well-Tempered Clavichord" he had a specific purpose in mind He wanted to prove the superiority of the new tempered scale and he hoped accomplish this by to composing effectively in each of its keys. The re-

sulting twenty-four Fugues and their respective Preludes, all gems of musical ingenuity, are "standards" in the libraries of advanced planists and serious music students, almost without exception.

From Book I of this exceptional group of numbers Mr. Lindquist has selected, for his compilation, twelve of the most representative and most beautiful Preludes. Each of these compositions is a little masterpiece in its own right and, unlike the Fugues, the grading is such that they are very suitable for the progressing younger student or the not-so-advanced older student. The author believes that such a collection will help to encourage a more wide-spread and earlier educational usage of this worthwhile material since, heretofore, many have been frightened by the complexity of the adjoining Fugues in the complete volume.

Of course the comparatively small cost of the Twelve Preludes should be an added incentive, and especially now when a single copy may be ordered at the special advance of publication cash price of 20 cents, postpaid.

ADVANCE OF PUBLICATION OFFERS WITHDRAWN-Individuals who took advantage of the advance of publication offers in months past covering the works withdrawn this month are glad that they entered their advance orders and thus obtained at a bargain price whichever of these withdrawals they ordered.

At the Console, A Collection of Pieces for Home and Church, Arranged from the Masters, with Special Registration for the Hammond and Other Standard Organs, by William M. Felton-This is a generous collection both in the numerical and the musical estimate of its contents. They are arranged to be we'l within the reach of the average performer and they are such pieces as will be enjoyed for home playing and as will be useful for the organist functioning in church and chapel services or assembly exercises. Price, \$1.00.

Eighteen Short Studies for Technic and Style, for the Piano, by Cedric W. Lemont

-This new addition to the Music Mastery Series enjoys the low standard price of that series and provides the piano teacher with useful material for developing technical ability and style. These pleasing-tothe-ear and enjoyable-to-play studies are for use in grades three and four. Price, 60 cents.

Side by Side, A Piano Duet Book for Young Players, by Ella Ketterer-This is a splendid book for piano pupils in grade one. Some of these pieces carry along with the pupil's progress into grade two. These are ten attractive piano four-hand selections of a character that appeal to young piano students and, of course, they serve excellently as supplementary study material. Price, 30 cents.

CHANGE OF ADDRESS-If THE ETUDE has been following you to your summer address, advise us promptly when you desire copies to be mailed to your winter home, giving both old and new addresses when making the change. Postmasters will not forward second class mail. Where a forwarding address is left with the postmaster, first class mail only is given attention. Second class mail is destroyed. Help us to give you good service.

WARNING! SWINDLERS ARE ABOUT-The magazine subscription business soon will be running in high gear and thousands of subscriptions will be placed by music lovers throughout the country. Unfortunately, there are many unscrupulous men and women who take advantage of an unsuspecting public, offering THE ETUDE, with other magazines, at ridiculously low prices. Pay no money to strangers unless you are convinced that their credentials are beyond question. Read any contract or receipt offered you before paying any money. Direct representatives of the Theodore Presser Company, publishers of THE ETUDE, carry the official receipt of the Theodore Presser Company. Accept no common stationery store receipt. We wish to do no injustice to an honest magazine representative, but we earnestly desire to caution our readers to be careful when subscribing for magazines through strangers.

BUYING MAGAZINES TO THE BEST AD-VANTAGE-You can save time, money and worry by making THE ETUDE your headquarters for all of your magazine buying. Perhaps you would like to subscribe to another magazine now but you have already subscribed to THE ETUDE and that subscription has some time to run. Just order the club desired, shown on our circular matter, and THE ETUDE subscription will be added to your present subscription. The other magazine which you wish will start with either the current issue or, if a renewal, can be added to your former subscription. Club prices on magazine combinations including THE ETUDE will be quoted cheerfully at any time if you will list the magazines you desire and address THE ETUDE MUSIC MAGAZINE, Subscription Department, Philadelphia, Pa.

SELL THE ETUDE AND ADD TO YOUR INCOME-Many music lovers, including music students and music teachers, add substantially to their incomes through securing subscriptions to THE ETUDE MUSIC MAGAZINE. Any responsible person can make arrangements for placing subscriptions to THE ETUDE at a substantial profit to himself by addressing the Circulation Department, THE ETUDE, Philadelphia, Pa.

### A Significant Musical Advance (Continued from Page 507)

However, in these days the scientific laboratory and methods of precision are helping to produce instruments which are in many instances far finer than our musical ancestors dreamed would be possible. In attending orchestral rehearsals of university and college and high school students in different parts of the country, we have been astonished by the superiority, quality, and tone of the new instruments, as well as the intonation of the students. Modern methods have, in addition to raising standards, lowered costs very greatly. It is now, for instance, possible to purchase a piano, made of excellent materials, at a far less price than would have been asked for such an instrument twenty years ago.

Among the surprising things at these conventions are the dimensions of the instrumental industries, like those of the manufacture of marimbas, drums, accordions, guitars and other instruments, which have a conspicuous part in modern American musical life. They are an indication of our national inclination to adjust ourselves to all manner of life demands and needs. If a man gets as much enjoyment from a thousand dollar accordion as from a forty thousand dollar Stradivarius, that is his business. All honor to him.

Whether one lays the blame for the present world "jitters" to sun spots, the war in Europe, economics, politics, or whatever may be your pet explanation of the present amazing world condition, everything points to the fact that we in America realize more and more the practical utilitarian need for music in our daily lives. The immense convention in Chicago is a splendid demonstration of this demand, and it therefore should be an enormous benefit to music lovers, music workers and music teachers everywhere. Teachers have long since learned the wisdom of coöperating with publishers, manufacturers and dealers in their unceasing efforts to convince the public of the great human call for musical inspiration, recreation and spiritual relief.

The subject of this editorial relates so directly to music in education that it impinges upon the broader subject of public education itself. Today's education is the foundation of any Democracy of tomorrow. Properly speaking, there is no more important concern for the state. Not until our public, to the last citizen, realizes that investment in education is even more important than investing funds in any kind of a bank, can we have complete security for our national ideals.

"Such sweet compulsion doth in music lie." — Milton.



SEPTEMBER MUSICAL SURPRISES September with THE ETUDE is a practical manth, as it apens the musical seasan. We predict that the "ward af mauth" advertising that aur readers will give this caming issue will be very far-reaching. "I saw it in THE ETUDE" has made cauntless new friends for us



EDWARD JOHNSON

#### EDWARD JOHNSON

Famous tenor, and now Director of the Metropolitan Opera Company, who has put opera upon a new basis in America, tells of opportunities for American singers in our great tomorrow. Tell all of your music lover friends.

## GETTING READY TO SING IN PUBLIC

Miss Crystal Waters' articles upon voice tear the vell from many mysteries of singing and reveal many ideas which will improve your voice and your art. Tell all of your singer friends.

#### THE CONTRALTO OF THE STRING FAMILY

Emanuel Feuremann, most celebrated of the newer violoncellists, gives practical advice upon the study of the "contraito of the Orchestra." Tell all your violoncellist friends.

#### GREAT BELLS AND LITTLE BELLS

A stirring article by Dorothy B. Coolidge, upon carillons, now becoming so popular in America. The history of bells is so closely linked to the history of humanity that this article has great human interest. Tell all of your music lover friends.

#### KINGS OF THE KEYBOARD

Gustav Ernest, one of the few remaining "contacts" with the glorious days of Liszt and Rubinstein, tells of his meetings with these planistic glants in London, many decades ago. Tell all of your music lover friends.

#### FRED WARING ON THE MYSTERIES OF RHYTHM PLAYING

Fred Waring led the van with modern rhythm orchestras, when he first delighted the world with his "Pennsylvanians." Since then millions have been made through rhythm and tunes "a la Waring." He tells how his auccess was derived. Tell all your music lover friends.

### Record Releases of Dominating Interest (Continued from Page 518)

(Victor disc 15383). With the *Berceuse* is coupled Chopin's "Three Scotch Dances, Op. 72 (Ecossaises)."

Ernst Victor Wolff gives an effective performance of Haydn's Andante con Variazione in F minor (Columbia disc 69876-D). But, despite the neatness of the pianist's playing, one finds his conception of the music somewhat academic and dry.

Luboshutz and Nemenoff have made an effective recording of the former's two-piano arrangement of the Coronation Scene from "Boris Godonow" (Victor disc 2084). Coupled with it is an arrangement of Cui's Orientale. And Vronsky and Babin, the two-piano team, have given a lively and effective performance of Milhaud's Scaramouche (Victor disc 12726), but one which lacks the nuance and subtlety obtained by Bartlett and Robertson (reviewed last month).

Elisabeth Schumann, with an instrumental ensemble directed by Yella Pessl, sings Bach's Wedding Cantata, "Weichet nur, betrübte Schatten" (Victor set M-664) with an admirable, yet not wholly effortless artistry. The music reflects favorably the popular elements of Bach's art in its use of dance rhythms. There is an appropriate blend of sentiment and festivity in the five arias and four recitatives that make up the score, which was written for an unknown wedding party during Bach's Cöthen period.

As an interpreter of the art song, Povla Frijsh has few peers, although she is not the possessor of a great singing voice. So when one approaches a recorded recital, like hers in Victor set M-668 (Art Songs-Vol. 1), it is the extraordinary musicianship of the singer that stirs us: her ability to project the meaning of the text in perfect coördination with the musical line. One has but to listen to her singing of Schubert's Gruppe aus dem Tartarus or Faure's Secret and Nell to realize her artistic versatility and insight. Her recital here includes songs by Faure, Gluck, Sinding, Grieg, Schubert and Schumann.

Andrew Rowan Summers, a Virginian lawyer who plays his own accompaniments on a dulcimer, has sung six Southern Mountain ballads, derived originally from old British songs (Columbia album M-408). For those who prefer folk songs sung by a cultivated voice rather than an untrained one, this album will appeal more than the Niles collection of folk songs. Mr. Summers sings simply and expressively, although it will be admitted that his is not the true ballad style.

Miliza Korjus sings vocal arrangements of Strauss' Voices of Spring and Weber's Invitation to the Dance, incorporating some of the most brilliant and difficult pyrotechnics to be heard on a record (Victor 12829). The singer tosses off high F-sharps with incredible ease. Admirers of Miss Korjus will find this one of her best records.

Weber's "Concertino, for clarinet and orchestra, Op. 26", written around 1820, offers little to excite the modern listener, unless he is interested in particularly fine clarinet playing. Since Reginald Kell is a virtuoso clarinet player, his recording of this work should prove valuable to students of the instrument.

# The World of Music

(Continued from Page 506)

THE BEETHOVEN ASSOCIATION, of New York, after twenty-one years of invaluable service to better music, is about to disband. Perhaps its best contribution to the art was the bringing out of the first edition in English of Thayer's "Life of Beethoven."

**ROSSINI'S "THE BARBER OF SEVILLE"** had a performance at Long Beach. California, on April 29, with an entirely local cast and production, with the exception of John Charles Thomas as *Figaro* and Helen Beatty as *Rosina*.

**REGINALD STEWART,** conductor from Toronto, held the baton for May 5th concert of the New York City Symphony Orchestra, when he was enthusiastically received in a program including the "Symphony No. 4, in F minor" of Tschaikowsky, and the "Symphony in G minor" of Mozart.

WILLIAM B. FLEMING, one of the ablest of America's master organ builders died on April 26, in Altadena, California, aged ninety years. He was builder of the original St. Louis Exposition organ acquired by John Wanamaker for his great store in Philadelphia, where Mr. Fleming and George W. Till, organ man of the Wanamaker Store, set up a shop and enlarged and improved the instrument till it became the largest and most perfect in all the world.

SAUL ELMAN, father of Mischa, the eminent violinist, passed away on May 26th, aged seventy-six. He was an amateur violinist and first teacher of his talented son.

**GERARD TONNING**, a native of Norway and composer of operas and other works, died in New York on June 10th. His "Leif Erickson", with text in Norwegian, was presented on December 10, 1910. by the Scandinavian societies of Seattle Washington, with several repetitions there and in other centers of the Northwest.

COUNTESS OLGA ALBANI, favorite radio and concert soprano, passed away on June 3rd, at Tucson, Arizona, at the age of thirty-six.

IRENE BENTLY, brilliant musical comedy star of America and England at the turn of the century, and widow of Harry B. Smith, librettist of De-Koven's "Robin Hood" and lyricist of many of Victor Herbert's successes, died on June 3rd, at Allenhurst, New Jersey, aged seventy.

# The Qualities . . . Successful Elementary Teaching Pieces Should Have THEODORE PRESSER CO. Direct Mail Service on Everything in Music Publications.

1712 Chestnut Street, Philadelphia, Pa.

# These Favorite Easy Piano Pieces Have Such Qualities

#### **GRADE ONE**—Various Keys

#### Cat. No. Title

Composer Price

- 8400 The Contented Bird......Daniel Rowe .25 This little piano piece is very popular. Written mostly in quarte: and eighth notes. Key of F.
- 5786
- 23484

Cat. No. Title



**GRADE TWO-For Small Hands** 

 Cat. No.
 Title
 Composer
 Price

 6849
 The First Dancing Lesson
 R. R. Forman
 .25

 Especially suitable for a beginner in second grade work.

 3213
 Little Blonde Waltz
 L. V. Holcombe
 .25

 A charming little easy piece in G and C.
 Rob Roy Peery
 .35

 A very easy little galop from the delightful set "The Old-Time Circus." Key of C.

✓ EDUCATIONAL POINTS ✓ APPEALING TO PUPIL ✓ MELODY ✓ PLEASING TO LISTENERS ✓ ADHERENCE TO GRADE ✓ ATTRACTIVELY PUBLISHED

Cat. No. Title

### GRADE TWO-Legato and Staccato

#### Composer Price

- - .25
- .25

ROSE PETALS

POBANCE PAUL LAWSON

> ----------

8

#### GRADE ONE-With Left Hand Melody GRADE TWO-With Left Hand Melody

#### Cat. No. Title Composer Price

- Composer Price

### GRADE TWO-Finger Dexterity

#### Cat. No. Title Composer Price

- dexterity.
- 8232 Arrival of the Brownies......Bert R. Anthony .35 A snappy little composition from the set "In Fairylaad." Good finger training exercise.
- .30
- 25109 .30
- 22657 Hickory Sticks......L. Renk .25 First practice for interlocking hands.
- 5003

GRADE ONE-White Keys Only

(Pieces having neither sharps nor flats)

### GRADE TWO-Cross Hand Work

- Composer .R. R F

May Secure for Examination Any or All of These Instruction Works

These "tried and tested" works are the regular aids of the majority of teachers everywhere.

#### MUSIC PLAY FOR EVERY DAY

The Gateway to Piano Playing Price, \$1.25 The greatest of all very first piano books for very young beginners in ages 5 to 8. It just fairly captivates the little beginner.

#### **BEGINNER'S BOOK**

By Theodore Presser Price, \$1.00 This is a veritable "first reader" for the piano. Exceptionally popular with teachers everywhere.

#### STANDARD GRADED COURSE **OF STUDIES**

By W. S. B. Mathews In Ten Grades, \$1.00 ea. America's most outstanding piano educational work. Gives the best selected studies for all grades. Grade One is the ideal first study book for beginners of all ages over 10.

12916

1544



Title

Cat. No

- Sing, Robin Sing Geo L. Spaulding

Price

Composer

.30

.25

Any Teacher or Prospective Teacher

# THE AMAZING NEW 1941 PHOTO-ELECTRIC RADIO-PHONOGRAPH Plays any Record on a BEAM OF LIGHT!

No Needles to change!



### New Purity of Tone! CLEARER HIGH NOTES DEEPER LOW NOTES

Philco for 1941 presents the first basic improvement in record reproduction since the invention of the phonograph. *Music on a beam of light*! Instead of a hard crystal and rigid steel needle that create work and wear, the amazing Philco Photo-Electric Radio-Phonograph reproduces any record on a beam of light, reflected from a tiny mirror to a Photo-Electric Cell. It's a history-making invention that brings you thrilling new benefits never before enjoyed in a radio-phonograph. ONLY PHILCO HAS IT!

No needles to change! The Philco Photo-Electric Reproducer is extremely light and floats gently in the record grooves. In normal use, its rounded jewel lasts from 8 to 10 years! *Records last 10 times longer*! The new Philco Photo-Electric principle eliminates wear because it eliminates work: There's no grinding or gouging of record grooves. You can play and enjoy your most valuable records as much as 700 times without fear of wear!

Glorious new purity of tone! You hear all the beauty of your records; rich, deep "lows" without sacrifice of clear, brilliant "highs." Surface and needle noise no longer mar purity of tone. **THT-FRONT.** Only Philco brings you this brandnew convenience! No lid; no need to remove ornaments to reach the phonograph. No dark, unhandy compartments. You simply tilt forward the grille which automatically brings out the record turntable, in full view and easy to use.

MAKE YOUR OWN RICORDS. The Philco Home Recording Unit is optional equipment at reasonable extra cost. Large microphone with acoustic chamber insures life-like recordings. Free from record scratch.

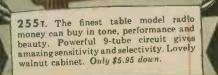




**PHILCO 609P.** This Philco Photo-Electric Radio-Phonograph combines the exquisite beauty of a lovely Period cabinet of authentic Hepplewhite design with the thrill of Philco's new and spectacular 1941 inventions. It brings you new and vital benefits no other radio-phonograph can offer. Music on a beam of light. New Tilt-Front cabinet. Automatic Record Changer for 12 records. New phonograph circuit, specially designed for finest record tone. Yours for only \$15 down.



**PHILCO 608P.** Philco's new, history-making achievements are yours at a popular price in this amazing 9-tube Philco Photo-Electric Radio-Phomograph. Plays any record on a beam of light. Tilt-Fran: Cabinet with no lid, no dark, awkward compartments. Automatic Record Changer for 12 records. American and Foreign radio reception with new kind of Overseas Wave-Band. Handsome cabinet of costly, hand-rubbed Walnut woods. A censational value and yours for only \$12.95 down.



See and hear the new PHILCO RADIOS and RADIO-PHONOGRAPHS FROM \$9.95 to \$395

now on display at your nearest Philco dealer...

PHILCO for 1941 offers you the greatest values in its II years of leadership! Consoles, table models, compacts, portables, auto radios...a wide variety of styles for every taste and purse.

EVERY 1941 PH LCO IS BUILT TO RECEIVE TELEVISION SOUND AND FREQUENCY MODULATION . . . THE WIRELESS WAY!



**221C.** Brings you Philco's latest features at a record low price. American and Foreign reception; new kind of Overseas Wave-Band. Smart walnut cabinet. Just plug in and play. Only \$2.35 down