

OCTOBER

1937



For DX Listeners

Noise Reduction
For the Layman

Custom Receiver
For Ham and DXer

Foreign B.C. List
Brought Up-To-Date

OFFICIAL ORGAN RADIO SIGNAL SURVEY
LEAGUE



SECOND ANNIVERSARY "DOUBLE"





"A WORTHY CONTAINER FOR ALL-WAVE RADIO"...

writes a satisfied reader of this new AWR Binder. Its "up to the minute" features include

- Handsome Maroon Simulated-leather Covering!
- Gold-embossed "ALL-WAVE RADIO" on Front Cover and Backbone.
- Sturdy, Rigid Covers!
- No Mutilation of Magazines with New Patented "SNAP-IN" Binding!
- Simple but Secure!
- Magazines Bound Individually!
- May be Removed Individually!
- Lies FLAT When Open!
- Overall Size 9" x 12" x 2½".

The BOUND VOLUME of ALL-WAVE RADIO is equally at home in your library bookcase or your "shack."

SIX ISSUES OF RADIO'S "TOP"
PUBLICATION
+ ONE OF THE HANDSOME NEW
AWR Binders

BOTH FOR \$2.00

A DIRECT HIT!

Custom-Built to accommodate 12 issues of ALL-WAVE RADIO. Excellently constructed. Latest design. Will protect copies from injury or possible loss and keep them together—handy at all times for quick reference.

THIS "DOUBLE" OUR PRESENT TO YOU, IS GOOD FOR THIS MONTH ONLY!

Enclosed for which	e Radio, 16 E. 43rd Sease find \$2.00 in a cast please send me your "SBLE" (6 months of AW	h, check, M.O. SECOND ANNIVER-
Start my	abscription with the	issue,
NAME		
STREET		
CITY .		STATE



AMERICAN CODE READER

RECEIVED BY
HAMS and ALL WAVE
LISTENERS EVERYWHERE!




DEALERS

Hurry! Your customers have perhaps been asking for the American Code Reader! Mail or write your order today . . . put the Code Reader on demonstration! Anticipate your holiday requirements NOW! It's a sensation! Remember that anyone—even a child—can operate it. Anybody can attach it! Everybody will get a new thrill from it!

The American Code Reader, Standard Model,

The American Code Reader, Standard Model, lists at \$20 less one 76 type tube. Refills of special chemically treated tape, 25c per roll of 250 feet.

American Audio Oscillator, operates from 110 volts AC/DC. Can be used in conjunction with Code Reader enabling user to see and hear fist at the same time. List price, less tube \$6.00.



It's a Smash Hit! Everywhere Radio Amateurs, experimenters and All Wave Listeners are talking about American Code Reader.

THE BEGINNER finds that the Code Reader helps him to learn code. He no longer has to haunt the air waves to find an Amateur who is sending code at his speed! No need to copy with one hand and tune with the other! With the American Code Reader you can get all the code that is thrown at you. In practice you can see and hear your fist at the same time.

THE LICENSED AMATEUR who has learned speed will find that the Code Reader completes his station; that code on tape will supplement his regular log, making it complete; that it's a mighty handy device to have around the shack.

THE ALL WAVE LISTENER who doesn't go in for the technical side of radio but who gets a big kick out of Dx; who likes to "fish around"; will find a whole new field of exploration on the Code Bands. No longer need those code signals remain a mystery. Now you can catch them on tape and decode them easily, quickly with the aid of the Simplified American Decoding Table! See and hear the American Code Reader at your Dealers today. If he is temporarily out of stock write or wire us today and we will see that you are supplied. Enjoy this new thrill in radio!

AMERICAN COMMUNICATIONS CORP.
1650 Broadway New York, N. Y.

OCTOBER, 1937

MENTION ALL-WAVE RADIO

All-Wave Radio

COPYRIGHT 1937 BY MANSON PUBLICATIONS CORP.
16 EAST 43RD ST. NEW YORK, N. Y.

EDITED BY M. L. MUHLEMAN

VOL. 3, NO. 10

OCTOBER, 1937

COVER ILLUSTRATION

TO SHIPS AT SEA—THE WORDS OF THE TWO SPEAKERS FLASH BACK AND FORTH BETWEEN SHIP AND SHORE THROUGH THIS OVERSEAS SWITCH-BOARD AT WALKER STREET, NEW YORK CITY. (W. E. - A. T. & T. PHOTO)

CONTENTS

EDITORIAL QUOTESBy the Editor	508
THE ORTHOTECH UNIVERSAL SUPER—PART 1 By Raymond P. Adams	510
THE 5B40W TRANSMITTERBy Frank Lester, W2AMJ	514
INTERSTATE 5-METER NET	516
AT LAST—DX RECORDS CERTIFIED	517
INTERFERENCE ELIMINATION	518
WIDE-RANGE PHONO-RADIO UNIT—THE TUNER By Chester Watzel and Willard Bohlen	520
GLOBE GIRDLINGBy J, B. L. Hinds	522
HAMFESTBy W8QMR	527
THE NEW NATIONAL NC80X RECEIVER	528
NIGHT-OWL HOOTSBy Ray La Rocque	530
BROADCAST DX FORECAST	532
CHANNEL ECHOES	533
R.S.S.L. NEWS	534
FOREIGN BROADCAST STATION LIST	536
SHORT-WAVE BROADCAST STATION LIST	540
QUERIES	544
ON THE MARKET	546
BACKWASH	55Ċ
INDEX TO ADVERTISERS	560



AN INTERESTING PHOTOGRAPH TYPIFYING AN INTERESTING PHASE OF MODERN LIFE—TELEPHONE CONNECTIONS BETWEEN SHORE AND SHIPS AT SEA. AMATEUR PHOTOGRAPHERS WILL BE INTERESTED TO KNOW THAT THE SHIPS ARE TOY MODELS LAID ON A PIECE OF OFFICE PARTITION GLASS. (W. E. - A. T. & T. PHOTO)

PUBLISHED MONTHLY by the Manson Publications Corporation, 16 East 43rd Street, New York, N. Y. Entered as second-class matter August 27, 1935, at the Post Office, New York, New York, under the Act of March 3, 1879. Additional entry as second-class matter, at East Stroudsburg, Pa., August 27, 1936. M. L. Muhleman, President and Secretary; Edwin W. Lederman, Vice President and Treasurer.

SUBSCRIPTIONS: Yearly subscription rate: \$2.50 in the United States and Canada; \$3.00 in foreign countries. Single copy price, 25 cents. Four weeks' notice is required for a change of address. In requesting a change, kindly give both the new and the old address.

NEWSSTAND COPIES: ALL-WAVE RADIO is distributed by the American News Company who make every effort to supply copies at all points where there is a demand. If you have had difficulty in obtaining ALL-WAVE RADIO where you reside communicate with our Circulation Department who will see to it that your local newsstand is supplied with copies.

MANUSCRIPTS: All-manuscripts, except those definitely contracted for, are submitted at the author's risk and cannot be returned unless accompanied by sufficient postage. However the editors are always on the lookout for new material, and readers are invited to submit manuscripts for consideration. Notification of the acceptance or rejection of a manuscript is given within three weeks after receipt.

ADVERTISING OFFICES: Eastern Advertising Manager, Sanford L. Cahn, ALL-WAVE RADIO, 16 East 43rd Street, New York, N. Y. Telephone; MUrray Hill 8761-2. Midwestern Advertising Manager, Charles O. Stimpson, ALL-WAVE RADIO, 608 South Dearborn Street, Chicago, III. Telephone: WABash 1903.

OFFICIAL ORGAN OF THE RADIO SIGNAL SURVEY LEAGUE

ALL-WAVE RADIO



BILL, YOU'RE ALWAYS FOOLING WITH RADIO -OUR SET WON'T WORK - WILL YOU FIX IT ?

I'LL TRY, MARY, I'LL TAKE IT HOME TONIGHT



I CAN'T FIND OUT WHAT'S WRONG -GUESS I'LL MAKE A FOOL OF MYSELF WITH MARY

HELLO, BILL - GOT A TOUGH ONE TO FIX? LET ME HELP YOU

HELLO JOE - WHERE'VE YOU BEEN LATELY-AND WHERE DID YOU

LEARN ANYTHING ABOUT RADIO?

I'VE BEEN STUDYING RADIO AT HOME, BILL WITH THE NATIONAL RADIO INSTITUTE. YOU OUGHT TO TAKE THEIR COURSE, I'VE GOT A GOOD RADIO JOB NOW. LETS MAKE A CIRCUIT DISTURBANCE TEST-STARTING WITH
THE AUDIO OUTPUT STAGE

AND TESTING EVERY STAGE RIGHT BACK TO THE ANTENNA. LISTEN FOR THE CLICKS WHEN I TAP THE GRID LEADS

SAY - WHERE DID YOU LEARN A GOOD ONE



HERE'S THE TROUBLE, BILL, IN THE FIRST I.F. AMPLIFICATION STAGE. L LEARNED THAT TEST EVEN BEFORE
1 STARTED TAKING THE COURSE, BILL. IT'S DESCRIBED IN A LESSON WHICH THE NATIONAL RADIO INSTITUTE YOU MAIL A

COUPON FROM

ONE OF THEIR ADS

10

I'VE SEEN THEIR ADS BUT I NEVER THOUGHT I COULD LEARN RADIO AT HOME -- I'LL MAIL THEIR COUPON RIGHT AWAY

I'M CONVINCED NOW THAT THIS COURSE IS PRACTICAL AND COMPLETE, I'LL ENROLL NOW

AND THEN I CAN MAKE REAL MONEY SERVICING RADIO SETS

OR INSTALL AND SERVICE LOUD SPEAKER SYSTEMS

OR GET A JOB WITH A RADIO BROADCASTING OR TRANSMITTING STATION

> YOU CERTAINLY KNO MADIO. SOUNDS AS GOOD AS THE DAY 1-BOUGHT IT.

AVIATION RADIO, POLICE RADIO, TELEVISION, ELECTRONIC CONTROLS. RADIO IS SURELY GOING PLACES. AND THE NATIONAL RADIO INSTITUTE HAS TRAINED HUNDREDS OF MEN

THANKS! IT CERTAINLY IS
EASY TO LEARN RADIO THE
N.R., WAY, I STARTED ONLY
A FEW MONTHS ABO, AND I'M
ALREADY MAKING GOOD MONEY.

THE BE READY

FOR A FULL

TIME JOB



I will send you a Lesson on Radio Servicing Tips FREE

TO SHOW HOW PRACTICAL IT IS TO TRAIN AT HOME FOR

GOOD JOBS IN RADIO

Do you want to make more money? I'm sure I good Radio Job. 1'll send you a sample lesson FREE. Examine it, read it, see for yourself how easy it is to understand even if you've never had technical experience or training.

Many Radio Experts Make \$30, \$50, \$75 a Week

Many Radio Experts Make \$30, \$50, \$75 a Week Radio broadcasting stations employ engineers, operators, station managers and pay up to \$5,000 a year. Spare time Radio set servicing pays as much as \$200 to \$500 a year. Full time Radio servicing jobs pay as much as \$30, \$50. \$75 a week. Many Radio Experts operate their own full time or part time Radio sales and service businesses Radio manufacturers and jobbers employ testers, inspectors, foremen, engineers, servicemen, paying up to \$6,000 a year. Radio operators on ships get good pay, see the world besides. Automobile, police, aviation, commercial Radio, and loud speaker systems offer good opportunities now and for the future. Television promises many good jobs soon. Men I trained have good jobs in these branches of Radio.

Many Make S5. S10. S15 a Week Extra in Spare Time While Learning

Time White Learning

Almost every neighborhood needs a good spare time serviceman. The day you enroll I start sending you Extra Money Job Sheets. They show you how to do Radio repaire-jobs, how to cash in quickly. Throughout your training I send you plans and ideas that have made good spare time money—from \$200 to \$500 a year-for hundreds of fellows. I send you special Radio equipment, show you how to conduct ex-

build periments. cuits illustrating impor-tant Radio principles. My training gives you practical Radio experi-ence while learning.

Get My Lesson and 64-Page Book FREE-Mail Coupon

Coupon

In addition to my Sample Lesson, I will send you my 64-page Book, "Rich Rewards in Radio." Both arc free to any fellow over 16 years old. My book points out Radio's sparetime and full time opportunities and those coming in Television; tells about my Training in Radio and Television; shows my Monin Radio and Televivision; shows my Money Back Agreement; shows you letters from men I trained, telling what they are doing, earning. Find out what Radio offers YOUI MAIL THE COUPON in an envelope, or paste it on a penny postcard—NOW!
J. E. Smith, Pres., Natl.

J. E. Smith, Pres., Nati. Radio institute, Dept. 7KSi Washington, D. C.



J. E. SMITH. President National Radio Institute Established 1914

The man who has directed the home study training of more men for the Radio Industry than any other man in America.



OH BILL- I'M SO GLAD I ASKED YOU TO FIX OUR RADIO. IT GOT YOU STARTED THINKING ABOUT AND NOW YOU'RE

SO FAST

OUR WORRIES ARE OVER. NOW, AND THERE'S A BIG FUTURE AHEAD



J. E. SMITH, President, Dept. 7KS1 National Radio Institute, Washington, D. C.

Dear Mr. Smith: Without obligation, send me a sample lesson and your free book about the spare time and full time Radio opportunities, and how I can train for them at home in spare time. (Please write plainly.)

	Name .		Age	**************************************
ĺ	Address	• • • • • • • • • • • • • • • • • • •		

Editorial Quotes

BY THE EDITOR

BIRTHDAYS are exciting things for the youngster, but as he grows older his thrill at passing the milestones of life becomes less acute, until finally the birthday brings to him no emotions whatsoever.

The thrill we experienced in passing our first milestone with ALL-WAVE RADIO impelled us to advertise the news on the front cover of the October 1936 issue. But now that we have reached the second milestone, we find our emotions somewhat tempered.

Though ALL-WAVE RADIO is young as magazines go, it has, we feel, taken on the stature of a seasoned periodical. Certainly it is no longer necessary to herald its anniversaries in the "today I am a man" manner. Chest pounding seems to have become inappropriate.

But we cannot slide through the second anniversary without expressing our deep gratitude for the splendid support we have received from readers and advertisers alike. It is this support that has made it possible for us to lay new plans for the future.

WE would suggest that you give consideration to your antenna system before winter sets in; you won't find it pleasant overhauling your present system or installing a new one once snow and sleet arrive.

A good overhauling should include the cleaning of insulators and corroded connections, the strengthening of supporting ropes so the whole works won't come down in a storm, and an inspection of all conducting leads to make sure that they do not touch or rub against other objects whether these objects are conducting or not.

If you have the time and the inclination, it will be worth your while to increase the height of the flat-top either by poles or other supporting structures. An additional ten feet or so will make a big difference, not only in relative signal strength but also in the signal-to-noise ratio. With each foot in height gained, signal level goes up and noise level goes down.

If you have the space, try using two directional antennas, such as doublets, one strung at right angles to the other. A double pole, double throw knife switch at the receiver will take care of the selection. In this way signals from any direction can be favored by the proper

selection of antenna, and the resultant signal level in the receiver boosted a few R's.

If you specialize in a certain frequency band, a lot can be gained by using a tuned antenna, with the wire or wires, depending upon whether it is a Marconi or doublet, cut to proper length for the desired band. A tuned antenna will bring the weak stations right out of the mud. Two tuned antennas, with directional characteristics, and strung at right angles to each other, will improve conditions that much more.

Use vertical antennas only when you can get them well above the ground. They are more susceptible to noise pick-up than the horizontal type. In either case, use a balanced twisted pair or shielded transmission line if the location is noisy.

THE belief still persists that a license is not required for the operation of low-powered transmitters—particularly the type known as "transceivers." This is not the case.

A license is required for the operation of any type of radio transmitter, with the exception of a few used in special commercial services. Power has no bearing on the matter. The operation of transceivers without a Federal license is illegal, and makes the user subject to severe penalties.

Transceivers are combination receivers and transmitters using power of only a few watts and working on ultra-high frequencies. Because the range of these devices is usually limited to a few miles many purchasers have been unaware that they cannot be legally operated until the owner has passed the standard amateur examination for proficiency in code and technical knowledge.

IT will be well worth your while to give 10 meters a twirl if your receiver covers that band. It has very definitely come to life, and being more or less of a winter band it should be open from now until next spring.

When it is in good form, the 10-meter band has all the good points of 20 meters, plus a few of its own. It is used principally for phone work, is occupied by the same class of amateur heard on 20, and is extremely good for super DX. It has the edge on 20 in that station interference is seldom encountered. It suf-

fers from auto ignition interference, but a noise silencer installed in the receiver will take care of that.

You can't afford to overlook 10 meters if you're anxious to chalk up some real DX records.

A HAM is judged by the reliability of his station signal, the manner in which he operates his transmitter, and by his "ether etiquette." His standing among other Hams depends a great deal on how he plays the game.

The standing of a listener is also dependent upon how he plays the game, but in this respect judgment is not passed so much on an individual as on listeners as a group. And it is a case of the many being judged by the actions of a few.

A listener may suppose that he can conduct his hobby the way he pleases without affecting other listeners, but he is wrong if that is his supposition. In the long run any inclination on his part to cut corners will react on him as well as other listeners.


The Ham, for instance, is not in the business of distributing QSL cards. Every card he sends out costs him money. Consequently, if he is to send QSL cards to listeners at all, he has a right to expect something in return for the courtesy. Yet all he asks is a signal report that is of some use to him. Surely that isn't asking much of the listener who expects a verification.

Nevertheless, there are many listeners who either won't take the time to write out a sensible report, or consider that the mere mention of having heard the Ham's transmitter is sufficient.

If a report is to be of value it should at least include data on signal strength, relative fading, quality of signal, signal readability, extent and nature of station and/or noise interference, the time the transmission was heard, the call of the station being worked, and some scrap of conversation to indicate the validity of the report.

The last item is particularly important, as no Ham can conscientiously issue what amounts to a verification unless the report includes a part of his conversation. Otherwise it is too simple a matter for a listener with no objections to cutting corners, to base his report on what he hears from a nearby Ham station in communication with a distant point—a sta-

(Continued on page 545)



100 BLANKS TO EACH PAD

FOR THE

2116

MEMBER

REPORT FORM BLANKS

New in principle, these Report Form blanks have been specially designed for the recording of information essential in carrying on the work of the R.S.S.L. Printed in green ink on white bond paper, 8½11, records can be made in either pencil or ink—each sheet covering a full week's report.

\$1.00 Per Pad • Postpaid

ARE YOU ELIGIBLE FOR MEMBERSHIP IN THE RADIO SIGNAL SURVEY LEAGUE?

There is only one requisite for Membership, namely: That you be sincere in your desire and efforts to assist the league in fulfilling its public service of "improving domestic and international radio transmission and reception conditions." Here is an opportunity to help make radio history and at the same time do a real public service.

JOIN THE R.S.S.L. TODAY! NO FEE! A POST CARD WILL FETCH YOUR APPLICATION BLANK.



QSL CARDS

No QSL Cards have, as yet, been prepared. In order that members may retain the individuality of their QSL Cards and at the same time indicate

the same time indicate their association with the R.S.S.L., a Matrix ("Mat") has been prepared from which a metal cast can be readily made of the R.S.S.L. emblem at low cost. "Mats" can be had for either "Negative" (above) or "Positive" (right) type emblem. They are practically indestructible and are familiar to almost all printers. Be sure to specify "negative" or "positive." Above illustrations are actual size!

"MATS" 25c Each Postpaid

METALETTE R.S.S.L. SEALS

Are gummed on one side. Blue embossed on Silver. Same size as above illustration. They have the handsome appearance of real metal. Can be used on stationery, letterheads, QSL cards, etc.

25 Seals 15c • Postpaid

IMPORTANT: Above supplies may be purchased by **R.S.S.L.** members **ONLY!** Be sure to give your Monitoring Station number with order. No orders sent C.O.D. Be sure to enclose **check**, stamps or M.O. with order and send to:

RADIO SIGNAL SURVEY LEAGUE
16 East 43 Street, New York, N. Y.

MEMBER STATIONERY


Every member will be proud to use this handsome R.S.S.L. Members' Stationery for his radio correspondence. Printed in blue ink on $8\frac{1}{2} \times 11$ white bond




Note: Those who prefer to design their own stationery or who would like to add the R.S.S.L. emblem to stationery they already have can secure "Mats" (Matrices) of the above two illustrations (actual size). For details see section headed "QSL CARDS."

100 Sheets 50c

250 Sheets \$1.00





THE ORTHOTECH UNIVERSAL SUPER IN FULL ARRAY. THE BASIC UNIT IS DESCRIBED IN THIS ARTICLE.

THE ORTHOTECH UNIVERSAL SUPER

Design Features Permit Progressive Construction

N introducing this new receiver, we should like to point out that the illustrated advanced laboratory model -presented as a complete, perhaps somewhat complex job with every practical refinement and reserve power-is introduced more to demonstrate the flexibility of our basic design and to suggest a working plan than to become, of itself, a model for precise duplication.

In the course of this writing we will describe it carefully, so that readers who wish to do so may build receivers like it; we will go so far as to present complete layout and circuit information; but we nonetheless offer it to your attention as an individual job meeting certain individual requirements and indicating pretty clearly just what can be done with the fundamental circuit in general design as a groundwork structure supporting such refinement as usage and application may call for.

PART I

By RAYMOND P. ADAMS

straight, simplified; all-wave superheterodyne, adaptable to either communications or general service-a 10-tube receiver of unusual short and long-wave efficiency. In basic form it meets ninety percent of custom construction requirements. It lends itself easily to minor circuit changes and constructional refinements or simplifications-such as suggested where the receiver is to be primarily used by the operating amateur; it is so presented, for that matter, that it may be built up as a fundamental structure and then refined and changed as circumstances demand or permit.

As illustrated at the head of this article, the receiver is a superheterodyne with Lamb noise suppression, separate a.v.c. circuit, volume range expansion,

Fundamentally, this new design is a beat oscillator, phono-radio switching facilities, dual a.f. preamplifier channels for fader selection of crystal mike or phono-radio input, and 30 to 60 watt output-a multi-tube but practical piece of equipment which not only suggests the perfect all-wave custom super, but a thoroughly advanced and flexible publicaddress set-up particularly suitable for program distribution service.

The R. F. Tuning Unit

Universality of design begins with the r.f. tuning unit-selected both because of its high efficiency when properly installed and related to associated components, and because of its availability in various physically similar coil assembly arrangements.

It is first advisable for the individual builder to decide upon tuning require-

ments and the proper assembly for his receiver. If the instrument is to be used for largely communications purposes or perhaps general short-wave DXing, then he might find it advisable to secure one of two r.f. set-ups affording fairly wide band spread and maximum high-frequency sensitivity; either a five-band job covering a range from 550 kc. to 60 mc. (affording broadcast reception); or a four-band affair simply eliminating the broadcast-band coils. Both assemblies get down through the 5-meter spectrumand both will require a three-gang variable condenser of low minimum and 260 mmfd. maximum capacity per section.

If, on the other hand, the receiver is to be employed in standard service and a wide band-spreading of amateur frequency spectrums is not imperative, then he might secure either a five-band assembly extending in range from 140 kc. down to 43 mc, and hitting both long wave and ultra-high frequencies; a fourband job eliminating simply the longwave coils; or a three-band affair eliminating both long-wave and ultra-high frequency range extension. All three of these latter assemblies will require a three-gang low minimum variable gang condenser of 410 mmfd. maximum capacity per section and are so designed that most of the highfrequency broadcast stations-those operating in the 19, 25, 31, and 49-meter portions of the spectrum-may be tuned in with a single set of coils switched into service.

Fig. 2 illustrates the general construction of these various assembles, and Table I reviews and condenses what we have said here regarding particular set-ups and frequency ranges.

The assemblies are complete—with shield partitions, self-chassis, trimmers, padders, tuned circuit ground-return capacities, and oscillator plate bypass condenser installed—and are factory adjusted for 456-kc. i.f. operation. So far as general construction goes, all types are physically similar; and, as the matching 260- or 410-mmfd. gang condensers are themselves alike as to frame size, the layout data given in Fig. 3 holds for any of these assemblies and either of these capacities.

It might be wise at this point to study the Fig. 3 layout carefully; condenser, r.f. sockets, and r.f. assembly must be positioned in relation as shown, no matter how simple or complex your final job is going to be. This is most important to remember, as any departure from recommended layout may prevent accurate realignment and the realization of maximum r.f. efficiency.

It should be noted that a dual-pointer, dual-ratio dial of the familiar Micromaster type will be definitely necessary, both for adequate band spreading and to permit accurate logging. A control with a clear wide face and a separate band-spread scale is suggesed, with the particular type illustrated with our ad-

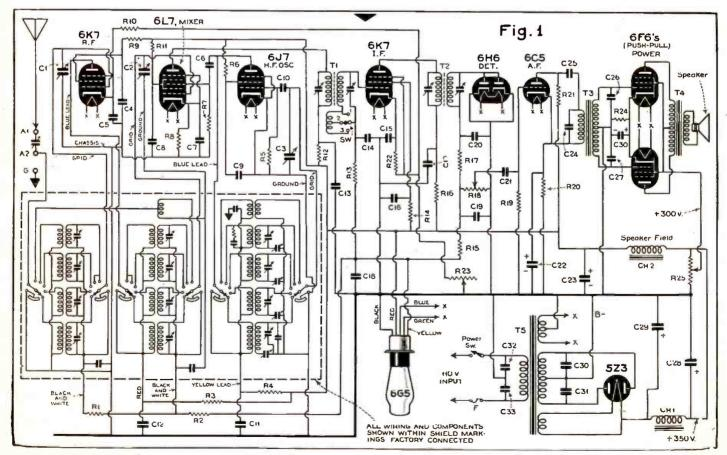
vanced lab. model being perhaps the most suitable of all available units.

The Fundamental Circuit

The fundamental circuit and its component parts are the heart of our design with the circuit itself a carefully worked out hookup from which no departures need be made. Fig. 1 illustrates this circuit.

In the r.f. section we use a 6K7 r.f. tube, a 6L7 mixer, and a 6J7 oscillator. All three tubes are series screen-fed through individual voltage-dropping resistors. The r.f. and oscillator plate circuits are decoupled and by-passed, the mixer cathode circuit returns to chassis, and the r.f. bias-limiting resistor is left free for manual r.f. fading control connection.

R7 is the usual 50,000-ohm return component for the 6L7 injector circuit, C6 the usual oscillator plate-to-mixer injector grid coupling capacity, and R5 the conventional 50,000-ohm bias resistor for the oscillator. C10 is the oscillator grid condenser which should be of .00005 mfd. value when the coil assembly is designed for use with a 410 mmfd. variable condenser and .00025 mfd. when the assembly is designed for use with the 260 mmfd. condenser. R1 and R2 are in the a.v.c. line and a.v.c. control is afforded both mixer and r.f. circuits except when the ultra-high frequency coils are switched into service.



Circuit diagram of basic receiver. The condensers C30-31-32-33 across power transformer are 0.1 mid., 400 volts.

Note that when switched to the ultrahigh frequency band—if such a band is in the chosen assembly—the r.f. stage is eliminated, the antenna being brought to direct connection with the u.h.f. mixer tuned inductance. This arrangement simplifies the design and alignment; and though the relative sensitivity as compared to that with other bands switched into operation might seem low, it is nevertheless entirely adequate, and certainly consistent with general-service 10-meter and amateur 5-meter receiving requirements.

The 5- or 10-meter (as the case may be) oscillator circuit is not padded, as coils are wound to very close limits. The immediately lower frequency band circuit—11.38 to 32 mc. or 5.9 to 18 mc., according to the type of assembly—is fixed-padded. Variable oscillator padding on all other bands is afforded for low frequency limit alignment accuracy.

A study of Fig. 1 will give all the necessary wiring information, and our list of parts for the r.f. section will afford specific values for resistor and condenser components. Fig. 3, to which we have previously referred, and the chassis drawing, Fig. 4, should adequately explain matters of layout and parts placement.

The I.F. and Audio Section

The basic or fundamental i.f.-a.f. circuit for the overall 10-tube design affords a high measure of general operating efficiency. Features of a completed set employing this particular set-up include: band expansion (variable selectivity) for high-fidelity broadcast or DX reception; adequate i.f. gain for all purposes; separate second detector and first audio tubes; a.v.c.; push-pull 6-watt dis-

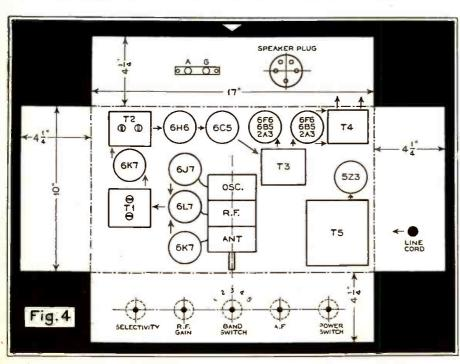
tortionless 6F6 output; excellent signalto-noise and signal-to-image characteristics; and, last but not least, a layout permitting refinement from time to time and without much of any trouble.

A single stage of 456-kc. i.f. is used, with ironcore (Ferrocart) transformers in both input and output positions. The transformer T1 is a band-expansion affair and permits a three-point adjustment of coupling for broad, medium, or sharp tuning, and thus a manual control of the selectivity characteristic. Both transformers (T1 and T2) are Alignaire tuned, which implies 3600 degrees of individual air-trimmer rotation and the means for a very accurate and stable adjustment.

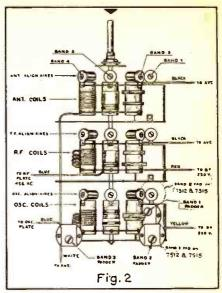
The 6K7 is a.v.c. controlled, individually bias limited, screen fed through a decoupling and voltage-dropping resistor, and properly decoupled in the plate circuit. Plenty of bypassing assures circuit stability. R23 permits a manual adjustment of gain and is the potentiometer to which the bias limiter in the 6K7 r.f. stage is tied.

The volume control in the diode load circuit (the detector is a 6H6, with sections paralleled) selects a.f. input to the 6C5 first audio driver for the transformer-fed 6F6s in the output stage.

The power unit, T5, supplies 6.3 volts for all tubes in the complete line-up, 5 volts for a 5Z3 rectifier, and high voltage for all plates. CH1 is the one necessary input filter choke of 150 ma. capacity rating, and note that though the sum total plate current as drawn by the receiver flows through this unit, only that portion of it drawn by tubes preceding those in the output stage passes through the 2500-ohm speaker field, CH2.



Chassis dimensions and layout for basic receiver. See text regarding progressive chassis.



The r.f. coil assembly. See Table I near end of article for alignment data.

With approximately 40 ma. being drawn by these tubes collectively, and with a 2500-ohm speaker field, a drop of 100 volts appears across the latter, sufficient to energize a really husky widerange reproducer such as the one pictured with the advanced model. As 250 volts is required for proper operation of these tubes, 350 volts must be applied to the field; and with the 6F6s drawing about 80 ma. and a total of 120 ma. flowing through the 190-ohm input choke, CH1, the measured d.c. delivered by the rectifier must be in the neighborhood of 370 volts.

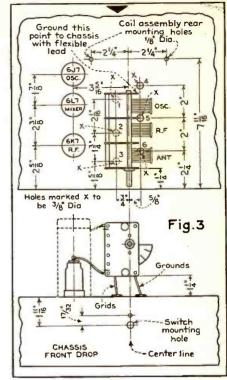
The transformer actually delivers 360 volts, and though output under full load might seem insufficient "on paper," to meet our requirements, laboratory tests have shown that proper voltages are indicated at all points with the receiver in operation and the T5 component in use. This transformer, by the way, is in itself a universal job, is not expensive, and supplies the following filament voltages: 2.5 v. at 1.75 amps. ct; 2.5 v. at 12.2 amps. ct; 6.3 v. at 4 amps, ct; and the 5 volts at 3 amps. necessary for the 5Z3 or a substituted 83 where increased high voltage output is called for. If we substitute 2A3s in the output stage for the suggested 6F6 pentodes, (with higher output and perhaps better quality), the 2.5-v. 12.2-a. winding may be used for their filament supply, leaving us 4 amps. at 6.3 volts for as many as thirteen .3 amp. tubes. If we use 6F6s, which draw .7 amp. filament current each, we'll have enough 6.3-v. power left over for as many as 8 other tubes, permitting us to add another tube to the line-up (such as a b.f.o. or second i.f. tube); and if we substitute a 2.5-volt tuning indicator tube for the 6G5 and power this from the extra 2.5-volt winding, then we may add still another 6.3-volt, .3-amp. tube without exceeding transformer capacity. 6B5s in the output stage would require

6.3 volts at 1.6 amps.—reducing available filament power for other 6.3 volt tubes to 2.4 a.—still enough for 8 filaments.

Though we have shown 6F6 pentodes in the output stage, a number of other arrangements will be permissible. some instances input and output transformers need not be changed. In others, substitute components will be required, as indicated in the parts list.

The 6F6s may be connected either as triodes or as pentodes and driven Class AB. Or 6B5s may be used—or equivalent octals. The old familiar 45s might work out well, or the 2A3s. So long as our driver tube produces enough power to swing grids properly, and audio components are in proper functional relationship in driver and output stages, and so long as our power unit capacity is not exceeded, we can use any one of these and some other arrangements. 6B5s, perhaps, would require no biasing. Bias for other tubes is given in any tube table, and, with the plate current of the two tubes in push-pull known or estimated, it would be a simple matter to find the proper value in resistance for R24 through the application of Ohm's Law.

If push-pull output is not required and a single 6F6 pentode will afford sufficient audio level for good speaker operation, a smaller power unit is suggestedone supplying 350 volts d.c. at 85 ma.



units.

Chassis mounting details for r.f. assembly

PARTS LIST FOR BASIC RECEIVER

List Parts—Tuner Unit Only

- -type 284 .1 mfd. (C4, C5, C7, C8, C9) 2—type 484 .1 mfd. (C11, C12) 1—type 1468 .00005 mfd. mica (C6)
- 1-type 1468 .0001 mfd. mica (C10)

AMPHENOL

3-RSS-8 steatite octal sockets

CONTINENTAL

- type M-5 100,000 ohms. 1/2 watt (R1, R2, R9)
- -type M-5 50,000 ohms, 1/2 watt (R5, Ř7)
- type M-5 40,000 ohms, ½ watt (R6)
- 1—type M-5 15,000 ohms, ½ watt (R11) 1—type M-5 10,000 ohms, ½ watt (R4)
- 1—type M-5 1,000 ohms, ½ watt (R3) 1—type M-5 600 ohms, ½ watt (R8) 1—type M-5 300 ohms, ½ watt (R10)

CROWE NAMEPLATE

- 1-type 481 Micromaster dial
- 1-type 588 pointer knob

EBY

1-two (or three) post antenna-ground assembly

MEISSNER

- 1-coil assembly (see Fig. 2 and text) -three gang variable condenser (See text) (C1, C2, C3)

NATIONAL UNION

- 1-6K7
- -6L71 - 6 J7

Parts for Basic I.F.-A.F. Assembly AEROVOX

- 2-type 484 .1 mfd. (C13, C17) 2-type 284 .1 mfd. (C15, C16)
- -type 284 .05 mfd. (C14, C18, C21) -type 484 .25 mfd. (C25)
- -type 284 .01 mfd. (C24)
- -type 1468 .0001 mfd. mica (C19, C20)
- type 1468 .0025 mfd. mica (C26, C27) 8 mfds. 450-v type PB5 (C23, C28,
- C29)
- -type PB25 10 mfd. 25-v. (C30)
- 1-PB25 25mfd. 25-v. (C22)

AMPHENOL.

- 5-type S-8 octal sockets
- 1-type S-4 octal socket
- -type S-5 octal socket
- type PM-5 plug
- 1-type MEA-6 magic eye assembly

CONTINENTAL

- 1-200 ohm, 3 watt (for p.p. 6F6 Class
 - A) (R24)
- type M-5 .5 meg, 1/2 watt (R19)
- type M-5 .25 meg, ½ watt (R15) type M-5 .1 meg, ½ watt (R13, R14)
- pe M-5 .05 meg, 1/2 watt (R17, type R21)
- -type M-5 3000 ohms, 1/2 watt (R20)
- -type M-5 1000 ohms, 1/2 watt (R12, Ř16)
- 1-type M-5 300 ohms, 1/2 watt (R22)

CROWE NAMEPLATE

-type 284 knobs

ELECTRAD (or Yaxley equivalent)

- 573, 12,000-ohm potentiometer type (R23)
- -type 203, 500,000-ohm audio potentiometer (R18) (with or without SW-AC switch, as desired)
 -type C-250 Truvolt resistor with
- slider (R25)

JEFFERSON ELECTRIC

- 1-463-361 power trans., 125 ma., 360 volts d.c., for p.p. 6F6 service (TR5) 1-universal output trans., type 467-171
- for single or p.p. output tubes up to 6 watts output (TR4)
- driver trans. type 467-454 for all p.p.
- inputs except 6F6 Class A Prime which requires type 467-461 (TR3)
 -type 466-430 10 henry, 290-ohm choke (CH1)

MEISSNER

- 1—type 7416 variable selectivity 456-kc. i.f.t. (TR1)
- -type 6645 output i.f.t. (TR2)
- type 18254, 2 pole, multi-way switch

NATIONAL UNION

- 1-6K7
- -6H6
- -6C5
- 2-6F6
- -6G5
- 1-5Z3 or 5Z4

OXFORD-TARTAK

1-14-D 14" wide-range speaker, lcss trans., with 2500-ohm (CH2) field.

Miscellaneous

- 1-chassis 17" long x 12" deep x 41/4" high, drilled as required, or preferably one 22" long x 12" deep x 4¼" high, drilled to Orthotech Universal specifications.
- -fuse block
- 1-2-amp. fuse

and fairly universal in filament voltage capacity.

Antenna Sensitivity

The fundamental set-up with single i.f. stage, diode detector, high-gain first audio substituted for 6C5, single pentode output, and five-band r.f. assembly using 410-mmfd. variable condenser, has the following characteristics:

For 50 milliwatts output-longwave, 5 microvolts or better; broadcast, 5 microvolts or better; middle and high frequency, 1 microvolt or better; ultra-high frequency, 100 microvolts or better.

Constructing the Receiver

The simplified receiver may be built upon a 10 by 17 by 41/4 inch chassis, with the coil assembly installed and the chassis drilled to the specifications given in Figs. 3 and 4. In such a case other components may be added later on, as will be covered in the next article. We do not, however, recommend such a move where the builder intends to enlarge upon and refine his basic construction at some future date; here we advise the use of a larger chassis -also to be dealt with next monthwhich presents drilling and cutout information in detail and which permits several parts arrangements and the building of a job in basic, advanced lab. model, or any other recommended form.

And here's some good constructional advice and a few explanatory pointers:

- 1. Do not alter the length of braided cable leads from the r.f. coil assembly.
- 2. If glass-octal tubes, such as those used in the lab. model, are employed, (Continued on page 547)



THE 5B40W TRANSMITTER 5 Bands--40 Watts

By Frank Lester • W2AM-J
Chief Engineer, Wholesale Radio Service
Co., Inc.

THE 5B40W transmitter—meaning "5 Bands, 40 Watts"—is of ultra-modern design, which enables it to operate on any of the amateur bands from 10 to 160 meters. Moreover, by doubling in the final amplifier, the transmitter is actually capable of 5-meter performance.

Uses Les-tet Exciter

Upon referring to the schematic diagram of Fig. 1, it will be found that the well-known and now more popular than ever Les-tet exciter is employed. This comprises the 6C5 crystal oscillator which is directly coupled to a 6L6 frequency multiplier or straight amplifier. Due to the proper selection of parts and layout, it is possible to operate straight through on the fundamental crystal frequency without resorting to neutralization of any kind. This is mainly due to the good screening of the 6L6 tube, as well as careful circuit design with one or two little tricks. In view of this, it is therefore possible to employ a 40-meter crystal, and actually operate the transmitter on 40 meters for c.w., 20 meters, 10 meters and 5 meters. In other words, the one crystal will act as the frequency control unit for 4 bands if the occasion demands this. Forty watts output will be obtained from the Raytheon type RK-37 hi-mu triode which is employed as the

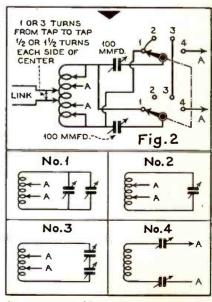
final amplifier on all bands with the exception of 5 meters. The power output at 5 meters, due to the fact that frequency doubling is resorted to in the final stage, is approximately 25 watts.

Since the 5B40W is a complete 3-unit transmitter comprising the antenna panel, the r.f. unit and the modulator, the information given in the previous paragraph applies only to the r.f. unit, which is usually the first item of interest in the operator's mind. The entire unit has exceptionally good appearance, for the 3-unit cabinet it is housed in, as well as the panels, are done in the new gray wrinkled finish. Unlike the former black crackle or wrinkled finish, the gray finish will not show finger-prints or absorb dust. Therefore, in addition to improving the appearance, the new finish also has other advantages. The new contrast presented by the nickeled silver dials and black knobs on the gray finished panels really must be seen to be appreciated.

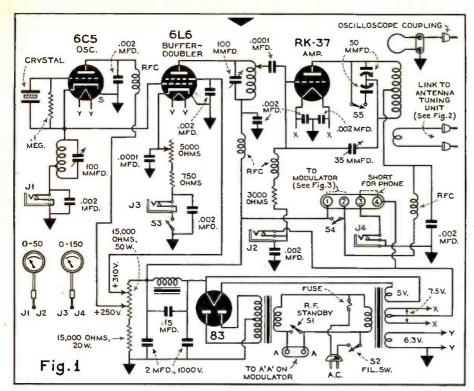
Antenna Panel

In designing the antenna panel, every effort was made to make this unit match about every antenna tuning combination it is possible to obtain. This panel comprises two Hammarlund 100-mmfd. double-spaced tuning condensers, and a tapped air-wound and spaced inductance

unit. By means of the special Isolantite type rotary switch, it is possible to obtain four different circuits, as shown in Fig. 2. Position 1 of the switch connects the two variable condensers in parallel across the inductance for tuning at the lower frequencies. Position 2 connects only one of the 100-mmfd. condensers across the inductance. Position 3



The neat switching arrangement in the antenna circuit to provide proper matching on all bands.



Circuit of the r.f. unit and its power supply.

connects both the 100-mmfd. variable condensers in series across the inductance, while Position 4 connects both the condensers in series with the feeders. A Triplett thermo-coupled r.f. ammeter is also incorporated to aid in tuning and output indication. The antenna unit is link coupled to the r.f. unit.

R.F. Unit

As the first paragraph and schematic diagram describes the r.f. unit rather thoroughly insofar as the circuit, tubes employed and output are concerned, we will not repeat this information.

Two Triplett milliammeters are employed with four jacks, making it possible to tune and operate the transmitter with a minimum of difficulty and expense. All of the jacks are at ground potential, completely eliminating possible contact with high voltage. A 0-to-50 milliammeter is employed to measure the oscillator plate current, and amplifier grid current, while a 0-to-150 milliammeter is employed for measuring buffer plate current and final amplifier plate current. All tuning controls and jacks are clearly marked.

As the final amplifier is the only one requiring neutralization, this control is brought out at the rear and is equipped with a calibrated dial and knob. Terminals for keying the final amplifier in the filament center tap and for insertion of the modulation transformer secondary are also brought out at the rear of the chassis. A fuse is employed in series with the primaries of the two transformers employed, one of which incorporates all filament windings, and the other high voltage. The filament and plate switches are located on the front panel along with

a third switch which opens the cathode circuit of the 6L6 buffer multiplier.

If you will refer to the schematic diagram of Fig. 1, it will be noticed that a split-stator condenser is employed to tune the final amplifier plate circuit. This however, is not connected in usual splitstator fashion. In order to cover all amateur bands from 160 to 5 meters efficiently, it is necessary that the proper LC ratio be maintained in the tank circuit. This is very effectively accomplished by the use of a split-stator condenser which is really used as a straight condenser, enabling 50 mmfd. to be employed for tuning the high-frequency band from 14 megacycles up, and 100 mmfd. for tuning from 7 megacycles down. Switch S5 is mounted right on the variable condenser frame, keeping all leads exceptionally short. As a matter of fact, the entire r.f. unit has been so designed that all leads are less than 3 inches long in the grid and plate circuits.

Coils

All of the coils, with the exception of the 10-meter buffer coil, and 5- and 10-meter final amplifier plate coil, are wound on bakelite forms of the standard 5-prong type. All of the amplifier plate coils, with the exception of the aforementioned, are wound on large bakelite 5-prong forms, the higher frequency coils being space-wound on the threaded form.


The 10-meter buffer plate coil, and the 5- and 10-meter final amplifier plate coil are of the air-wound and air-spaced type, mounted on a small piece of mycalex, in order to keep losses at a minimum.

An excitation control is provided in the buffer stage of the r.f. unit, which adequately takes care of the variable excitation requirements that must be contended with.

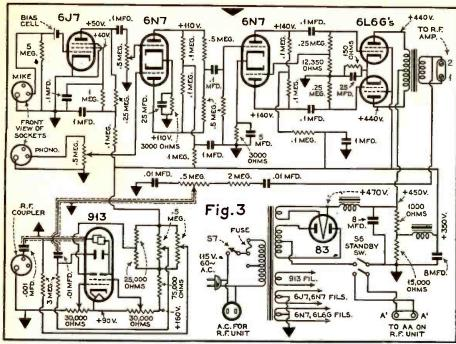
Modulator Units

The combined speech amplifier-modulator, the circuit of which is shown in Fig. 3, employs the following tube line-up; a 6J7 high-gain, high-impedance input; a 6N7 low-gain, high-impedance input and mixer stage; a 6N7 phase-inverter; and a pair of 6L6G tubes in push-pull. A 913 cathode-ray tube may be employed for modulation monitoring purposes, for the modulator is also equipped to supply the various plate and filament voltages for this tube. Five controls are also provided for the 913 tube. The focus and intensity controls are brought out to the panel, and are therefore equipped with knobs. The vertical and horizontal centering controls are of the screw-driver adjustment type, as one set may very seldom require readjustment. These screwdriver adjustment controls are brought out on the chassis. The fifth control is for the audio-frequency sweep and enables a trapezoidal pattern to be obtained.

The undistorted output of the modulator is conservatively rated at 30 watts, which is more than enough to modulate the r.f. unit at 100%. A Thordarson multi-match modulation transformer is employed, which means that this modu-



Rear of transmitter, with door open. Bottom to top: Modulator, R.F. Unit, Antenna Panel. Oscilloscope is on lower chassis.



Circuit diagram of the modulator, its power supply, and the oscilloscope.

lator is capable of matching practically any r.f. load that will ever have to be contended with. It is also possible to obtain a 500-ohm output impedance, which means that the unit may also serve for p.a. use if the occasion demands.

Two switches are employed for plate and filament control. The plate control switch is of the double-pole, double-throw variety, and is so wired that when the three units are properly interconnected, the plate switch of the modulation unit controls both the modulator and the plate supply of the r.f. unit. This means that this switch is the only one that has to be thrown for transmit and standhy periods.

The frequency response of the modulator is within 3 db. from 50 to 10,000 cycles. The high-level input circuit has a gain of 125 db., while the low-level channel has a gain of 85 db.

As previously explained, this transmitter is capable of operating on all of the amateur bands from 10 to 160 meters. On all of these bands the final amplifier is operating as a straight neutralized Class C amplifier. For 5-meter operation, the RK-37 operates as a frequency doubler, which is the reason that it is only possible to obtain approximately 25 watts output on this band, rather than the 40 watts output which is ohtained on all of the other bands.

The writer does not like to advocate modulating a frequency doubler; however, for 5-meter operation this is perfectly O.K., for a far superior signal will be emitted from this transmitter on the 5-meter hand than it is possible to ob-

tain from any of the self-excited rigs which are still in the majority on 5 meters. All reports received when this transmitter was being tested were more than gratifying regardless of what band was being employed. Five-meter reports usually met with the query, "Say, O.M., what are you using anyway?" This is due to the exceptionally stable signal and lack of frequency modulation that is immediately noticed when a signal of this type is tuned in on the 5-meter band.

High Power

For the high-power man who may desire to operate a transmitter capable of 250 watts input or thereabouts, the r.f. unit only makes an exceptionally good exciter unit. As it is possible to merely open the modulation link and use the built-in power supply for only the oscillator and buffer-doubler stages and use an external supply delivering 1000 or 1250 volts to the RK-37 plate circuit, much higher output can be obtained from the RK-37. As the final amplifier in this case will require a separate power supply, there is no reason why this supply cannot also be employed for the RK-37 in the r.f. unit, which naturally would greatly increase the output of the RK-37. Only approximately 600 volts is applied to the RK-37 in the r.f. unit; however, this tube is capable of taking up to 1250 volts on the plate without showing any signs of discomfort whatsoever.

The modulator likewise may be employed to modulate any other r.f. amplifier or oscillator running at no more than 75 or 80 watts input. Due to the built-in Thordarson multi-match modulation transformer, any Class C or oscillator plate load may be matched.

As the various illustrations showing this transmitter will speak for themselves, we will close now, with 73.

INTERSTATE 5-METER NET

WITH the arrival of the active radio months, the Interstate 5-Meter Net, which has shown marked progress since its founding in November, 1935 by W2HUT, is again getting into swing. The Net will be active from October to March.

The various network groups, comprised of a minimum of four stations supervised by a Control Station, congregate on the air in the 5-meter band each Sunday morning at 10:30 and usually remain until 11:30. The various groups are connected into chains by means of relay stations able to maintain two-way contacts between the widely separated areas.

There are groups in New York City, Brooklyn, N. Y., Connecticut, Massachusetts, New Jersey, and Pennsylvania. One group-chain is formed by W2COT, W2DYO, W2HUT, W2IAG, W2IZP, W2JAM, W2JDO, W2JHN, W2JIK, W1HIR, and W1JBS. With W1JBS functioning as a relay station, connection is made with a second group-chain formed by W1AEY, W1AUK, W1CDR, W1DDP, W1FLQ, W1GYT, W1IKB, W1IJ and W1JRV in Connecticut and Massachusetts.

The New York area groups are formed by W2BCC, W2BOT, W2COT, W2E1G, W2HNT, W2HRV, W2-HUT, W2HWY, W2IAG, W2INO, W2IXD, W2IZP, W2JBD, W2JBL, W2JDR, W2JGZ, W2JIK, W2JJX, W2JLY, W2JSF, W2JUO, W2JWX, W2JZD, W2KCT, W2KEA, and W2KJV, the control stations for these groups being W2HUT as the Chief Control Station and W2HWY, W2IAG,

W2IMM, W2JDO, W2JIB, W2JIK and W2JUO.

The group in Philadelphia is formed by W3DDT, W3DRA, W3EPO, W3EUY, W3FGB, W3FJH, W3GCN, W3GEF, W3GKO, and W3GQS, the control station being W3FHU.

The purposes of the Interstate 5-Meter Net are to encourage good operating procedure, prevent offenses against F.C.C. regulations, conduct DX tests among members, handle "doorstep" messages, promote QSO's, promote activities in the 5-meter band, institute interstate chain networks, and organize for communication work in times of emergency.

Membership requirements call for operation inside the 5-meter band, a fixed (Continued on page 545)

AT LAST — DX Records Certified

LISTENERS CAN NOW ESTABLISH PROOF
OF THEIR DX ABILITY BEYOND DOUBT



OFFICIAL CITATION ISSUED TO S. W. BROADCAST DXERS.

THERE are few fields in which the competitive spirit is at a higher pitch than in DX radio reception. Thousands of listeners spend their spare hours tapping the ether with the hopes of making rare station catches. Many such catches are made, and in most instances the listener is at least rewarded with a verification card which bears proof of reception. But beyond this, small opportunity of complete recognition is afforded the listener for his pains.

Championship prizes, loving cups and medals are, of course, always acceptable to anyone entering a competition, but such awards either do not carry a complete and specific recording of the abilities of the winner, or if they do, the awards fail to establish recognition for more than a single contest. Moreover, since the records chalked up by the listener-contestants are not cumulative, but merely cite the abilities of a limited group over a limited period of time, sustained DX superiority is not established. The result parallels the situation in the field of professional wrestlingthere are numerous "World Champions' rather han one, and there are no means of estallishing relative ability.

Official Judging Body

Realizing the urgent need for an official and impartial judging body to provide authentic recognition of a cumulative nature, so that the listener can continually increase his standing record of DX reception, ALL-WAVE RADIO in cooperation with the Radio Signal Survey League, has instituted a system of recording, and has had prepared a series of DX Reception Citation certificates, that will definitely certify each listener's standing in distance reception.

The official judging body is composed of members of the staff of ALL-WAVE RADIO and Directors of the Radio Signal Survey League. This body will pass on the authenticity of all proofs of reception submitted by listeners applying for recognition.

The Citation certificates, issued by ALL-WAVE RADIO and certified by the Radio Signal Survey League, will be furnished those whose reception records are found to be satisfactory. Once a listener has made application for a citation, an individual file is set up for him at R.S.S.L. headquarters. Subsequent applications, together with the calls of the stations received and verified, are added

to the previous records in the listener's own personal file. The accumulated list of stations appear on each additional Citation certificate issued so that, in a sense, each new certificate supersedes the previous ones, although the number of certificates alone serve to indicate the listener's standing, each new one verifying the authenticity of the previous ones.

The Citation Certificates

Three separate and distinct DX Reception Citation certificates have been made available; one covering DX reception in the Standard Broadcast Band, a second for Short-Wave Broadcast Band reception, and a third for the Amateur Phone Bands. All three certificates measure 8½ by 11 inches and are printed on high-grade bond paper with engraved borders and background. Each of the three certificates is a different color and is suitable for framing. Specimen blanks are illustrated on this page.

Citations are granted only to those able to make a creditable showing. Thus, a listener applying for his first citation for, let us say, reception of stations in the short-wave broadcast bands, must

(Continued on page 551)





OFICIAL CITATION ISSUED TO AMATEUR PHONE DXERS. OFFICIAL CITATION ISSUED TO BROADCAST BAND DXERS.

INTERFERENCE ELIMINATION

By Engineering Dept., Aerovox Corp.

PERHAPS the greatest obstacle yet to be overcome in radio communication is interference. In the popular mind, interference or "static" is any kind of sound other than the desired program. Therefore it is best to begin by defining terms. Interference may be divided into four kinds:

- 1. Natural static.
- 2. Interference originating in the receiver.
- 3. Interference from other stations or the neighbor's receiver.
- 4. Interference caused by electrical machinery in the vicinity.

Natural static cannot be completely eliminated at the present time. It is, however, but a small part of the interference which mars radio reception. The types 2 and 3 are clearly due to faulty receivers and should be remedied by competent servicemen. This article is concerned with interference of the last type.

What Causes Interference?

Whenever switches are closed, a spark jumps and a damped radio wave is radiated. This radio wave may eventually reach receivers in the neighborhood and because it is damped it will cause inter-

Fuse Fig. 1

1.0 Mfd. 600 V. Fuse 600 V. Fuse Fig. 1

1.0 Mfd. 0.1 Mfd. 0.1 Mfd. Fig. 2

Fig. 3

Fig. 3

In the three figures above are shown simple methods of filtering the power line to the receiver by means of condensers, or condensers and r.f. chokes where necessary, as in Fig. 3.

ference at different frequencies by impact excitation. The result is a multitude of noises in locations where many electrical devices are used, such as apartment houses and most locations in large cities. To mention but a few causes, radio interference is created by ordinary switches, vacuum cleaners, oil burners, electrical refrigerators, elevators, thermostat controlled devices. It is also caused by dial telephones, buzzers, passing streetcars, trains and automobiles.

One other cause not usually considered is any intermittent contact between two conductors both of which may appear quite dead since they are not connected to any electric wiring system. This is for instance the case if two aerial wires sway in the wind and touch each other. This causes interference in the receivers to which these aerials are connected, but also affects reception in all other receivers in the immediate neighborhood. The same effect is obtained by any other wires, not aerials, which may be swaying in the wind and touching another conductor such as guy wires con-nected to chimneys, etc. The remedy is obvious.

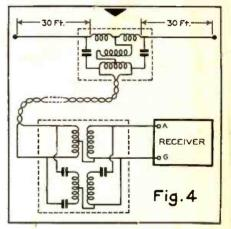
How Interference Travels

The damped wave can travel to the receiver by any or all of four ways. First, it may be radiated directly by the wires; second, it can be conducted along the power wires and reach the receiver in that way. Third, it may be conducted along the power wires and radiated by them to the aerial. Fourth, it can be re-radiated by another conductor nearby.

The directly radiated interference reaches the receiver by way of the antenna and is therefore encountered or battery receivers as well as on line operated receivers. Obviously it cannot be eliminated except by suppression at the source or by means of a special antenna situated away from the interference zone and supplied by a noise-carcelling lead-in. This is often possible because directly radiated interference does not travel very far, perhaps no more than 50 feet.

The second type—conducted interference—appears on line-operated sets only, which suggests a way of testing for it. It can be reduced by means of a line filter at the outlet of the power line where the receiver is plugged in. Of course, suppression at the source is still better. This

type of interference is usually accompanied by the third type which is by far the most common of the four. The interference travels by wire and is radiated by the wiring in the walls if it is not perfectly shielded, and by the power cord. This type may travel for several blocks and the radiation may take place by the wiring in the neighbor's house as well. One suggested remedy is to filter the power wiring at the point of entrance to the house but this may not be sufficient in apartment houses and other crowded locations where the unfiltered wiring of



General details of a noise-reducing antenna system for use when the noise is picked up through the receiver input.

the neighbor is still near enough to cause trouble. The special aerial my have to be used as well if the noise connot be stopped at the source.

The fourth type of interferene comes in by the antenna and the same remedies as for the first type should be uployed.

Hunting the Cause

When interference is encounted the first thing to do is to determine which one of the four ways it is reachingthe receiver. It will then be easier todecide on the best way of elimination. It is of course best if the search continuountil the offending device is found. Many electrical appliances have their own characteristic noise which can be recognized by an experienced man.

Before blaming the interference the surroundings it must be establishe that the receiver itself is not to blame Bad connections may cause a frying not and defective tubes may cause interittent buzzing. These are often hard to cate; the old test of disconnecting aeril and

ALL.WAVERADIO

ground is not always reliable because some noises occur only when a signal is coming in. Tapping various parts of the receiver and the tubes will often help in finding the cause. Wherever possible another receiver should be tried in the same location.

Assuming that the receiver is blameless, disconnect aerial and ground and short-circuit the aerial and ground binding posts by a short wire. If the noise remains equally strong, it is the second, or conductor type. If the noise did disappear completely it came in by the antenna alone and belongs to the radiated or re-radiated type. If the noise became weaker it probably belongs to the third type—that radiated by the powerline—or it is a combination of several types.

A test for direct conducted interference is the use of a battery-operated receiver which will not pick up this type. Interference radiated by the power line can usually be identified by tuning through the dial and down to the short waves. If the trouble becomes worse on the short waves it is usually due to direct radiation and the source is probably within 50 feet. If the interference is worse on the long waves, the interference is probably carried along the power line and radiated by it. The source may then be several blocks away.

The above tests will give a clue to the probable location of the interference source; it can be further traced by the use of a portable battery-operated receiver and by a process of elimination, turning off the power in the house or in separate circuits. This will establish whether the line is at fault because the line radiated interference will disappear if a battery receiver is used and the power in the house is turned off.

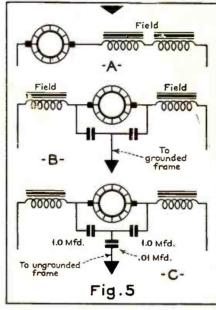
Remedies at the Receiver

The best cure, of course, is the suppression of the noise at the source but the radio listener can do several things to eliminate or minimize the interference.

Noise created elsewhere and carried into the house by the power line may be suppressed at the point of entrance into the house. Of course this will not prevent interference from devices in the house itself. The type of filter employed for the purpose can consist of two condensers in series across the line with the center-tap grounded. It is recommended

that fuses be employed in the circuit, as shown in Fig. 1, so as to prevent damage if one or both condensers might fail. It is also important that all the leads be short and that a good ground be used. The best ground in this case is the cold water pipe at the street side of the water meter. The size of the condensers may be 1 or 2 mfd. each, they must be non-inductive and have a liberal voltage rating.

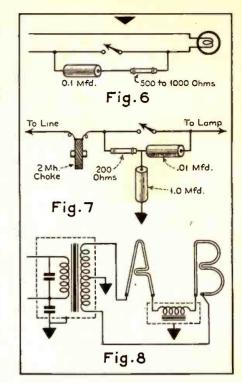
If this is not sufficient, or the noise originates within the house, it is desirable to employ a filter at the outlet where the receiver is plugged in. The filter here can again consist of two condensers with the center-tap grounded. On a.c. the center tap will be "hot" unless it is effectively grounded. The alternative circuit of Fig. 2 has been suggested but there is little danger of shock if one is careful to connect the ground first when installing the filter. It may be necessary to try different grounds, such as the cold water



Various methods of filtering a motor which develops noise interference.

pipe, the radiator or the conduit of wiring. In any case, the ground wire should be as short as possible and should not be the same as the one used for the receiver.

Where simple condenser filters are not sufficient it is necessary to employ a filter of the low-pass type consisting of coils and condensers, as shown in Fig. 3. More than one section can be employed with different size coils so as to bring maxi-



Figs. 6 and 7 show methods of eliminating noise interference from a switch or intermittent contact. Fig. 8 shows how to deal with a neon sign.

mum attenuation in the center of different wave bands. Inductance values up to 1 millihenry have been employed for the broadcast band, with condensers of .1 to .5 mfd. These values are not critical. It is necessary to shield the filter carefully. Mounting the coils in inductive relation to each other helps the efficiency of the filter.

The third measure an owner may take is to employ one of the special aerials employing a noise-reducing lead-in. typical antenna of this type is shown in Fig. 4. Note that it is the lead-in only which does not pick up noise, but the antenna itself will. Therefore the flat-top should be installed in a location where it is outside the interference zone. The lead-in may be as much as 500 feet in length. Experimentation with the direction and location of the flat-top will be worth while. Some commercial aerials of this type afford protection on the broadcast band but others do not, since the circuit is changed to a simple T antenna. The type shown in Fig. 4 allows reduction of noise on all bands. When using this type of antenna it may also be necessary to experiment with grounds. If a shielded lead-in is used the shield should also be grounded at the antenna

Suppression at the Source

In many cases the interference can be suppressed at the source in an inexpensive manner. Electric motors of the series type, both a.c. and d.c. may be rewired from the circuit of Fig. 5-A to the (Continued on page 549)

		TABLE I		
Size, B & S	Safe current	Power (Watts) on	Turns	per inch
gauge	(Amperes)	IIO v. line	Enamel	D.C.C.
10	6.9	690	9.5	8.9
12	4.4	440	12.1	11
14	2.7	270	15.2	13.6
16.	1.7	170	19.1	16.7
18	1.1	110	23.9	20.2

WIDE-RANGE PHONO-RADIO UNIT Part 2- The Tuner



IN the first part of this article, dealing with the audio-frequency unit and loudspeaker, it was pointed out that if wide-range reproduction of radio programs is desired, it is necessary to limit reception to the better local stations. The explanation for this is that the degree of selectivity required for the satisfactory reception of distant stations limits the audio bandwidth of the receiver with a consequent elimination of the higher tones which add so much to the naturalness of musical programs. Moreover, if the receiver is designed to have sufficient sensitivity for distant reception, and variable selectivity is included so that the acceptance band can be opened up for wide-range reproduction, the situation is still unsatisfactory insofar as distant stations are concerned, as the widened selectivity, coupled with the high gain necessary for weak-signal reception, introduces an objectionable noise background that can be reduced to a reasonable level only by using a high degree of

By CHESTER WATZEL AND WILLIARD BOHLEN

selectivity or attenuating the higher audio frequencies by means of a so-called "tone control."

A receiver with these features is, of course, highly satisfactory for wide-range reproduction of local programs—but such features serve no useful purpose if the receiver is designed only for quality reception from nearby stations. With the fullest possible enjoyment of local programs as the primary object, it is possible to greatly simplify the receiver end of a wide-range musical reproduction system. The only basic requirements are adequate sensitivity for local reception, and selectivity of a degree sufficient to exclude interference from other local stations.

The design of a "local station" tuner having such characteristics is fortunately rather a simple matter. Two stages of radio-frequency amplification and a detector stage do the trick nicely. Three

tubes, three r.f. transformers, and a three-gang tuning condenser are the main components, and these units form the basis of the wide-range tuner to be described.


The R. F. Stages

The two r.f. stages follow ordinary practice in circuit and construction. Iron-core transformers are employed so as to provide adequate gain without resorting to an additional stage, and sufficient selectivity in but two stages to prevent inter-station interference.

The first r.f. stage is at the front of the chassis and is tuned by the front section of the gang condenser. The second stage and detector follow in sequence.

The antenna and first stage r.f. transformers have double secondary grid leads, one set being brought out the top of the transformer shields and the other set through the bottom. The top grid leads connect directly to the grid caps on the two 6K7 r.f. tubes, while the bottom leads are brought up through holes in the chassis to the lower stator connections on the first two sections of the gang condenser. One lead from each of the three wiping contacts on the gang condenser rotors are also brought below chassis for the "single point" grounding of each separate stage. This tends to reduce common coupling through the gang condenser shaft.

The cathode, screen and plate return circuits of each tube are separately filtered to further avoid common coupling troubles, and as an added precaution it is suggested that the grid leads from the r.f. transformers to the tubes be shielded with the "door spring" type of covering, and grid cap shields used on the two 6K7 tubes. This will permit maximum gain to be employed without the possibility of oscillation.



At top of page the complete tuner. At left — below the chassis, showing wiring and location of parts.

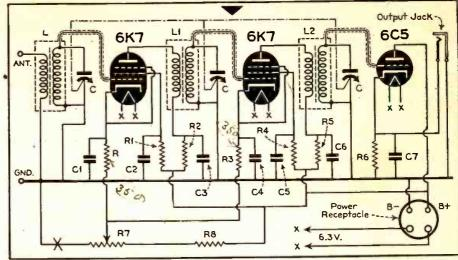
The receiver gain control is placed in the common cathode return circuit of the r.f. stages. This provides smooth control of volume and eliminates any possibility of cross-talk between stations. The use of an additional resistor at point "X" is optional. This may be used to limit the gain of the r.f. stages should this prove desirable. The value of this limiting resistor may be anywhere from 500 to 3000 ohms. greater its value the less will be the maximum gain in the r.f. stages.

Intinite-Impedance Detector

While the two r.f. stages will introduce no audio distortion if no regeneration is present, the detector stage can and will introduce distortion if the correct circuit and component values are not chosen. We have, therefore, given more thought to the detector circuit than would ordinarily be the case, as distortion developed at this point is emphasized in the audio-frequency amplifier.

It has been the general practice to utilize the linear detection capabilities of the diode detector in most modern receivers, as this type of rectifier introduces less distortion under proper conditions of operation than the earlier types of triode detectors. It must not be assumed, however, that the mere inclusion of a diode tube in a detector circuit is an insurance against distortion.

The chief cause of distortion in a diode detector circuit results from an a.c. load which is appreciably lower than the d.c. load. When this condition exists the ability of the diode to handle a high percentage of modulation is limited. This ability of a detector to handle various percentages of modulation without distortion is known as the "percentage modulation capability." If the station being received has a modulation per-



Circuit diagram of the tuned radio-frequency receiver. Note unusual delector circuit.

centage greater than the percentage modulation capability of the detector, amplitude distortion will result.

Another disadvantage of the diode detector is the fact that it presents a lowimpedance load to the secondary of the r.f. or i.f. transformer to which it is connected. This tends to flatten appreciably the selectivity curve of the transformer. This would be no great disadvantage in a wide-range tuner since high selectivity is not desirable, but the low-impedance load also tends to reduce appreciably the gain or voltage build-up in the secondary of the detector transformer. This is a distinct disadvantage in a simple t.r.f. tuner where gain or sensitivity is at a premium.

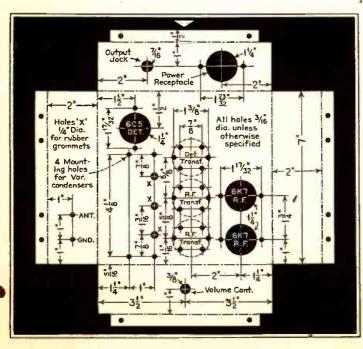
The answer to the problem in our case is the recently developed "infiniteimpedance" detector circuit using a triode tube. This new arrangement not only provides practically distortionless detection-better than the diode-but also presents an extremely high impedance to the secondary of the detector r.i. transformer with a consequent increase in gain and selectivity over that obtained when using a diode. It is true that the infinite impedance detector cannot be used to provide automatic volume control voltage, as can the diode, but a.v.c. in itself can introduce distortion, and therefore has no place in a widerange tuner.

The infinite-impedance detector arrangement is quite out of the ordinary. As indicated in the schematic diagram, the plate of the tube-a 6C5-connects directly to .B plus rather than returning to this source through a resistance or a transformer winding. The load is actually in the cathode circuit of the tube and this consists of a resistance of comparatively high value. The audio voltage appears across this resistor and is fed to the grid of the first audio amplifier tube. Since d.c. plate current also flows through this resistor, a blocking condenser is employed to keep this voltage off the grid of the a.f. tube.

The advantages of the infinite-impedance detector are derived through the application of negative feedback or "degeneration" as it is more commonly re-ferred to. The cathode resistor, R6, is common to both the grid and plate circuits. The introduction of this common impedance causes the degeneration, the effect of which is to cancel out bar-

monic distortion. As in the diode detector, the "modulation capability" of the infinite-impedance detector is dependent upon the ratio between the a.c. and d.c. loads. The a.c. load is represented by the paralleled impedance of the input of the first audio tube-in our case the gain controls R3 and R20 in the grid circuit of the 6L7 tube in the amplifier unit. The larger this combined impedance is in rekation to the detector cathode resistor, R6, the higher will be the modulation capabilities of the detector. A value of

(Continued on page 555)



Chassis specifications for, the t.r.f. receiver. All dimensions are given and unit · locations indicated.

Globe Girdling

By J. B. L. HINDS

BRIEF mention of the change in form of the station list was made in the September issue, in which the first new short-wave broadcast station list appeared.

By this time you doubtless have had time to judge its merits by reason of its application to your use as compared with the former listing. But in order that you may be more fully advised of the changes made and contemplated, a more detailed outline of the plan is given here for your information.

It will be noted that only those stations broadcasting programs are included in the new list—that is, only those stations appearing in the August list that are designated by the large dots as being distinctly broadcast stations. It is proposed to run the broadcast list two months, and the complete list—including radiophone and experimental stations—each third month. The next complete list, therefore, will appear in the November issue.

However, the complete list will more than likely carry such data as is available on station addresses, signatures, signals, etc., for radiophone and experimental stations. By virtue of this plan, THE NEW STATION LISTS . . . GREAT LAKES PHONE . . . XTB WAR NEWS . . . CXA2
ON 6000 . . . ECNI—BARCELONA . . . YSM—EL SALVADOR QSL CARD RACKET

we will dispense with the station address and station signature sections as previously run, as all this data will appear in the revised list.

The information given under the heads, New Stations, Station Changes, Stations Deleted and Non-authenticated Stations, in this department will be continued so that you may easily note the various changes made in the monthly list.

The changes mentioned are tentative only, as we are anxious to have your comments and criticisms before getting under way. For that matter, we would like to have your version of the ideal station list, and what data it should and should not contain. For instance, just how important to you are time schedules, station addresses and signatures, and in the case of radiophone stations, the stations they work?

Some listeners think an ideal list should include only the frequency and wave length of each station, its call, and its location, on the basis that such a list,

NEW STATIONS

Kc. Meters Call	Location
11710 25.62 YSM	San Salvador, El Salvador
9925 30.23 JDY	Darien, Manchukuo
9840 30.49 COCM	Havana, Cuba
6000 50.00 CXA2	Montevideo, Uruguay

STATION CHANGES

	New	New	Old	Old
F	requency	Call	Call	Frequency
	12300	CB615	CEB	12300
	11705	SBP	SBG	11705
	6097		"Radio Burma	
	6065	SBO	SRG	6063

STATIONS DELETED

Kc.	Meters	Call	Reason
7080 6150	42.37	PI1J CB615	Not in service
0120	0.70	CDOIS	NOT IN SCIVICE

NON-AUTHENTICATED STATIONS

Frequency .	Call	Location
15650	JFZ	Japan (Oct.)
14010	VK5DI	Australia (Oct.)
12007		Chile (Sept.)
11710	XEWB	Mexico (Oct.)
9565	HP5S	Panama (May)
9175	CODX	Cuba (Oct.)
7600	HCIRJ	Ecuador (May)
7200	HC1AJ	Ecuador (May)
6600	HI6H	Dom. Rep. (May)
6128	QAX7A	Peru (May)
6122	OAX4P	Рети (Мау)
6122	OAX6A	Peru (May)
6120	HP5Z	Panama (June)
6090	XEBF	Mexico (Oct.)
6000	OAX5C	Peru (May)
5795	HI2H	Costa Rica (July)

if complete and accurate, would be easier to read and check. That is undoubtedly true, but the nature of a list must follow the listening habits of the majority. If you hunt stations rather than select them, time schedules are probably of little value. On the other hand, station signatures are often of assistance in determining a station's identity when the call cannot be understood.

Possibly an ideal list is out of the question, but at any rate we wish to publish a list as close to ideal as possible. Your ideas are valuable in this respect, so let us know what you think would be the best possible list for general purposes.



The new photo-veri distributed by RKI, Radio Centre, Moscow.



Inside of latest CMJK-COJK blue, yellow and green veri which folds in half.

Radiophone and Experimental Stations

WQW, 10640 kc., Rocky Point, N. Y., is a new experimental station of R.C.A. Communications, Inc.

WMI, Lorain, Ohio, is used for shipto-shore telephone service on the Great Lakes. It operates on three talking circuits and service is given to all points on the Great Lakes twenty-four hours per day.

The frequencies at the shore station are as follows: 2550, 6470 and 11370 kc. The corresponding circuits aboard ship are 2158, 6660 and 8820 kc., and also 13245 kc. on Lake Superior. The ship sets also have a ship-to-shore frequency of 2738 kc. Address: WMI, The Lorain County Radio Corporation, 203 Ninth Street, Lorain, Ohio.

FZE8, 17280 kc., Djibouti, French Somaliland, Africa, heard on West Coast about 8:30 a. m. calling and talking with France.

HSE2, 19020 kc., reported heard by West Coast listener contacting Germany between 8:30 and 9:15 a. m. and then changing to inverted speech. Siam has station HSC2 on 15530 kc. but no HSE2 on 19020 kc. unless since changed.

PLV, 9415 kc., Bandoeng, Java, contacts San Francisco at 9:50 p. m. Heard on West Coast.

XOJ, 15800 kc., Shanghai, China, heard on West Coast contacting KWE, 15430 kc., and KQZ, 17980 kc., Bolinas, California, at 6:40 p. m.

FNSK, S. S. Normandie uses American frequencies 17645, 13210, 8831 and 4412 kc. Heard recently on East Coast contacting WOO, 12840 kc., at Ocean Gate, N. J.

WQO, 12840 kc., Ocean Gate, N. J., radiophone station in list should read WOO, Ocean Gate.

New Mexican radiophone station heard nightly on East Coast between 7 and 8 p. m., calling Mexico, D.F., on or about 10570 kc. Station said to be located at Carman, Campeche, Mexico. Call not yet determined.

ZGB, Kaula Lumpur, Malaya States, heard in Australia calling PLQ, 10680 kc., at Bandoeng, Java, and announcing as working on 22 meters.

VK9MI, M. V. Kanimbla heard frequently with R8 signal on West Coast beginning transmission on 6010 kc. at 7 a. m. Ship's bells and whistle used as opening identification signals.

Sun and Dragon Stations

JZJ, 11800 kc., and JZK, 15160 kc., are still being used on regular Overseas broadcasts as shown in station list. Special test programs are also being transmitted on these frequencies between 6:30 and 7:30 a. m., 9 and 10 a. m. and 5:30 and 6:30 p. m.

JZK, 15160 kc., now appears to be the best frequency, coming in with a good R7 signal, the English news periods being quite clear and readable. JZK has been coming on the air with chimes, which are used at closing after the playing of the National Anthem. The National Anthem is not being used in opening on all occasions. JZJ, 11800 kc., seems to be meeting with difficulties in getting out without interference.

JIB, 10530 kc., Taiwan, Formosa, Japan, is broadcasting news in English 10:15 to 10:30 a. m., nearly every day, and occasional broadcasts for Tokyo between 4 and 9 a. m., E.S.T.

JVN, 10660 kc., Nazaki, Japan, is said to be heard now as late as 9 a. m.

JDY, a new Japanese station at Dairen, Kwangtung Peninsula, Manchukuo, is on the air between 7 and 8 a. m. broadcasting news in English, and permitting music at times. This station has been reported by several listeners.

XTB, 11415 kc., Shanghai; XTV, 9495 kc., Canton; and XTK, 9080 kc., Hankow, China, are reported as being heard nearly every day transmitting war news in English between 7 and 8 a. m. and interspersed with music.

JZF, 15650 kc., is the latest short-wave broadcasting station at Nazaki and not as yet included in the station list. It was heard just recently close to JVE, 15660 kc., Nazaki radiophone station, and was rebroadcasting JZJ and JZK and signed off at 9 a. m.

JZG, 6330 kc., was heard talking with JFCZ, Chichibu Maru, 8160 kc. Both stations reported by Harry Honda, Los Angeles, Calif.

Down Under Stations

VK3LR, Melbourne, Australia, 9580 kc., advises that when broadcasting its own independent programs, the station is announced as "The Australian National Short-Wave Station, 3LR Melbourne," but when it relays the local medium-wave programs the call sign 3LO or 3AR, Melbourne, may be heard.

On Tuesdays and Thursdays at 7 p. m., Australian Eastern Standard Time (4 a. m., E.S.T.) the station is announced in French, prior to a news service in that language. Apart from this there are no announcements in foreign languages. The signal of 3 notes on a gong may be heard between the various items on program, and in addition the usual time signals and Post Office chimes.

VK5DI, Adelaide, Australia, reported heard in early morning on experimental broadcasts on 21.42 meters (about 14010 kc.) relaying program of VK5AD at Adelaide. It is not known if this is one of the new stations to be installed by the Australian Post Office Department or not.

KZRM, 11840 kc. and 9570 kc., Manila, P.I., are the frequencies on which "Radio Manila" is being heard by many listeners. Mostly English used in announcements but some Spanish after 9 a. m. Further details of station will be given later.

PLP, 11000 kc., Bandoeng, Java, is being heard as early as 4:30 a. m.

CR7BH, 11718 kc., Lorenco Marques, Portuguese East Africa, is being heard on the West Coast between 9 and 11 a.m.

Northern Europe

OXY, 6060 kc., Skamleback, Denmark, is the call and frequency of the old transmitter.

The call and all frequencies of the new facilities have not as yet been determined. However, when the planned changes are completed, it is expected that they will transmit on 11805 and 9525 kc. and possibly additional frequencies. Test programs are now being broadcast on 11805 kc., usually from 5 to 10 p. m. and the signal is being received with fine



Quaint veri from OLR, Praha, Czechoslovakia, 11840 kilocycles.

volume and clarity and with no apparent interference from COGF on 11800 kc. or 2RO4, 11810 kc. It is understood that tests are also being made on about 31.5 meters or close to 9525 kc., but this frequency has not been listed. It is expected that advice will be shortly received from the station and calls and frequencies will be determined. In the meantime we are retaining OXY, 6060 and 11805 kc., in the station list.

The short-wave programs are intended primarily to interest Danish people living in the United States and other countries.

Because all plans for the operation of the new station are not yet completed, advance programs for overseas listeners are not yet available.

SM5SX, 15155 kc., is located at Stockholm, Sweden. SBP, 11705, and SBO, 6065 kc. are both at Motala, Sweden. It will be noted that neither frequency bears the call SBG and that the frequency heretofore shown as 6063 has been changed to 6065 kc. This information was supplied by the Director General of Swedish Telegraphs, Radio Department, who also furnished the schedules as shown in station list.

SPW, 13635 kc., Warsaw, Poland, is broadcasting on Sundays from 11:30 a.m. to 1:30 p.m. instead of 12:30 to 1:30 p.m. as previously stated.

A new 10-kw. short-wave station is reported under construction at Athens, Greece. It is expected to be in operation early in 1938.

Lahti, Finland, is to be the location of a 1-kw. short-wave station reported under construction. A more powerful station is to be constructed later, but it is not known definitely if it is to be located at Lahti or Helsingfors.

Central Europe

The new short-wave station under construction at Kovna, Lithuania, is said to be nearing completion and will soon be in operation.

The League of Nations advise they will broadcast daily during the Assembly Session which occurs between September 13 and October 2, although the time of broadcasting or the frequencies to be used are not given. It is possible that those broadcasts of the day's discussions and conclusions will be carried on HBL, 9595 kc., and HBP, 7797 kc.

CSW, 11040 kc., and 9940 kc., Lisbon, Portugal, is now broadcasting from 12 noon to 5 p.m. on first named frequency and from 5 to 9 p. m. on last named.

PIIJ, 7080 kc., Dordrecht, Holland, which has been carried for some time in station lists has been dropped, as no reports of its being heard have been received, nor advice received from the station that it is on the air. No letters returned, however, as being undelivered.

OER, Wien, Austria, in closing announcement on 11801 kc., is said to mention call as OER3 and also refer to OER2 on 49-meter band. If station is heard, reports to this department would be appreciated.

South America

CXA2, 6000 kc., Montevideo, Uruguay, is another new South American station listed in this issue. Advice from the station is that it went into service on August 1st last with 5 kw. power. They are broadcasting simultaneously with the Argentina station LS2 "Radio Prieto" (1190 kc., 252 meters, 30 kw.) and also with other broadcasting stations in the interior of Argentina and Uruguay. Station is owned by Cia de Radiopublicidad Continental, whose address is Rio Negro 1631, Montevideo, Uruguay. Only Spanish used. Opening selection, "Voluntary Trumpeter," clos-

ing, "Good-Night Melody." Station on the air from 12 noon to 12 midnight, Uruguay time, or 10:30 a. m. to 10:30 p. m., E.S.T.

OAX5A, 11796 kc., Ica, Peru, announce occasionally in English. Opening selection is the march, "Relator." Closing, "Estrellita."

OAX4Z, 6092 kc., Lima, Peru, is reported by many as heard on 6080 kc. OAX1A, 6150 kc., Chiclayo, Peru, is reported heard near 6350 kc. No change will be made until we hear from Peru.

The station close to 12,000 kc. mentioned in September issue is evidently located in Santiago, Chile. Some say the call is CB1109 and that the station is called "Radio Vitalacio." The code interference is very bad at this point. Time and patience is required to learn the identity of stations operating near this frequency. In tuning here the writer has been hearing harmonics of COCO and W8XAL. Also QRM from a station near 12050 which often broadcasts badly worn records for 30 minutes or more, one day using "Ramona" and the next "Hallelujah," or talks of 5 minutes in French, a man and woman alternating. "Ici Moscow" was heard by one listener. Spanish also used. It is suggested that those who have a little time set in and endeavor to unravel the puz-

HJ1ABB, 9560 and 6128 kc., Barranquilla; HJ2ABC, 9575 kc., Cucuta; and HJ3ABD, 6050 kc., Bogota, Colombia, are still broadcasting on approximately 4780, 4785 and 4850 kc., respectively, as shown in list. It is thought best to make no change in list until exact frequencies are known and the intention of the station determined. Mention is again made so that our readers will understand the situation. To illustrate the viewpoint, late reports indicate that HJ1ABB was heard again on the 31-meter band.

VP3MR, 6010 kc., Georgetown, British Guiana, still heard around 6070 kc. Station probably on the latter frequency,

Aparlado 834
Penama, R. de P.

Panama, R. de P.



Telegramas; RADIOSTAE PADAMA

Latitud: 9° 2' N. Longitud: 79° 0' O. Frecuencia: 11.700 Kc. Potencia: 500 valios.

Panama, Rep. de Panama, Julio 29, 1937.

Estimado..... señor.....

Le.... avisamos recibo de su informe de recepción de fecha... Jul10...19., 1937 y le agradecemos los datos que nos da sobre la buena llegada alli de nuestra emisora. Hemos verificado su recepción y la encontramos correcta. Le agradeceremos nuevos informes.

Thanks for your very good Alentaments, report on our transmissions.
We broadcast from 10:00 am. to 10:30 pm. almost continuomaly.

RADIO-TEATRO ESTRELLA DE PANAMA, A. Delle pos drang La ministrador.

New HP5A veri in black and white. Schedule on card.

but we are awaiting advice from there.

A Spanish station was heard by the writer on a recent Monday night, on about 8065 kc., broadcasting a Spanish program throughout and closing with an organ selection just about 10:30 p.m.

ECN1, Barcelona, Spain, war station, on 6995 kc., verifies on that frequency.

EAQ, 9860 kc., and EAR, 9480 kc., Madrid, Spain, do not verify reception or reply to letters unless International Reply Coupon is furnished.

Cubans

CO9BC, 9400 kc., Havana, Cuba, is closer to 9310 than 9400 kc. The call COBC is also heard at times, which would indicate a change from experimental to commercial broadcast. They relay the programs of long-wave station CMBC on 630 kc.

COGF, 11800 kc., Matanzas, Cuba, quite often presents the organ selection "Among My Souvenirs," usually on the hour. The programs of this station have a much more varied selection of offerings than the usual run of Cuban stations.

COCW, 6330 kc., Havana, Cuba, verified by letter covering the reception by the writer and states that the station is on the air daily from 7 a. m. to 12 midnight with 200 watts power. Address Apartado 130. Station known as "La Voz de las Antillas."

COCM, Havana, Cuba, mentioned in "Last Minute Flashes" in September has been reported heard from 9830 to 9875 kc. Address is said to be P. O. Box 33, Havana. Station has been added to list on 9840 kc., until frequency is learned.

COBZ, 9030 kc., advises they announce in English and Spanish at 15-minute intervals and employ 4 chimes (struck) regularly. A record, "Popular Melodies," is played at the opening and closing.

COCO, 6010 kc., Havana, Cuba, is heard on a harmonic at 12020 at times.

CODX, 9125 to 9175 kc., may be the call of another Havana, Cuba, station which is being heard of late with a too heavily modulated signal. The writer heard it near 9175 kc.

COJK, 8665 kc., Camaguey, Cuba, which relays the programs of CMJK on 780 kc., is sending out its verification cards covering reception reports filed with them during the past few months. A letter from them advises that they did not receive their new cards until the end of July and at that time had over three thousand reports to answer and have possibly been a little slow in getting them sorted out, written up and answering the many questions of listeners. The card is worth waiting for, it being in folder form, the outline of call letters of long and short waves being filled in with various scenes and pictures of life in Cuba, and a brief description of

Camaguey printed on the back of the card.

COJK may be identified by a threetoned gong with station announcements each quarter hour in Spanish. English announcements every half hour. Weekday schedule is 10:30 a.m. to 12:30 p. m. and 7 to 10:30 p.m. Sunday from 10 a.m., to 12:30 p.m. only.

All programs commence with "Allegiance March." No closing selection used Station known as "Radio Zenith."

TIRCC, 6550 kc., San Jose, Costa Rica, has changed time schedule. Station uses 500 watts power.

TI2H, San Jose, Costa Rica, still on the air nightly, if call is correct. No report yet received from Spanish listeners. Station will not be listed until facts are known.

French Colonial

The new French station which is being heard near 9685 kc., is said to be

have been testing for modulation and requesting reports.

YSM relays the programs of longwave station YSS on 638 kc. Reports should be sent to Director of Communications, Radio YSM, San Salvador, El Salvador, C.A.

Several programs of the West Indies Oil Company were relayed by this station on these test transmissions. On one or two occasions the writer heard them announce about 9:30 p. m., that they were then changing to 9520 kc., or 31.55 meters (which is 9510 kc.) but was unable to intercept them. This would indicate they have more than one assigned frequency. Frequent announcements are made in English.

Panama and Mexico

HP5K, 6005 kc., Colon, Panama, uses three chimes similar to those used by N.B.C. each 15 minutes, at which announcements are made in English and



Attractive photo-veri from XEBM, Mazatlan, Mexico. Frequency is 15400 kc.

located at Fort de France, Martinique, but it has not been learned whether or not this is "Radio Fort de France," listed on 9450 kc., and shifted to the above mentioned frequency.

The station on 9685 kc., however, opens and closes its transmissions with the French National Anthem, "La Marseillaise." On one occasion an announcement was heard after the playing of the National Anthem. Regardless of its location it is coming in with a consistent and clear signal. The latest transmissions heard have been mostly between 6:30 and 7:30 p. m., although it has not adhered to this schedule throughout.

YSM, 11710 kc., San Salvador, El Salvador, is a new station—and a new country—for listeners to add to their collection of verifications. This station is broadcasting on the above-named frequency with good signal and clarity. They

Spanish. They use the selection, "Merry Widow Waltz" at opening and closing of each day's program.

HP5A, 11700 kc., Panama City, Panama, advise station called "Radio Teatro Estrella de Panama." Veri card shows power as 500 watts—not 3 kw. as reported. They are on the air daily from 10 a. m. to 10:30 p. m.

XEWW, Mexico City, was heard on 10390 kc. and veri card received. This station also transmits on 9500 and 15160, although assigned frequencies are 9500 and 6080 as previously mentioned. One other listener reports the 15160 kc. frequency with call XEWW-3. This station may some day find a frequency on which to transmit.

XEBF, 6090 kc., Jalapa, Mexico, and XEWB, 11710 kc., Guadalajara, Mexico, are two new stations authorized for operation and may be on the air soon.

XEBF is operated by Pedro Coronel Aburto. 100 watts power. Address: Insurgentes No. 34, Jalapa, Ver., Mexico.

XEWB, operated by Camara de Propietarios de Guadalajara. Address: Judrez 289, Guadalajara, Jolisco, Mexico. 15 watts power.

U. S. and Canada

W9XAA, 11830 kc. and 6080 kc., are on the air again with new transmitter. The 17780 kc. frequency is not being used at present.

W8XAL, 6060 kc., Cincinnati, Ohio, is throwing a real good harmonic on 12120 kc., and it is therefore possible to receive the ball game in the afternoon at times with better reception than on its assigned frequency.

The General Electric Company has asked for authority to build a new international short-wave station at Belmont, California, near San Francisco, to be operated on 9530 and 15330 kc., with 20-kw. power. The frequencies are the same as now used by stations W2XAF and W2XAD, Schenectady. Difference in time between Schenectady and Belmont will enable both stations to operate full time. This station will be designed to broadcast to the Far East, and will broadcast between midnight and 6 a. m., P.S.T., so as to suit the convenience of listeners in Manila, Tokyo, Shanghai, Calcutta, Sydney and other Far Eastern cities. Two uni-directional antennas will be installed at Belmont so that a strong signal may carry the programs eastward.

VE9CA, 6030 kc., Calgary, Alberta, Canada, advise they have no station chimes or signals. Station call is "The Voice of the Prairies." No special opening selection, but they close each program with "Lights Out." Not bad.

Amateur Phones

The following is a list of 20-meter

LAST MINUTE FLASHES

TI2H is call of station at San Jose, Costa Rica, mentioned in previous issues. The frequency is 5813 kc. and station is operated by Senor Gonzalo Pinto H, who is owner and operator of TIGPH.

W2XAD, 15330 kc., Schenectady, N. Y., is now on the air from 11 a.m. to 6 p.m. with a beam directed toward Europe, and from 6 to 9 p.m. daily with a beam directed to South America.

Radio Wien, Austria, advise OER2 is on 6072 kc. and OER3 on 11801 kc., both stations transmitting by turns on all week days.

stations transmitting by turns on all week days.

"Radio Renascensa", Lisbon, Portugal. is reported on 5977 ke. with 250 watts power. It is said that power will soon be increased to 2.5 kw.

Amateur station HO2U, 14140 ke., is on a ship on around-the-world cruise, westbound from San Francisco, and will complete the circuit in a year. On the air 9 a.m. and 3 a.m. Will QSL all stations and listeners. Power 100 watts. Address Radio station HO2U, P. O. Box 181, El Cerrito. California.

YV2RA, 5755 ke., San Cristobal, now operating with one kilowatt power.

Chinese or Japanese station near 9630 ke. heard on West Coast 7 to 10:30 a.m., E.S.T.

Call of San Salvador station when on

E.S.T.

Call of San Salvador station when on 9520 ke. is said to be YSD or YSH. Station also reported heard on an announced frequency of 7894 kc., call not heard.

PRF5, Rio de Janeiro, report frequency as 9501 kc. On 4:45 to 5:45 p.m. daily except Sunday. Transmission in German on Wednesdays is broadcast over station PSE, 14935 kc., from 4 to 4:10 p.m. Sec June "Radiophone and Experimental Stations" in Globe Girdling.

amateur phone stations reported in late lists and which have not been shown previously in this section.

Country Fr	equency	· Calle	Time Heard
Australia	LF	VK2HP-	
			5:55 and 7 a.m.
Australia	LF	VK3XU-	3KI
			4 to 6 a.m.
Australia	HF	VK3UC—.	
A 1 1	LF	777F 4337TT	6:30 to 7 a.m.
Australia		VK4WU-	
Australia	LF		5JC5RJ
		6WS	4 to 7:05 a.m.
Africa (Frene	ch LF	CN8AI	6:05 p.m.
Morocco)			p
Alaska	AB	K7VA	3 to 5 a.m.
Alaska	AB	K7FST	
Bahamas	LF	VP7NC	
			9 p.m.
Belgium	HF	ON4MW	5:54 p.m.
Brazil	LF	PY2AL	6:50 p.m.
Brazil	HF	PY2DU	6:37 p.m.
Chile	LF	CE3EN-2	
Cuba	ĤĒ	CO2RO-	
0404		OUTIO .	6:04.7:20 p.m.
England	LF	G5KJ-5S	
Liigiand	13.	021(1-22)	4:30-5:40 p.m.
England	1 12	C031C C	
England	LF	G8MG-G	
T 1 1			50 p.m1:10 a.m.
England	HF	G6TZ6P	
			4:43-5:07 p.m.

France	HF	F8ER	5:52 p.m.
Guatemala	LF	TGIAA	8:15 p.m.
Hungary	LF	HA8N	10 p.m.
Holland	LF	PAOAD	6:26 a.m.
Hawaii	AB	K6BNR	5:15 a.m.
Ireland	LF	GSIOX	5:44 p.m.
Italy	HF	IICKM	8:10 p.m.
lava	LF	PK4VR-1RF	6-6:30 a.m.
Malaya States	HF	VS2AO	6 a.m.
Mexico	HF	XE1XK-2BA	
		9:1	0-10:03 p.m.
Spain	LF	EA1R	3 p.m.
Tasmania	LF		40-6:30 a.m.
Venezuela	I.F	YV3AA-YV5	
			d 6:30 p.m.

*LF: Low-frequency end of 20-meter band. HF: High-frequency end of 20-meter band. AB: American band—within limits of U. S. amateur 20-meter band.

ZL2BE, New Zealand, a 75-meter amateur, is reported heard on West Coast near 3900 kc., or 76.19 meters between 8 and 8:30 a.m.

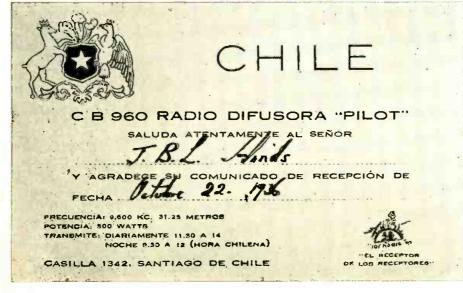
Address of EA9AH, 20-meter phone, is Apartado 124, Tetuan, Spanish Morocco, Africa.

Speaking of QSL cards—the writer recently heard one amateur state that he was seriously considering going off the air due to the fact that he was receiving 50 to 60 requests for QSL cards from SWL's every week, and as he was compelled to make a living he could not keep up with the game. Another amateur was heard to remark that he had his call in large type in the Call Book, followed by the phrase, "All SWL and QSL cards answered." The party went on to say, "Don't ever make that mistake. I have received hundreds of SWL cards from listeners who have seen the comment in the Call Book and who have just sent me a card, giving me a 5/9 report, trusting that I was on the air at the time they mentioned, or that I would not compare their reports with my log book."

This amateur said he was always glad to answer honest reports, but did not intend to supply wall paper for fake reports just scribbled on a post card. Moral: Do not request a QSL card unless you heard the station and can furnish information of value to the operator.

Acknowledgements

We are afforded much pleasure in acknowledging letters and reports from Kenneth Axelson, W11H18, Chicago, Ill.; John Bertuch, Jr., Mt. Vernon, N., Y.; Elvyn L. Barker, W3E4, Portland, Me.; William T. Bailey, Jr., Nashville, Tenn.; Mario Cassina, Bronx, New York City, N. Y.; Bill Dalrymple, Arlington Heights, Ill.; Thomas Douglas, VE29A4, New Westminster, B. C., Canada; Herbert Kerlinger, Berkeley, Calif.; Martin Miller, Bronx, New York City, N. Y.; A. R. Ogden, Brooklyn, N. Y.; Stanley Rosenberg, Far Rockaway, N. Y.; Joseph A. Slezak, W11H26, Chicago, Ill.; R. G. Summers, Buffalo, N. Y.; Robert Stein, W4H109, Brooklyn, N. Y.; Mrs. H. I. Trammell, Redmond, Wash.; Anthony Tarr, W29B4, Seattle, Wash.



A neat card in blue and red from CB960, Santiago de Chile.

Hamfest

By W8QMR ex-2PI ● LU4S

ONE of the most important points we wanted to bring out last month, in reference to the possibilities of a more or less nominal tax on transmitters, came through about as garbled as a lid's product with a brand new bug. We refer specifically to our third paragraph as carried over to column two. Our original words, before the compositor practiced mayhem upon them, were to the effect that the income from such a tax would be used by the government solely for the improvement of the federal radio functions-the inspection and monitoring services, etc. An endeavor was made to draw a parallel between such a tax and expenditures and the state use of gasoline taxes for highway improvement.

Here's hoping it comes out straight this time!

JOHN SANFORD, W2KDV, sends us the accompanying photo of his rig. KDV is an ex Morse man—which reminds us that it might be a good idea for us to brush up on our Morse and perhaps form a Morse club on 80. KDV was in the Signal Corps and remembers the old VT-1s and VT-2s—vintage about 1920. We remember them too—we bought a dozen or so from a gob and almost landed in Atlanta.

The receiver is a Sky-Challenger—with the monitor immediately to the right in the black can. The 80-meter transmitter uses a 6L6 with 25 watts input. The power supply is in the steel cabinet to the right—as is a 160-meter fone transmitter.

Photos of ham stations are always welcome here. How about yours? Just to make it interesting, we'll donate a year's subscription to the best one received every month.

THOSE OF YOU who enjoy a good ragchew, try and hook up with W2BSK at the Mount Whiteface Observatory in the Adirondacks overlooking Lake Placid, N. Y. He has the watch every other night, and is on from about 10 p. m. to 2 a. m., Eastern Standard Time. Ben is a good op and can cover considerable territory in one hour—which is about the duration of our QSOs. Just to break the ice, ask him what kind of goats he prefers—blondes or brunettes. (His QRG is 3510 kc).

BSK is scheduled to be stuck up there

TO GET THE RECORDS STRAIGHT . . . HAMFESTERS AND QSODORS . . . OT'S AND LIDS

all winter—with six cases of liquor. Well, that ought to see him through the holidays anyway. Ordinarily he uses break-in—but there's no stopping him once he's started on a story—even if you've heard it a dozen times before.

ONE OF THE WORST hamfesters on the air these days is the misuse of the simple letter R. R is supposed to mean exactly one thing-Okay, every word received. To rattle off a flock of Rs, and then the addendum-"OK, om, I pulled you through solid" is not merely superfluous but indicates a degree of cranial solidity as well. Still worse is to send "R, R, R" and then meander through a detailed acknowledgment-"OK on your fb report . . . OK on your QRA ... OK about your this that and the other." When you send "R" you have already indicated that you received all the dope beyond a reasonable doubt of accuracy. Of course, about the worst of all is to come back with a snappy high-powered McElroy "R," and then make a liar out of yourself with-"Sorri ob-I missed out on that-QRM -QRN-.

Perhaps there should be some convention for indicating partial reception—for instance "R?" The letter R followed with the interrogation would indicate that some but not all of the transmission had been copied perfectly—and the op-

erator could then ask for a repeat on the dubious portions.

Another hamfester in the same category is the lad whose CQ you answer. He comes back with an "fb, om" and gives you an RST 589X. You return the compliment, tack on your QRA (or QTH if you insist) and he replies with a "sorri om—QRN, QRM—etc., etc." Obviously, if things were as bad as that, his original report to you should have been an R2 or 3.

SPEAKING OF QRA—QTH, we got into an argument on that point with N2HJT. N2HJT is a commercial operator and he says that as far as he and the rest of the professional brass pounders are concerned there won't be any hair splitting so far as land stations go, and that it's still QRA to him.

This led to a conversation concerning the Q sigs in general, and neither of us could figure out why they had ever been changed back in 1928-9. How many of you old timers remember when QRH meant what is your wavelength, instead of QRG... when QRL was a request for a test signal instead of QSV... when QRW meant are you busy instead of QRL... when QSR meant will you relay instead of QSP... when QSK meant cancel the last msg instead of QTA, and QTA meant please repeat (Continued on page 560)



W2KDV, owned and operated by John Sanford, an old Morse man.



NEW NATIONAL NC80X RECEIVER

LISTENERS and amateurs with an eye out for a moderately-priced receiver having the basic features of a communications job will find the new National NC80X and NC81X models appealing. The NC80X, of particular interest to the listener, covers the band from 550 kilocycles to 30 megacycles. The special amateur model, the NC81X, covers the ham bands only—with 160 meters as one limit and 10 meters as the other.

With the exception of band coverage, both models are of identical design. The salient features are: a new type full-vision dial with frequency markers, automatic plug-in coils, a.c. or d.c. operation, continuously variable crystal-filter selectivity, and an undistorted output of 2 watts.


Mechanical Features

Three views of the receiver are shown. The front view shows the full-vision, multiple-scale dial, which is mounted at a slight angle to the plane of the front panel to improve scale readability. The vertical hair-line indicator travels horizontally over the scale face and is controlled by the large knob in the center of the panel which has reduction ratios of 16 and 80 to 1. Between the frequency scales and the auxiliary linear scale at the bottom is a mirror which overcomes parallax.

The four frequency scales are calibrated in megacycles. The auxiliary scale at the bottom is calibrated in degrees. Grouped along this scale are a series of adjustable frequency markers by means of which any particular stations, or frequencies, such as band limits, may be logged on the dial itself. Such logging is highly accurate since the vertical frequency indicator is common to all five scales.

On the left side of the panel, from topto bottom, are: the c.w. oscillator off-on
switch, the c.w. oscillator frequency control, and the r.f. gain control. The bar
knob just to the right of the r.f. gain
control is the power switch which has a
third position—Send—in which B power
is removed from the tubes. The a.v.c.
toggle switch, which gives the operator
the choice of manual or automatic gain
control, is located directly under the large
tuning knob. The bar knob to the right
of this switch operates the automatic
plug-in coil band-changing mechanism.
This control has four positions.

On the right side of the panel, from top to bottom, are: the crystal filter selectivity control, the crystal phasing control, and the a.f. gain control. The selectivity range of the crystal filter is so wide that the crystal filter is left in cir-



Looking down into the chassis of the new National NC80X receiver. A crystal filter is employed which is in circuit continuously.

cuit at all times. It is continuously variable from 300 cycles for single-signal c.w. reception, up to 7 kilocycles for high-quality broadcast reception!

The view of the receiver looking down on the chassis shows the location of the principal components. On the left side, from front to rear, are the beat oscillator and transformer and power-supply filter chokes. To the right of these are the filter condensers, the 25Z5 rectifier and the 25L6G beam power tube. The gang tuning condenser is enclosed in the central shield. To the right of it is the transformer and tuhe comprising the first i.f. stage, then the crystal-filter unit. The second and third i.f. stages, as well as the second detector, are in line at the rear of the chassis.


The third, under-side view of the receiver shows the automatic plug-in coil mechanism. Each coil is in a separate shielded compartment, and all eight of the coils for the four frequency ranges are trimmed with air dielectric condensers. The coil-shield compartment is a single aluminum casting which travels on a "track." The movement is controlled by the wave-range knob on the front panel through a chain drive, which may be seen in the under-view illustration.

The Circuit

OCTOBER, 1937

The circuit of the receiver is unusual. It will be seen that there are 10 tubes in all, the types and functions being as follows: 6J7 first detector; 6J7 high-frequency oscillator; 6K7 tubes in the first, second and third i.f. stages; a 6C5 linear second detector; 6J7 beat-frequency oscillator; 6B8 amplified and delayed a.v.c.; 25L6G beam-power audio output; and a 25Z5 rectifier.

The main problem involved in the design of this receiver was the attainment of adequate sensitivity, selectivity and image rejection without the use of one or more preselector stages. The addition of even one good r.f. stage would



Looking into the bottom of the receiver. This shows the automatic plug-in coil mechanism and the coil shield which is a single aluminum casting.

have defeated the prime purpose—the production of a low-cost set having the desirable features of a "communications type" receiver. New circuit design was therefore a necessity.

The solution to the problem was found through the use of a high-gain first-detector stage working into a three-stage i.f. amplifier, with special crystal filter, operating at a frequency of 1560 kc. rather than the usual 465 kc.. Insofar as image rejection is concerned, this high intermediate frequency makes up for the inadequacies of a circuit devoid of preselection, since the image frequencies are removed by 3120 kc. With such a spread between fundamental and image frequencies, the signal-to-image ratio is sufficient with only the tuned first-detector circuit.

The high intermediate frequency does not in itself improve the signal-to-noise ratio of the receiver, but it permits the use of a new crystal filter which, as previously mentioned, has continuously variable selectivity from 300 cycles to 7 kilocycles and remains in circuit at all times. By operating with optimum selectivity, the noise can be reduced sufficiently to make the signal-to-noise ratio fairly good. The problem of noise, therefore, becomes less acute, and under conditions of actual operation can be kept under satisfactory control.

Sensitivity and Control

With the crystal filter assuming the burden of contributing selectivity and a satisfactory signal-to-noise ratio, the three-stage i.f. amplifier, in conjunction with the first detector, accounts for receiver sensitivity. Even with the high i.f. employed, the three intermediate stages supply more than adequate gain. Moreover, such signal gain contrived in the first detector-i.f. stages is not partially sacrificed in the second detector stage, (Continued on page 554)

529

Circuit diagram of the new NC80X a.c.-d.c. receiver. A high i.f. is used to prevent image interference and gain wide crystal selectivity.

www.americanradiohistory.com

Night-Owl Hoots

By RAY LA ROCQUE

HEAR YE! Hear ye! The time has come to enroll for ALL-WAVE RADIO'S 1937-38 DX Contest. The official opening date being a little more than one month away, this will be the last call for contestants who wish to be placed on a team, or for clubs who wish to be represented by a team in the contest. All team contestants must be enrolled by October 20, 1937. In order to be enrolled in the contest as a member of a team, just send your name and address to the Chief Night Owl and inform him that you would like to be in the contest as a member of a team. Whole teams enrolling for the contest must state the name and address of each of its four members and the proposed name of the team.

Contest Rules

Below will be found a complete set of rules and regulations. As will be noticed, there has been a change made in the scoring rules since last month's announcement. There will still be two competitions each week as announced, but instead of being on two specific dates, namely Saturday and Sunday, contestants will be allowed to DX on any day of




Photo-veri issued by KWYO, Sheridan,

AWR DX CONTEST RULES . . . TORONTO VERIES CEASE . . . OCTOBER DX FORECAST CUBAN CONFUSION . . . 50 KW FOR XELO . . . XEB VERIES . . . WNBR TO WMPS

the week, the week being divided into the first and last half to provide time for two competitions. This change has been made to avoid limiting the contestant from any specific date and to permit him to DX at his leisure. By limiting the contestant to 10 reports per period contestants who have much time on their hands will not have an unfair advantage over those with limited leisure hours. Other than this there has been no change in the rules as announced last month.

The rules follow:

Participants are required to send reports on stations located in the band 500 to 1600 kc. heard during the contest to Ray La Rocque at 135 Highland St., Worcester, Mass. Reports must be in accordance with the following rules:

- 1. Eligibility: Any person able to twist a dial is eligible to participate in this contest, employees of AWR excepted.
- 2. Reportable Stations: Stations in the United States or Canada can be reported only on DX or test programs (any program which deviates from the regular daily schedule of the station). All foreign stations may be reported at any time during the days of competition.
- 3. Reports: Reports must be made on 3 by 5 inch slips of light-weight bond paper-(obtainable at any stationery or five-and ten-cent store for about one cent per pad) and each report must contain at least one definite item which can be checked for verification, as well as all the technical information shown in the sample report illustrated on this page. It is preferable, but not necessary that you arrange your report similar to the

STATION CHANGES, U.S.A.

Old	New		
Call	Call	Location F	requency
WTFI	WAGA	Athens, Georgia	1450
WNBR	WMPS	Memphis, Tenn.	1430
	WFAM	St. Cloud, Minn.	1420
	KELA	Centralia, Wash.	1440
	KTBC	Austin, Texas	1120
	KRAB	Lufkin, Texas	1310
	KARM	Fresno, Calif.	1310
	KTRI	Sioux City, Iowa	1420
	KDTH	Dubuque, Iowa	1340
	WBRK	Pittsfield, Mass.	1310
	WSAL	Salisbury, Md.	1200
	WLAW	Lawrence, Mass.	680
	WTOL	Toledo, Ohio	1200

STATION CHANGES, FOREIGN

All foreign station changes are included in the revised world station list appearing in this issue. Major changes are noted in Kilocycling Around.

one shown. Reports must be written in ink or typed. No pencil reports allowed.

4. Scoring: Competition will be divided into two groups. Participants will participate individually as well as in teams. Each individual competitor does not necessarily have to be a member of a team, but each team member automatically becomes an individual participant. Scores will be totaled twice weekly (not monthly as last season). The first competition will include Sunday, Monday and Tuesday; and the second, Wednesday, Thursday, Friday and Saturday.

4-a. Individual Contest: Each contestant will enter on separate slips reports for his 10 best stations for each semi-weekly period of competition. As last year we are assuming that the station heard by the least number of DXers each period is the best catch. So 100

Westbrook, Nevada July 21, 1938 4:10 p.m.

WXBZ 810 kc.

Sig.—QSA5/R9, severe QRM de CMOB, slight QRN and slow, shallow fade.

4:10 p.m. "Hallelujah" 4:16 p.m. "Moonlight & Kisses" waltz.

4:22 p.m. "When the Bluebird Comes Home"

RECEIVER: RX-2Z

ANTENNA: Inverted L pointing east.

Mr. D.X. Tilldawn

234 West 8th St.,

East Bronx, 111.

How to make up your station reports for the AWR DX Contest. The 3 by 5-inch sheets can be purchased at any stationery store in tablet form.

points will be awarded for each station heard during each competition. 100 will be divided equally among the contestants reporting that particular station. Hence the more reports there are on a station, the less the score will be on that station. Scores will be totaled twice weekly instead of monthly as last season and instead of counting totals, an average will be maintained by dividing the total points by the number of stations reported; i.e., ten per competition. If a contestant should fail to report the required number of stations, his score will be divided by 10 just as it would be if he had submitted the full number. The contestant having the highest average at the close of the contest will be declared win-

4.-b. Team Scoring: Any four contestants may join together to form a team, assuming a common name. Each member of the winning team will receive an award, regardless of his own individual standing. It is preferable, but not necessary, that teams represent a specific city, state, section, or club. All teams must be entered by October 20, 1937. A schedule will be arranged and one team will compete against only one other opponent in each semi-weekly competition. The semi-weekly winners will be determined by adding the totals of all four members of the team and matching the score against that of the opposing team. The team having the best won and lost record at the close of the contest will be declared winner. In case of a tie, the team with the highest scoring average will receive the award. The same set of 10 reports will count as the contestant's individual score as well as his team score. Only one set of 10 reports can be submitted per semi-weekly competition, and no station may be reported more than once during the same semi-weekly period of competition.

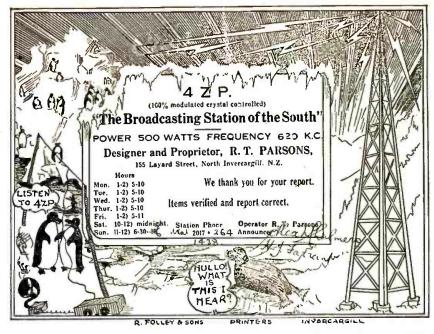
5. Time: The contest opens November 7, 1937 and will close at midnight, April 24, 1938. At the end of each week the contestant must prepare his 20 reports and have them in the mails not later than the following Tuesday at midnight local time.

6. Judge: Any controversies that may arise during the contest will be settled by the only judge in the contest, the Chief Night Owl—Ray La Rocque, whose decisions in all cases will be final.

7. Awards: These will be announced by AWR at a later date.

8. Exceptions, Penalties, and Bonuses: A person unable to compile 10 reports in one period of competition (Sunday through Wednesday, or Thursday through Saturday) may submit as many stations as possible. His score will then be divided by 10 just as though he had submitted his 10 reports, thus considerably decreasing his average.

A bonus to the extent of twice the ac-



Kia Ora, of New Zealand, sent us this 4ZP sample veri. Station slogan is "The Voice of Southland." Signature tune is "Back Again," by Jack Hylton's Orchestra

tual points scored will be awarded for every report on a program listed in AWR'S Time Table of DX Programs. As last year a penalty of twice the amount originally scored will be deducted for every report found to be incorrect after checking with the station.

ALL-WAVE RADIO'S

Time Table of DX Programs

(All schedules given in Eastern Standard Time)

Specials

FRIDAY MORNING, OCT. 1
WTOC Savannah, Ga. 1260 kc. 3:00-4:00
SUNDAY MORNING, OCT. 3
WJBO Baton Rouge, La. 1120 kc. 2:00-4:00
THURSDAY MORNING, OCT. 14
WHIS Bluefield, W. Va. 1410 kc. 2:00-3:30

WLLH Lowell, Mass. 2:30-3:30 1370 kc. 1:45-2:00 SUNDAY MORNING, Oct. 24

WJBO Baton Rouge, La. 1120 kc. 2:00-4:00

FRIDAY MORNING, OCT. 29
WLLH Lowell, Mass. 1370 kc. 1:00-1:15

MONDAY MORNING, Nov. 1 WTOC Savannah, Ga. 1260 kc. 3:00-4:00

Regulars

EVERY SATURDAY MORNING
KRLC Lewiston, Idaho 1390 kc.
3:00-4:00

Watch for XED, Guadalajara, Mexico, on 1160 kc., from 1-3 a.m. Date not given, but will probably be either Saturday or Sunday mornings.

With the Night Owls

A department comprising excerpts of general interest from letters received from fellow Night Owls or from the broadcasters: John R. Griggs, Continuity Editor, XEMO, San Diego, Calif.: "New activity in this area now. 150 kw. transmitter is planned and now under construction at Rosarito Beach, Baja, California . . . about 16 miles south of Tiajuana. XELO is putting in a 50-kw. rig at Tiajuana. Both are expected to be on the air in about two months. Call letters for the Rosarito station not known as yet. XEAC is on 980 kc. now with about 1000 watts."

Clemente Serna Martinez, Agent—XET, Monterrey, Mexico: "We are glad to inform you that we are now broadcasting from 8 a. m., to 8 p. m., with 500 watts and from 8 p. m. on with a power of 5000 watts. Very soon we shall be transmitting on short waves."

Mario E. Bozzano, Station XED, Guadalajara, Mexico: "This station transmits on two frequencies simultaneously: XED and XEDQ broadcasting from noon to 4:30 p. m., and from 7 p. m. to midnight. Station XED transmits with a power of 2500 watts on 1160 kc."

Harry Snyder, Trenton, N. J.: "I wonder if it would not be possible for the contestants of last season's contest to form a small correspondence club. I'd like those interested to write to me at Rt. No. 53, P. O., Trenton, N. J."

Henry Guerrero, Station XEB, Mexico City, Mexico: "We fully authorize you to declare in any of your articles that we will answer all reports sent to us accompanied by an International Reply Coupon."

Clarence L. Poe, Memphis, Tenn.: "I have a report of a station change: The

call of station WNBR of this city has been changed to WMPS."

Kilocycling Around

Another confusing situation has arisen among the broadcasting stations of Cuba just as we were beginning to think that we had things fairly well straightened out. A few months ago the Cuban government released information regarding a few frequency changes in order to make use of the vacancy left on 850 kc. by the deletion of CMCN. One of these changes was a grant made to CMBC to change to 850 kc.—the change to take place as soon as they (CMBC) could secure the proper crystal to insure frequency stabilization. Several months have elapsed and a new station has made its appearance in Havana, utilizing 850 kc. The new station, CMCM, "La voz del 4 de septiembre", has a strong signal and surely must be using about 500 watts. We wonder now whether the occurrence of this new station cancels the CMBC grant and all the other grants relating to it, or-well, we wonder! And we'll just have to keep wondering till some definite word comes out of Cuba or till the stations themselves give us the inside information on what's what . . Make it your business, Night Owls, to get one of XEMO's new cards next season. Printed and handsomely decorated in bright green, the card will do justice to any DXer's collection . . . WPRP, "Radio Ponce," Ponce, Puerto Rico, now has some very distinctive veri cards ready for use and will soon release a DX schedule for next season. The 100-watt Puerto Rican has been reported ten times in New Zealand! . . XED, Guadalajara, Mexico, informs that they intend to conduct their first DX program in October from 1-3 a. m., but neglect to specify any date. Perhaps it's to be a daily feature-anyhow we suggest watching for them on 1160 kc.

CMHJ's popular DX announcer, Enrique Hidalgo, who walked away with second prize in the last AWR contest, has turned sports commentator. On the occasion of the National Junior Regatta, held in Cienfuegos Bay, Night Owl Hidalgo did a very creditable job of describing the event for the local CMHJ. Candid shot of broadcast appeared on contents page of September All-Wave Radio.

Cheers and Jeers

Three cheers to XET—"El Pregonero del Norte"—Monterrey, Mexico. This station, in the opinion of the Mexican people and the Mexican press, is the number one broadcaster outside of the capital city. XET's high reputation has been gained through its great supply of talent and its features of classical music and high quality dance programs. Being located in the border region of Mexico (Continued on page 560)

ALL-WAVE RADIO'S DX FORECAST FOR OCTOBER

XE-

EASTERN NORTH AMERICA

General Forecast: Static should be declining to a point where DX signals should be audible on favorable conditions. Latin Americans should be very good. Europeans may begin to break through near the end of the month in favorable localities. The stronger trans-pacific stations may begin to show up also in favorable localities.

Call
Rennes
25th-31st, 1-1:30 a.m. R4. This station, the most consistent European, should be the first one heard. Their schedule does not begin till 2:00 a.m. which is too late to be heard at this point in the season, but occasionally a program test is conducted before commencing regular broadcasting.

Radio 25th-31st, 1-1:30 a.m. R4.
Normandie Nearly as consistent as Rennes.
See particulars regarding Rennes schedule which also affect Radio Normandie.

3 YA
720 kc.

15th-30th, 4-6 a.m. R3. Only those in very favorable location for N. Z. reception need expect to hear anything from this part of the world so early in the season.

4YA
790 kc.
15th-30th, 4-6 a.m. R4. Same
as above but a little easier to
hear—just a little!

LR—

1st-31st 7-10 p.m. R8. The following Argentines can be heard best at this hour some of them even later: LR1 (1070), LR5 (830), LR6 (870), LS2 (1190) and perhaps LRA (750), a new one. All these, of course, are subject to interference from any powerful locals which may be nearby.

YV5RA 1st-31st, 7-10 p.m. R6. This one comes through when XEAW is weak (if there is such a time).

YV5RQ
882 kc.

1st-31st, 7-12 p.m. R6. A new
Venezuelan which was heard
occasionally last season. Interference will be from CMQ
and CRCO.

HJ1ABR
1400 kc.

1st-31st, 7 p.m.-1 a.m. R7. This one can often be heard signing off just after the locals have signed—and less frequently coming through the locals. Slogan "Radio Philco" and relays HJ1ABP.

CMQ 1st-31st, sunset till 1 a.m. R9. The strongest Latin American. 880 kc. Other Cubans which should be heard with varying strength till around midnight are CMX (920), CMBS (770), CMCF (815), CMBY (970), CMCJ (1110), CMCO (1200), CMBC (630?), CMCM (850).

XEW
1st-31st, 1-1:15 a.m. R8.
Chimes very frequent. Slogan
"Voice of Latin America."
Heard earlier in evening but
is best after locals sign off.

1st-31st, 12-2 a.m. R4-9. The powerful border broadcasters are heard consistently with R9 signals and can hardly be considered DX. Other than these, the following should be good DX targets in Mexico: XEP (1160), XEK (990), XEMO (860), XET (690), XEU (1010). All Mexicans broadcast late and many more may be picked up after midnight.

XEFO 1st-31st, 1-2 a.m. R9. Daily 940 kc. program in English for American listeners.

TGW 3rd, 10th, 17th, 24th, 31st; 12-6
1210 kc. a.m. R7. Regular Sunday
morning DX program for
America.

TIPG 1st-31st, 7-12 p.m. R5. A good catch. Requires a selective receiver set and much patience.

HIX 1st-31st, 7-9 p.m. R6. Some-800 kc. times breaks through the locals, but is more often heard on DX programs. Watch timetable.

WKAQ 1st-31st, 7-8 p.m. R7. Can be heard just around sunset before locals get too strong.

WESTERN NORTH AMERICA

General Forecast: The season for trans-Pacifics is just beginning. Good reception may be experienced from the more powerful broadcasters. Latin Americans are not so easily heard as in the east—with the exception of Mexicans. European reception nil on west coast in October.

Call
PYA

1st-31st, 3-7 a.m. R6. The following New Zealanders should be heard varying in strength according to the following order. Strongest listed first: 4YA (790), 3YA (720), 1YA (650), and 2YA (570).

Austl.

1st-31st, 3-7 a.m. R6. Following is a list of stations in Australia which should be heard well in October. 4QN (600), 5CK (640), 2CO (670), 2NR (700), 7NT (710), 2BL (740), 3LO (770), 3GI (830), 4BC (1120), 4AK (1220).

CMQ 1st-31st, 11 p.m.-1 a.m. R8. 880 kc. Should be heard often, especially during last hour.

CM— 1st-31st, 10-12 p.m. (or later)
R5-7. Cubans are hard to hear on west coast. Only the following may be depended upon: CMX (920), and CMCF (815).

XE— 1st-31st, sunset till 2 a.m. or later. R7-9. Mexicans very easily heard in the west All those listed in Eastern list plus XEAC (980), XEOK (760), and XEAO (660).

TGW Same as East forecast.

1210 kc. Same as East forecast but with
LR— a little decrease in maximum
signal.

Channel Echoes

By ZEH BOUCK

THE stench from these radiodors is becoming so bad that they demand an immediate airing-so we'll start out with them. John E. Owens, of Tacoma, Washington, while he doesn't rate the free subscription for the radiodor of the month, nominates the news broadcasts— or perhaps bullet-ins is the better word-on the Sino-Jap situation over JZK and JZJ. According to Japan -as Owens reports it—the entire Mongolian race has been made over into chopsuey without so much as a Japanese casualty. Owens sends us his personal OSL card with the background pretty well plastered with other QSLs-and AWR.

W. A. Darr, Jr., of Kansas City, Mo., comes through with the following: "How did you like Clem McCarthy's cute talk with Edwin C. Hill on all we owe to Buick between rounds of the Braddock-Louis fight? That ought to get the radiodor corsage of onions!" (We expect to get around to Clem McCarthy a little later on.—Z. B.)

Continues radio stench sleuth Darr: "My nomination for the prize of the month goes to WDAF, Kansas City. After spending five minutes before the fight telling how good WDAF was to bring us the fracas, and how the commercial programs would be on afterwards, the brilliant control man at WDAF, when the NBC boys announced that Louis was returning to his dressing room, cut the network off and gave us Easy Aces. Then they switched us back to Braddock's room and when the NBC lads started for Louis's room, they put on another transcribed 'feature,' 'Musical Moments.' I ask you, doesn't that rate the spray of garlic?"

Samuel Brodsky, RSSL Station W4H22, of New York City, nominates the Gang Busters program, sponsored by Palmolive. We agree with him that they don't come much worse—but we copped the prize on that as our own nomination some months back.

Another RSSLer—W16S4, of Houston, Texas, dislikes the odor of KPRC for throwing in plugs any old place whatsoever, regardless of chimes or

RADIODIFEROUS . . . THE FCC AND NOISE . . . A DECLINE IN BROWN BOMBING . . .

regulation station announcements.

However, the radiodor of the month is submitted by Anthony C. Tarr, of Seattle, Washington,—and to him goes the free subscription. It is typical of the stench that infests the commercial air channels.

"I am writing concerning the baseball broadcasts sponsored by General Mills, Inc., makers of 'Wheaties.' This refers to the Pacific Coast in general and to station KIRO in Seattle in particular. The way they insert their advertising plugs into the game is absolutely revolting. Scarcely a play goes by without the listeners being reminded of how closely it ties up with Wheaties. For instance—

"'He missed the ball! Well you'll be missing something too if you don't have Wheaties for breakfast tomorrow morning.-It's a double play, just like Wheaties. They're a double play every time. They taste good and they're good for you!-He's arguing with the umpire, and from the language he's using, I don't think he is asking him to join him in a bowl of Wheaties.-He picked off that fly ball as easily as picking Wheaties off your grocer's shelf .- Judging by the rally they're putting on, the coach must have fed the boys Wheaties between innings.-He didn't get a hit with four times at bat. Guess he didn't have Wheaties for breakfast this morning!'

"We simply can't enjoy the broadcast because we're all jittery waiting for the next plug to be slipped in. Advertising between the innings isn't so bad and Lord knows we get enough of that but not after each play. Besides that, they endeavor to give one the impression that all the best players owe their success to eating Wheaties regularly—'with plenty of milk or cream, sugar, and some kind of fruit'!"

our Personal recommendation as radiodor would be that classic favorite One Man's Family—because of the poor grammar which Carlton Morse writes into the script. That Ann should get her nominatives and objectives mixed up is understandable. Anybody who could write such an atrocious song as "Love in My Heart" (or whatever the name is) could hardly be expected to do much better with the Queen's English. And Clifford Barber, who is stupid enough to fall in love with her, necessarily finds himself in the same category. However, why Claudia (unless it's because she's Clifford's twin) should say "Is it the sun or is it me?" is beyond us-and certainly there is no excuse for Paul, the author and intelligentsia of the Barber tribe, pulling the awful solecisms he does. Either the radio audience is being talked down to-or the inclusion is accidental. If the former, it is a sorry prostitution of the subtle educational possibilities of radio broadcasting-if the latter it is a sad commentary on the quality of those who prepare our radio scripts, who rehearse them, who censor them, who direct them and who speak the lines.

Which reminds us that Carlton Morse has himself in a jam in reference to this mysterious infant David whom Paul's inamorata, the Spencer Gal, brought

(Continued on page 559)



The Mystery Listener . . . who is he?
. . . what's the story behind the photo?
. . . we don't know.

OCTOBER, 1937.

RADIO SIGNAL SURVEY LEAGUE NEWS

THE R. S. S. L. membership is increasing at a good rate, so we should be able to look forward to a greater and more extensive activity this season. Some areas are still weak in membership, but this situation is rapidly taking care of itself.

Foreign enrollments are also on the

increase, with England well out in front. Our English members have enthusiasm and initiative to spare, and we venture to say that they will prove themselves to be indispensable in League activities.

Mr. Arthur A. Uppington, Station G20, of Bristol, England, sent us a typical British listener's signal report card, which we are reproducing here. It is standard for members of the Bristol Listeners Club, of which Mr. Uppington is Honorary Secretary.

Intercommunication

League activities have spread so far afield that it has become necessary to consider the problem of proper contact between members and headquarters. The situation can be handled locally through the medium of ALL-WAVE RADIO and our Sectional Managers, but proper contact with foreign members has not been established. For the present we are sending survey notifications to foreign Sectional Managers through the mails, but even this is a slow method.

The Directors have considered the problem, and have come to the conclusion that present methods of notification should be supplemented both locally and abroad by communication via amateur radio in all instances where government regulations permit. This method of communication both to and from headquarters, and maintained in all parts of the world, would do much toward improving and simplifying survey activi-

The Board of Directors has drawn up a set of proposals for submission to members for their approval. The Communication Plan will be put into effect if the majority opinion is in its favor. Read the following proposals and state your opinion on a postcard, together with any suggestions you may have bearing on the plan.

(1) It is proposed that the R.S.S.L. enlist the services of a group of amateur radio stations, widely separated geographically, for the transmission by c.w. and/or phone, signal survey data and other League notifications, said transmissions to be directed to predetermined amateur receiving points to conform with the regulations of the Federal Communications Commission.

(2) That the locations of said amateur stations, the transmission frequencies employed, and the time schedules selected shall be such that all parts of the world may be reached.

(3) That such stations enlisted shall be officially recognized by the League, and the calls of these stations, their operating frequencies, and their fixed schedules be published in ALI.-WAVE RADIO each month for

(4) That each R.S.S.L. member, or a group in one locality, attempt to enlist the services of a local amateur to (a) handle member traffic directed to headquarters

NEW R.S.S.L. MEMBERS

CALIFORNIA Marquis A. Herrell. Beverly Hills—W29M24 Pat Crichton, Carmel—W31K2 Jettie B. Hill, Jr., Eureka—W31G1 Frank A. Law, Loomis—W30J5 Melvin James Dilbeck, Pasadena—W29M23 Dudley W. Meakin, Vancouver, B. C.—VE29A5 John R. Todd, Peterborough, Ontario—VE6F2 Alvin Bergwest, Sudbury, Ontario—VE8D2 Henry Seymour Davies, Sudbury, Ontario— VE8D2 Henry S VE8D1 COLORADO Karl F. Rayburn, Steamboat Springs-W22J1 CONNECTICUT Edward Revell, Bethel-W4G19
Edward F. Reed, Noank-W3G25 Richard Booth, Accrington, Lancashire—G22
Norman Moorcroft, Bolton, Lancashire—G23
George Walker, Bradford, Yorkshire—G16
Arthur A. Uppington, Bristol, 2.—G20
Conrad George Tilly, Bristol, 6.—G12
Dan Mason Gledhill, Devon—G5
William James Colclough, Ealing, London
W13—G7
Henry Alfred Major, London—G19
Eric Penrose, London—G4
George Hare, Leadenham, Lincolnshire—G13
Albert E. Rose, Long Eaton, Notts—G11
John Rosevere Hodgkyns, London—G17
Charles Leslie Towers, Morpeth, Northumber-land—G9
Claude George Jones, Portsmouth, Hants—G21
Geoffrey Roland Diaper, Sudbury, Suffolk—
G10 G10
Leslie Wilfred Orton, Uxbridge—G15
Eileen Gething Harris, Uxbridge—G14
Joseph Stephen Gingell, Village, Derbyshire
G6 Frank Whitfield, Widnes, Lancashire-G18 FLORIDA James Young, Tampa-W7T2 ICELAND Arni Sigurdsson, Reykjavik,-TF1 Alton J. Daley, Lewiston,-W26C5 R. Baker Young, Parma-W27F1 Robert C. Huber, Belleville—W13L8
Frank Anzalone, Chicago—W11J4
R. G. Behrens, Chicago—W11H39
Edward Kulwitz. Chicago—W11H42
Bernard John Ponatoski, Chicago—W11H40
Edwin Prond, Chicago—W11H43
Luther Schnake, Des Plaines—W11H41
Cyrus B. Mill, Kenilworth—W12H5
Frank Meier Stevenson, Vandalia—W12K3
Robert L. Stevenson, Vandalia—W12K4 INDIANA Jack S. Campbell, Covington-W1116 Zane E. Sprague, Covington-W11115 Iowa

Bertram Boss, Jr., Marcus-W16H1

Louis Frenkel, Jr., Baltimore—W5J14 Howard Keilholtz. Baltimore—W5J13 Homer B. Peacock, Cumberland—W6J3

MASSACHUSETTS
Edward Lendzioszek, East Hampton—W4F12
Albion Saville, East Hampton—W3F54.

Chairles Guada, Grosse Point Park-W9G15

Eugene L. Beebee, Jackson-W10H6 John L. Millard, Jackson-W10H7 Ellis J. Bird, Kalamazoo-W10H5 MINNESOTA Frank Sterle, Jr., Wilpen-W14D1 Missouri Charles Perry Towson, Boonville-W14K2 Mississippi Lunceford Pierce Gillentine, Jr., Lake Cor-morant—W12N2. NEVADA Jack Scott, Carson City-W29J2 New Jersey
Theophilis Alpheaus Nickles, Elizabeth—W4H
136
Frank H. Koble. Garfield—W4H138
James Walter Stevenson, Jr., Hackensack—
W4H134 W4H134
Robert Eldrege, Ir., Irvington—W4H139.
Klaus Schmidt, Kenilworth—W4H137
Joseph B. Cristoph, Maplewood—W4H133.
Joseph Fucetola, Jr., Newark—W4H135. Joseph Fucetola, Jr., Newark—W4H133.

New York
Robert R. Cammann, Baldwin—W4H132
Herhert S. Handler, Baldwin—W4H128
Lionel Feldheim, Howard Beach—W4H131.
Edward Frederick Shirley, Jamestown—W7G10
Frank H. Brenneman, Rochester—W6F3
Harold Irving Tucker, West Point—W4G20
Hugh W. Caulkins, New York City—W4H129 Onto
Vernon Medill, Cincinnati—W10K12
William A. Oker, Cincinnati—W10K9
George Schwartz, Cincinnati—W10K10
John Schwartz, Cincinnati—W10K11
Philip C. Underwood, Cincinnati—W10I
John J. Dezina, Cleveland—W8H24 OREGON
Don Smith. Jr., Salem—W3E7
Ralph Smith, Salent—W30D4
Bill King, Silverton—W30D3 Pennsylvania
William K. McAleer, Bellevue, Pittsburgh—
W7J16
George C. Starry, Derry — W7112
Stanley Brus, No. Braddock—W7J14
Frank J. Schrameyer, Philadephia, W4H130
Paul Stochr, Pittsburgh—W7J13
Leo B. Madden, Jr., Pittsburgh—W7J15 SCOTLAND
Walter Abbey Anderson, Selkirk—G8 SOUTH CAROLINA
John L. Anderson. Charleston—W6P1
T. A. Able, Jr., Abbeville—W8N3
Leonard Moore, Greenville—W8N2 Sweden Ingvar Gullberg, Hedemora, Dalecarlia-SM1 Tennessee Newton T. Hammet, Memphis-W12N1. VERMONT Robert E. DeCelle, St. Albans-W4E10 VIRGINIA
Wm. E. Sampson. Jr., Richmond—W5K2
Harold Tear, Roamoke—W7L2
WEST VIRGINIA
Millard Fortner, Ceredo—W8K2
Virda L. Hiles, Nellis—W8K1. Virda L. Aires, Wisconsin Philip John Sharrow. Columbus—W12G9. Adin Randall, Jr., Eau Claire—W15F2 Charles Peter Ackermann, Milwaukee—W12G11 Jerry E. Behagen, Milwaukee—W12G8 Ralph Harold Liedtke, Milwaugee—W12G12 J. W. Senecal, Wauwatosa—W12G10

the convenience of R.S.S.L. members.

MARYLAND

- (b) to function as a League network station for both direct and relay traffic, and
 (c) to maintain schedules with foreign amateur radio stations regularly handling League traffic between foreign members and headquarters.
- (5) That the calls, type of emission, operating frequencies, and working schedules of such network stations be published in ALL-WAVE RADIO, and copies of such lists sent to each amateur in the network.
- (6) That a standardized and abbreviated form of signal report be devised for use when such data is sent to headquarters via amateur radio.
- (7) That League members discuss the Communications Plan with amateurs in their locality with the purpose of determining their opinions of the proposal and their willingness to offer their services.
- (8) That League members who are licensed amateurs discuss the proposal with other amateurs with the thought in mind of developing a satisfactory communication network.

Official Survey No. 3

The opening signal survey for this season is to be conducted for the Special Emergency Station WANC, of Ira Lou Spring Post No. 149 of the American Legion, at Jamestown, N. Y. The request was made by Fred P. Rogers, Post Mobilization Officer, and Chief of the Emergency Unit.

WANC is the only Emergency Station owned by a private disaster relief organization. The equipment is installed in a house trailer and a gasoline-driven a.c. generator supplies emergency power. Transmitter power is low—12.5 watts phone and 50 watts c.w.—and for this reason it is desirable to determine what areas can be effectively covered.

During the recent flood, WANC, together with men, supplies and equipment, was sent to North Vernon, Indiana, where it did service at Headquarters of the 76th Brigade Indiana National Guard.

WANC will conduct transmission tests each Monday night from 8 to 10 p.m., eastern standard time, on a frequency of 2726 kilocycles. Phone will be used. Reports from all R. S. S. L. members will be appreciated, but reports from the eastern states will be of particular value. The transmission tests will continue indefinitely, but members are requested to send reports to their Sectional Managers as soon as they are reasonably complete.

Australian BCB Survey

A survey is to be conducted next month on the signals from station 2NZ, Inverell, N.S.W., Australia. The test program will run from 4 to 5 a.m., eastern standard time. The frequency of the station is 1170 kc. and its power 2 kw.

It is an early hour for most members in the U. S. but separate reports sent direct to the station and coinciding with the



A typical British S.W.L. card-in British colors.

program log will be verified. These reports should be addressed to Station 2NZ, P.O. Box 3, Inverell, N.S.W., Australia. Send your standard reports along to your Sectional Manager so that he can forward them to headquarters for field pattern analysis.

Station Interference Surveys

Members are requested to continue reporting on cases of station interference in the short-wave broadcast bands. These reports should be forwarded to the Sectional Managers. The League intends doing everything in its power to induce stations to alter frequency or cooperate on time schedules when cases of actual interference have been fully substantiated. So do your part in helping to clear these channels of QRM.

Include in your report the calls of the stations in interference with each other, their advertised frequencies, the time the interference was noted, and the extent of the interference.

Noise Surveys

The League has laid a preliminary groundwork for attacking the subject of electrical interference to radio reception. However, this is a problem of international interest and has been given consideration by committees formed for the purpose of studying the situation from its various angles. It will be given an airing at the coming Cairo Conference, and until the reports of this Conference are made available, no definite program of attack can be formulated.

Nevertheless the prevailing opinion both here and abroad is that the problem of interference to radio reception must be approached from the point of view that the public as a whole may be served in the most efficient manner by cooperation among the various industries. It is felt that legislation should be deferred for the present.

As pointed out by the Federal Communications Commission, conditions vary so widely in different parts of the United States as to available signal strength, character of electrical services, including their proximity to radio receivers, as to make it impracticable to lay down hard and fast rules as to the signal strength to be protected or the noise levels to be tolerated.

Little can be done about noise interference from household electrical equipment unless the owner is willing to cooperate to the extent of purchasing a filter, or giving his permission to someone else to have a filter installed on the offending appliance.

Interference from power lines, street railways and industrial equipment is a different matter. If noise is traced to such sources, the company or companies owning the equipment will usually lend their cooperation in eliminating the trouble. But it is necessary first to establish the source of the noise. Proof is required before any representations can be made.

If there is a high noise level in your own location, it is best to determine first if the noise covers a considerable area. If it is restricted to your own immediate vicinity, its source is more than likely an oil burner, faulty house wiring, a loose contact in a light socket, or an electrical appliance such as a vacuum cleaner if the noise appears only at intervals. In such cases you have your own house or a neighbor to deal with.

Methods of eliminating such interference are covered in an article appearing elsewhere in this issue.

If you are reasonably assured, however, that the noise originates in a power (Continued on page 545)

FOREIGN BROADCAST STATIONS

LIST OF FOREIGN STATIONS OPERATING IN THE U. S. BROADCAST BAND

FIG VC		
510 KC	Hamar, Austria(9) Insbruck, Austria(9) Tartu, Estonia(7)	700 1000 500
520 KC	Ljubljna, Yugoslavia (7)	5000
RW34 530 KC	Ljubljna, Yugoslavia (7) Vipuri, Finland (7) Stalingrad, U.S.S.R. (2)	10000
I-1BZ	Wilno, Poland(6) Bolzano, Italy(6)	50000 10000
540 KC CJRM HAL	MOOSE JAW, SASK. Budapest, Hungary(6)	1000 120000
550 KC	Beremunster, Switz.(6)	100000
CFNB RW52 XEFC 2CR	Beremunster, Switz.(6) FREDERICKTON, N. B. Tchita, U.S.R.(6) MERIDA, MEXICO Cummock, Australia	500 20000 100 10000
ECO VC		100000
CMCK I-1PA	Athlone, Irish F. S.(5) Klapeida. Lithuania (5) HAVANA. CUBA Palermo, Italy Shinkyo. Manchuokuo Syktyvkar, U.S.S.R.(3) Gorki, U.S.S.R.(5) MEXICALI, MEXICO Shanghai, China	10000
I-1PA MTCY	Palermo, Italy Shinkyo, Manchuokuo	100000
RW41 RW42	Gorki, U.S.S.R.(5)	10000
XEAO XLHB ZUG	Shanghai, China Grahamstown, U. of So. Af.	45 10000
500 WG		
CB57	Magnitogorsk, U.S.S.R.(1) Stuttgart, Germany(4) Santiago, Chile Montevideo, Uruguay Tcheliabinsk, U.S.S.R.(7) San Jose, Costa Rica Wellington, N. Zealand Minding, Austl.	100000
CX-2 RW68	Montevideo, Uruguay Tcheliabinsk, U.S.S.R.(7)	1500
CB57 CX-2 RW68 TI5CV 2YA 6WA	Wellington, N. Zealand	60000
580 KC	Also County Fo (2)	(0000
CC58 CFPR CHRC CKCL CKUA JFCK PRB5 PRC3 PRC6 PRP66 PRP7 RW36	Alps-Grenoble, Fr. (3) Temuco, Chile PRINCE RUPERT, B. C. OUEBEC, P. Q. TORONTO, ONTARIO EDMONTON, ALBERTA Taichu, Formosa Franca, Brazil Pelotas, Brazil Piracecaba, Brazil Cruzeiro, Brazil Campos, Brazil Carpos, Brazil Archangel, U.S.S.R. (6) Shanghai, China Riga, Latvia (3) Horsham, Australia	500
CHRC CKCL	OUEBEC, P. O. TORONTO, ONTARIO	100
CKUA JFCK	EDMONTON, ALBERTA Taichu, Formosa	1000
PRC3	Pelotas, Brazil	250
PRG6 PRP7	Cruzeiro, Brazil Campos, Brazil	250 250
RW36 XOHA YLZ 3WV	Archangel, U.S.S.R.(6) Shanghai, China	250
3WV	Riga, Latvia (3) Horsham, Australia	10000
_	Vienna Ricamburg Aug (3)	100000
JOAK-1 LS-10 XHKB	Tokyo, Japan Buenos Aires, Argentina Tongchow, China Hobart, Australia	6000 100
7ZL	Hobart, Australia	1000
CFCF	MONTREAL, P. Q. VANCOUVER, B. C.	400
CMW CNR	HAVANA CIIRA	500 1400 2500
CFCF CJOR CMW CNR CRCW FJP FON JONG	Rabat, Morocco(1) WINDSOR, ONTARIO Noumea, New Caledonia ST. PIERRE & MIQ. IS	500 500
JONG JONG	Mivazaki, lanan	5. 250 500 25000
PRH2 RV/82 SBD	Porto Alegre, Brazil Frounze, U.S.S.R.(8) Sundsvall, Sweden(1) San Jose, Costa Rica	2500 10000
TIFA XMHA	San Jose, Costa Rica Shanghai, China	250
ZTC 4QN	Shanghai, China Cape Town, U. of So. Af. Clevedon, Australia	10000 7000
610 KC CX-4	Montevidço, Uruguay	1000
I-1FI JOJK RW18		00000
RW22	Firenze, Italy Kanazawa, Japan Pratigorsk, U.S.S.R. Oufa, U.S.S.R.(7) Oust-Abakansk, U.S.S.R.(7) Mourmansk, U.S.S.R. MEXICO CITY, MEX. MEXICO CITY, MEX. Tsunshi, China	10000 10000) 2500
RW50 RW79 XEXM	Mourmansk, U.S.S.R. MEXICO CITY, MEX.	10000
XEYO		
2FC 620 KC	Sydney, Australia	3500
三	Brussels, Belgium Cairo, Egypt	1500 20000

THE stations in the accompanying list are grouped in channels of 10 kilocycles separation for the convenience of listeners accustomed to the U.S. system of station frequency allocation. Some countries have stations operating on odd or split frequencies. To find the exact frequency of these stations simply add the number in parentheses following the location to the frequency shown above it. Thus, at the beginning of the list, under 510 kc., the frequency of the station at Hamar, Austria, is 519 kc.

Canadian, Mexican, Cuban, and other nearby stations, have their location printed in capital letters for the sake of ease in picking them out of the list.

The numerals to the right of each station indicate the power of the station in watts.

CB62 CT1AA LKK LV3 RW31 TTPG XHHK 4ZP	Santiago, Chile Lisbon, Portugal(9) Kristianssand, Norway Cordoba, Argentina Ivanovo, U.S.S.R. San Jose, Costa Rica(5) Shanghai, China Invercargill, N. Z.	20000 1000 20000 20000 2000 10000 1000 1000 450
530 KC CA63 CFCY CFCY CJRC CKOV JOKK LS3 OKP RW28 RW32 RW32 RW84 XEZ YNPR	Iquiqua, Chile CHATHAM, ONTARIO CHARLOTTET'N, P.E.I. WINNIPEG, MAN. KELOWNA, B. C. Okayama, Japan Buenos Aires, Argentina Praha, Czechoslovakia Vladivostok, U.S.S.R.(5) Vladivostok, U.S.S.R.(5) Oust-Abansk, U.S.S.R.(5) MERIDA, MEXICO Managua, Nicaragua McIbourne, Australia	250 1000 1000 500 100 500 120000 12000 12000 1200 500 4500
CB64 CC64 CMK JODG LU-12 LV-12 RW29 RW56 XEBX ZTJ 5CK	Shanghai, China Lyons, France(8) Vina del Mar, Chile Concepcion, Chile HAVANA, CUBA Hamamatsu, Japan Rio Gallegos, Arg. Tucuman, Argentina Petrozavodsk, U.S.S.R.(8) Penza, U.S.S.R. SABINAS, MEXICO Johannesburg, So. Af.(5) Crystal Brook, Austl.	100 90000 1000 3000 500 1000 2500 10000 1200 250 10000 7500
650 KC		
CX-6 JOUK TIGP 1-YA	Montevideo, Uruguay Akita, Japan San Jose, Costa Rica Auckland, New Zealand	
660 KC	Toward on This design	20000
RW38 XEAL XGOA	Jerusalem, Palestine(9) Moorside Edge, Gr. Brit (8) Alexandrovsk. U.S.S.R. (2) MEXICO CITY, MEXIC Nanking, China Dubbo. Austl.	20000 70000 2000 0 1000 75000

	670 VC		
	670 KC	Sottens, Switzerland (7)	100000
	LS4 MTEV	Buenos Aires, Argentina Harbin Manchuckuo	7000
	MTFY PRA7 PRE6 PRG5	Ribeirao Preto, Brazil	1500
	PRG5 RW23	Santos, Brazil Groznyl, U.S.S.R.(6)	750
	VOWR 2CO	Sottens, Switzerland (7) Matsue, Japan Buenos Aires, Argentina Harbin, Manchuokuo Ribeirao Preto, Brazil Nictheroy, Brazil Santos, Brazil Groznyl, U.S.R.(6) S. JOHNS, NFLD.(5) Corowa, Australia	500 1000
	680 KC	Palgrada Vugoslavia(6)	2800
		Salisbury, So. Rhodesia(1)	1500
	CB68 CMCG CW27	HAVANA, CUBA Salto, Uruguay	1000
	HJN IOVK	Bogota, Colombia Hakodate, Japan	1000
	CW27 HJN JOVK LU4 RDN RW17 RW27 RW26 RW71 RW71	Comodoro Rivadavia, Arg. San Salvador, Salvador	500 500
	RW17 RW27	Kazan, U.S.S.R.(6) Makhatch, U.S.S.R.(9)	10000
	RW46 RW71	Petropavlovsk, U.S.S.R.(6)	1200
	VAS	Belgrade, Yugoslavia(6) Salisbury, So. Rhodesia(1) Valparaiso, Chile HAVANA, CUBA Salto, Uruguay Bogota, Colombia Hakodate, Japan Comodoro Rivadavia, Arg. San Salvador, Salvador Kazan, U.S.S.R.(6) Makhatch, U.S.S.R.(9) Karaganda, U.S.S.R.(6) Teheboksary, U.S.S.R. GLACE BAY, N. S.	2000
			120000
	CX-8	Paris FPTT, France(5) TORONTO, ONTARIO CALGARY, ALBERTA Montevideo, Uruguay	10000
	JOBK-1	Osaka, Japan	10000
	PRA6	Sao Paulo, Brazil	5000
	XET	Montevideo, Uruguay Osaka, Japan Mendoza, Argentina Sao Paulo, Brazil San Jose, Costa Rica MONTERREY, MEX. Perth, Australia	500 3500
	TOO VC		
	Joce	Malmberget, Sweden (4) Asahigawa, Japan Elista, U.S.S.R. (4) Stockholm, Sweden Colombo, Ceylon Shanghai, China Villarica, Paraguay Lawrence, Australia	306
	JOCG RW48 SBA VPR	Stockholm, Sweden Colombo Cevlon	55000
	VPB XMHC ZP15	Shanghai, China Villarica, Paraguay	500 1000
	2NR	Lawrence, Australia	7000
	710 KC I-1RO IODK-1	Rome, Italy(3)	120000
	LS-1 RW16	Buenos Aires, Argentina Samara, U.S.S.R.	5000 10000
	JODK-1 LS-1 RW16 XGML XGOS	Rome, Italy(3) Keijo, Korea Buenos Aires. Argentina Samara, U.S.S.R. Kashing, China(4) Chunking, China(1)	7.5 1000
ı	720 KC	Kashing, China(4) Chunking, China(1) Kochi, Japan Tainan, Formosa Bergen, Norway Frederikstad, Norway Rio de Janeiro, Brazil Kiev, U.S.S.R.(2) MONTERREY, MEX. MEXICO CITY, MEX. Shanghai, China Shanghai, China Christchurch, N. Z. Kalgoorlie, Austl.	500
	JFBK LKB	Tainan, Formosa Bergen, Norway	1000
	LKF PRA3	Frederikstad, Norway Rio de Janeiro, Brazil	500 1000 1000 1000 1500 36000 100
	RW9 XEH	MONTERREY, MEX.	36000 100 1000
	XEN	MEXICO CITY, MEX. Shanghai, China	1000
	3YA	Christchurch, N. Z.	50 10000 2000
	730 KC		2000
		Assiut, Egypt(1) Tallinn, Estonia(1)	100 50000
l	CB73 CFPL	LONDON, ONTARIO	1000
ı	CB/3 CFPL CJCA CKAC CKPR CX10 EAJ2 EAJ3 JOCK-1	MONTREAL, P. Q.	1000 5000
Į	CKPR CX10	Montevideo. Uruguay	1000
	EAJS LOCK-1	Seville, Spain(1)	5500
	RW65	EDMONTON, ALTA. MONTREAL, P. Q. FORT WILLIAMS, ONT Montevideo. Uruguay Madrid, Spain(1) Seville, Spain(1) Nagoya, Japan San Juan, Argentina Saransk, U.S.S.R.(4) San Jose, Costa Rica PIEDRAS NEGRAS, MX Wuchow. China	1000
	TIGH	San Jose, Costa Rica PIEDRAS NEGRAS, MX	1000
	X HGS 5CL	Wuchow, China Adelaide, Australia	2000
	740 KC	Marseilles, France(9)	100000
	=	Marseilles, France(9) Munich, Germany Pori, Finland(9)	100000 100000 1000
	JOSK RW64	Kokura, Japan	1000
	XHHB	Shanghai, China	10000
	2BL 750 KC	Sydney, Australia	3000
1		Katowice Poland(0)	12000

Katowice, Poland(8)

CMCW HS7PJ LRA	Maritzburg, U. of So. Af. 10000 HAVANA, CUBA 150 Bangkok, Siam 10000 Buenos Aires, Argentina 10000 T'ung Hsien, China 20 Urdjomikidze, U.S.S.R.(2) 10000 San Jose, Costa Rica 15	CMCM CX-16 EAJ3	HAVANA, CUBA 250 10000	VUG XEBH 3UZ	Delhi, India(3) HERMOSILLO, MEX. Melbourne. Australia	1000 500 650
LUHO RW64	T'ung Hsien, China 20 Urdjomikidze, U.S.S.R.(2) 10000	HI4V HSPJ JBCK	Bangkok, Siam(6) 1500 Seishin, Korea 10000	940 KC	Algiers, Algeria(1)	12000
TIRM XEAM	MATAMOROS, MEX. 25	LKA	Aalesund, Norway 350 Bodo, Norway 10000	JOBK-2 PRF4	Osaka, Japan Rio de Janeiro, Brazil Gotebers, Sweden(1) ST. JOHNS, NFLD. MEXICO CITY, MEX. MEXICO CITY, MEX. Tribus China	10000 10000
X GOK X Q K B	Canton, China 1000 Tientsin, China 150 Durban, U. of So. Af. 1500	LKS LKP	Stravangu, Norway 1000 Parsgrund, Norway	SBB	Goteberg, Sweden(1) ST. JOHNS, NFLD.	10000
ZTD 7NT	Durban, U. of So. Af. 1500 Kelso, Australia 7000	OAX4A RW73	Lima, Peru 10000 Simferopal, U.S.S.R.(9) 10000		MEXICO CITY, MEX. MEXICO CITY, MEX.	5000 500
760 KC	Burghead, Gr. Britain(7) 60000	VO7LO VUB	Nairobi, Kenya (8) 600 Bombay, India (5) 2000 Hongchow, China 100	XHHE	Shanghai, China_	500 100 250
CB76	Westerglen, Gr. Britain(7) 70009 Valparaiso, Chile 10000	XLIQ XQHB 5RM	Shanghai, China 100 Renmark, Australia 1000	3ZR 950 KC	Greymouth, N. Z.	230
CMHX JOAK RW78	CIENFUEGOS, CUBA 200 Dairen, Manchuokuo 1000	860 KC	Pozan, Poland(8) 16000	_	Breslau, Germany Poste Parisien, Fr. (9)	100000
XEOK XLHI	Dairen, Manchuokuo 1000 Ijevsk, U.S.S.R.(7) 200 TIAJUANA, MEXICO 200 Shanghai China	— Н]ЗАВС	Radio Agen, Paris 15000 Bogota, Colombia 25	Cloc	Poste Parisien. Fr.(9) LETHBRIDGE, ALTA. HAVANA, CUBA	100 250
XLHJ 2Y B	Shanghai, China 7.5 Shanghai, China 100 New Plymouth, N. Z. 100	PRA3 TIVL	Rio de Janeiro, Brazil 2500	CRCS JOOG	CHICOUTIMI, P. Q. Oibihiro, Japan	100 500
770 KC		XEMO XENC	San Jose, Costa Rica 30 TIAJUANA, MEXICO 5000 MEXICO CITY, MEX. 50		Buenos Aires. Argentina Gomel, U.S.S.R.(9) Gomel, U.S.S.R.(9)	31000 1000
CMBS CX12	Toulouse, France(6) 120000 HAVANA, CUBA 150	XHHD 4AY	Shanghai, China 50 Ayr, Australia 100	TTRH	San Jose, Costa Rica Peiping, China	1000 1800
JOHK RW26	Montevideo, Uruguay 1000 Sendai, Japan 10000 Stalino, U.S.S.R.(6) 10000	7HO 870 KC	Hobart, Australia 7000	YNVA ZTP	Managua, Nicaragua Pretoria, U. of So. Af.(2)	300 30 500
TILI VUM	Stalino, U.S.S.R.(6) 10000 San Jose, Costa Rica 450 Madras, India 200		London, Gr. Britain(7) 50000 Tunis, Tunisia(7) —	2UE	Sydney, Australia	1000
XGOY 3LO	Kunming, China(6) 250 Melbourne, Australia 3500	IOAK-2 LR6	Tokyo, Japan 150000 Ruenos Aires Argentina 26000	960 KC	Bordeaux, France(8)	3000
780 KC		RW85 XEFB	Igarka, U.S.S.R.(1) 2000 MONTERREY MEX. 200 MEXICO CITY, MEX. 40 Suchow, China 50	CR96 C C 96	Coquimbo. Chile	100
CB78	Leipzig, Germany(5) 120000 Santiago, Chile 1000 CHILLIWACK, B. C. 100	XEJW XLIL 2GB	MEXICO CITY, MEX. 40 Suchow, China 50	0444.0	EDMONTON, ALTA, NEW CARLISLE, P. Q.	100
CHWK CKSO CMJK	CHILLIWACK, B. C. 100 SUDBURY, ONTARIO 1000 CAMAGUEY, CUBA 1000	880 KC	Sydney, Australia 1000	OAX4E	Lima, Peru	2000 200
JOPK LT-1	Shizuoka, Japan 500 Rosario, Argentina 4000 Rio de Janeiro, Brazil 1000	=	Graz, Austria(6) 15000 Helsinki, Finland(4) 10000		NEW CARLISLE, P. Q. Cordoba, Argentina Lima, Peru Sao Paulo, Brazil REYNOSA, MEX. Odessa, U.S.S.R.(8) Oukhta, U.S.S.R.(9) Odessa, U.S.S.R. Shanghai China	5000 50000 10000
PRD-2 XEL	MEXICO CITY, MEX. 1000	CFIC	KAMLOOPS. B. C. 100 HAVANA, CUBA 500	RW67	Oukhta, U.S.S.R.(9) Odessa, U.S.S.R.	2000 10000
NLHA YVIRN	Shanghai, China 50 Maracaibo, Venezuela ——	CRCO RW61 TILS	Helsinki, Finland (4) 10000 KAMLOOPS. B. C. 100 HAVANA, CUBA 500 OTTAWA, ONTARIO 1000 Iochar-Ola. U.S.S.R.(8) 1000 San Jose, Costa Rica 500	XHHE YV5RA	Shanghai. China Caracas, Venezuela	100 5000
790 KC	Lwow, Poland(5) 50000	VUD	Demi. India(2)	2ZF 5DN	Palmerston N., N. Z. Adelaide, Australia	250 300
CMGH EAJ-1	MATANZAS, CUBA 250 Barcelona, Spain(5) 7500	YV5RQ I-YX	Shanghai, China 100 Caracas, Venezuela(2) Auckland, New Zealand 500	970 KC	Del es C. Bississia	100000
JOĞK LR-10	Kumamoto, Japan 10000 Buenos Aires, Argentina 10250 Naitchik, U.S.S.R.(4) 1000	61'R 890 KC	Perth, Australia 500	CB97 CMBY	Belgast, Gr. Britain(7) Santiago, Chile	100000 1000 150
RW51 XLIJ ZTB	Wusih, China 50	CB89	Limoges, France(5) 100000 Santiago, Chile 10000		HAVANA, CUBA Montevideo, Uruguay Heijo, Korea	250 10000
4YA	Bloemfontaine, U. of So. Af. 10000 Dunedin, New Zealand 10000	CX-18 JOLG	Montevideo, Uruguay 1000		Salta. Argentina Wusih, China	500 75
800 KC	Penmon, Gr. Britain (4) 5000	MTBY XEW	Hoten, Manchuokuo 1000 MEXICO CITY, MEX *50000	1	Bendigo, Australia	1000
HIX	Washford Cross, Gr.Brit. (4) 70000 CIUDAD TRUJILLO, D.R. 1000	X GAK N GOH	Kashing, China(5) 15 Chengtu, China 10000	980 KC	Torun, Poland	24000 25
PRG2 TIXD	Kofu, Japan 500 Sao Paulo, Brazil 10000 San Jose, Costa Rica 100	2P9 900 KC	Asuncion, Paraguay (8) 1500	I-1GE JOXK	Casahlanca, Morocco(3) Genoa, Italy(6) Tokushima, Japan	10000
XGOV 4QG	Chang-sha, China 10000 Brisbane, Australia 2500	CA90	Hamburg, Germany (4) 100000 Tocopilla, Chile 100	PRC6	Rio de Janeiro, Brazil Rio de Janeiro, Brazil	1000 22000
810 KC CMCF		CB90 CW29	Valparaiso. Chile 1000 Soriano, Uruguay 50	XEFE	San Jose, Costa Rica NUEVO LAREDO, MEX TIAJUANA. MEX.	750 20
CX14 I-1MI	HAVANA, CUBA 600 Montevideo, Uruguay 5000 Milan, Italy(3) 50000	HC2ROZ HIG KZIB LU2	Guyaquil, Ecuador 100 TRUJILLO CITY. D. R. 50 Manila, Philippine Is. 1000	XMHB	Shanghai, China Invernell, Australia Gisborne, New Zealand	1000 500
IOIK VUC	Sapporo, Japan 10000 Calcutta, India 2000 MEXICO CITY, MEX. 100	I PRB7	Bahia Blanca, Argentina 2000 Rio de Janeiro, Brazil 500	2ZJ 6AM	Gisborne, New Zealand Northam, Australia	500 2000
XEBZ XEXC	MEXICO CITY, MEX. 100 AGUASCALIENTES, MEX. 350	TI3TS XGON XTGM	San Jose, Costa Rica 100 Nanking, China 200			
820 KC	Bucharest, Roumania(3) 12000	2LM	Tongchow, China 100 Linsmore. Australia 500 Wairoa, New Zealand 210		Hilversum, Holland Nagaya, Japan	10000
CB82 CMHW	Santiago, Chile 1000 CIENFUEGOS, CUBA 100	910 KC	Walioa, New Zealand 210	XEAF	Buenos Aircs, Argentina NOGALES, MEXICO	16000 750
CW23 JBBK-2 LV7	Heijo, Japan 250	CJAT	Radio-Toulouse, Fr.(3) 100000 TRAIL. B. C. 1000		MEXICO CITY, MEX. TAMPICO, MEXICO Chaching, China	100 100 7.5
PRH8 XEBG	Tucuman, Argentina 1000 Rio de Janeiro, Brazil 1000	CKY CRCM JOLK	TRAIL. B. C. 1000 WINNIPEG, MAN. 15000 MONTREAL, P. Q. 5000 Fukuoka, Japan 500	XGCK XGOD 2GZ	Hangchow, China Orange, Australia	2000 2000
XLKB 2ZH	Rio de Janeiro. Brazil 1000 TIAJUANA. MEXICO 1000 Tientsin, China(5) 55 Napier, N. Z. 90	LR2	Fukuoka, Japan 500 Bucnos Aires, Argentina 12000 Dnepropetrovsk. USSR.(3) 10000	210	Wellington, N. Z.	250
830 KC		RW30 XENT XLIM	Hanim, China 50	CMBZ	HAVANA, CUBA Bogota, Colombia(5)	500 500
CM IX JOFK	Reuil, France(2) 400 CAMAGUEY, CUBA 500 Hiroshima, Japan 30000	4RK 920 KC	Rockhampton, Australia 2000	JOBG OAX4-0	Maebashi, Japan Lima, Peru	500 100
LR5 TIEP	Buenos Aires, Arg. 33000 San Iose, Costa Rica 3000 Tainan, China(3) 7.5 Wu-hu, China 30	CMX	Brno, Czechoslovakia(2) 32000 HAVANA, CUBA 1000	OKR PRR6	Renticlassia Canal (4)	13500 1000
XGF	Tainan, China (3) 7.5 Wu-hu, China 30	HHK JOQK	PT. AU PRINCE, HAITI 1000 Nugata, Japan 500	RW86	Sao Paulo, Brazil Tchernigov, U.S.S.R.(3)	5000 5000
3GI 840 KC	Longford, Australia 7000	TIRS XEAA	San Jose, Costa Rica 100 MEXICALI, MEX. 200	VOCM	Sao Paulo, Brazil Sao Paulo, Brazil Tchernigov, U.S.S.R.(3) San Jose, Costa Rica ST. JOHNS, NFLD. Dekra Dun, India	1300 50 300
_	Berlin, Germany (1) 100000 Valparaiso, Chile 1000	ZJV 2ZR	Shanghai. China 1000 Suva, Fiji Islands 7500 Nelson, New Zealand 60	XEBI	AGUASCALIENTES, M NUEVO LAREDO, MEX	EX. 25
CB84 CC84 CFOC CRCT	Talcahuano, Chile 100 SASKATOON, SASK. 1000	930 KC		XEXS	MEXICO CITY, MEX.	100
F31-CD LT8	Saigon, Fr. Indo China 12000	CB93 CFAC CFCH CFLC	Santiago. Chile 2500 CALGARY, ALBERTA 100 NORTH BAY, ONT. 100	XGMK XGOT 3UL	Poatung, China Talyuan. China Warregul, Vict.	50 100
PRB9 VOGY	Rosario, Argentina 500 Sao Paulo, Brazil 5000 ST. JOHNS. NFLD.(1) 100 VILLA ACUNA, MEX. 350000	CFLC	PRESCOTT, ONT. 100	4GR 1010 KC	Toowoomba, Australia	500
XERA XGTM XHHA	VILLA ACUNA, MEX. 350000 Chang-sha, China 15	CHNS CKPC CX20 HI-11	HALIFAX, N. S. 1000 BRANTFORD, ONT. 100 Montevideo. Uruguay 2000	CB101	Droitwich, Gr. Brit. (3) Santiago, Chile	70000 1000
ZBW	Shanghai, China 1000 Hongkong, China 2000	JUAG	SAN FRANCISCO D R 40		HAMILTON, ONT.	100
2YC 850 KC	Wellington, N. Z. 5000	ON4RB PRA8	Brussels, Belgium(2) 200 Pernambuco, Brazil 5000	CKCD	REGINA. SASK. VANCOUVER. B. C. REGINA. SASK.	100 500
= = = = = = = = = = = = = = = = = = =	Sofia, Bulgaria 100000 Strashourg PTT, Fr. (9) 35000	PRB2 PRC4 PRC7	Curityba, Brazil 250 Amparo, Brazil 50 Bello Horizonte Brazil 250	CHWC CKCD CKCK CKCO CKIC CKWX	REGINA. SASK. OTTAWA. ONTARIO WOLFVILLE, N. S. VANCOUVER. B. C.	100 50
CMBC	HAVANA, CUBA 150	RW55	Bello Horizonte, Brazil 250 Engelo, U.S.S.R.(2) 1000	CMJA	CAMAGUEY, CUBA	100 300
	7 No. 7 x					

CX24 H14D XEU XGOW 3HA 4ZB 4ZM 4ZO 1020 KC	Montevideo, Uruguay TRUJILLO CITY, D. R. 25 VERACRUZ, MEX. 250 Hangkow, China 5000 Hamilton, Australia 300 Dunedin, New Zealand 78 Dunedin, New Zealand 100 Dunedin, New Zealand 25	CB111 CD111 HIL HI3ABD LS-5 OKK NELO YV5RE 2VW	Vina del Mar, Chile Magallanes, Chile TRUJILLO CITY, D. R. Bogota, Colombia(1) Buenos Aires, Argentina Moravska, Czech.(3)	10000 1000 1000 20 1000 5000 12000 10000 200 1000	CMKX HIJ LS2 VONF XLKA 2CH	Freiburg, Germany(5) Kaiserslautern, Germany(5) Trier, Germany(5) SANTIAGO, CUBA TRUJILLO CITY, D. R. Buenos Aircs, Argentina ST. JOHNS, NFLD.(5) Peiping, China(4) Sydney, Australia	5000 1500 2000 10 30000 500 30 1000
EAJ-15 EAJ-19 HI4ABT JOFG PRH4 XEJ XHHG 2KY	Krakow, Poland (2) 2000 Barcelona, Spain (2) 3000 Oviedo, Spain (2) 700 Medellin, Colombia 25 Fukui, Japan 300 Sao Paulo, Brazil 1000 Shanghai, China 100 Sydney, Australia 1000 Konigsberg, Germany (1) 10000	1120 KC	Shaerbeck, Belgium(2) Newcastle, Gr. Britain(2) Alexandria, Egypt(2) Osarno, Chile MONTREAL, P. Q. ST. JOHN, N. B. HAMILTON, ONTARIO BRANDON, MANITOBA MATANZAS, CUBA MANZANILLO, CUBA	100 1000 500 100 100 500 500 1000 150	CB120 CHAB CKNX CKTB CMCO CW33 HCJB HH2V HJ4ABX LT9	Praha No. 2. Czech. (4) Valparaiso, Chile MOOSE JAW, SASK. WINGHAM, ONTARIO ST. CATHERINES, ONT. HAVANA, CUBA Florida, Uruguay Quito, Ecuador PT. AU PRINCE, HAITI Manizales, Colombia Santa Fe, Argentina	5000 1000 1000 500 1000 2500 75 300 3000 500 500
CD103 CFCN CKLW CMCY CT-1GL JBAK LR9 TIGZR XEB 3DB	Magallanes, Chile 100 CALGARY, ALBERTA 10000 WINDSOR, ONTARIO 5000 HAVANA, CUBA 8000 Lisbon, Portugal 30000 Fusan, Korea 150 Buenos Aires, Argentina 5000 San Jose, Costa Rica 15 MEXICO CITY, MEX. 10000 Melbourne, Australia 600	CW31 HAE LV5 ON4GT ON4RC TICA XLHM XLH YVIRF 2ZB 4BC 1130 KC	Salto, Uruguay Nyiregyhaza, Hungary(2) San Juan, Argentina Brussels, Belgium(2) Brussels, Belgium(2) San Jose, Costa Rica Shanghai, China Maracaibo, Venezuela Wellington, N. Z. Brisbane, Australia	250 6200 500 100 100 25 50 200 250	LV-15 OAX4B OAX5B PRG9 TIRCC VUL XEBU XHHN YV5RB 3YL 5KA 1210 KC	Catamarca, Arg. Lima, Peru lea, Peru Sao Paulo, Brazil San Jose. Costa Rica Lahore, India CHIHUAHUA, MEX. Shanghai, China Caracas, Venezuela Christchurch, N. Z. Adelaide, Australia	500 500 500 100 50 100 100 250 300
CP4 JONK RW70 XHHH 5PI 1050 KC	Rennes, France 120000 La Paz, Bolivia 10000 Nagano, Japan 500 Leningrad, U.S.S.R. 10000 Shanghai, China 100 Port Piric, Australia 2000 Washford Cross, Gr. Brit. 50000 SANTIAGO, CUBA 250	CB113 CMJI CX30 LY8 SBH XEJP XGOL XGOC ZP-1	Ouillota, Chile CIEGO DE AVILA, CUBA Montevideo, Uruguay Cordoba, Argentina Horby, Sweden(1) MEXICO CITY, MEX. Foo-Chow, China Nan-Chang, China Asuncion, Paraguay	100 150 500 500 1000 100 250 5000	CD121 CHLT CJCS CJCU CKBI CKCH CKMC CKMC	Lille, France(3) Osorno, Chile Sherbrook, Quebec STRATFORD, ONTARIO AKLAVIK, N. W. TER PRINCE ALBERT, SASK. HULL, P. Q. COBALT, ONTARIO SANTA CLARA, CUBA	60000 100 100 50 50 100 100 50
CMKD CRCK CX26 HIT HJ3ABX I-1BA JOHG RW33 TIPLB XHKA 28H 2CA	SANTIAGO, CUBA 250 QUEBEC, P. Q. 1000 Montevideo, Uruguay 2000 TRUJILLO CITY, D. R. 100 Bari, Italy(9) 20000 Kagoshuma, Japan 500 Krasnodar, U.S.S.R. 1000 Kagoshuma, U.S.S.R. 1000 Trientsin, China 100 Broken Hill, Austl. 100 Canberra, Australia 500 1000 1	35H 4VL 6ML 1140 KC ————————————————————————————————————	Swan Hill, Australia Charleville, Australia Perth, Australia Westerglen, Gr. Brit.(9) London, Gr. Britain(9) Moorside Edg. Gr. Brit.(9) Santiago, Chile HAVANA, CUBA Turin, Italy	50 50 500 20000 20000 20000 5000 200 7000 10000	CX34 LV-10 TGW XEAT XEE XEFV XETH XHKC XLPH XLPH XLPTC 2GF	Montevideo, Uruguay Mendoza, Argentina Guatemala City, Guat. PARRAL, MEXICO DURANGO, MEXICO JUAREZ, MEXICO PUEBLA, MEXICO Tsingtao, China Pinghu, China Wusih, China Grafton, Australia	500 500 10000 250 50 100 100 100 15 150
1060 KC CB106 HJ1ABG JOIG RW57 XEA NEAB XEMG XHHI 3YB	Radio-Cite, Paris, Fr. (8) 800 Santiago, Chile 150 Barranquilla, Colombia 500 Toyanau, Japan 500 Tirospol, U.S.S.R. (8) 4000 GUADALAJARA, MEX. 125 TOLUCA, MEX. 250 ATZCAPOTZALCO, MEX. 100 Shanghai, China 100 Melbonrue, Australia 100	NHHL 2HD 4YO 1150 KC 	Shanghai, China Newcastle, Australia Dunedin, N. Z. Kosice, Czechoslovakia(8) CAMAGUEY, CUBA TRUJILLO CITY, D. R. Santa Marta, Colombia Cali, Colombia Buenos Aires, Argentina	100 500 200 10000 200 20 1000 500 7000	6KG 1220 KC CMJE HI5E HJ1ABN HJ3ABE L-1BO PRA-9 TIVCA	Ralgoorlie, Australia Rloemendaal, Holland Norvik, Norway(2) CAMAGUEY, CUBA TRUJILLO CITY, D. R. Barranquilla, Col. Bogota, Colombia Bologna, Italy Rio de Janeiro, Brazil San Jose, Costa Rica(5)	85 100 300 50 20 25 500 5000 22000 500
4MB 1070 KC	Mayborough, Australia 50 Bordeaux, France(7) 100000 HAVANA, CUBA 500 SAGUA LA GRANDE, CU. 50 Medellin, Colombia(1) 25 France 300	TICMP OAX4H XEC XEDW XGOZ XKYV YVIRE YV4RG 2WG 2ZM	San Jose, Costa Rica Lima, Peru TIAFUANA, MEX. MINATITLAN, MEX. Chinkeang, China Tsangchow, China Maracaibo, Venezuela(3) Maracay, Venezuela(3) Wagga, Australia Gisborne, N. Z.	50 60 100 20 100 15 75 100 200 250	XEBL XEDA XETF XGOT 4AK 4ZL 1230 KC	San Jose. Costa Rica(5) MAZATLAN, MEXICO ANAYA, MEXICO VERACRUZ. MEXICO Peiping, China Oakey. Australia Dunedin, New Zealand Gleiwitz, Germany HAVANA. CUBA	50 200 12 500 1000 100
NKRI 6WB 1080 KC	Buenos Aires, Argentina San Jose, Costa Rica Allahabad, India Honan-fu, China Canton, China(1) Katanning, Australia Zareb, Yugoslavia(6) Yanagata, Japan 5000 5	CB116 CMHJ CMKG		15000 1000 200 25 40	CMCB LS8 XEG XLIR YNOP 2NC	HAVANA, CUBA Buenos Aires, Argentina MONTEREY, MEX. Hangehow, China Managua, Nicaragua Newcastle, Australia	15000 100 50 100 2000
CTS OAN4F PRC8 PRI-4 SCC XEBA ZHHT ZP7 2AD 4MK 4TO	Resistencia, Arg. 500 Lima. Peru 100 Rio de Janciro, Brazil 250 Joao Pessoa, Brazil 10000 Falun, Sweden(6) 200 GUZMAN, MEX. 20 Shanghai, China 200 Asuncion, Paraguay(3) 700 Armidale, Australia 100 Fawnsville, Australia 200	HC2ET LT3 PRC2 PRD8 PRD9 PRG4 XEAS XEBJ XED XEP XHHU 2KA	Monte Ceneri, Switz. (7) Valparaiso. Chile CIENFUEGOS. CUBA SANTIAGO, CUBA Rogota. Colombia Guyaquil, Ecuador Rosario. Arg. Porto Alegre. Brazil Nictheroy, Brazil Iaboticabal. Brazil Iaboticabal. Brazil SALTILLO. MENICO MERIDA. MENICO GUADALAJARA, MEN. 1UAREZ, MENICO Shanghai. China Katoomba. Australia	4500 3000 1000 50 250 50 20 500 500 100	CB124 CJCR CMHB CW35 H14ABK LU7 LV-14 FRA5	Eskilstuna. Sweden Juan les Pins, France(9) Orebro, Sweden Saffle. Sweden Varberg. Sweden Valparaiso, Chile SYDNEY, N. S. SANCTI SPIRITUS, CUBA Paysandu, Uruguay Medellin, Colombia Bahia Blanca, Argentina La Rioja, Argentina	2000 200 400 200 250 1000 A 50 250 500 2000 500
1090 KC CC109 CX28 EA17 JBBK-1 RW75 TING XGOB XLIO 1ZB 3LK	Rancagua, Chile Montevideo, Uruguay Madrid, Spain(5) Heijo, Korea Vinnitza, U.S.S.R.(5) San Jose, Costa Rica Loyang, China Shaching, China Auckland, N. Z. Melbourne, Austl.	CC117 CMBD CX32 LV-11 HI4ABD TIMC XLUE 2NZ 2ZD		10000 100 150 500 500 50 100 50 2000	XEAP XEAY XEBS XEKL XELA XHHY 2ZL 3TR 6CK 61X	SANCTI SPIRITUS, CUBA Paysandu, Uruguay Medellin, Colombia Bahia Blanca, Argentina La Rioja, Argentina San Paulo. Brazil OBREGON, MEX. MENICO CITY, MEX. MENICO CITY, MEX. LEON, MEXICO SALTILLO. MENICO SALTILLO. MENICO Shanghai, China Hastings, New Zealand Sale, Australia Cork, Irish Free State Perth, Australia	5000 500 100 200 500 500 500 500 1000 500
1100 KC CMCI CRCV HC21SB I-1NA OAX4J NEL XHHS YV5RG 7LA	Madana, Latvia (4) 50000 HAVANA, CUBA 500 VANCOUVER, B. C. 5000 Guyaquii, Ecuador 200 Naples, Italy (4) 1500 Linia, Peru 250 MEXICO CITY, MEX. 1000 Shanghai, China 100 Caracas, Venezuela 100 Lanceston, Australia	LISO KC CBIIS CMIO LKM RW20 NEFA XHHZ 3KZ LISO KC	MENICO CITY, MEX. Shanghai. China Melbourne, Australia Cassel. Germany(5)	100 10000 500 150 600	CMKC CX36 EAIS HCRB H114ABK LU-11 MABS	Kiruna, Sweden(8) Kuldiga, Latvia(8) Rome No. 3, 1taly(8) SANTIAGO, CUBA Montevideo, Uruguay San Sebastian, Spain(8) Guayaquil, Ecuador Cartagena, Colombia Medellin, Colombia Neuquen, Argentina Sianggang China	200 10000 1000 1000 250 150 500 300 500
1110 KC	Moravska Otrava, Czech.(3) 11200	= .	Coblenz. Germany(5)	2000 25000	MABS OAX1A	Siangyang, China Chielayo, Peru	35 300

OAX4L	Miraflores, Peru	60	1340 KC		1	CS1—	Oporto(1)	50 50
XEXH XLIF XLWU	Miraflores, Peru SAN LUIS POTOSI, MEN Wusih, China Wusih, China	75 50	_	Cairo, Egypt Konigsberg, Germany (8) Milan, Italy	500 2000 4000	CS1— CS1RG CS1— CS1SR CT1AN	Oporto(1) Oporto(1) Oporto(1) Lisbon(1)	300 300 40
1260 KC CB126	Nurnberg, Germany (7)	2000		Milan, Italy Radio-Vitus, Paris, Fr. (8) Salzburg, Austria Santiago, Chile PINAN DEL REY, CUBA CAMAGUEY, CUBA Rivera, Uruguay Tegucigalpa, Houduras Rjukan, Norway (8) Corientes, Argentina Juiz de Fora, Brazil Araraguara, Brazil NUEVO LAREDO, MEN.	800 2000 1000	CTIBO CTIDH CTIDR	Lisbon(1) Lisbon(1) Lisbon(1)	50 50 40
CMOK LT-12	Santiago, Chile HAVANA, CUBA Santa Fe, Argentina	2000 1000 150 500 10000	CB134 CMAB CMJL CW19	PINAN DEL REY, CUBA CAMAGUEY, CUBA Rivera, Uruguay	75 60	CTIEB CTIGO CTIIV	Lisbon(1) Parede(1)	40 300 40
PRE3 XHHP 1-ZM	Rio de Janeiro, Brazil Shanghai, China Manurava, New Zealand Shepparton, N. Z.	100 200 200	HRN LKR LT7	Tegucigalpa, Honduras Rjukan, Norway(8) Corrientes, Argentina	50 150 500	CT1KM CT1MO CX44	Lisbon(1) Lisbon(1) Lisbon(1)	40 40 200
3SR 1270 RC	Varna, Bulgaria	2000	PRB3 PRD4 VEFE	Juiz de Fora, Brazil Araraguara, Brazil NUEVO LAREDO, MEX.	250 250 250	HI-1A PRF6	Montevedio, Uruguay SANTIAGO, D. R. Bahia, Beazil Porto Alegre. Brazil Bauru, Brazil	50 500 500
CA127 CC127 CMHD	Antofagasta, Chile Chillan, Chile CAIRARIEN CHRA	100 100 250	XEFE XEXD XHHR 2RN	JALAPA, MEXICO Shanghai, China Dublin, Ir. Fr. State(8) Balclutha, N. Z. Murray Bridge, Australia	350 50 500	PRF9 PRG8 2KO	Bauru, Brazil Newcastle, Australia	250 500
LS9 PRB4 PRG7	Buenos Aires. Argentina Santos, Brazil Jahu, Brazil	6000 1000 200	4ZR 5MU	Balclutha, N. Z. Murray Bridge, Australia	10 200	1420 KC	Alexandria, Egypt(9)	500 600
TUA XDYF	Tunis, Tunisia(5) Wuhu, China JALAPA, MEXICO TEXCOYO, MEX.	500 75 250	1350 KC	Tampere, Finland (1) Turin, Italy	200	CKGB	Turku, Finland(9) Vass Vassa, Finland TIMMINS, ONTARIO TORONTO, ONTARIO	500 100 100
XEXB XEXE YNLF YVJRA	TEXCOYO, MEX. Managna, Nicaragna Baraquisimeta, Venez.	17 20	CMCA CMKW HJIAKB	Turin, Italy HAVANA, CUBA SANTIAGO, CUBA Barranquilla, Colombia	200	CRCY 3XY 1430 KC	Melbourne, Australia	600
ZP4 2SM 3YB	Asuncion, Paraguay (5) Sydney, Australia	15 1000 50	HI3ABO LKN IS6	Rogota, Colombia Notodden, Norway (7) Ruenos Aires, Argentina	25 150 6000	CC143 CMJP	Bizerte, Tunisia(8) Talca, Chile CANAGUEY CUBA	350 100 75
1280 KC	Warnambooi, Austrana	1000	XGOU XOKA YV4RA	Kiangsu Prov., China	100 150 500	CW25 HAE-3 LY-13	CAMAGUEY, CUBA Duranzo, Uruguay Miskole, Hungary(8)	500 1250 500
=	Aberdeen, Gr. Britain(5) Dresden, Germany(5) Stara-Zagora, Bulgaria(5) HAVANA, CUBA HOLQUIN, CUBA	250 2000 150	3GL 4PM	Tientsin, China Valencia, Venezuela Geelong, Australia Port Moresby, Papua	100 100	RW-10 XLIA 2WL	Jujuy, Argentina Minsk, U.S.S.R.(8) Nanchang, China Wollongong, Australia	100000
CMCU CMKO PRG3 XEMX	HOLOUIN, CUBA Rio de Janeiro. Brazil MEXICO CITY, MEX.	250 10000 100	1360 KC CD136 CMJH	Magallanes, Chile CIEGO DE AVILA, CUBA	100 50	4GY 1440 KC	Wollongong, Australia Gumpie, Australia	50
XHIA XHHQ XOKC YVIRK	Shanghai, China	100 80	CW41 HJ4ABN XGOA	San Iosa Linnanay	50 25 1000 200 100		Boras, Sweden(7) Kalmar, Sweden(7) Santiago, Chile	200 200 100
YVIRK 3AW 4ZC	Tientsin. China Maracaibo, Venez. Melbourne, Australia Otago, N. Z.	1280 600 45	XOHD 3MA 4WK	Shanghai, China Mildura, Austl. Warwick, Australia	200 100 100	CB144B CB144C CMOA	Santiago, Chile Santiago, Chile Santiago, Chile Santiago, Chile HAVANA, CUBA SANTIAGO, D. R.	100 100 150
1290 KC	Klagenfurt, Austria (4)	6000	1370 KC			HI-5N	SANTIAGO, D. R. Colon. Panama La Plata, Argentina CHIHUAHUA, MEX.	100 25 700
	Linz, Austria(4) Vararlburg, Austria Montevideo, Uruguay Yungning, China Brisbane, Australia	15000 6000 5000	CC137 CKCW	Basle, Switzerland(5) Berne, Switzerland(5) Temuco, Chile MONCTON, N. B.	100	LS-11 XEFI XLHQ 2QN	CHIHUAHUA, MEX. Shanghai, China Deniliquin, Australia	250 40
XGOE 4BK	Yungning, China Brisbane, Australia	1000 500	CKCW CMGE CX42 HIZ HJ4ABV	Montevideo. Uruguay FRUILLO CITY, D. R.	1000	41P 1450 KC	Ipswich, Australia	100
1300 KC CB130	Danzig, Danzig(3) Santiago, Chile	500 1000	XEL	Tennico, Swizerland(3) Tennico, Chile MONCTON, N. B. CARDENAS, CUBA Montevideo, Urugulay TRUHLLO CITY, D. R. Mcdellin, Col. MEXICO CITY, MEX. MORELIA, MEX. SAN LUIS POTOSI, MEX	100 100	CC145	Paris, France(6) Sousse, Tunisia(5) Rancagua, Chile	20000 30 100
CPX H17P	Santiago, Chile La Paz, Bolivia TRUJILLO CITY, D. R. Cali, Colombia	5000 25 25	XECZ YV5RI 2MO	Gunnedah, Australia	100	CC145 CFCT CHGS CMHM	Rancagua, Chile VICTORIA. B. C. SUMMERSIDE, P. E. I. CIENFUEGOS, CUBA	75 50 100
HISABC HILABA HIZABA LT-10	Barranquilla, Col. Tunja, Colombia Santa Fe, Argentina Mar del Plata, Argentina	5().) 25 500	1380 KC	Horsham, Australia Halsinghorg, Sweden(4) Santiago, Chile	200	HJ5ABE HJ1ABI	Cali, Colombia Cienega, Colombia	1500 500 25 15
LT-10 LU6 OAX4C VOAC	Mar del Plata, Argentina Lima, Peru ST, JOHNS, NFLD.		CB138 CMCR XLHE XLHF	Santiago, Chile HAVANA, CUBA Shanghai, China Shanghai, China	150 150 50 50	XL1B 1460 KC	Suchow, China Courtrai, Belgium(5)	100
XOHC 2TM	Shanghai, China Tamworth, Australia	2000	4811	Shanghai, China Brisbane, Australia	1000	CMKF CW47A PRA4	HOLGUIN, CUBA San Jose, Uruguay Bahia, Brazil	50 100 500
1310 KC CHCK CIKL	CHARLOTTETOWN, P.E. KIRKLAND LAKE, ONT	.I. 50 1000	1390 KC	Montpelier, France(3) Radio Lyons, France(3)	5000 25000	PRC9 PRD5 PRE5	Campinos, Brazil Rio de Janeiro, Brazil Uberaba, Brazil	250 1000 250
CHCK CIKL CILS CKCV LS7	YARMOUTH, N. S. QUEBEC, P. Q. Buenos Aires, Arg.	100	=	Tunis, Tunisia (3) Varna, Rulgaria (3)	200 2000 1000	HAE-4 LU9 ON4ED	Pecs, Hungary (5) Necochea, Argentina Antwerp, Belgium (5) Encarnacion, Paraguay (5)	1250 500 100
LS7 SBC SBI SBJ	KIRKLAND LAKE, ONT YARMOUTH, N. S. OUEBEC, P. Q. Buenos Aires, Arg. Malmo. Sweden(2) Norrkoping, Sweden(2) Trolhatan, Sweden(2) Karlstad. Sweden(2) CORDOBA, MEXICO IRAPUATO, MEX. MEXICO CITY, MEX. TAMPICO, MEXICO TORREON, MEXICO MONTERREY, MEXICO MONTERREY, MEXICO Adelaide, Australia	2500 250 250	CB139 CJGX CMJC HIH	Valparaiso. Chile YORKTOWN, SASK. CAMAGUEY, CUBA SAN PEDRO, D. R.	100 150 75	ZP3 ZP5 7UV	Encarnacion. Paraguay(5) Asuncion, Paraguay(5) Ulverstone, Australia	50 75 300
SBK NEAG NEBO NECW NEFW NETB NEX	Karlstad, Sweden(2) CORDOBA, MEXICO IRAPUATO, MEX.	250 10 25	LR-11 XLIN 2GN	La Plata, Argentina Wusih, China Goulburn, Australia	500 50 200	1470 KC		
XECW XEFW XETB	TAMPICO CITY, MEX. TAMPICO, MEXICO TORREON, MEXICO	10 250 125 125	3MB 4CA 7BU	Birchip, Australia Cairns, Australia Burnie, Australia	100	C\V43 H18Q	Bournemouth, Gr. Britain(Plymouth, Gr. Britain(4) Lavelleja, Urnguay TRUJILLO CITY, D. R.	300 100 25
380	Adelaide, Australia	300	1400 KC	Uddevalla. Sweden(2)	500	LT-11 LU8 XGDZ	Santa Rosa, Argentina Chang-Chow, China	500
1320 KC CB132 CD132	Valparaiso, Chile Valdivia, Chile HAVANA, CUBA Payoandu, Uruguay	1000 100 200	CB140 CMGC CMKR	San Antonio, Chile MATANZAS, CUBA SANTIAGO, CUBA	100 100 100 4500	2RE 2RG 3ZM	Bega, Australia Murrumbridges, Australia Christchurch, N. Z.	100 50 60
CD132 CMOX CW39 HAE-2 HJ4ABQ	Magyarovar, riungary (1)	100 1250 25	CW37 FFZ HI6Y HJ1ABR	Colonia, Uruguay Shanghai, China TRUJILLO CITY, D. R. Cartagena, Colombia Arnienia, Colombia	250 100 500	1480 KC	Gayle, Sweden(3) Canelones, Uruguay	200 250
PRE2 XLIA 1-ZJ	Medellin, Colombia Rio de Janeiro, Brazil Ningpo, China Auckland, New Zealand	500 15 100	OAX6B	Arequipa, Teru(3)	500 60 1000	PRB8 PRD3 PRE9	Canclones, Urugnay Mogy das Cruces, Brazil Taubate, Brazil Portaleza, Brazil	50 50 500
1330 KC	Ballarat, Australia	50	SBL SBM SBN	Hudeksvall, Sweden(2) Ornskoldsvik, Sweden(2) Custemala City, Cust	1000 500 50	PRF2 XQHF 2AY	Portaleza, Brazil Rio Claro, Brazil Shanghai, China Albury, Australia	250 200 100
=	Bremen, Germany Flensburg, Germany Hanover, Germany Lodz, Poland (9)	2000 2000 2000	TGX TITI XLHO YV4RE	Hudeksvall, Sweden(2) Ornskoldsvik, Sweden(2) Guatemala City, Guat, San Jose, Costa Rica Shanghai, China Valencia, Venezuela Bolivar, Venezuela	250 100	1490 KC	Bundaberg, Australia Binche, Belgium (2)	100
= zhl	Lodz, Poland(9) Magdenberg, Germany Singapore, Str. Settlm. Stettin, Germany	2000 2000 2000	YV6RA 2ZO	Bolivar, Venezuela Palmerston, N. Z.	250 100	——————————————————————————————————————	Nemes, France(2)	200 200 1500
CE133 CMILK	Stettin, Germany Chillan, Chile CRUCES, CUBA	2000 100 250	1410 KC	Halmstad, Sweden(1) Sfax, Tunisia(5)	200 30	EAJ43 H14ABA	Danadar Argentina	8000 500 500
CX40 LV4	Montevideo, Urugnay San Rafael, Arg. Belem, Brazil	500 500 100	CC141 CKFC CKMO	Concepcion, Chile VANCOUVER, B. C. VANCOUVER, B. C. HAVANA, CUBA	100 30 100	ON4CE ON4RW XLKS	Liege, Belgium(2) Kashing, China	100 100 20
PRD7 PRF8 TIFQ XGSA XLIK	Sorocaba, Brazil	500 50 250	CMCQ CSIAA CSIBI	Oporto(1)	320 40 50	1500 KC	Tamworth, Australia	50
XGSA XLIK 4RO	San Jose, Costa Rica Kiangyin, China Chang-Chow, China Rockhampton, Australia	10 75 50	CSICF CSIIR CSIIO CSIRP	Oporto(1) Oporto(1) Oporto(1)	300 250 40	Ξ	Beziers, France Krestinehamm, Sweden Pietarsaari, Finland	1500 200 250
4RO 7HT	Rosny Hill, Australia	300	CSIRP	Oporto(1)	100	1	(Continued on page 545)	

SHORT-WAVE BROADCAST STATION LIST

BOLD NUMERALS: MEGACYCLES. LIGHT NUMERALS: METERS. DOT (●): STATION DOES NOT VERIFY. DIAMOND (●): STATION NOT IN USE.

A hhreviations	O-Onening:	C_Closina	I Intonual.	C Cianal.	I.R.C.—International	Parla C	
Abbreviations:	O-Opening;	C-Closing;	ı—ıntervat;	5—Signal;	I.H.C.—International	Reply Coupon.	

Abbreviations: O-Opening;	C-Closing;	l—Interval; S—Signal; I.R.C.—l	nternational Re	ply Coupon.
Mc. & M. Call Location & Schedule	Mc. & M. Call	Location & Schedule	Mc. & M. Call	Location & Schedule
31.600 WIXKA Boston, Mass. (see WIXK 9.570 mc.1 Daily 7 a.m1 a.m. 31.600 WIXKB Westinghouse Electric & Mfg. Co Springfield, Mass. Daily 7 a.m	15.320 OLR5B 19.58	Prague, Czechoslovakia, (see 21.450 mc.) trregular (see 15.230-11.840 mc.) Daventry, England (see 26.100 mc.)	13.635 SPW 22.00	Polskie Radlo, 5, Mazowiecka St., Warsaw, Potand, Mon., Wed., Frl. 12:30-1:30 p.m. Sun, a.m1:30 p.m.
1 a.m. 31.600 W8XKA 9.4 Pittsburgh, Pa. (see W8XK 21.540 me.) Daily 10 a.m12 Midnight. 31.600 W3XKA Philadelphia, Pa. (see W3XAU 9.590	19.60 • 15.300 CP7 19.61	Daily 6:20-8:30 p.m. Casilla 637, I.a Paz, Bolivia. O: One gong and chimes following. Irregular.	13.600 ZMBJ 22.06	TSS Awatea, Union Line S.S., Coy Head Office, Wellington, New Zea- land. Daily 1-3 a.m., Sundays 6:40-7 p.m.
9.4 mc.) Daily 9 a.m10 p.m. 31.500 w8xw1 4465 Penobscot Bldg., Detroit, Mich. Daily exc. Sun. 10:30 a.m5 p.m. 26.100 GSK British Broadcasting Corp., Broad-	15.300 XEBM 19.61	P. O. Box 50, Mazatlan, Mexico. Daily 9-10 a.m.; 1-2 p.m 8-10 p.m. Radio El Mundo, Maipu, 555, Buenos	12.500 HIN 24.00	Cludad Trujillo, Dom. Rep., W. I. (see 6.243 mc.) Dally exc. Sun. 11:40 a.m1:40 p.m.; 7:10-9:50 p. m.
casting House, London WI. England. Big Ben strikes the bour according to arrangement program. C: God Save The King." I: Bow Bells.	19.62 15.280 H13X 19.63	Aires, Argentina, S.A. O-C: English only. Daily 7-9 a.m. J. R. Saladin. Director of Radio Communications, Ciudad Trujillo, Dominican Republic. S: Bells.	12,300 CB615 24.39 12,235 TFJ	Radio Service, Desmaras and Cia., Ltd., Casilla 761, Santiago, Chile, S.A. Daiiv 11 a.m1 p.m.; 4-8 p.m.; 10-11 p.m. Icelandic State Broadcasting Serv-
25.950 W6XKG Washington Blvd. at Oak St., Los 11.56 Angeles, Calif. Continuously 24 hours each day. 24.380 CRCX Rural Route No. 4, Bowmanville.	(5.280 DJQ 19.63	Weekdays 12:10-1:10 p.m.; Sun- days 7:40-10:40 a.m. Zeesen, Germany (see 17.769 mc.)	24.52	ice, P. O. Box 547, Reykjavik, Iceland. First half English. C: Icelandie National Orchestra and
12.3 ● Ontario. Canada. Experimental. 21.550 GST Daventry, England (see 26.100 mc.) 13.92 ● 21.540 W8XK Grant Bldg., Pittsburgh, Pa. O-C:	15.270 W2XE	Daily 12:05-5:15 a.m.; 6-8 a.m.; 8:15-11 a.m.; 4:50-10:45 p.m. Sun- day 11:10 a.m12:25 p.m. Wayne, N. J. (see 21.520 mc.) Daily	12.130 DZE 24.73	chorus voices. Sundays 1:40-2:30 p.m. Zeesen. Germany (see 17.760 mc.)
13.92 • Stars and Stripes Forever. Daily 7-9 a.m. 21.530 GSJ Daventry, England (see 26.100 mc.)	19.64 15.260 GSI 19.66 ●	exc. Sun. 2-5 p.m.; Sun. 12-3 p.m.; 4-5 p.m. Daventry, England (see 28.100 mc.) Dally 12:15-4 p.m.; 9-11 p.m.	12.000 RNE 25.00	Moscow, U.S.S.R. (see RKI, 15.040 mc.) Sun. 6-7 s.m.; 10-11 a.m.; 4-5 p.m.; Mon. 4-5 p.m.; Wed. 6-7 a.m.; 4-5 p.m.; Fri. 4-5 p.m.
13.93 • Daily 5:45-8:55 a.m.; 9:15 a.m 12 noon. 21.520 W2XE 485 Madison Ave., New York, N. Y. 13.94 C: Star Spangled Banner. Daily	15.250 WIXAL 19.67 15.243 TPA-2 19.68	Boston, Mass. (see 21.460 mc.) ir- regular. Minister des Postes, Boulevard	11.960 H12X 25.08	Ciudad Trulilo, Dom. Rep. (see 15.280 mc.) Tues. and Fri. 8:10- 10:10 p.m. P. O. Box 2874. Mexico, D.F. 8:
exc. Sun. 6:30-9:30 a.m.; Sun. 7-9 a.m. 21.520 JZM Overseas Section, The Broadcasting Corp. of Japan, Tokyo, Japan, O-C: Kimigayo National Anthem. Musical chimes follow, (see 11.800-	15.230 OLR5A 19.70	Haussmann. 98, Bits., Paris. France. 1: Three tones F in Morse. O-C: La Marseillaise; S: chimes 1/4 hour. Daily 5-10 a.m. Prague, Czechoslovakia (see 21.450 mc.) Daily 2-2:15 p.m. News.	25.21	2 strokes gong. O-C: May Angels Guard Thee. Sun. 12:30-2 p.m.; Mon., Wed., Fri. 3-4 p.m.; 9 p.m12 a.m.; Tues., Thurs. 7:30 p.m12 a.m.; Sat. 9 p.m12 a.m.
15.160 mc.) 21.470 GSH Darentry, England (see 26.100 mc.) 13.97	15.220 PCJ 19.71 15.210 W8XK 19.72	Philips Radio, Hilversum, Holland, Tues. 4:30-6 a.m., Wed. 8-11 a.m. Pittsburgh. Pa. (see 21.540 mc.) Daily 9 a.m7 p.m.	11.900 OLR4D 25.21	(see 6.015 mo.) Prague. Czechoslovakia (see 21.450 mc.) irregular (see 15.230-11.840 mc.)
12 noon. 21.460 WIXAL World Wide Broadcasting Corp., University Club, Boston, Mass. O: News, Blaze Away. C: Star	15.200 DJB 19.74	Zeesen. Germany (see 17.760 mc.) Daily 12:05-5:15 a.m.; 5:55-11 a.m.; 11:10 a.m12:25 p.m.; 4:50- 10:45 p.m. Sunday 8-9 a.m.	11.895 XEXR 25.22	Departamento Autonomo de Propa- ganda y Publicidad, Mexico, D. F. Daily 6-11:30 p.m. Emisora HP5I, Aguadulce, Panama.
21.450 OLR6A 13.99 Spangled Banner. irregular. Radiojournal. Praha X11. Fochova Tr. 16. Praha, (Prague) Czecho- slovakia. O-C: Melody New World Symphony and Cathedral chimes. I: 9 note trumpet call. repeated.	15.190 ZBW-4 19.75 15.183 RV96 19.76 15.180 GSO	Hong Kong. China (see 9.525 mc.) Moscow. U.S.S.R. (see RKI 15.040 mc.) Irregular. Daventry, England (see 26.100 mc.)	25.22	English—beginning and closing. I: three notes gong, thrice (9) ea. 30 mins. O-C: El Tambor de la Alegria. Dally 7:30-9:30 p.m. Verl cards free. Pontoise, France (see 15.243 me.)
19.020 HS8PJ Superintending Engineer. Post and Telegraph Dept., Technical Section, Bangkok, Slam. O: 3 chimes, English Mondays, 8:10 a.m.	19.76 • 15.160 OLR5C 19.79	Daily 1-3:15 a.m.; 4-6 p.m.; 6.20-8:30 p.m. Prague, Czechoslovakia (see 21.450 mc.) irregular (see 15.230-11.840 mo.)	25.24 11.880 XEXA 25.25	Daily 1-4 a.m., 11:15 a.m5 p.m. Secretaria de Educacion Publica. Mexico, D. F. O-C: March of the Toys. Daily exo. Sun. 8-11:30 a.m.; 3-5 p.m.; 7-11 p.m.
17.790 GSG Daventry, England (see 26.100 mc.) Daily 1-3:15 a.m., 5:45-8:55 a.m.; 9:15 a.m10:30 a.m.; 12:15-6 p.m.; 9-11 p.m.	15.160 XEWW 19.79 15.160 JZK 19.79	Mexico, D. F. (see 9.500 mc.) Nazaki, Japan (see 21.520 mc.) Daily 12:30-1:30 a.m.; 8-9 a.m.;	11.875 OLR4C 25.26	Prague. Czechoslovakia (see 21.450 mc.) Irregular (see 15.230-11.840 mc.) Pittsburgh. Pa. (see 21.540 mc.)
17.785 JZL Nazaki, Japan (see 21.520 mc.) Ir- 10.87 regular. 17.780 W3XAL 30 Rockfeller Plaza. New York. 10.87 N. Y. Daily 9 a.m6:45 p.m., 7-9	15.155 SM5SX 19.80 15.150 YDC	3-4 p.m.; 4:30-5:30 p.m. Royal Technical University, Stock- holm. Sweden. Daily 11 a.m 5 p.m. N.I.R.O.M., Koningsplein West 5,	25. 26 11.860 YDB 25.29 11.860 GSE	Daily 7-10 p.m. Soerabaja, Java (see 15.150 mc.) Daily 10:30 p.m2 a.m. Daventry, England. (See 26.100 mc.)
p.m. 17.780 W9XAA 666 Lake Shore Drive. Chicago. Ill. 16.87 S: 3 chimes each 15 minutes. O: Star Spangled Banner.	19.80	Batavia, Java, N.E.I. (Location- Soerabaja). Dally 5:30-10 a.m.; 6-8:30 p.m.; 10:30 p.m2 a.m.	25.29 • • 11.855 DJP 25.31 11.840 OLR4A	Zeesen, Germany (see 17.760 mc.) Irregular Prague, Czechoslovakia (see 21.450
17.770 PHI Philips Radio, Hilversum, Holland. 16.88 Call: Seven languages. I: Metronome 80 beats per minute. C: National Anthem. Sun. 7:25-10:25	15.140 GSF 19.82 ● 15.121 HVJ	Daventry. England (see 26.100 mc.) Daily 10:45 a.m12 noon; 4-6 p.m.; 6:20-8:30 p.m. Stazione Radio HVJ, Citta del Vati-	25.34 11.840 KZRM 25.34	mc.) Daily 2:30-4:30 p.m. Mon. & Thurs. 7-9:10 p.m. Erlanger and Gallinger, Inc., Regina Bids., David St., Manila, P. I.
8.m., Mon., Tues, Thurs., Fri. 8:25-10 a.m., Sat. 8:25-10:30 a.m. 17.760 DJE German Shori Wave Station. Broad- 16.89 casting House, Berlin, Germany.	19.84	cano. Vatican City. I: clock ticks 5 m. S: Bells. C: (spoken) Laudetur Jesus Christus. Weekdays 10:30-10:45 a.m.	11.830 W2XE 25.36	Daily 4-10 a.m. (see 9.570 mc.) Wayne, N. J. (see 21.520 mc.) Daily exc. Sun. 5:30-11 p.m. Sun. 6-11
I: 9 musical notes, Folk Song. C: National Horst-Wessel Lied and Duetachlandlied, Daily 12:05-5:15 a.m., 5:55-11 a.m.; Sunday 11:10	15.110 DJL 19.85	Zeesen. Germany (see 17.760 mc.) Daily 12-2 a.m.; 8-9 a.m.; 11:35 a.m4:30 p. m.; Sunday 6-8 a.m. Radio Centre, Sollanka 12, Moscow,	11.630 W9XAA 25.36	Chicago, Ill. (see 17.780 mc.) Week days 9 a.m6 p.m Sun 9-11 a.m., 1-5:30 p.m.
17.760 W2XE Wayne, N. J. (see 21.520 mc.) 16.89 \$\infty\$ 17.755 ZBW-5 Hong Kong, China (see 9.525 mc.)	19.95	U.S.S.R. Call: "This is Moscow Calling." O-C: Internationale. Daily 7-9:15 p.m. No 1.R.C. re- quired.	11.820 XEBR 25.38	Apartado 68. Hermosillo, Son. Mexico. O-C: Over The Waves. Dails 1-4 p.m.; 9 p.m12 a.m. Daventry, England (see 28.100 mc.)
16.90 15.530 HS8PJ Bangkok, Siam (see 19.020 mc.) Oc- 18.32 casional Mondays 8-10 a.m. 15.370 HAS-3 19.52 Director Radio, Hungarian Post, Gyall St., 22, Budapest, Hungary, I: Musical Box Melody; O: Bells ringing; C: Lord Bless the Hun-	14.970 LZA 20.04	Director General, Telegraphs and Telephones, Sofia, Bulsaria, O: Racherutza-(Bulgarian Folk Dance), C: National Anthem and Hymn of His Majesty the King, Weekdays 5-6:30 a.m.; 12-2:45 p.m.; Sun- days 12 a.m. 4 p.m.	11.820 GSN 25.38 ● ◆ 11.810 2RO-4 25.40	5 Via Montello, Rome, Italy. O: Bells of Rome. C: Italian Royal March and Glovinezza. I: bird call—black cap bird. Daily 6:43 a.m6 p.m.; Sat. off 5:30 p.m. Am. Hours—M. W. F. 6-7:30
garian (national anthem). Sunday 9-10 a.m. 15.360 DZG Zessen. Germany (see 17.760 mc.) 19.53 irregular.	14.600 JVH 20.55 14.535 HBJ	Nazaki, Japan (see 21.520 mc.) Ir- regular. Radio Sulsee. S.A., 12, Qual de la	11.805 OXY	p.m. So. Am. Hr. T. Th. S. 6- 7:45 p.m. Skamleback, Denmark (see 6.060
15.340 DJR Zeesen. Germany (see 17.760 mc.) 19.56 Dally 8-9 a.m.; 4:50-10:45 p.m. 19.56 General Electric Co., 1 River Rd., Schanectady, N. Y.; O: Spark Dis-	20.64	Poste, Geneva, Switzeriand, No opening or closing selection. Call —"League of Nations Wireless." Saturdays 6:45-8:30 p.m.	25.41 11.801 OER-2 25.42	mc.) Dally 5-10 p.m. Osterr. Radioverkehrs A.G., Johannes- gasse 4h. Wien 1, Austria. Call: "Hier Radio Wien." I: Motro-
charge. C: Star Spangled Banner. Daily 10 a.m8 p.m.	14.460 DZH 20.75	Zeesen, Germany (see 17.760 mc.) irregular.		nome—60 beats per m. Weekdays 9 a.m5 p.m. Sat. to 6 p.m.

ALL-WAVE RADIO

Mc. & M. Call Location & Schedule	Mc. & M. Call	Location & Schedule	Mc. & M. Call	Location & Schedule
11.800 JZJ Nazaki, Japan (see 21:520 mc.)	9.925 JDY	Darien. Manchukuo, Japan. Daily	9.550 YOB	Soerabaja, Java N.E.I. (see 15.150
25.42 Daily 8-9 a.m.; 3-4 p.m.; 4:30-5:30 p.m. 11.800 COGF General Betancourt 51, (Playa) 25.42 Matanzas, Cuba. O-C: Vals Dlana.	30.23 9.860 EAQ 30.43	7-8 a.m. P. O. Box 951, Madrid, Spain. O: La Verbena de la Paloma. C: Himno de Riego or Good Night	31.41	mc.) Weekdays 5:30-10:30 a.m. or 11 a.m.; 6-7:30 p.m.; 10:30 p.m 2 a.m. Sunday 5:30-10:30 a.m.; 7:30 p.m2 a.m.
Weekdays 1-4 p.m., 6-10 p.m. Sun. 9-10 p.m.		Melody. Sat 1-3:30 p.m. Daily 5:15-9:30 p.m.	9.550 HISE 31.41	Sr. H. Charez, Ciudad Trujillo, Dom Rep., W. I.; Irregular.
11.796 OAX5A Avenida San Luis, Ica, Peru, S.A. O: March, 'Relator''. C: 'Estrellita.'' Daily 12-4 p.m. 7-11:30 p. m.	9.840 COCM 30.49 9.750 COCQ 30.77	Apartado 33, Havana, Cuba. Daily 6 p.m12 a.m. Calle 25, No. 445, Havana, Cuba.	9.550 OLR3A 31.41	Prague. Czechoslovakia (see 21.450 mc.) lrregular (see 15.230-11.840 mc.)
11.795 DJO Zeesen, Germany (see 17.760 mc.)	9.675 DZA	Weekdays 6:55 a.m1 a.m.; Sun- days 6:55 a.m12:01 a.m. Zeesen, Germany (see 17.760 mc.)	9.545 HH2R 31.44	Port-au-Prince, Haltl. W.I. (see Hill 2T, 11.570 mc.) Special pro- grams irregular.
11.790 WIXAL Boston, Mass. (see 21.460 mc.) Daily exc. Sun. 2-5:30 p.m.	31.00 9.670 TI4NRH	irregular. Apartado 40. Heredia, Costa Rica,	9.540 VPD-2 31.45	Amalgamated Wireless, Ltd., Sura. Fiji Islands. C: God Save the
(1,770 DJD Zeesen, Germany (see 17.760 mc.) 25.49 Daily 11:35 a.m4:30 p.m.; 4:50- 10:45 p.m.	31.02 9.666 CR6AA	C.A. Daily 9-10 p.m.; 11:30 p.m 12 a.m.; Sat. to 2 a.m. Caixa Postal 103. Lobite. Angola.	9.548 DJN 31.45	King. Daily 5:30-7:30 a.m. Zeesen. Germany (see 17.760 mc.) Daily 12:05-5:15 a.m.; 5:55-11
11.760 XETA Apartado 203, Monterrey Mexico. 25.50 Daily 7-11 p.m. 11.760 OLR4B Prague, Czechoslovakia (see 21.450	31.04	Portuguese West Africa. I: 3 notes on piano: A-C-B. Portu- guese. French and English. Wed.	9.535 JZ1 31.46	a.m.; 4:50-10:45 p.m. Nazaki, Japan (see 21.520 mc.) 4:30- 7:30 a.m. irregular.
25.50 mc.) regular (see 15.230-11.840 mc.) 11.750 GSD Davastry, England (see 28.100 mc.)	9.660 LRX 31.06	and Sat. 2:46-4:30 p.m. Buenos Aires, Argentina, S.A. (see LRU, 15.290 mc.) Daily 9:30 a.m	9.530 W2XAF 31.48 9.530 LKJ-1	Schenectady, N. Y. (see W2XAD, 15.330 mc.) Daily 4 p.m12 a.m. Ministere du Commerce, Administra-
25.53 • Daily 1-3:15 a.m.; 12:15-4 p.m.; 6:20-8:30 p.m. 9-11 p.m. (1.740 HP5L Apartado 129, David, Chirigui, Pan-	9.650 CTIAA	11:30 p.m. Antonio Augusto de Aguair, 144 Lis- bon, Portugal. I: Cookoo, 3 times.	31.48	tor des Telegraphes, Oslo, Norway. 1: Piano motif Gries's Sigurd Jorsalfar. C: National—Yes, We
25.55 ama, C. A. Dally 4-7 p.m. 11.730 XETM Villahermosa. Mexico. Dally 6-11 25.57 p.m.	9.645 HH3W	C: A Portuguesa (national anthem.) Tues., Thurs., Sat. 4-7 p.m. P. O. Box All7, Port-au-Prince,	0.626 30.00.2	Love This Country. Daily 5.8 s.m.; 11 a.m5 p.m. llong Kong Broadcasting Committee.
11.730 PH1 Hilversum, Holiand (see 17.770 mc.)	31.10	Haitl. W.I. Daily exc. Sunday 1-2 p.m.; 7-8:30 p.m.	9.525 ZBW-3 31.49	I'.O. Box 200. Hong Kong, China. I-O-C: none. Daily axc. Sat.
11.720 CJRX Royal Alexander Hotel, Winniper, 25.60 Manitoba. Canada. Weekdays 6:30-11:00 p.m. Sundays 5-10 p.m.	9.635 2RO-3 31.13 ◆ 9.616 HJIABP	Rome, Italy (see 11:810 mc.) P. O. Box 37, Cartagena, Colombia,		11:30 p.m1:30 a.m. Mon. and Thurs. 4:10 a.m. Tues., Wed., Frl., Sun. 3:10 a.m., Sat. 3:11
11.720 TPA-4 Pontoise, France (see 15.243 mc.) 25.00 Daily 5:15-7:15 p.m., 9 p.m12	31.20	S. A. O-C: Under The Couble Eagle. Daily 7-9 a.m.; 11 a.m 1:20 p.m.; 6-11 p.m.	9.524 FIQA	a.m.; 9 p.m1:30 a.m. Tananarive, Madagascar (see 6.000
11.718 CR7BH Lourenco Marques, Portuguese East 25.60 Arrica (see CR7AA, 6.137 mc.)	9.600 RAN 31.25	Moscow, U.S.S.R. (see RKI, 15.040 mc.) Dally 7-9:15 p.m.	31.50	mc.) Daily 12:30-12.45 a.m.; 3:30-4:30 a.m.; 10-11 a.m. simultaneously on 6.000 mc.
Weekdays 4:30-6:30 a.m.; 9:30-11 a.m.: 12:30-4 p.m. Sundays 5-7 a.m.: 10 a.m12:30 p.m.; 2-4	9.600 XEYU 31.25 9.600 CB960	Universidad Nacional, Mexico. D.F. Daily 7-10 p.m. Casilla 1342, Santiago, Chite, S.A.	9.523 Radio 31.50 Liberte	Stato Operal, 25 Liberte, Paris, France, Daily 7-8 p.m. (see 7.380 mc.)
p.m. Director of Communicaciones, San Salvador, El Salvador, C.A. Daily 6-10 p.m.	31.25	O: Babes In Toyland. C: Rhapsody In Blue (organ). Dally 11:30 a.m 2 p.m.; 9:30 p.m12 a.m. Verl slow.	9.520 HJ4ABH 31.51	Armenia, Colombia, S.A. O-C: The Spanish Soldlers. S: Blows on Marimba. News 7-10 p.m. Week- days 8-11 a.m.; 6-10 p.m. Sun-
11.710 Phileo 211-213D Rue Catinat, Saigon. 25.62 Radio Indo-China, Daily 6:30-9:30 a.m.	9.595 HBL 31.27 9.595 YNLF	Geneva. Switzerland (see HBJ. 14.535 mc.) Saturdays 5:30-6 p.m. Calle. 15 de Set No. 206, Managua.	9.520 XEDQ	days 7-10 p.m. Apartado 197. Guadatajara, Jalisco.
News in French 9-9:10 a.m. M.V. Kanimbla. McIllwraith and McEacharn, Bridge St., Sydney. Australia. 11 p.m8 a.m. and	31.27	Nicaragua, C.A. Daily 8-9 a.m.; 1-3 p.m.; 6:30-10:30 p.m. Veri— 5c U. S. postage.	31.51	Mexico. O-C: Mexican Dance— Jarabe Tapatio. Daily 12-4 p.m. 8 p.m12 a.m. Occasional DX Sunday 2-4 a.m.
later. 11,705 SBP Chief Engineer. Motala, Sweden. 25,63 Dally 6-9 a.m., 11 a.m4 p.m.	9.590 VK6ME 31.28	Amalgamated Wireless Ltd., Perth, West Australia. (Address 47 York St., Sydney, Australia). Daily exc.	9.510 GSB 31.55 ●	Daventry, England (see 26-100 mc. Daily 1-3:15 a.m.; 12:15-6 p.m.;
11.700 HP5A P. O. Box 954, Panama City, Pan- 25.64 P. O. Box 954, Panama City, Pan- ama, C.A. Daily 10 a.m10:30	9.590 W3XAU 31.28	Sun. 6-8 a.m. 1622 Chestnut St., Philadelphia, Pa.	9.510 HJU 31.55	9-11 p.m. Buenaventura, Columbia, S.A. O.C. Palmira. English each 5 mins.
j.m. 11.570 HH2T Societe Haltienne Radiodiffusion. 25.93 !!.O. Box 103, Port-au-Prince,	9.590 VK2ME 31.28	Dally 11 a.m7 p.m. Analgamated Wireless, Ltd. 47 York St., Sydney, Australia. Clock	9.510 VKSME	Mon., Wed., Fri. 12-2 p.m.; 8-11 p.m. Amalgamated Wireless I.d., 167-9
Haltl, W.I. S: 4 tones Rong 1-3-2-4. English and French. O-C: The Swan, Special programs, ir- regular.		strikes at hour, chimes ¼ hr. I: Kookaburra bird call. C: God Save The King. Sunday 12:30-2:30 a.m.; 4:30-8:30 a.m.; 9:30-11:30	31.55	Queen St., Melbourne, Australia. S: Chimes and striking on hour. C: God Save the King. Daily exc. Sun. 4-7 a.m.
11.500 COCX P. O. Box 32, Havana, Cuba. S: 28.09 5 bells. English each ½ hr. O-C: Pajarillo Barrangueno. Dally 8	9.590 HP51 31.28	a.m. Apartado 867, Panama City, Panama. C. A. News 6:30 p.m. O: Black-	9.504 OLR3B 31.57	Prague, Czechoslovakia, (See 2.450 mc.) irregular (see 15.230-11.840 mc.)
a.m1 a.m. 26.31 Geneva, Switzerland (see HB.I. 14:535 mc.) Mondays 12:40-1:40 a.m. Saturdays 6:45-8:30 p.m.		horse Troop March, C: Discipline Henor and Abnegation. Weekdays 12-2 p.m.; 5-10:30 p.m. Sundays 10:30 a.m2 p.m.; 8-10 p.m.	9.500 PRF5 31.58	P.O. Box 709, Rio de Janeiro. Brazil. S.A. I: three-note gong. C: Brazilian National Anthem. Dally exc. Sun. 4:45-5:45 p.m.
11.040 CSW Emissora Nacional, Rua do Quelhas, 27.17 Lisbon, Portugal, Dally 12-5 p.m. 11.000 PLP J. Sanders, Chief Engr., Java Wire-	9.590 PCJ 31.28	Hitversum, Holland. (see 15.220 mc.) Sunday 2-3 p.m.; 7-8 p.m. Tues.	9.500 HISG 31.58	La Vega, Dominican Republic, W.I. Daily 6:40-8:40 a.m.; 10:40 a.m.
27.27 less Stations, Bandoeng, Java. D.E.I. Daily 5-10 a.m. 6-8:30 p.m.; 10:30 p.m2 a.m.	9.580 GSC 31.32 ● ◆	1:30-3 p.m., Wed. 7-10 p.m. Daventry, Eugland (see 26.100 mc.)	9.500 HJIABE 31.58	2:40 p.m.; 4:40-8:40 p.m. Apartado 31, Cartagena, Colombia. S.A. 0: Organ—Song of the
10.960 JZB Nazaki, Japan. (See 21.520 mc.) 1r- 27.37 regular.	9.580 VK3LR 31.32	Australian Broadcasting Commission. G.P.O. Box 1686, Melbourne, Australia. O: Recording, song. Australia.		strikes the hour. C: Alcha Qe. DX 9:30-10:30 p.m. Weekdays
27.93 7:30 a.m. Irregular. 10.670 CEC Cia Internacional de Radio. Casilla		trailan Lyre Bird. C: God Save The King. S—3 notes, gong: time	0 500 VEWW	6:45 a.mII p.m.; Sun. 9 a.m 3 p.m.
28.12 16-D. Santlago, Chile. Dally exc. Sat. and Sun. 7-7:20 p.m. (see CED, 10.230 mc.)		signals and P.O. chimes. Sun 3 a.m7:30 a.m.; 9:45 p.m2 a.m.: 3:30-8:30 a.m. Saturdays to 9	9.500 XEWW 31.58 9.480 EAR	Apartado. 2516, Mexico, D.F. Daily 7 p.m12 a.m. P.O. Box 951, Madrid, Spain, Daily
10.660 JVN Nazaki, Japan (see 21:520 mo.) 28.14 Daily 3-7:30 a.m.	9.575 HJ2ABC	a.m. Sr. Pompilio Sanchez, Prop., Cucuta.	31.65 9.450 "Radlo	6:30-8:30 p.m.; 10-11 p.m. Edouard Boullanger Fils. Fort de
10.370 EAJ43 Radio Club Tenerife, Apartado 225, 28.93 Santa Cruz, Tenerife, C.I. Dally 2:15-3:30 p.m.; 6-7 p.m.; 7:10-	31.33 9.570 WIXK	Colombia, S.A. Daily 11 a.m12 noon; 6:30-9 p.m. Westinghouse Electric and Mig. Co.,	31.75 Fort de France''	France, Martinique, Dally 11:30 a.m.12:30 p.m.; 6:15-7:15 p.m.; 8-9 p.m.
9:30 p.m. 10.370 EHZ Tablero. Tenerife, C. I. Daily 3-4 28.93 p.m.; 6-8:15 p.m.	31.33	Boston, Mass. O-C: Stars and Stripes Forever. Daily 7 a.m1 a.m.	9.450 TGWA 31.75	Radiodifusora Nacional. Guatemala City, Guatemala, C.A. Dally exc. Sun. 12-2 p.m.; 8-9 p.m.; 10 p.m.
10.350 LSX Transradio Internacional, San Mar- 28.98 tin. 329. Buenos Aires, Argentina.	9.570 KZRM 31.33	Manila, P. I. (see 11.840 mc.) Daily 4-10 a.m.	9.440 HCODA	12 a.m.; Sun. 12-2 p.m.; 12 a.m 6 p.m.; No I.R.C. necessary. Guayaquil, Ecuador, S.A. Daily
S.A. C: San Lorenzo March, Irregular 5-8 p.m. 10.330 ORK Director de Communications. Brux-	9.565 YV3RB 31.36	Sr. Arturo Ramos Maggi, Prop., Ramuisimeto, Venezuela, Dally 11:30 a.m12:30 p.m.; 5:30-9:30	31.78	oxc. Sunday 8-11 p.m. Veri—U.S. postage.
29.04 elles. Belgium. I: Carrillion. O: Towards The Future C: Braban- conne. Dally 1:30-3 p.m.	9.562 OAX4T	p.m. Radio Nacional, Peruvian Govern-	9.428 COCH 31.81	P.O. Box 41, Havana. Cubs. English each 15 mins. S: chimes 15 m. 2 blows gong adv. O-C: Organ:
10.290 DZC Zeesen. German (see 17.760 mc.) 29.15 10.260 PMN Bandoeng. Java. D.E.I. (see PLP.	31.38	ment. Av. Petiti Thouars, Lima. Peru. Daily 7-11 p.m. Zeesan. Germany (see 17.760 mc.)	9.400 CO9BC	Maria My Own. Daily 8 a.m 12 a.m. Monto No. 139, Apartado No. 132.
29.24 11.000 mc.) Daily 5:30-10 a.m.; 6-8:30 p.m.; 10:30 p.m2 a.m.	9.560 DJA 31.38	Daily 12:05-5:15 a.m.; 5:55-11 a.m., 4:50-10:45 p.m.	31.91	Havana, Cuba. Dally 7 a.m 12:30 a.m.
29.33 mc.) Sat. and Sun. 7-7:20 p.m. 10.135 CQN Chief of Radio Station CQN, Post	9.560 HJIABB 31.38	Apartado 715, Barranquilla, Colom bla, S.A. Daily 7 a.m12:30 p.m.	9.350 HS8PJ 32.09	Thursdays 8-10 a.m.
29.60 Office Bidg., Macao (Portuguese) China. O: Maria da Fonte. C: National—A Portuguesa. Mon. and Fri. 7-8:30 a.m.	9.550 XEFT 31.41	Verl slow. Av. Independencia 28, Santa Cruz. Mexico. S: Chimes, bugle calls or cookoo horn. English at closing.	9.340 OAX4J 32.12	Radio Internacional Casilia 1166 Lima. Peru. C: Orran: Good Night Sweetheart. Daily 12-3 p.m.: 5 p.m1 a.m.
10.042 DZB Zeesen. Germany (see 17.760 mc.) 29.87 trregular.		O-C: Vals Postico. Weekdays 10:30 a.m4:30 p.m.; 7:30 p.m	9.300 YNGU 32.27	Apartado 295. Managua. Nicaragua. C.A. Weekdays 12-2 p.m.: 5-6
9,940 CSW Lisbon, Portugal (see 11.040 mc.) 20.18 Daily 5-8 p.m.		12:30 a.m.; Sundays 9 p.m12;30 g.m.		p.m. Sun. 11 a.m12 noon. Veri—50 U.S. postage.

Mc. &	M. Call	Locasion & Schedule	Me. & M. Call	Location & Schedule	Mc. & M Call	Location & Schedule
9.125 32,88	HAT-4	Budapest, Hungary (see HAS-3, 15,370 mc.) Sun. and Wed. 7-8	6.730 H13C 44.58	Sr. Roberto Palli, B., La Romana, Dom. Rep., W.I. English an-	6.280 COHB 47.77	P. O. Box 85, Sancti-Spiritus, Santa Clara, Cuba, Weekdays 9-10 a.m.,
9.120		p.m.; Sat. 6-7 p.m. La Paz. Bolivia, S.A. (see CP7.		nouncements regular. Weekdays 12:10-2:10 p.m.; 6:10-11 p.m. Sun.	6.280 HIG	Av. Jose Trujillo No. 20, Cludad
32.89 9.030	COBZ	P.O. Box 866, Havana, Cuba. S-4	6.720 PMH	12:10-2:40 p.m. Bandoeng. Java N.E.I. (see PLP.	47.77	Trufillo, Dom. Rep., W.I. Daily 7:10-8:40 a.m.; 12:40-2:10 p.m.;
33.32		chimes. O-C: Record. "Popular Melodles" 7:45 a.m12:30 a.m.	6.690 TIEP	11.000 mc.) Dally 5:30-11 a.m. Apartado 227, San Jose, Costa Rica.	6.275 DAX4G	8:10-9:40 p.m. Avda. Abancay, 915-923, Lima, Peru.
8.948		Sat. to 2 a.ni. Casilla 691. Quito, Ecuador, S.A.	6.668 HC2RL	C.A. Daily 7-11 p.m. P. O. Box 759, Guayaquil, Ecuador.	47.81	S.A. C: Good Night Sweetheart. Daily 7-11:30 p.m.
33.53		O: March Patria. 1: 4 blows on kong. C: Ecuadorian National	44.99	S.A. O-C: Ecuadorian National Anthem. English each 15 mins.	6.270 YV5RP 47.85	P. O. Box 508, Caracas, Venezuela, S.A. Daily 6-11:45 p.m.
		Anthem. Daily 7:30-8:45 a.m. Exc. Mon. 11:30 a.m2:30 p.m.:		Sunday 5:30-7:30 p. m.; Tues. 9-11 p.m. Veri—U. S. postage.	6.250 YV5RJ 48.00	Sr. Edmundo Suegart. Prop., Cara- cas, Venezuela, S.A. Daily 5:30-
		5-10 p.m. (to 7 p.m. on 4.107 me.; after 7 p.m. on 4.107 mc.	6.630 HIT 45.25	Dom. Rep., W.I. O-C: Anchors	6.243 HIN	9:30 q.m. Calle Arzobispo Merino #97, Ciudad
8.840	ZMBJ	wellington, N. Z. (see 13.600 mc.)		Aweigh. English. Daily exc. Sun. 12:19-1:49 p.m.; 6:10-8:40 p.m.	48.05	Trujillo, Dom. Rep., W.I. English each 15 mins. (see 12.500 mc.) Weekdays 11:40 a.m2:40
33.94 8.795		Sun. 6:40-7 p.m.; daily 1-3 a.m. Ministerio de Guerra, Military Serv-		OX 1st Sat. 11:10 p.m1:10 a.m. Apartado 98, Riobamba, Ecuador,		p.m.; 7:10-9:10 p.m. Sun 11:10 a.m3:40 p.m.
34.13		ice. Bogota, Colombia. S.A. Mon. and Thurs. news 7-7:30 p.m.	45.33	S.A. English ea. 15 mins. O: Bugle call. Thursday 9:15-11:15	6.240 HI8Q	Julio O. Garcia Alardo, Cludad Tru- jillo, Dom. Rep., W.I. Dally 10:40
8.665 34.62		Finlay No. 3, Altos, Camaguey, Cuha. S-3 tone gong, each 4	6.580 "Radio	p.m. Verl—U, S. postage. Tetuan, Spanish Moroeco, Africa. O:	48.08 6.235 HRD	a.m1:40 p.m.; 4:40-8:40 p.m. Sr. Tulio Castaneda, Director, La
		hr. English Ann. Each ½ hr. O: "Allegiance March" C-None.	45.59 Guardia Civil**	March of the Callph. C: Spanish National Anthem. I and S:	48.11	Ceiba, Honduras, C.A. English on the hour. O: Solo Tuyo. C: In-
		Week days 10:30 a.m12:30 p.m. 7-10:30 p.m. Sun. 10 a.m12:30	6.575 HCIVT 45.63	chimes. Dally 2-3 p.m.; 7-8 p.m. Ambato, Ecuador, S.A. Mon., Wed., Fri. 8-10:30 p.m. Verl-U. S.		termezzo No. I. Plano 10:58 p.m. Good Night Melody. No signals.
	YNIPR	A Mejewsky, Gerente. Managua, Nicaragua, C.A. Daily 1-2:30	6.550 TIRCC	postage. Apartado 1064, San Jose, Costa Rica.	6.230 YVIRG	Daily exc. Sun. 8-11 p.m. Radio Valera, Valera, Venezuela,
34.97		p.m.; 7:30-10:30 p.m. Verl—5c	45.81	C.A. Tues. & Sat. 6-7 p.m., Thurs. 6-7 p.m., 8-9 p.m. Sun. 11	48.15	S.A. S: 1 bell O-C: Local March. Daily 11 a.m12:30 p.m.: 5:30-
	YNLG	U.S. postage. Sr. Benjamin T. Gurranne. L., Managua, Nicaragua. C.A. Daily	6.545 YV6RB	a.m1 p.m., 8-10 p.m. Apartado 34, Cludad Bollvar, Vene-	6.210 YVIRI	9:30 p.m. Radio Coro, Coro, Venezuela, S.A.
35.27		1-2:30 p.m.: 7:30-9:45 p.m. Veri— 5c U.S. postage.	45.84	zuela, S.A. Daily 7.10 p.m.; Sun. 3-6 p.m.	48.31 6.200 COKG	Daily 7:30-9:30 p.m. Apartado 137, Santiago, Cuba, Daily
	HC2CW	Casilla 1166, Guayaquil, Ecuador.	6.535 YNIGG	Managua, Nicaragua, C.A. Daily	48.39	5-6 p.m.; 9:30-10:30 p.m.; Sun- days 12:01-1 a.m.
35.70		S.A. O-C: Sangre Ecuatoriana. Weekdays 11:30 a.m12:30 p.m.:	45.91 6.520 YV4RB	6-10 p.m.; Verl—5c U. S. postage. Valencia, Venezuela, S.A. C: Bugle	6.200 XEXS 48.39	Secretaria de la Economia Nacional, Mexico, D.F. Daily 7-11 p.m.
	7010	7-11 p.m. Sun. 3-5 p.m. Verl— U. S. postage.	46.01 6.500 H1L	call, taps and off. Daily 11 a.m 1:30 p.m.; 5:30-9:30 p.m. Amrtado 623, Ciudad Trujillo, Dom.	6.190 HIIA 48.47	P. O. Box 423. Santiago de los Caballeros, Dom. Rep., W.I. I:
8.110 37.00		Radio Prieto ZP10, Asuncion, Para- guay, S.A. Dally 8-10 p.m. P.O. Box 805, Guayaquil, Ecuador,	46.15	Rep., W.I. Daily 12-2 p.m.; 6-8		Gong, C: Anchors Aweigh, Dally 11:40 a.m1:40 p.m.: 7:40-9:40
38.19		S.A. S: Gong. O-C: El Cor- covado (Carloca fox). Dally 9	6.500 YVIRM 46.15	Maracaibo, Venezuela, S.A. Daily 6-9:30 p.m.	6.170 HJ3ABF 48.62	Apartado 317, Bogota, Colombia, S.A. C: Good Night Sweetheart.
		a.m2 p.m.; 4-11 p.m. Verl— U. S. postage.	6.482 HI4D 46.28	Cludad Trujillo, Dom. Rep., W.I. Mon. & Sat. 11:55 a.m1:40	6.160 VPB	Dally 11 a.m2 p.m.; 6-11 p.m. Radio Club of Cavion and So. India,
7.797 38.49		Geneva. Switzerland (see HBJ. 14.535 mc.) Saturdays 5:30-6 p.m.	6.480 EDR-4	p.m.: 4:40-7:40 p.m. Radio Poste, Palma de Mallorea,	48.70	P. O. Box 282. Colombo, Ceylon. S: Time on hour, 6 pips. 1. Bow Bells, infrequently. Daily 7-
7.550 39.74	TIBWS	Rica, C.A. Weekdays 5-7 p.m.:	46.30	Balearte Islands. Daily 4:30-5:15 p.m.		9:30 a.m.; Saturdays to 12:30 p.m.
7.510	JVP	8:30-10 p.m. Sun. 4-5 p.m. Nazaki, Japan (see 21.520 mc.)	6.479 HISA 46.30	Apartado 1312. Cludad Trujillo. Dom. Rep., W.I. English each 15	6.158 YV5RD 48.72	Radio Venezuela, Caracas, Vene- zuela, S.A. I: 5 strokes of bell.
	HCICE	3-7:30 a.m. Irregular. Abartado 485. Quito, Ecuador, S.A.		mins. O-C: March General Alvaro Obregon. S: 2 strokes of bell.	10.12	0-C: Triunfo Aereo. Weekdays 6:30-7:30 a.m.: 10:30 a.m1:30
40.48		Thursdays 9-19 p.m. Veri—U.S. postage. Paris. France (see 9.523 mc.) Daily		Daily 8:40-10:40 a. m.; 2:40-4:40 p.m.; Sat. 9:10-10:40 p.m.	C ISO MILABII	b.m.; 3:30-10 p.m. Sun. 8:30 a.m 10:30 p.m.
40.65	"Radio Liberte"	7-8 p.m. Secretaria de Relaciones Exteriores.	6.450 HI4V 46.51	Santiago Francisco de Macoris, Dom. Rep., W.I. Daily 11.40 a.m1:40	48.78	Pereira, Caldas, Colombia, S.A. No English. Official march El Hombre Payaso. C: Overture-chorus voices.
40.65	EARAB	Mexico, D.F. Sundays 6-8 p.m. Radio Club Tenerife, Apartado 225.	6.445 YVQ	p.m.; 6:40-9:15 p.m. Gobierno do Venezuela, Maracay,		No signals. Daily 9:30 a.m12 noon; 6:15-10 p.m.
41.60		Santa Cruz. Tenerife, C.I. O-C: Lady of Spain. English on Sat-	46.55 6.420 HIIS	Venezuela, S.A. 8-9 p.m. Satur- days. Santiago de los Caballeros. Dom.	6.150 CJRO 48.78	Winnipeg, Manitoba, Canada (see CJRX, 11.270 mc.) Weekdays
		urdays only. Mon., Wed., Frl., Sat. 3:15-4:15 p.m.	46.73	Rep., W.J. Daily 11:40 s.m 1:40 p.m.; 5:40-7:40 p.m.	6.150 H15N	6.30-11 p.m. Sundays 5-10 p.m. Moca, Dom. Rep., W.I. Daily 6:40-
7.203 41.64		San Schastian. Gomera. C.I. (see 10.370 mc.) Daily 4 p.m12 a.m.	6.420 YV6RC 46.73	Ciudad Bolivar, Venezuela, S.A. Daily 10:30 a.m1:30 p.m.; 4:30-	48.78	8:40 a.m.; 10:40 a.m2:40 p.m. 4:40-8:40 p.m.
	YNAM	and later. A Majewsky, Gerente, Managua, Nicaragua, C.A. Daily 7-10 p.m.	6.410 TIPG	9:30 p.m. Apartado 225, San Jose, Costa Rica.	6.150 OAX1A 48.78	Sr. J. Carlos Montjoy D., Casilia No. 9, Chiclayo, Peru. Daily exc. Sat.
41.67	CREAA	Verl—5c U. S. Postage. Lobito, Portuguese West Africa (see	46.80	C.A. O-C: Parade of the Wooden Soldlers. Daily 7:30-9:30 a.m.; 12-2 p.m.; 6-11:30 p.m.	6.140 W8XK	8-11 p.m.; Sat. 8 p.m12 a.m. Pittsburgh. Pa. (see 21.540 mc.)
41.80		9.666 mc.) Wed. and Sat. 2:45- 4.30 p.m.	4.400 YVERM	Apartado 1931, Caracas, Venezuela, S. A. Weekdays 11 a.m1:30 p.m.;	48.86	Daily 10 p.m1 a.m.
7.100 42.25	FORAA	Radio Club Oceanien, Alfred T. Porta, Pres., Papeete, Tahiti, Tues.		4:30-9:30 p.m.; Sun. 9:30 a.m 1:30 p.m.; 5-7:30 p.m.	6.140 ZEB 48.86	Sun. 3-5 a.m.; Tues, and Thurs.
7,030	EARAH	and Fri. 11 p.m1 a.m. El Coronel Jefe de Estado, de las	6.375 YV5RF 47.10	Apartado 983, Caracas, Venezuela, S.A. C: Organ; Blue Danube.	6 120 1114 110	1:15-3:15 p.m.
42.67		Mayor de las Fuezas, Militares, Tetuan, Spanish Morocco, Africa.		Daily 6:30-7:30 a.m.; 10:30 a.m 1:30 p.m.; 4:30-10:30 p.m.	6.138 HJ4ABD 48.88	Sr. Luis Emiro Melia. Gerente, Medelin. Colombia. S.A. O-C: Part 4a William Tell (see 5.900-5.780
		Daily 4-4:25 p.m.; 12-2:30 a.m. 1r-regular.	6.360 YVIRH 47.17	P. O. Box 261. Maracaibo. Venezuela, S.A. O: Jealusie. C: Er		mc.) Weekdays 10 a.m2 p.m.; 4- 11 p.m. Sun. 11 a.m3 p.m.; 7-11
6.975 43.01	HCETC	Abartado 134, Quito, Ecuador, S.A. Sat. and Mon. 7:45-9 p.m. Veri—		Weicht der Sonne Nicht-march. Weekdays 5:45-6:45 a.m.; 10:30- a.m1:30 p.m.; 3:30-10:30 p.m.	6.137 CR7AA	p.m. Veri slow. P.O. Box 594, Lourenco Marques.
	H12D	U. S. postage. Verl slow. Association cla Dominicana. Ciudad		English 10-10:30 p.m. Sunday 8:30 a.m2:30 p.m.	48.88	Portuguese East Africa. O: A Maria de Fonte. C: A Portu-
43.48		Trufillo. Dom. Rep., W.I. Daily 6:40-8:40 a.m.; 10:40 a.m2:40	6.351 HRPI 47.24	Sr. Manuel E. Escota, Director, San Pedro Sula, Honduras, C.A.		guesa. Weekdays 12:15-1 a.m.; 4:30-6:30 a.m.; 9:30-11 a.m.;
	TIOW	p.m.; 4:40-8:40 p.m. P. O. Box 45, Port Limon. Costa Rica. C.A. Weekdays 10-11:30	11.25	Weekdays 12-2 p.m.; 7:45-10 p.m. Veri—5c U. S. postage.		12:30-4 p.m. Sundays 5-7 a.m.; 10 a.m12:30 p.m.; 2-4 p.m.
43.80	XGDX	p.m.: Sun. 2-3 p.m. Central Broadcasting Committee of	6.340 HIIX 47.32	Ciudad Truillo. Dom. Rep., W.I. (see 15.280 mc.) Weekdays 12:10-	6.133 XEXA 48.91	Mexico, D.F. (see 11.880 me.) Week- days 8:30-11 a.m.; 2:30-4:30 p.m.;
43.09		Kuomintang, Nanklng, China. Chinese except English 8:15 a.m.		1:10 p.m.; Tues. and Fri. 8:10- 10:10 p.m.; Sun. 7:40-10:40 a.m.		7 p.m12 a.m. Sunday 11 a.m 2 p.m.: 5-10 p.m.
		E.S.T. O-C: No regular selections. Weekdays 5:30-8:30 a.m. Sun.	6.330 JZG 47.39	Nazaki, Japan (see 21.520 me.) Irregular.	6.130 VP3BG 48.94	Crystal Broadcasting Co., Philhar- monic Bldgs., Georgetown, British
6.800	H17P	7-9 a.m. Calle Jose Reyes No. 35, Ciudad	6.330 COCW 47.39	Apartado 130, Havana, Cuba, Daily 7 a.m12 midnight. Port-au-Prince, Halti, W.I. (see		Guiana, S.A. O; Serenade, C; Good Night My Love and God Save
44.12		Trujillo. Dom. Rep. W. I. Week-days 12:40-1:40 p.m.; 6:40-8:40	6.325 HH3NW 47.43	HH3W. 9.645 me.) Weekdays 1-2 p.m.; 7-9:30 p.m.		The King. Week-days 10:15-11:15 a.m. 3-7:45 p.m. Sundays 6:45-
6.788	PZH	p.m.; Sun. 9:40-10:40 a.m. Paramaribo (Surinam). Dutch	6.316 HIZ 47.50	Calle Duarte No. 68, Cindad Truillo. Dom. Rep., W.I. Daily 11:30 a.m		8:45 a.m.; 4:45-6:45 b.m. Verl slow.
44.20		Guiana, S.A. Weekdays 2:45-4:45. 5:45-9:45 p.m. Sun. 9:45-11:45		2:45 p.m.; 5:30-9 p.m.; Sat. to 10 and 11 p.m.	6.130 ZGE 48.94	Kuala Lumpur, Maiaya States, S.S. Sun., Tues., Fri. 6:40-8:40 a.m.
6.780	нін	a.m. Veri slow. San Pedro de Macoris, Dom. Rep.,	6.310 TG2 47.54	Director General of Electrical Com- munications, Guatemala City,	6.130 LKJ1 48.94	Jeloy, Norway (see 9.530 mc.) Daily 11 a.m5 p.m.
44.25		W.I. Daily 12:10-1:40 p.m.; 7:40- 9 p.m. Sun. 5:10-6:40 p.m. DX		Guatemala, C.A. Irregular. 11 p.m2 a.m. No I.R.C. required.	6.130 COCD 48.94	P.O. Box 2294, Havana, Cuba, Eng- lish each 15 mins. O: in a Clock
6.750	JVT	2:40-3:40 a.m. Nazaki, Japan (see 21.520 mc.) 4:30-	6.300 YV4RD 47.62	Sr. Luis Croquer, Prop., Maracay, Venezuela, S.A. Weekdays 6:30-		Store, C: Good Night, Weekdays 9 a.m1 a.m. Sundays 1-3 a.m.
44.44		7:30 a.m. trregular.		9:30 p.m.	ı	DX 10 a.m8 p.m.
540						ATT WAVE DADIO

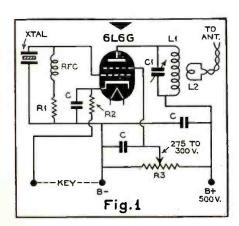
Mc. & M. Call	Location & Schedule	Mr. & M. Coll	Location & Schedule	Mc. & M. Call	Location & Schedule
6.130 VE9HX 48.94	P.O. Box 998, Halifax, N. S., Can- ada, O-C: Oh Canada, Chimes 15 min. periods. Sun. 3:55-9:45 p.m. Mon. to Fri. 6 a.m0-45	6.070 CFRX 49.42 6.065 XEXR	37 Bloor St., West, Toronto, On- tario, Canada, Daily exc. Sun. 6:30 a.m11 p.m.; Sun. 9:30 a.m 11 p.m. Departamento Autonomo de Propa-	6.000 XEBT 50.00	P.O. Box 79-44. Mexico. D.F. 1: 3 blasts on cookoo born. Siren near closing. O: Las Mananitas. C: Liebestraum. Daily 10 a.m 1 a.m.
6.128 HJ1ABB 48.96	p.m. Sat. 10 a.m9:45 p.m. Apartado 715, Barranquilla, Colum- bla, S.A. I: 3 chimes. S: 1 chime between advertisements. C:	49.46 6.065 SBO	ganda y Publicidad, Mexico, D. F. Daily 6-11:30 p.m. Motala, Sweden (see 11.705 mc.)	6.000 FIQA 50.00	Director of Posts and Telegraphs. Tananarive, Madagascar. Daily 12:30-12:45 a.m.; 3:30-4:30 a.m.;
6.125 CXA4	La Golondrina. Daily 11:45 a.m 1 p.m.; 5:30-10 p.m. Verl slow. Mercedes 823, Montevideo. Uruguay,	49.46 6.060 W8XAL 49.50	Daily 4-5 p.m. Crosley Radio Corp., Cincinnati, Ohio. Weekdays 6:30 a.m8 p.m.; 11 p.m2 a.m.	6.000 RV59 50.00 ◆ 5.980 HJ2ABD	10-11 a.m. Moscow, U.S.S.R. (see RKI, 15.040 mc.) No i.R.C. required. Calle 2 No. 1205. Bucaramanga,
48.98 6.122 HP5H 49.00	S.A. Daily 8 a.m12 noon; 2-10 p.m. Voice of the People. Panama City, Panama. C. A. Daily 7-10 p.m.	6.060 W3XAU 49.50 6.060 OXY	Philadelphia. Pa. (see 9.590 mc.) Daily 7-10 p.m. Statsradiofonien. Heibergsgade 7.	50.17 5.969 HVJ	Colombia, S.A. Daily 11:30 a.m 12:30 p.m.; 6-10 p.m. Vatican City (see 15.121 inc.)
6.122 HJ3ABX 40.00	Apartado 26-65. Bogota. Colombia. S.A. Weekdays 10:30 a.m2 p.m.; 5:30-11:30 p.m. Sundays 12-1:30 p.m.; 6-11 p.m.	49.50	Copenhagen. Denmark. 0: one going stroke. C: There is a Winsome Land. Weekdays 1-6:30 p.m. Sun. 11 a.m6:30 p.m.	50.26 5.955 HJN 50.35	2-2-15 p.m. Sun. 5-5:30 a.m. Minister of Education Nacional. Bogota. Colombia. Dally II a.m 2 p.m.: 5-10:30 p.m.
6.120 XEFT 49.02 ◆	Vera Cruz, Mexico (see 9.550 mc.)	6.050 GSA 49,59 ◆ ◆	Daventry, England (see 26,100 me.)	5.940 TG2X 50.51	De la Policia Nacional, Guatemala City, Guatemala, C.A. Dally 4-6
6.120 W2XE 49.02 ♠ 6.120 XEUZ	Wayne, N. J. (see 21.520 mc.) F. J. Stavoli, Chief Eng'r., Radio	6.050 HJ3ABD 49.59	Abarlado 509. Bogota, Colombia, S. A. O: Para Ti Rio Rita, C: Rio Rita and National Anthem.		p.m. Mon., Thurs., Sat. 10-11:30 p.m. Sundays 1-2 p.m. No I.R.C. required.
49.02	Nacional, Mexico, D.F. S: 5 bells (chimes) O-C; Marcha Dragona, Daily 10 a.m1 p.m.; 7 p.m2 a.m. DX 1-2 a.m.		Week-days 9 a.m2 p.m.; 6 p.m 12 a.m. Tues, and Thurs, to 3 p.m. Wed, and Fri, begin 5:30 p.m.	5.930 PJC1 50.59	Curacaosche Radio Vereeniging, Willemstad Curacao, N.W.I. O: Electrical gong, 4 strokes and re- peat 5 mins. O-C: National
6.115 OLR2C 49.06	Prague. Czechoslovakia (see 21.450 mc.) S: Bells. Irregular (see 15.230-11.840 mc.)	6.050 XEXF 49.59	Secretaria de la Economia Nacional, Mexico, D. F. Daily 8 p.m12 a.m.	5.930 YVIRL	anthem. Weekdays 6:36-8:36 p.m. Sun. 10:36 a.m12:36 p.m. 1'.O. 247, Maracaibo, Venezuela.
6.110 HJ4ABB 49.10	Apartado 175, Manizales, Colombia, S.A. Daily 11 a.m1 p.m.; 5-8 p.m. Verl slow.	6.045 XETW 49.62 6.043 HJIABG	Francisco I. Madero. 10, Tampico. Mexico. Daily 7 p.m12 a.m. Apartado 674. Barranquilla. Colom-	50.59	S.A. Weekdays 11 a.m1 p.m.; 4:30-9:30 p.m. Sun. 8:30 a.m 2:30 p.m.
6.110 GSL 49.10 ◆ ◆ 6.110 XEPW	Daventry, England (see 26.100 mc.) Enrique Arzamendi, Gen'i, Mgr.,	49.62	bia S. A. Dally 11 a.m11 p.m.; Sun. 11 a.m8 p.m.	5.910 YV4RH 50.76	Valencia, Venezuela, S.A. Daily 8-11:30 p.m.
49.10	Mexico, D.F. S: 5 chimes of gong. O-C: Vall a dolld Azteca	6.040 YDA 49.67	Fandjong Priok, Java N. E. I. (see 15.150 mc.) Daily 10:30 p.m2 a,m,	5.910 HH2S 50.76 5.905 TILS	Port-au-Prince, Haitl, W.I. (see 11.570 mc.) Dally 7-10 p.m. P.O. Box No. 3, San Jose, Costa
6.109 VUC	march. Dally exc. Mondays 11 a.m4 p.m.; 7 p.m12 a.m. Mon- days 9 a.m4 p.m. 1 Garstin Place, Calcutta, India, S:	6.040 W4XB 49.67 6.040 WIXAL 49.67	Herald Bldg., Miami, Fla. In service again before Sept. 15. Boston, Mass. (see 21.460 mc.) irregular	50.80	Rica, C.A. S: none. O: Wash- ington and Lee Swing. C: Adlos MI Chapparrita. Weekdays 12-3 p.n.; 6-11 p.m. Sundays irregular.
49.10	none. C: God Save The King. Daily 8 a.m12:30 p.m. 11 p.m 12:30 a.m.	6.030 OLR2B 49.75	Prague, Czechoslovakia (see 21.450 mc.) irregular, (see 15.230-11.840 mc.)	5.900 ZNB 50.84	Government Engineer, Mafeking, South Africa. Mon. to Fri. 1-2:30 p.m. Sun. 1:30-2:30 p.m.
6.100 YUA 49.18	Director. Bureau Central de Presse. Belgrade, Yusoslavia. S: Short tune on flute. O-C: National Anthem. Daily 12:45 a.m6 p.m.	6.030 HP5B 49.75	P.O. Box 910. Panama City, Panama. English and Spanish. C: A Happy Good Night and Good Night Sweetheart. Daily	5.900 HJ4ABD 50.85	Medellin, Colombia, S.A. (see 6.138-5.780 mc.) Weekdays 10 a.m2 p.m.; 4-11 p.m. Sun, 11 a.m3 p.m.; 7-11 p.m. Veri slow,
6.100 W9XF 49.18	O-C: Star Spangled Banner. Dally 5-8:05 p.m., 12:05-1 a.m.	6.030 HJ4ABP 49.75	11:30 a.m1 p.m.; 5-10 p.m. Emisora Philco, Medellin, Colombia, S.A. Daily 8 a.m11 p.m.	5.885 H19B 50.98	l'.O. Box 95, Santiago de los Cabal- leros. Dom. Rep., W.I. O-C: Piano Solo-Vals Evocacion, Week-
6.100 W3XAL 49.18 6.097 ZTJ	Bound Brook, N. J. (see 17.780 mc.) Daily 9:15 p.m1 n.m. African Broadcasting Co., Inc.	6.030 VE9CA 49.75	Toronto General Trust Bldg., Cal- gary, Alberta, Canada, C: Lights Out, S: None, Weekdays 9 a.m.		days 7:25-8:40 a.m.; 11:55 a.m 2:10 p.m.; 4:55-7:40 p.m. Sun- days 11:40 a.m2:40 p.m.
49.20	P.O. Box 4559, Johannesburg, South Africa. Physical session. O: Bugles—Reveille. C: Cook House.	6.030 XEBQ	1 a.m. Thurs, to 2 a.m. Sun. 12 noon-12:30 a.m. Astillero 35, Mazatlan, Mexico.	5.880 YV3RA 51.02	Ramulsimoto. Venezuela (see YV3RB, 9.565 mc.) Daily 11:30 a.m12:30 p.m.; 5:30-9:30 p.m.
	I: chimes. C: God Save The King. Sun. 4-5 a.m.; 12:15-3:15 p.m. Weekdays 12:12:45 p.m.; 3:15-5 a.m. and 9 a.m4 p.m.	49.75 6.025 HJIABJ 49.79	Daily 8-11:30 p.m. Santa Marta, Colombia, S.A. Daily 11:30 a.m2 p.m.; 5:30-10:30 p.m.	5.875 HRN 51.11	Tegucigalpa, Honduras, C.A. C: Good Night Melody (Ted Lewis.) Dally 7-10 p.m. Veries—100 U.S. cash. Veri slow.
6.997 "Radio 49.94 Burma"	goon. Burma. C: God Save the King. Daily 9:10-9:40 a.m.	6.020 DJC 49.83 6.020 XEUW	Zeesen, Germany (see 17.760 mc.) Daily 11:35-4:30 p.m. Av. Independencia 98. Vera Cruz.	5.865 H111 51.15	Abartado 204. San Pedro de Macoris, Dom. Rep., W.I. O-C:
6.097 HJ4ABE 49.20	Medellin, Colombia S. A. 1: Morse letter "M," S: 4 chimes. Daily 9:30 a.m1 p.m.; 5-11:30 p.m.	49.83	Mexico. S: Marimba. O: March Victoria. C: La Golondrinas. Daily 8 n.m12 midnight.		Waltz, Sweet Remembrance, English very soldom, S: none, Daily 11:40 a.m1:40 p.m.; 5:40-9:40
6.095 JZH 49.22 6.092 OAX4Z	Nozaki, Japan (see 21.520 mc.) irregular. Lima, Peru (see OAX4T, 9.562 mc.)	6.015 H13U 49.88	Apartado 23, Santiago de los Cabal- leros. Dom. Rep., W.I. O-C: Organ Maria My Own. Weekdays	5.850 YVIRB 51.28	p.m. P.O. Box 37, Maracaibo. Venezuela, S.A. English and Spanish. O-C:
49.24 6.090 CRCX 49.26 ●	Daily 7-11:30 p.m. Bowmanville. Ont Canada (see 24.380 mc.) Weekdays 12-8 p.m.; Sun 11 a.m8 p.m. Sat. North-	6.015 XEWI	7:10-8:40 a.m.; 10:40 a.m1:40 p.m.; 4:40-9:40 p.m. Sun. 10:40 a.m1:40 p.m. only. Mexico. D.F. (see 11.900 mc.)	01.20	Strike Up The Band. Daily exc. Sun. 10:45 a.m12:45 p.m.; 4:45- 9:45 p.m. Sun. 8:45 a.m9:45 p.m.; Mon., Wed., Fri. 5:45-8:15
6.090 ZBW-2 49.26	ern Messenger 11 p.m12 a.m. Hong Kong, China (see 9.525 mc.)	49.88 6.012 HJ3ABH	Apartado 565, Bogota, Colombia. S.A. I: 3 chime notes. Week-	E 920 TICRU	a.m. Tues., Thurs., Sat. 5:45- 9:45 a.m.
6.090 HJ4ABC 49.26 6.085 HJ5ABD	Ibague, Colombia, S.A. Daily 6-11 p.m. Cali, Colombia, S.A. Daily 11 s.m.	49.90	days 11:30 a.m2 p.m.; 6-11 p.m. Sun. 12-2 p.m.; 4-11 p.m.	5.830 TIGPH 51.46	Apartado 800, San Jose, Costa Rica, C.A. C: Good Night Melody (Ted Lewis). Weekdays 8-11 p.m.
49.30 6.082 VQ7LO 40.33	2 p.m.; 6-11 p.m. P.O. Box 777, Nnirobl. Kenya Colony, Africa. English used. C: God Save The King. Time signal	6.010 VP3MR 49.02	16. Robb and Hincks Sts. George- town, British Gulana. S.A. Week- days 4:45-8:45 p.m.; Mon., Wed., Fri. 10:15-11:15 a.m. Sun. 8:45- 11:15.	5.800 YV5RC 51.72	P.O. Box 2009. Caracas. Venezuela. S.A. I: 4 chimes. O-C: Official IBB March. Busies, whistles be- fore closing. Daily exc. Sun. 7-8
	6 pips on hour. Dally exc. Sun- day 5:30-6 a.m. Dally 11:15 a.m 2-15 p.m. Tues. and Thurs. 8:15-	6.010 VK9MJ 40.92	11:15 a.m. M. V. Kanimhla. Sydney. Australia (see 11.710 mc.) 11 p.m8 a.m. and later.		n.m.: 10:45 a.m1:45 p.m.: 3:45- 9:30 p.m. Sunday 8:30 a.m 10:30 p.m.
6.080 W9XAA 40.34	9-15 a.m. Chicago, Ill. (see 17.780 mc.) Week days 7:30-9 a.m., 6 h.m1 a.m. Sun, 11 a.m1 p.m., 6 p.m1	6.010 COCO 49.92	P.O. Box 98, Havana, Cuba. Eng- lish and Cuban. Dally 8 a.m 10 p.m.	5.800 ZEC 51.72 5.780 OAX4D	P.O. Box 792. Salisbury. Rhodesta. South Africa. Sun. 3-5 a.m.; Tues. and Fri. 1:15-3:15 p.m. All American Cables. Ltd., Casilla
6.080 ZHJ 49.34	n.m., Penang Wireless Society Headquar- ters, 40 Perak Boad, Penang, S.S.	6.010 OLR2A 49.92	Prague, Czechoslovakia (see 21.450 mc.) Irregular (see 15.230-11.840 mc.)	51.90	2336. Lima, Peru, S.A. Signs on and off Morse code. No signals. English and Spanish. Wed., Sat.
6.080 CP5 40.34	Dally 6:40-8:40 a.m. La Paz, Bolivia, S.A. (see CP7, 15.300 mc.) Irregular,	6.005 HP5K 49.96	P.O. Box 33. Colon, Panama, C.A. S: 3 chimes, ea. 15 m. O-C: Merry Widow Waltz. Daily exc.	5.780 HJ4ABD	9-11:30 p.m. Medellin, Colombia, S.A. (see 6.138- 5.900 mc.) Weekdays 10 a.m2
6.080 VE9CS 49.34	743 Davie St., Vancouver, B.C., Canada, O: O Canada: C: God Save The King. S: 3 strokes rong. Sun. 12 noon-1:30 a.m. Mon., Thurs. Sat. 9:30 a.m. 8:330 p.m.	6.005 CFCX 49.96	Sun. 7-9 a.m.; 11:30 a.m1 p.m.; 6-11 p.m. Sun. 10 a.m12 a.m. P.O. Box 1690. Montreal. Quebec. Canada. Weekdays 6:44 a.m12 midnight. Sundays 8 a.m10:15	51.90 5.758 YNOP 52.10	p.m.; 4-11 p.m. Sun. 11 a.m3 p.m.; 7-11 p.m. Verl slow. Radio Bayer. Managua. Nicaragua. C.A. Weekdays 8:30-10:30 p.m.
6.080 HP5F 40.34	Tues. Wed., Fri. 9:30 a.m2:30 a.m. Hotel Carlton, Colon. Panama. C.A. Weckdays 11 a.m1 p.m.; 7-10	6.005 VE9DN 49.96	P.m. Montreal, Quebec, Canada (see CFCX, 6.005 mc.) Sat. 11 p.m 12 a.m. Fall, winter and spring.	5.755 YV2RA 52.13	Verl—5c U. S. Postage. San Cristobal, Venezuela. English each 15 mins. S: 6 strokes gons. O-C: March. El Capitan. Week-
6.079 DJM	p.m.; Sun. 10:45-11:30 a.m. 7-10 p.m. Zeesen. Germany (see 17.760 mc.)	6.000 CXA2 50.00	Rio Negro, Montevideo, Uruguay, S.A. O: Voluntary Trumpeter, C: Good Night Melody, Daily 10:30 a.m.	5.725 HCIPM	days 11:30 a.m12:30 p.m.; 5:30- 9 p.m. Sun. 5:30-10 p.m. P.O. Box 664, Quito, Ecuador, S.A.
49.35 6.075 XECU 49.38	irregular. Hidalgo 579. Gundalajara Jab., Mexico. O-C: Ojos Tapatious. 1: Train in motion. Dally 9-11 a.m.;	6.000 HJIABC 50.00	10:30 p.m. Sr. Rafel Valencia Ibanez. Quibdo. Colombia. S.A. O-C: March.	52.40 5.713 TGS	O-C: La Marcha de Alda. Sat- urdays 9-11 p.m. Casa de Presidencial, Guatemala
6.070 YVIRD 40.42	1-4 p.m.; 8-11:30 p.m. or 12a.m. P. O. Box 100. Maracalbo. Venezu- ela. S. A. Daily 8 p.m12 a.m.	-	Relator. S: 2 blows Chinese gong. Sun. 3-5 p.m. Wed. Sat. 5-6 p.m. Daily 6-9 p.m.	52.51	City, Guatemain. C.A. Sun., Wed. Fri. 6-8 p.m. No I.R.C. needed. intinued on page 545)

Queries

Question No. 41: Having recently acquired a Class B ticket, I built up a simple transmitter using a 6L6G tube as described in one of the handbooks. The transmitter is crystal controlled and operates-or rather should operate-in the 80-meter band. However, I have been unable to make it operate satisfactorily, even though I have tried variations of the circuit. While the circuit will oscillate feebly without load, the moment the antenna is connected, the transmitter either refuses to oscillate or does so with poor keying and a decided chirp. The tube tests okay-in fact is better than the average run, as it was selected from a group of six.—A. W. P., Binghamton, N. Y.

Answer The chances are the trouble is a poor crystal. Many beginners try to save money on crystals. It is poor economy, as only the best crystal will give really satisfactory service. This is particularly true in the case of simple transmitters where the maximum of power must be taken directly from the crystal-controlled oscillator. We suggest that A. W. P. borrow several crystals and note if there is any difference in operation.

If other crystals do not give better results, the crystal may be exonerated, and the trouble is probably due to too close coupling between the antenna and the plate tank circuit. A. W. P. does not say how the power is being transferred to the antenna, but the most simple method



This simple transmitter has worked well in the AWR lab. Values—C, 0.1 mfd.; R1, 10,000 ohms; R2, 200 ohms; R3, 20,000 ohms, 50 watts; RFC, 2.5 to 3 mh.

A BEGINNER'S TRANSMITTER . . . BCL INQUIRY . . . FIVE METER RECEPTION.

HE primary purpose of the Queries Department is to solve the technical and semi-technical problems of our readers who feel they require such assistance. However, questions, so long as they are related to radio, need not be of a technical nature. | Every question will be answered personally, by mail. A self-addressed and stamped envelope should be included. In questions concerning specific apparatus, it will be of considerable assistance to our technicians if the inquiry is accompanied with a wiring diagram, original operating instructions, and all relevant literature. While it is the desire of this department to be of assistance in all possible instances, it should be borne in mind that the manufacturer will occasionally be in a position to give better advice concerning his own product, and usually maintains a technical department at the service of those who purchase his equipment.

is by means of a twisted transmission line feeding the center of a half-wave doublet. The transmission line is coupled to the plate coil by means of a fraction of a turn to several turns of wire.

Many of the commercially made tank coils incorporate a two-turn coupling link. This is quite all right for link coupling to a succeeding amplifier circuit, but is usually considerably too much for coupling directly to the antenna transmission line. With excess coupling, the circuit will not oscillate. At critical coupling, the circuit will oscillate, but the keying will lag, and the signal will have a pronounced chirp. Coupling should be loosened until keying is perfect and the signal is devoid of chirp. Sometimes less than three-quarters of a turn must be used.

This applies only when the antenna is being coupled directly to the crystalcontrolled oscillator. When coupled to an amplifier tank coil, more turns may be used. In fact occasionally four to five turns may be necessary to load the finals so that they draw their rated power.

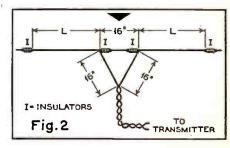
A.W.R. has found the most reliable of the simple 6L6G circuits to be that shown in Fig. 1. The data on C1 and L1 for the different bands can be secured from any of the handbooks. Coil L2 will be from ½ to 2 turns, depending upon the diameter of L1 and the proximity. The other values are given in the caption.

L2 is connected to the antenna by the transmission line, which may be any convenient length of Lynch Giant Killer Cable, Birnbach EO-1 cable or Bassett Concentric Feeder. The antenna is shown in Fig. 2. As a half-wave 80-meter doublet L plus L will equal 133 feet. For 40 meters L plus L should be 66 feet. However, a convenient "compromise antenna" will have a total length of 102 feet. This will work equally well on 80 and 20 meters, and by use of a doubler stage, which can be the beginner's next logical step, plenty of DX 20-meter QSOs can be had.

Question No. 42: Would you kindly tell me how the large radio networks such as CBS, NBC and Mutual put dance orchestras over the air? There has been much discussion in the sanatorium where I am as to whether the night clubs and the hotels pay the networks for advertising the place where the orchestra is located, or whether the chains put it on free.—O. S., Re Ell, Washington.

Answer: The hotels and night clubs pay the line charges—and of course their own

(Continued on page 558)



A recommended antenna for the simple c.w. transmitter shown in Fig. 1.

S.W. BROADCAST LIST

(Continued from page 543)

5.140 PMY 58.37	Nillmy Bidg., Bandoeng, Java. N.E.I. O: March, Le Rene Passe. C: On chimes, Good Night and National Anthem. Dally 4:45- 10:45 a.m.; 3:45 p.m2:15 a.m.
4.810 YDE2 62.37	Solo, Java, N.E.I. (see 15.150 me.) Daily 5:30-11 a.m.; 5:45-6:45 p.m.; 10:30 p.m2 a.m.
4.600 HC2ET 65.22	P.O. Box 824. Guayaquil. Ecuador. S.A. I: 12 chimes. Wed. and Sat. 9:15-10:45 p.m. Veri U. S. post- age.
4.420 ZMBJ 67.87	Weilington. N. Z. (see 13.600 me.)
4.273 RV15 70.21	Radio Committee. Khabarovsk. U.S.S.R. English. 2 a.m., EST and at announcements. Daily exc. 6th 12-18-24-30th 3 p.m8 a.m. On 6-12-18-24-30th 7:10 p.m8 a.m. English Programs start at 2 a.m. No 1.R.C. necessary.
4.107 HCJB 73.05	Quito, Ecudsor, S.A. (see 8.948 mc.)
4.002 CT2AJ 75.00	Ponta Delgada, Island of St. Michael, Azores. Wed. and Sat., 5-7 p.m.
3.750 HCK 80.00	Quito. Ecuador, S.A. Mon 8:30- 10:30 p.m. Veri-U, S. postage.
3.040 YDA 98.68	Batavia, Java, N.E.I. (see 15.150 mc.) Sun. 5:30-10:30 a.m.; 7:30 p.m2 a.m. Weekdays 5:30-10:30 or 11 a.m. (Sat. 11:30 a.m.), 6-7:30 p.m.; 10:30 p.m2 a.m.

FOREIGN BROADCAST LIST

(Continued from page 539)

CB150 CJIC CMCN EAJ50 ON4EX ON4FC VUP XHHT XOCL XOHG YV1RA 2BS 3AK 1510 KC CFRC CKCR TG-1 YDA8	Seraing, Belgium Vellereille, Belgium Verviers (No. 1), Belgium Verviers (No. 2), Belgium Santiago, Chile S. STE. MARIE, ONT. HAVANA, CUBA Las Palmas, Canary Islands Liege, Belgium Liege, Belgium Liege, Belgium Shanghai, China Tsinan, China Tsinan, China Maracaibo, Venezuela Bathurst, Australia Melbourne, Australia Jankoping, Sweden(5) Karlskrona, Sweden(5) KINGSTON, ONT. WATERLOO, ONT. Guatemala City, Guat. Transjongpriak, Java	100 100 100 1000 10000 10000 1500 150 15

EDITORIAL QUOTES

(Continued from page 508)

tion the listener may not be able to hear at all.

If the report is to be complete, state the frequency on which the transmission was heard, local weather conditions, and data on your receiver and antenna system.

If you have been lax in the past, try sending through a real report. You'll find in most instances that the Ham receiving it will return the courtesy.

5-METER NET

(Continued from page. 516)

service station with minimum power of 20 watts and a location which permits contact with at least one other member. Duplex operation and i.c.w. are not permitted, with the exception in the latter case of members selected for the transmission on i.c.w. of code lessons for 5-meter listeners interested in obtaining ham licenses.

Amateurs interested in joining the Interstate 5-Meter Net, and listeners wishing to obtain the code lesson schedules, should communicate with Mr. Felix P. Nierodzik, W2HUT, 478 Dean St., Brooklyn, N. Y.

R.S.S.L. NEWS

(Continued from page 535)

line or in industrial equipment in your vicinity, pay a visit to the local power company, as they will more than likely assist you in tracking down the noise source. Most power companies are equipped with noise-locating devices.

Locating Noise

If you undertake the task yourself, most any type of portable or mobile radio receiver will suffice as a noise locator. As you approach the source of disturbance the noise level will increase in the receiver and, of course, decrease as you move away from the source.

If an auto-radio receiver is employed as the noise locator, the a.v.c. action should be temporarily put out of commission by grounding the a.v.c. bias feed line to the receiver chassis.

A simple battery-operated receiver consisting of a regenerative detector and one stage of audio will serve very nicely as a noise locator. The components should preferably be mounted in a metal cabinet, along with the batteries.

No matter what type of receiver is employed, it is preferable to use headphones and a vertical rod antenna. The volume control should be turned up only far enough to bring the noise within the range of audibility. As the source of the noise is approached, and it becomes louder, the volume control should be turned back so that the noise is always at a comparatively low level.

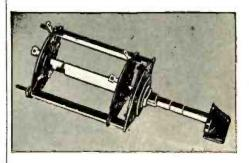
It is suggested that League members residing in the same locality band together for the purpose of conducting noise surveys. A survey of this sort is hardly a one-man job, and it cannot be accomplished in a day.

In instances where sources of industrial noise interference have been definitely established and representations to the company involved bring no satisfaction, a full report of the conditions should be submitted to the Director of the Noise Survey Division of the League who will in turn report the matter to the proper authorities.

Data on noise interference legislation adopted by a number of cities and states will be presented in an early issue.

(Continued on page 547)

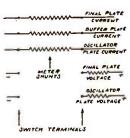




YAXLEY Hamswitch No. 151L



Designed to effect economy and convenience, the Yaxley Hamswitch No. 151L permits the use of a single meter



to measure the currents or voltages on up to, and including, five circuits in an amateur transmitter.

The Yaxley Hamswitch No. 151L replaces the awkward dangling cord and plug—insures an accurate meter reading since the proper shunt or series resistor is permanently connected in the circuit.

Double-spaced contacts and high grade insulating material permit a conservative rating of 1500 Volts, DC or 1000 Volts R.M.S., AC The Yaxley Hamswitch No. 151L is fitted with an adjustable stop so that fewer positions can be used if desired.

See the Hamswitch at your distributor's.

P. R. MALLORY & CO., Inc. INDIANA

Cable Address-PELMALLO



OCTOBER, 1937

MENTION ALL-WAVE RADIO

ON THE MARKET

C. W. JUNIOR XMTTR KIT

UTAH RADIO PRODUCTS CO., Chicago, Ill., have placed on the market an inexpensive C.W. Junior Transmitter Kit having an output of 25 watts—plenty of power to really get out and make dx contacts. The complete r.f. unit and its self-contained power supply fit in a neat and compact one-piece ventilated metal case, with crackle finish, measuring 12"x7"x11".



As shown in the front view illustration, controls are provided for tuning the oscillator and antenna circuits, and a milliammeter for determining resonance. An On-Off switch is located in the lower left corner, and a Send-Receive switch in the lower right corner.

A type 6L6 beam-power tube is used in the oscillator circuit which is crystal controlled. The power supply employs a 5W4 rectifier tube. The 6L6 is used as a harmonic oscillator with the result that all bands can be covered with but two crystals, and with only one coil to change for each band used.

As shown in the rear view, the powersupply chassis is mounted in the lower part of the case, with the r.f. unit directly above. Good engineering design has resulted in a powerful and stable transmitter using the minimum number of components without any sacrifices in operating qualities. ALL-WAVE RADIO.



RCA MAGIC WAVE ANTENNA

The ease with which this new antenna may be installed and its flexibility, as well as its ability to separate signals from noise are said to be the main factors contributing to its success. Aside from the advantages which commend the Magic Wave antenna for use in the home is the fact that it is especially applicable for store demonstration use. With the addition of only a distribution transformer and an extra receiver-coupling transformer for each additional receiver, radio dealers may operate up to four sets efficiently from a single antenna.

The complete system consists of an antenna proper which may be of any practical length, an antenna-to-transmission line



coupling unit, a transmission line and a line-to-set coupling unit. Each of the coupling units has two magnetite core transformers, one responding most efficiently over the standard broadcast band, and the other over the short-wave bands.

An advantage of the RCA Magic Wave antenna is its unusual adaptability. The antenna may be a single wire L type of any length from 20 to 120 feet, or a vertical signal collector made of several lengths of ordinary iron pipe. It may be installed with equal ease on apartment houses and homes, either as a complete installation or as a connection to an existing antenna. No doublets or transmission line of critical length are required. The transmission line may even be buried in the ground—a desirable feature, especially if a vertical signal collector is used. All-Wave Radio.

NEW WORLD-WIDE CLOCK

DX'ERS HAVE BEEN waiting a long time for this practical addition to station equipment. Here is a clock that gives the time, at a glance, for all of the 24 time zones around the globe. The new World-Wide clock just announced by the Gordon Specialties Company, Chicago, makes it easy for hams and DX listeners to maintain accurate schedules without referring to time charts or relying on guess-work.

The attractively colored 24-hour dials are plainly marked with GMT and standard time scales, which also directly tell the local standard time in principal countries and cities around the world as follows: Los Angeles (U. S. Pacific Standard

Time), Denver (U. S. Mountain Standard Time), Chicago (U. S. Central Standard Time), New York City (U. S. Eastern Standard Time), Buenos Aires (Colonial Standard Time), Rio de Janeiro, Azores, Canary Islands, London, Berlin, Moscow,



Bagdad, Persia, Bombay, Calcutta, Singapore, Manila, Tokyo, Sydney, New Zealand, International Date Line, Hawaii, Fairbanks, and Juneau. A small center dial, marked with these locations, rotates with the hour hand. The clock is also equipped with a second hand. The Waltham movement is self-starting and operates on 110 volt, 60 cycle a.c.

The World-Wide clock is rather modernistic in appearance, with its chromium plated bezel and black satin-finished base. Can easily be mounted flush in a panel by drilling a 3 11/16" hole. The ½" flange will cover any drilling irregularities. All-Waye Radio.

NEW C-D UNIVERSAL REPLACEMENT ELECTROLYTICS

ANOTHER CORNELL-DUBILIER innovation is the new type UM series of universal replacement electrolytics for a.c.-d.c. sets. C-D engineers, in designing this series, were cognizant of the great expense to servicemen in stocking exact duplicates, and the time consumed in obtaining them. It is now said to be possible by stocking only three replacement condensers, to quickly and economically service any a.c.-d.c. receiver.



Color coded leads, with color key clearly printed on the C-D label, assures accurate hook-up.

A complete listing of these universal electrolytics can be found in catalog 151-A, obtained by writing to the Cornell-Dubilier Electric Corporation, South Plainfield, New Jersey. All-Wave Radio.

(Continued on page 548)

ALL-WAVE RADIO

New Sectional Managers

Members residing in Iceland, Kentucky and South Carolina should in the future send their signal survey reports to the new Sectional Managers appointed to serve in their territory. Their names and addresses follow:

ICELAND.

Arni Sigurdsson, TF1, P.O. Box 743, Reykjavik KENTUCKY Finlay Howard, W9L1,

Box 724, Harlan SOUTH CAROLINA

James D. Seagle, W8N1, 2415 Buncombe Rd., Greenville

A number of other proposals regarding League activities will be presented to members next month. One is of considerable importance, and if approved should be of benefit to all listeners.

> M. L. MUHLEMAN. Acting Director

ORTHOTECH UNIVERSAL

(Continued from page 513)

connect grid caps to the top condenser stator lugs. If metal tubes are used, connect caps to the lower stator lugs. (See Fig. 3.)

3. The antenna lead from the r.f. section of the coil assembly may require shielding. If so, use a low capacity shield material. If not, bring the lead back across the width of the chassis as far away from coil components as possible. Holes near the edges of the interstage shield pieces might be used as lead supports.

4. So far as the 'front end' coil assembly is concerned, ten leads are provided, calling for simply ten connections. These are indicated in Fig. 2. Analysis of the circuit and a study of the assembly itself will prevent improper connections of leads duplicated in color.

5. Shield leads from T1 to the selectivity switch only if this seems necessary. Keep them as short and direct as possible, however, and well away from other wires-particularly those carrying r.f. or unfiltered a.c.

6. Stick to specified components, values, and general wiring details. The basic

TABLE I

Band 1 2 3 4 5	With 260-mmfd. Range, Mc55- 1.56 1.56- 4.4 4.3-12.0 11.3-32. 32.0-60.	Condenser Align at 1400 kc. 3960 kc. 10.0 mc. 28.0 mc. Fixed	Pad at 600 kc. 1750 kc. 4.75 mc. Fixed Fixed
Band 1 2 3 4 5	With 410-mtd. Range, Mc14410 .54. 1.80 1.7 - 6.20 5.9 -18.0 1542.5	Condenser Align at 375 kc. 1600 kc. 6000 kc. 17.0 mc. Fixed	Pad at 150 kc. 600 kc. 1800 kc. Fixed Fixed

(Continued on page 549)



Mr. Raymond P. Adams well known West Coast radio engineer and designer.

The Designer of the Orthotech All-Wave Set Says: "None but the Best for me"



insist on "Jefferson". Your Parts Jobber can supply you or get any particular type you require. . Send the attached coupon for free complete catalog and set of new amplifier circuit diagrams. . . . JEF-FERSON ELECTRIC COMPANY, Bellwood (Suburb of Chicago) Illinois. Canadian Factory: 535 College Street, Toronto, Ont.




OCTOBER, 1937

MENTION ALL-WAVE RADIO

IOHNSON CONCENTRIC NEUTRALIZER

E. F. JOHNSON CO., Waseca, Minn., has introduced a new line of concentric neutralizing condensers designed for the neutralization of the modern types of low-C transmitting tubes.



As shown in the accompanying illustration, these Type N condensers are cylindrical in form, and so designed that a relatively wide range of minimum-to-maximum capacity can be obtained without any change in voltage rating from the lowest to highest setting.

The insulating support is Alsimag 196. Extremely fine adjustments are possible, and the condensers occupy small mounting

Three types are available—Type N125 with a capacity range from 2.5 to 12 minfd.; type N250 with a range of 3 to 12 minfd.; and type N375 with a range of 3.5 to 12 mmfd. The numerals in the type numbers refer to the spacing between cylinders—the N125, for instance, being 125. All-Wave Radio.

FIXED MICA PADDING CONDENSERS

ADJUSTABLE MICA PADDING condenser, replacing the usual fixed condensers with trimmer in parallel, are announced by Aerovox Corporation, 70 Washington St., Brooklyn, N. Y. These units are intended for use in intermediate-frequency and radio-frequency circuits.

Each unit is held together by a central screw by means of which the capacity may be adjusted. Due to the stability of the precise design, together with the micrometric adjustment, users can specify tolerances as close as plus or minus 1%, it is said, with the full assurance that units will come within such narrow limits, and remain so. Amateurs can readily vary the ca-



pacity over a wide range by adjusting the trimmer screw, thereby resonating circuits without addition of a trimmer condenser.

Dual units with one terminal as common, can be supplied in plus or minus 10% tolerances, up to .01 mfd. for the combination.

Units are fabricated of finest grade mica and impregnated to repel moisture. Also thoroughly aged. Loss factor is reduced to negligible value, making the condenser highly efficient at all frequencies. Stray capacity is almost entirely eliminated, when using this single unit instead of the two condensers previously required, since capacity is now concentrated in a single unit. All-Wave Radio.

WHOLESALE RADIO NOW IN BOSTON

wholesale radio service Company, Inc., of 100 Sixth Avenue, New York City, added another link to their growing chain of modern establishments with the opening of their beautifully fitted display and salesroom at 110 Federal Street, Boston, Mass., with Mr. Michael Scott, well known radio merchandiser in charge.

The new store will serve as headquarters for radio servicemen, P.A. engineers, amateurs, experimenters, and short-wave fans living in the Boston area. All-Wave Radio.

NEW IRC CONTROL GUIDE

ONE OF THE MOST comprehensive Volume Control Replacement Guides issued has just been announced by the International Resistance Company, 401 N. Broad St., Philadelphia, Pa.

The new IRC Guide in handy pocket size contains more than 200 pages and lists the proper IRC controls for replacement use on practically every standard receiver made up to the present time. In addition, it includes a wealth of volume control information, resistance calculation data, etc. which will prove invaluable to active servicemen. Copies may be obtained free upon request to IRC jobbers or direct to the manufacturer.

An outstanding feature of the new special replacement type "J" IRC Metallized Controls is the elimination of sliding, metal-to-metal contact thus doing away with the most common source of noise in any control. This exclusive IRC engineering development is known as the Silent Spiral Connector. It provides positive and continuous electrical connection between the center terminal and the volume adjustment arm. Slide, friction and noise are said to be eliminated 100% at what has long been a common point of control trouble. This new engineering development, together with the exclusive "Knee Action" 5-Finger Element Contact, is double assurance of Controls that are exceptionally quiet-and permanently so. ALL-WAVE RADIO.

NEW JEFFERSON BULLETIN

BULLETIN PA-14 describing Jefferson Automatic Bias for Class B Modulators has just been published by Jefferson Electric Company, Bellwood, Ill. The bulletin contains, besides a general engineering discussion of the principles involved, complete diagrams of circuits and necessary instructions. ALL-WAYE RADIO.

STANCOR "HAMANUAL"

A NEW "HAMANUAL" is announced for distribution October 1st by Standard Transformer Corporation—a combination amateur catalog and construction manual.

It contains 16 new transmitter circuits very effectively done in blueprint style. The circuits range from 5 watts to 1 kw. and have all been exhaustively tested in Stancor Laboratories.



The revised line of transformers which the "Hamanual" announces will be good news to both amateur and jobber since the range of the line has been materially increased, although the catalog actually contains fewer units than the previous Amateur Manual. All-Wave Radio.

C-D ETCHED FOIL CONDENSERS

THE ACCOMPANYING PHOTOGRAPH illustrates the comparative sizes between etched foil dry electrolytic capacitors and equivalent plain foil types. Cornell-Dubilier's line of electrolytics include the type KR metal container and JR silver cardboard container etched foil series in a complete Capacity range from 4 to 16 microfarads, including the popular multiples, rated at 200 to 525 volts.



Despite the new type condensers' extreme compactness, these small units are triply sealed, insuring protection from humidity and abnormal temperatures. Furthermore, the excellent electrical characteristics of these compact condensers are on par with equivalent plain foil types, it is said. Power factor and leakage losses are negligible. ALL-WAYE RADIO.

(Continued from page 547) circuit has been developed after months of experiment.

7. With the set built up the following voltages will be present: across the speaker field, 90 to 100 volts; at the power tube screens and plates, 300 volts (adjust to this value for push-pull 6F6 Class A Pentodes by moving the tap on the bleeder resistor R25) or more as required; r.f. and i.f. screens, 100 volts; r.f. and i.f. plates, 250 volts; 6L7 screen, 150; 6L7 cathode, minus 6; r.f.—i.f. cathodes, minus 50 down to minus 3 minimum limit; 6J7 plate, 200; 6J7 screen,

8. Adjust the i.f., with the selectivity switch set for "sharp" reception, to exactly 456 k.c. using a test oscillator.. Refer now to Fig. 2 and align and pad highfrequency circuits as outlined in Table I. Very little adjustment will be necessary, as each coil assembly is aligned at the factory.

(To be continued)

ELIMINATING QRM

(Continued from page 519)

one of Fig. 5-B which makes the field serve as a choke. The center-tapped condensers are to be connected across the brushes-not across the line. If the frame of the motor is grounded the center-tap of the two condensers can return directly to the frame of the motor. When this is impossible the circuit of Fig. 5-C is suggested. Dangers of shock are reduced by the additional series condenser of .01 mfd.

Motors of the shunt type must have the condensers directly across the line which is also directly across the brushes. In all cases the wires should be short so as to prevent them from being effective radiators. Whenever condensers are not sufficient, chokes may have to be added, making a circuit like the one in Fig. 3 but the chokes must be of heavy enough wire to carry the current.

Noises caused by switches can be eliminated by the resistance-capacity filter shown in Fig. 6. This is to be connected across the switch, not across the The proper size of the resistor and condenser depends on the current drawn by the circuit. In most cases .1 mfd, and 500 to 1000 ohms will be found satisfactory.

Thermostat controls and flasher signs are nothing but switches and can be treated the same way. One circuit which has been found effective for flasher signs is shown in Fig. 7.

Electric doorbells and buzzers can be treated with the customary filter as the one in Fig. 3.

Considerable difficulty is encountered by neon signs. If the neon sign is excited by high-voltage a.c. condensers can be fitted across the primary as in Fig. 8; it.

is also effective to include a chokeproperly insulated-in between the letters of the sign. If r.f. is used the remedy is a narrow metal band around the glass tube near the middle of the sign, this band to be grounded. The proper place is found by sliding the band over the tube.

Diathermy machines, X-ray machines, violet rays, etc., are small radio transmitters and cause severe interference. The power line should be filtered at the source of the interference by a filter similar to the one in Fig. 3. The directly radiated interference can only be stopped by a complete shielding of the room and filtering of all wires passing through the shield. If a power line filter is used at the machine, however, the special aerial will probably take care of the direct radiation.

(Continued on page 551)

ree CALL LETTER

Your favorite Distributor, cooperating with Taylor Tubes, offers all amateurs, absolutely FREE, a genuine WIDNF lapel pin. Think of it: Your own call letters on a beautiful, substantial, nickel silver lapel pin 1"x1/4". This Taylor Tubes offer is in effect on all purchases from October

1, 1937 to December 31, 1937.

READ THE RULES


You can only secure these fine lapel pins through an authorized Taylor Tubes distributor. No direct orders will be accepted. Tear off the tops from two Taylor 866,T-20 or TZ-20 cartons, or the top from one of any other Taylor Tube carton except the 866 Jr. (866 Jrs. are not included in this offer.) Present the tops

to your favorite authorized Taylor Tubes Distributor. Within a short time he will have a lapel pin for you, absolutely FREE. This celebration offer is in appreciation of the tremendous sales success of Taylor Tubes throughout the past year. Your Distributor and Taylor Tubes are sharing in this great celebration.

SEE YOUR DISTRIBUTOR TODAY

He will give you the complete dope. Hurry up, this offer expires midnite, December 31st. If you can't see your distributor in person, drop him a note and he will tell all.

> New Taylor Manual acclaimed the finest by thousands. Don't delay-get your copy FREE from your Distributor or write to us.



Guaranteed Actual Size

More Watts Per Dollar

TAYLOR TUBES, INC., 2341 WABANSIA AVE., CHICAGO, ILLINOIS

Backwash

A PLEA FOR RUGGEDNESS

Editor: Mr. Deeds certainly went to town in your August issue and to me the article was a masterpiece in story-telling.

However, it is no fable that the series of unfortunate events, principally tube failures, is a true picture of what can be expected of present-day commercial receivers.

The only means available to forestall such trouble is that of extraordinary and burdensome testing of the circuit and tubes before the set is sold.

It is my opinion that the manufacturers are paying too little attention to durability and ruggedness. In modern receivers you find complicated circuits and it is claimed performance of a high order makes necessary these latter day refinements. But of what avail is superior reception when attended by annoying breakdown at too frequent intervals?

Of course, every manufacturer strives to produce receivers which approach the ultimate in performance and service at a certain price level. The rub is that the price level generally is incompatible as a proposition where quality is a prime factor.

But assuming that cost is immaterial and a man purchases such an instrument he should enjoy listening to programs for at least a year without being bothered with service work.

That is not the case at present, at least to the extent that receivers costing up to three hundred dollars, with which I have had experience, require service two or three times a year.

Now as I have shown, and believe, the fact remains that despite the absence of price limitation, manufacturers have demonstrated they are incapable or incompetent to produce good, sound material.

No wonder custom-built apparatus production continues to grow in the radio field. People are tired of being tormented instead of entertained by their radio.

The problems introduced by the participation of large corporations exercising a controlling interest in program origination, communications and industry, may not be readily apparent but further specialization seems to be the solution to advancement of the status of servicemen and dealers as well as the distributors and manufacturers, and to a renewal of public confidence in the radio and electrical appliance fields.

WILLARD MOODY NEW YORK, N. Y.

(There is a great deal in what you say, and no doubt we could all do with a bit more ruggedness in stock receivers. But experience has shown that the average good commercial set does not come up for ser-

vicing for at least a year. In relation to this, it is interesting to observe that the sale of servicing manuals for a given year is low at the outset and increases in proportion to the age of receivers, up to a limit of about three years. —Editor.)

COMMERCIAL C.W. REPORTS

Editor: It has been eleven months since I bought my first ALL-Wave Radio and I have enjoyed each issue more than the one previous; I have read them over completely many times and I find something of interest every time.

The list of commercial c.w. stations you published in the June issue has been of great value to me for during July and August I learned to read code and have heard many of them. I have letters of verification from FQO, Sainte Assise and LCP, Ielov.

Your lists of s.w. stations published monthly are of great-use to me. I have checked them against my QSLs and thave found them correct in all but one instance; in your September issue under WIXK you have the symbol that means the station does not verify. This is true in part as although the station itself does not verify, it sends all letters received to the sponsors who sometimes verify for the station. My letter of verification is from the Paine Weber Co. confirming reception.

I think that the article by Zeh Bouck and the Editorial Quotes on the Amelia Earhart-Fred Noonan tragedy are two of the best that have appeared in your magazine since I have read it.

Mr. La Rocque may be interested to know that in a letter received from WTAR's DX Correspondent, he informed me that as soon as tests are completed WTAR will operate from Glen Rock, Princess Anne County, Virginia, with 1 kw. full time with a directional antenna. He may also be interested to know that KDKA, long infamous for non-verifying policy, seems finally to have broken down for I have received a letter confirming a report of mine to them.

In closing, let me say that I think if Mr. Hinds would put the commercial c.w. stations recently reported in his article as he does the 20-meter fone amateurs, many of your readers would appreciate it very much. Although it would be of no use to the SWLs who couldn't read c.w., they could well afford to relinquish the little space it would take in view of the many other splendid articles you print for them. There would be the additional attraction for your magazine of being the only one that publicizes commercial c.w.

ALAN B. SHAW JACKSON HTS., N. Y.

(We would be glad to give over an en-

tire page to commercial c.w. stations if there is a sufficient demand for such data. Judging from recent letters, it appears that there may be. But we would prefer to have the opinions of more readers before making a final decision. If you agree with Mr. Shaw, drop us a postcard.—Editor.)

ATTENTION C.W. LISTENERS

Editor: I picked up my first copy of ALL-WAVE RADIO yesterday (not the last by all means) and sure got a kick out of it.

I concentrate all of my DX efforts on commercial c.w. My first two days in this line netted me some fine results. Here are a few of the easy catches which I hear quite consistently: KQY, WTJ, VRRS, IBD, HBO, PPH, PDQ, HBH, JUX, IBT, DGG, FYR, DFJ, HPE, FSE, SPW, HJO, GFJ, FXE, GLY, SLD, PFG-PCS, IBC, OXV-OXR, DGO, TAG, GFN, DKQ, OXR, FYR, PLQ, OER, LSI, XDY, LCKG, GMF, PLK, SBN, LSK, TIS, XDA-XDW, IRX, KOM, IPT, OXE, PNJ, ZEN, NPO, JNJ, TPC, VIS and KKL.

I am only 15 years old but I built my own receiver; a 2-tuber—one 58 and one 27 or 56, I'd sure be glad if you could hitch me up with someone interested in commercial c.w.

Kicking off the switch after vy 73, I re-

J. PARKER SHIPLEY JR., OMAHA, NEB.

(Here's an invitation, if you're interested in commercial c.w. And by the way, why not report on your catches. There's presumably a great amount of interest in this phase of reception, and other c.w. hounds would appreciate your reports as much as would Mr. Shipley. —Editor.)

POLICE RADIO LIST

Editor: For over a year, I have been a pretty steady reader of ALL-WAVE RADIO, getting my copies from the newsstands as they appear. I am what I call an AWL (all-wave listener), as I roam over the entire range of my set, a GE model A-86, particularly favoring the 20-meter 'phone band. My second choice is short-wave broadcasting, and to check my receptions, I always use the list appearing in your publication, and which is arranged by my good friend, Mr. Hinds.

Of the 2,255 stations I have logged so far, 102 are police calls in the 1700 and 2400 bands, so you can understand that I was much pleased to find a listing of these stations in August Awr. However, when it came to marking off the stations already heard, my pleasure was greatly diminished by my finding several errors and omissions.

(Continued on page 553)

The Condensers

Condensers for interference suppression should be able to withstand the high-voltage surges which occur on the line. Those connected to the 110 volt line should preferably be rated at 600 volts, continuous working voltage. They should be of the paper type and non-inductively wound. Fuses are recommended as mentioned earlier.

Chokes

The chokes should have a maximum of impedance over the tuning range of the receiver. In general, the larger the choke, the better if it does not have too much distributed capacity. Economic considerations and space limitations usually fix the size of the choke. Standard sizes for chokes have been anywhere between 100 and 1000 microhenries. Smaller sizes are used for the short waves and an all-wave filter usually consists of several sections with different size chokes.

In designing a choke the current-carrying capacity of the wire should be taken into consideration. Since heavy wire means an expensive and large choke, the filter is often designed to carry no more than the current for a good sized receiver and care should be taken not to overload it. Table I shows the current-carrying capacity of several wire sizes as given by the National Board of Fire Underwriters, together with the maximum allowable number of watts on a 110-volt line. It is best to employ a liberally large size of wire since the choke is likely to be ill ventilated.

DX CITATIONS

(Continued from page 517)

supply with his application adequate proof of the reception of one station in each of the six recognized continents of the world. By "adequate proof" is meant verification cards or letters from the stations acknowledging as correct the original reception report submitted by the listener whose name appears on the citation application.

If the applicant's proofs of reception are found to be satisfactory by the Board of Judges, a DX Reception Citation certificate is issued. This certificate will carry the calls of the stations received and verified and the date on which the certificate is issued. The citation thus earned by the listener will carry with it the authorization to employ on his station report blanks, cards, and stationery the notation, "ALL-WAVE RADIO CITATION," followed by the letters "SWB" (Short-Wave Broadcast) and the Degree, as indicated on the certificate.

The initial certificate issued is a First Degree Citation, so that the listener would be authorized to employ the notation, "ALL-WAVE RADIO CITATION SWB FIRST DEGREE," which would indicate that he had obtained the verified reception of one station in each of the six recognized continents of the world.

A listener applying for a Second Degree Citation is called upon to supply proof of reception of six additional stations, one in each of the six recognized continents; another six additional stations for a Third Degree Citation, etc. Each station call recorded in the listener's personal life is automatically ruled out of subsequent applications.

ALL-WAVE RADIO has arranged to

have all Citations mailed flat, and protected by cardboard, so that they will be received in proper condition for framing.

It is urgently requested that all potential applicants for citations read carefully the following information regarding requirements and rules governing the issuance of the certificates.

RULES AND REGULATIONS General

(1) Any person, in any part of the world, may apply for a citation covering any one or all of the bands for which certificates are issued (Standard Broadcast Band, Short-Wave Broadcast Bands, Amateur Phone Bands.)



Now — in the startling new McMurdo Silver "15-17"—the tremendous advantages of highest quality parts, craftsmanship, and individual custom building for each owner can be enjoyed by EVERYONE.

With the new "15-17" now ready, there is no need to longer endure an ordinary radio because of price. The only radio that will outperform the "15-17" is the 1938 MASTERPIECE VI, we guarantee this in our liberal home trial plan. All of the engineering skill, the outstanding quality and the brilliant performance of the Distinguished Family of MASTERPIECE is built into this popular priced super-fine receiver.

Yet it costs EVEN less than the regular production sets it will clearly outperform in any test you wish to make. Get the PLUS value of a MASTER-PIECE.

CHAMPIONSHIP SENSITIVITY

All bands between 2 and 1 microvolt absolute sensitivity, with no dead or weak spots in any of the four bands. Plus true MASTERPIECE shielding that means usable sensitivity for champion-

ship DX—the same thorough-bred response that caught 110 stations all over 6000 miles for Mr. Robert Rossi of Philadelphia to win the International Short Wave DX Club title of "Interplanetary Space Scout."

New circuit • new r.f. amplifier • new i.f. amplifier • new tonal perfection • wave range 530 kc. to 11.5 meters continuously • ½ to 1 microvolt sensitivity • new quietness • tuned and amplified AVC • automatic tone balancing circuits • dual tone controls • 20 watts output • 15 inch GIANT speaker • 30 to 8000 cycles tone range • absolute stability • free-wheeling tuning • six feet of band spread on each wave band • beat oscillator • amplified "magic eye" • headphone jack • phono operation • hum free • MASTERPIECE construction and shielding thruout • anti-microphonic • polished chrome finished • highest quality parts • five year guarantee.





AMAZING VALUE!

NEW TRIPLE SELECTIVITY

At the flip of a knob you select hair splitting 4 kc. station separation, ease into broad 8 kc. tuning, or over to full range high-fidelity-control of every modern tuning need.

MAIL THIS COUPON NOW

McMURDO SILVER CORP.

2900B South Michigan Blvd. Chicago, U. S. A. Send me fu!! "15-17" details.

MENTION ALL-WAVE RADIO



FOR THIS 25 WATT C. W. IUNIOR TRANSMITTER KIT



THE BIGGEST BARGAIN IN THE HISTORY OF RADIO!

Just think of it! For the amazingly low price of \$15.95, you can assemble your own professionally styled transmitter that beats any homemade outfit you ever saw. Its full 25 watts output enables you to keep your schedule consistently. Any amateur can assemble this kit, with just a screwdriver, soldering iron and pliers. Complete instructions furnished.

Covers all bands with only two crystals. Only one coil change per band. Self-contained power supply. Antenna condenser included. Makes an excellent portable unit. Can always be added to without junking parts. Complete except for tubes, meters, crystal.

In appearance, performance, and VALUE, the UTAH Junior Transmitter Kit is the most amazing opportunity ever offered aspiring DX'ers. Write Dept. A-10 for deever offered aspiring tails, or see your jobber TODAY!

UTAH RADIO PRODUCTS CO. CHICAGO, U. S. A.

TORONTO NTARIO, CANADA BUENOS AIRES

"16 YEARS OF LEADERSHIP"

(2) Address your applications to: Citation Division, Radio Signal Survey League, 16 East 43rd St., New York, N. Y.

(3) Application may be a letter, or merely a sheet of paper, stating the band in which citation is requested, the calls of the stations covered by your verifications, and your complete name and address in printed form.

(4) Include with your application the cards and/or letters verifying the reception of the stations listed on your application, and 25 cents in coin or stamps (international money order or bank draft if applicant is foreign resident) to cover the cost of packaging and mailing the citation and return of verifications. Though the Board of Judges will take every reasonable care of the verifications you submit, it cannot guarantee their safe return

(5) No time limits are involved-a listener may submit station verifications accumulated over a period of years even though the stations may no longer be in existence.

(6) Listeners may submit at one time a sufficient number of verifications that will credit him with any Degree he is able to attain; thus he may submit twelve verifications-two for each of the six continents-with his first application and receive immediately a Second-Degree Ci-

(7) Verifications from stations located on islands will be considered as representing the nearest continent, but cases in question will be decided by the Board of Judges and their decision considered final.

(8) Questions involving the authenticity of a station verification will be discussed by the Board of Judges, and final decision determined by vote. In the event of a dissenting opinion, the applicant will be requested to obtain definite verification from the station in question, or submit another verification covering the reception of some other station in the same continent.

(9) Should a station change its call letters, the new call cannot be submitted for citation if the previous station call is recorded in the listener's file as having been instrumental in his obtaining a previous Citation certificate. The same rule applies in the case where a station previously recorded is moved from one location to another.

(10) The Board of Judges reserves the right to revise, delete or add to the rules governing the issuance of Citation certificates when necessary, that the recognition they provide may remain equitable.

Standard Broadcast Band Citations

(1) These Citations are issued only upon the receipt of adequate proof of the reception of broadcast programs in the Standard Broadcast Band from one station in each of a minimum of four of the six recognized continents of the world: North America, South America, Europe, Asia, Africa, and Oceania.

(2) Accredited reception of one station in each of four continents entitles the applicant to a First Degree Citation; of one station in each of five continents a Second Degree Citation; and of one station in each of the six continents a Third Degree



ATTENTION **ALL-WAVE** LISTENERS!

For nearly 16 years Sun Radio has had the reputation of being one of the fairest, squarest radio jobbers in the East. Over 16,000 Amateurs, experimenters, servicemen, All Wave Listeners have come to us for their radio requirements because they know that we make good every promise madel We carry a huge stock of practically every worthwhile manufacturers lines at prices that are as low as any company in the business.

THIS MONTH WE FEATURE:

receiver. Hammarlund Super-Pro in stock. Free

FREE BARGAIN BULLETIN

Contains some real buys! Latest dope on new developments. Get on our mailing list now. It's Free!

MAIU ORDERS SOLICITED
FOREIGN INQUIRIES PROMPTLY
ATTENDED TO
Address Dept. AW-10





Small in size-but giant in service ability. That's the story behind these new AEROVOX oil-filled capacitors. Typical of the many new items added to the AEROVOX LINE.

New CATALOG

Just issued. 32 pages. Greatest choice of con-densers and essential resistors. Ask local supplier-or write us for your copy.





. . For Better Radio

For better radio, use the new "HF" micro condensers with their many advanced features, guaranteeing highest efficiency in tuning or trimming critical high frequency circuits. Cadmium plated soldered brass plates and Isolantite insulation insure rigidity, stability and lowest losses. Noiseless operation. Single and dual types—10 sizes-15 to 140 mmf.

Mail Coupon for Details!

HAMN 424-438	ŝ	r /e	S	ť	"	3	31	r	d	n	S	t	 •.	1	i.	•		7		Ċ	;	ii	ì	v	٠		
Please																										1	ί
Name .		4 4	,																						÷		
Address					*																						•
City																5	51	a	t	٠.							

HAMMARLUNDA are not recorded by you:

Citation, providing all verifications are submitted at the same time.

(3) A second set of four verifications from one additional station in each of a minimum of four of the six continents entitles the applicant to (a) a Second Degree Citation if the previous citation covered four-continent reception, (b) a Third Degree Citation if the previous citation covered five-continent reception, (c) a Fourth Degree Citation if the previous citation covered all-continent reception,

(4) A listener holding a First Degree Citation may apply for a Second Degree Citation by submitting proof of the reception of a station in one of the two remaining continents, or a Third Degree Citation by submitting proof of the reception of stations in both the remaining continents.

Short-Wave Broadcast Band Citations

(1) These Citations are issued only upon the receipt of adequate proof of the reception of broadcast programs in any of the Short-Wave Broadcast Bands from one station in each of the six recognized continents of the world: North America, South America, Europe, Asia, Africa, and Oceania.

(2) Verifications from experimental or commercial radiophone stations will be honored only in the event that they dis-

tinctly prove reception.

(3) Verifications of the reception of broadcast programs from ship or mobile stations, or verifications of radiophone transmissions from expedition stations will be honored on the following basis: (a) if the verification indicates the position or location of the station at the time the transmission was intercepted by the listener, it will be credited to the continent nearest the station's position or location; (b) if the verification does not indicate position or location of station at time of its interception, it will be credited to the continent in which the listener resides, or to another continent if substantial proof can be supplied by the applicant.

(4) Verifications from code stations will not be honored.

Amateur Phone Band Citations

(1) These Citations are issued only upon the receipt of adequate proof of the reception of radiophone transmissions in any of the Amateur Phone Bands from one station in each of the six recognized continents of the world: North America, South America, Europe, Asia, Africa, and Oceania.

(2) The verification or QSL cards submitted must offer substantial proof of reception by the applicant.

(3) All QSL cards submitted must be verifications of the reception of a direct transmission; stations heard on re-transmissions do not constitute direct reception.

(4) Verifications from code stations will not be honored.

BACKWASH

(Continued from page 550)

Firstly, I am going to list those stations which I have heard and logged, but which

JOBS are offering 🧟

in these Fascinating Fields

MEN with foresight are turning attention to the thrilling careers now offered in Radio and Aviation-Radio; and to the glamorous future of Television. Trained radio men are in demand at good pay. And now you can get the training needed -practical, with real apparatus to conduct experiments in your own home, followed by four weeks' intensive training in our big modern laboratories. (Ours is the only independent school having modern 441line electronic television equipment).

Anyone 17 years of age or older with average ability and real ambition can qualify. for Midland makes progress simple by step-by-step experiments and Color-Coded" lessons. Graduates are fitted to take exams for two Government Licenses or to step into splendid-paying jobs in 50 to 60 different lines of work. We furnish all equipment and tools, and send you bus ticket to Kansas City for your postgraduate work. Lifetime employmentservice. Investigate. This may be your future. Send for our big FREE BOOK on

RADIO-TELEVISION



"I am now a special radio operator with one of the country's leading air lines, which is the best job I ever had. I owe all of this to your training."

George Osborne, Kansas City, Mo.

"I already had a good job in radio but since completing your training my sal-ary has doubled."

Stanley McKnight, Camden, New Jersey.



"Thanks to your training and help, l am getting along fine on my first job in Rollie Terrill, Dallas, Texas

Color - Coded EXTENSION TRAINING

You get 90 modern, Color-Coded lessons, 10 big shipments of equipment (to own and keep) including 3-inch Cathode Ray tube, all tools necessary, and 10 attractive "Home Laboratory" manuals. Your advance supervised by practical engineers who are connected with the big activities in Radio, Aviation-Radio and Television.

MIDLAND TELEVISION, INC.

Floors 29, 30, 31, Kansas City Power & Light Bldg., Kansas City, Missouri

Sponsored by 5000-watt C basic network Station KMB

FREE—Send atonce for this big illustrated book that will give you all the facts.

,	(1)		111
Columbia	- 15		Н
C			
S IN		111	111
10	RT	NE	9
N. C.	1	IG	7
			V.

MAIL COUPON FOR FREE BOOK

Midland	Television.	Inc.,	K. C.	Power	&	Light	Bldg.
114-K	N. 14th St.,	Kansa	as City	, Mo.			_

(Mail in envelope or paste on postcard)

Without obligating me, send your FREE BOOK on Radio-Television opportunities—"FORTUNES IN FORESIGHT."

	9
Name	Age
Address	

State City

HIT





TUNING ASSEMBLY

The Melsaner All-Wave Tuning Assembly is the entira "front end" of the radio receiver. Each unit is completely wired and accurately balanced and aligned. READY FOR USE. Only six wires to be connected to any 456 kg I.F. channel.

FEATURES

Meissner Multi-Wave 5-Band Coil assembly: Individual coils for each band; Meissner Alian-Aire trimmers thru out, six-gang shorting; fully shielded.

2. Molesner three-gang tuning condenser; low minimum capacity.

3. Modern 8-in. oral dial: two-speed control: Cailbrated 5-Band scale; scale for Band Spread.

4. Compactly mounted on rigid cadmium-plated steel chassis.

5. All components including all resistors, by-pass condensers, coupling condensers and AVC network.

6. Every unit laboratory tested and completely aligned and padded.

7. Available in two ranges—Model 7512—5 to 555 meters (540 kc.-60 mc.); model 7511—7.5 to 2140 meters (140 kc.-40 mc.)

NOTE: See your dealer or write direct to Dept. F. for our New 32-page descriptive catalog.

List Price

MEISSNER MFG. CO. Mt. Carmel Illinois






MICAMOLD PRODUCTS CORP.

Flushing and Porter Ave.

Brooklyn, N. Y.



KENYON TRANSFORMERS



Are Amateur Hour Winners They Never Get



the Gong!

Ask your local Jobber to show you the new Ham line. 180 different Items: From pre-amplifier to 1 K. W. audio compon-

KENYON TRANSFORMER CO., INC.

840 Barry Street

New York, N. Y.

Export Dept. 25 Warren St., N. Y. C.

WKDU Cincinnati, O. 1706 Framingham, Mass. WMP 1666 WPED Arlington, Mass. 1712 WPEH Somerville, Mass. 1712 WPEI E. Providence, R. I. 1712 WPEL W. Bridgewater, Me. 1666 WPDI Passaic, N. J. 241+ WHWNMaryland 1698

The WQFs are not arranged alphabetically as to the fourth and final letter; WNEP should be WNFP; the frequency of WQFZ is 2458, not 2452; and, of course, as I can only check about 100 items, or less, there are probably additional errors that I have not been able to notice.

I don't want you to think that I am trying to be fussy or technical-I understand the difficulties of assembling a list of this sort, especially the first edition thereof, and my purpose in writing is because I believe you will wish to correct the mistakes, some of which are probably only printer's errors, in the next revision of this list.

There are two suggestions I would like to advance for any new or revised listfirstly, list the stations separately for each frequency band, because I have found that this is the only quick way to identify. The signals are given very quickly, sometimes only the call letters, and other stations only mention the city, so it is essential to have all the stations on a given frequency brought together for quick reference. Secondly, couldn't you cover all North America by adding the few Canadian, Cuban, and Mexican police calls?

F. WALTER POLLOCK WEEHAWKEN, N. J.

(Many thanks for the dope. Yes-preliminary lists are usually a bit haywire, even though we use government data as a working basis. Your suggestion is sound and que will attempt to arrange the next police list in this manner. Editor.)

NATIONAL NC80X

(Continued from page 529)

which would be the case were a diode rectifier employed. The 6C5 serving this purpose functions as a linear triode detector and, aside from contributing voltage again it presents a high impedance to the secondary of the i.f. transformer to which it is coupled. The selectivity of this transformer and its voltage gain are therefore not impaired. Again, the voltage amplification obtained in the second detector tube, plus the power sensitivity of the 25L6G output tube, precludes the necessity of employing an intermediate a.f. voltage amplifier.

The 6B8 tube is also an important factor in the proper operation of the receiver. It may be said that amplified automatic gain control is used for two reasons; first, to isolate the diode load from the secondary of the second detector input i.f. transformer, and second, to provide adequate control of receiver gain over very wide excursions of signal voltage. By amplifying the signal voltage





3529 41st ST., LONG ISLAND CITY, N. Y.

the way you'll be using it by SOUND



THERE is only one way to learn to read code and that is by listening to code. There is only one way to learn to send code and that is by hearing your own sending repeated back to you. With the new all electric Master Teleplex Code Teaching Machine you learn code the natural casy, fascinating way. Only instrument ever produced which records your sending in visible dots and dashes—then SENDS BACK your own key work at any speed you desire. We furnish complete course, lend you the All Electric Master Teleplex, give you personal instruction with a MONEY BACK GUARANTEE—all at a surprisingly low cost per month. Write today for FREE catalog AW 10. No obligation.

"HAM" SPECIAL STANDARD TELEPLEX

A highly efficient code teacher using heavy specially prepared waxed paper tape, having two rows of perforations. Only \$11.95. Write for Free folder "AWR 10."

We are the originators of this type instrument

R. G. MILLER

TELEPLEX CO.

72-76 Cortlandt St.

New York City

to be employed at automatic control bias, the ratio of the change in signal and bias voltages can be made greater, resulting in tar less change in output over far wider excursions in signal voltage. At the same time, the sensitivity of the a.v.c. system to weak signals is greatly increased, and to guard against this, the a.v.c. action is delayed so that the full gain of the receiver is available for weaksignal reception.

The a.v.c. system controls the three i.f. stages only, and this is likewise true of the manual r.f. gain control. The first detector operates at maximum gain at all times. Were this not the case, the weak-signal sensitivity of the receiver would be poor.

The high-frequency oscillator is electron coupled. Voltage is fed directly to the cathode of the 617 first detector from a tap on the oscillator coil. The beatfrequency oscillator is also electron coupled.

Voltage Regulation

Certain desirable features have also been gained by designing the receiver for a.c. or d.c. operation. For one thing, the set runs much cooler than it would if a power transformer were present. For another, voltage regulation is much better, which results in improved oscillator stability and reduces the detuning effect occasioned by the adjustment of the r.f. gain control by ten to one.

And these points are gained without sacrificing output power, as the new 25L6G tube used in this receiver is capable of supplying 2 watts undistorted power to the 8-inch permanent-magnet speaker supplied with the receiver. Then there is always the advantage of being in a position to use the receiver on most any power line.

WIDE-RANGE TUNER

(Continued from page 521)

106,000 ohms for R6 will permit the detector to handle the desirable maximum of 100 per cent. A value of 50,000 ohms, may in some instances prove even more desirable, but the lower the value of R6 the less the gain in the detector stage.

The only apparent disadvantage of the infinite-impedance detector rests in the fact that since the load is in the cathode circuit, any leakage between heater and cathode will result in the development of a hum voltage across the resistor R6. The hum will of course be passed on to the audio amplifier.

The cure is obvious—the use of a 6C5 with no leakage. But for those who know how to go about it, it might be added that if difficulty is had in obtaining a tube free of leakage, the hum can be partially or completely eliminated by placing a positive bias on the heater



margin of profit. See BIG P.A. Sections.

for the AMATEUR ... Buy the easiest. swiftest, most reliable and economical way. WHOLESALE maintains complete stocks of standard amateur equipment. REMEMBER!.

This CATALOG is 180 pages BIG... and it's FREE! Send for it today... get the details of the \$1,000.00 contest. See the new EASY-TO-PAY Plan now (article) available.



Wholesale Radio Service Co., Inc. 100 Sixth Avenue, New York, N.Y.

and full details of \$1,000 CONTEST	ES.
Name	RUSH

Address

New Johnson Ceramic Parts Featuring Ultra-Low-Loss Alsimag 196



Illustrated are five cone shaped stand-off in-sulators of Alsimag 196, the finest insulation available for radio use. Heights range from %" to 3". A small (%" diam.) panel bushing of Alsimag 196 is shown nearest this group. At the left are five sizes of lead-in bushings of high grade porcelain.



Other Johnson porcelain parts include five tapped Other Johnson porcelain parts include five tapped cone insulators in the same sizes us the Alsimag 196 cones. Furnished complete with cushion washers, machine secews both top and bottom and in four jack types.

Johnson porcelain insulators may be used with confidence wherever the unusual characteristics of Alsimag 196 are unnecessary.

Ask your Jobber or Write for Cat. 964L.

E. F. JOHNSON COMPANY

Waseca, Minnesota, U.S.A.

Export Office: 25 Warren St., New York
Gable: "SIMONTRICE"



of the 6C5 of not less than 12 volts. If the heater winding on the power transformer is floating, this voltage can be obtained from the ungrounded end of the 6L6G cathode resistor R17. (See diagram of amplifier on page 455, September AWR.)

As the diagram of the tuner shows, all operating power is derived from the amplifier unit through a four-wire cable and plug. The tuner can therefore be placed some distance away from the amplifier unit if so desired.

Adjustment

There is no necessity to provide further data on the construction of the tuner beyond that given in the various figures. A separate chassis ground point should he used for each individual stage, with all bypass and tuning condensers and coil returns made to these points.

The only adjustments required after the completion of the tuner are the trimmers which are located on the top of each gang condenser section. A station should be tuned in with the volume turned well down, and these trimmers adjusted for maximum volume. The tuner is then ready for use.

The System In Use

The wide-range system was made into separate units so that they could be positioned as the constructor saw fit. Almost every living room has shelves and cabinets into which the units may be placed. In such a case the tuner and amplifier controls do not necessarily have to project directly through a panel. Flexible shafts of the type used in conjunction with auto-radio receivers may be used to bring all controls to a convenient position.

If the tuner and amplifier are permanently mounted in the same cabinet, or set in close relation to each other, it may be found preferable to replace the interconnecting jacks with standard terminal strips. The phonograph jack may also be replaced with a terminal strip if the pickup and turntable are permanently mounted, as a switch is provided on the amplifier for changing from radio to phonograph without the necessity of disconnecting any units. Since a dual a.c. outlet is provided on the amplifier chassis, a phonograph motor can be connected permanently to this source.

Since little heat is radiated from the tubes in the tuner, this may be mounted in the loudspeaker cabinet if desired. A convenient method is to mount the tuner in the upper left corner, with the gang condenser and volume control shafts protruding through the left hand side of the cabinet. A series of 6.3-volt pilot lights can then be mounted along the edge of the top panel of the cabinet, and these connected to a rotary contact switch arrangement on the tuning con-

V A R I T R A N*

VOLTAGE CONTROL UNITS



The UTC VARITRAN makes possible continuously variable output voltage, using a sliding contact riding over the turns of an auto-transformer.

Standard units are designed for 115 volts input, 0-130 volts continuously variable output.

FEATURES ★ Smooth control
★ High efficiency
★ Excellent regulation
★ Low cost

★ Light control
★ Light control
★ Light control

APPLICATIONS

Model V-1. 570 Watts—5 amp. maximum rating, complete with cord, plug and switch, net \$10.00 Model V-2. Same as V-1, but uncased, with terminal strip for rack or panel mounting, net \$9.00 Model V-3. 850 watts maximum rating, 7.5 amps., uncased, with terminal board and provisions for mounting, net \$14.00 Model V-4. 1250 watts—11 amps. maximum rating, uncased, net \$20.00 Model V-5. 2000 watts maximum rating, 17.5 amps., uncased, net \$32.00 Automatic VARITRANS are available to maintain line voltage constant. Details and prices on request.

UNITED

TRANSFORMER CORP. NEW YORK, N. Y. 72 SPRING ST.

LEEDS

announces

A YEAR 'ROUND RADIO SHOW

presenting

A complete line of the best in communication receivers, transmitters, parts and accessories.

featuring

All parts necessary for the construction of "The Orthotec Universal Super" described in this magazine.

The parts required may be obtained individually or in Kit form at

No matter what you require LEEDS HAS IT!

Service - Quality - Price

THE HEADQUARTERS STORE FOR AMATEURS

The House of Radio

45A Vesey Street New York City

Tel. COrtlandt 7-2612 Cable Address: "RADLEEDS"

denser shaft so that the lights will function as station indicators. When arranged in this manner, the listener need only stand in front of the speaker cabinet and turn the tuning knob with the left hand until the pilot light for the desired station is illuminated.

This "spot tuning" system can be made quite easily by inserting contact studs in a thin disc of wood or bakelite and mounting the disc on the condenser shaft. A spring strip from an old phone jack, or any type of metal contact mounted on the condenser frame hy means of an insulating block, will suffice as the common circuit contact. This should be so mounted that it will make contact with the studs on the insulating disc. Each of the studs used should be connected to a pilot light by means of a flexible lead. Each stud should be so mounted on the disc that it will make contact with the jack spring only at the point where the station it designates is properly tuned in.

There are numerous other ways of working out the same system, and one is probably as good as another. The only point to keep in mind is that the contacts must be sharp so that each pilot light will be illuminated only at the exact point of resonance.

If remote control is desired for the tuner, the adapter unit for "armchair tuning," described by Clifford Denton

LIST OF PARTS FOR TUNER

ALADDIN

-type 3001 interstage r.f. transformers (L)

1-type 1501 antenna r.f. transformer (L1, L2)

CORNELL-DUBILIER

-type DT-4P1 1 mfd., 400-volt tubu-lar (C1, C2, C3, C4, C5, C6) 1-.00025 mfd. midget mica (C7)

IRC

2-350-ohm, 1/2 watt carbon (R, R3)

-100,000-ohm, 1/2 watt carbon (R1,

-2000-ohm, 1/2 watt carbon (R2, R5) -50,000-ohm, 1 watt carbon (R8)

PAR-METAL

1—type C-4510 chassis 7" x 7" x 2" 1—type CP-4510 chassis bottom plate

RAYTHEON

2-type 6K7 tubes 1-type 6C5 tube

WHOLESALE RADIO

1-type K9712 (or K9722 clockwise rotation) Trutest .000365 mfd. 3-gang tuning condenser (C)

YAXLEY-MALLORY

l-type A-1 open-circuit jack 1-type K 50,000-ohm potentiometer (R7)

Miscellaneous

OCTOBER, 1937

3-octal wafer sockets

4-prong wafer socket (for power connections)

NOW! the World's **Champion Telegrapher**

Offers You his Radio Key



New 1938 Deluxe MACKEY for SPEEDY, TIRELESS RHYTHMIC SENDING

New dot stabilizer, selected mainspring, heavy Marbleite base "stays put" big silver contacts, large adjustment screws, in every derail the finest ever produced. Worth many times the low net price

of \$9.50. Standard model MAC KEY, same as DeLuxe, but with black crackle finish, only \$7.50. MAC STRAIGHT KEY—acclaimed by all the experts. Excellent balance and

MAC STRAIGHT KEY—acclaimed by all the experts. Excellent belance and construction. Heavy base. Now every operator can have one. Only \$1.50 net.
MAC OSCILLATOR—1000, 800 or 600 cycle notes with tone control. Amazing value, only \$4.50 net.
MAC PRACTICE SET—a practical instrument of commercial caliber. Employs MAC STRAIGHT KEY and MAC HUMMER, Just \$2.95.
MAC HUMMER, Just \$2.95.
MAC AUTO, \$69
Immediate delivery on all MAC items. See your jobber or write for details.

R. McELROY 175 Congress St. Boston, Mass WORLD'S CHAMPION TELEGRAPHER

> JOIN THE R. S. S. L.





BUD cabinets B and chassis firmly support the heaviest rathe heaviest radio components
—a factor attributed to BUD
engineering, Bud
cabinets, chassis
and relay racks
s t an d firmly
without a "wobble"—a factor attributed to
BUD design, BUD products
are usually priced lower than
other makes—a factor attributed to BUD

other makes—a factor attrib-uted to BUD Merchandising.

Bud products are sold at all reputable jobbers.



Send Today for big. FREE Catalog No. W-1038 describing the complete BUD line.

BUD RADIO, INC. CLEVELAND, OHIO., U. S. A

Designers and manufacturers of radio parts in steel. brass, copper, Mycalex,
Ameroid, bakelite. Be sure you have our catalog of over 2000 parts! AMERICAN
RADIO HARDWARE COMPANY, INC.
476 Broadway, New York City



reduce or increase resistance with RESISTORS ADJUSTOHM


The adjustable band permits connection to include only the number of turns desired to obtain the correct resistance. Simple and convenient. Gives unlimited scope in balancing circuits. De-scribed in circular 507. Send for it.

Visit our Booth at Radio Parts Manufacturers Port of Authority Bldg., October 1 to 3

WARD LEONARD RADIO SPECIALTIES

WARD LEONARD ELECTRIC COMPANY 47 South Street, Mount Vernon, N. Y.

Please	sen	ď	m	0	FI	RI	215	: (0	P	,	of	F	50	07	æ	:	50)7	H	•																			
Name																														·				 	٠		٠	٠.		٠
Addres	s .							. ,												٠		×	•	 ٠		ŀ				•		•		 		 				٠
City .																																								
State																																								
Call Si	gna	1 .																			. ,			٠			•	 ٠			 	•		 		 		٠.		



RADIO DIGEST

The technical world at a glance—the outstanding radio developments of the month at your finger tips—the highlights from the leading radio magazines of the world, American and foreign That, in short, is the "RADIO DIGEST", a new 100-page publication. It is something entirely new in the field—a magazine for the busy man who wants the broad scope of what's going on in the whole world of radio (except b.c. entertainment and trade news)

One of its most valuable features (alone worth many times the subscription price) is a series of thumb nail sketches" of all important material in leading contemporary magazines, a comprehensive glossary of current radio literature

PRICE, 25c PER COPY

Special introductory subscription rate, \$2.00 for twelve issues (or six for \$1.00) in U.S.A., Canada, and Pan-American countries. Elsewhere \$2.50 or 10s. 4d (British postal orders accepted) for twelve issues

Digest To RADIO DIGEST, Enter my subscription for

7472 Beverly Blvd., Los Angeles issues. Remittonce is enclosed herewith.

in the September issue of AWR will do very nicely. If this adapter is used, both the tuner and amplifier can be placed on the floor behind the speaker cabinet, or hidden away.

Amplifier Requires Ventilation

The possibilities of mounting the entire wide-range musical system in an unobtrusive but convenient manner are numberless. We leave this entirely up to the constructor. Just don't forget to provide ample ventilation for the amplifier unit.

OUERIES

(Continued from page 544)

orchestras. The broadcasting company supplies the announcer, the control man and all necessary equipment. The programs are put on a sustaining basis from the broadcasting company's point of view. Cheap talent for the broadcaster and cheap advertising for the hotels and night clubs-and a lot cheaper for those who listen at the side of the loudspeaker rather than at the side of the dance floor.

from this file of the

world's leading

radio magazines

"RADIO DIGEST"
will review, reprint, or
condense the outstanding contributions from
the following magazines, from many of
which "Radio Digest"
has first choice ahead
of all others in its field.
In addition, the leading
foreign journals and
trade and house organs
will be combed regularly for unusual material.

Radio OST All-Wave Radio Radio Engineering Communications and Broadcast Engineer-Service Electronics Successful Servicing Radio News Bell System Technical Journal Bell Laboratories Record RCA Review Proceedings of Institute of Radio Engineers The Radio Engineer Broadcast News Revista Telegratica Radio Review T. & R. Bulletin

(pecial

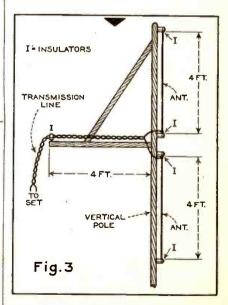
U.S.A., Canada, and Pan-American cauntries. Elsewhere, \$1.25

Question No. 43: I have recently purchased a five-band receiver tuning from 5 meters to 2000 meters. I have never been able to get anything on 5 and 10 meters. I am using an ordinary all-wave antenna system, and am wondering if that is at fault on the ultra-high frequencies .- J. H. F., Schenectady, N. Y.

Answer: As a general rule all-wave receivers do not give as good results on 5 meters as receivers especially designed for ultra-high frequencies. The same limitation applies somewhat to the 10meter band, though some of the more expensive all-wave receivers will give good results there-especially the communications type.

With general-purpose receivers, 5meter reception will usually be limited to short distances. The 5-meter band will probably be permanently dead more than twenty-five miles from a large city. However, there is a veritable nest of 5meter transmitters within range of J. H. F.-in Schenectady, Albany and Troy -and he should secure good results with his receiver—though quality may be poor on many stations due to the sharpness with which his receiver probably tunes. (Relatively broad tuning receivers are desirable on the 5-meter band.)

A special antenna is desirable, the lack of which is probably responsible for the negative results our correspondent is securing. Such an aerial is shown in Fig. 3, which is fundamentally the same as Fig. 2. It is, however, a vertical antenna, rather than horizontal, the twisted feeders are not "fanned" where they connect to the doublet and the length of the antenna is only 8 feet. This aerial should be erected as high as possible and preferably out-of-doors. The lead-in should not immediately parallel the antenna, and a simple mechanical construction is suggested.



Dimensions and the constructional suggestions for a 5-meter vertical antenna.



SINCE Type TL filter capacitors were intro-duced three years ago, they have become extremely popular with "hams" through-out the country. These DyKanol capacitors, in common with all Cornell-Dubiller con-densers, are noted for their rugged depend-

ability.

They are Dykanol impregnated and filled in They are Dykanol impregnated and filled in hermetically sealed round altiminum containers with standard stud and bolt mounting. Designed to produce neat symmetrical jobs, dependable in operation and simple to hook dup. Available in a complete capacity range at voltages from 600 to 1500 volts. For real filtering the year round specify Cornell-Dubilier Type TJ capacitors. Described in complete detail in Catalog 151A free on request. Write to:

CORNELL-DUBILIER ELECTRIC CORPORATION

1002 Hamilton Bivd. So. Plainfield, N. J.



WORLD'S "PHONE DIRECTORY" OF HAM STATIONS



Indispensable to **Amateurs** and Short-Wave Listeners

• The only radio callbook published that lists oil-radio amateur stations throughout the entire world. Complete QRA given in each listing.

isting.

Also a complete list of high-frequency commercial code stations arranged both alphabetically and by frequency, international abreviations and amateur prefixes, and high-frequency time, press and weather transmission aches the frequency time, press and weather transmission schedules.

Each edition of the "Callbook" is compiled

■ Each edition of the "Callbook" is compiled from official government records and authorized agents throughout the entire world. Complete. Accurate. Up-to-date.

■ The "Callbook" is as important to you as your own telephone directory. Get your copy of the latest edition today.

PUBLISHED QUARTERLY MARCH, JUNE, SEPTEMBER AND DECEMBER

Single Copies \$1.25. Annual Subscription U.S.A., \$4.00

Order your copy today from your local radio jobber or direct from:

Radio Amateur Call Book, Inc. 604 South Dearborn Street, Chicago, Illinois

The ordinary all-wave antenna will occasionally give fair results on 10 meters -as will any multiple of eight feet merely connected to the antenna post of the receiver (counting the length of a simple, open lead-in). However, best results will be secured with a horizontal doublet such as shown in Fig. 2. The total length of the aerial should be 16 feet, and the lead-in or transmission line need not be fanned.

It is well to remember that the 10meter band is practically dead during the summer time, and that at other times of the year it may behave erratically. So do not be disappointed if your first few attempts bring in nothing more than background noise.

CHANNEL ECHOES

(Continued from page 533)

home from Europe with her. She has denied that it is her husband's child. If the child is illegitimate, it is probably Paul's-which would be quite satisfactory to the radio audience, but not at all to Tenderleaf Tea. The alternatives are an adoption or an immaculate conception, either one of which will leave the program decidedly flat.

HIGH-LIGHT OF THE Louis-Farr tussle: The World's Champion he-man is introduced following the decision and he answers his interviewers with "Yes'm . . . ves'm."

We understand that McCarthy was given the job of announcing the fight because it was figured that it wouldn't go father than one round and there wasn't much chance of his getting mixed up. As it was, listening to his description, we gave five rounds to Farr, three to Louis, and the rest either even or leaning somewhat on the Farr side. It would appear that about the only thing you can depend upon McCarthy for is a Buick plug. Back in the early days of fight broadcasts, there was one announcer whose ring-side description could be



LOWEST PRICES

Amateurs! Send for your FREE copy of ALLIED'S new 1938 Catalox-164 big pages packed with 12,000 paris: 26 new Amateur receivers — National, R.M.E., Hammarlund, Hallicrafters, RCA, Sargent, etc.; latest transmitters and transceivers; 32 Build-Your-Own kits; P.A. Systems; Test Instruments; hooks, tools, ct. It's Radio's easylo-read, casy to-shop, easy - to-order - from catalox — write for it loday!

ALLIED RADIO Dept. 4-K8 833 W. JACKSON BLVD. CHICAGO, ILL.



Every amateur, dealer, jobber, serviceman needs this brand new catalog . . . just off the Press! It's the most complete in its field in the entire Radio Industry! Over 3000 Items are listed including: All Wave Antenna, Auto Antenna, Master Antenna, Antenna Accessories and Antenna Accessories and hardware. Insulators of all kinds including X'mitting Standoft and Feedthru types. sockets, jacks and plugs. A most complete catalog of wires, conductors and cables. A new line of colored in-sulated test lends, prods, phone tips, etc. A department of Auto Radio Essentials. Keep this big new illustrated catalog handy for it lists all the quality products made by BIRNBACH...one of the oldest and most highly respected names in Radio. Address Dept. AW-10.

RADIO CO: 145 HUDSON ST. BIRCO NEW YORK, N. Y.

GFT

YOUR

FREE

COPY TODAY





Merlyn Hansen Says:

"NOW I MAKE \$100 MORE A MONTH" How About YOU?

OULD you use as much as \$100 extra, every month in Radio? If so, read each word of this thoroughly, because many men—like Merlyn Hansen, whose picture appears at the top of this column—are doing it, and so can you.

A NEW KIND OF TRAINING

The great new Sprayberry Course in Radio shows you how, trains you, helps you. This new kind of training combines easily-understood instruction on all the latest Radio hook-ups, with practical experiments on real professional Radio equipment. Experts say it is the best home-study course they have ever seen.

BIG OUTFIT SENT.—TRIPPLETT-TESTER, TOOLS, 7-RIDER MANUALS, ELECTRIC EYE

Learn Radio the way the high-paid experts learn—on real equipment, on all kinds of hook-ups. Learn the latest about Television, Electronics, Transmission and Amateur Work. The big outfit I send you actually sets you up for business, enables you to start making good spare-time or full-time money. Merlyn Hansen, for example, makes his \$100 a month in spare time.

TERMS AS LOW AS \$3 A MONTH


In spite of the many advantages offered, this training is offered to you on terms as low as \$3 per month.

SPECIAL SERVICEMEN'S COURSE

If you are already servicing sets, you will be interested in the special course I have for you covering AVC. All-Wave, Short-Wave, P. A., Auto Radio, and many advanced subjects. This is fully described in my FREE BOOK.

HUNDREDS OF SATISFIED STUDENTS

Whether you're new to Radio, or an "Old-Timer", you will be interested in getting all the facts about my training. With me, you can start from scratch, or you can take advanced post-graduate training that will help you get the jobs other servicemen can't handle. Start now to increase your income. I'll help you. My FREE BOOK shows how. Get the facts today!



transcribed the next day and checked practically blow for blow with the newspaper commentary. We forget whether this was McNamee or Major J. Andrew White.

Of course, it is quite possible that Mc-Carthy's description was absolutely accurate and that Farr won the fight. A good many observers think he did, and an adverse decision would by no means be contrary to the ethics of those who rule boxing in the U. S. A. It really doesn't make much difference. As far as we and a few million more fight fans are concerned, the Champ today is Max Schmelling.

SPEAKING OF MCNAMEE, readers still persist in identifying the photo in our June column with the Indianapolis speedway. Everyone recognized McNamee, of course, and the type of microphone placed the date as well over a decade back. However, no one came close enough to win the free subscription, so we'll put an end to the misery and simply state that the picture was taken in the Yankee Stadium, where McNamee announced the World Series in 1926.

LOST STRAYED OR STOLEN: Will the gentleman appearing in the photograph on page 533 kindly come forward and identify himself? This was sent to this department some months back with no means of identification. If there's a story behind the picture we'd like to have it!

NIGHT-OWL HOOTS

(Continued from page 532)

this station could easily "cash in" on American advertising as its 5 kw. easily covers great parts of this country—but it is strictly a Mexican station for Mexican people, furnishing the best entertainment in provincial Mexico. P. S.—They also verify all reports containing return postage! Three more cheers.

Jeers this month go to the Canadian

Radio Commission who have recently adopted a new verification policy for their Toronto stations. They go to great effort in typing and mailing long personal letters explaining why they cannot any longer verify reception when it would be more pleasant for everyone, and certainly not any more expense or trouble to type "reception verified" on a penny post card and mail it to the expectant DXer. Let us hope that C.R.C. will reconsider their recent action before many of their supporters begin to jeer also.

HAMFEST

(Continued from page 527)

when QSB meant your note or tone is bad instead of QRI... when QSC meant your spacing is bad instead of QSD, and QSD meant what is your time... when QSQ meant who is calling me instead of QRZ... when QST was a general call to all stations... etc., etc., ???

Of course with the passing of the spark some changes were in order—but why so complete a revision of an internationally accepted and arbitrary code? You've got me.

D. REGINALD TIBBETTS, W6ITH, Berkeley, California, sends us the following dope:

"Amateur Radio Station HO2U is on a ship on a round-the-world cruise. He is west-bound from San Francisco at present, and will be around the world in a year. His frequency is 14,140 and is on fone—sometimes c.w. He is on daily at 6:00 a.m. and midnight Pacific Standard Time.

"The transmitter has 100 watts output and puts in a swell signal here. I worked him the morning of August 25th at 6:30 PST. He says he will QSL all stations and listeners. He will give his exact location at the time of QSO or reception on the face of the card."

INDEX TO ADVERTISERS


Aerovox Corporation Allied Radio Corporation American Communications Corp. American Radio Hardware Co. Birnbach Radio Company, Inc. Brach Manufacturing Co., L. S. Bud Radio Company Cornell Dubilier Corporation Hallicrafters, Incorporated Back Chammarlund Manufacturing Co. International Resistance Co. Jefferson Electric Company Johnson Company, E. F. Kenyon Transformer Company Leeds Mallory & Co., Inc., P. R. McElroy, T. R. Meissner Manufacturing Co. Micamold Manufacturing Co.	553 559 505 557 556 557 559 50ver 553 554 554 554 555 554 555 554 555	Midland Television, Inc. National Company, Inc. National Radio Institute Par-Metal Products Corp. Radio Amateur Call Book, Inc. Radio Digest Raytheon Production Corp. Silver, Inc., McMurdo Sprayberry Academy of Radio Standard Transformer Corp. Sun Radio Company Taylor Tubes, Inc. Teleplex Company United Transformer Corp. Utah Radio Products Corp. Ward-Leonard Electric Co. Wholesale Radio Service Co., Inc.	553 Cover 507 555 559 554 551 560 559 552 549 555 556 552 557 555 559
--	---	--	---



No need to flatter the NC-100 in rosy terms on this page! All-Wave Radio readers know its advanced design and brilliant performance. They have proved its uncanny ability to pull weak signals into the clear even under the most adverse conditions. And they have appraised its dollar value and found it a wise investment.

NATIONAL NC-100X

NATIONAL COMPANY, INC. MALDEN, MASS.



the hallicrafters

AMERICA'S MOST COMPLETE LINE OF COMMUNICATIONS RECEIVERS!

mount



AMERICA'S LEADING MANUFACTURER OF COMMUNICATIONS RECEIVERS

the hallicrafters inc

2605 INDIANA AVENUE, CHICAGO. U. S. A. . CABLE ADDRESS "Hallicraft" CHICAGO

164 Dunasc1