\$2.00 in USA \$2.40 in CANADA

ACTI

the small systems journal



READY for BUSINESS

We've got it all together-the cost effectiveness and reliability of our 6800 computer system with a high capacity 1.2 megabyte floppy disk system. . . PLUS-an outstanding new DOS and file management system.



1 MEGABYTE DISK SYSTEM

DMAF1 introduces a new level of capability to small computer systems. This disk system features two standard size floppy disk drives using the new double sided disk and two heads per drive. Usable storage space of over 600 kilobytes per drive, giving a total of over 1.0 megabyte of storage on line at all times. Ideal for small business applications, or for personal "super" systems.

DMA CONTROLLER

The controller occupies one main memory slot in an SS-50 bus and uses the Motorola MC-6844 DMA controller. The combination of a DMA type controller and double sided disks give the system speed of data transfer unobtainable with smaller drives.

OPERATING SYSTEM

To compliment this outstanding hardware we are supplying equally superior software. The disk operating system and file management system is called FLEX. It is one of the most flexible and complete DOS's available for small systems, but just as important; it is easy to use. No one can match the variety of compatible

peripherals offered by Southwest Technical Products for the SS-50 bus and the 6800 computer system. Now more than ever there is no reason to settle for less.

DMAF1 Disk System (assembled)	.\$2,095.00
DMAF1 Disk System (kit)	.\$2,000.00
68/2 Computer with 40K of memory (assembled)	.\$1,195.00



SOUTHWEST TECHNICAL PRODUCTS CORPORATION 219 W. RHAPSODY SAN ANTONIO, TEXAS 78216



Model Z-2 Up to 512K of RAM/ROM

Model Z-2D One or two disks Up to 512K of RAM/ROM Up to 184K of disk

System Two Dual disk Up to 512K of RAM/ROM Up to 184K of disk

Fill your computer needs with the industry's most professional microcomputers

#1 IN RELIABILITY

When you choose Cromemco you get not only the industry's finest microcomputers but also the industry's widest microcomputer selection.

What's more, you get a computer from the manufacturer that computer dealers rate #1 in product reliability.*

Your range of choice includes our advanced System Three with up to four 8" disk drives. Or choose from the System Two and Z-2D with 5" drives. Then for ROM-based work there's the Z2. Each of these computers further offers up to ½ megabyte of RAM (or ROM).

We say these are the industry's most professional microcomputers because they have outstanding features like these:

 Z-80A microprocessor — operates at 250 nano second cycle time — nearly twice the speed of most others.

*Rated in **The 1977 Computer Store Survey** by Image Resources, Westlake Village, CA.

Up to 512 kilobytes of RAM and 1 megabyte of disk storage



System Three Two to four disks Up to 512K of RAM/ROM Up to 1 megabyte of disk

- 21 card slots to allow for unparalleled system expansion using industry-standard S-100 cards.
- S-100 bus don't overlook how important this is. It has the industry's widest support and Cromemco has professionally implemented -it in a fully-shielded design.

- Cromemco card support of more than a dozen circuit cards for process control, business systems, and data acquisition including cards for A-D and D-A conversion, for interfacing daisywheel or dot-matrix printers, even a card for programming PROMs.
- The industry's most professional software support, including FOR-TRAN IV, 16K Disk-Extended BASIC, Z-80 Macro Assembler, Cromemco Multi-User Operating System — and more coming.
- Rugged, professional all-metal construction for rack (or bench or floor cabinet) mounting. Cabinets available.

FOR TODAY AND TOMORROW

Cromemco computers will meet your needs now and in the future because of their unquestioned technical leadership, professionalism and enormous expandability.

See them today at your dealer. There's no substitute for getting the best.





SEE YOUR LOCAL DEALER

Renu, NV 89502 BYTE SHOP OF RENO 4104 Kietzke Lane (702) 826-8080

Buffalo, NY 14150 COMPUTERLAND OF BUFFALO 1612 Niagara Falis Boulevard (716) 836-6511

• Huffalo, NY 14226 CORSON COMPUTER CORP., INC. 3834 Main Street (716) 832-0662

Hollis, NY 11423 SYNCHO-SOUND ENTERPRISES 193-25 Jamaica Avenue (212) 468-7067

lihaca, NY 14850 COMPUTERLANO OF ITHACA 225 Elmira Road (607) 277-4888

New York City, NY 10016 BYTE SHOP EAST 130 E. 40th Street (212) 889-4204

Rochester, NY 14609 COMPUTER HOUSE, INC. 721 Atlantic Avenue (716) 654-9238

Cincinnati, OH 45409 DATA DOMAIN OF CINCINNATI 7694 Camargo Road (Madiera) (513) 561-6733

Dayton, OH 45409 DATA DOMAIN OF OAYTON 1932 Brown Street (513) 223-2348

Kent, OH 44240 OHIO MICRO SYSTEMS 233 South Water Street (216) 678-5202

Oklahoma City, OK 73106 HIGH TECHNOLOGY 1611 Northwest 23rd Street (405) 528-8008

Beaverton, OR 97005 BYTE 5HOP OF BEAVERTON 3482 S.W. Cedar Hills Boulevard (503) 644-2587

Eugene, OR 974D1 REAL OREGON COMPUTER CO. 205 West Tenth Street, P.O. Box 52 (503) 484-1040

Huntin ton Valley, PA 19006 MARKETLINE SYSTEMS, INC. 2337 Philmont Avenue (215) 947-6670

King of Prussia, PA 19406 COMPUTER MART OF PENNSYLVANIA 550 De Kalb Pike (Route 202) (215) 265-2580

Tualatin, OR 97062 CREATIVE SYSTEMS 8101 S.W. Nyberg Road (503) 638-8406

Pittsburgh, PA 15237 ELECTRONICS PLACE 7250 McNight Road

Warwick, RI 02886 COMPUTER POWER, INC. 1800 Past Road (401) 738-4477

Columbia SC 29205 BYTE SHOP OF COLUMBIA 2018 Green Street (803) 771-7824

Nashville, TN 37206 COMPUTER WORLD 625 Main Street (615) 244-6094

Nashville, TN 37211 SURYA CORPORATION 5755 Notensville Road (615) 834-5638

Austin, TX 78731 COMPUTERS'N THINGS 2825 Hancock Drive (512) 453-5970

Dallas, TX 75243

Houston, TX 77098 THE MOS 1853 Richm nd Avenue (713) 527-8008

Houstan, TX 77006 ELECTROTEX 2300 Richmond Avenue (713) 526-6934

C orpus Christi, TX 78411 MICRO SYSTEMS SERVICES, INC. 5301 Everhart, Space H – P.O. Box 6535 (512) 855-4516

211 Keyston Park, 13933 North Central (214) 234-3412

Houston, TX 77057 COMPUTERLAND OF S.W. HOUSTON 6439 Westheimer (713) 977-0909

Inuston, TX 77036 INTERACTIVE COMPUTERS 7646-1/2 Dashwood, P.O. Box 36584 (713) 977-7037

Richardson, TX 75080 THE MICRO STORE 634 South Central Expressway (214) 231-1096

Provo UT 84601 THE COMPUTER WORKS 735 South State Street, P.O. Box N (801) 373-7522

d

Columbus, OH 43201 MIDWESTERN DIGITAL ELECTRONICS 80 West Lane Avenue, Suite 1] (614) 294-2991

Mayfield Heints, OH 44124 COMPUTEREAND OF CLEVELAND EAST 1288 Som Center Road (216) 461-1200

De Witt, NY 13214 COMPUTER ENTERPRISES 3470 Erie Boulevard East (315) 446-1284

Alexandria, VA 22304 COMPUTERS PLUS, INC. 678 S. Pickett Street (703) 751-5656

McLean, VA 22101 COMPUTER SYSTEMS STORE 1984 Chain Bridge Road (703) 821-8333

Bellingham, WA 98225 THE PACIFIC COMPUTER STORE 410 W. Champion Street (604) 438-3282

Seattle, WA 98115 THE RETAIL COMPUTER STORE 410 N.E. 72nd Street (206) 524-4101

Madison WI 53711 THE MADISON COMPUTER STORE 1863 Monroe Street (608) 255-5552

Milwaukee, WI 53208 MILWAUKEE COMPUTER STORE 4730 West North Avenue (414) 445-4280

Carnegie, Vict. Australia SONTROM INSTRUMENTS 17 Arawatta Street 560-0358

• INTERNATIONAL

Pennant Hills, N.S.W. 2120 Australia DYANETICS PTY, LTD. 425 East Pennant Hills Road 848-9055

Croydon, Vict., Australia, 3136 COMPUTER ART & EOUCATION 2 Stephen Crescent

Prahran, Victoria, Australia, 3181 GEMINI MICRO COMPUTERS P.O. Box 99

A-2401 Fishamend, Austria KREBS GES. M.B.H. Hainburger Strabe 34 022326818223

Calgary, Alberta, Canada ROBO-TRONICS 509-16 Avenue N.W. (403) 282-9496

Montreal, Quebec, Can. H3B 3C9 FUTUR BYTE, INC. 1191 Phillips Square (514) 861 3120

Toronto, Ont., Can. M4G 385 COMPUTER MART, LTD. 1543 Bayview Avenue (416) 484-9708

Toronto, Ont., Can. MSY 121 TRINTRONICS LTD. 186 Queen Street West (416) 598-0260

Calgary, Alta., Can. T2T 4T9 THE COMPUTER SHOP 3515 Eighteenth Street, S.W. (403) 243-0301

Little Paxton, Huntington Gambs., England PE19 4NJ COMART LIMITED 24A Markot Square 0480-215-005

Paris 75017, France COMPUTER BOUTIQUE 149 Avenue de Wagram

Chiyoda-Ky, Tokyo 101, Japan BYTE SHOP SOGOH 1-6-6 Sotokanda 03 255-1984

Kashiwa City Chiba Pf. 277, Japan BELLKEY TEC. INC. 5-9,2-Chome Kaga

Tokyo 106, Japan IEE CORPORATION 4-33, 3-Chome, Ropongi, Minatoka (03) 585-2333

*10052 Stockholm 29, Sweden DATORISERING KONSULT AB Fack 2

• Hiltrup 4400, Munster, W. Germany BASIS MICROCOMPUTER VERTRIEB Von-Flotow-Strate 5 02501-4800

2000 Wedel, Hosteln, W. Germany DIGITRONIC COMPUTERSYSTEME Bei Der Doppelieche 3-5 D4103-7393

Circle 80 on inquiry card.

Mexico 18, D.F. Mexico INTELEX, S.A. P.A. De Los Santos 70 (905) \$16-9970

4053 Basal, Switzerland EUREX, INC. Beinwiler Str. 13 061-357069

8003 Zurich, Switzerland COMICRO AG Badenerstrasse 281

Toronto, Ont., Can. M4R 1A1 FIRST CANADIAN COMPUTER STORE 44 Eglinton Avenue West (416) 482-8080

West Perch, 6005, W. Aust'l'a AUSTRALIAN COMPUTER PRODUCTS 1300 Hay Street (09) 322-6497

Appleton, WI 54911 SOUND WORLD, INC 3015 W. Wisconsin Av (414) 734-7698

Racine, WI 53405 COLORTRON TV

2111 Lathrop A (414) 637-2003

Anchorage, AK 99502 ALASKA DIVERSIFIED DIGITAL 1700 West Hoteco Avenue (907) 277-6312

Huntsville, AL 35805 COMPUTERLAND OF HUNTSVILLE 3020 University Drive, N.W. (205) 539-1200

Little Rock, AR 72206 COMPUTER PRODUCTS UNLIMITED 2412 South Broadway (SO1) 371-0449

Phoenix, AZ 85029 BYTE SHOP PHOENIX 12654 North 28th Drive (602) 942-7300

Phoenix, AZ 85021 COMPUTER RESEARCH CORP. 2225 W. Mtn. View Road - No. 6 (602) 943-8719

Phoenix, AZ 85029 COMPUTER WORLD 2230 West Larkspur (602) 943-8925

Phoenix, AZ 85281 BYTE SHOPS OF ARIZONA 24 West Camelback (502) 967-1421

Tucson, AZ 85716 BYTE SHOP TUCSON 2612 East Broadway

Berkeley, CA 94703 BYTE SHOP OF BERKELEY 1514 University Avenue (415) 845-6366

Carson, CA 90746 SUNSHINE COMPUTER COMPANY 20710 South Leapwood Avenue (213) 327-2118

Citrus Heights, CA 95610 BYTE SHOP SACRAMENTO 6041 Greenback Lane (916) 961-BYTE

El Cerrito, CA 94530 COMPUTERLAND EL CERRITO 11074 San Pablo Avenue (415) 233-5010

Fountain Valley, CA 92708 ADVENTURES IN COMPUTING 8756 Warner Avenue (714) 848-8388

Fromo, CA 93703 BYTE SHOP OF FRESNO 3139 E. McKinley Avenue (209) 485-2417

Hayward, CA 94542 COMPUTERLAND OF HAYWARD 22634 Foothill Boulevard (415) 538-8080

Huntington Beach, CA 92647 ALGORITHM PERSONAL COMPUTERS 7561 Rhine Drive (714) 751-8080

Inglewood, CA 90302 COMPUTERLAND OF W. LOS ANGE LES 6840 La Cienega Boulevard (213) 776-8080

Lawndalo, CA 92060 BYTE SHOP OF LAWNDALE 6508 Hawthorne Boulevard (213) 371-2421

Loamis, CA 95650 KINGMONT ENTERPRISES, INC. 9900 King Road (916) 988-8189

Los Angeles, CA 90025 AMERICAN RECORDER COMPANY 1655 Sawtelle Boulevard (213) 477-2063

Menio Park, CA 94025 COMPUTADATA PROCESSING SERVICE 2225 Sharon Road – No. 224 (415) 692-0525

Mission Vielo, CA 92630 COMPUTERLAND SADDLEBACK VLY 24001 Via Fabricante – No. 904 (714) 770-0131

Mountain View, CA 94040
 BYTE OF MT. VIEW
 1063 W. El Camino Real
 (415) 969-5464

Drange, CA 92667 COMPUTER MART 633-B West Katella Boulevard (714) 633-1222

Palo Alto, CA 94306 BYTE SHOP PALO ALTO 2227 El Camino Real (415) 327-8080

Palo Alto, CA 94301 MICROTECH EXPORTS 912 Cowper Street (415) 328-1712

Pasadena, CA 9110) BYTE SHOP PASADENA 496 South Lake Avenue (213) 684-3311

Sacramento, CA 95816 MICROCOMPUTER APPLICATIONS SYS 2322 Capital Avenue (916) 433-4944

San Diego, CA 92211 COMPUTERLAND OF SAN DIEGO 4233 Convoy Street (714) 560-9912

San Diego, CA 92111 THE COMPUTER CENTER 8205 Ronson Road (714) 292-5302

San Francisco, CA 94118 THE NETWORK: 495 Third Avenue – No. 8 (415) 221-1112

San Francisco, CA 94103 THE COMPUTER STORE OF S.F. 1093 Mission Street (415) 431-0640 San Francisco, CA 94105 COMPUTERLAND OF S.F. 117 Fremont Street

2

BYTE June 1978

San Jose, CA 95124 BYTE SHOP #3 of SAN JOSE 2626 Union Avenue (408) 377-4685

San Jose, CA 95123 THE COMPUTER ROOM 124-H Blossom Hill Road (408) 226-8383 San Jose, CA 95132 PLANE DATA WORKS 3584 Minto Court (408) 262-6566

San Mateo, CA 94401 COMPUTER TERMINAL 309 S. San Mateo Drive (415) 347-9894

Santa Ana, CA 92705 ADVANCED MICROCOI 1301-B East Edinger (714) 558-8813 MPUTER PROD

Santa Ciara, CA 95051 THE BYTE SHOP OF SANTA CLARA 3400 El Camino Real (408) 249-4221

Santa Monica, CA 90401 THE COMPUTER STORE 820 Broadway (213) 451-0713

Sunnyvale, CA 94086 RECREATIONAL COMPUTER CENTER 1324 South Mary Avenue (408) 732-3108

Tustin, CA 92680 COMPUTERLAND OF TUSTIN 104 West First Street (714) 544-0542

Van Nuys, CA 91411 COMPUTER COMPONENTS 5848 Sepulveda Boulevard

Walnut Creek, CA 94596 BYTE SHOP COMPUTERS OF DIABLO VLY 2939 N. Main Street (415) 933-6252

Englewood, CO 80110 BYTE SHOP OF ARAPAHO COUNTY 3463 South Acoma Street (303) 761-6322

Fairfield, CT 06430 COMPUTERLAND OF FAIRF1ELD 2475 Black Rock Turnpike (203) 374-2227

Windsor Locks, CT 06096 THE COMPUTER STORE 63 South Main Street (203) 627-0188

Neward, DE 19711 COMPUTERLAND OF NEW CASTLE CITY Astro Shopping Center, Kirkwood Highway (302) 738-9659

Ft. Lauderdale, FL 33312 COMPUTERS FOR YOU, INC. 3608 W Broward Blvd. (305) 581-8945

Ft. Lauderdale, FL 33334 BYTE OF FT. LAUDERDALE 1044 E. Oakland Park Bivd. (305) 561-2983

FL Meyers FL 33901 MICRO COMPUTER SYSTEMS, INC. 12800 U.S. 41 South (813) 481-3376

Plantation, FL 33317 COMPUTER AGE 1400 S.W. 70th Avenue (305) 791-8080

Tampa, FL 33609 MICRO COMPUTER SYSTEMS 144 S. Date Mabry Avenue (813) 879-4225

Atlanta, GA 30340 ATLANTA COMPUTER MART 5091-8 Buford Highway (404) 455-0647

Marletta, GA 30060 EDUCATIONAL DATA SERVICES 79 Oxford Road

Haiku, Maul, H1 96708 CAPACITY, INC. P.O. Box A (808) 575-2930

Honolulu, HI 48103 COMPACT COMPUTERS P.O. Box 10096 (808) 373 2751

Kailua, Oahu, HI 96734 MICROCOMPUTER ENTERPRISES 1450 Mokulua Drivo (808) 261-3281

Arlington Heights, IL 60004 COMPUTERLAND ARLINGTON HTS. 50 East Rand Road (312) 255-6488

Champalen, IL 61820 BYTE SHOP CHAMPAIGN 1602 5 Neil Street (217) 352-2323

Chicago, IL 60632 BRONSON & BRATTON, INC. 5161 S. Millard Avenue (312) 735-6200

Liste, IL 60532 COMPUTER & CONTROL AFFILIATE 4315 Azalea - No. (312) 690-5221

Lombard, IL 60148 MIDWEST MICROCOMPUTERS, INC. 708 South Main Street (312) 495-9889

Naperville, IL 60540 ILLINI MICROCOMPUTERS 612 East Ogden Avenue (312) 420-8813

Niles, IL 60648 COMPUTERLAND NILES 9511 N. Milwaukee Avenue (312) 967-1714

i n

Oak Brook, IL 60521 MICRO PLAZA, INC. 600 Enterprise Drive, Suite 203 (312) 832-6337

Oak Lawn, IL 60453 COMPUTERLAND OF OAK LAWN 10935 South Ciceto Avenue (312) 422-8080

Rockford, IL 61101 IMPERIAL COMPUTER SYSTEMS 2105 - 23rd Avenue (815) 226-8200

Schaumburg, IL 60195 DATA DOMAIN SCHAUMBURG 1512 East Algonquin Road (312) 397-8700

Bloomington, IN 47401 DATA DOMAIN 406 South College Avenue (812) 334-3607

Fort Wayne, IN 46805 DATA DOMAIN OF FORT WAYNE 2805 East State Bouleyard (219) 484 7611

Indianapolis, IN 46268 DATA DOMAIN OF INDIANAPOLIS 7027 Michigan Road (317) 251-3139

West Lafayette IN 47906 DATA DOMAIN OF WEST LAFAYETTE 219 West Columbia (317) 743-3951

Mission, KS 66202 COMPUTER CENTER 5815 Johmon Drive (913) 432 2983

Overland Park KS 66206 PERSONAL COMPUTER CENTER, INC 3819 W. 95th Street (913) 649 5942

Lexington, KY 40501 OATA DOMAIN OF LEXINGTON 506-1/2 Euclid Avenue (606) 233-3346

Louisville, KY 40222 COMPUTERLAND OF LOUISVILLE 813-B Lyndon Lane (502) 425-8308

Louisville KY 40220 DATA DOMAIN OF LOUISVILLE 3028 Hunsinger Lane (S02) 456-5242

Louisville, KY 40206 PRAGMATECH 2310 Mellwaod Avenue (502) 895 1230

Burlington, MA 01803 THE COMPUTER STORE 120 Cambridge Street (617) 272-8770

College Park, MD 20740 INTELLIGENT BUSINESS MACHINES 7338 Ballimore, Avenue Suite 200 (301) 779 7998

Pikesville, MD 21208 MOOULAR SYSTEMS INC. 4005 Seven Mile Lane (3D1) 484-6322

Rockville, MD 20852 COMPUTER WORKSHOP 1776 East Jefferson (301) 468-0463

Rockville, MD 20855 COMPUTERLAND OF GAITHERSBURG 16065 Frederick Road, Route 355 (301) 948-7676

Silver Spring, MD 20901 C & M ENGINEERING, INC. 9318 Worth Avenue (301) \$89-3779

Towson, MD 21204 COMPUTERS ETC 13-A Allegheny Avenue (301) 296-0520

Ann Arbor, MI 48104 COMPUMART, INC 1250 North Main Street (313) 994-4445

Ann Arbor, MI 48104 THE COMPUTER STORE 310 East Washington (313) 995-7616

Ann Arbor, MI 48104 UNITED MICROSYSTEMS CORP 2601 South State Street (313) 668-6806

Berrien Springs, MI 49103 THE ABACUS Route No. 1, Box 193,(Niles Avenue) (616) 429-3034

Grand Rapids, MI 49508 JEPSAN, GROUP K 4706 Morningside Orive S.E. (616) 698-9057

Royal Oak, MI 48073 COMPUTER MART OF ROYAL OAK 1800 West 14 Mile Road (313) \$76-0900

Edina MN 55435 COMPUTER DEPOT, INC. 3515 Wess 7Dth Street (612) 927-5601

Chesterfield, MO 63017 COMPUTER SYSTEMS CTR ST. LOUIS 13461 Olive Boulevard (314) 576-5020

Nathua, NH 03060 COMPUTERLAND OF NASHUA 419 Amberst (603) 889 5238

Hoboken, NJ 07030 HOBOKEN COMPUTER WORKS No 20 Hudson Place (201) 420-1644

Iselin, NJ 08830 COMPUTER MART OF NEW JERSEY 501 Route No. 27 (201) 283-0600

Morristown, NJ 07960 COMPUTERLAND OF MORRISTOWN 2 De Harl Street (201) 539-4077

Albuquerque, NM 87110 THE COMPUTER SHACK 3120 San Milteo, N E. 3120 San Milleo, (505) 883-8282

DENOTES SYSTEM THREE OFALER

orate

2400 CHARLESTON RD., MOUNTAIN VIEW, CA 94043 • (415) 964-7400

Cromemc

Specialists in computers and peripherals

c o r p

In the Queue

Foreground

14	A PROGRAMMABLE CHARACTER GENERATOR, Part 2: Software
	Software—Weinstein
28	A PROGRAMMABLE IC TESTER
	Test Equipment—Thorson
140	MORE MUSIC FOR THE 6502
	Software, Music-O'Haver
142	TALK TO ME: Add a Voice to Your Computer for \$35
	Speech Synthesis—Ciarcia
153	A THEATRICAL LIGHTING GRAPHICS PACKAGE
	Video Displays—Hemsath-Seawright-Ghent-Garrard
158	GRAPH: A SYSTEM FOR TELEVISION GRAPHICS: Part 2
	Software, Video Graphics–Webster-Young
166	AUDIO PROCESSING WITH A MICROPROCESSOR
	Real Time Applications—O'Haver

Background

38	NATURAL LANGUAGE PROCESSING AND SMALL SYSTEMS
	Tutorial—Tennant
56	GIVE AN EAR TO YOUR COMPUTER: A Speech Recognition Prime
	Artificial Intelligence-Georgiou
112	THE HP-67 AND HP-97: Hewlett-Packard's Personal Computers
	Product Review—Pearce
138	NOTES ON TEACHING WITH MICROCOMPUTERS
	Education-Norton
174	A LOOK AT SHUGART'S NEW FIXED DISK DRIVE
	Product Description—Morgan

Nucleus

4	In This BYTE
6	Memory: The Growth of a Resource
11	Letters
94	BYTE's Bugs
100	BYTE's Bits
105	Ask BYTE
106	Clubs, Newsletters
109	Programming Quickies
118	Book Reviews
122	Languages Forum
128	Technical Forum
178	What's New?
206	Unclassified Ads
208	BOMB
208	Reader Service



BYTE is published monthly by BYTE Publications Inc, 70 Main St, Peterborough NH 03458. Address all mail except subscriptions to above address: phone (603) 924-7217. Address all editorial correspondence to the editor at the above address. Unacceptable manuscripts will be returned if accompanied by sufficient first class postage. Not responsible for lost manuscripts or photos. Opinions expressed by the authors are not necessarily those of BYTE. Address all subscriptions, change of address, Form 3579, and fulfillment complaints to BYTE Subscriptions, PO Box 590. Martinsville NJ 08836. Second class postage paid at Peterborough NH 03458 and at additional mailing offices--USPS Publication No. 102410. Canadian second class registration No. 9321. Subscriptions are \$15 for one year, \$32 for two years, and \$39 for three years in the USA and its postsegible upon request. \$25 for a one year subscription by surface mail worldwide. Air delivery to selected areas at additional rates available upon request. \$25 for a one year subscription by air delivery to Europe. Single copy price is \$2.00 in the USA and its possessions, \$2.40 in Canada and Mexico, \$3.50 in Europe, and \$4.00 elsewhere. Foreign subscriptions and sales should be remitted in United States funds. Printed in United States of America. Each separate contribution to this issue and the issue as a collective work copyright. 1978 by BYTE Publication Inc. All rights reserved.

NEW! Subscription WATS Line: (800) 258-5485

EUTE Volume 3

June 1978 Number 6

PUBLISHER Virginia Peschke Londner EDITOR IN CHIEF Carl T Heimers In PRODUCTION MANAGER Judith Havey ADVERTISING DIRECTOR Debra Boudrieau CIRCULATION MANAGER Gregory Spitzfaden COMPTROLLER Michael Galan EDITORS Blaise W Liffick Christopher P Morgan CO-OP EDITORS Raymond Cote Scott Morrow ASSISTANT PRODUCTION MANAGER Karen Gregory PRODUCTION EDITORS David William Hayward Nancy Salmon EDITORIAL ASSISTANTS Laura A Hanson Becky Liffick ADVERTISING Noreen Bardsley Jill Callihan Patricia Clark PRODUCTION ASSISTANT Cheryl Hurd CIRCULATION ASSISTANTS Sarah Bauhan Pamela R Heaslip DEALER SALES Ginnie F Boudrieau TRAFFIC MANAGERS Thomas Harvey Edmond C Kelly Jr ART Stephen Kruse Wai Chiu Li Dorothy Shamonsky Ellen Shamonsky RECEPTIONIST lacqueline Earnsha CLUBS AND NEWSLETTERS David Wozmak DRAFTING Douglas Glen Stephen Kruse Lynn Malo Bill Morello TYPOGRAPHY Goodway Graphics PHOTOGRAPHY Ed Crabtree PRINTING George Banta Company ASSOCIATES Walter Banks Steve Ciarcia David Fylstra Portia Isaacson BITS INC Dennis Bliem Janice Dolan Floyd W Rehling Medellin Stephens Jeremy Youst

ADVERTISING SALES REPRESENTATIVES: EAST, MIDWEST Hajar Associates Inc 17 Durant St West Roxbury MA 02132 (617) 325-3380 100 W Chicago Ave Chicago IL 60610 (312) 337-8008

WEST, SOUTHWEST Buckley/Boris Associates Inc 912 South Barrington, Suite 202 Los Angeles CA 90049 (213) 826-4621

DISTRIBUTORS: EASTERN CANADA RS-232 Distribution Company 186 Queen St W, Suite 232 Toronto ONTARIO

WESTERN CANADA Kitronic Ltd 26236 26th Av RR 5 Aldergrove BC VOX 1A0

About the Cover:

Robert Tinney's cover painting this month was inspired by the article, A Theatrical Lighting Graphics Package by William Hemsath, James Seawright, Emmanuel Ghent and Mimi Garrard. While Cyrano soliloquizes, the technical director in the wings keeps track of the lights with the aid of an ingenious graphics system. For more information see page 153.

In This **EVTE**

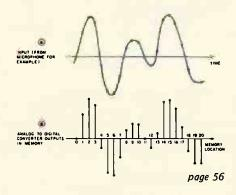
Last month, Larry Weinstein described the hardware for a programmable character generator. This month, read A Programmable Character Generator Part 2: Software and find out how to program your own special characters for APL programming, music graphics, and so on. page 14

Many computer experimenters buy surplus integrated circuits and have the sometimes tedious job of testing them to see if they work. Mark Thorson offers an elegant way around this problem with A Programmable IC Tester. For relatively little expense, readers can now construct a black box that will put virtually any TTL integrated circuit through its paces quickly and accurately. page 28

Since the introduction of the computer over 30 years ago, we have been forced to use difficult, archaic, near alien languages in order to communicate our wishes to the machine. The development of a system which understands the human language has been slow in coming, Now, Harry Tennant takes the naturally "speaking" machine out of the realm of science fiction and places it right in the lap of the home experimenter. But don't you need a huge machine to do that sort of thing, you protest? Read Natural Processing and Small Language Systems and discover the answer for yourself. page 38



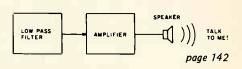
Speech recognition is a key component of any software and hardware design for interesting systems ranging from mobile robots to the interactive and responsive house. To provide some background information on the complexities of the subject, Bill Georgiou has written an article entitled Give an Ear to Your Computer. page 56



Craig A Pearce reviews two programmable calculators from Hewlett-Packard in The HP-67 and HP-97: Hewlett-Packard's Personal Computers and describes Pinball Wizard, a simulation game he wrote to show off the two units. page 112

Dr William H Norton discusses the potential impact of using microcomputers on computer curricula in Notes on Teaching with Microcomputers. His own experiences using the KIM-1 microprocessor for one of his own courses at Marycrest College, Davenport IA, illustrate their practicality, ease of use, and positive effect. Just as hand calculators revolutionized many types of instruction, so too will micros eventually be used to enhance computer education. page 138

If you would like your computer to compose music for you, read Tom O'Haver's More Music for the 6502. There you will find a simple way to use the complicated sounding technique of first order stochastic control to create your own software sonatas and FIFO fugues. page 140



Would you like to try your hand at speech synthesis on your computer? Steve Ciarcia shows you how to make use of your programmable memory to store and play back digitized speech in Talk to Me! Add a Voice to Your Computer for \$35. page 142

An unusual and creative use of microcomputers and video displays is described in A Theatrical Lighting Graphics Package by William Hemsath, James Seawright, Emmanuel Ghent and Mimi Garrard. The authors' system consists of a simple modification to a Processor Technology VDM-1 video display enabling it to simultaneously display five graphs of theatre lighting intensity versus time. page 153


In part 2 of GRAPH: A System for Television Graphics authors John Webster and John Young complete their discussion of a package for use with videotape studio equipment in educational audio visual contexts.

page 158

Does your computer have high fiedelity? We don't mean to imply that it lacks character if it doesn't, but as Tom O'Haver shows in his article on Audio Processing with a Microcomputer it is possible to use the capabilities of a personal computer to do some interesting real time audio processing tasks such as reverberation, phlanging and "fuzz." page 166

The fixed disk may soon become a fixture in personal computing, and the ability to store 30 megabytes of memory on line will have a major effect on the way we look at software. Read A Look at Shugart's New Fixed Disk Drive by Senior Editor Chris Morgan.

TR-COLOR WIRE CUTTING AND STRIPPING DISPENSER



Model No. WD - 30 - TRI Patent Pending



- 3 Rolls of wire in one convenient dispenser
- 3 Colors, Blue/White/Red, 50 ft. (15m) of each color
- AWG 30 (0,25mm) KYNAR® insulated wire
- Built-in cutting plunger cuts wire to desired length
- Built-in stripper strips 1" of insulation
- Easily refillable
- For wire-wrapping and other applications.

WD-30-TRI	DISPENSER WITH WIRE	\$5.95
R-30-TRI	TRI-COLOR REPLACEMENT SPOOLS	\$3.95

Kynar[®] Pennwalt

MINIMUM BILLING (250) ADD SHIPPING CHARGE \$1.00/ NEW YORK STATE RESIDENT ADD APPLICABLE TAX



MACHINE & TOOL CORPORATION 3455 CONNER ST. BRONX, N.Y. 10475 (212) 994-6600/Telex 125091

Circle 287 on inquiry cardes

BYTE Jury 1978 5

Editorial

Memory: The Growth of a Resource

By Carl Helmers

Once upon a time, I had a telephone conversation with a gentleman whose name I cannot recall. This gentleman was an ardent experimenter, both personally and professionally, and was working on the development of a personal microprocessor system. He knew electronics inside and out, understood the principles of integrated circuits, could predict whether or not a given wire would have to be analyzed as a transmission line or could be treated simply as an interconnection, and knew how to calculate worst case conditions in a circuit. He was getting into microprocessors with the intent of learning enough about computing to enable him to incorporate them into his designs. I must have talked to him shortly after he had begun his project, but certainly before it had been completed to the state of a "working" processor. Given this background, he was able to come up with the statement, "Nobody will ever need more than 1 K bytes of memory for the personal computer. To use any more would indicate a lack of efficiency in the design."

I don't believe that this gentleman still holds this opinion, especially if he has proceeded into the world of programming and using a computer.

Then a little bit later in my experiences, I was having a conversation with a friend of over a decade's acquaintance concerning various topics of small computer design and utilization. Now this friend of mine has had a quite thorough background not in engineering, but in systems software, and is quite familiar with the process of allocating memory on a large system in lumps of 100 K bytes or more if the occasion arises. He's lately been enamored of the concept of interpretive languages with dynamic symbol

Continued on page 120

44 GREAT LOCATIONS

NOW OPEN:

ALABAMA (205) 539-1200 Huntsville CALIFORNIA Dublin (415) 828-8090 (415) 233-5010 El Cerrito Hayward (415) 538-8080 Los Angeles (213) 776-8080 Mission Viejo (714) 770-0131 Call Directory Assistance Mountain View San Diego (714) 560-9912 San Francisco (415) 546-1592 San Jose Call Directory Assistance San Mateo (415) 572-8080 Santa Rosa **Call Directory Assistance** Thousand Oaks (805) 495-3554 Lawndale (213) 371-7144 Tustin (714) 544-0542 Walnut Creek (415) 935-6502 COLORADO (303) 759-4685 Denver CONNECTICUT Fairfield (203) 374-2227 DELAWARE Newark (302) 738-9656 GEORGIA Atlanta (404) 953-0406 ILLINOIS Arlington Heights (312) 255-6488 Niles (312) 967-1714 Oak Lawn (312) 422-8080 KENTUCKY (502) 425-8308 Louisville MARYLAND Rockville (301) 948-7676 MICHIGAN Grand Rapids (616) 942-2931 (313) 356-8111 Detroit MINNESOTA Minneapolis **Call Directory Assistance** NEW HAMPSHIRE Nashua (603) 889-5238 NEW JERSEY Cherry Hill Call Directory Assistance Fair Lawn Call Directory Assistance (201) 539-4077 Morristown NEW YORK Buffalo (716) 836-6511 Ithaca (607) 277-4888 OHIO Cleveland (216) 461-1200 OREGON Portland (503) 620-6170 TEXAS Austin (512) 452-5701 (713) 977-0909 Houston WASHINGTON (206) 746-2070 Bellevue Federal Way (206) 838-9363 (206) 581-0388 Tacoma WASHINGTON, D.C. Call Directory Assistance WISCONSIN Madison **Call Directory Assistance** INTERNATIONAL Sydney, NSW Australia 29-3753

Articles Policy

BYTE is continually seeking quality manuscripts written by individuals who are applying personal computer systems, designing such systems, or who have knowledge which will prove useful to our readers. For a more formal description of procedures and requirements, potential authors should send a selfaddressed, stamped envelope to BYTE Authors' Guide, 70 Main St, Peterborough NH 03458.

Articles which are accepted are purchased with a rate of up to \$50 per magazine page, based on technical quality and suitability for BYTE's readership. Each month, the authors of the two leading articles in the reader poll (BYTE's Ongoing Monitor Box or "BOMB") are presented with bonus checks of \$100 and \$50. Unsolicited materials should be accompanied by full name and address, as well as return postage.■

The Best Game in Town.

Welcome to ComputerLand. An incredible adventure into the world of personal computers. A one-of-a-kind shopping experience.

Each ComputerLand store presents everything you ever wanted to know about computers. And then some.

Take our Game Room, for starters. You'll find excitement for the whole family in our endless variety of challenging

computer games. You can battle the Klingons in an out-of-this-world game of Star Trek. Create an electronic work of art with a computer controlled TV. Test your skill in a game of computerized hangman.

You can even plot your biorhythm.

But we're more than just fun and games. Each ComputerLand store offers a knowledgeable and personable staff of professionals

to serve you. Plus the greatest available selection of micro components. Whether it's a data processing system for your business or a computer controlled sprinkler system for your home, you'll find whatever you need at ComputerLand.



Read on.

Genuine Service.

We want to supply you with the one system that's right. Rather than a complete system that isn't. Or a limited system that is.


That's why, at ComputerLand, you deal with real professionals who are also real people. People who speak your language

in addition to BASIC, COBOL or FORTRAN.

People, in short, who can offer both the novice and the old hand the same expert guidance in selecting the optimum system he or she needs.

Yet, assisting in the purchase is only the beginning of ComputerLand's service. If the kit you bought requires a little more do-it-yourself than you yourself can do, we provide assembly assistance.

If that complex program proves to be just that, we provide programming assistance.



And if your system breaks down, our in-store service department will get you back up and running.

Right now!

Great Selection.

Your first stop at ComputerLand may well be your last stop.

ComputerLand offers the finest quality and

largest selection of all the major brand names. Like Apple Computer, Cromemco, DEC, Diablo, Hazeltine, ICOM, IMSAI, Lear Siegler, National Semiconductor, North Star, Texas Instruments, Vector Graphics and more.

Plus a complete inventory of tools, books and accessories.

What's more, at ComputerLand, we deal in product. Not promises. Our inventory is on our own shelves. Rather than the manufacturer's. So you can take delivery on tomorrow's components today.

Which means, simply put, that at ComputerLand, you get exactly what you want.

Exactly when you want it.

Be Our Guest.

Begin with the grand tour of our exhibit areas. "Testdrive" any of our individual systems.




Then tell us your needs. We'll sit down and talk about the system that's right for you. It's as easy as that at ComputerLand.

The great computer store. RATED G.

Call or write for the address of the ComputerLand store nearest you. Franchise opportunities available.



14400 Catalina Street, San Leandro, CA 94577 (415) 895-9363



The answer is a

It's the serious solution to the small computer question.

Sol Systems are the key to effective, economical small computer power. Sol Systems give you the force of a powerful general purpose computer, the problem solving capability of high level languages and the operational simplicity of everyday office equipment.

From the ground up, Sol Systems were designed to do a complete job without adding a load of costly extras. In fact, when you compare the "everything included" price of a quality, field proven Sol System with anything else on the market, you'll be happily surprised to find out how little the extra performance and convenience costs. For example, complete Sol Systems with 16,384 bytes of RAM memory start at less than \$2500* Expanded systems with 49,152 bytes of RAM memory, 1.5 million bytes of on-line disk memory, disk operating system and Extended Disk BASIC cost less than \$8000* Both systems are fully assembled, burned-in, tested and ready to go.

Sol Compatibility


Sol Systems feature the S-100 bus for pin-to-pin compatibility with a wide variety of add-on devices such as voice input and computer graphics. Standard Sol parallel and serial interfaces will drive most standard printers, modems and other peripherals.

A word about languages

No system is complete without software, and at Processor Technology we have tailored a group of high level languages, an assembler and other packages to suit the wide capabilities of our hardware.

Take a look at our exclusive Extended BASIC as an example. In cassette form, this BASIC features string and advanced

*U.S. prices only.





file handling, special screen commands, timed input, complete matrix, logarithmic and trigonometric functions, exponential numbers, 8 digit precision and square root. The language handles serial access files, provides tape rewind and offers cursor control for graphics capability.

The disk version has all the number crunching talents of the cassette BASIC plus instant access to data and programs on floppy disks. It includes random as well as sequential files and a unique ability to update sequential data in place.

Processor Technology FORTRAN is similar to FORTRAN IV and has a full set of extensions designed for the "stand alone" computer environment. Thousands of special application programs available through books and periodicals have already been written in this well established language.

Processor Technology PILOT is an excellent language for teachers. It is a string-oriented language designed expressly for interactive applications such as programmed instruction, drill and testing.

No wonder we call it the serious solution to the small computer question.

It's the small computer system to do the general ledger and

the payroll. Solve engineering and scientific problems. Use it for word processing. Program it for computer aided instruction. Use it anywhere you want versatile computer power!

Sold and serviced only by the best dealers.

Sol Systems are sold and serviced by an outstanding group of conveniently located computer stores throughout the United States and Canada. They are also available in Australia, Europe, the United Kingdom, Central America, South America, Japan and Singapore.

For more information contact your nearest dealer listed on the following page. Or write Department B, Processor Technology Corporation, 7100 Johnson Industrial Drive, Pleasanton, CA 94566. Phone (415) 829-2600.

Circle 305 on inquiry card.

ProcessorTechnology

See Sol at all these fine computer centers.

ALABAMA

Birmingham	- Computerland (205) 979-0707
CALIFORNIA	
Costa Mesa	. Orange County
Computer Center	(714) 646-0221
Hayward	The Byte Shop (415) 537-2983
Hayward Hayward	Computerland of (415) 538-8080
Lawndale	. The Byte Shop (213) 371-2421
Modesto Company of the state of	Computer Magic (209) 527-5156
Mountain View	Digital Deli
	(415) 961-2670
San Rafael	.The Byte Shop
an sound the strengt	(415) 457-9311
Tarzana Byte	Shop of Tarzana
	(213) 343-3919
Walnut Creek.	
	(415) 933-6252
COLORADO	
Boulder	
	(303) 444-6550
Denver	. The Byte Shop
	(303) 399-8995
FLORIDA	
Ft. Lauderdale	
	(305) 561-2983
Miami Byt	e Shop of Miami
	(305) 264-2983
Tampa	Microcomputer
	(813) 879-4301
GEORGIA	
Atlanta	
	(404) 455-0647
ILLINOIS	
Schaumburg	he Data Domain (312) 397-8700
IOWA	(= .=) = = : = = = = = = = =
	Computer Store
	(319) 386-3330

MARYLAND

MICHIGAN

MINNESOTA

Minneapolis Computer Depot (612) 927-5601

NEVADA

Reno (702) 826-8080

NEW JERSEY

Cherry Hill Computer Emporium (609) 667-7555

NEW YORK

White Plains and the Computer Corner (914) 949-3282

NORTH CAROLINA

Raleigh ROMs 'N' RAMs (919) 781-0003

OHIO

- Akron Basic Computer Shop (216) 867-0808

Dayton Use Dayton (513) 296-1248

OREGON

Beaverton Byte Shop Computer Store (503) 644-2486

Eugene Computer Co. (503) 484-1040

Portland Byte Shop Computer Store (503) 223-3496

RHODE ISLAND

SOUTH CAROLINA

Columbia The Byte Shop (803) 771-7824

TENNESSEE

Kingsport Microproducts & Systems (615) 245-8081

TEXAS

Arlington	Computer Port
	(817) 469-1502

- Houston Interactive Computers (713) 772-5257
- Lubbock Neighborhood Computer Store (806) 797-1468

VIRGINIA

McLean The Computer Systems Store (703) 821-8333

WASHINGTON

Bellevue Byte Shop Computer Store (206) 746-0651

WISCONSIN

- Milwaukee Computer Store (414) 259-9140

WASHINGTON, D.C.

CANADA

London, Ontario

- Toronto, Ontario Computer Mart Ltd. (416) 484-9708
- Vancouver, B.C. Basic Computer Group Ltd. (604) 736-7474
- Vancouver, B.C. Pacific Computer Store (604) 438-3282

AUSTRALIA

Victoria. Sontron Instruments (03) 569.7867

PHILIPPINES

San Juan, Metro Manila Computer Systems, Inc.

JAPAN

Tokyo Moon base Shinjuku (03) 375-5078.5079



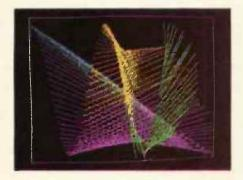
THE IMPORTANCE OF COLOR GRAPHICS

The editorial about the importance of color graphics (October 1977 BYTE) touched on some issues that go much deeper than most people suspect. The story about the professional who asked,

Photo 1.



Photo 2.



"Why would anyone ever want a personal computer?" has several variations that further illustrate the misunderstandings that can arise. For example, there is the listener to a computer based music system who asks, "Isn't that just a fancy new kind of record player?" Aside from obvious acoustic differences (our system plays real organ pipes-talk about hi fi!), the answer is, "Yes, if all you do is listen." But that's not the purpose of the system at all -it's meant to be manipulated, to be used by creative experimenters, that is, by artists.

A good example of the consequence of this creative viewpoint is the work of a high school physics teacher (Mike





TM **S** Assembled and Tested the 0 0

shipping only naid

The LFD-400 is ready to plug in and run the moment you receive it. Nothing else to buy! Not even extra memory!

YOU GET:

- The popular Shugart SA 400 minifloppy™ drive. Drive alignment O is double checked by PerCom before shipment.
- ค
- The drive power supply—fully assembled and tested. LFD-400 Controller/Interface plugs into the SS-50 bus accommodates three 2708 EPROMs fully assembled and tested. Θ
- MINIDOS[™] the remarkable LFD-400 disk operating system on
 a 2708 EPROM • plugs into the LFD-400 Controller card • no
 - extra memory required no "booting" needed.
- 6 Attractive metal enclosure.
- Interconnecting cable-fully assembled and tested.
- Two diskettes one blank, the other containing numerous Ø software routines including patches for SWTP 8K BASIC and the TSC Editor/Assembler.
- 70-page instruction manual includes operating instructions, schematics, service procedures, and the complete listing of MINIDOS"
- (9) Technical Memo updates helpful hints which supplement the manual instructions.
- 0 90-day limited warranty.

Minifloppy is a trademark of Shugart Associates. MINIDOS is a trademark of PERCOM Data Company, Inc.

The LFD-400 is readily expanded to either two or three drives. Write for details. Send for our free brochure for more informa-tion about the LFD-400 Floppy Disk System and LFD-400 software.

To save you money, the LFD-400 Floppy Disk System is available only from PerCom. Because of the special pricing, group and dealer discounts are not available.

MC and VISA welcome. COD orders require 30% deposit plus 5% handling charge. Allow three extra weeks if payment is by personal check. The LFD-400 Floppy Disk System is available immediately. Allow three weeks for testing and transportation. Texas residents add 5% sales tax.



Why Apple II is the world's best selling personal computer.

applei

enjoy the real satisfaction a personal computer can bring, today and in the future.

15 colors & hi-resolution graphics, too.

Don't settle for a black and white display! Connect your Apple to a color TV and BASIC gives you instant command of three display modes: Text, 40h x 48v Colorgraphics in 15 colors, and a 280h x 192v High Resolution array that lets you plot graphs and comose 3-D images. Apple gives ou the added capability of combining text and graphics, too.

Back to basics, and assembly language too.

Apple speaks three languages: fast integer BASIC, floating point BASIC for scientific and financial applications, and 6502 assembly language. That's maximum programming flexibility. And, to preserve user's space, both integer BASIC and monitor are permanently stored in 8K bytes of ROM, so you have an easy to use, universal language instantly available. BASIC gives you graphic commands: COLOR=, VLIN, HLIN, PLOT and SCRN. And direct memory access, with PEEK, POKE and CALL commands.

Software: Ours and yours.

There's a growing selection of preprogrammed software from the Apple Software Bank — Basic Finance, Checkbook, High Resolution Graphics and more. Now there's a User Section in our bank, to make it easy for you to obtain programs developed

hich personal computer will be most enjoyable and rewarding for you? Since we delivered our first Apple® II in April, 1977, more people have chosen our computer than all other personal computers combined. Here are the reasons Apple has become such an overwhelming favorite.

Apple is a fully tested and assembled mainframe computer. You won't need to spend weeks and months in assembly. Just take an Apple home, plug it in, hook up your color TV* and any cassette tape deck — and the fun begins.

To ensure that the fun never stops, and to keep Apple working hard, we've spent the last year expanding the Apple system. There are new peripherals, new software, and a 16-chapter Owner's Manual on "How to Program in BASIC." There's even a free Apple magazine to keep owners on top of what's new.

Apple is so powerful and easy to use that you'll find dozens of applications.

There are Apples in major universities, helping teach computer skills. There are Apples in the office, where they're being programmed to control inventories, chart stocks and balance the books. And there are Apples at home, where they can help manage the family budget, control your home's environment, teach arithmetic and foreign languages and, of course, enable you to create hundreds of sound and action video games.

When you buy an Apple II you're investing in the leading edge of technology. Apple was the first computer to come with BASIC in ROM, for example. And the first computer with up to 48K bytes RAM on one board, using advanced, high density 16K devices. We're working to keep Apple the most up-to-date personal computer money can buy. Apple II delivers the features you need to by other Apple owners. Our Software Bank is your link to Apple owners all over the world.

Alive with the sound of music.

Apple's exclusive built-in speaker delivers



the added dimension of sound to your programs. Sound to compose electronic music. Sound to liven up games and educational programs. Sound, so that any program can "talk" back to you. That's an example of Apple's "people compatible" design. Another is its light, durable injection molded case, so you can take Apple with you. And the professional quality, typewriter-style keyboard has n-key rollover, for fast, error-free operator interaction.

Apple is the proven computer.

Apple is a state-of-the-art single board computer, with advanced LSI design to keep component count to a minimum. That makes it more reliable. If glitches do occur, the fully socketed board and built-in diagnostics simplify troubleshooting. In fact, on our assembly line, we use Apples to test new Apples.

Apple peripherals are smart peripherals.

Watch the far right column of this ad each month for the latest in our growing family of peripherals. We call them "intelligent interfaces." They're smart peripherals, so you can plug them in and run them from BASIC without having to develop custom software. No other personal computer comes close to Apple's expandability. In addition to the built-in video interface, cassette I/O, two A/D game paddles, and two more A/D inputs, Apple has eight peripheral slots, three TTL inputs and four TTL outputs. Plus a powerful, state-of-the-art switching power supply that can drive all your Apple peripherals, including two disks.

Available now.

Apple is in stock and ready for delivery at a store near you. Call us for the dealer nearest you. Or, for more details and a copy of our "Consumer Guide to Personal Computers," call



800/538-9696 or write Apple Computer, Inc., 10260 Bandley Drive, Cupertino CA 95014.

apple computer

Programming is a snap! I'm halfway through Apple's BASIC manual and already I've programmed my own Star Wars game. Those math programs I wrote last week –I just rewrote them using Apple's mini-assembler and got them to run a hundred times faster.

New from Apple.

Introducing the Apple Communication Interface

Apples of the world unite! Now you can, with our new intelligent communication interface card. Just plug it in and it turns your Apple into an intelligent terminal that can go on line



with other terminals, time-sharing computers and, especially, with other Apples. You can even play Tele-Pong! Everything you need is on one small card. With a modem, it enables your

Apple to communi-

cate by phone at 110/300 baud RS232 full duplex I/O. The card is fully assembled and tested and has all required software in on board ROM. It's controlled by simple BASIC commands. And it's available from stock.

Peripherals in stock

Hobby Board, Parallel Printer Interface, Communication Interface.

Coming soon

High speed serial printer interface, General purpose serial interface, Printer II, Printer IIA, Disk II, Monitor II.

* Apple II plugs into any standard TV using an inexpensive modulator (not included).

Circle 15 on inquiry card.

Apple's smart peripherals make expansion easy. Just plug 'em in and they're ready to run. I've already added two disks, a printer and the communications card.

A Programmable

Character Generator

Part 2: Software

Larry Weinstein Objective Design Inc POB 20325 Tallahassee FL 32304

In part 1 last month (page 79), we saw that a programmable memory could be substituted for the character generator read only memory in a video display to create and use special character sets for special computer applications. With a small amount of additional software overhead, it is also possible to control high resolution screen graphics. The techniques for using the programmable character generator are detailed this month, and examples are presented.

Modes of Operation

Each character to be portrayed by a typical video display generator is represented by an 8 bit binary code, labeled B0 to B7. B7 often is not used for character selection, but rather serves a special hardware function: to key in reverse video, in the Processor Technology VDM-1, for example. The remaining seven bits are used to select from the 128 possible ASCII characters. These 128 characters are shown in figure 1. The programmable character generator allows the user to substitute, for some or all of these, characters created by the user (see figure 2). In each case the 7 bit code is used as an address in the character memory.

Programmable character generator circuitry selects the character data according to information present in the code itself and the operation mode. There are five such modes: fixed normal, fixed graphics, command, programmed, and automatic (part 1 of this article gave details on the selection process). In fixed normal, the programmable memory is never accessed. For the fixed graphics, command, and programmed modes, there is a simple connection between the character code and the programmable memory locations used to describe the characters.

Figure 1: The ASCII character set. The seven bits of the ASCII code indicate which of the 128 possible characters will be generated. The data used for producing these characters is usually stored in a character generator read only memory.

LOW 4	BITS	<u>OF</u>	ASCI	1 CO	DE													
		, L,	-0	1	2	3	4	5	6	7	8	9	А	В	с	D	Е	F
HIGH 4 B	ITS	0	N U	s н	s x	Е Х	E T	E Q	AK	B	B S ROL	H T	L F	V T	F F	C R	s O	S
		1	D L	D 1	D 2	D 3	D 4	N K	s Y	E B	C N	EM	S В	E C	F S	G S	R S	U S
UPPER CASE SET		2		10	"	#	\$	%	&	,	()	-	+	4	-	æ	1
		3	0	1	2	3	4	5	6	7	8	9	10	;	<		>	?
		4	0	А	В	С	D	Е	F	G	н	14 - 14 14	J	к	L	М	N	0
		5	Р	۵	R	S	т	U	v	w	х	Y	Z	[/	}	^	-
		6	18 ⁰	a	b	с	d	е	f {LC	g)WEF	h R CAS	i SE	100	k		m	n	0
		7	р	q	r	S	1	u	v	w	×	У	z	{	-	}	_	1

THIS FLOPPY IS NO FAIRY TALE.

t can be confusing to choose the right floppy disk system for your micro. All those fanciful yarns of capabilities, specs, and delivery. Some would put Uncle Remus or Scheherazade to shame.

Meet EXP—our no-nonsense, down-to-earth, fullsized floppy system. Check its benefit list. Then make inquiries with a technical advisor or your friendly computer shop before making a buying decision. Our Macro EXP Disk System offers you:

1. A Darned Good Price for What You Get.

Here's a complete dual-drive floppy with full-sized 8" diskettes for under \$2,000. No high-priced options; great standard features. Why not pay a little more now for a lot later?

2. Rapid-fire Delivery.

Get a fully assembled, tested floppy system in four weeks or less-not in several months, maybe.



3. Super Expandability.

EXP Memorex drives are the only ones you can convert to double-headed later (cost: \$300 each). Our optional double-density controller (also \$300) doubles the disk's density. Increase your original dual-drive system's capacity to over two megabytes!

4. Unmatched Reliability.

Our super-reliable Memorex EXP drives carry a six-month warranty. No other competitor can make that statement.



5. Up to Your Eyes in Software.

Our floppy's disk controller features IBM 3740 compatibility and CP/M* formatting (the industry standard). Choose between BASIC and FORTRAN, or complete business application and word processing packages.

6. Fabulous Flexibility.

Our floppy gets along with everybody. Optional I/O drivers for the SOL let you get started now with an industry standard floppy disk system.



7. We Like to Keep It Simple.

EXP's no kit. It's assembled, tested and raring to go to work. A serial I/O port on our controller makes it a snap to bring the system up. No patching or fussing. Just hit the button.

8. Comfy Compatibility.

All EXP's are fully compatible with S-100 bus systems with at least 16K of memory.

Never fear. EXP's here—with the whole floppy for under \$2K. Don't be timid or "mini-minded." Get the best now—for today and tomorrow. We'll take care of the technical stuff. You do the rest. For details, contact your nearest dealer or query us direct.

P.S. Be sure to ask about "Z-Plus"—our sensational new computer system that includes a Z-80 processor with 32K of memory, serial I/O ports and EXP series drives—with prices starting below \$4,000.

* CP/M is a trademark of Digital Research, Inc.

Where there's always more in store.



SAN FRANCISCO, CA. 94133

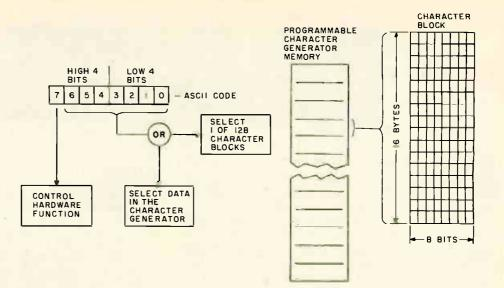


Figure 2: Decoding the code byte. The highest order bit of the 8 bit code is used for control hardware functions (such as reverse video). The remaining seven bits select character blocks in the character generator read only memory, the programmable character generator, or both (depending on what mode of operation is being used). Each data block consists of 16 bytes with eight bits. The 1s and 0s are converted to screen dots and spaces by the hardware.

The programmable memory is divided into 128 blocks of 16 bytes each, proceeding from low to high memory address. The seven code bits, from hexadecimal 00 to 7F, locate the block of 16 bytes used to describe the character. This is expressed by the simple formula for the address in memory of the first byte of a character block:

Address = Base address + $[16 \times code]$

where "base address" is the lowest address of the programmable character generator memory, and "code" is interpreted as a number.

Each byte represents one row of the screen dots that form the character. Row 0 is the first byte (lowest address) in the block, and row 15 is the last byte (highest address). We are tempted at this point to say that row 0 appears at the top of a character space on the screen and row 15 at the bottom. But this is not always true, due to some hardware tricks in the various video display devices. For instance, in the Processor Technology VDM-1, row 15 is on the top, followed by row 0 and the other rows in order to 12. Since row 15 is always blank when generated by the character generator, this is not normally apparent. With programmable character generator characters, though, it will have an effect and must be dealt with in the hardware or software. We will assume, for now, that the rows are projected in numerical order.

The division of the programmable character generator's memory is slightly altered for the automatic mode (see figure 3). In this mode the 128 codes are split between the character generator and the programmable memory, with 64 characters being generated from each. The character generator produces all of those characters in what is normally known as the "upper case set." The remaining characters come from the programmable memory.

It is unfortunate that the split does not

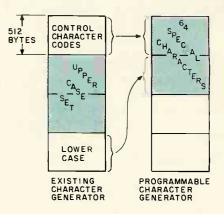


Figure 3: Automatic mode. In this mode, the upper case characters come from the existing character generator while the control character and lower case codes automatically reference 64 special characters in the programmable character generator memory. This is probably the most convenient mode of operation for many applications, since the normal upper case character set is available along with the special graphics characters.

HORIZON THE COMPLETE COMPUTER



Look To The North Star HORIZON Computer.

HORIZON[™]— a complete, high-performance microprocessor system with integrated floppy disk memory. HORIZON is attractive, professionally engineered, and ideal for business, educational and personal applications.

To begin programming in extended BASIC, merely add a CRT or hard-copy terminal. HORIZON-1 includes a Z80A processor, 16K RAM, minifloppy[™] disk and 12-slot S-100 motherboard with serial terminal interface — all standard equipment.

WHAT ABOUT PERFORMANCE?

The Z80A processor operates at 4MHZ — double the power of the 8080. And our 16K RAM board lets the Z80A execute at *full speed*. HORIZON can load or save a 10K byte disk program in less than 2 seconds. Each diskette can store 90K bytes.

AND SOFTWARE, TOO

HORIZON includes the North Star Disk Operating System and full extended BASIC on diskette ready at power-on. Our BASIC, now in widespread use, has everything desired in a BASIC, including sequential and random disk files, formatted output, a powerful line editor, strings, machine language CALL and more.

EXPAND YOUR HORIZON

Also available—Hardware floating point board (*FPB*); additional 16K memory boards with parity option. Add a second disk drive and you have HORIZON-2. Economical serial and parallel I/O ports may be installed on the motherboard. Many widely available S-100 bus peripheral boards can be added to HORIZON.

QUALITY AT THE RIGHT PRICE

HORIZON processor board, RAM, FPB and MICRO DISK SYS-TEM can be bought separately for either Z80 or 8080 S-100 bus systems.

> HORIZON-1 \$1599 kit; \$1899 assembled. HORIZON-2 \$1999 kit; \$2349 assembled.

16K RAM—\$399 kit; \$459 assembled; Parity option \$39 kit; \$59 assembled. FPB \$259 kit; \$359 assembled. Z80 board \$199 kit; \$259 assembled. Prices subject to change. HORIZON offered in choice of wood or blue metal cover at no extra charge.

Write for free color catalogue or visit your local computer store.



2547 Ninth Street • Berkeley, California 94710 • (415) 549-0858

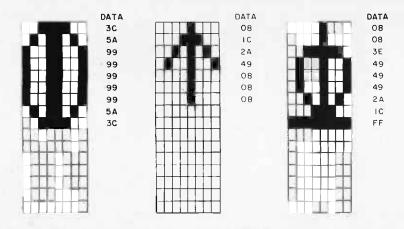


Figure 4: Some arbitrary special characters. The 16 bytes that form a character are projected onto a 16 by 8 grid, each bit corresponding to one space. The programmer can choose any combination of 1s and 0s to create filled and empty spaces, respectively.

> take place in the center of the code numbers, as can be seen from the ASCII chart in figure 1. In order to neatly separate the programmable memory into special character and general purpose groups, the codes normally located in the top 512 locations can be moved to the second 512 spaces. In this case the low address 1 K of memory is devoted to special characters and the upper 1 K is free for system use. Automatic mode is probably the most convenient, since the normal character set used by most software is available, along with 64 special characters.

Photo 1: An APL character set generated by the programmable character generator,



Creating the Characters

The 16 bytes which form a character are chosen in a straightforward manner. The bytes are projected onto a simple 16 by 8 grid, where each bit equals one space. The spaces are roughly equivalent to dot spaces on the screen. The programmer constructs characters from filled spaces in the grid. When converted to data bytes, the filled spaces are 1s and the empty spaces are 0s (see figure 4).

In many cases, the circuitry in the video display device allows only a subset of the 16 rows to appear. Also, the eighth bit in each row is often left unused, although this can generally be "corrected" by an alteration. It is not necessary to dig through video display device schematics to learn which rows and columns are projected. A study of character generator characters on the screen plus some trial and error work with the programmable character generator will quickly reveal character limits.

The horizontal to vertical ratio of screen dot size is not 1:1 in most cases. For this reason, a grid composed of square spaces will not accurately portray the characters. The ratio of vertical to horizontal screen dot size can be calculated by:

Size =
$$(V dots/H dots)(4/3)$$

where 4/3 is the standard screen aspect ratio and V and H dots are the number of dots across the screen vertically and horizontally, respectively. For example, if each character is drawn on a 12 by 8 grid with a video display of 16 rows by 64 characters per row, one has:

V/H size =
$$\frac{(16)(12)}{(64)(8)} \left(\frac{4}{3}\right)$$

= $\left(\frac{192}{512}\right)\left(\frac{4}{3}\right)$
= $\frac{8}{15}$
 $\approx \frac{1}{2}$


The grid should then be drawn with the vertical dimension of each space twice as large as the horizontal one.

Character Set Examples

There has been a great deal of interest lately in APL for microcomputers. The two great stumbling blocks have been writing the interpreter and displaying the unique APL character set. With the programmable character generator, producing the special character set is a trivial task (see photo 1).

Several of the characters are plotted here

"Our goal was to produce 100% reliable business programs."



"What do we mean by reliable programs? Three things: good program design, documentation, and full support.

DESIGN Good program design meets a wide variety of customer needs without reprogramming.



Keith Parsons, President Alan Cooper, VP, Systems Development Orde 352 on induiry card.

Our programs are comprehensive yet retain their flexibility. They allow convenient backup, are easy to use and have been thoroughly tested and field proven.

DOCUMENTATION We consider the quality of the documentation to be as important as the programs themselves. That's why our manuals are clear, concise and complete.

SUPPORT And when it comes to support we're second to none. We release periodic updates, answer your questions and are available to provide technical assistance. Now *that's* reliable."

Our growing Business Systems series currently includes: GENERAL LEDGER, ACCOUNTS RECEIVABLE, NAD (Name and Address File system), QSORT (full disk sort/merge), and CBASIC (a powerful business Basic). For details, contact our sales manager, Richard Ellman.

Structured Systems Group

5615 KALES AVE. DEPT. B6 OAKLAND, CA 94618 (415) 547-1567

All systems are compatible with any Z-80 or 8080 CP/MTM system.

with a simple grid. The automatic mode is used for the entire alphabet since the upper case character set is still needed. Placement in the programmable character generator's memory determines the keyboard code (and therefore, which keys) the characters will match with, so using the SHIFT and CTRL keys with the upper case set will cause special characters to be displayed. The user can easily add labels to a key set to produce a full APL terminal (minus all of the programming, of course).




Photo 2: A special music alphabet created in the graphics mode.

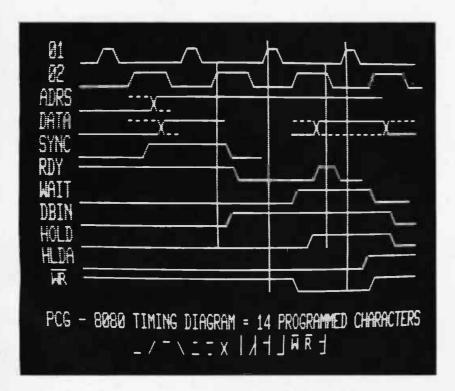


Photo 3: Timing diagram created in the automatic mode of the programmable character generator.

From this example, it should be obvious that any character set that will fit on the 9 by 7 (or larger, to 16 by 8) matrix used by the character generator can be generated. Also, multiple character sets can be stored in memory and swapped in as needed. In cases where more than 128 different characters are required, but all characters do not have to appear on the screen at one time, it is possible to dynamically create them. In this instance, a subset, possibly with only one element, of the set is swapped as required.

Graphics

The ability to create character sets implies some graphics capabilities. The simplest form of graphics will use an unusual character set, but still be handled as an alphabet. A good example is a set of musical notes (see photo 2). Each character is a single note, projected on the musical staff. The software overhead to create such a picture is very small, taking up less than half of the programmable character generator memory. Using a high resolution point by point graphic display, the amount of time and software overhead required to generate such a picture might be much larger.

At the next level of graphics, the hardware restrictions on the video display device begin to tighten. The ideal display is one in which there are no forced blank sections between the characters. This will enable us to build pictures from individual character elements. The next example is a timing diagram (see photo 3). In this case it is one for the 8080. The video display device used forces a single blank dot column between characters, which goes almost unnoticed. The diagram uses very few characters, but repeats them many times. Those who are applications oriented should note that storing this picture, or any picture constructed from this character set, requires only 1 K bytes for the screen memory and less than 256 bytes for the characters. Even a system with limited mass storage could hold all of the 8080 timing diagrams and information on the signals.

The bar graph picture in photo 4 is similar. However, its hardware restriction is mainly in the vertical direction. In this case it is best to eliminate the blanks between rows of characters as much as possible. Finally in the logic set (photo 5), the restrictions are tight in both horizontal and vertical directions. It should be remembered that while the human eye is capable of noticing even the smallest flaw in a picture, the human brain will "inte-



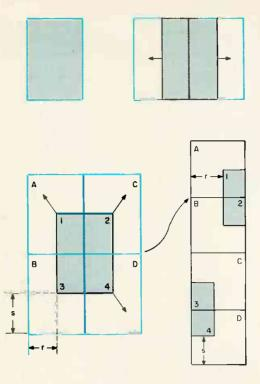
The Computer for the Professional

The 8813 was built with you, the professional, in mind. It quickly and easily processes cost estimates, payrolls, accounts, inventory, patient/client records and much more. You can write reports, briefs, and proposals on the 8813's typewriter keyboard, see them on the video screen, and instantly correct, revise, or print them.

Using the 8813, one person can process what would normally require many secretaries, several bookkeepers, and a great deal of *time*. And data storage takes a small fraction of the *space* used by previous methods. You don't need to learn complicated computer languages. The 8813 understands commands in English. If you want to write your own programs, the 8813 includes a simple computer language, BASIC, that you can master in a few days. The 8813 slashes the professional's overhead. It's a powerful time and money-saving ally. Prices for complete systems including printer start at less than \$8,000.

See the 8813 at your local dealer or contact PolyMorphic Systems, 460 Ward Drive, Santa Barbara, California, 93111, (805) 967-0468, for the name of the dealer nearest you.





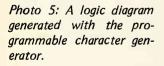
P.C.C. BAR GRAPH - 14 SPECIAL


50

48

CHARGER

Photo 4: Bar graph created by the programmable character generator.





8131

A14

All C

A12

CHARACTER

OGIC ST

ENERATOR

Γ

Figure 5: Dynamic generation. The user can cause a special character (such as a spaceship) to move smoothly across the screen by using the technique of dynamic generation. During its travel, the character can overlap up to four screen locations (the character is shown in color). Although the total number of characters needed to portray parts of the ship as it moves across the screen is quite large, only a maximum of four are needed at any time. These characters are generated by mapping the image onto the programmable character generator memory, with the mapping function determined by the screen position.

grate" the available information and make up for most imperfections.

Dynamic Generation

The previous examples have utilized a simple character set with frequently repeated elements. Now let us consider a case where this is not sufficient. We have a figure (it could be a spaceship) which must move smoothly across the screen. Assuming it is the same size as a single letter, it may overlap as many as four screen spaces at one time (see figure 5). Although the total number of different characters used to portray parts of the ship as it moves on the screen is quite large, only four are needed at one time. The total information on the screen appearance of the ship is contained in a single picture, requiring perhaps 8 to 12 bytes. The trick then is to dynamically create the one, two, or four characters needed at any one time from the basic ship picture bytes. This is done by mapping the image onto the programmable character generator's memory, with the mapping function determined by the screen position. For a changing object that also moves across the screen, it is only necessary to maintain different sets of picture "masters" from which to perform the mapping. If pictures larger than a single character space are required, they can be created by a repetition of the same process.

The applications of the programmable character generator are as varied and numerous as the characters it creates. Once its use is mastered, there is virtually no character set or graphic that cannot be portrayed with very low overhead in cost, memory, and programming effort. The examples I've shown in these two articles are but the first doodlings I've done with a flexible and powerful kind of display hardware. Users of this technique will find their displays limited only by imagination.=

Build a whole new world with The Blues.

The future belongs to those with **The Blues** from Cybercom.

Join the growing number of users worldwide who are discovering the exceptional quality, plus prompt delivery and significant cost savings. And the new year holds even more promise now with our MB6A 8K RAM board (450 NS) reduced to just \$165, and our MB7 16K RAM board now only \$449. Also, you might want to check out our new I/O-4 board that offers two serial I/O ports (2-I and 2-O) and two parallel ports (2-I and 2-O), eliminating jumpers, priced at \$149.50. Seek out Cybercom's full and versatile line at your local computer hobbyist store, or contact us directly, if you want to build a world of the future today.

101 ID 1147



Ask for The True Bl

MB7 16K RAM board.

N

and services and and and

Basic systems for personal computing

If you are just getting into personal computing and are looking for a starter system, you have two choices: a computer kit with RAM memory only or a fully assembled computer with BASIC-in-ROM. From reading this magazine and talking to computer buffs it should be obvious that it is desirable to have a computer capable of communicating in the programming language BASIC: This language allows you to instruct the computer in English-like phrases and to use any of the thousands of standard programs written in BASIC (there are probably several in this magazine).

If you purchase a (RAM-only) computer kit you will have to buy additional RAM (4K to 8K), a terminal, and cassette interface for a total cost of about \$1000 to run BASIC after you get the kit together and working. Your reward for this endeavor will be a wait of about 15 minutes every time you turn the computer on just to load BASIC into the machine!

Your other alternative is a BASIC-in-ROM computer. These machines have BASIC built in so that it is there whenever the computer is turned on. BASIC-in-ROM computers are also usually fully assembled and cost far less than the RAM-only kits because they are mass-produced by the thousands.


But, you must be careful when selecting a BASIC-in-ROM computer. Some models do not have full-feature BASIC. Instead they have Tiny BASIC or 4K BASIC which cannot run most of the standard BASIC programs available. Still others have other shortcomings such as a small calculator-style keyboard which makes program entry difficult, or most important, lack of expansion capability, preventing the computer from growing with you.

Ohio Scientific offers you a line of expandable computers with full-feature 8K BASIC-in-ROM. They all come fully assembled and tested, but give you the option of economizing by supplying the simple things — power supply, keyboard and TV, if desired, so that you get the most computer power for your dollar.

Compare Ohio Scientific's \$298 BASIC-in-ROM Model 500 Board (1MHz clock), which has our Version 3.3 BASIC, against other small computers, as in the independent article "BASIC Timing Comparisons" (Kilobaud, Oct. 1977, p. 23). In this test, the Model 500 excelled over all our personal computing competitors, and was second in performance only to our Challenger disk systems, compared against twenty-eight other computer systems. And the Model 500 is our lowest-cost machine! Our larger models are even more dramatic in a comparison with any competitive models.


Having the fastest full-feature BASIC ROMs certainly isn't the only criterion necessary for a superior computer system, but it sure helps. Ohio Scientific offers all the other features necessary, including a full line of computer accessories complete with 15 accessory boards available in over 40 configurations. Many Ohio Scientific accessories are so innovative that no one else in the industry has them — such as dual port memory boards, multiprocessing CPU's and big disks.

Ohio Scientific has other unique features for the personal computerist. For instance, there is Ohio Scientific's *Small Systems Journal*, published bi-monthly, a full magazine aimed specifically at the owners of Ohio Scientific computers. If you are looking for a personal computer, be sure to look carefully at Ohio Scientific. We think you will find that we have the system for you.



Model 500 Board

A full 8K BASIC-in-ROM computer on a board. This unit contains a 6502 microprocessor with our powerful 8K BASIC-in-ROM, 4K of RAM memory, and a serial port which can be jumpered for 20ma current loop or RS-232. The board can be plugged into any standard OSIbackplane and expanded by our full line of accessory boards. The user must simply supply + 5V and - 9V power and the serial terminal to be up and running in BASIC. **\$298.00**



Super Kit

An ideal starter computer system. The Super Kit includes a Model 500 CPU Board with 8K BASIC in ROM, CPU, and 4K of RAM, full buffering for expansion, an eight-slot backplane board, and a Model 440 Video I/O Board. Model 440 provides full CRT functions when connected to a video monitor or modified television set and a standard ASCII keyboard. The user must simply provide + 5V and - 9V power, an ASCII keyboard, and a modified television set or monitor to have a full computer system with 8K BASIC-in-ROM, 4K user space and a CRT terminal with scrolling. **\$398.00**



Challenger II · P

Our very popular fully packaged BASIC-in-ROM computer. Challenger IIP contains the Model 500 CPU Board with 4K of RAM, our new 540 32x64 character video display, keyboard and complete audio cassette interface. The unit also has internal power supplies and a four-slot backplane with two open slots for expansion. The user has only to connect a monitor or modified television set to its output, and he is ready to program in BASIC. To store programs and data files, he needs only to connect a conventional audio cassette recorder to the built-in audio cassette interface. The unit is fully assembled and ready to go. **\$598.00**





Challenger II Disk Systems

The ultimate in personal computing offered by Ohio Scientific is the Challenger II system with single- or dualdrive full-sized floppy disk. Each floppy stores 250,000 characters. The Challenger II is available as a video system with keyboard so that all the user needs is a television or monitor for operation; or as a serial version where the user must supply his own terminal. Challenger II disk systems automatically load in BASIC and now have an extensive library of high-performance programs. The programs are ideal for the advanced hobbyist, educational users, industrial development and small business applications. Challenger II disk systems are very economical. For instance, a 16K disk system with 250,000 bytes of disk storage starts at under **\$2000.00**

For more information contact an Ohio Scientific dealer or send \$1 for our 64-page buyers' guide.

OS-65U The New Standard in Micro Computer Operating Systems

System design goals: Create a simple, concise crash proof operating system which is easy for business programmers to utilize and simple for office workers (and other non-computerists) to use. The system *must* have the highest performance in the microcomputer industry and must be able to support present day floppy and hard disks as well as tomorrow's CCD and bubble memories *without any user program modifications*.

This may sound outlandish but we developed just such a system and here's how:

First, we started with a fresh copy of Microsoft's super fast 9½ digit BASIC for the 6502. (This BASIC out benchmarks every other microcomputer BASIC using the 7 Kilobaud benchmarks except for our own ultra fast 6 digit BASIC.)

We knew that all operating system commands and features should be an integral part of this BASIC language so we put them right in the BASIC itself. This means that all OS features can be accessed in the immediate or command mode and as part of BASIC programs. All syntax such as file names can be literal strings or BASIC variables.

We started with some simple but powerful extensions to BASIC to make the business system programmer happy-like \$L,\$R,INPUT #(D),and PRINT #(D).\$Land \$R are PRINT subcommands which automatically output numeric data in dollars and whole cents in neat columns just like "PRINT USING" only simpler and quicker

The optional # specifier in LIS1, INPUT and PRINT statements allows the user to route I/O directly to the console, 16 RS-232 ports, a cassette port, RS-232 and parallel printer ports and word processing printers, not to mention video displays and parallel keyboards.

We then added a continuous memory file system— the real achievement of OS-65U. This file system has no tracks, sectors or records. The user simply allocates storage capacity to each file when he creates it. (On a CD-74 Hard Disk this can be over 72,000,000 bytes or characters.) The user can then directly address every entry in the file with no awareness of any block, sector or track structures. Data files can simultaneously contain strings and pure numeric data. Files can be accessed sequentially *and* randomly.

Data files are handled with standard syntax including OPEN "File", CLOSE (File), PRINT % (File) and iN PUT % (File) and the very special INDEX (File). INDEX is a special BASIC variable/function which specifies the file address of the next entry to be input or output to that file. If you leave it alone, it operates sequentially. However, you can change it at any time to force a random access. This remarkable function can be on either side of a BASIC equation and can take on any value within the storage range of an opened tile. For example, all of the following are legal in OS-65U:

- INDEX(1) = INDEX(1) + 10 (Causes 10 characters to be skipped)
 - B = INDEX (1) (Sets B = current index)
- INDEX (3) = INDEX (8) /2 (Equates two file positions, useful in sorts and merges)
- INDEX(5) = A*50 (Sets up a random access on an array with 50 character elements)

Where (N) is a channel number or shorthand notation for an open file, and is assigned by the OPEN command.

This may seem exotic but it is really super simple and incredibly powerful. Besides your files always automatically revert to simple sequential operation if you choose to ignore indexes.


And, finally, for those of you who would really hate to give up plain old sequential files, we added a FIND command. FIND searches for up to a 32 character string with optional "don't care" characters and will automatically scan any file from the beginning or other specified index. The FIND command is implemented in straight line page zero 6502 code (the fastest programming technique on the fastest micro) and searches files at over 250,000 bits per second.


Only three statements are needed to support a sequential file in a BASIC program; only four to support a random file. A mere seven statements are required to use an indexed sequential file system as part of a program!


A Benchmark: A Challenger III equipped with a CD-74 running OS-65U can access any account entry in a 500 account one million byte randomly ordered ledger file by an alphabetic key string up to 32 characters long in less than 40 milliseconds (typically) using a simple two level ISAM file structure supported by a total program only 10 statements long. That's performance!

OS-65U also hosts multilevel passwords, elaborate error checking, programmable error recovery and end user niceties like warnings and automatic recovery when an "off" or non-existent peripheral is accessed. Programs and files in OS-65U can be fully secured so that they cannot be listed, copied or even accessed it desired.

OS-65U is available now for use on any Ohio Scientific floppy or hard disk based computer with 32K of RAM or more. At \$199, it's quite possibly the best computer investment you'll ever make.







Designed for small business computing.

 Uses the 510 triple processor CPU Board, runs 6502. 6800, 8080 and Z-80 programs.

The Challenger III System

 Available with up to 1 Megabyte of RAM memory; high reliability static RAM is standard; low-cost dynamic RAM is optional.

 Single- or dual-drive floppy disks store 250,000 characters per surface - 3 to 4 times the storage of minifloppies.

• Supports our ultra-fast 6-digit BASIC (see "BASIC Tim-ing Comparisons," Kilobaud, Oct. 1977, p. 23, where Ohio Scientific out-benchmarks all of our competitors) and our new super-fast 9-digit business BASIC.

 Powerful operating systems support all standard I/O ports including multiple terminals, line printers, video display and disk.

 Disk supports: sequential, random and index sequential files.

Applications software, including:

WP-1, a powerful disk-based Word Processor.

DMS, a unique data-base management system which supports continuous disk addressing of up to 250,000 characters per file.

Complete business packages including Accounts Receivable, Accounts Payable, Ledger, Payroll, Inventory and Taxes.

 Two factory-supported terminal options and two factorysupported line printer options.

 Optional 74-Megabyte hard disk for \$6000. Reel-to-reel mag tape coming soon.

 Optional 16-user operating system with time share and distributed processing capabilities.

Optional rack mounting and rack enclosures.

 Leasing programs and maintenance contracts available through many dealers. Optional nationwide field service coming soon.

 Challenger III systems have extremely high performance-to-cost ratios. For example, a system complete with triple processor CPU, 32K bytes of static RAM, a serial I/O port, dual drive floppy disks (500K bytes of online storage), fully assembled, plus DOS, BASIC and a demonstration program library costs \$3590 fully assembled.

Abacuz Data P.O. Box 276 OH City, PA 16301

Associates Consultants 33 Ogden Ave East Williston, NY 11596 (516) 746-1079

BRAG Microcomputers 19 Cambridge SI Rochester NY 14607 (716) 442-5861

Byte Shop 2432 Chester Lane Columbus. OH 43221 (614) 486-7761

Computer Business P.O. Box 171 LaPorte, IN 46350 (219) 362-5812

DEALERS

The Abacus Niles Rd Berrien Springs. MI 49103 (616) 429-3034

American Microprocessors Equipment & Supply Cor 20 N Milwäukee Ave Praneview. IL 60069 (312) 634-0076

Computer Mart of New York 118 Madison Ave New York NY 10010 (212) 686-7923

Computer Place RD #4 Box 910

Japlin, MO 64801 (417) 781-1986

Computer Power P 0 Box 28193 San Diego. CA 92128 (714) 746-5064

Computer Shop (Aircom) 288 Norlolk S1 Cambridge, MA 02139 (617) 661-2670

 (61b)
 451
 897.2
 Mecunt. 2
 4560

 Smail
 Computer System
 (216)
 725-4560
 4450

 4450
 Intilly Avenue
 (216)
 725-4560
 450

 Satt Lake City. UT 84120
 Box 220
 Station P
 1005 27

 (211)
 967-7635
 Granto. Onl. MSS 257
 (416)
 425-9200

Delaware Microsystems 92 E. Main St. #1 Newark, DE 19711 (302) 738-3700

Great Lakes Photo, Inc.

H/B Computers 217 East Main St Charlottesville, VA 22903 (804) 295-1975

Microcomp P 0 Box 1221 Fond-Du-Lac, WI 54935 (414) 922-2515

Microcomputer Workshop 234 Tennyson Terr

Williamsville, NY 14221 (716) 632-8270

Micro Computer World 313 Michigan N E Grand Rapids. MI 49503 (61b) 451-8972 P 0 Box 523 Mediaa DH 44256

Midland. MI 48640 (517) 631-5461

REPRESENTATIVES

Pan Atlantic Computer Systems, GmbH Frankfurterstrasse 78 West Germany (081D2) 3206 Secon Systems 541-1 New Peach Tree Rd Chamblee, GA 30341 (404) 934-3272 Small Computer Systems 3140 Waitalae Ave Honolulu. HI 96816 (808) 732-5246 Systems Engineering Enterprises Suite 307 1749 Rockville Pike Rockville, MD 20852 (301) 468-1822 Tek-Aids, Inc. 1513 Crain St Custom Computer Systems, Inc. 1823 Lowry Ave., North Minneapolis, MN 55411 (612) 588-3944 Evansion. IL 60202 (312) 328-0110 Total Data Systems 125 Fairway Lane Fort Collins. CO 80521 (303) 482-6215 Tricomp, Inc. 18 Alameda Square Denver, C0 80223 (303) 935-1100 Yingco. Inc. 2 World Trade Chtr Penthouse 107th Floor New York, NY 10048 (212) 775-1184

For more information contact an Ohio Scientific dealer or the factory. Be sure to specify your interest in business systems.



(216) 562-3101




Photo 1: The prototype for the author's IC tester. The LEDs shown were not included in the final design of figure 1.

A Programmable IC Tester

Mark Thorson 1505 Spruce St Berkeley CA 94709

The high cost of digital components can be significantly reduced by the construction of this simple test instrument. While components of questionable reliability have long been available for a fraction of their value, the experimenter has been unable to take full advantage of them for lack of an adequate means of component testing. This circuit, however, now offers such a means for the rapid and accurate screening of bargain components.

Conventional component testing generally takes the form of either building a prototype circuit and substituting devices until it works, or setting up a rig of lights and switches and testing each gate or flip flop on the chip individually. Although these procedures are sufficient for the construction of trivial circuits employing a small number of integrated circuits, neither is exacting enough nor fast enough to provide the quantity or quality of parts required for a well stocked electronics lab.

The main weakness of both approaches is their failure to check the devices in question under all possible conditions of data. As an example, consider the 7400 guad NAND gate with the failure condition of an internal short between the input on pin 4 and the output on pin 3. If this device is either tested in a circuit employing the quad NAND gate without using the input on pin 4, or tested in a rig in which each gate is tested individually, then the device will be passed without the failure conditions ever having been met. To be certain of testing all possible failure modes of this device, all 256 possible data conditions on the eight device inputs must be checked. a prohibitive requirement for manual testing.

To this end, the circuit shown in figure 1 has been designed to provide an automatic, instantaneous and exhaustive test of most SSI and MSI components. [SSI (small scale integration) refers to gates, inverters, flip flops, etc, while MSI (medium scale integration) refers to counters, latches, shift registers, etc.] The circuit operates by sending eight lines of input data to the device under test (DUT) and receiving six lines of output. Upon depression of

About the Author

Mark Thorson is currently an undergraduate at the University of California at Berkeley majoring in neurobiology, and has been working with digital logic since sixth grade. (Early efforts involved discrete components and incandescent lamps.)



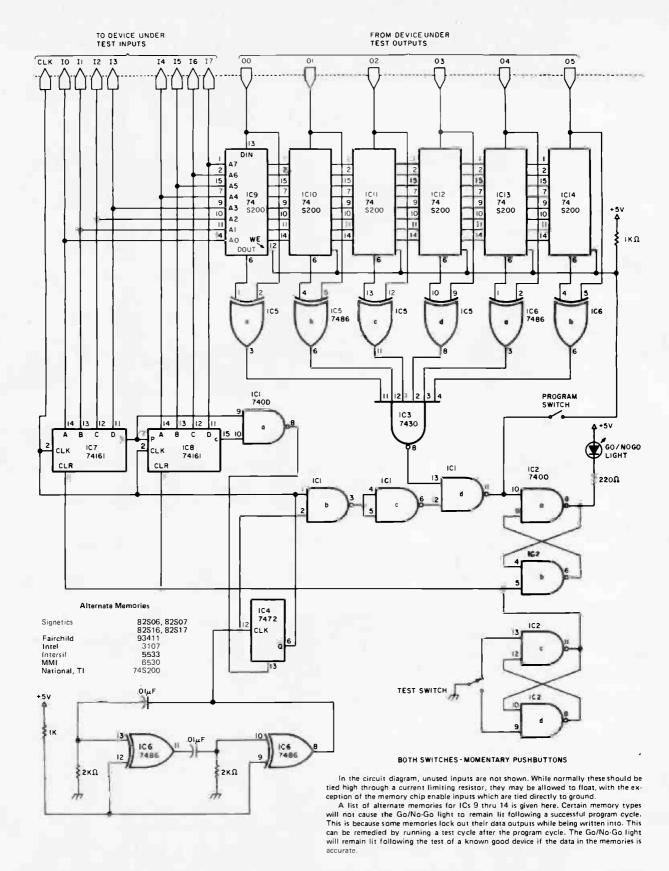


Figure 1: The author's automatic integrated circuit tester. The unit is connected by probes to the inputs of the integrated circuit under test (up to eight inputs can be accommodated). 256 different combinations of logic levels are sent to the integrated circuit, and a running comparison of up to six data outputs from the device is made with a set of results stored in memory for another integrated circuit of the same type that is known to be good. Any deviation from the accepted pattern causes an LED to be lit. The unit is capable of testing both combinatorial ICs, such as logic gates, and sequential ICs, such as flip flops. A learn mode allows the tester to store the characteristics of virtually any TTL integrated circuit in memory for testing.

FOUR STAR PERFORMERS FOR THE S-100 BUS

Meet The North Star Family

THE NORTH STAR S-100 FAMILY—four high performance products at attractive low prices. Our boards are designed for use in the North Star HORIZON computer and other S-100 bus computers using 8080 or Z80 processors. Visit your computer store for a demonstration, or write for our free color catalog.

16K RAM BOARD

No other S-100 bus memory can match the performance of the North Star 16K RAM at any price. This low-power board has been designed to work at full speed (no wait states), even at 4MHz with both Z80 and 8080 systems. Memory refresh is invisible to the processor, bank switching is provided and addressability is switch selectable in two 8K sections. Best of all, a parity check option is available. Kit: \$399. Assembled: \$459. Parity Option — kit: \$39. Assembled: \$59.

MICRO DISK SYSTEM

The North Star MDS is a complete floppy disk system with all hardware and software needed to add floppy disk memory and a powerful disk BASIC to S-100 bus computers. The North Star MDS is widely considered one of the best designed and most complete S-100 bus products available. The MDS includes the S-100 interface board with on-board PROM for system startup, Shugart minifloppy disk drive, cabling and connectors, and DOS and BASIC software on diskette. Kit: \$699. Assembled: \$799. Additional drive — Kit: \$400. Assembled: \$450. Single Drive Cabinet: \$39. Optional Power Supply: \$39.

Z80A PROCESSOR BOARD

The North Star ZPB brings the full speed, 4MHz Z80A microprocessor to the S-100 bus. Execution is more than twice the speed of an 8080, and the ZPB operates in systems both with and without front panels. The ZPB includes vectored interrupts, auto-jump startup, and space for 1K of on-board EPROM. Kit: \$199. Assembled: \$259. EPROM Option — kit: \$49. Assembled: \$69.

HARDWARE FLOATING POINT BOARD

If you do number crunching, then this board is for you. The FPB performs high-speed floating point add, subtract, multiply and divide with selectable precision up to 14 decimal digits. Arithmetic is up to 50 times faster than 8080 software, and BASIC programs can execute up to 10 times faster. A version of North Star BASIC is included. Kit: \$259. Assembled: \$359. Prices subject to change.



		+5 V	Gnd
Number	Туре	Pin	Pin
IC 1	7400	14	7
IC 2	7400	14	7
IC 3	7430	14	7
IC 4	7472	14	7
IC 5	7486	14	7
IC 6	7486	14	7
IC 7	74161	16	8
IC 8	74161	16	8 8 8
IC 9	74\$200	16	8
thru	(or		
IC 14	equivalent)		

Table 1: Power wiring table for figure 1. See figure 1 for alternate memory ICs for IC9 thru 14.

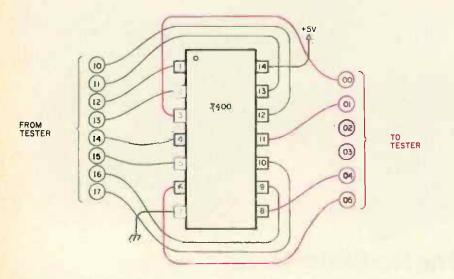


Figure 2: One method of hooking the tester up to a 7400 TTL integrated circuit.

the Test button, the binary counter driving the DUT input lines is cleared and the flip flop driving the Go/No-Go light is set. Upon release, the counter increments through all 256 input conditions to the DUT. Between counts, the data on the six DUT output lines is compared with the data stored in memory, and if any mismatch occurs, the Go/No-Go flip flop is cleared. Once the counter reaches its terminal count, the clear input to the clock oscillator flip flop is driven low, thereby inhibiting further counts until the Test button is hit again. At this time, if the Go/No-Go light has remained lit, the component has passed the test. Programming is accomplished by holding the Program button down during a test cycle of a known good device. During this time, data on the DUT outputs is loaded into memory between counts on the DUT input lines. Once the PROGRAM button is released, data in the memory is protected by a pull-up resistor on its read/ write line.

Combinatorial integrated circuits, that is,

integrated circuits such as gates or comparators which do not contain storage elements such as flip flops, are tested by connecting all device inputs to lines In to I7 and all device outputs to lines On to O5. Any ordering of the connections is satisfactory, because the tester will run through all possible input conditions despite the arrangement used. Sequential integrated circuits, however, require special consideration due to their internal data states. A device such as the 74161 4 bit binary counter, for example, will require its clock input to change at least 32 times faster than its clear input to insure the completion of a full counting cycle before being cleared To aid in the testing of sequential integrated circuits with several clear, preset, inhibit, and other combinatorial inputs, the clock input has been provided which toggles twice as fast as 10. This input is useful for connecting to the clock input of counters, flip flops, and shift registers, but should not be used with combinatorial devices or the combinatorial inputs of sequential devices.

As an example of the use of the tester, consider again the 7400 quad NAND gate. This device has a total of eight data inputs and four data outputs to be connected. An example of one possible configuration of the connections is shown in figure 2. It should be noted that two DUT outputs are allowed to float. This is permissible, because the same data will be present during a test cycle as when the tester is programmed. It is also acceptable to use less than eight DUT inputs, because the tester will still run through all possible data conditions on the remaining inputs. Once the proper connections have been made, the tester is programmed by inserting a known good device into the DUT socket and holding the Program button down while momentarily depressing the Test button. If the tester has accurately stored the characteristic output of the device, the Go/No-Go light will remain lit following the release of the Test button. The Program button may now be released and tests performed by inserting a questionable device and depressing the Test button. If the Go/No-Go light remains lit upon release of the Test button, the device has passed.

As an example of the testing of a sequential device, consider the 74161 4 bit binary counter. An example of one possible configuration of its connections is shown in figure 3. Unlike the case of the quad NAND gate, the ordering of the DUT input connections is very important. Combinatorial inputs such as clear, load, and inhibit are



AN INTRODUCTION **TO PERSONAL** AND BUSINESS COMPUTING



\$6.95

_____N F W ___

This introductory text is aimed at answering the basic question: "What do I need in order to...?"

It covers applications, peripherals, existing systems, how to assemble them. How to choose. The real cost of a system. The software. Is a floppy sufficient for a mailing list? Build or buy?

A MICROPROGRAMMED APL IMPLEMENTATION \$25.00

Rodnay Zaks - Austin Lesea Ref C200

Rodnay Zaks 320 pp., ref Z-10

The complete design of a real APL interpreter, including theory, parsing, operators, dynamic block management, actual listing.

MICROPROCESSOR LEXICON

110 pp., pocket-size, ref X1 ALL THE DEFINITIONS AND ACRONYMS A complete dictionary, PLUS: part numbers, signals, for S100. RS232, IEEE 488, addresses.

SELF-STUDY COURSES

Each course includes a book plus 2 cassettes (can be played on any cassette recorder at home, in the car, at the office.)

S1-INTRODUCTION TO MICROPROCESSORS 2½ hours. Basic introductory course. S2-PROGRAMMING MICROPROCESSORS

\$29.95

1550

DEC.

\$29.95

2½ hours, Basic introduction to programming.

THEY SAY HERE IS WHAT

"Microprocessor Interfacing Techniques" is an exceptional book. There is nothing like it on the marketplace. It meets a real need. Jeffrey McKeever, Chairman of the Board, Phoenix Group Inc.; President, Micro-Age; Publisher, **Byte-Shopper**

"Microprocessors" is phenomenal. There is nothing in the industry which explains computers for people who understand electronics, but not computers. It is excellent. I qualify the author's style as phenomenal. I am extremely pleased with it. After reading it from cover to cover, I recommended it to ten friends who went to the BYTE SHOP and bought them out. I will be more than happy to tell anyone. Rick Prine, Rocklin, Ca.



MICROPROCESSORS FROM CHIPS TO SYSTEMS **Rodnay Zaks** \$9.95 420pp, 150 illustr, ref C201

Our Bestseller. This book is the result of the author's experience in teaching microprocessors to more than 2000 persons. It presents a comprehensive introduction to all the aspects of microprocessors, from the components to the assembly of a system. The difficulty of each chapter is graduated from the basic concepts to the actual technical details. It is read by students, technicians, managers, engineers, educators, doctors and by all those who wish to

understand rapidly and efficiently all the important aspects of microprocessor use, selection, or application. CONTENTS: Fundamental Concepts... Internal Operation of a Microprocessor... System Components... Comparative Microprocessor Evaluation ... System Interconnect... Microprocessor Applications... Interfacing Techniques... Microprocessor Programming... System Development... The Future...

TO ORDER • BY PHONE: call (415) 848-8233 BankAmericard/Mastercharge accepted SHIPPING: no charge when payment

- included
- ADD: \$1.00/book for fast shipping.
- TAX: in California, add sales tax.
- OVERSEAS:
- SYBEX-EUROPE, 313 rue Lecourbe 75015 - PARIS, France Tel:(1)8282502

2020 Milvia St. Berkeley, Calif 94704

SYBE

and

CON

Unit. Conversi

plexer ... D

After reading "Microprocessors, from chips to systems" by Rodnay Zaks, I was very impressed with the simple yet thorough approach which Mr. Zaks has taken in explaining the microprocessor. Bally, Manufacturing Corporation has begun its entry into the personal computer field, and, due to the great amount of information that is needed by our service people, I feel this book should be an essential part of our service technician's libraries. Richard Shultz, Bally, Consumer **Products Division**

I read both books, and I learnt more from them than anything I have read. Gavin Craig, General Electric Corp.

MICROPROCESSOR INTERFACING **TECHNIQUES**

Austin Lesea, Rodnav Zaks 420 pp, 320 illustr, ref C207 \$9.95

FROM KEYBOARD TO FLOPPY D All the basic concepts and techniques. bling ented a complete microcomputer sy in detail, with ov- 320 illus lagrams, including tele disk, CRT . One chapter display, andards, including is dedica S100. chapter to testing



on... Assembling the Central Processing utput... Interfacing the Peripherals... Analog Standards... Case-study: a 32-channel Multi-Trouble-Shooting ... Conclusion-Evolution.

DISTRIBUTION/TRANSLATION INQUIRIES INVITED

NAME	
ADDRESS	
CITY	STATE/ZIP
🗆 Send me: 🗆	C201 C207 C Other:
Payment end ADD	closed 🗆 Bill company 🗆 Bill me \$1.00 / BOOK FOR FAST SHIPPING
🗆 charge my (🗆 Visa 🛯 Master charge
🗆 Number	Exp date
Signature	Send catalog.

\$2.95

we're looking for someone serious about personal computing!

8-bit? 16-bit? The better of the two? The question is elemental -- hardly worth consideration. What matters is your "machine's" CPU, its "architecture," and most importantly its instruction set. That's where the power is and that's exactly why we're telling you about the KD11-F.

The KDl1-F is the CPU we chose for the Heath Hll. It's built by DEC, is the same CPU that's the cornerstone of the popular LSI-11 family, and is the main reason our 16-bit is the most powerful 16-bit in its price class! Bells and whistles? Hardly!

Fact: The KDll-F has eight registers. Six of which are general-purpose and nondedicated!That alone means virtually unlimited programmer flexibility!

Fact: Most computers in the 16-bit class use three types of instructions (memory reference, operate or accumulator control, and I/O instructions). The KDll-F accomplishes all data manipulations with a single set of instructions - which results in very efficient operation! Fact: The KD11-F's PDP-11 instruction set has the most

powerful repertoire of instructions of any computer in its price class.

What it all boils down to is that the Heathkit Hll gives you fantastic flexibility, unparalleled high-speed program execution, and unmatched performance!

Our Hll CPU isn't for everyone. It's for someone serious about computing....someone like you!





State

Zip



Read about nearly 400 money-saving, fun-to-build electronic kits. Use coupon to send for your mail order catalog or bring coupon to a Heathkit Electronic Center for your catalog.



Heath Company, Dept. 334-420 Benton Harbor, MI 49022

Please send me my FREE Catalog. I am not on your mailing list.

17	d	FT	16
A	d	dr	e

City

CP-149

34 BYTE June 1978



Send the coupon or visit the Heathkit Electronic Center nearest vou todav!

Units of Schlumberger Products Corporation. Retail prices on some products may be slightly higher.

ARIZONA - Phoenix, 2727 W. Indian School Rd. (602) 279-6247

(602) 279-6247.
CALIFORNIA – Anaheim, 330 E. Ball Rd.
(714) 776-9420; El Cerrito, 6000 Potrero Ave.
(415) 236-8870; Los Angeles, 2309 S. Flower St.
(213) 749-0261; Pomona, 1555 Orange Grove Ave. N.
(714) 623-3543; Redwood City, 2001 Middlefield Rd.
(415) 365-8155; Sacramento, 1860 Fulton Ave.
(916) 486-1575; San Diego (La Mesa), 8363 Center Dr.
(714) 61-0110; San Jose (Campbell), 2350 S. Bascom Ave.
(408) 377-8920; Woodland Hills, 22504 Ventura Rivd (213) 882-0531. Blvd. (213) 882-0531

COLORADO - Denver, 5940 W. 38th Ave (303) 422-3408.

CONNECTICUT - Hartford (Avon), 395 W. Main St. (Rie. 44) (203) 678-0323

FLORIDA – Miami (Hialeah), 4705 W. 16th Ave. (305) 823-2280: Tampa, 4019 West Hillsborough Ave. (813) 886-2541.

GEORGIA - Atlanta, 5285 Roswell Rd. (404) 252-4341. ILLINOIS - Chicago, 3462-66 W. Devon Ave.

(312) 583-3920; Chicago (Downers Grove), 224 Ogden Ave. (312) 852-1304.

INDIANA - Indianapolis, 2112 E. 62nd St. (317) 257-4321.

KANSAS - Kansas City (Mission), 5960 Lamar Ave. (913) 362-4486.

KENTUCKY - Louisville, 12401 Shelbyville Rd. (502) 245-7811

LOUISIANA - New Orleans (Kenner), 1900 Veterans Memorial Hwy. (504) 722-6321.

MARYLAND – Baltimore, 1713 E. Joppa Rd. (301) 661-4446; Rockville, 5542 Nicholson Lane (301) 881-5420.

MASSACHUSETTS - Boston (Peabody), 242 Andover St. (617) 531-9330; Boston (Wellesley), 165 Worcester Ave. (Rte. 9 just west of Rt. 128) (617) 237-1510.

MICHIGAN – Detroit, 18645 W. Eight Mile Rd. (313) 535-6480; E. Detroit, 18149 E. Eight Mile Rd. (313) 772-0416.

MINNESOTA - Minneapolis (Hopkins), 101 Shady Oak Rd. (612) 938-6371.

MISSOURI - St. Louis, (Bridgeton), 3794 McKelvey Rd. (314) 291-1850.

NEBRASKA - Omaha, 9207 Maple St. (402) 391-2071. NEW JERSEY - Fair Lawn, 35-07 Broadway (Rte. 4) (201) 791-6935; Ocean, 1013 State Hwy. 35 (201) 775-1231.

NEW YORK - Buffalo (Amherst), 3476 Sheridan Dr. (716) 835-3090; Jericho, Long Island, 15 Jericho Turnpike (516) 334-8181; Rochester, 937 Jefferson Rd. (716) 244-5470; White Plains (North White Plains), 7 Reservoir Rd. (914) 761-7690.

OHIO – Cincinnati (Woodlawn), 10133 Springfield Pike (513) 771-8850; Cleveland, 5444 Pearl Rd. (216) 886-2590; Columbus, 2500 Morse Rd. (514) 475-7200; Toledo, 48 S. Byrne Rd. (419) 537-1887.

PENNSYLVANIA - Philadelphia, 6318 Roosevelt Blvd. (215) 288-0180; Frazer (Chester Co.), 630 Lancaster Pike (Rt. 30) (215) 647-5555; Pittsburgh, 3482 Wm. Penn Hwy. (412) 824-3564

RHODE ISLAND - Providence (Warwick), 558 Greenwich Ave. (401) 738-5150.

TEXAS -- Dallas, 2715 Ross Ave. (214) 826-4053; Houston, 3705 Westheimer (713) 623-2090. San Antonio, 7111 Blanco Rd. (512) 341-8876 VIRGINIA – Alexandria, 6201 Richmond Hwy. (703) 765-5515; Norfolk (Virginia Beach), 1055 Independence Bivd. (804) 460-0997.

WASHINGTON - Seattle, 505 8th Ave. North (206) 682-2172

WISCONSIN - Milwaukee, 5215 W. Fond du Lac (414) 873-8250.

put on the more slowly toggling lines 14 to 17, and the sequential inputs are put on the faster lines In to 13. This example also illustrates the use of the clock line for the clock. It should be noted that there is a minimum separation of four lines between the clock and any combinatorial input. As previously stated, this is necessary to allow the counter to complete a full counting cycle. Strictly speaking, the presetting inputs to the counter are also combinatorial inputs, but they do not interfere with the counting cycle, so they may be placed within four lines of the clock. They are, however, synchronous inputs and as such may not be placed on a DUT input line which toggles faster than the clock. Also, while the ordering of the DUT inputs is important (for reasons just explained), there are no restrictions whatsoever on the ordering of the DUT output connections. Connections between the integrated circuit tester and the DUT socket should be made via banana plugs, matrix switches, or other forms of connection which readily permit modification. The DUT socket itself should be a zero insertion force (ZIF) type socket (Textool or equivalent).

Expansion of the testing capacity of the unit can be achieved by extending the counter length or the memory size, but it has been my experience that the combination of eight inputs and six outputs has proven ideal for testing most standard TTL components. In my first prototype (see photo 1), a single step feature was provided by switching in a debounced pushbutton switch in place of the oscillator, and placing LED indicator lights on the DUT inputs and on the memory data outputs. This made it possible to examine the memory once it had been programmed and verify that the tester was really doing what it was supposed to do. This feature was also necessary because the original version had to be programmed manually, but the 10 to 15 minutes required to program the tester for even a device as simple as a quad NAND gate made the advantages of autoprogrammability quite apparent. Nevertheless, the single step feature may prove useful to the hobbyist who may wish to use this instrument as a logic analyzer. Other features that may prove useful would be the addition of low power TTL buffers on the DUT outputs to permit testing of CMOS integrated circuits, miniaturized construction for portable operation, and installation of an ammeter in series with the DUT socket power input pin to provide a measure of power dissipation.

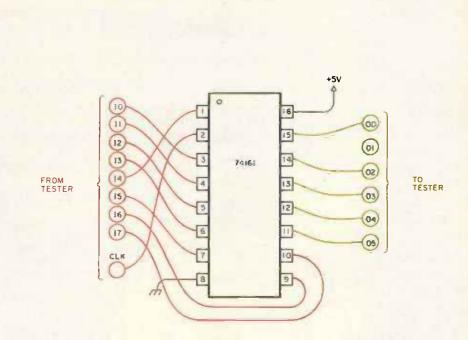


Figure 3: Tester hookup for a TTL 74161 integrated circuit. Note the use of the clock line coming from the tester. This is to ensure that the integrated circuit receives clock signals of the proper speed relative to the other test input lines.



COOK BOOK • ASSEMBLER • EDITOR MONITOR • POCKET GUIDE • TAPES UNDERSTANDING MICROCOMPUTERS COOK BOOK • ASSEMBLER • EDITOR MONITOR • POCKET GUIDE • TAPES • ASSEMBLER • EDITOR POCKET GUIDE • TAPES ING MICROCOMPUTERS SSEMBLER • EDITOR KET GUIDE • TAPES MICROCOMPUTERS



Scelbi's Software Gourmet Guides and Cookbooks for '8080' or '6800'. Now you can cook up mouth-watering programs. Delectable "how to" facts include '8080' or '6800' instruction sets. How to manipulate stacks. Flow charts. Source listings. General purpose routines for multiple precision operation. Programming time delays for real time. And much, much more. Includes floating point arithmetic routines. Order your copies today! Specify '8080' or '6800'. '8080' Paperback: \$10.95; Vinyl: \$12.95; Hardcover: \$14.95. '6800' (Paperback only): \$10.95.

Order your SCELBI Personal Computer Books and Tapes today! They are "must" items for your collection. And, they make ideal special occasion gifts for that computer buddy too!



Prices shown for North American customers. Master Charge, VISA, Postal and Bank Money Orders preferred. Personal checks delay shipping up to 4 weeks. Pricing, specifications, availability subject to change without notice. **IMPORTANT!** Include 75¢ postage/ handling for each item delivered by U.S. Mail Book Pates or \$2 for each item delivered by U.S. Mail Book

Post Office Box 133 PP STN, Department B, Milford, CT 06460 Rate; or \$2 for each item shipped First Class or UPS.

SCELBIS 8080 STANDARD ASSEMBLER SCELOI COMPOTER CONSULTING INC.

Scelbi's '8080' Standard Assembler assembles programs written in symbolic language for '8080'. Describes operation of assembler. Detailed discussions of all major routines. Contains 2 completely assembled listings hexadecimal and octal. Operating instructions. Even includes routine for loading programs produced by the assembler. All memory references are labeled; can reassemble to reside in ROM. (Some RAM required) \$19.95. Optional object code on punched paper tape, specify 8080SA-OPT: \$10.00. Optional commented source listing on punched paper tape, specify 8080SA-SPT: \$39.00.



Understanding Micro-Computers and Small Computer Systems. A profusely illustrated, easy-reading "must" book explaining fundamental concepts behind operation of microcom-CONSECUTION INC. Puters in simple English. Gives extra knowledge

for reading and understanding computer magazines and manufacturers' literature. Makes you feel "at home" around computers. Accepted as the standard for the neophyte, you must own this 300-page no-nonsense, easy-reading text. Includes simple-to-use glossary of key microcomputeroriented words. Order now. Hard cover: \$14.95. Soft cover: \$9.95.

add new dimensions of fun and skill to your computer. SCELBI'S 8080 STANDARD EDITOR SCELSI COMPUTER CONSULTING INI

and a second second second second

Recognized, authoritative texts and tapes that

Outstanding books for the personal computer user.

Scelbi's '8080' Standard Editor is an efficient way to edit text when preparing program source listings or other text material. Operates in 2 modes: Text Entry and Command. Memory references labeled for easy reassembly into any general area of memory; e.g. reassemble to reside in just 1K of ROM. (Some RAM required) \$12.95. Optional object code on punched paper tape, specify 8080ED-OPT: \$6.00. Optional commented source listing on paper tape too. Specify 8080ED-SPT, \$20.00.



Scelbi's '8080' Standard Monitor, Describes "Monitor Control" package to control oper-ation from external "keyboard". Routines to examine and modify memory locations, CPU registers, continuous 2-point "bug" status report, control bulk storage, 1/0 devices. And more. \$9.95. Optional object code on punched paper tape, specify 8080SM-OPT: \$5.00. Optional commented source listing on punched paper tape, specify 8080SM-SPT: \$15.00.



The '8080' Programmer's Pocket Guide. A compact 3 x 41/2", everready, instant reference for

octal or hexadecimal codes, that explains instruction set in detail. Order your copy today. Keep one in your pocket. One near your computer. A "must"! Only \$2.95 each.

ADVANCE NOTICE!!!

Watch for the all new Scelbi's First Book of **BASIC Programs!** Coming soon!

Want to be on Scelbi's exclusive mailing list? Want to know about upcoming Scelbi Books? Don't use the "BINGO" Card --- but write us DIRECTLY. It identifies you as a "truly interested" customer who is worthy of special handling!

Circle 310 on inquiry card.

Natural Language Processing and Small Systems

Harry Tennant 1001 W Oregon #1 Urbana IL 61820

Introduction

What can possibly be said about the use of natural languages, that is the languages people use, with small systems? Where research is done on natural language processing, it is done on the largest computers available. To many computer scientists, the problem of enabling computers to understand natural languages at a reasonable level of competence is beyond the current technology. Consider what are probably the two best natural language processors yet produced by computer scientists: William Woods' LUNAR system which answered questions about rocks brought back from the moon, and Terry Winograd's system which manipulated blocks on a table in response to English commands; both are quite large programs. LUNAR uses one task with 256 K 36 bit words to discover the meaning of the user's query, then uses another task of 256 K words to answer the question. One question could take from three to 20 seconds to answer. Winograd's system did not need the quantity of data that Woods' system needed, but it still required 60 K words of 36 bits to operate in its limited world, consisting of a few blocks on a table. These are just two examples of the many natural language processing projects which have been conducted in recent years. These two (from the early 1970s) and nearly all the others since then share the property that they are large projects done on large machines

using large amounts of memory. So what can possibly be said about natural language processing and small systems?

The small system user is severely limited: he or she has comparatively little memory to work with, few languages to choose from (and those languages are not particularly suited to the needs of natural language processing), and usually few aids to software development, such as secondary storage, editing facilities, and debugging facilities. But among small systems users, there is a growing interest in the application areas of artificial intelligence: intelligent game playing, math, science and engineering aids, robotics, and natural language processing. In this article the general problems of computer based understanding of natural language are discussed briefly, and a few techniques that can be used on small systems to do a limited amount of natural language processing are presented.

Attempts have been made since nearly the dawn of computer history to make it possible for computers to understand the languages of people. It began as translation between natural languages, for example, from Russian to English. That kind of work was not successful. Later, research moved into the areas of natural language query of data bases and the study of the structure of human thought and memory through the modelling of human language behavior on computers. This is the work that is being done today. It looks promising, but it is still too early to tell if the work will actually provide users with the ability to communicate their thoughts to computers as efficiently as humans communicate with one another.

GET THE REAL LOW DOWN BEFORE YOU BUY

SO YOU WANT TO BUY A COMPUTER??

This new book presents an objective look at the top 24 micro systems sold throughout the world.

It discusses the Pros and Cons of each system in No Uncertain Terms and takes a straightforward look at the micro computer industry as it relates to YOU.

Written especially for the layman in a language he can understand. Profit from the mistakes of others.

Includes hundreds of references.

Table of Contents

- 1 Introduction
- 2. Don't get hung up on the chips
- 3. Which category do you fit into
- 4. Now About the Hardware
- 5. Peripherials that plug in?
- 6. What? No Software!
- 7. Helpful Suggestions before spending money
- 8 Addresses



Add \$1 handling, all domestic shipments sent U.P.S. except APO and P.O. Box which go parcel post. Foreign orders add \$4 for air shipment and make payable in U.S. funds.

SCIENTIFIC RESEARCH

P.O. Box 490099-B

Key Biscayne, Florida 33149

Phone Orders Call 800-327-6543

\$4.50 per Volume Volume discounts available

Natural Language Understanding on Computers

A conversation between two humans could proceed something like this:

Sam: Joe, how's your micro coming? Joe: OK. I've moved on to the video cards.

- Sam: When did you finish the cassette interface?
- Joe: Last week. It took long enough for the chip to come.
- Sam: Yeah, that's why I always deal with the fastest companies.
- Joe: What do you think of the new video timing generator?
- Sam: It will save some board space and maybe some money, too.

We do not know much about loe and Sam, but we do know from this conversation that they both know something about microprocessors. We know that Joe is building one and that Sam knows quite a bit about it. When asked how his micro is coming, loe thought of his computer, the problems he's had on it, the last section that he has been working on, the sections that have already been built . . . in other words, a great deal of information about his computer came to mind. Joe then thought of what Sam knew of the computer, and chose a relevant piece of information that Joe thought Sam did not know, and said that he was working on the video section. Now, Sam knows a lot about the computer, too. He is thinking about it just as Joe is. And so the conversation proceeds. Both Joe and Sam know a great deal about the computer. Both know about the problems of building a microprocessor, parts availability, etc. Their conversation is short, it uses few words, but it manipulates very large information structures in each of their minds as the conversation takes place. The conversation is not just a trickle of words between loe and Sam, but it is mainly an activity inside their brains involving a great deal of information. The trickle of words is not what is really going on, it just triggers what is going on. The real activity is happening in the minds of Joe and Sam.

Now, what about a conversation with a computer? If it were to happen as the conversation above did, the computer would need to know a lot about the microcomputer that is being built. In other words, the computer would need knowledge very much like Joe's and Sam's. It would have to have some way of representing information about microcomputers: what they are made of; how they are built; the particular microcomputer being discussed; its state of completion; and so on. In addition to this, there must be some way for the computer to discover what the words in the conversation are referring to. How does it know that the conversation is about microcomputers, for instance? The word "micro" could refer to a microbiology program. As if that were not enough, let's say that the computer did interpret the first question correctly, did have information about the microcomputer, and decided on something to tell the questioner. It then has the task of presenting the information to the questioner in a form that he will understand. Add to this problem that humans converse on a wide range of topics, and learn about new topics without even trying, and the problem of enabling a computer to converse like a human becomes a large problem indeed. A full solution to the problem is a long way off, and quite possibly will require hardware beyond what is available today (a HAL 9000, perhaps?). But there are many steps toward natural language processing that can be done without a HAL 9000 and without 30 years of research and development.

As mentioned above, there are three main problem areas in natural language processing:

- 1. Representation of knowledge
- 2. Associating words with ideas
- 3. Presenting ideas

The problem of presentation of ideas by a computer will not be considered explicitly. Representation of knowledge and associating words with ideas will be considered in the next sections.

Representation of Knowledge

Before we approach the problem of representing knowledge on a computer, it may help to decide how to represent knowledge on a piece of paper. The first thing to decide is exactly what we want to represent.

Consider the microcomputer systems in figure 1. If we want to be able to converse with a computer about such systems, we need some way of storing what is known about them. Some of the things we know about System 1 are:

- 1. It has an 8080 microprocessor.
- 2. It has 1 K of read only memory.
- 3. It has 2 K of programmable memory.
- 4. Its only output is lights.
- 5. Its only input is a keyboard.

We know the following about System 2:

- 1. It has an 8080 microprocessor.
- 2. It has 1 K of read only memory and 1 K of programmable memory.
- 3. It has a scale as an input device (it is a digital scale).
- 4. It has a small keyboard as input.

Rackets or Racquets?

Software systems from TSC serve – whether your racket is business or pleasure. TSC's software is designed. for business and industrial uses as well as for recreation. Off the job or at work, TSC software serves your needs.

Assembly Language Programs (Includes Source Listings)

With Object Code Cassette

SL68-5C 6800 Space Voyage	\$18.95
SL68-24C 6800 Text Editing System	\$30.45
SL68-26C 6800 Mnemonic	
Assembler	\$30.45
SL68-29C 6800 Text Processing	
System	\$38.95

With Object Code Paper Tape

SL68-24P 6800 Text Editing System	\$31.50
SL68-26P 6800 Mnemonic	
Assembler	\$31.50
SL68-29P 6800 Text Processing	
System	\$40.00
SL80-10P 8080 Text Editing System	\$37.50
SL80-11P 8080 Text Processing	
System	\$41.00

Cassettes are in the Kansas City Standard format. Many other programs are available. Send 25¢ for a complete catalog.

> Technical Systems Consultants, Inc. Box 2574

Box 25/4 W. Lafayette, Indiana 47906 317-423-5465

Specialists in Software & Hardware for Industry & the Hobbyist

Circle 370 on inquiry card.

To Order: Include 3% postage, \$1.00 handling on orders under \$10.00, and Indiana residents add 4% sales tax. Check your dealer!

TSC Monthly Feature:

Disk Based 6800 Software

Now TSC software is available on disk. The Text Editing System, Mnemonic Assembler, and Text Processing System have been adapted to run under the FLEX disk operating system found on the Southwest Technical Products Corp. mini-disk system. All three systems work with named files. A single file may be as large as the disk even though your RAM filespace is limited This software gives your micro the power of the best program development or word processing systems.

SL68-24D 6800 Text Editing System	\$31.50
SL68-26D 6800 Mnemonic Assembler	\$31.50
SL68-29D 6800 Text Processing System	\$40.00

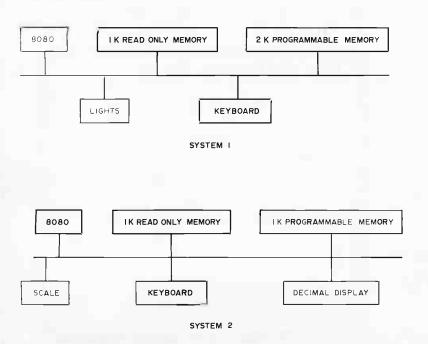
5. It has as output a display of decimal digits.

The system can be represented hierarchically (in outline form) as:

- System 1
 - 1. Processor
 - 8080
 - 2. Memory
 - 1 K read only memory
 - 2 K programmable memory
 - 3. Output
 - Lights
 - 4. Input
- Keyboard
- System 2
 - 1. Processor
 - 8080
 - 2. Memory
 - 1 K read only memory
 - 1 K programmable memory
 - 3. Input
 - Scale
 - Keyboard 4. Output
 - Decimal display

Now suppose we want to use this data base to answer questions about System 1 and System 2. (Note that a data base like this could be extended to include many other similar systems. It can be extended to as many as memory will allow. But, consider how trivial it is in detail and breadth compared to a human's knowledge. For this reason, one cannot expect the computer to respond with anything like the intelligence of a human. The relevant questions are 1) is there enough data in the data base to

Figure 1: System 1 and System 2 diagrammed as components connected to a common bus.




make it worth doing and, 2) is the English interface to the data good enough to warrant making it.) When asked what the processor is for System 1, we consult our outline of System 1, look under "Processor," and reply that it is an 8080. When asked what the output for System 2 is, we consult the outline for System 2, look under the output to find "Decimal display," and we return that. When asked about the inputs to System 2, we respond that they are a scale and a keyboard. But note that a more complicated problem arises if we ask what kind of processor is in the system that uses the scale. First we must find all systems that use scales (we may not even realize that a scale is an input device). For all the systems using scales, we must then find what their processors are, and return that information. This is not a problem if we have only two systems, as in the example. But if we had many systems whose outline descriptions filled many sheets of paper, searching all the descriptions for the ones that use scales could be a major effort. One of the advantages of natural language is that items can be referred to by their descriptions instead of their names. We referred to System 2 not by its name, but by its description, ie: the system that uses a scale. Because this is such an important feature of natural language, it is very important to be able to deal with it. One way of doing so is to make a new set of outlines for each of the items mentioned in the original outlines. For example:

8080

1. Processor in 1. System 1 2. System 2 1 K Read only memory 1. Memory in 1. System 1 2. System 2 1 K Programmable memory 1. Memory in 1. System 2 2 K Programmable memory 1. Memory in 1. System 1 Lights 1. Output of 1. System 1 Scale 1. Input of 1. System 2 Keyboard 1. Input of 1. System 1 2. System 2 Decimal display 1. Output of 1. System 2

TARBELL SETS STANDARDS For Hobbyists and Systems Developers

Sales to thousands of hobbyists over the past two years have proven the Tarbell Cassette Interface to be a microcomputer industry standard. Tarbell Electronics continues research and development to produce new and efficient components to fill hobbyists' changing needs.



AUTORICIC CONTRACTOR CONTRACTOR CONTRACTOR

TARBELL FLOPPY DISC **INTERFACE**

- Plugs directly into your IMSAI or ALTAIR* and handles up to 4 standard single drives in daisychain.
- Operates at standard 250K bits per second on normal disc format capacity of 256K bytes.
- Works with modified CP/M* Operating System and BASIC-E Compiler.
- Hardware includes 4 extra IC slots, built-in phantom bootstrap and on-board crystal clock. Uses WD 1771 LSI Chip.
- Full 6-month warranty and extensive documentation.
- PRICE: Kit \$190 Assembled \$265

TARBELL

BOARD

Model 1010

TARBELL CASSETTE INTERFACE

- Plugs directly into your IMSAI or ALTAIR*
- Fastest transfer rate: 187 (standard) to 540 bytes/second
- Extremely Reliable—Phase encoded (self-clocking)
- 4 Extra Status Lines, 4 Extra Control Lines
- 37-page manual included
- Device Code Selectable by DIP-switch •
- Capable of Generating Kansas City tapes also
- No modification required on audio cassette recorder •
- Complete kit \$120, Assembled \$175, Manual \$4 •
- Full 6 month warranty on kit and assembled units






CP/M with BASIC-E and manuals: \$100

Compatible Disc Drives

Ask about our disc drives priced as low as \$525.



- Gold plated edge pins
- Takes 33 14-pin ICs or
- Mix 40-pin, 18-pin, 16-pin and 14-pin ICs
- Location for 5 volt regulator
- Suitable for solder and wire wrap
- ALTAIR/IMSAI compatible Price: \$28.00

For fast, off the shelf delivery, all Tarbell Electronics products may be purchased from computer store dealers across the country. Or write Tarbell Electronics direct for complete information.

*ALTAIR is a trademark/tradename of MITS, Inc. CP/M is a trademark/tradename of Digital Research

> 20620 South Leapwood Avenue, Suite P Carson, California 90746 (213) 538-4251

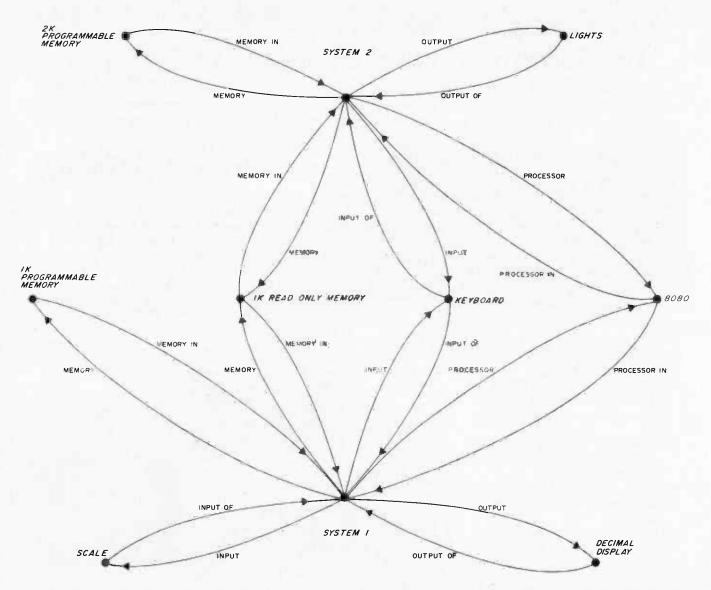


Figure 2: Simple semantic net. This net represents the connections of the components of System 1 and System 2. Each component is represented by a node. The nodes are related to one another through labelled links. Notice that the names chosen for the links and nodes are largely at the discretion of the net designer.

Now, think again about representing a large number of systems in this way. It will take more memory, but it will provide access to items such as scale or 8080. If a hundred systems are represented on sheets of paper, we would probably have an index or table of contents to direct us to the appropriate page to find the outline we seek, thus speeding up the response. I have not forgotten that in many small systems the trade-offs between memory and processing time often are in favor of saving memory space. What is presented here is intended to illustrate the trade-offs, not to make the decisions for the user.

It is easier to see this type of representation when it is presented in graphic form. The representation used in figure 2 is called a semantic net. Each outline is represented by a node and the relationships between nodes are represented by directed labelled arcs. The idea of a semantic net is that nodes are entities and arcs are relations between entities. The net shown in figure 2 is not the way most natural language researchers would represent the information about our two systems. For example, "System 2" is the name of something, it is not the thing itself. An 8080 is a part of the thing whose name is "System 1," and that thing that is called an 8080 has the function of "Processor" in the thing called "System 1." A diagram of representation like this is shown in figure 3. It is more explicit and more correct than the representation of figure 2, but is harder to build, more difficult to interpret, and requires more memory to represent.

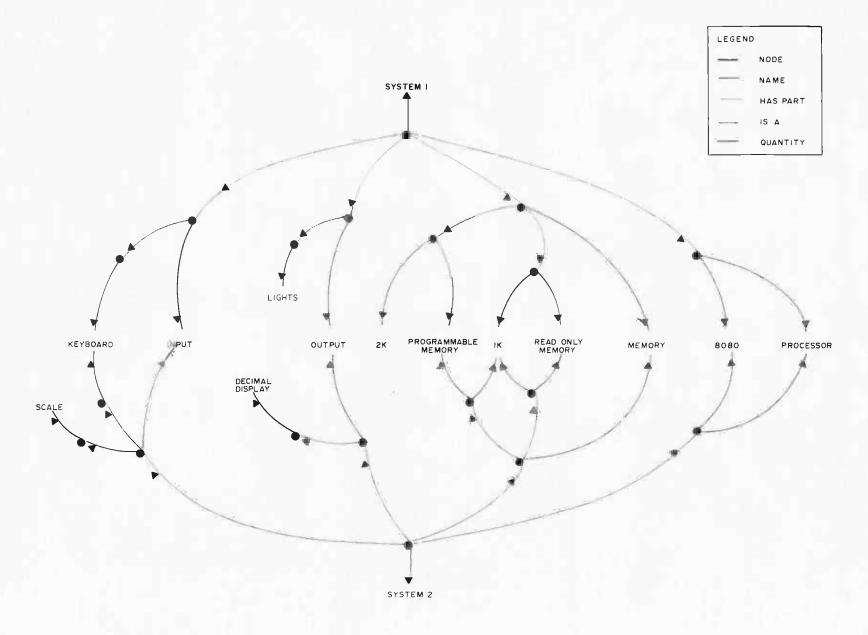
Semantic nets, in whatever form one

TEEN YOUR BONK STATENLI OF FRING COMPUTER SOF

For Homeowners, Businessmen, Engineers, Hobbyists, Doctors, Lawyers, Men and Women

TOPTIONIE	owners, Dusi	nessmen, L	ingineers,	riobbyisit	s, Doctore	, Luwye	0, 10011		
	and in		Vol.	. [Vot. II		Vol. III	Vol. IV	Vol. V
			C,		Binomial	Beam	Billing	Bingo	Andy Cap
	1		Business & Per- (sonal Bookkeep-	Animals Four	Chi-Sq. Coeff	Conv. Filter	Inventory Payroli	Bonds Bull	Baseball Compare
We have been in busine	ss for over nine years b	uilding a reputation	ing Programs	Astronaut	Confidence 1 Confidence 2	Fit Integration 1	Risk Schedule 2	Enterprise Football	Confid 10
for providing a quality p	and the second se	es - NOT what the	Bond	Bagel Bio Cycle	Correlations	Integration 2	Shipping	Funds 1	Descrip Differ
traffic will bear. Our sof	tware is:	N 64 VA	Building Compound	Cannons Checkers	Curve Differences	Intensity Lola	Stocks Switch	Funds 2 Go-Moku	Engine Fourier
			Cyclic	Craps	Dual Plot Exp-Distri	Macro Max. Min.	4	Jack Life	Horse
 Versatile — as most 	programs allow for	multiple modes of	Decision 1 Decision 2	Dogfight Golf	Least Squares	Navaid		Loans	Integers Logic
operation.		1 7 Mil	Depreciation Efficient	Judy Line Up	Paired Plot	Optical Planet		Mazes Poker	Playboy Primes
 Tutorial — as each ; 			Flow	Pony	Plotpts Polynomial Fit	PSD Rand 1		Popul Profits	Probal
contained right in th	n (most have very de	talled instructions	Interest	Roulette Sky Diver	Regression	Rand 2 Solve		Qubic	Quadrac Red Baron
 Comprehensive — as 		program not only	Mortgage	Tank Teach Me	Stat 1 Stat 2	Sphere Trian		Rates Retire	Regression 2 Road Runner
computes Power Spec	and the second se		Optimize Order	Pictures	T-Distribution Unpaired	Stars Track	The state of the second	Savings SBA	Roulette Santa
Inverse-transforms, Win			Pert Tree	A. Newman 7 A. J.F.K.	Variance 1 Variance 2	Triangle Variable		Tic-Tac-Toe	Stat 10
FFT's variable data size		NIS	Rate Return 1	Linus Ms. Santa	XY	Vector			Stat 11 Steel
 Readable — as all of ease in reading.9 	our programs are repr	oduced full size for	Schedule 1	Nixon	APPENDIX A	TO TO	DAM		Top Vary
 Virtually Machine In 	dependent - these p		DE	Noel Noel 1/1E	7.0	Ξ.	TE		Xmas
	outh Basic but are not c		MINT	Peace T T Policeman	TO DAT	· ·	11	~ 5	APPENDIX B
particular system. Just i	n case your Basic migh	t not use one offgur	TREET	Santa's Sleigh	U DAT-	A.,			170
	st in case your Basic m e included an appendix		EAR.	Snoopy Virgin		NO TH			
	prithms for 19 different			La VILLES		Company	panetunta and	annarator fin	noial reports
	make the substitution	A Real Property of the second s	light P	Vol VL S >		unes routines for			
	like to convert your fay other language, the ap		States 1	A	BS rev: 80 Us	Malual	1 Barrow		
will define the stater	ments and their parame	eters as used in our	10-11-1	シャポレー	() was	162	L LUGITE	-	
programs	- DOK	1.11	(1.5)		N.1.3	and the second second		2	340
Inter	and the states	X Con	No En	Vol.VII		igned to challen			
Over 85% of our prog	rams in the first five v	olumes will execut	te in most	CASE AL		at fun for all, offer opponent.	s a unique oppoi	rtunity for begin	ners in need of
8K Basic's with 16K	of free user RAM.	If you only have	4K Basic.	ST N	on For	Doctors and Der	tists alike, a co	molete oatient	billing system
because of its lack of	A DESCRIPTION OF A DESC		and the second se	DI-GOD		ch also permits t			
in Volumes I throug	A REAL PROPERTY OF A REAL PROPER	able, however the	y should	En Lui		rdprocessing for			
execute in only 8K o	A REAL PROPERTY OF A READ REAL PROPERTY OF A REAL P		Contraction (3)	hS/JE/加	dia dia mandri dia	I change from rou			ety of formats.
For those that have s for you or we can w	and the second se		program	U		k utility program	with memory te	sting.	
	nite one to nit your s	pecific freeds.		the state	nees				2.10
page 14 of parts	特别和新科 科	and and the state	ALL COLOR		A formation .				
t more than \$2	\$24.95 Vol 1	- \$24.95	12	S. Cont				150	5.80
t more than the Vol. I	oing Math/	Engineering	XI/T			payers return ite conciles bank sta		ns or standard	
		g/Statistics	241			ances your check nputes real cost		d items: cars. b	ooats, etc.
ne 31, Form 10 Pictures		Statement				nputes depreciat			
ne 31, Form 2, Enter diff	Def.	L - P - C - A			1				
from line 2. Enter of the line and zero, enter Advanced	\$39.95		1. 5-4-5	A	PPENDIX C - FAV	ORITE PROGRAM	A CONVERSION	\$215	
Advanced	d Business	0-15-5		an san an a	A DECK STREET,				3
Billing, Ir	ventory vol. IV	- \$9.95	Adv. Anna samanan				271-	- 80 -	
	nts Genera	al Purpose	TIS		16 of Instri	16. J			5
dical and desirayion				sh (see S	CIENT	IFIC R	ESEA	RCH	
lentists, nurses, Vol. V -	\$9.95 Vol V	1-\$49 95 22	tions 5		O. Box 49				33149
Experime		edger			hone order				¥
Include Program		9 - 23	Total contr		formation				A Ratas
eyeglasses, Vol. VII-	100 cm	24	23). Enter I	nere and In	(See 1.42				
		/III — \$19.95 eowner's	asually of Th	Ad	d \$1.50 per vo	lume handling	, all domesti	shipments s	ent U.P.S,
Professio	and the second se	ams	00 04340	slinsUT exe	cept APO and \$8.00/volum	P.O. Box wh	ich go parce	I post. Fore	ign orders
riogram	riogi		maater charge		llars only. Ent	BT CIT-	(180		
			26	The 26 from	enter M	ro) • [-		-	
			27		VAILABLE A	T MOST CO	MPUTER	STORES	
			BANKAMERICA	RD or anoun	COL TIME DA		00	100	
and the second se			28		aster Charge	and Bank	Americard	accepted.	
	- TOTAL	24917	Ever es	ingit los	an in	31	struction		
-oh a	Our Software	e is copyrig	hted and	may not	be repro	duced or	sold.	5-	
			lign in	one peduci	inter the		30	5	1078 AE
		5-0-	Miscensie	1.00			-	BYTE Ju	ne 1978 45
			a Union	(itemize)					

Figure 3: More complex semantic net. This semantic net represents the same systems as the net in figure 2, but in a more detailed fashion. In this net, each node represents an entity. For example, one of the parts of System 2 is an entity called the MEMORY. It is composed of two parts, the entity called the READ ONLY MEMORY and the entity called the PROGRAMMABLE MEMORY. As in the other semantic net, there is some flexibility in what to call the links and nodes. For example, "IS A" suggests that the 8080 is a member of the category of things called PROCESSORS. One could also say that a READ ONLY MEMORY is a member of a category of things called MEMORY, but in this net, READ ONLY MEMORY is represented as a part of a thing named MEMORY. A fine distinction, but it may be significant when the net is interpreted by a program. Notice that reverse links (ie: NAME OF, PART OF, QUANTITY OF, EXAMPLE OF) are not shown.



prefers, are a flexible and easily accessed way to represent knowledge. They simulate associative memory, as humans seem to have. But how are they represented on a computer? The answer to this comes in three parts:

- 1. Outlines can be represented by lists.
- 2. Lists can be represented on computers.
- 3. The index or table of contents to outlines can be represented as a hashed table.

Nodes can be represented in lists by having alternate elements be arc labels and related nodes. We must first reduce each multiple word node name and arc label to single word names, then just list them as follows:

8080	(Processor-in (System1 System2))
System 1	(Processor (8080) Memory (1 K Read
	only memory, 1 K Programmable
	memory) Output (Lights) Input (Key-
	board))
Keyboard	(Input-of (System1 System2))

Most natural language projects are written in LISP because of its ability to handle list processing better than most other languages. Lists are represented in LISP in the following way: A list is composed of cells. Each cell has two parts, as shown in figure 4a. The two parts are called the CAR and the CDR of the cell. Each entity (node in the semantic net) is represented by a unique cell. A list of words would be represented by a string of cells. The CAR of each cell points to a node cell and the CDR points to the next cell in the string. The CDR of the last word has an end of list marker in it. A list of words ("The power surge exploded my 8080 chip") is shown in figure 4b.

A list can be represented within another list by having a CAR point to the first element of the inside list, instead of pointing to a node cell. A list within a list (My power supply (a home brew affair) was not protected) is shown in figure 4c.

The index table for finding node names is provided automatically in LISP. The table is called the OBLIST or OBARRAY and the lists are called PROPERTY LISTS. If you do not happen to have LISP, the index table can be built as a hashed table of node cells with associated pointers to the property list associated with that name. A diagram representative of the whole configuration is shown in figure 5.

If the cell is a node cell, the CAR points to a location where the name of the cell (the character string) is held. The CDR points to another cell which is the beginning of the property list of the node. In cells that are not node cells, CARs and CDRs are both just addresses that point to other cells. (One exception is the cells that represent the relationships between nodes. These will also be on the OBLIST as "node cells," but their CDRs will contain end of list markers instead of pointers to property lists.) In LISP, a special bit is set to designate whether a cell is a node cell (called an ATOM in LISP) or just a regular cell. The amount of memory that needs to be addressed by the CAR and CDR of each cell determines the number of bytes that each cell must be composed of.

Associating Words with Ideas

The process of understanding natural languages certainly has something to do with

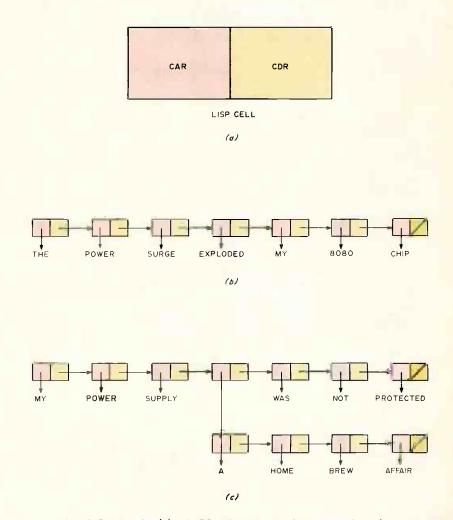


Figure 4: LISP cells. In (a) a LISP cell is shown. In an actual implementation there may be some additional bits in the CAR and CDR to carry information about how the cell is used (whether it is an atom, for instance). In (b) the list of words (THE POWER SURGE EXPLODED MY 8080 CHIP) is shown as a string of cells. The pointers that point to the words are actually pointing to the cells that represent those words (see figure 5). In (c) the cell representation of an embedded list is shown. The list is (MY POWER SUPPLY (A HOME BREW AFFAIR) WAS NOT PROTECTED). associating words with ideas. It should be stressed from the beginning, however, that when humans understand something it is a process that uses much more than just word definitions. The process of understanding in humans involves interpreting the words they hear or see with the various meanings for those words, all viewed in the context of the current conversation, the environment of the conversationalists, and other factors. For example, the sentence, "I'll take a

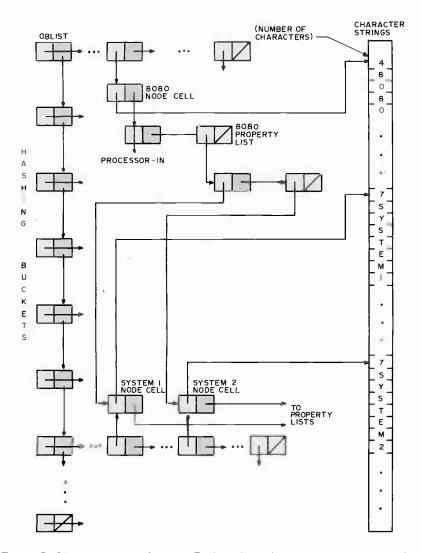


Figure 5: Representation of atoms. Each node in the system is represented by a unique cell, here called a node cell. In this figure the node cells for three nodes are shown, for 8080, SYSTEM1, and SYSTEM2. The CAR of each node cell points to a place in memory where the character string of the name of the cell is stored. The CDR of each node cell points to the property list of the node. The property list of the 8080 node is shown. The pointers to words shown in figure 4 are actually pointers to the node cells of the words. All node cells are chained together by the OBLIST. The character string names of the nodes are stored in a part of memory that has not been divided into cells. The CARs of the node cells point to an address that specifies the number of the characters that follow that are included in the character string of the name of the node. Links have cells on the OBLIST, just as nodes do. The only difference is that links do not need property lists. The pointer to Processor-in would actually be a pointer to the cell that represents Processor-in.

pancake," can be assumed to mean very different things depending on whether it is heard in Uncle John's Pancake House, or in a store that sells fans for relay racks (a pancake fan), or if it is said at a cosmetic counter (pancake makeup). The various conflicting meanings of "pancake" do not even occur to the people in question. A waitress would be unique indeed if she asked her customer if she preferred the pancake on a plate or on her face!

The problem of multiple meanings, contexts and other details of understanding will be ignored for the time being. In a small system there are limits to what can be done linguistically (in this respect, all contemporary systems seem small!). But a step toward natural language can be taken, however small. The goal we will assume is that an inexperienced user will be able to address the natural language processor in language that the user is most fluent in, and that the language processor will respond in a manner that the user finds appropriate.

We will be considering a situation in which natural language is being used as an interface language between a user and either procedures or data in a computer. The user types a sentence and the computer interprets the sentence and does what it is understood (by the computer) to mean. For example, say the computer holds a data base about various microprocessor systems like the one that was described above. The user asks questions about the systems and the computer provides answers.

Keywords

The simplest method of interpreting a sentence is to look for particular words, called keywords. If a keyword is found, a response is output. For our system, a useful set of keywords would be the names of all the nodes in the semantic net. For a response the system could print the property list which represents how that node is related to other nodes in the net. For example:

User: Tell me all about system 1 Computer: System 1 Processor 8080 Memory 1 K Read only memory 1 K Programmable memory Output Lights Input Keyboard User: What information do you have on lights Computer: Lights Output-of System 1

These responses would be quite appropriate



A new component product line of over 260 items developed for the independent dealer. Guaranteed nationally advertised products. Complete JIM-PAK program includes national advertising, direct mail programs, store display racks, stock rotation plan and return policy. For dealer information, write or call JIM-PAK, 1021 Howard Avenue, San Carlos, CA 94070 (415) 592-8097.

SEE YOUR LOCAL Jim pak DEAL ER TODAY

ALABAMA		ILLINOIS
Mobile L.	afayette Radio Electronics	Evanston
ALASKA		Evanston
	lectronics Corp. of Alaska	Groveland
ARIZONA		Mount Prospe
Fountain Hills	P & C Communications	Oak Park
Tempe	Computerworld Inc.	Schaumburg
Yuma	Yuma Electronics	INDIANA
CALIFORNIA	ruma ciectionica	East Chicago
	Earl's Hobby Shop	Hammond
Bellflower	Al Lasher Electronics	IOWA
Berkeley		
Buena Park	SJ Electronics	Indianola
Fontana	Fontana Electronics	KANSAS
Fullerton	Orvac Electronics Inc.	Wichita
Long Beach	Scott Radio Supply	KENTUCKY
Mission Viejo	Tower Electronics Corp.	Lexington
Monterey	Zackit	LOUISIANA
Oceanside	Electronic Center	Baton Rouge
Oxnard	Dow Radio Inc.	MARYLAND
Palo Alto	Zack Electronics	Baltimore
Pasadena	Dow Radio Inc.	Baltimore
Sacramento	The Radio Place	Lavale
	Zackit	Rockville
Sacramento	J & H Outlet Store	Towson
San Carlos		Towson
	io Shack A.S.C. Mira Mesa	MASSACHUSE
San Fernando	San Fernando Electronics	
San Francisco	Zack Electronics	Medford
San Jose	Ouement Electronics	North Adams
San Luis Obispo	Mid-State Electronics	Waltham
Santa Cruz	Santa Cruz Electronics	MICHIGAN
Santa Monica	Mission Control	Flint
Sunnyvale	Sunnyvale Electronics	Grand Rapids
Valleio	Zackit	Lansing
	Syte Shop Computer Store	Mt. Clemens
CANADA	,, to 0	MINNESOTA
Alberta (Calgary)	The Computer Shop	Duluth
Montreal (Quebec)	Wang's Microcenter	Eagan
Ontario (Willowdale)	Home Computer Centre	MISSOURI
COLORADO	nome computer centre	El Dorado Sp
	0 0 5	Parkville C
Aurora	Com Co Electronics	
Steamboat Springs	Norm's TV & Electronics	MONTANA
CONNECTICUT		Billings
Bridgeport	Bridgeport Computer	NEBRASKA
FLORIDA		Lincoln
Ft. Lauderdale	Computers For You	Omaha
	aland Specialty Electronics	NEVADA
Orlando Altair Co	mputer Center of Orlando	Las Vegas
Tampa	AMF Electronics	NEW JERSEY
Tampa	Microcomputer Systems	Bayville
FRANCE		Cherry Hill
Paris	Computer Boutique	Hoboken
GEORGIA		Pompton Lak
Atlanta	Atlanta Computer Mart	,
HAWAII	Abanta Computer mart	Ramsey
	Delcoms Hawaii	NEW YORK
Aiea		
Honolulu	Integrated Circuit Supply	Albany
IDAHO		New York
Idaho Falls	Audiotronics	Troy
		White Plains

Tri-State Electronics Itty Bitty Machine Co. Moyer Electronics Tri-State Electronics Spectronics Data Domain burg Acro Electronics Ovantum Computer Works cage nd Electronix Limited Amateur Radio Equipment Co. Radio-Electronic Equipment Co. Davis Electronics Supply ND Со puter Workshop of Baltimore Everything Electronic J & M Electronics Computer Workshop Baynesville Electro Computers, Etc. USETTS Tufts Electronics dams Electronics Supply Center Computer Mart Inc. Hobby Electronic Center Micro Computer World Fulton Radio Supply The Computer Store Rapids nens TA Northwest Radio of Duluth Computer Room Inc. Beckman Electronics Workshop of Kansas City do Springs e Compu Conley Radio Supply Altair Computer Center Omaha Computer Store as SEY A.R.S. Communications Services Hill Computer Emporium Hoboken Computer Works n Lakes Computer Corner of New Jersey Typetronic Computer Store rk

Century 23 Springfield Rellevu

Fort Orange Electronics Computer Mart of New York Trojan Electronics The Computer Corner

NORTH CAROLINA Durha Futureworld Greensboro Byte Shop of Greensboro Byte Shop of Raleigh Raleigh OHIO Bucyrus Cincinna Mead Electronics Digital Design Altair Computer Center Universal Amateur Radio Hosfelt Electronics nati Dayton Reynoldsburg Steubenville OKLAHOMA Guymon Oklahoma City Sound Service Bits, Bytes & Micros OREGON Altair Computer Center Beaverton Coos Bay lerrick Electronics Miller Electronics Computer Pathways PANAMA Panama City PENNSYLVANIA Sonitel, S.A. Microcomputer Systems Inc. Hershey Murraysville Computer Workshop of Pittsburgh RHODE ISLAND Cranston Pawtucket SINGAPORE SOUTH CAROLINA Jabbour Electronics City Jabbour Electronics City Intertrade (PTE) Ltd. Technical Services Inc. No. Charle TENNESSEE Masstronics Byte Shop of Knoxville Rose & Spencer Electronics Computer Denn Clarksville Knoxville Memphis Oak Ridge TEXAS Amarillo Dallas Computer Encounters Inc CompuShop Altair Computer Center Interactive Computers terman Electronics Supply Houston Houston San Antonia UTAH VIRGINIA Alexandria Alexandria Charlottesville Richmond Alpine Electronic Supply Co. Computer Hardware Store Computers Plus Lafayette Electronics Computers-To-Go Computer Workshop of North Virginia Heathkit Electronics Center

Virginia Beach WASHINGTON Altair Computer Center Longview Pasco Seattle Seattle Progress Electronics Riverview Electronics Empire Electronics Spokane WEST VIRGINIA Personal Computers

Morgan tov Morgan tov

The Computer Corner Electro Distributing Co.

C-Con

for the questions asked. Major improvements can be had by a few simple changes, however. First, what would happen to "Tell me what you know about keyboards"? The language processor would not recognize keyboards as the same as "keyboard", so no information would be found. The easiest way around this problem is to strip the Ss off all the node names when building the semantic net, then strip them off all the words input by the user. However, this procedure runs into problems for words that end in S, like "process". Another problem is words ending in "es", like "processes". Actually, there are algorithms for analyzing word endings that correctly reduce words to their roots for nearly all the special cases like these.

The whole problem of word endings can be avoided by using a universal character. A universal character is one that matches all other characters. If # were a universal character, the node names could be written as "light#" and "process#". These would match "light" and "lights", "process" and "processes". Tricks like this can help, but may produce problems by also matching "lightning" and "lighter", "processor" and "processing". Therefore, universal characters must be used with care.

Another improvement deals with nodes that have multiple word names. A user would probably ask about "system 1" instead of "system1". Multiple word names can be handled by more property lists, one for each first word in multiple word names. These property lists would contain a list of the words of the multiple word name, followed by the corresponding node name in the semantic net. For example, system1 and system2 could be referred to by:

System (Mult-wrd-names ((1) System1 (One) System1 (2) System2)).

This property list signals the language processor that "system 1", "system one" and "system1" are all to be interpreted as "system1". Also, "system 2" means the same as "system2".

The same mechanism can be used to allow synonyms. System 1 may be affectionately known as the "Bit Byter", "Old Smokey" (for its power supply problems), or "Zapper". These names can be interpreted as the same as "system1" with the following property lists:

Bit (mult-wrd-names ((Byter) System1)) Old (Mult-wrd-names ((Smokey) System1)) Zapper (Mult-wrd-names (() System1)). Just as universal characters can be used, universal words and phrases can simplify specifying a large set of synonyms. For example, the multiple word name (President # Washington) would match all phrases that begin with "President" and end with "Washington". This would match (President Washington), (President George Washington), (President G Washington and also (President Ford never met George Washington).

A relevant question is: What good is putting the keyword in the middle of a sentence? Why not just have the user type keywords and forget about the rest of the sentence? There probably are few if any good reasons for trying to create an illusion of natural language understanding in this way other than that it is a fun trick.

Nodes and Links

The keyword approach to natural language processing is imprecise, and so it is prone to many errors and misinterpretations. There is an approach that is somewhat more precise, and allows correct interpretation of much more complex sentences without being much more complicated. This method involves identifying both node names and link names from the semantic net, then combining them to print only the parts of the semantic net desired by the user. The link names in our example are processor, memory, input, output, processor in, memory in, input of, and output of. There will usually be many fewer link names than node names. A user's sentence is processed by collecting node names, then link names, as in:

Give me the Old Smokey processor and output.

Using a previously mentioned definition this is seen by the processor as:

xxx xxx xxx system1 processor xxx output (node) (link) (link)

to which the appropriate response is:

System 1 Processor 8080 Output Lights.

The response is formed by searching the property list of the node mentioned for each link named. Then the node name, the link name, and the names of the nodes pointed to by the link are printed in outline format.

If link names are found to the left of node names in the sentence, the inverse link

ARTEC CRAFTSMANSHIP HAS CREATED

The First Truly Silent Motherboard

Noise in your bus lines means errors in your programs. The Artec shielded Motherboard totally eliminates noise.

At 4MHz, the Artec shielded Motherboard is free from spurious noise. No ringing in your bus lines. No errors in your programs.

This Motherboard offers you engineering and craftsmanship never before available in the small computer field. Outstanding as either a replacement for your present Motherboard or as the heart of a new system. Consider these features:

- 1/eth inch thick—more than twice as thick as most Motherboards.
- Totally shielded—all holes plated through; full bus terminations.
- Fits easily into any standard chassis.
- Masterite edge connectors—the finest quality connectors available.
- Reflowed solder circuitry.
- No soldering required.
- Designed for the S-100 bus.

The Motherboard price is: \$150(KIT) \$190(ASSEMBLED)

Five years of experience in every card

For five years, Artec has worked hard to develop a complete line of custom, prototype and off-the-shelf printed circuit boards. And in five years of tough industrial use, Artec boards have proven themselves among the most reliable boards available anywhere.

NEW! DEC[®] and Heath Compatible LSI Boards

The new Artec WW11 lets you adapt or add onto your DEC LSI-11 or Heathkit LSI mini-

computer. Can accommodate 14 and 16 pin DIPs plus all necessary passive components.

FULL CARD \$75 (10.45" x 8.4") HALF CARD \$35 (5.225" x 8.4")



Trademark of Digital Equipment Corporation

Order today!

Put an Artec board to work for you. Use your Mastercharge or Visa. Or just send along a money order. We can accept only U.S. currency. Please include \$3 handling on all orders. California residents add 6% sales tax.

ADAAAAA

— Shielded Motherboard	Full WW11 Card	—— Half WW11 Card
□ I've enclosed a mor	ney order for \$	
□ Mastercharge □ V	/isa (number)	(exp. date)
Name		
Address		
City State Calif. Res. add 6% sales tax. computer club members. (Ple		

ARTEC ELECTRONICS, INC. Artec Electronics, Inc. •605 Old County Rd. • San Carlos, CA 94070 (415) 592-2740

Circle 20 on inquiry card.

names must be substituted. For example,

What are the input of and processor in system 2

is seen as:

xxxxx xxx xxx input-of xxx processor-in system2 (link) (link) (node).

The reverse links are used, and the sentence is reinterpreted as:

system2 input processor.

The property list of system2 is checked for input and processor links and the following is printed:

System2 Input Scale Keyboard Processor

8080.

This process is diagrammed in figure 6. This technique will allow quite complicated sentences to be interpreted if synonyms are chosen judiciously for nodes and links. Users on a natural language processing system tend to use very short and incomplete sentences if they can, which is also allowed with this system.

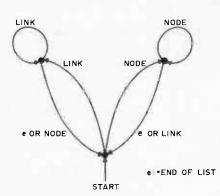


Figure 6: Node and link interpretation. This simplified method of interpreting which nodes and links mentioned in a sentence should be associated will often assume the proper interpretation to the input sentence. However, node and link names and synonyms must be chosen with care. A more successful method requires greater attention to words other than those in node and link names, particularly conjunctions, prepositions and relative pronouns.

Conclusions

There is naturally a lot that keyword based systems cannot do that humans can. For instance, keyword systems cannot understand pronouns, or when to use different word meanings (like pancake). Humans have little trouble using these. The difference is, of course, in all the information that keyword systems throw out when they disregard all words that are not keywords. Also, words carry with them more than just a definition. Most words say things about the words that are surrounding them. The word "the" says that the word to its right is either a noun or a noun modifier. In the system described above, the keyword "input of" tells us that either some kind of input device has preceded this phrase in the sentence, or a reference to a system will follow it ("what is the input of system 2"), or both ("a keyboard is input of system 2").

Natural language research today has moved far beyond the realm of keyword analysis to use not only knowledge about words, but knowledge about the things and events that the words refer to, and knowledge about the way text and conversations are structured. In a data base like the microcomputer data base used here, the system would retain information about the components that every system would probably have, the probable uses of systems, more detailed information about each of the components, and so on. The information that a human uses when discussing microcomputers would be collected and added to the knowledge base to be used when the computer is discussing microcomputers. This information is grouped into collections and the collections are associated with the concepts they describe.

It is nearly impossible to discuss how well such a system can work. We do not yet have any kind of scale for measuring natural language performance if it falls into the subhuman range. The only really useful measure is whether or not it does what it is supposed to. Unfortunately, that too is difficult to ascertain. I have implemented a system like the link and node system described here, but it was quite a bit more complex. It attempted to account for every word in the sentence in order to

At ast.

n

Finally, the macro maker of computer printers has gone micro. With a high-speed, desk-top, non-impact printer complete with parallel interface (Model P-1) that's perfect for the home, hobby and small business user. A complete 80-column printer for less than \$600.

CENTRONICS Microprinter-P1

PAPER

POWER

ON

SELECT

E OF

PAPER

The new Centronics microprinter is big on performance. It prints clean, clear dot matrix characters at a rate of 150 lines per minute. Yet it's quiet, compact, comes fully warranted and is backed by Centronics' worldwide service. It's even available in a serial interface version (Model S-1) for remote applications.

Of course, buying your small systems printer from the industry's leading producer of printers is simply a better buy. You get the security, support and systems flexibility only Centronics can bring. Plus the targeted technology that brings out the best in any computer. So when you think small printers, think big. Think Centronics. For more information, just clip and mail the coupon below.


TILLECTIC IN THE FEBRUARY FOR This model features Centronics standard 7 bit RSCII, parallel interface.

und as the part the sais ter


h

Centronics Data Computer (Hudson, NH 03051	Corp.
Gentlemen: Tell me more al microprinters.	bout your new
Name	
Address	
Town	
StateZip	
	B-6-78


CENTRONICS® PRINTERS Simply Better



88-MODEM: A complete serial I/O port and an Originate/Answer MODEM on an S100 bus compatible board. The 88-MODEM features automatic auto-dialer (not software timed), operates at any software selected baud rate between 66 and 600 baud, has separate 8-pole transmit and receive active filters, and all functions are software selected. The 88-MODEM provides communication to -58 dbm and is intended for use with either a CBS (1001D) or CBT Data Access Arrangement for connection to the telephone system. The kit price is \$245.00.



88-UFC UNIVERSAL FREQUENCY COUNTER: The 88-UFC is an S100 compatible frequency and period measurement module. The 88-UFC has four software selected inputs. Frequency measurement to above 600MHz and period measurement to 1/10th microsecond are standard. The counter provides nine digits of readout and is priced at \$179.00 in kit form.



88-SPM CLOCK MODULE: The 88-SPM provides a time of day clock and an independent realtime clock on one S100 compatible module. Provisions are included for battery backup so Ihe 88-SPM can maintain the time during power-off conditions. \$96.00 kit

1001D (Type CBT) Data Access Arrangement 88-RCB 16 Channel Relay Control Board Kit MCTK Morse Code Trainer/Kever Kit	\$125.00 \$179.00 29.00
TSM Temperature Sensing Module Kit DAC-8 8-Bit Digital to Analog Converter Kit	24.00 19.00
88-TCXO Temperature Compensated Crystal Oscillator for 88-UFC 88-XTAL Crystal Timebase option for 88-SPM	145.00 25.00
TERMS: Payment with order shipped prepaid, add	ed for COD, Master Charge accepted

prevent misinterpretations. It handled pronouns fairly successfully and was good at identifying items by their description. It responded to the user in full sentences and in outline form. It also required a large system to run on, primarily because it had a fairly large data base. With all this, it still usually took a new user several examples before he could communicate with the system in a useful way.

With this experience, what do I think natural language systems can do on small systems? The question is vague, so the answer is vague: a little bit, but not too much. That not-very-helpful answer means that one must decide why he or she wants a natural language processor, then consider the techniques described in this article to decide if they will meet his or her needs. These techniques must then be compared to nonnatural language techniques.

The benefit of the language understanding techniques described here is primarily based on the power of the semantic net representation. Semantic nets have one advantage over other representations in that concepts are associated in a way similar to the way they seem to be associated in human memory. An important aspect of using natural language as an interaction language between humans and computers is that, if it works, it allows the user to state his requests in the same way that he thinks about his requests. A user using natural language to interact with a computer is manipulating an enormous amount of information in his or her mind, encoding a small part of that knowledge into the words of the conversation, assuming that the listener (the computer) can use these few words to manipulate its large information structures. On a small system, the information structures that the computer has to manipulate can not be nearly as large as the human's. The words of the conversation can be associated with ideas, but not on the lavish scale of association available to humans. Finally, most of the words of the conversation are thrown away using the techniques that a small system can support. What natural language processing can be done on small systems? Not enough to be able to compare it to natural language processing in humans, but perhaps enough to allow a user to learn to communicate effectively with the computer in a way that is close to the way the human brain thinks: through associations and descriptions.

Circle 185 on inquiry card.



Formerly SELECTERM The SELECTRIC II PrinterYou Can Trust.

You may have considered a Selectric II as ideal for your application but have been skeptical about reconditioned units and kits.

Set your skepticism aside with the SELECTRA-TERM. Because it's brand new, and fully assembled and tested before you take delivery. We convert factory new IBM Selectrics and test them non-stop for up to 24 hours before shipping. And our factory applique' has been approved for use with all computers. So you receive IBM's factory warranty, and yearly service agreements for the typewriter are available. In addition, we offer full warranty protection on the electronics conversion.

The SELECTRA-TERM may be connected to your computer within minutes of taking it out of the carton.

It's that easy! And that reliable!

Interface evailable for direct c Apple II, Hea

THE BEST SELECTRIC II* PRINTER GOING For **Any** Computer

FEATURES

 Complete ASCII character set in standard element.

anaction to RS 80.

- Full upper/lower case alphanumeric character set and keyboard.
- Tab command, index (vertical tab), backspace, bell-all under computer control
- Parallel interface, standard.

ALL ELECTRONICS INCLUDED

 Power supply, electronics and cable sets included to permit immediate connection to the parallel port of any computer, at standard TTL level

SOFTWARE

All necessary conversion software in PROM to handle ASCII input directly.

PRINTER or TYPEWRITER

 May be used as a standard typewriter when not in use with your computer.

OPTIONS

- Dual pitch
- Correction feature
- Tractor feed platen

\$125.00

\$125.00

\$250.00

\$ 50.00

\$195.00

- Noise reduction feature
- RS-232 interface
- Export models available

PRICE and DELIVERY

- Assembled and tested \$1,750
- Available from dealers nationwide
- Delivery 3 to 4 weeks from receipt
- of order Quantity delivery to OEMs within 30 days

micro computer devices inc.



*Registered trademark of IBM Corp.

Circle 208 on inquiry card.

"Innovators to the Microcomputer Industry

Give an Ear to Your Computer

A Speech

Recognition Primer

for

Computer Experimenters

Bill Georgiou Dept of EE California State University Sacramento CA 95819

You pick up the phone and slowly and clearly you pronounce into the microphone: "Number one two one three five five five one two one two verify." You listen as out of the earpiece an awkward but quite intelligible voice repeats what you just have said. Then you say "Dial number." The sounds of dialing follow, then a ringing in the distance and you find yourself talking to the directory assistance operator in Los Angeles. A sequel to 2001 with personal HALs? Not quite. Just plain old 1977 reality. A couple of cards in your computer and some programming can do it. Speech recognition and voice control have come a long way from the "Open Sesame!" of the Arabian tales. Its technical foundations were laid in the 1950s and 1960s. The microprocessor revolution has brought it within the reach of any computer experimenter, opening up a fascinating frontier of voice control and spoken communication between human and machine.

In the following pages I will try to give you an introduction to speech processing and pattern recognition. To demonstrate the principles involved, we will go into some details of the workings of a speech recognizer suitable for a small personal computer. I hope the material to be presented will be enough to give you an idea of what speech recognition is, how it is done and what are its present limitations. It is left to the reader to get excited, read the literature to find more about speech recognition and then buy, borrow or build a recognizer and start using it imaginatively.

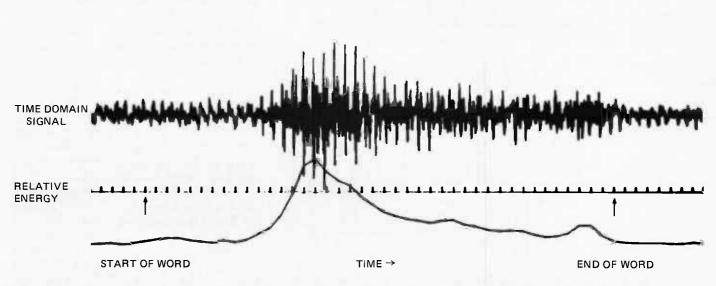


Figure 1: A time domain voice waveform and its energy. The top trace is the time domain signal for the word "three." The bottom trace is the energy in the above signal computed every 10 ms. Note that the signal before and after the word (arrows mark the beginning and end of the word) is not zero. This is due to background noise picked up by the microphone, in this case computer cooling fans and air conditioning noise.

The Speech Signal

If we connect a microphone to an oscilloscope and then speak into it, we will get a jittery trace similar to the one shown in figure 1. The vertical axis represents voltage, the output of the microphone. The horizontal axis is time and for this reason such a representation of speech is called a "time domain" representation.

You may ask can we use a time domain representation for speech recognition? It would be nice if we could because it is so easy to get; all we need is a microphone. The voltage in the output leads of the mike is, by definition, the time domain signal. Of course we would like to input this signal into our computer. Since it is an analog signal and our computer is a digital machine we will need an analog to digital converter (ADC). The analog to digital converter gives a binary number that corresponds to the amplitude of the signal at the particular time when the measurement is made. This process is called sampling. If we take and store equally spaced samples often enough so that the signal does not change very much between samples we will have a fairly accurate representation of the time domain signal in our computer's memory. Figure 2 shows such a situation, in which an arbitrary input waveform is sampled over some time interval, and the results of conversion

are stored as values in successive memory locations.

It has been mathematically proven (the sampling theorem) that if we are to have an accurate representation of the signal, the sampling frequency should be at least twice the highest frequency in the signal. It is then called the Nyquist frequency and it is the lowest usable sampling frequency. One could sample at higher than Nyquist frequency but this would not give a more accurate representation of the signal. Instead there would be a lot more data words to deal with, an unwelcome situation. If we try to apply the Nyquist theorem to speech we are faced with the question: what is the highest frequency in speech? Well, for high fidelity sound a bandwidth of 20 to 20,000 Hz is necessary. This means that speech has frequencies up to this limit, perhaps even higher. On the other hand, telephone speech is band limited to 3200 Hz and it is still quite intelligible. Since in speech recognition we are interested in what has been said rather than the quality of the sound, if we limit the signal using a filter with a cutoff at 3200 Hz we will retain the information needed for recognition. Then we can use Nyquist's theorem to get a practical sampling rate since we will know that the highest frequency in the signal is 3200 Hz, due to the filter. Sampling at twice that frequency we will get 6400 samples

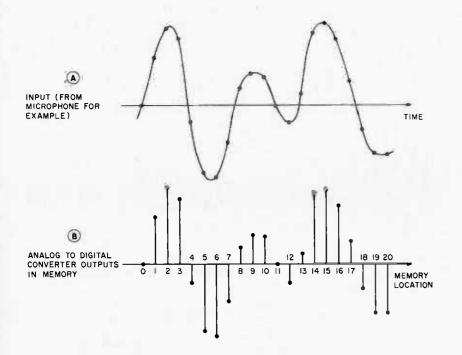


Figure 2: Sampling in the time domain. Waveform A is a time domain signal. If we sample it at equally spaced intervals we will retain the amplitude of the waveform at the dotted points and the signal will be zero between these points, as shown in waveform B. Although A and B look very different, if the sampling is done with a frequency higher than the Nyquist frequency (see text), both signals will contain exactly the same information.

per second of speech. Assuming our word length is eight bits which is about the minimum usable for speech and that the average word duration is about half a second, we will need 3.2 K bytes of memory space per word. If we had a 20 word vocabulary and we wished to store each word in main memory once to be used as reference, we would run out of memory space in any micro and most minis.

Using the time domain signal is out of the question because of the huge amounts of memory required to store it. This is not the only disadvantage of the time domain signal. Assuming we had enough memory to store the data, processing it would take too much processor time because every operation we would perform on the data would have to be performed to such a great number of data points. Real time operation (processing the signal as it occurs such that there is no appreciable time lag between the moment the signal ends and the time the recognizer decides which word has been said) would be out of the question. Yet real time operation is highly desirable in most situations in speech recognition. Another basic disadvantage of the time domain signal is its variability between different pronunciations of the same word. People do not repeat words exactly the same, down to the minute

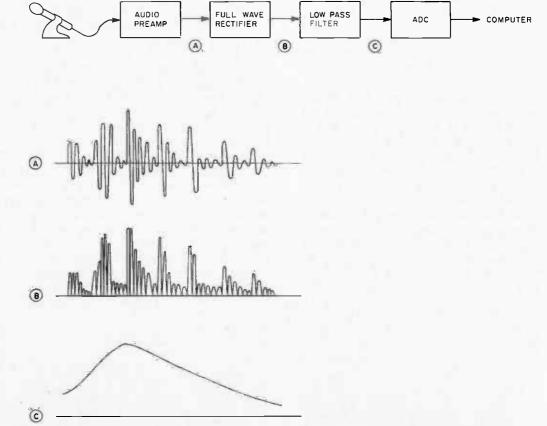


Figure 3: Rectifying the microphone signal at A we obtain signal B which contains a slowly varying DC component proportional to the volume of the signal and various high frequency components due to the formants. The low pass filter separates these and the analog to digital converter (ADC) the volume sees only signal.


A BIT OF Everything

_____The Best of Creative Computing Volume I

_____The Best of Creative Computing Volume II. Culled from pages of Creative Computing Magazine, these two volumes provide fiction, fun, foolishness, and plenty of nuts and bolts commentary and programming information for anyone curious or serious about the wonderful world of personal computing. \$8.95 per volume.



_____Structured Programming in APL by Dennis P Geller and Daniel P Freedman "....Our approach is to present the fundamentals of structured programming in APL. Students may go on from here to learn to write faster program or more compact programs, or more aesthetic programs; this we hope is where they learn to write working programs." From the Preface. \$9.95.



APL-An Interactive Approach Second Edition, Revised, by Gilman and Rose. Here's an excellent way to introduce yourself to the APL language. APL is rapidly becoming one of the most popular high level languages in the computer field because of its clarity and conciseness. Gilman and Rose have extensively updated their popular book to include the latest information about the language and the various forms of it which are now in use. Since the examples are all carefully spelled out, APL-An Interactive Approach is particularly recommended for those who do not have access to an APL terminal. Answers to all problems are included. \$13.00.



How to Program Microcomputers by William Barden, Jr. Here is a guide to assembly language programming of the Intel 8080, Motorola MC6800, and MOS Technology MCS6502 microprocessors. It is written especially for beginning programmers with hobbyist microcomputers based on one of these three chips. The topics covered range from data manipulations at the bit level up to handling of tables and lists and from simple adds and subtracts up to floating point operations. \$8.95.





Bar Code Loader by Ken Budnick is the key that unlocks the door to PaperbyteTM Software Books. Included in this publication is a brief history of bar codes, a look at the PaperbyteTM Bar Code format including flowcharts, and a general bar code loader algorithm. Well documented programs with complete implementation and checkout procedures are included for 6800, 6502 and 8080/Z-80 based systems. Individuals with computers based on these processors can use the software directly. Individuals with other processors can use the provided functional specifications and detail examples to create equivalent programs. \$2.00.

DIAL YOUR BANK CARD ORDERS ON THE BITS TOLL FREE HOT LINE: 1-800-258-5477. In New Hampshire, call: 924-3355.

Name	Total for all books checked	\$
Address	Postage, \$.75 per book for books	\$
City State Zip Code	Outside U.S. \$1.00 per book forbooks	\$
Signature	Grand Total	\$
You may photocopy this page if you wish to keep your BYTE intact.	Prices shown are subject to change w	vithout notice.

details of amplitude. Quite the contrary; there is a tremendous amount of variation in the time domain signal even for the same person within several consecutive pronunciations of the same word.

In speech recognition we would like to transform the time domain signal into some other signal or representation with low data rate and which remains more or less invariant as long as the same word is pronounced. This is easier said than done. If we try to reduce the data rate we run the risk of throwing away important information. For example suppose that before going into the analog to digital converter we rectify the signal, then process it with a low pass filter. A block diagram of this operation is shown in figure 3 together with the resulting waveforms. Such an operation will extract the envelope (c) of the signal. The highest frequency of interest in the envelope is only about 50 Hz. This is due to constraints imposed by the mechanism that produces speech. We can thus set the low pass filter to 50 Hz and sample at 100 Hz, the Nyquist frequency. That gives us a very

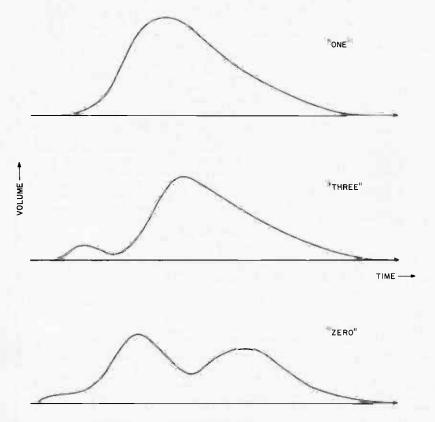


Figure 4: Amplitude envelopes of the words "one," "three," "zero." Note that "one" has one hump while "three" has two. The smaller one corresponds to "th" and the larger one to "ee." In "zero," "z" is the low amplitude area in the beginning. The dip corresponds to "r" and the humps to "e" and "o." Vowels always have high amplitude because they are produced with the mouth open and with strong excitation.

reasonable data rate, 100 words per second and well within the capabilities of all machines.

Yet, if we try to build a recognizer using only this information we would get very poor performance. The reason is that we have thrown away a lot if not most of the information in the speech wave in the process of rectification. The information that remains is guite variable between different pronunciations of the same word, further degrading recognition. But it is not totally useless. If we select a vocabulary of a few words carefully so their envelopes have distinct characteristics we may get usable performance out of a very simple recognizer. We could select for example the words "one," "three," "zero." Typical envelopes for those words are shown in figure 4. We note that the envelope for "one" consists of one hump. "Zero" has two humps and "three" has one main hump preceded by a small peak that corresponds to the sound "th." Based on these observations we can write a simple program that would examine the input data and decide which one of the three words has been said.

Feature Extraction

The process of extracting a set of slowly varying parameters that represent a word is called feature extraction. It has two objectives: First, as we have seen, it tries to reduce the amount of data necessary to process for recognition. This is a very important consideration for any practical implementation. Second (and extremely important), the features extracted must contain the relevant information in the signal. The speech signal conveys a lot of information about the sex, age, regional origin and emotional state of the speaker. Also it contains a lot of technical information incidental to speech production such as phasing and power spectra of the glottal pulses. All this information is related but not relevant to the meaning of the word pronounced. Ideally the features will contain as little as possible of this extraneous information.

A good feature extraction scheme will reduce the data rate in the recognizer by throwing away all the unnecessary information and retaining the information useful to the recognizer. The information pertaining to the meaning conveyed by speech is estimated to be from 15 to 30 bits per second, or about three orders of magnitude less than the data rate of the unprocessed speech signal. Practical feature extractors are not even close to the theoretical data

meet Max

Now you can buy a complete operational keyboard with full ASCII code capabilities, built to commercial standards, yet priced for the personal user who needs only one. This is not a surplus unit or a manufacturer's overrun, it's a new board designed specifically for the personal computer user.

MAX is MOS/LSI encoded, and includes all 128 ASCII characters, two-key rollover protection and two non-encoded keys with relegendable keytops for user assignment. Everything you need to start entering data immediately.

Individual keys for CARRIAGE RETURN, LINE FEED and ESCAPE are provided to give you these important functions without multiple key closures. A low-cost MAX option kit (Part No. 620002) lets you add four CURSOR keys and a HOME key if you need those functions. Coding is already provided.

MAX low-profile switches have gold contacts with wiping action for long life and reliability, and plunger action that is smooth and precise.

Maxi-Switch is a leading supplier of keyboard products to the data terminal industry, and MAX comes from a fine family. Get the full story on the new MAX keyboard for personal computing.

MAX is sold only through authorized dealers such as Century Marketing. To order your MAX, use the coupon supplied.

Send to: Century Marketing P.O. Box 35192 Edina, MN 55435	
Enclosed is \$69.95 (plus \$5.00 shipping and handling) per MAX keyboard. (For Cursor Kit, add \$3.95.) Please send	
MAX keyboards to	
Address	
City	
StateZip	
THE TRUER ROAD • MINNEAPOLIS. MINNESOTA 55433 (612) 755-7660 TWX 910-576-2660	

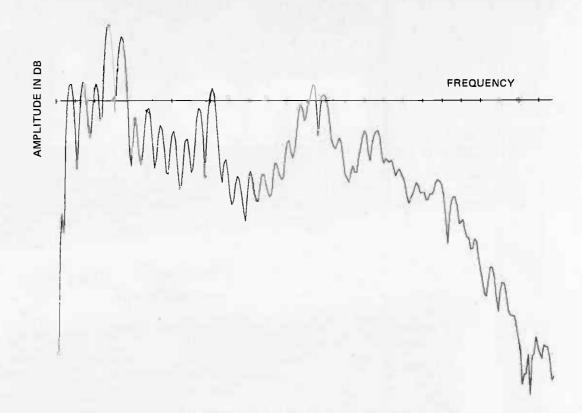


Figure 5: The frequency (logarithmic magnitude) spectrum of a 25 ms segment of speech. It covers the frequencies from 0 to 3.2 kHz. The major peaks correspond to the formant frequencies while the smaller, regularly spaced peaks are harmonics of the glottal frequency. In this case it is obvious that the sound is voiced both from the harmonics of glottal frequency which are highly visible and from the fact that the lower frequencies have more energy than the higher ones.

rate and, most important, they tend to throw away significant amounts of the useful information. An example of a very inept feature extractor is, of course, the envelope detector mentioned previously. But it does have the advantage of extreme simplicity.

In order to design more sophisticated feature extractors some knowledge about speech production is necessary. Knowledge about speech perception would also be very useful but at this point we have no concrete information as to how people are perceiving speech. In contrast, the mechanism that produces speech is well understood and rather simple. It has been previously explained in the August 1976 BYTE (page 16) in connection with speech synthesis. To summarize, speech is produced by exciting the vocal tract with either glottal pulses or noise while its shape is varied by controlling the position of the tongue and the jaws. Noise excitation produces unvoiced sounds. Glottal excitation produces voiced sounds, for example vowels. The movement of the articulators (tongue and jaws) changes the resonant frequencies of the vocal tract, called formants. It is well known that the first three formants, designated F1, F2, F3, carry most if not all meaning in speech together with timing considerations and type of voicing. The glottal frequency, although very important in speech synthesis because it carries information about the particular speaker, carries no information about meaning. This rather surprising fact is easy to ascertain in two ways: First, synthetic speech is equally well understood whether the pitch (another name for glottal frequency) varies according to rules or remains constant. Second, whispered speech, which does not contain any glottal excitation, is well understood.

It seems then that a good set of features for speech recognition would be the formant values. Information as to whether speech is voiced or unvoiced would be useful but not necessary. Unfortunately at this point it is not possible to experimentally either assert or refute this statement, simply because it is not possible to reliably and accurately extract the formants all the time. In addition, the best formant extraction methods known are at this point out of the reach of any imaginable personal computing machine. They involve digital signal processing methods which for real time process-

The first Four-Headed Diskette Drive. PerSci stays a generation ahead.

PerSci has done it. Now the industry's only diskette drive with voice coil positioning comes equipped with four heads reading and writing both sides of two eight inch diskettes to provide superior random access capabilities in microcomputer and minicomputer applications. The new PerSci Model 299 dual-head, dual diskette drive offers the highest data capacity, reliability and the fastest access speeds available among small storage peripherals. It is the first drive to advance diskette capability to the level of hard discs.

8 Times More Capacity...

Employing double density encoding on both sides of two diskettes, the PerSci 299 records up to 3.2 Mbytes of unformatted data-eight times the capacity of a standard, single density drive. This unmatched single drive capacity provides the basis for an independent low cost data management system. For maximum media interchangeability with other drives, the 299 will also read and/or write one or two single sided diskettes. Up to eight 299 drives (32 read/write heads) can be daisy chained to achieve a total formatted system capacity as high as 16 Mbytes. Data can be handled in a single density IBM 3740 type format, in IBM 2D compatible double density or in other expanded soft and hard sectored formats.

And Voice Coil Positioning For 6 Times More Speed...

Only PerSci, Inc., has engineered voice coil head positioning for diskette drives. This design innovation gives the PerSci 299 drive the lowest average seek time of any floppy – 33 ms including settle. The full 76 track access speed of the Model 299 is under 100 ms.

In A Single Small Size Drive...

While the 299 provides the data capacity and access speed of a hard disc drive, it is the size of a standard floppy—only 4.38" x 8.72" x 15.4." Up to four 299 drives can be mounted vertically or two horizontally in a 19" rack.

With Superior Reliability And Ease Of Operation.

Mechanical and data reliability equal or superior to single headed drives—6000 hour MTBF and a soft error rate of 1 in 10⁹—are made possible by PerSci's advanced drive design. A write protect feature guards against operator error, while front panel lights indicate the diskette selected. Electric diskette autoload protects diskettes from damage and allows drive unload by remote control.

Join The Next Generation...Now.

Get PerSci's four-headed diskette drive and get the speed, capacity and reliability of hard disc drives at a fraction of the size...and cost. Call or

write for full information from PerSci, Inc., 12210 Nebraska Avenue, West Los Angeles, California 90025. (213) 820-3764.



Peripherals a Generation Ahead.

See us at NCC, Booth 1239

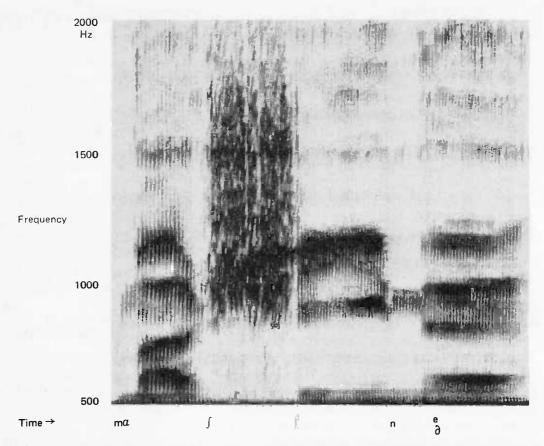


Figure 6: A typical Sonagram of an utterance. In a Sonagram the dark areas represent high intensity. This example represents the word "machine." The vertical (y) axis is frequency and the horizontal axis is time. The formants are seen as the dark bands that change with time. The large dark area about 1/5 of the way into the pattern corresponds to the sound of the "ch" in machine.

ing strain the computational capabilities of even the big number crunching computers. There is a lesson to be learned from the above analysis: Speech is intimately related to the resonances of a time varying resonator (the vocal tract) and perhaps it is more reasonable to expect to find better features in a frequency domain representation of speech rather than in a time domain one.

Frequency Domain Analysis

A usual frequency domain representation of a signal is its spectrum (amplitude versus frequency). It can be obtained from the time domain representation by applying what is called the Fourier Transform to it. Figure 5 shows the Fourier Transform of a speech signal 25 ms long. Note that in the time domain signal the horizontal axis of a plot is time whereas in the frequency domain representation the horizontal axis is frequency. A drawback of the Fourier Transform is that it is a digital signal processing method and as such it operates on the sampled waveform directly, requiring very fast computers for real time operation. If we are willing to settle for less accurate results, there exist analog methods which can give us spectral representations in real time using relatively simple hardware. An interesting spectral representation, based on analog methods, is the sound spectrogram or "Sonagram" obtained using a device called the "Sonagraph." This device has been in existence since the late 1940s and has been widely used in speech research. It gives a three-dimensional display of frequency in the y axis (vertical), time in the x axis (horizontal), and intensity on the z axis. The z axis is actually represented by shades of black since we are using two-dimensional paper. Figure 6 shows a Sonagram. The dark areas correspond to areas of high intensity and the evolution of formants can be observed as dark bands changing with time. The Sonagraph is a useful tool in speech research and it is mentioned here because it is widely referred to in the literature. It is of no value as a feature extractor to a practical speech recognizer because it is not a real time machine and because it costs thousands of dollars.

Everything you've ever wanted to know about microcomputers in ONE complete book for only \$10.95

Over 400 pages. Full 81/2" x 11" size.

The ultimate book about microcomputers. Written by experts ...SCELBI and BYTE. Over 400 pages. A collector's item, featuring The Basics

from the first 16 issues of BYTE and SCELBI's classic library of books. Your microcomputer bookshelf is incomplete without this priceless edition.

ou can't buy information organized like this anywhere. This is the book that everyone who is into microcomputers needs for reference, for ideas, for clues to problem solving. It is a truly authoritative text, featuring easy-to-read, easy-to-understand articles by more than 50 recognized professional authors, who know and love microcomputers from the ground up. Logical and complete, it features many glossaries, and is illuminated with profuse illustrations and photographs.

The Scelbi/BYTE Primer is divided into four logical sections, that take you from point "0" through building and programming your own computer... step-by-step-by-step.

What can you do with a microcomputer? Checkbook balancing. Recipe converting and food inventory. Heating and air conditioning control. Home and business security and management. Playing the ponies. Analysis of the stock market. Maintaining massive data banks. Self-instruction. Toys and games. Small business accounting and inventory. And lots, lots more. How does a microcomputer do it? Lots of "how to" theory. Introducing you to microcomputer operation. 6800, 6502, Z80 CPU chip capabilities. RAM and ROM memories. Addressing methods.



Over 400 pages. Selected articles from BYTE and SCELBI books. Profusely illustrated. Many photographs. \$10.95, plus \$1 shipping and handling.

How to control peripherals. Transmission of information to and from computers. Magnetic recording devices for bulk storage. Analog to digital conversion. How a computer can talk. Other I/O techniques. And more.

Order your copy today!			
SCELBI COMPUTER			
CONSULTING INC.	BIIS		
Post Office Box 133 PP STN Dept. B	70 Main Street		
Dept. B	Peterborough, NH		
Milford, CT 06460	03458		
	1-800-258-5477		

Prices shown for North American customers. Master Charge. Postal and bank Money Orders preferred. Personal checks delay shipping up to 4 weeks. Pricing, specifications, availability subject to change without notice. All about building a microcomputer system. Over 12 complete construction articles. Flipflops. LED devices. Recycling used ICs. Modular construction. Making your own p.c. boards. Prototype board construction. Make your own logic probes. Construction plans for 6800 and Z80 computers. Building plans for I/Os — TV and CRT displays, cassette interfaces, etc. Mathematics functions. ROM programmer. Plus much, much more.

How to program a microcomputer. Programming for the beginner. Assembling programs by hand. Monitoring programs. Number conversions. Game of Hexpawn. Design your own assembler. Lots more.

And that's only the beginning! Others have spent millions acquiring the type of microcomputer information found within the 400 pages of **The Scelbi/ BYTE Primer.** But, it costs you only \$10.95, plus \$1 for postage and handling, complete! You know the quality of Scelbi and BYTE. This is your assurance of excellence throughout this MUST text. Order your copy today! And, get one for a friend!

Using Filter Banks for Feature Extraction

A less accurate yet simple and inexpensive method for obtaining a spectral representation is a filter bank. It is widely used in existing speech recognition machines, including the most successful commercial speech recognition system. As shown in figure 7, a filter bank consists of a number of bandpass filters, covering adjacent frequency bands. The output of each filter is full wave rectified, then smoothed and sampled by an analog to digital converter for computer input. The output of the converter for any given filter is related to the energy present in the frequencies of the filter's passband.

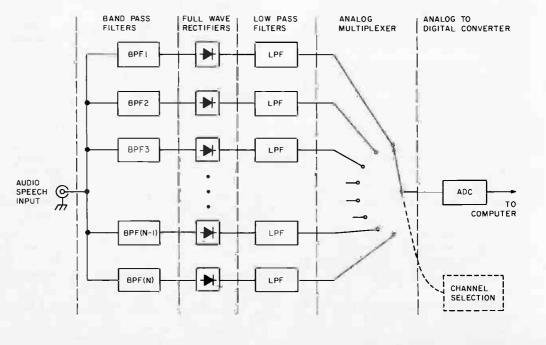
A filter bank is a useful tool for feature extraction. It should be obvious that the speech spectrum can change only as fast as we can move our articulators. The constraints here are about the same as in the case of volume changes mentioned before. That is, a bandwidth of about 50 Hz is sufficient to accurately represent spectral changes. This gives us a sampling frequency of 100 Hz. Assuming eight filters in our filter bank, we get 800 digital words per second of speech. If the converter is accurate to eight bits, the data rate is 6400 bits per second, quite reasonable for the degree of accuracy retained. What makes a filter bank even more exciting for feature extraction is that a number of parameters are available that can be manipulated to get various tradeoffs of data rate versus accuracy. Thus both simple and sophisticated systems can be built using the same type of hardware. The parameters available for experimentation are:

- Number of bandpass filters.
- Bandpass filter bandwidth and center frequency.
- Bandpass filter skirt (selectivity) characteristics.
- Amplitude compression.
- Smoothing cutoff frequency (sampling rate).

It should be obvious that the more filters we have, the more accurate the spectral representation. A filter acts as an averaging device over the frequency in its bandpass and thus it destroys local information. By increasing the number of filters and restricting their passbands this averaging is done over a smaller frequency range.

The bandwidth of the bandpass filters can be the same for all filters but usually it varies depending on the filter's center frequency. It has been shown that the ability of the ear to discriminate between closely spaced frequencies decreases when these closely spaced frequencies are high. Based on this observation, the bandwidth of the filters in a filter bank is rarely, if ever, the same. Instead it is set so that the higher the center frequency of the bandpass filter, the wider its bandwidth. The setting of a bandwidth for a given center frequency is done usually on the basis of experience in an effort to have enough filters covering the areas of greatest importance. Once a setting is decided upon, based on some criteria, experimentation may be required to optimize that particular filter bank. Another approach is to decide on some rule for setting the bandwidths. For example, a successful recognition system has been built using filter banks of third octave bandpass filters

Figure 7: A filter bank feature extractor consists of a number of bandpass filters (BPF1 to BPF (N)) covering the range from about 100 to 10 kHz. The output of the filters is rectified and low pass filtered (LPF). Then it is multiplexed and digitized by the analog to digital converter for input into the computer.



66 June 1978 O BYTE Publications Inc

Now Dynabyte builds three Great Memories

New! 16k and 32k fully static RAM's. With either 250 ns. or 450 ns. typical access time. Assembled. Tested. Burned in. Guaranteed. Like our 16k dynamic RAM. Built as solid as the 4,400 year-old pyramids.

Ancient Egyptians didn't stop with just one pyramid. The Great . Pyramid stands on the Plain of Gizeh with two other monuments erected for kings and queens.

Dynabyte didn't stop with one 16k dynamic RAM, either. Now you can get 16k and 32k fully static RAM's that are built with the same unmatched engineering ability and manufacturing skill that went into Egypt's wonders of the ancient world.

When we say built, we mean completely built. Assembled, tested and burned in. We don't leave anything undone. That way, you can buy any Dynabyte memory and know that it is backed by a factory guarantee for one full year. Kits and semi-kits can't say that.

Our 16k static and our 32k static are available with either 250 ns. or 450 ns. access time. Our 250 ns. module is completely compatible with the 4MHz Z-80A processors. The 450 ns. modules are compatible with the 8080 and the faster 3MHz 8085 processors.


The Great 16k Static Memory. 250 ns., \$555. 450 ns., \$525.

 4k block addressing along 4k boundaries

- Bank Select
- Write Protect with alarm for each 4k block
- Full Schmitt trigger buffering
- No DMA restrictions
- Complete S-100 bus compatibility, including the Alpha Micro and Z-2.

The Great 32K Static Memory. 250 ns., \$995. 450 ns., \$925.

- 4k boundary addressing
- Full Schmitt trigger buffering
- No DMA restrictions



- Conservative thermal design
- Complete S-100 compatibility, including the Alpha Micro and Z-2.

The Great 16k Dynamic Memory. \$399.

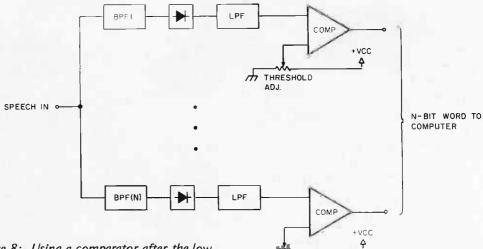
- Highly cost effective
- No wait states
- Transparent refresh
- 16k addressing boundaries
- Widest S-100 mainframe and disk system compatibility

All of Dynabyte's memories meet rigid industrial grade standards. Design, components, construction, testing and performance. But if a module ever needs repair, we provide factory service with 24 hour turnaround for both warranty and non-warranty work.

Ask for the Great Memories by Dynabyte at your local computer store. You can also pick up complete product information while you're there.

If you haven't got a local computer store, write Dynabyte, Inc., at its new address: 1005 Elwell Court, Palo Alto, CA 94303. Or call its new number (408) 965-1010.





17 THRESHOLD

ADJ.

Figure 8: Using a comparator after the low pass filter in the filter bank simplifies hardware and reduces data rate at the cost of discarding useful information. The thresholds should be adjusted for the voice of each individual speaker. In addition, a good automatic gain control circuit should precede the filter bank to normalize the time domain signal.

covering the frequencies of 150 Hz to 10 kHz. Such filters are commercially available for audio work.

The skirt or cutoff characteristics of the filters in a filter bank is determined by the following factors:

- A steep skirt will give better frequency separation than a gently sloping one. It will also make for abrupt transitions from one filter to the other when a formant crosses the boundary. This is not necessarily bad but it might affect some systems. Both skirt types are used in practice.
- It is desirable that the filter exhibit linear phase shift in its passband. For a given filter order, that means that the skirts will be less steep than the case without phase restrictions. In general, this is not a serious consideration for a practical system.
- The cutoff characteristics depend on the order of the filter (the number of mathematical poles it has in its design equations). Higher order filters give steeper characteristics but require more poles and thus cost more.
- It is desirable that filters overlap at the three db points of their slopes.

The amplitude (volume) of the speech signal is dependent on two factors that cannot be controlled easily. These are the distance and orientation of the speaker with respect to the microphone and the loudness of the voice at any given time. Volume also varies constantly within a given word as we have already seen. This can result in a 50 db range for the amplitude of the speech signal. The dynamic range of an 8 bit converter which is most likely to be used in the environment of computer experimenters is 20 log $(256) \approx 48.16$ db. This seems sufficient but it will give severe quantization errors for low amplitude signals. The lower the amplitude of the signal, the fewer bits will be used to encode it, thus throwing a lot of the information out. A 12 bit analog to digital converter would help but it costs too much and it wastes memory space in an 8 bit machine because it takes a word and a half to store its output.

A different approach would be to use some form of amplitude compression before the analog to digital conversion. An audio automatic gain control circuit can be inserted between the audio source and the filter bank. It will limit the dynamic range of the signal by the amount of compression it offers, usually in the range of 20 to 40 db. Such an automatic gain control circuit (AGC) should have very fast attack. Its release time should be about two to three times the lowest glottal period expected. It should not be less than that because then it will tend to distort the signal by compressing between glottal pulses. Amplitude compression can also be applied after the rectifier smoothing filters by taking the logarithm of the signal at that point. The logarithm operation is suggested by the fact that our ears (and all of our body sensors) respond to stimuli intensity in a logarithmic fashion. This fact is utilized in every audio amplifier in the design of the volume control potentiometer which is made logarithmic so sound will

68

The AJ 841 /O. A completely refurbished IBM Selectric **Ferminal with built-in ASCII** interface. Just \$995.

FEATURES:

- ASCII code.
- 14.9 characters per second printout.
- Special introductory price \$995 (regularly \$1,195). 75% discount from original price of new unit.
- Parallel Interface (requires parallel port for 1/0 transmission)
- Order direct from factory.
- Documentation included.
- 30-day warranty parts and labor.

- High quality Selectric printing.
- Full warranty informati available upon request!

rinting. Il warranty information ilable upon request?		Anderson Jacobson, In	DERS COBS c., 521 Charcot n Jose, Californ
HOW TO ORDER AN AJ 841 I/O TERMINAL	CLIP AN	ID MAIL WITH ORDER	
Make cashier's check or money order payable to: ANDERSON JACOBSON, INC. Address your request to: Beread Computer Terminal	SELECT EITHER: DEBCD Number of units @ Sales tax at deliv		yboard
Personal Computer Terminal ANDERSON JACOBSON, INC. 521 Charcot Avenue San Jose, CA 95131	Shipping and ha each (excluding	ndling \$35 San Jose) \$	
2. Upon written notification, pick up your terminal at the AJ service office located in one of the above cities. Allow six to eight weeks for delivery.	TOTAL	\$	
 A final check of your unit will be made at the local AJ service office at time of pickup. 	ADDRESS		
 For warranty or repair service, return unit to designated service location. Available in U.S. only. 		STATEZIP	

- Reliable, heavy duty Selectric mechanism.
- Off-line use as typewriter.

AJ 841 WARRANTY AND SERVICE IS AVAILABLE IN THE FOLLOWING CITIES:

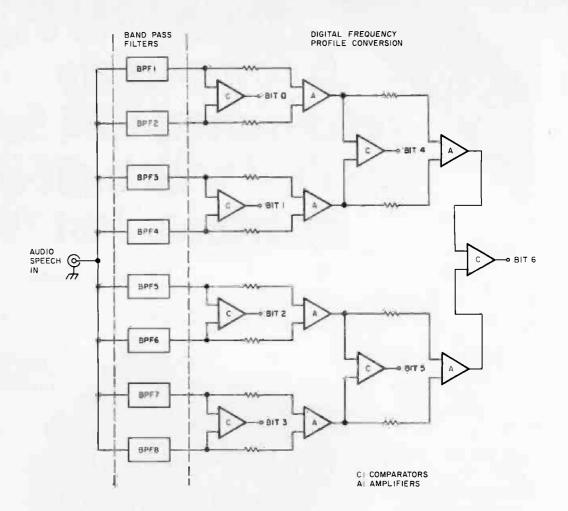
Los Angeles/Cincinnati Philadelphia/Detroit Hackensack/Dallas Columbus/Houston Cleveland / Atlanta San Jose / Chicago Boston / New York Washington, D.C.

> For further information call (408) 263-8520



Anderson Jacobson, Inc., 521 Charcot Avenue Son Jose, California 95131

Circle	10	on	inquiry	card.
--------	----	----	---------	-------




seem to increase linearly with shaft rotation. The disadvantage of taking the logarithm of the smoothed signal is of course the number of required log circuits which is equal to the number of the filters in the filter bank. The logarithm can also be taken by having an analog to digital converter that converts logarithmically. There is such a product available from Precision Monolithics Inc. It is the DAC-76 companding digital to analog converter that can be used to build an 8 bit logarithmic analog to digital converter.

As a final note to amplitude processing we should mention a method used in a number of small systems. In its simplest form it consists of using in the place of the multiplexer and the analog to digital converter a number of comparators which change state when the input voltage exceeds a preset threshold as shown in figure 8. The output of the comparators forms an N bit binary word where N is the number of the filters in the filter bank. This gives a significant reduction in data rate and works for small vocabularies of the order of 8 to 12 words. It requires a good automatic gain control before the filter bank, and its major weakness is that the comparator thresholds have to be manually adjusted for each individual speaker. A variation of this

Figure 9: The differential comparator feature extractor detects which one of two adjacent bandpass filters has the highest energy. The output of each pair of filters is summed together and compared with the sum of the next pair of filters, yielding another, coarser comparison from the frequency viewpoint. In this example, the output of eight filters (we assume that the output of the blocks labeled BPF is the rectified and smoothed output of the bandpass filters) is encoded into a 7 bit digital word. The computer performs pattern recognition on time varying sequences of these 7 bit words.

method is used in a commercial recognizer made by Scope Electronics (US Patent #3,812,291). In that system the comparators are connected between two consecutive filter outputs to detect the slope or frequency profile. Figure 9 shows this differential comparator connection. Compared to the fixed threshold method it has the advantage that no adjustment for the individual talker is needed and the automatic gain control before the filter bank is not necessary. Its disadvantage is that it throws away more information than the fixed threshold method.

Memory Makes the Computer, Central Data Makes the Memory



Memory is an important part of a computer system. So don't even think of settling for a poor quality RAM board. Central Data offers carefully engineered 16K, 24K and 32K RAM boards to suit your needs. We take our RAM boards seriously, so should you.

Reliability. Each one of our boards comes completely assembled, tested and burned in. No fiddling with an infinite number of parts from a kit or costly investment in equipment to test your board. Each one of our boards is backed by a one year warranty to insure your satisfaction.

Expandability. We offer a 16K RAM board with capacity to 32K. You can purchase a 16K board and expand later or buy a full 32K.

Performance. Unlike some dynamic memory boards, ours uses an invisible refresh that inserts refresh cycles between your computer's normal memory access cycles. This eliminates loss in performance of your computer with lengthy refresh cycles.

Power. Our board uses less than one-half the power of a static RAM.

Price. You can buy a 16K RAM board, completely ready to use, for only \$289. A full 32K RAM board is available for \$475, or you can add on later for only \$200.

When you buy our memory board, you'll be buying the best equipment at the best price. Order yours today by mail or phone.

Please send me the following:	Name
16K RAM board (\$289)	Address
32K RAM board (\$475)	City
additional information	State
I enclose \$	Zip
Ill. residents add sales tax.	
Central Data P.O. Box 2484, Sta. A Champaign, Il 61820	

Central data

P.O. Box 2484, Sta. A Champaign, II 61820 (217) 359-8010 The final parameter that can be adjusted in the filter bank feature extractor is the cutoff frequency of the smoothing filters. Reducing it reduces the data rate. Depending on the amount of reduction significant information may or may not be lost in this step. Sampling the output of the filters every 20 to 30 ms is tolerable in small vocabulary systems. The main consideration here is to find a combination of number of filters, analog to digital conversion quantization and sampling rate that will maximize the information retained and minimize the data rate of the pattern.

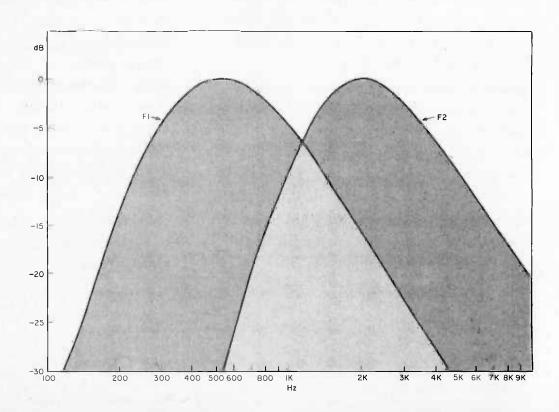
In summary, a filter bank offers a good yet inexpensive real time feature extractor which can be utilized in a speech recognition system. Properly used, it has performance similar to systems based on linear prediction residuals, a state of the art digital signal processing technique.

Zero Crossing Detectors

Another feature extraction technique that was popular for its simplicity in the early days of speech recognition is formant tracking using zero crossings. It is interesting to note that probably the first widely known speech recognizer capable of recognizing the digits was built in 1952 at Bell Labs using formant tracking based on zero crossing measurements. The contraption was grotesque by today's standards, using vacuum tubes as active elements and capacitors for memory. It was claimed that it achieved 97 percent recognition accuracy. Its formant tracker was based on two well known principles: First F1 and F2 formants span two different frequency ranges, that is F1 moves roughly between 200 and 1000 Hz and F2 moves between 800 and 3500 Hz. There are cases for which this is not true but for about 98 percent of the time this holds for any speaker, man or woman. Second, F1 and F2 of a given speaker for a given vowel remain about the same day after day of testing. (This is not true for the same vowel pronounced by different speakers and thus the machine has to be trained to a given speaker before it can recognize his or her speech.) This means that we could isolate the first two formants and they would be useful as features. Two bandpass filters centered around the respective formant regions would separate the formants except when they are in the overlapping area of 800 to 1000 Hz.

It turns out that when we highly amplify, then clip a signal to obtain the instances when the signal crosses zero, the problem is taken care of automatically. If the bandpass filters slope in the overlap region as shown in figure 10, F1 will always be stronger than F2 at the output of the F1 filter and vice versa. The clipper has a property called "capture" which means that any signal that is a few db or more stronger than another will swamp out the weaker signal and the output of the clipper will contain only the strong signal. This phenomenon occurs also in FM radio

Figure 10: The frequency response of the two filters is designed to separate F1 and F2, when used in a zero crossing based formant detector. The filter characteristics overlap in the region of formant overlap but their slopes are designed to separate the two formants.



Radio Shack's personal computer <u>system?</u> This ad just might make you a believer.

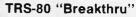
You can't beat the 4K system at \$599

... or the step-up 16K system at \$899

... or the fast 4K/printer system at \$1198

... or the Level-II 16K/printer/disk system at \$2385





- TRS-80 microcomputer
- 12" video display
- Professional keyboard
- Power supply
- Cassette tape recorder
- 4K RAM, Level-I BASIC
- 232-page manual
- 2 game cassettes



TRS-80 "Sweet 16"

 Above, except includes 16K RAM



- TRS-80 "Educator" • Above, except
- includes 4K RAM and screen printer



TRS-80 "Professional"

 Above, except includes 16K RAM, disk drive, expansion interface, and Level-II BASIC

So how are you gonna beat the system that does this much for this little? No way!

... The amazing new 32K/Level-II/2-disk/ line printer system at \$3874

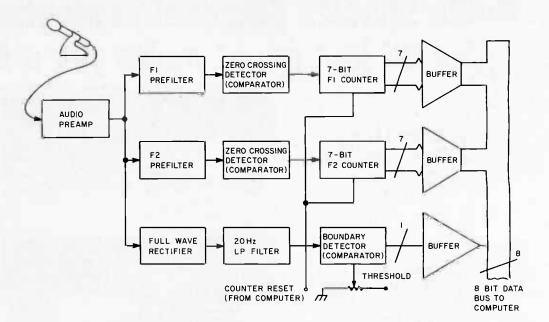


TRS-80 "Business"

 Above, except includes 32K RAM, line printer, and two disk drives

Get details and order now at Radio Shack stores and dealers in the USA, Canada, UK, Australia, Belgium, Holland, France, Japan. Write Radio Shack, Division of Tandy Corporation, Dept. C-002, 1400 One Tandy Center, Fort Worth, Texas 76102. Ask for Catalog TRS-80.





reception with a limiting (clipping) intermediate frequency (IF) stage. It is one of the reasons FM was chosen for quality broadcasting, ie: it is not susceptible to interference from other weaker stations or interference from noise. Filtering and capture ensure that the output of the clipper contains only one frequency, the formant we are tracking. Determining what that frequency is requires nothing more than counting how many times the square wave output of the clipper crosses zero within a given interval, perhaps 20 ms. The data rate of the zero crossing formant extractor (see figure 11) is quite low, about 50 samples per second consisting of two 8 bit words per sample, a total of 800 bits per second.

In practice it works well with vowels. especially if there is no significant F1 and F2 overlap. Formant overlap and noise do affect its performance and thus limit its applicability. It is perhaps the simplest viable feature extractor that can be used and it does not contain any critical analog circuitry. One word of caution about the implementation, learned the hard way: an 8080 processor running with interrupts generated by the rising and falling edges of the clipped F1 and F2 signals is not fast enough to keep up with the pace in some cases and data is lost. Rather than trying an all software approach, I recommend that two hardware counters be used, read and reset by the computer every 20 ms. These counters are shown in figure 11.

Pattern Recognition

A set of features representing a word is a pattern corresponding to this word. Pattern recognition is the process by which, given an unknown pattern, we decide which word

Figure 11: A zero crossing formant extractor. The zero crossing method of formant extraction uses two special bandpass filters to separate the formants. The output of the filters is passed through a zero crossing detector (a comparator whose threshold is set to zero) that puts out a logical "1" or a "0" depending on whether its input is positive or negative. The output is fed into a counter for each formant and the number of "0" to "1" transitions is counted for 20 ms. Then the counters are read by the computer and reset to start the next 20 ms counting period. An envelope detector (rectifier followed by a low pass filter) feeds a comparator whose threshold is set to detect word beginnings and endings.

this pattern represents. An alternate term is pattern classification. A basic process of pattern recognition is template matching. The unknown pattern is compared to a number of reference patterns stored in memory and the differences between the unknown and the references are noted. Obviously the smallest difference indicates a best match and the unknown word is the word that corresponds to the reference pattern that gave the smallest difference.

There exist many ways to compare two patterns. Since features are represented by numbers, the most straightforward way is to compute the numerical difference between corresponding samples and then sum all those differences. That sum would be a measure of similarity between the patterns. There is a small precaution to be taken in practice when computing the sum of the differences. All differences should be positive. Otherwise when we sum them, negative differences will cancel positive ones and the

THE SSB \$150 FLOPPY DISCOUNT

SMOKE SIGNAL BRIADCASTIN

Affordable

The tribe at Smoke Signal Broadcasting took our BFD-68 disk system and scalped the price, but not the features to create the ABFD-68 (Affordable Basic Floppy Disk). We appreciate the fact that the computer hobbyist gave us our start and we haven't forgotten you.

\$649 Assembled

Compare Price. Our SS-50 bus compatible disk system is \$150 less than the assembled price of the leading S-100 disk system. And you can at least double that savings when you buy one of the computers manufactured by MSI or SWTPC that use the superior 6800 microprocessor.

Programmable

The BFD-68 is well known for its fine software. The system comes with the best disk operating system available and we offer a multitude of other compatible software products. These include a BASIC interpreter with disk file handling capability. By the way, our DOS now easily handles true random access files as well as sequential. Also, we have a super fast BASIC compiler for business applications. In addition, a Text Editor, 2 Assemblers, a

Trace Disassembler useful for program debugging and an Object to Source Code Generator are all stock items available for immediate delivery. A word processor will be available very soon.

Reliable

We delivered our first mini-floppy disk system a year ago — 6 months ahead of any other 6800 based mini system. Thus, we've had twice the experience in building reliability into the system. Our NEW disk controller was designed using all we have learned in the past year about system reliability.

The ABFD-68 contains all the built in reliability of our regular BFD-68 plus you save money by supplying your own cabinet and power supply for the disk.

Available

We've shipped literally tons of our BFD-68 disk system in the past year and have learned to keep our production up with demand. Give us a call and chances are we'll be able to ship you the new ABFD-68 from stock and charge it to your Master Charge or Visa card. Better yet, ask us for the name of the computer store nearest you that carries our complete line of computer products.



SMOKE SIGNAL BROADCASTING

Circle 320 on inquiry card.

P.O. Box 2017, Hollywood, CA 90028 • (213) 462-5652

effect would be a smaller total difference than is actually the case. To make sure that all differences are positive we can take the absolute value of the differences before we sum them. This is done simply by making any negative distances positive and leaving the positive ones alone. A fancy name for the absolute value of feature differences is "Chebyshev distance." "Euclidean distance" is another fancy name used to denote the square root of the sum of the squares of individual differences. The square of a number is always a positive number and this overcomes the problem of adding differences with different signs. Squaring takes much more time than finding the absolute value and it turns out it is no better than the absolute value as an indicator of degree of match.

Another pattern recognition technique not based on template matching is "linear discrimination." It is not very useful in practice but it excites people's mathematical instincts enough to write papers about it so we will mention it for the sake of completeness. If we view the features as dimensions in a multidimensional space (also called hyperspace), a pattern becomes a point in that space. If the points for all pronunciations of a word cluster together in a region of this hyperspace and regions corresponding to different words do not overlap, we can define hyperplanes that separate these regions. To classify a pattern then we can check to see if it is in a region enclosed by a given set of hyperplanes and keep checking until we find which region it corresponds to. If the regions cannot be separated by hyperplanes the feature space is not linearly separable which means that we can try to enclose the regions in sections of hyperplanes. It often turns out to be a matter of luck whether the feature space turns out to be even nonlinearly separable. The net result is that linear discrimination is often difficult if not impossible to use in practice.

Pattern recognition can also be achieved using a set of tests on a pattern to decide which word it represents. A simple example of that method is the rules used in the previously mentioned case of the volume signal to determine which one of the three words acceptable to the system has been pronounced. In a more complex system it is not very easy or accurate to do all the recognition by rule. Too many rules might be required and mistakes in the application of key rules might cause misrecognition or rejection. This last problem does not occur in template matching because each feature has equal say in the decision process; therefore a few bad features do not affect the result.

Rules can be used successfully together with template matching to speed up the matching procedure or to act as an additional accuracy check. For example, in a recognition system that accepts the digits 0 to 9, we might recognize a word as "six" by template matching but we may not be very sure that it is actually a "six": while the distance from the reference corresponding to "six" was the smallest it might also be too close to the threshold for a conclusive determination. Applying the rule that both the beginning and end of "six" have to be unvoiced we can either confirm our recognition or increase the suspicion that something is wrong, depending on the outcome of the test. In another situation we might check before template matching to see if the volume of the word has two approximately equal humps. If this test is passed we can then do template matching on the words "seven" and "zero" which are most likely to exhibit a 2 humped volume pattern. If template matching on one of these words gives a very good match well below threshold, we could accept it without further testing of the other patterns, thus saving testing time.

An interesting hybrid (template matching combined with discrimination by rule) recognition scheme is phonemic pattern recognition. It is based on the observation of phoneticians that human words are made up of a limited number of building blocks called phonemes. In English there are about 50 distinguishable phonemes. These phonemes were designated mainly by listening tests. Trying to automatically extract the phonemes is very difficult because our machines do not even approach the generalizing capabilities of the ear when it comes to speech. Proposals have been made to use from 200 to 700 basic units of speech for machine recognition in the hope that it will be easier to discriminate between those less general "phonemes." Reducing a word to a sequence of phonemes gives us a very low data rate pattern and simplifies pattern recognition, assuming of course that phoneme extraction is accurate. Phoneme extraction can be done using template matching, and recognition of a phonemic sequence can be done by rule.

Unfortunately in real life things are not that easy. The number of individual phonemes a machine can recognize depends on the type and number of features its preprocessor extracts. There exists no way to find out for sure what are the essential features that determine the phonemes for a given system except by tedious trial and error. In addition, coarticulation effects tend to change the pattern of phonemes depending on the phonemes that come before and after it. These effects can generate quite drastic

LOADED WITH EXTRAS AT NO EXTRA COST

- Microprocessor controller
- Serial RS232C interface
- Parallel TTL level interface
- Full upper and lower case ASCII character set (96 characters)
- Full 81/2 inch wide paper
- Line length of 80 columns at 10 characters per inch
- Impact printing
- 7 x 7 dot matrix
- Ordinary paper roll, fanfold, or sheet
- Serial baud rate to 1200 bits per second
- Multiple line buffer of 256 characters
- Built-in self test mode
- Instantaneous print rate to 100 characters per second
- Sustained throughput to 50 characters per second
- Multiple copies without adjustment
- Reinking ribbon mechanism
- Expected ribbon life of 10 million characters
- Front panel operator controlsAttractive table top console

Check the impressive features on Integral's new IP-125 Impact Printer only \$799

Complete, ready-to-operate ... the first impact printer to offer big printer performance at a mini-printer cost.

Write for complete information or call (617) 926-1011




Data Systems

. AND FOR VERY LITTLE MORE

- Line lengths to 132 columns
- Instantaneous print rate to 165 characters per second
- Sustained throughput to 80 characters per second
- Print densities of 8.3, 10, 12 and 16.5 characters per inch
- Options program selectable by control codes
- Full CRT screen size multiline buffer (2048 characters)
- Special set of graphic symbols
- · Graphics mode dot plotting
- Form feed control
- Eight switch selectable form sizes
- Automatic page boundary skip
- Remote printer selection/ deselection
- Automatic line feed on carriage return

IP-225 "The Tractor Impact" only \$949

the pin feed version of the IP-125 with tractor drive forms control plus all the standard features of the IP-125.



changes in the pattern of a phoneme to the point that template matching is useless for recognition. In those cases some form of recognition by rule should be applied to separate the phonemes.

These problems are compounded by the fact that when we decide which phoneme represents a segment of speech we throw away all the features that make up the pattern for that speech segment. As a result, if our decision was mistaken for some reason, we have lost that portion of the speech pattern and even worse, we have substituted a potentially confusing phoneme. This is always a problem when we compress data too much. A piece of bad information can have very unpleasant consequences because due to the high compression factor there is not very much information available on which to base alternate decisions. A way around this problem would be to store the raw data until the final decision is made. If we are not confident in our decision for some reason we could go back and check the point of dispute. This is an example of the hypothesize and test method where on the basis of incomplete information a hypothesis is made as to what the word is and then the data is checked closely to either verify or reject the hypothesis. A disadvantage of this method is that it is time consuming computationally. The alternative to storing thousands of reference patterns in memory for template matching on a large vocabulary is cumbersome, to say the least. Finding a best match with templates when the vocabulary is big will take too much time even on very fast computers. Training the machine by storing reference patterns is still another disadvantage of template matching when the vocabulary is large because it takes a lot of user time to pronounce the training words.

Recognition of connected speech cannot be done using a simple template matching recognizer for two reasons that also complicate recognition of phonemes: First, it is very difficult to find word beginnings and endings in connected speech. Second, adjacent words affect pronunciation because of coarticulation. Practical recognizers at this time are limited to isolated word recognition and they require that each word be spoken individually. This is not as restrictive as it might seem because, with practice, words can be pronounced in sequence quite rapidly, up to 70 words per minute. Other usual restrictions on current pattern recognizers are the need for low ambient noise and a cooperative speaker. Cooperative here means a speaker who is willing to pronounce the words clearly, evenly, and with a conscious attempt at uniformity.

An Example of a Speech Recognizer

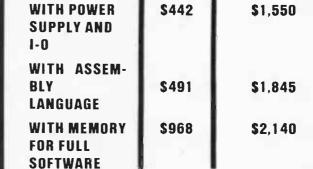
The basic components of any speech recognizer are the feature extractor and the pattern recognizer. The feature extractor is also called the "front end" or "preprocessor" and it is usually made up of analog circuits. The pattern recognizer nowadays is always a digital computer. We have seen an overview of what these two basic functions are, how they relate to the speech signal and how they are usually implemented. It is time now to give a block diagram of a speech recognition system using a particular method and go into greater detail about the functions and implementation of the various elements. I have chosen for this example a filter bank analyzer because I believe this particular approach will give the best results with the 8 bit microprocessors popular with computer amateurs. It is also a well known and proven approach, thus more likely to give consistent results than any other method. It is not the simplest possible approach and I expect to see a number of simple recognizers for personal computing machines based on zero crossing detection methods or combinations of zero crossing analysis and some sort of filtering. While it is possible that unusual feature extractors could give surprising results, the chances of something like that happening are very small. Speech recognition has a history about 30 years long and during that time many schemes have been tried, none of which gave better results in practical real time situations than the filterbank feature extractor.

Figure 12 is a block diagram of a complete filter bank feature extractor. Let us pay close attention to the specifics of its elements.

Microphone

If the system is to operate in a quiet room, the only consideration for the microphone would be a reasonably flat frequency response extending to about 8 kHz. In practice a quiet room is rarely the case. Radios, passing cars, the TV, the Teletype, the phone ringing, people talking are all usual sources of background noise which might trigger the recognition system or interfere with the words to be recognized. Once this background noise mixes with the desirable signal there is not very much we can do to separate them. The most benefit in a noisy situation can be derived by achieving high signal to noise ratio at the microphone. This can be accomplished either by using a close talking microphone like the ones used by aircraft pilots or telephone operators or by using a direc-





TECHNICO

SYSTEM

16

\$299

SAVE \$\$\$

IN STORE

PRICE

MINIMUM

KIT

S PRICE S

HEATH*

H-11

\$1,350

*FOR COMPLETE COMPARISON SEE HEATH AND SEND FOR TECHNICO PRICE LIST CIRCLE INQUIRY NO

THE THE THE COL		PARE
P	ROCES	550A5
MICRO- Processor Features	TMS-9900 TECHNICO SUPER System 16	LSI-11 HEATH H-11
SINGLE Chip Cpu	YES	NO
WITH HOW. MultOIV. Incl'o.	YES	NO
COMMUNI- CATIONS REG- ISTER UNIT	YES	NO
16- REGISTERS	YES	NO

***FOR COMPLETE COMPARISON CONTACT** DEC, FOR 9900 CONTACT TEXAS INSTRUMENTS OR TECHNICO CIRCLE INQUIRY NO



HARDWARE Features	TECHNICD System 16	HEATH H-11
DUAL Floppy's	YES	NO
CASSETTES	YES	NO
VIDEO Board	YES	NO
E-PROM Programmer	YES	NO
*FOR COMPL	ETE COMPARIS	ON SEE

HEATH LITERATURE AND CONTACT TECHNICO FOR FREE CATALOG CIRCLE INQUIRY NO.

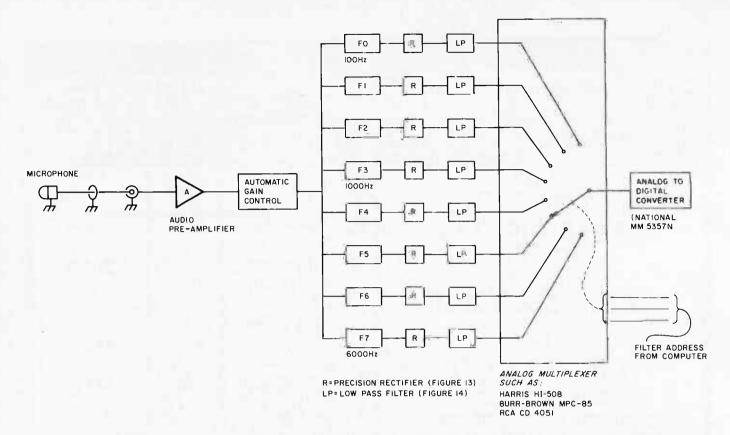


Figure 12: A detailed block diagram of a filter bank feature extractor. The output of the eight bandpass filters is sampled and digitized every 10 ms. Spectral information as well as word boundaries can be extracted from this set of data. See text for an extensive description of this particular implementation.

tional microphone. A directional microphone such as a cardioid will work best when the speaker is facing the noise source and there is no sound reflecting surface behind him. This last point is easy to overlook when using a directional mike so it is very important to remember that noise can get to the mike in its sensitive direction by reflection. A close talking mike depends basically on its distance from the speaker's mouth to separate between noise and speech and it is most helpful when the speaker moves unpredictably with respect to the noise source and when the environment is very noisy and reflective. The microphone should be positioned close to the mouth using a headphone strap or an eyeglass clip. This may or may not be a disadvantage depending on the application.

Audio Preamplifier

The audio preamplifier is quite straightforward in design being just a low level audio amplifier with flat frequency response unless it is used to equalize the response of the mike. There should be provisions to adjust its gain so that it can be matched to different mikes or background noise conditions. This is an infrequent adjustment and it should be hidden from the casual user. Changing the gain of the preamp affects the point at which the automatic gain control starts compressing and it should be done carefully.

Automatic Gain Control

As mentioned previously, the AGC should have very fast attack because in many instances the volume of speech increases very rapidly. Its release time should be 30 to 60 ms, fast enough to follow instances of quick decaying speech volume but not so fast that it will compress between glottal periods. If the AGC has a compression range of about 40 db it functions as amplitude normalizer so we do not have to do any normalization of the filter outputs in the computer.

Filter Bank

Eight filters were chosen for the filter bank simply because analog multiplexers are available with either 8 or 16 inputs and 16 filters are just too many. Another reason is that a workable system can be made with six filters as shown by George White (see references) and eight will certainly give adequate performance. There is a compromise made here between cost **modem** / 'mo • dəm / [**mod**ulator + **dem**odulator] n - s : a device for transmission of digital information via an analog channel such as a telephone circuit.

Those of us who live on the North American continent are blessed with an incredible non-natural resource consisting of a gigantic web of tiny copper wires linking virtually all of our homes and businesses together into the greatest telecommunications network in history. The Bell System and over 1600 independent telephone companies have been stringing wires and microwaves nearly everywhere for up to 100 years. Now, the 80-103A Data Communications Adapter brings this amazing network to S-100 Micro Computers.

> The 80-103A Data Communications © DCHaye Adapter is more than just a modem. It is a complete data communications sub-system combining on a single S-100 board functions which formerly required a modem, an automatic calling unit, and serial and parallel interfaces. This fully programmable unit gives you flexibility never before available at such a low cost. Fully assembled, tested, and burned in with full documentation and our standard 90 day warranty, the 80-103A is available at retail computer stores across the country for only 279.95.

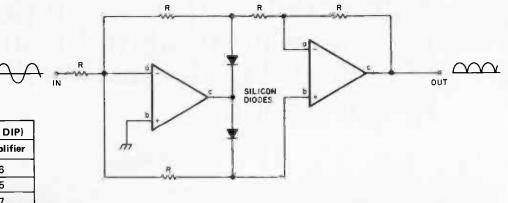
D.C. Hayes Associates Inc.

P.O. BOX 9884 • ATLANTA, GA. 30319 • (404) 231-0574

Distributed in Canada by TRINTRONICS LIMITED, Toronto

Figure 13: A precision full wave rectifier (R) used to rectify the output of each bandpass filter in figure 12.

558 Dual Op Amp Wiring Table (8 Pin DIP)			
Pin	Amplifier A	Amplifier	
а	2	6	
ь	3	5	
с	1	7	
Power: +12 V Pin 8 -12 V Pin 4			





required storage and processing time on one hand and frequency resolution on the other. An interesting study will be to vary the number of filters in a given recognition system from let's say 1 to 16 and plot the recognition accuracy versus the number of filters. The center frequencies and the bandwidths given for the filters are merely an educated guess, based on knowledge of where the "action" is in the speech spectrum and on experimental results published so far. In a practical system some "tweaking" is highly recommended to achieve best results and to the true experimenter it should be irresistible anyway. The skirt characteristics of the filters should be from 24 to 48 db per octave. Steeper slopes require more poles in the filter which in turn require precision components so the desire for steeper slopes should be traded off with the realities of implementation. There are basically two approaches to implementing the filters: First hybrid active filters using the biquad configuration such as the National AF-100 or the Kinetics Technology FS-50 or the Burr-Brown UAF-31 can be used. They are quite easy to use but they have the disadvantage that they cost a lot. Second, one can build filters out of operational amplifiers. Since we are dealing with low audio frequencies, under 5 kHz, inexpensive 741 type op amps can be used as active elements. This will be less expensive than the previous approach but you will have to build the filters yourself, not necessarily the kind of trade-off everyone likes.

Rectifiers and Low Pass Filters

The use of relatively low level signals in the system makes the use of a precision rectifier after the bandpass filters mandatory. In precision rectifier circuits op amps are used to eliminate the forward voltage drop of the silicon diodes, that is 0.7 V, thus making the circuit behave like an ideal diode. Full wave rectification is desirable to give low ripple. A suitable precision rectifier circuit is shown in figure 13. A low pass filter is suggested to smooth the output of the rectifier. A 2 pole Butterworth filter with a cutoff frequency at about 20 Hz will work well and is shown in figure 14. Instead of the low pass filter we could use an integrator that is reset every time it is read by the analog to digital converter. The integrator output would be proportional to the average of the energy in the frequency band of the given filter during the period between reads. This of course is more complicated than using just a low pass filter and it is questionable whether it will give better results. It has been used in the past though and it is covered by a patent for use in vocoders.

Multiplexer and Analog to Digital Converter

There are several monolithic 8 channel analog multiplexers such as the Harris HI 508 or the Burr-Brown MPC-85 but the RCA CD4051 is the best choice, costing only \$1 in single quantities compared to around \$15 for the others. There is no need for a sample and hold because the preceding low pass filter assures that the signal does not change quickly. An excellent choice for the analog to digital converter is the National MM5357N which at \$11.95 is three times cheaper than the competition. Making your own analog to digital converter from scratch using an 8 bit digital to analog converter could cost half as much assuming you do not count your time.

MICROCOMPUTER SOFTWARE STANDARD

CP/M[™] OPERATING SYSTEM

- Editor, Assembler, Debugger, and Utilities
- For 8080 and Z-80 Systems
- Up to four IBM-compatible floppy disks
- Documentation includes:

CP/M Features and Facilities CP/M Editor Manual

- **CP/M Assembler Manual**
- **CP/M Debugger Manual**
- CP/M Interface Guide
- **CP/M Alteration Guide**

MAC[™] MACRO ASSEMBLER

- Compatible with new Intel Macro standard
- Complete guide to Macro Applications

SID[™] SYMBOLIC INSTRUCTION DEBUGGER

- Symbolic memory reference
- Built-in assembler/disassembler

TEX™ TEXT FORMATTER

- Powerful text formatting capabilities
- Text prepared using CP/M[™] Editor

Please send me the following:

- □ CP/M[™] System Diskette and Documentation (Set of 6 manuals for \$100.
- □ CP/M[™] Documentation (Set of 6 manuals) only for \$25.

DIGITAL RESEARCH

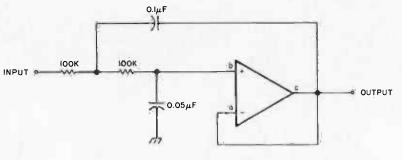
- □ MAC[™] Diskette and Manual for \$90.
- □ SID[™] Diskette and Manual for \$75.
- **TEX Diskette** and Manual for \$75.
- Send information on CP/M User's Group, high level languages and optional packages.

DIGITAL RESEARCH

NOTE: Due to the proprietary nature of CP/M™ software, please enclose your CP/M Serial No. when ordering MAC, SID, or TEX without the CP/M diskette. CP/M™ Serial No.

BankAmericard No	Exp. Date
Master Charge No	Exp. Date
Check or M.O. enclosed.	
California residents add 6% sales tax.	
Total amount of purchase \$	
Name	
Address	
City State	Zip

Post Office Box 579 • Pacific Grove, California 93950 • (408) 649-3896



1/2 558 (SEE FIG. 13 FOR PINOUTS)

ALTERNATE AMPLIFIERS INCLUDE: 741, 747, ETC.

Figure 14: A 2 pole 20 Hz low pass filter (LPF) suitable for smoothing rectified speech audio in figure 12.

You will notice that neither volume nor information as to whether the signal is voiced or unvoiced is explicitly extracted by the feature extractor of figure 12. These features are not lost. They are buried in the output of the filters. The sum of the filter outputs, for instance, at any sample point in time is the volume for that sample. A voiced sound has most of its energy under 1000 Hz and the opposite is true for unvoiced sounds. If we divide the sum of the outputs of the four higher frequency filters by the sum of the outputs of the four lower frequency filters we will get the ratio of the energy in the 1000 to 6000 Hz band to the energy in the 100 to 1000 Hz band. If this ratio is less than 1, the sound is voiced; otherwise it is unvoiced.

There are many ways of utilizing the features extracted by the filter bank feature extractor in a pattern recognizer. Actually this versatility is one of the desirable characteristics of the filter bank. Here I will describe only one possible approach to illustrate the various principles involved. Since all pattern recognition is done in software, experimentation in this area is easy and fun since you don't have to buy or build additional hardware to improve your recognizer. A pattern recognizer has two basic modes of operation: training and recognition. During training it performs the following functions:

- Word boundary detection (beginning and end).
- Pattern input and normalization.
- Reference pattern storage.

In the recognition mode, reference pattern storage is replaced by pattern matching (classification). Training is required to generate reference patterns for the words that form the vocabulary of the recognizer. When a different speaker wants to use the system, retraining is necessary to generate reference patterns for the new speaker's pronounciation of the words. Implicit in our discussion is the assumption that we limit our recognizer to isolated word recognition. Moreover, these words are to be drawn from a limited vocabulary of about 10 to 30 words in size.

Word Boundaries and Normalization

In operation, the word boundary detection module reads the output of the filter bank every 10 ms and stores it in a temporary storage area. To do this an input routine sequences the multiplexer, starts the analog to digital converter and reads the data into memory. A simple and usable means of detecting word beginnings and endings is to sum the output of the filters and compare it to a given threshold. If the energy exceeds the threshold, a word has begun. There is a precaution to be taken however when using volume for word boundary detection. Certain consonants called plosives or stops (p,t,k,b,d,g) are generated by building up pressure and then suddenly releasing it. While the pressure is being built up no sound is generated and this silence period or "stop gap" can last up to 150 ms. If this occurs in the middle of a word as in "ago" for example, the simple boundary detector will be fooled to think that two separate words occurred. This can be corrected easily by considering any "words" less than 200 ms apart to be parts of one word. Another problem arises when a noise pulse occurs without any word being said as in the case where something is dropped on the table. To prevent the word boundary detector from accepting such noise as a word, we define any sound with duration less than 150 ms as noise because words are not that short. These modifications will make the boundary detector quite successful for operation in a quiet room with a careful speaker. For any other situation considerable additional sophistication might be necessary. In a noisy environment the threshold for word detection has to be increased so that the detector will not trigger on background noise. But increasing the threshold will tend to chop off the low amplitude beginnings and endings of some words and this can affect recognition significantly. If the speaker is careless or he is physically strained when he speaks because, for example, he is lifting something heavy, breathing noises will tend to be considered as part of the word being said, further degrading recognition. In these situations a sophisticated boundary detector is very helpful in maintaining system performance. Once the beginning of a word is detected, the pattern input starts. Every 10 ms the output of the filters is sampled and stored in

OSBORNE & ASSOCIATES, INC.

The World Leaders In Microprocessor Books

If you want information on microprocessors, begin with the Osborne books.

ORDER NOW Prices increase July 1

PROGRAM BOOKS WRITTEN IN BASIC

Payroll With Cost Accounting Accounts Payable And Accounts Receivable General Ledger

These books may be used independently, or implemented together as a complete accounting system. Each contains program listings, user's manual and thorough documentation. Written in an extended version of BASIC.

#22002 (400 pages), #23002*, #24002*

Some Common BASIC Programs

76 short practical programs, most of which can be used on any microcomputer with any version of BASIC. Complete with program descriptions, listings, remarks and examples.

#21002 (200 pages)

ASSEMBLY LANGUAGE PROGRAMMING

8080A/8085 Assembly Language Programming

6800 Assembly Language Programming

These books describe how to program a microcomputer using assembly language. They discuss classical programming techniques, and contain simplified programming examples relevant to today's microcomputer applications. #31003, 32003 (400 pages each)



LON POOLE

AN INTRODUCTION TO MICROCOMPUTERS







Volume 0 - The Beginner's Book

If you know nothing about computers, then this is the book for you. It introduces computer logic and terminology in language a beginner can understand. Computer software, hardware and component parts are described, and simple explanations are given for how they work. Text is supplemented with creative illustrations and numerous photographs. Volume 0 prepares the novice for Volume I. #6001 (300 pages)

Volume I - Basic Concepts

This best selling text describes hardware and programming concepts common to all microprocessors. These concepts are explained clearly and thoroughly, beginning at an elementary level. Worldwide, Volume I has a greater yearly sales volume than any other computer text. #2001 (350 pages)

Volume II - Some Real Products (revised June 1977)

Every common microprocessor and all support devices are described. Only data sheets are copied from manufacturers. Major chip slice products are also discussed. #3001A (1250 pages)

PROGRAMMING FOR LOGIC DESIGN

8080 Programming For Logic Design 6800 Programming For Logic Design **Z80 Programming For Logic Design**

These books describe the meeting ground of programmers and logic designers; written for both, they provide detailed examples to illustrate effective usage of microprocessors in traditional digital applications. #4001, #5001, #7001 (300 pages each)

(415) 548-2805 TWX 910-366-7277 OSBORNE & ASSOCIATES, INC. • P.O. Box 2036 • DEPT. 19 •Berkeley, California 94702 • 9:00 a.m. - 5:00 p.m. Pacific Time

Price applies to orders postmarked by June 30, 1978. PRICE QTY AMT NAME Volume 0 --- The Beginner's Book \$ 7.50 6001 2001 Volume I - Basic Concepts 7.50 ADDRESS 3001A Volume II - Some Real Products (1977 edition) 15.00 8080 Programming For Logic Design 7.50 4001 CITY 7.50 5001 6800 Programming For Logic Design SHIF 7001 **Z80 Programming For Logic Design** 7.50 31003 8080A/8085 Assembly Language Programming 7.50 0 5 32003 6800 Assembly Language Programming 7.50 21002 Some Common BASIC Programs 7.50 Payroll With Cost Accounting 22002 12.50 6-1/2%. SF Bay Area residents only TOTAL 6%. California residents outside SF Bay Area Sales Tax (Calif. residents only) Payment must be enclosed for orders of 10 books or less. Shipping Charges ave enclosed: TOTAL AMOUNT OF PURCHASE Check money order

				-
S	ГАТЕ	ZIP	PHONE	
PING CHARGES	Shipping char	rges for bulk orders	to be arranged.	
th class (no charge	, allow 3-4 wee	eks within USA, not	applicable to discounted orders	s)
5.50 per book, UPS	(allow 10 days)	in the U.S.		

S1.50 per book, special rush shipment by air in the U.S.

□ All foreign orders, \$3.00 per book, for air shipment

These	books	are	scheduled	to be	published	durina	1978.
						aanng	

Please notify me when they are available:

23002 Accounts Payable and Accounts Receivable 24002 General Ledger

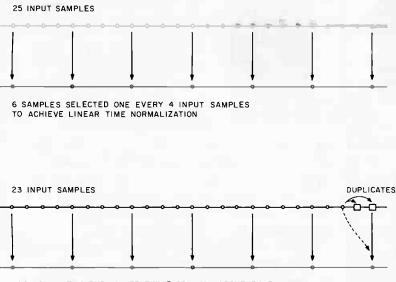
New price list effective July 1, 1978

- available after 6/30/78 initial dealer consignments
- dealer and school discounts
- foreign distributors **F8**



consecutive memory locations in the buffer area. The duration of the longest word can be expected to be less than 1.2 seconds, giving us a maximum of 120 samples to store in the buffer. Thus a 1 K buffer will be sufficient.

Upon detection of the end of the word, some form of time normalization is required before the next step. This need arises from the fact that people do not time their pronunciations the same every time. They may say "zero" one time and "zeroo" the next. Before we can do template matching, if we are to be successful, these timing variations should be removed. Linear time normalization is a technique of doing just that. To demonstrate the principle assume that the normalized word length is 16 8 byte samples and that our buffer contains 65 8 byte samples. To do time normalization, all that is necessary is to retain every fourth sample and throw away the rest, as shown in figure 15. If the number of samples in the buffer is not a multiple of 16 plus 1 $(16 \cdot N)+1$, a number of rules can be implemented to resolve the problem. For example, if there are up to four less samples than $(16 \cdot N)+1$, then samples in areas of high amplitude can be duplicated to reach a number of samples that is exactly $(16 \cdot N)$ +1. The assumption here is that in areas of high amplitude interesting things exist. It is not necessarily a correct assumption but it can give an idea of what can be done to adjust the length of the word



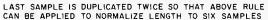


Figure 15: Linear time normalization compresses the stream of input samples to a fixed number of samples (in this case six) by selecting a sample at regular intervals. The resulting fixed length for all words facilitates feature matching for pattern recognition. Various techniques (such as duplicating samples) are used to make the number of inputs fit the selection rule. without resorting to linear interpolation. Larger discrepancies can be treated similarly but duplication should occur throughout the word to avoid stretching only a part of it. Omission of samples can be used as well, to adjust the length. Insertions and deletions can be made in a number of locations in the word based on criteria other than local amplitude. For example, deletions in the beginning or ending of words, or slow spectral changes are other possibilities. The best guide as to what works for any given system is some experimentation with various techniques.

In usual practice, all words in a vocabulary for a given system are normalized to the same length, regardless of their actual length. It might be useful, though, if a large proportion of the words of the vocabulary are distinctly different in length from the rest, for example "yes," "no," "on," "off" compared to "television," "instrument," "telephone," to have two normalization lengths. An added benefit to the obvious savings in pattern storage memory would be a reduction in classification time because there is no point in trying to find a match between a long and a short word.

A more advanced form of time normalization is based on dynamic programming techniques. It is basically a systematic approach to stretching and compressing the unknown word in time until it best fits the reference pattern. It gives excellent results but it has two drawbacks: It is time consuming and it requires storing all the input samples for a given word as reference patterns. Despite its shortcomings, its superior performance makes it a very interesting technique. Its detailed analysis is not within the scope of this article.

The final phase of the processing of the unknown word depends on whether we are in the training mode or the recognition mode. In the training mode all that is necessary after time normalization is to store the resulting pattern in memory in an area designated for the word pronounced. To improve performance two or more reference patterns may be used for a given word to account for variations in pronunciation. For example the speaker may be required to pronounce each word in the vocabulary twice (although not one immediately after the other to avoid similarity as much as possible) so that two references will be generated and stored for each word. Variations of this scheme include making the speaker repeat a word until it is sufficiently different from the first reference or changing the second reference adaptively as the system is used. In the recognition mode the normalized unknown word is compared to

* The Latest in Tape Systems *



An ASYNCHRONOUS NRZ type Recorder with remote motor start/stop. Error rate 10^8 at 4800 BAUD. Can be used from 110 to 9600 BAUD into a UART = no clocking required. This is not an audio recorder. It takes RS232 or TTL signals from the terminal or computer and gives back the same signals. No audio interface is used. Motor start/stop is manual or through TTL or RS232 signals. Tape speeds are 1.6" / 3.0" and 6.0" per second. 110 volt, 60 Hz, 5 watts. (220 Volts on

Tape speeds are 1.6'' / 3.0'' and 6.0'' per second. 110 volt, 60 Hz, 5 watts. (220 Volts on special order). Can use high quality audio cassettes (Philips Type) or certified data cassettes. Can be used in remote locations from a 12 Volt battery.

Can be used in remote locations from a 12 Volt battery. Recommended for DATA LOGGING, WORD PROCESSING, COMPUTER PROGRAM RELOADING and DATA STORAGE. Manual control except for motor start/stop. 6800, 8080 or Z80 software for file or record searching available on request with order. Used by major computer manufacturers, Bell Telephone and U.S. Government for program reloading and field servicing.

AVAILABILITY - Off the shelf.


PROVIDES MONITOR AND TAPE SOFTWARE in ROM. TERMINAL and TAPE PORTS on SAME BOARD. CONTROLS ONE or TWO TAPE UNITS (CC-8 or 3M3B).

This is a complete 8080, 8085, or Z80 system controller. It provides the terminal I/O (RS232, 20 mA or TTL) and the data cartridge I/O, plus the motor controlling parallel I/O latches. Two kilobytes of on board ROM provide turn on and go control of your Altair or IMSAI. NO MORE BOOTSTRAPPING. Loads and Dumps memory in hex on the terminal, formats tape cartridge files, has word processing and paper tape routines. Best of all, it has the search routines to locate files and records by means of six, five, and four letter strings. Just type in the file name and the recorder and software do the rest. Can be used in the BiSync (IBM), BiPhase (Phase encoded) or NRZ modes with suitable recorders, interfaces and software.


This is Revision 8 of this controller. This version features 2708 type EPROM's so that you can write your own software or relocate it as desired. One 2708 preprogrammed is supplied with the board. A socket is available for the second ROM allowing up to a full 2K of monitor programs.

Fits all \$100 bus computers using 8080 or Z80 MPU's. Requires 2 MHz clock from bus. Cannot be used with audio cassettes without an interface. Cassette or cartridge inputs are TTL or RS232 level.

AVAILABILITY - Off the shelf.



2SIO (R) CONTROLLER \$190.00 (\$160.00, Kit)



MODEL CC-8

\$185.00 (4800 Baud)

\$195.00 (9600 Baud and 220V/50 Hz)

PROVIDES MONITOR AND TAPE SOFTWARE in EPROM. EXPANDS MIKBUG with 1K of ADDITIONAL ROM PROGRAM

This is a complete tape controller for the SWTP 6800 system. Has 3K of EPROM space for your own programs. A 1 K ROM (2708) is provided with all tape and monitor functions. The ROM program is identical to our extensive 8080 ROM program.

Has one ACIA for one or two tape drives, one UART for an additional Serial port and a 4 bit parallel port for motor control. Will control one or two CC-8 or 3M3B drives with the software provided. Can be used with other tape drives controllable with 4 TTL bits if appropriate software changes are made.

Extra serial port is provided for your use with a second terminal or printer (RS232, TTL or 20 ma).

The ROM program supplements the MIKbug program and is entered automatically on reset. SWTbug compatible ROM is also available.

6800 CONTROLLER for SWTP reset. SWT \$190.00, Tested & Assmb. (\$160.00, Kit)

AVAILABILITY - Off the shelf.

Now you can use the 8080/Z80 software programs in your SWTP 6800 machine. Replaces your MPU board with a Z80 and ROM so that you are up and running with your present SWTP memory and MPS card. 1 K ROM on board replaces MIKBUG.

Z 80 BOARD for SWTP COMPUTER

AVAILABILITY - Off the shelf.



\$190.00, Tested & Assmb.

For U.P.S. delivery, add \$3.00. Overseas and air shipments charges collect, N.J. Residents add 5% Sales Tax. WRITE or CALL for further information. Phone Orders on Master Charge and BankAmericard accepted.

National Multiplex Corporation

----- 3474 Rand Avenue, South Plainfield NJ 07080 Box 288 Phone (201) 561-3600 TWX 710-997-9530

Circle 275 on inquiry card.

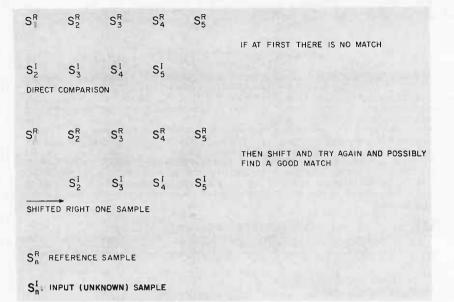


Figure 16: Shifting the unknown left and then right one position helps prevent mismatches due to missing ends or beginnings. In this case the right shift gave a good match. This test has been simplified to one parameter (S) which might be the output of one filter in a filter bank.

> each reference pattern by computing the sum of the absolute values of the differences of the features. The smallest sum indicates the best match between the unknown and that reference. This alone is not sufficient for recognition because a word that does not belong to the vocabulary of the system will always give a best match because one of the reference patterns is bound to be more like it than the others. To avoid "recognizing" words that are not in the vocabulary, we impose the restriction that successful recognition requires that the smallest difference measure will be smaller than a given threshold. This threshold has to be found experimentally for any given vocabulary. If it is too high, it will allow for acceptance of words that are not part of the vocabulary. If it is too small, words that are in the vocabulary but not pronounced very close to the stored references will be rejected.

> Word beginnings and endings usually have low amplitude and it is possible that the word boundary detector could chop them off. If that happens, it will most likely happen only occasionally and as a result there will be instances where the reference and unknown patterns are shifted with respect to each other in time. For this reason, if computer time is available, the unknown may be shifted to the right one position and the difference calculated and then to the left and the difference computed again as shown symbolically in figure 16. The smallest of the three differences thus computed is to be used as the indicator of match quality.

When a word is recognized it can be used directly to perform a function which could be, for example, the equivalent of pushing a key on a calculator. In some instances it is necessary or desirable that more than one word be used to perform a single function. For example the sequence of the words "light on" can perform the function of turning on the lights in a room. In these cases there should be a subroutine to check if the word sequence is correct. For example, the word "light" should be followed by the words "on" or "off." If the word "radio" follows, we know that either "radio" or "light" has been misrecognized. These syntactical constraints decrease the probability that an incorrectly recognized word will cause something undesirable to happen. This is due to the fact that for a sentence to be correct, all the words that form it have to be correct, at least syntactically. Syntactic constraints of course do not help when the words have the proper sequence but are still not correct. For example, if we are controlling a vehicle of sorts and we say "forward faster," if "faster" is recognized as "slower" the sentence will be syntactically correct but it will not do what we want.

Performance

The performance of a recognizer is evaluated on the basis of the percentage of the words it recognizes correctly out of the total pronounced. For a given recognizer the recognition score will vary from speaker to speaker, with the speaker's emotional condition and with the level of background noise, to mention some of the variables. Recognition scores quoted in articles and advertisements are likely to be the ones obtained with best conditions and they are not necessarily indicative of the performance of the recognizer under actual conditions. There exist three types of recognition errors: failure to recognize a given word, substitution (recognizing one word for another) and misrecognition (recognizing a word not in the vocabulary). The first type of error is in most cases merely an annoyance requiring that the user repeat the word. The last two types of error can cause problems because the recognizer will give a response which is wrong. Failure to recognize will occur when the recognition threshold (the maximum that the smallest difference sum can be to recognize a word) is set too low. Setting the threshold too high will result in misrecognition, as mentioned previously. Substitution becomes a problem when the vocabulary size is increased. To avoid substitution the vocabulary can be divided in two segments and a shift word used to switch between the two segments of the



vocabulary. The shift word can be "shift" or "change" for example. This would correspond to the shift key on a typewriter or the function ("f") key on a calculator. The user will have to remember in what segment he currently is and when a word from the other vocabulary has to be pronounced he should preface it with the shift word. The system can provide the user with an indication such as an LED to remind him of the current segment. Using a number of different shift words it is possible to extend the technique to several segments of a large vocabulary.

Advanced Systems

The hottest areas in speech recognition today are feature extraction using digital speech processing and speech understanding systems. Unfortunately both are out of the reach of the capabilities of the usual amateur computing experimenter's machines. In addition they tend to be involved theoretically so we will only briefly mention them here. Digital speech processing involves operating directly on the sampled time domain waveform and as it was mentioned earlier it requires very fast computers. One of the most usual operations is the Fourier Transform. It is computed using a fast algorithm called the FFT for Fast Fourier Transform and the result is the spectrum of the signal as was shown in the example of figure 5 (actually figure 5 is the log of the magnitude of the spectrum). Its advantage over output of a filter bank is resolution and accuracy. A typical FFT derived speech spectrum is made up of 128 frequencies spanning the range from 0 to 5 kHz. The amplitude at each frequency is specified with 12 to 16 bit accuracy. Such performance is very difficult to achieve using analog components and certainly not economical. The output of the FFT can be used directly by making different measurements on it to extract features, such as the formants. IBM is using this approach in their research effort in speech recognition which, by the way, is very well funded, in the range of millions of dollars per year.

Another digital method for speech processing is "linear prediction." It is a method by which the impulse response of the vocal tract can be extracted from the speech signal. It is basically a time domain operation and it involves predicting the next sample of the waveform on the basis of a linear combination of the N previous samples. It can be used for formant extraction but it is at times quite sensitive to minor aspects of the input signal so it is not as reliable as might be desired. When it works it gives excellent results and therefore it has a lot of promise as a formant tracking tool. It has also been used in isolated word speech recognition by storing the vocal tract impulse response it generates as reference pattern and then comparing it with the impulse response of the unknown. It gave very good results in a vocabulary of 200 words. As it would be expected, this method yields results very similar to the filter bank approach because they are very similar in substance although totally different in implementation.

Formant extraction can also be achieved with "cepstral" analysis which is based on the Fast Fourier Transform. The cepstrum is the spectrum of the logarithm of a spectrum. These operations separate the impulse response of the vocal tract from the driving function. Its name is derived from the word spectrum spelled more or less backwards because the operations involved in obtaining it are very similar to spectral analysis of a time domain signal. It gives very good results when used for pitch extraction but when used for formant extraction it is not very reliable. It tends to fail in different ways than the linear prediction methods so perhaps the two methods combined will yield good results.

All these methods will become more commonly used as computer technology advances decrease the cost of very fast computers. Because of their accuracy (at least when the data is to their liking) these algorithms are bound to play a significant role in feature extraction of future recognizers.

Speech Understanding

Speech understanding systems differ from speech recognition systems in that they do not just recognize sequences of words but instead they use knowledge about the subject of discussion to check if the word sequences make sense. They use syntactical analysis as previously mentioned as well as context analysis to improve recognition. For example, a speech understanding system used to input the moves of a chess player to the computer (an experimental system doing just that has been built at Carnegie-Mellon University) checks the recognized sentences for syntax errors and then checks whether the sentence gives a legal chess move for the particular situation. Speech understanding systems are usually designed with a specific problem domain in mind for which the semantics are known. The US Defense Department's Advanced Research Project Agency (ARPA) has spent about \$30 million on the development of a speech understanding system in the last five years. The results have not been too exciting, an indication that high performance speech recognizers are hard to build.

Commercial Systems

Threshold Technology Inc, Dialog Inc, Perception Technology and Scope Electronics all offer commercial speech recognition systems capable of recognizing isolated words from 16 to 32 word vocabularies. Of these, Threshold Technology is by far the most successful commercially and their systems are used in a variety of industrial applications, such as baggage handling in airports (the destination is spoken to the system which in turn routes the baggage) and quality control inspection (the inspector uses his or her hands to hold a micrometer and take measurements which then are spoken to the recognizer and entered in a computer for report generation). The Threshold Technology machine uses an LSI-11 and their feature extractor consists of a bank of 16 filters. It costs about \$10,000. Threshold Technology claims 99.6 percent recognition rate and operation in noisy environments.

At the time of this writing (April 1977) Heuristics Inc has announced an Altair (S-100) compatible recognizer. It sells for \$249 in kit form and a detailed description of its hardware appears in the May 1977 issue of *Popular Electronics*. It is a simple device consisting of three bandpass filters and a zero crossing detector. The filters cover the range of 150 Hz to 5 kHz. Their output is peak detected and averaged and then quantized with six bits resolution. They claim 90 percent correct recognition in a quiet environment with a cooperative speaker.

> Addresses of Commercial Speech Recognition System Manufacturers 1. Threshold Technology Inc 1829 Underwood Blvd Delran NJ 08075 2 Heuristics Inc 900 N San Antonio Rd (Suite C-1) Los Altos CA 94022 3. Dialog Systems Inc

- 639 Massachusetts Av Cambridge MA 02139
- 4. Scope Electronics Inc Reston VA 22070
- 5. Perception Technology Inc Winchester MA 01890

As a final remark, a note on recognizer performance is in order. It was mentioned before that quoted performance figures are usually the best obtained with a given system under ideal conditions. This optimistic approach reflects more than anything the difficulty of making a very good recognizer. People choose to present the best results because the bad results may look terrible and the average unimpressive. While recognition scores can be taken with a grain of salt, it would be a mistake to view speech recognizers in the same light. The correct approach is to see them as a challenge to find applications in which they are useful despite their present shortcomings. You certainly would not want to control your car with a recognizer that has a 90 percent recognition score. Yet I have seen a recognizer with an average 80 percent score do a very good job in controlling the electric wheelchair of a paralyzed patient. Think how important this is if you can only move your head and speak and the rest of the body is paralyzed totally.

I am sure that a great number of applications can be found for existing systems that I just haven't thought of yet, or that I would never imagine. Given the thousands of computer enthusiasts and their different backgrounds and the computer power they command, I wonder if there will be any stones left unturned in the applications area now that we can talk to our own speech recognizers.

REFERENCES

- Lindgren, Nilo, "Machine Recognition of Human Language," *IEEE Spectrum*, March and April 1965. A somewhat antique review of the field. This article covers history and some principles in rather nontechnical language.
- 2. Otten, Klaus, "Approaches to the Machine Recognition of Conversational Speech," *Advances in Computers*, vol 11, Academic Press, NY, 1971. Easily readable, a less antique review than Lindgren's.
- White, George, "Speech Recognition: A Tutorial Overview," IEEE Computer, May 1976. A very up to date review, rather technical at points but quite readable.
- 4. Martin, Thomas: "Practical Applications of Voice Input to Machines," *Proceedings of the IEEE*, April 1976. The author is president of Threshold Technology and from that vantage point reviews the practical side of speech recognition.

The reference lists at the end of each of the above papers are good sources of additional information.

Available for immediate delivery from Contemporary Marketing The Original, "Industry Awakening Advance in Personal Computers"



The Commodore PET -- Its technology is so advanced; its concept, so remarkable; its ease of operation, so utterly simple, and its cost so incredibly low, that overnight it has given rise to a brand new era -- The Age of the Personal Computer.

THE PET has become the standard for the emerging personal computer industry. Computer magazines, trade journals, consumer and business publications have lauded its discovery. POPULAR SCIENCE put THE PET on its October, 1977 cover, in full color, and devoted a feature news story to the coming revolution in personal and office computing. PLAYBOY, February, 1978, gave full color coverage to the "mindboggling" PET.

IN A LEAGUE WITH IBM, HP AND WANG MINICOMPUTERS

THE PET should not be confused with game products that hook up to household T.V.'s. It is a minicomputer. What sets THE PET light years apart from other computers is its price. While the others cost from \$11,000 to \$20,000 and more, THE PET, with similar capabilities and power, costs only \$795.00. One extremely important capability shared with HP's minicomputer, and full size computers, is its IEEE-488 Bus. This standard data/control channel means your PET can be directly connected to a variety of peripherals and laboratory measuring equipment. Over 120 pieces of compatible equipment such as counters, timers, spectrum analyzers, digital voltmeters and printer plotters from manufacturers such as HP, Phillips, Fluke, and Textronix are currently available.

ROM Magazine, January 1978, writes, "THE PET comes out of the box, plugs into the wall, and is ready to use." It is equipped with a CRT video display with reverse and blink features, an alphanumeric keyboard with complete graphics and a built-in standard cassette tape deck. THE PET is an exceptionally powerful think tank with 8K bytes of RAM (User Memory). Optional equipment, permits expansion to 32K. The system contains 14K bytes of ROM (Program Memory).

THE PET COMMUNICATES IN THE EASIEST COMPUTER LANGUAGE

Computers talk in many languages. The easiest is BASIC or English-like words. If THE PET wants you to press a key, it will flash, "Press such and such", right on the display. You speak back to THE PET through its full size 73-key keyboard.

EXTENSIVE CHARACTER ORIENTED GRAPHICS

The unit features a 9-inch, high resolution, 1000 character CRT. Characters are arranged 40 columns by 25 lines on an 8×8 matrix for superb graphics.

WHAT IS THE PET REALLY FOR?

It is the single most important teaching device for any computer related subject. It can help a youngster learn number facts, or help a med student do tissue analyses. It will entertain the most sophisticated data application, or the simplest inquiryresponse assignment.

IN THE LAB it handles instrumentation, process monitoring, computer aided instructions, and more. A number of Fortune 500 companies have already made PETS an integral part of their lab and general office system.

As a **BUSINESS TOOL** it will; Maintain ledgers. Illustrate cash flow charts. Keep payroll records. Create P & L's. Control inventory. Store and analyze sales data. Draw bar graphs. Issue invoices. Do statistical work. Hook up to on-line computer system.

THE PET is the only totally integrated. self-contained, personal computing system. It measures a compact $16\frac{1}{2}$ " wide; $18\frac{1}{2}$ " deep; 14" high, and weighs just 44 pounds.



Bar Graphs

Amortization Chart

Blackjack

Teaching Trigonometry

As an AT-HOME TOOL it will; Compute state and federal tax returns. Make heat and insulation analyses. Keep Christmas lists. Keep checkbook and finances up to date. Programs are even being developed to store recipes and to compute larger or smaller portion requirements.

WHO IS THE PET FOR?

Engineers, scientists, doctors, educators, students of computer science, attorneys, stock brokers, realtors, insurance people, list brokers, home economists, churches, grocery store owners, automobile dealers, sales people, organizations.

JUST FOR FUN

There is hardly a game, from Blackjack to Master Chess, that cannot be programmed into the unit. A variety of game programs is currently available

ANNOUNCING THE PET PRINTER

This powerful word processing accessory lets you print hardcopies, invoices, and com-puter correspondence. Faster than an IBM Selectric, THE PET Printer delivers 60 characters per second at a sustained rate or 3,600 characters every minute - with upper and lower case capability. Characters are 1/8" tall and printed in a 7 x 8 dot matrix. The printer uses a standard 8½" wide paper roll. And, most unbelievable – it is only \$599.95.

PERIPHERAL SECOND CASSETTE

This optional component expands storage and increases flexibility. Only \$99.95.

MILES OF SOFTWARE Listed below is a sampling of currently available PET programs. "BASIC BASIC" shows you how to write a program for the unit. You can actually develop your own programs to meet personal requirements.

GAME PROGRAMS ARE \$9.95 EACH:

GAME PROGRAMS ARE \$9.95 EACH: Black Jack Draw Poker Galaxy Games Space Flight Target Bong, Off-The-Wall Lunar Lander, Wumpus, Rotate, Tic-Tac-Toe Osero, Reverse Spacetrek Kingdom PROGRAMS AT \$14.95 EACH: Mortgage Analysis Diet Planner and Biorhythm Basic Basic-by Lodewyck and James PROGRAMS AT \$24.95 EACH:

□ basic investment Analysis-loans, annumes, return on regular and irregular sequences of payments, calendar calculations □ Stock Portfolio Recordkeeping and Analysis-keeps track of buys, sells, and dividends. Calculates current value, rates of return □ ICheckbook Recordkeeping and Analysis-keeps track of checks and deposits. Analyzes expenses by date and type PROGRAMS AT \$29.95 EACH:

PROGRAMS AT \$29.95 EACH: Dasic Math Package-matrix addition, multiplication, determinants and inverses to 16 x 16, solution of simultaneous linear equations, vector and plane geometry calculations, integration by trapezoidal, Simpson's rule or Gaussian quadrature, differentiation Basic Statistics Package-mean, median, variance, standard deviation, skewness, kurtosis, frequency distri-bution, linear regression, T-tests, correlation analyses

FREE ORIENTATION PACKAGE

Your PET comes complete with two programs and an easy-to-follow instruction manual. By working through the routines you will quickly discover how easy it is to gain command of your personal computer.

Cassette drive modified by Commodore for much higher reliability of recording and record retention High noise immunity, error detection, and correction Uses standard audio cassette tapes

THE PET is made in the United States by

SERVICE WORLDWIDE

Commodore International, a worldwide, vertically-integrated manufacturer of elec-Because your PET is self-contained and compact, professional factory service is never far away. If ever major service is re-quired, the unit can simply be returned by UPS to an authorized factory. UPS to an authorized factory PET clinic.

You can order your PET by sending a check or money order for \$795.00 plus \$20.00 for shipping and insurance. To order the PET Printer and the sender the s Printer, add \$599.95 plus \$12.00 for shipping and insurance. The Second Cassette is \$99.95. No shipping and insurance charges are required when ordering a second cassette or programs with your PET. Credit card orders are invited to call our toll free number below. Orders will be accepted on our TELEX, No. 25-5268.

CONTEMPORARY MARKETING

Contemporary Marketing is a major source for advanced electronic products. Our committment to this exciting industry is the reason why Contemporary was selected to bring THE PET to you. In comparison with other full-fledged computers, it is an incredible value. Nevertheless, we recognize that it is a substantial investment for any company or individual. Please be assured that we are pledged to protect your invest-ment. As a Contemporary PET owner, we will see to it that you are kept abreast of all new peripherals and software, as they are developed. We want you to use THE PET with complete confidence. If, for any reason, you are not satisfied with your PET, simply return it within 30 days for a prompt and courteous refund.

THE PET is perhaps the most exciting discovery in many years, and demand is enthusiastic. If our lines are busy, please call again.

ORDER DIRECT CREDIT CARD ORDERS CALL TOLL FREE 800-323-2272

ILLINOIS RESIDENTS CALL: 312-595-0461 **TELEX ORDERS: 25-5268**

Order your PET, Printer Accessory, Second Cassette and Programs from Contemporary Marketing at:

790 MAPLE LANE DEPT. BT6 BENSENVILLE, IIIINOIS 60106

OPERATING SYSTEM Supports multiple languages (BASIC resident) Machine language accessibility File management in operating system Cursor control, reverse field, and graphics under simple BASIC control Cassette file management from BASIC True random number generation or pseudo random sequence INPUT/OUTPUT All other UO supported through IEEE-488 instrum INPUT/OUTPUT All other I/O supported through IEEE-488 instrument interface for peripherals I/O automatically managed by operating system software Single character I/O with GET command Easy screen line-edit capability Flexible I/O structure for BASIC expansion with peripherals BASIC INTERPRETER BASIC INTERPRETER BASIC INTERPRETER

Contempo

Tape files, named OPERATING SYSTEM

10 significant digits; floating point Direct memory access: PEEK and POKE commands

19781

BK BASIC; 20% faster than most other 8K BASICS Upward expansion from BASIC language Strings, integers, multiple dimension arrays

TECHNICAL SPECIFICATIONS

MEMORY

MEMORY Random Access Memory (user memory); 8K internal, expandable to 32K bytes Read Only Memory (operating system resident in the computer); 14K bytes 8K-BASIC interpreter program 4K-Operating system 1K-Diagnostic routine 1K-Machine language monitor VIDEO DISPLAY UNIT 9° enclosed, black & white, high resolution CRT 1000 character display, arranged 40 columns by 25 lines 8 x 8 dot matrix for characters and continuous graphics Automatic scrolling from bottom of screen Winking cursor with full motion control Reverse field on all characters (white on black black on white) 64 standard ASCII characters; 64 graphic characters KEYBOARD

KEYBOARD

KEYBOARD 9½" wide x 3" deep; 73 keys All 64 ASCII characters available without shift. Calculator style numeric key pad All 64 graphic and reverse field characters accessible from keyboard (with shift) Screen Control: Clear and erase Editing: Character insertion and deletion CASSETTE STORAGE East Commodore designed redundant-recording schem

Fast Commodore designed redundant-recording scheme, assuring reliable data recovery

BYTE's Bugs

Caught Microprocessor Programming

John W Langner, 411 Monterey Blvd, Apt B, Hermosa Beach CA 90254, sent us a letter pointing out a relatively gross terminological faux pas which we allowed to stand in an article entitled "Take a Course in Microprogramming" by Richard Mac Millan on page 168 of the March 1978 BYTE. The terminological ambiguity of the "micro" in the common name for large scale integration computer processors comes from the fact that the term "microprogramming" is not the same as "programming a computer implemented with a microprocessor." The article should have been edited so that the term "microprogramming" never appeared in the course of its text; the title might better have been changed to "Take a Course in Microprocessor Programming."

Bug Bug

In the March 1978 BYTE's Bugs (page 46) we reported on some bugs in figure 1a of David Allen's "A Floppy Disk Interface," January 1978 BYTE, page 61. One more item should be added to the list: disconnect the line presently going to pin 9 of IC3c (the NAND gate which feeds into the \overline{CE} line of IC4). In its place run a line from pin 9 of IC3c to pin 4 of IC12b (the latter pin is also connected to pin 5 of IC3b). This change is necessary so that IC4 will be addressed when the QC and QD outputs of IC5 are at low and high levels, respectively. We thank Howard Oels of Phoenix AZ for discovering this bug in the bug.

Moving Violation

The 6800 program relocator presented on page 197 of the November 1977 BYTE should more properly be called a move routine for use with selfrelocatable code only, since it obviously will not fix the internal references of three byte jump instructions. Our thanks to Ed Smith of Ed Smith's Software Works for this information.

Your MicroComputer can be a Money-Making Machine with SOFTWARE from SYNCHRO-SOUND

Here are two Software packages that enable you to profitably make full use of the potential in your small computer system: Synchro-Sound's interactive business systems designed for use on an 8080or Z80-based microcomputer with floppy disks and a hard-copy printer. Written in Microsoft Basic (known as Altair Basic*), the software supports file maintenance, query and reporting functions. This support includes creation, modification and deletion of customer records and processing of transactions to be posted against the files.

ACCOUNTS RECEIVABLE PACKAGE

The A/R module creates a history file of charges, credit and payment records for audit purposes. Payments can be applied to a particular invoice, or to the oldest open items. Batch Mode for monthly statements, aged receivables schedule, and delinquency notice as well as on-line inquiry mode for specific information are both fully implemented.

Operators Manual & Disk-Single Copy

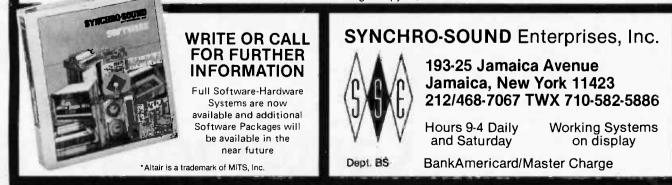
\$500.00

facilitate sales analysis. Operators Manual & Disk—Single Copy

INVENTORY PACKAGE

\$500.00

Operators Manual only— **\$35.00** refundable upon purchase of Software Package. Microsoft Disk Basic—Single Copy **\$350.00**





The inventory system maintains a current listing of stock items featuring on-line transaction processing. Reporting functions

include a master inventory listing with price and cost data,

reorder alerts, vendor specification, and summary valuations.

Year-to-date usage records are kept for each inventory item to



Circle 358 on inquiry card.



Periodical Guide for Computerists, January-December 1977, by E. Berg Publications. This is a comprehensive index of all the articles, book reviews, editorials, letters, record reviews, and miscellaneous small inserts and notes from the top 25 magazines in the field. Several thousand articles are grouped into over 60 subject categories that are listed alphabetically for easy reference. At the back is an author index, including the major areas of their expertise. An indispensable guide for anyone in the fields of personal computing, amateur radio, and electronics. 72 pp. \$5.00.

____Robots on Your Doorstep by Nels Winkless and Iben Browning. "This book will amaze you, frighten you, nauseate you, excite you...it will probably make you think about things you have never contemplated before," states the introduction to this clever and well-written account of robots: past, present, and future. Intelligence, artificial intelligence, brain structure and simulation, and characteristics of robots are only a few of the areas explored. One chapter is devoted to the personal computer revolution and how it has brought robots into the amateur's workshop. 179 pp. \$6.95.

Programming in PASCAL by Peter Grogono. This book is an excellent introduction to one of the fastest growing programming languages today. The text is arranged as a tutorial containing both examples and exercises to increase reader proficiency in PASCAL. Besides sections on procedures and files, there is a chapter on dynamic data structures such as trees and linked lists. These concepts are put to use in an example bus service simulation. Other examples range from the Tower of Hanoi problem to circumscribing a circle about a triangle. **Programming in PASCAL** is sure to hold the reader's interest. 359 pp. \$9.95.

____Z80 Programming for Logic Design by Adam Osborne, Jerry Kane, Russell Rector, and Susanna Jacobson. Here's the book we've all been waiting for! It's third in the series of Osborne's programming for logic design books (the 8080 and 6800 books). Written for both programmers and logic designers, it explains how an assembly language program can replace non-programmable logic devices—with direct reference to the Z80 microcomputer. 352 pp. \$7.50.

There will be a one dollar price increase on July 1, 1978, so order now and save!

____8080A/8085 Assembly Language Programming by Lance A. Leventhal. This book provides an introduction to assembly language programming for the 8080A and the 8085 processors. Included are sections on the instruction sets for the two processors, assemblers, simple program examples, code conversion, tables and lists, subroutines, IO, interrupts, program design, and debugging. Many examples and illustrations are included to cover critical points. 467 pp. \$7.50.

There will be a one dollar price increase on July 1, 1978, so order now and save!

_____How to Profit from your Personal Computer by Ted G. Lewis. If you have wanted to use your personal computer in a profitable manner, and you feel you need some help planning programming techniques for common business applications, this book is for you. Enjoyable and readable, it contains suggestions for accounting, payroll handling, inventory management, and sorting mailing lists. Many terms and notations are explained. Sample programs in BASIC, the use of blueprints to design program structure, and a full glossary of terms are a few of this book's special features. 191 pp. \$7.95. <u>— Microcomputer Primer</u> by Mitchell Waite and Michael Pardee. Here's a microprocessor tutorial for readers having some electronics background. Microcomputer Primer concentrates on the hardware of microcomputers (although there are sections dealing with software) with chapters on basic computer concepts, hardware, programming, memories, and number systems. A full complement of photos and schematics accompanies the text. 224 pp. \$7.95.

____Programming a Microcomputer: 6502. This informal, well-written book may be just what you need to enter the world of microcomputers. Caxton C. Foster uses the 6502 as a basis for discussing the techniques of writing programs. The chapters include simple, practical example programs for creating a Morse Code oscillator, combination lock, tune player, digital clock, and more. The emphasis is on clarity, and the many illustrations and flowcharts help get the author's points across. 231 pp. \$9.95.

Programmable Calculators by Charles J. Sippl and Roger J. Sippl. This large (526 pages) book is an exhaustive survey of the programmable calculator field covering its history and present status. Chapters deal with the basic calculator, advanced handheld products, RPN (Reverse Polish Notation) versus algebraic notation, desktop calculators, and programming the programmable calculator. Examples and illustrations abound in this useful reference work. \$14.95.

Here are two big packages of fascinating information and practical guidelines from the symposiums held at the 1977 and 1978 West Coast Computer Faires.

____The First West Coast Computer Faire Conference Proceedings, edited by Jim C. Warren, Jr., contains 336 pages covering such topics as: tutorials for the computer novice, human aspects of system design, robots (including the text of a talk by science fiction writer Fred Pohl), computers for the physically disabled, education, electronic mail, music with computers, hardware, software—the list goes on. \$12.00.

_____The Second West Coast Computer Faire Conference Proceedings, edited by Jim C. Warren, Jr., is 505 pages and covers many of the above topics plus others such as: computers for the visually handicapped, exotic computer games, high level design for microprocessors, computer articles for business and crafts, homebrewed equipment, and speech input and output. You can't miss for only \$13.00.

_____Up your Own Organization! by Donald M. Dible. A great handbook on how to start and finance a new business, this is the most comprehensive reference we've seen on the subject. For the programmer-consultant or the basement homebrewer-turned-entrepreneur, this is your book. It is recommended in the Bank of America Small Business Reporter and Changing Times magazines. 372 pp. Available for \$14.95 in hardcover.

_____Fundamentals of Recordkeeping and Finance for the Small Business by Robert C. Ragan, CPA, and Jack Zwick, Ph.D. Once you have your organization or business up and running, records must be kept. What should I keep, and how do I record them? This book on fundamentals will give you a helpful start. Section One deals with maintaining records, protecting assets, and providing a basis for planning. Section Two provides a starting point for ownermanagers who want to sharpen their financial management skills. 196 pp. Only \$10.00 in hardcover.

Dealer orders on quantity purchases invited.

BITS The Microcomputer Bookstore

Continued from page 11

Shore) who decided to feed the output from his orbital motion program into our music system (instead of data that represented conventional music). The results were very intriguing, and quite modernly musical. They helped us all see the power of allowing human imagination to work with objects that represent a new kind of clay or paint—in this case algorithms for solving differential equations! The designer of the music system (Jeff Lederer) had obviously developed a use of technology that was radically different from the fanciest of "record players."

The same ideas apply to color graphics. Photo 1 shows a very simple example of using an algorithm as a creative adjunct. The first slide shows a static use of the medium. The artist simply used a light pen to "paint" a bouquet of flowers on the screen of a Compucolor 8051. Photo 2 shows what happens when the computer is no longer static. In this case it uses two algorithms: one to draw nothing more than the simple elegance of a sine curve, the other to join the artist's light pen input to the computer's sine curve with vectors. Our feeling is that the second mode is great for people (including very young kids) who haven't yet developed the techniques needed for painting a bouquet of flowers or composing a two-dimensional space abstractly (which is what the sine function does in this context). From the point of view of technical competence, the first mode (static computer) is the more advanced one. The function of the second mode is to get the user thinking creatively so that he or she can eventually go beyond what the machine helped start.

Translating this idea into a general philosophy of "Why personal computing?" gives the unexpected but heartening answer: "To help people do things computers can never do."

> Tom Dwyer Margot Critchfield 325 N Craig St Pittsburgh PA 15213

Tom Dwyer and Margot Critchfield's article, "Color Graphics on the Compucolor 8051," appeared on page 32 of BYTE May 1978.

Announcing . . .

SMALL BUSINESS COMPUTERS Magazine

The magazine for users and potential users of small business computer products and services

- The monthly magazine for businessmen in the process of purchasing or installing their first computers.
- The practical how-to publication written in non-technical language and stressing business applications for small computer systems. Each monthly issue includes:

FEATURE SURVEY REPORTS: Such as, Software Packages for Small Business Applications, Small Manufacturing Systems, Inventory Control Systems, Microcomputer Business Appliactions, and so on.

APPLICATION STORIES: Real-life examples of computer applications in the small business environment — capabilities, benefits, what to watch for, and much more of direct interest to the small businessman.

COMPUTER PROFILES • IDEAS AND INNOVATIONS • INFORMATIVE ADS

SPECIAL CHARTER SUBSCRIPTION 12 issues @ 50% off Receive the next 12 issues of Small Business Computer Magazine for just \$9.46 50% off the cover price

Mail the coupon today to: SMALL BUSINESS COMPUTERS Magazine 33 Watchung Plaza • Montclair, NJ 07042

□ YES. Enter my charter subscription at the ¹₂-price cost of \$9 for 12 monthly issues. □ Check enclosed. □ Bill me.

Name	
Organization	
Address	and and some the second se
City/State	Zip

TEXT EDITING DREAMS AND REALITIES WITH AN AM-100

This is in response to your March 1978 editorial. A friend of mine asked me two years ago to create a keyboard especially for him. He was at that time employed as a phototypesetter for the *Los Angeles Free Press*. As a result I got heavily involved in the discrepancies between the needs of a typesetter and the available [Singer-Friden-Burroughs-1BM-3%&†*(\$+&!&%] word processors! Therefore, your editorial on the desire for a truly sophisticated editor stirred some painful memories of TTS book codes, incompatible character sets and paper tape format, TTL logic, etc. The project never did "fly" right.

However, since that time I've come across (and purchased) a system that I am surprised you haven't given heavier mention of in your magazine. I am referring to the Alpha Microsystems AM-100. Let me explain why I feel it could result in the editor you are searching for.

The AM-100 processor is a two board realization designed to interface with a parallel operating 8080/Z-80 CPU on the Altair (S-100) bus. It uses the Western Digital WD-16 chip set, which is an extended version of the DEC LSI-11, but using special microcoding to create a more powerful instruction set. Using this, Mr Wilcox has made an operating system similar to UNIX, with some features of DECsystem 10. Included in the software bundled with the processor is the operating system (it supports eight users with full timesharing protocols), a powerful macro assembler, BASIC, LISP, and a system EDIT.PRG, all disk oriented. For a preliminary feel for what this means, read Dr Dobb's Journal, volume 2, number 1, page 3. The AM-100 system manuals comprise, at present, over 250 pages of closely packed information.



Robert Williams President, Cheesy Operations Micromouse Enterprises POB 69 Hollywood CA 90028

IMPROVING RELATIVE ADDRESSING FOR THE 8080

I read with great pleasure Mr Gaskell's article on "Relative Addressing for the 8080" in the December 1977 BYTE. The approach to implementing the relative jumps was superb.

However, having been working with microcomputer applications for several years, I have learned that any program can be made shorter and faster with a little effort! Moreover, optimization in the case of the relative addressing routine is even more critical than usual since the code will be executed with incredible frequency if most of the jumps in a main program are relativized. The key to optimization is selecting a value for BIAS such that (BIAS+4) is a multiple of 256. The program section in both its original and optimized form is shown below. The optimized version saves two microseconds (at 2 MHz).

Gaskell's version LXI D, -(BIAS+4) DAD D

Lewis' version MVI A, -(BIAS+4)/256 ADD H MOV H,A

I would like to say that no further optimization is possible but the rule says, "any program can be made shorter and faster." Suppose we select BIAS =FEFC! Then -(BIAS+4) becomes 100 hexadecimal and the code becomes:

> Lewis' version 2 INR H

This final version saves 7.5 microseconds over the original version! The routine is now completely optimal!

> Jim Lewis Micro Logic Corp 100 Second St #213 Hackensack NJ 07601

ODE TO THE ROM

An age of human error is coming to an end. And the monolithic ROM accelerates the trend.

ROM makes decisions certain (once programmed properly). It's the ideal electronics to relieve anxiety.

You forget and I forget what to do and when. And pushing one wrong button may precipitate our end.

But put a faithful ROM in charge and leave your cares behind. The electronic ROM keeps watch with all attentive mind.

Computers whirl and engines hum 'neath ROM's intent control. It does what it's supposed to do. (It has no other goal.)

Let's hear a cheer from ROM, my friends, and celebrate its ends. A servant so impeccable is rare as teeth in hens.

> Bob Schweitzer 1501 Palm Av Richmond CA 94805

A BIT SIMPLER?

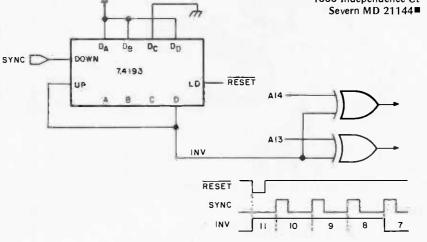
While I liked Frank Holman's idea in the March 1978 BYTE (page 185) of forcing the address bits high so that the 8080 resets to a location in high memory, the method could have been

+ 5 V

implemented in a slightly simpler fashion. The diagram below uses two fewer ICs.

Thus the 7404 and 7474 are eliminated. Also, the inverter in the original circuit could have been replaced by one of the EX-ORs in the 7486.

> Steve Bresson 1666 Independence Ct Severn MD 21144■



S-100 BUS COMPATIBLE. The EMM 1104 single card plug-in memory has been field tested and proven in a variety of systems including the Poly 88, IMSAI, MITS, COMPAL-80, TLD and CREMENCO. 16K BYTES ON A CARD. Convenient plug-in card, fully burned-in, tested and guaranteed by one of the industry's largest memory suppliers. NMOS STATIC RAM. The 4K static RAMs have been proven in applications ranging from single chip memories to IBM 370 add-on systems. They are fast, reliable, and no refresh cycle is required.

See your dealer, or contact us for complete information.

≒nµ

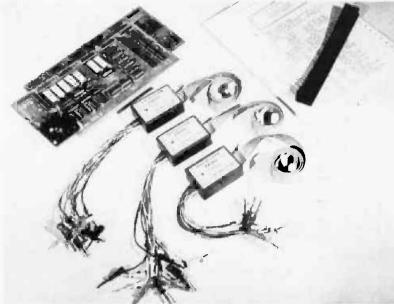
S-100 Bus Compatible Memory

16K bytes on a card

NMOS static RAM

Commercial Memory Products, a Division of Electronic Memories & Magnetics Corp. 12621 Chadron Avenue • Hawthorne, California 90250 • Telephone (213) 644-9881

DATALYZER . . . a 24 channel Logic Analyzer for your S100 Bus



24 Channel LOGIC ANALYZER, complete with 2 cards and 3 sets of probes.

Features

- 24 channels with 256 samples each.
- Display of disassembled program flow.
- Dual mode operation external mode analyses any external logic system. Internal mode monitors users data and address bus.
- Selectable trigger point anywhere in the 256 samples.
- 0-16 bit trigger word format or external qualifier.
- n 8MHz sample rate
- Synchronous clock sample with coincident or delayed clock mode.
- User defined reference memory.
- Displays and system control through keyboard entry.
- = TTL Logic level compatible (15 pf and 15 µa typical input loading.)





Displays in Hex




Displays in Binary

The DATALYZER

Display of disassembled program flow.

Designed to plug easily into your S-100 Bus, the DATALYZER is a complete system — for only \$595. Display of disassembled program flow is a standard feature, not an extra. And the low price includes 30 logic probes, so you can hook up immediately, without additional expense.

The DATALYZER is available in kit form (\$595), and as a fully assembled device on two PCB's (\$695). Operators' manual \$7.50. A substantial warranty, and the Databyte, Inc. commitment to service make the DATALYZER a worthwhile investment.



7433 Hubbard Avenue Middleton, Wisconsin 53562 Tel: (608) 831-7666

BYTE's Bits

ACM Seeks Nominations for Annual Grace Murray Hopper Award

The Association for Computing Machinery is seeking nominations for its Grace Murray Hopper Award, given each year to the outstanding young computer professional selected on the basis of a single recent major technical or service contribution to the computer industry. In order to qualify, candidates must have been 30 years of age or less at the time the qualifying contribution was made.

The award will be presented at the opening session of the association's Annual Conference on December 4 1978, in Washington DC. The award is in the amount of \$1000, donated by the Univac Division of Sperry Rand, and is accompanied by a certificate.

While the award is given to the outstanding young "computer" professional, emphasis for the 1978 award will be placed on contributions in the fields of business data processing and personal computing. The committee felt that these fields have not been adequately rewarded for outstanding contributions in the past.

The last three winners of the Grace Murray Hopper Award were: Edward A Shortliffe, for his development of a program that consults with physicians about diagnosis and treatment of infection; Allen L Scherr, for his pioneering study in quantitative computer performance analysis; and George N Baird for the development and implementation of the U S Navy's COBOL compiler evaluation system.

Nominations, which may be made by the nominees themselves, should be sent to:

Richard G Canning Chairman, ACM Grace Murray Hopper Award Committee 925 Anza Av Vista CA 92083

In order to be considered for the 1978 award, nominations should be received by Mr Canning no later than June 30 1978.

Please include the following information.

- 1. Name, address and phone number of the person making the nomination.
- 2. Name, address and phone number of the nominee.
- 3. A statement (200 to 500 words) on why the candidate deserves the award, describing the contribution.
- 4 The date of birth of the nominee and the date on which the qualifying work was completed.

Carnegie-Mellon Sponsors a Workshop

Carnegie-Mellon University will sponsor an intensive five day microcomputer workshop June 5 thru 9 1978 on the CMU campus. The program will include hands on experience for those who have a serious interest in applying microprocessor systems to a practical problem. It is intended to provide a foundation of theoretical knowledge and practical experience about the capabilities and limitations of microcomputers and what it takes to apply them on the job.

The concepts and techniques introduced in class are implemented by more than 12 hours of hands on problem solving experience. The workshop format emphasizes opportunities to review and discuss the sample problems and their alternative solutions with the faculty and other class members.

For more information call Gerry Cohen at (412) 578-2207 or write Post College Professional Education, Carnegie Institute of Technology, Carnegie-Mellon University, Schenley Park, Pittsburgh PA 15213.

Harvard University Announces International Computer Graphics Week

Harvard University has announced an international Computer Graphics Week July 23-28 1978, to be sponsored by the school's Laboratory for Computer Graphics and Spatial Analysis.

The event will focus on the Laboratory's International Users Conference on Computer Mapping Software and Data Bases: Application and Dissemination. At the conference over 100 speakers and numerous exhibits from the commercial, educational and governmental sectors will show how computer mapping is being used in city and regional planning, social services, public safety, transportation and engineering, ecology and the environment, energy, public health, marketing, research and development, management information systems and university research and instruction.

In addition there will be an in-depth review of currently available computer mapping software and data bases, as well as sessions on thematic map design principles and a hands-on workshop at the Harvard Laboratory. Among special features will be a session on software and data base distribution and marketing and an executive briefing seminar to discuss the relevance and projected impact of computer mapping in the commercial sector. For more information, contact Ira Alterman at the Center for Management Research, Executive Plaza, 850 Boylston St, Chestnut Hill MA 02167, (617) 738-5027.

Hobbiests! Engineers! Technicians! Students!

Write and run machine language programs at home, display video graphics on your TV set and design microprocessor circuits-the very first night-even if you've never used a computer before!

ELF II featuring RCA COSMAC microprocessor/minicomputer

\$**QQ**95

Get "hands on" experience with a computer for just \$99.95. Then, once you've mastered computer fundamentals, expand ELF II with low cost add-ons and you've got an advanced personal computer nowerful to solve business, industrial or scientific aroblems

Learning Breakthrough! A Short Course On **Microprocessor And Computer Programming** Written for anyone! Minimal background needed!

Using advanced computers is now as easy as driving a car with an automatic transmission. We will teach you, stee instruction by instruction, how to use an RCA COSMAC computer.

Not only does our short course *explain*, computers, it helps anyone write and run programs and solve complex problems requiring a computer. Knowing how a computer

problems requiring a computer. Knowing how a computer works can help you ... (1) Spol situations where a computer can assist you in business, industry personal applications, etc; (2) Seleci the most economical computer (or microprocessor) and related hardware for your specific needs; (3) White and run the programs you need; and (4) Keep your computer costs down. This course was written for ELF II users but ... *it's a* blockbuster for every RCA COSMAC user or owner!

Stop reading about computers and get your hands on one. ELF II is an outstanding trainer for anyone who needs to use a computer to maximize his or her personal effectiveness. But ELF II isn't just a trainer. Expanded, it becomes the heart of a powerful computer system.

For \$99.95 You Get All This-

No other small personal computer offers video output and ELF II's expansion capabilities for anywhere near \$99.95. ELF II can create graphics on your TV screen and play electronic games! It pays for itself over and over again in the fun it provides for your whole family. Engineers and hobbiests can use ELF II in microprocessor-based circuits as a counter, alarm, lock, thermostat, timer, telephone dialer, etc. The possibilities are endless!

lock, thermostat, timer, telephone dialer, etc. The possibilities are endless! The ELF II Explodes Into A Giant! Once you've mastered computer fundamentals, ELF II can give you POWER! Plug in the GIANT BOARD™ and you can record and play back your programs, edit and debug programs, communicate with remote devices and make things happen in the real world. Add Kluge Board to solve specific problems such as operating a more complex alarm system or controlling a printing press. 4k memory units let you write longer programs and solve even more sophisticated business, industrial, scientific and personal finance problems. Add ELF II Thny BASIC And Keyboard!

To make ELF II easier to use, we've developed ELF II Tiny Basic. It lets you program ELF II with simple words you can type out on a keyboard such as PRINT, RUN and LOAD. ELF II responds by displaying answers on your printer, video monitor or TV screen. Write And Run Programs The Very First Night!

The ELF II kit includes all components and everything you need to write and run your own

programs plus the new Pixie Graphics chip that lets you display any 256 byte segment of memory on a video monitor or TV screen. No wonder ELF II is now being used as a trainer in many high schools and universities.

games. ELF II can be assembled in a single evening and you'll still have time to run programs including games, video graphics, etc. before going to bed!

\$39.95 kit.	off a video monitor of the screen, no wonder EEP it is now being used as a trainer in many light
 4k Static RAM. Addressable to any 4k page to 64k. 	schools and universities.
Uses low power 2102's. Chip select circuit allows	Easy instructions get you started right away, even if you've never used a computer before.
original 256 bytes to be used. Fully buffered.	The newly expanded ELF II Manual covers assembly, testing, programming, video graphics and
Onboard 5 volt regulator. \$89.95 kit.	games.
 Prototype (Kluge) Board accepts up to 36 I.C.'s 	ELF II can be assembled in a single evening and you'll still have time to run programs
including 40, 24, 22, 18, 16, 14 pin. Space available	including games, video graphics, etc. before going to bed!
for onboard regulator. \$17.00.	SEND TODAY!
 Gold plated 86-pin connector. \$5.70. 	
 ELF II Full ASCII Keyboard. Upper and lower 	NETRONICS R&D LTD., Dept. BY-6 (203) 354-9375
case. \$64.95 kit.	333 Litchfield Road, New Milford, CT 06776
• 5 amp Expansion Power Supply. Powers the	□ YES! I want to run programs at home and have enclosed: □ \$99.95 plus \$3
entire ELF II (Not required unless adding 4k RAM	p&h for RCA COSMAC ELF II kit.
boards.) \$34.95 kit.	55.00 for RCA 1802 User's Manual.
All of the above PC boards plug directly into	
ELF II's expansion bus.	\$4.95 for Short Course on Microprocessor & Computer Programming.
	ELF II connects to the video input of your TV set. If you prefer to connect ELF II to your
ELF II TINY BASIC	antenna terminals instead, enclose \$8.95 for RF Modulator.
Communicate with ELF II in BASIC! ELF II Tiny	□\$39.95 plus \$2 p&h for ELF GIANT BOARD™ kit.
BASIC is compatible with either ASCI1 keyboard and	4k Static RAM kit, \$89.95 ea. plus \$3 p&h.
TV screen or standard teletype/video terminal	🗆 \$17.00 plus \$1 p&h for Prototype (Kluge) Board.
utilizing RS 232-C or 20 mil TTY interface.	🗆 \$34.95 plus \$2 p&h for Expansion Power Supply kit.
Commands include SAVE and LOAD for storing	Gold plated 86-pin connectors at \$5.70 ea.
programs on standard cassettes, a plot command to	🗆 \$64.95 plus \$2 p&h for ASCII Keyboard kil.
display graphic information and special commands	□ \$14.95 for ELF II Tiny BASIC cassette.
for controlling ELF II 1/O devices. 16-bit integer	■ □ I want my ELF II wired and tested with the power transformer, RCA 1802 User's
arithmetic, ±, x, ÷, (). 26 variables A-Z. Other	Manual and Short Course on Microprocessor & Computer Programming for \$149.95
commands include LET, IF/THEN, INPUT, PRINT,	plus \$3 p&h.
GO TO, GO SUB, RETURN, END, REM, CLEAR,	Total enclosed (Conn. res. add tax) \$C Check here if you are enclosing
LIST, RUN, PLOT, PEEK, POKE. Comes with	Money Order or Cashier's Check to expedite shipment.
maintenance documentation and excellent user's	
manual that allows even beginners to use ELF 11 for	NAME E
sophisticated applications. (4k memory required.)	
\$14.95 on cassette tape.	ADDRESS
Coming Soon D-A, A-D Converter • Controller	
Board . Cabinet . Light Pen (Lets you write or draw	
anything on a TV screen. Imagine having a "magic	
wand" that writes like a crayon!)	
	The second secon

Circle 280 on inquiry card.

. ē

.

٠ .

ELF II

Board and ASCII

TV screen

\$30 95 kit

Keyboard

by NETRONICS as featured in POPULAR ELECTRONICS

shown with optional 4k Memory Boards, GIANT BOARD™, Kluge

SPECIFICATIONS

SPECIFICATIONS ELF II features and RCA COSMAC COS/MOS 8-bit microprocessor addressable to 64k bytes with DMA. interrupt, 16 registers, ALU, 256 byte RAM, full hex keyboard, two digit hex output display, 5 slot plug-in expansion bus (less connectors), stable crystal clock for timing purposes and a double-sided, plated-through PC board plus RCA 1861 video IC to display any segment of memory on a video monitor or TV screen.

EXPANSION OPTIONS

• ELF II GIANT BOARDTM with casssette 1/0, RS 232-C/TTY 1/0, 8-bit P 1/0, decoders for 14 separate 1/0 instructions and a system monitor/editor. Turns ELF II into the heart of a full-size system with massive computing power!



NORTH STAR

Z-80 BEST VA	ALUE — SAVE 15%
and drive. Kit L	py Disk System w/BASIC ist \$699 . SPECIAL \$599 \$799 68 9
	459.329 329 379
Assembled List	oard, Kit List \$199 169 ^{ss} \$259
CPM Disk Operati for North Star (ng Sys. Conversion Pkg. latest version) 145
North Star Disk	ftware for North Star on (specify if for TDL System use) 249
НО	RIZONS
A.L.L	
- ALL	MODELS —
	MODELS —
ABSOLUTE	
ABSOLUTE AND BES	LY BEST PRICES
ABSOLUTE AND BES CALL FOR Horizon-1, Kit Lis	LY BEST PRICES ST DELI VERIES

Assembled and tested List \$2349

CROMEMCO

TOP-SHELF Z-80 SYSTEM

SAVE 15% — and more!
System 2 List \$3990 \$ 3490.00
System 3 List \$5990 4999.95
Z-2 Kit List \$595 505.00
Assembled List \$995 845.00
Z16KZ-K 16K RAM Board, Kit ONLY 399.00
Assembled List \$795 599.00
CROMEMCO BOARDS LESS 10%
INQUIRE ABOUT NEW CROMEMCO
MULTI-USER BASIC SYSTEM!

TDL SAVE UP TO 50% EXTREMELY VERSATILE!

System Monitor Board, less Zapple Monitor ROM and on-board RAM,

Kit, formerly \$295..... \$ 147.50 Assembled, formerly \$395.... 197.50 Board as supplied features power-on jump, parallel I/O port, two serial I/O ports, plus cassette interface.

Zapple Monitor ROM or 1K RAM for above 29.95

Xitan Alpha 1 List \$993 SUPER BUY 789.00 SUBSTANTIAL SAVINGS – ALL XITANS

ALL TDL HARDWARE AND SOFTWARE AT LEAST 15% OFF!

BARGAIN SYSTEM SAVE OVER \$500

Contact us for a system equal to a Xitan!

For Handling, shipping, and insurance, add \$10 per mainframe, \$3 per disk drive, \$2 per board.

- SEND FOR FREE CATALOG

MiniMicroMart, Inc. 1618 James Street Syracuse, New York 13203 Phone: (315) 422-4467

National Bureau of Standards Symposia: Microcomputers

Current and future benefits of microcomputer technology will be weighed at the Symposium on Microcomputer Based Instrumentation, to be held at the National Bureau of Standards (NBS), Gaithersburg MD, on June 12 and 13 1978. Sessions in four major areas, each highlighted by an overview presentation, will focus, respectively, on microcomputer technology, applications to scientific instrumentation, microcomputer interface standards, and applications to industrial process control. This symposium, cosponsored by NBS, the Institute of Electrical and Electronics Engineers (IEEE) Computer Society, and the IEEE Group on Instrumentation and Measurement, will mark the opening of a series on Challenges in Science and Technology.

The symposia series, instituted by NBS Director Dr Ernest Ambler, is intended to encourage a cross-fertilization of ideas from many disciplines. Participating scientists of diverse backgrounds will jointly assess current trends and future needs. Each symposium will feature contributed or invited papers from within and outside the bureau.

Major papers at the June 12 and 13 symposium will include:

- Microcomputers for Biomedical and Clinical Applications
- Microprocessor Based Satellite Controlled Clock
- Fault Tolerance in Distributed Architectures
- Microcomputers in the Linear World
- Control of a 1 Gigahertz CCD Transient Digitizer
- Automating Analytical Instrumentation

For more information on sessions or schedules of the microcomputer symposium, contact Bradford M Smith, Room A130 Technology, National Bureau of Standards, Washington DC 20234, (301) 921-2381.

The second event in the series will be the Symposium on Atomic and Molecular Science and Technology, September 7 and 8 1978. For details contact Dr Stephen J Smith, Joint Institute for Laboratory Astrophysics (JILA), National Bureau of Standards, Boulder CO 80303, (303) 499-1000, extension 3631.

Tentatively scheduled for January 1979 is the third in the series, the Symposium on Mathematical Modeling. For details contact Dr J R Rosenblatt, NBS Applied Mathematics Division, Room A337 Administration, Washington DC 20234, (301) 921-2315.

Coordinating the Symposia on Challenges in Science and Technology is Dr Helmut Hellwig, NBS Time and Frequency Division, Boulder CO 80303, (303) 499-1000, extension 3277.



PROFESSIONAL TERMINAL

COMPLETE BUSINESS SYSTEM

With keyboard and video terminal, Z-80 processor, 32K memory, dual minifloppy disks (286 kilobytes), Teletype 43 printer (30 cps pin-feed platen), Extended BASIC Software, assembled and tested with interfaces ready to use – ALL for ...



S-100 MEMORY BOARDS

Dynabyte* 16K Dynamic RAM Module List \$390.		
Dynabyte* 16K Fully Static RAM Modu Model 1625, 250ns List \$555 Model 1645, 450ns List \$525	444 420	
Dynabyte* 32K Fully Static RAM Modu Model 3225, 250ns List \$995 Model 3245, 450ns List \$925 * ASSEMBLED AND TESTED – ONE YEAR WARRA	796 740	
SD 32K Dynamic w/8K, Kit SD 32K Dynamic w/16K, Kit SD 32K Dynamic w/32K, Kit	149 249 449	
16K Static (Famous Brand) formerly sold at \$699		
ASCII KEYBOARDS in enclosure (surpli		

ASCIT KEY BOARDS in enclosure (surplus) STARTING AT: \$ 44.95 IBM 735 I/O SELECTRICS (used) from \$395 TELETYPES (immediate delivery)

KSR-33 (used) as low as \$ 495 ASR-33 (used) as low as 695 NEW MODEL 43, 30 cps starting at 995 Famous DECwriter II (new) 1490 ALL PRICES PLUS SHIPPING

SEND FOR FREE CATALOG

MiniMicroMart, Inc. 1618 James Street Syracuse, New York 13203 Phone: (315) 422-4467

Circle 251 on inquiry card.

MUMPS Group to Meet in San Francisco

MUMPS Users' Group (MUG) will meet in San Francisco CA on June 7 thru 9 1978, at the Jack Tar Hotel. The conference includes all day tutorials on programming in MUMPS, ambulatory care information systems, technical aspects of ANSI Standard MUMPS, formal presentations of medical and nonmedical applications, panel and discussions on applications on computers in medicine. The conference is the same week as the NCC in Anaheim CA. For more information contact Pat Zimmerman, Dept of Biometry, Wearn Research Bldg, University Hospitals, Cleveland OH 44106.

What Might Be Called CACHE's On Line Graffitti (COG)

In a recent phone conversation with Ward Christensen, confirmed by a copy of The CACHE Flash newsletter, I learned about an experiment called the Computerized Bulletin Board System. This system was implemented over a weekend by Ward and another member of CACHE, Randy Suess. It is an 8080 computer system, floppy disk and auto answer modem running 24 hours a day just to see what happens. According to its originators, all you do is call (312) 528-7141 with a 110 bps or 300 bps modem handy, connected to your terminal (or your computer emulating a terminal). When the tone is heard (assuming you don't find a busy signal because of all the other people reading this notice who are trying the same operation) you connect your modem and proceed with an interactive sequence. A session begins when you slowly type a series of isolated carriage returns (ASCII hexadecimal code 0D) which enable the system to determine the speed of your terminal. After that, the system provides the caller with interactive prompting about its various functions. The system has been running since early this year; according to Ward people have been calling and leaving messages from all over the country. It represents a practical implementation of some of the networking concepts which people are talking and writing about for use with personal computers. For those unfamiliar with the organization, CACHE is the Chicago Area Computer Hobbyist Exchange, located at POB 52, South Holland IL 60473, with meetings once a month on the third Sunday of the month. For more information call Dave Jaffe, (312) 849-1132.

Bulletin Board System

The interactive Bulletin Board system implemented by Ward Christensen and

Introducing Bit Pad.


The new, low-cost digitizer for small computer systems.

Bit Pad is the newest product from Summagraphics, the leading producer of professional digitizers. It has a small 11-inch active area and a small \$555 price tag. But the list of applications is as big as your imagination.

Better than a joystick or keyboard for entering graphic information, it converts any point on a page, any vector, any distance into its digital equivalents. It's also a menu for data entry. You assign a value, or an instruction to any location on the pad. At the touch of a stylus, it's entered into your system.

Who can use it? Anyone from the educator and the engineer to the hobbyist and the computer games enthusiast. The data structure is byte oriented for easy compatibility with small computers, so you can add a power supply, stand-alone display, cross-hair cursor and many other options.

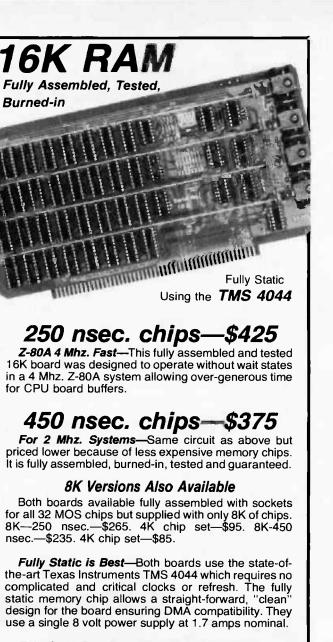
\$1,000.00 creativity prize. You can also add \$1,000.00 to your bank account as a reward for your inventiveness. Just write an article on an original Bit Pad application and submit it to any national small-computer periodical. If the editors publish it – and the decision is solely theirs – Summagraphics will pay you \$1,000.00. Contact Summagraphics for rules concerning this offer.





35 Brentwood Ave., Box 781, Fairfield, CT 06430 Phone (203) 384-1344. TELEX 96-4348

Visit us at NCC Booth Nos. 1760 and 1762



Fully S-100 Bus Compatible—Each 4K addressable to any 4K slot and separately protected by DIP switches.

Commercial Quality Components-First quality factory parts, fully socketed, buffered, board masked on both sides, silk-screened, gold contacts, bus bars for lower noise.

Guaranteed—Parts and labor guaranteed for one full year. You may return undamaged board within ten days for a full refund. (Factory orders only-dealer return policy may vary).

Check your local computer store first

Factory Orders - You may phone for MC, VISA. Cashier's check, M.O. speed shipment for mail orders. Personal check OK. Shipped prepaid with cross country orders sent by air. Shipping - Stock to 72 hours normal. We will confirm order and give expected shipping date for delays beyond this. Washington residents add 5.4% tax. Spec. sheet, schematic, warranty statement sent upon request.



Randy Suess produces this hard copy upon signing on. The entire system is interactive, so that all the instructions and prompting information a user needs can in principle be obtained by interacting with it. This text printout was obtained by answering "y" for yes to a number of the prompting queries. We only show a small excerpt of what can be a long and fascinating interactive communications session.

TERMINAL NEED NULLS? TYPE CTL-N WHILE THIS TYPES: 1 *** WELCOME TO WARD AND RANDY'S *** *** COMPUTERIZED BULLETIN BOARD SYSTEM ***

>	CONTRO		S ACCEPTED BY THIS SYSTEM:
	CEL/RU	ROUT ERASES	S LAST CHAR. TYPED (AMP ECHOS IT) L CURRENT PPINTING S' CURRENT FUNCTION, RETURNS TO MENU S NULLS AFTER CR/LF SC CUPRENT IMPIT LIVE (AFTER FEL) START OUTPUT (FOP VIDED TERMINAL)
	CTL-C CTL-K CTL-N	'KILLS	S' CURRENT FUNCTION, RETURNS TO MENU
	CTL-N CTL-R CTL-S	SEND S RETYPE	5 NULLS AFTER CR/LF Es cuprent input life (After Cel)
	CTL-S CTL-U	STOP/S ERASE	START OUTPUT (FOP VIDEO TERMINAL) CURRENT INPUT LINE
		******	BULLETIN
OR HA	ROBLEMS	WITH THE SY Call Randy A	BULLETIN (STEV?? XT (312) 935-3356 XT (312) 849-6279 BULLETIN
OR SO	FTWARE	CALL WARD A	NT (312) 849-6279 BULLETIN
ARCH	CACILE M	EETING, SUN.	BULLETIN , THE 19TH. DETAILS IN MSG. 101 BULLETIN
		ala material and	BULLETIN
			TIME ON THE SYSTEP?Y ECEIVE LOHEP CASE CHARACTERS?Y 8
then y	ou are	asked a ques	stion, answer with Y for yes, rminal (not a printer)?y g, you can use control-5 to stop , then again to continue. This [[1] sent before it scrolls off.
ire yo	u using	a video ter	rminal (not a printer)?y
the ou	tput to	look at it,	then again to continue. This and it
ILOW	you to	see what is	sent before it scrolls off.
lant s	urma r y	of system fu	unctions?y
The sy	stem ha	s only three	major functions:
.35	Enter	Ing messages	s .
- 37	> Retri > Retri	eving messag	çe summaries çês
lant t	o know	purpose of t	this system?y cd, and is run by Ward Christensen sge communication between comouter sge subjects include: something for mething; club meting notice, færi free to leave a message on lated subject.
and Ra	ndy Sue	ss for messa	age communication between computer
obbyi ale'.	sts. T	ypical messa help with so	age subjects include: 'something for
or jus	t sharl	ng Ideas. F	Feel free to leave a message on
lant i The ha	o know rdware	what hardwar	re makes up the system?y
Vect	or/Imo	ther board	
Vect	or Rese	t and Go Pro CPU board ous memory oppy disk cor oppy disk dem hoard VTI video b	m/Ram board
24K	1 8080 of vari	CPU board ous memory	
Tart	ell flo	ppy disk cor	ntroller
DC	layes mo	dem board	
SWTP	C keybo	ard	board
Proc	essor T	ech. 3P+S message logs	elne
anta	quick	summary of w	what to do your first time?y on to retrieve message summaries el stop/start output. ge numbers you want to see. kill the summary, return to menu o retrieve messages of interest. bye) function when you are done.
1. S	- Use t Start	<pre>.ne S functld .with messau</pre>	on to retrieve message summaries ge 1
:	Use c	down metro	stop/start output.
•	Use c	ontrol-K to	kill the summary, return to menu
2. н 3 G	Use R	he G (Good b	o retrieve messages of interest. bye) function when you are done.
	S YOUR	FIRST NAME ?!	elp) function for details. new ser
UNCTI	ON; B,C	, D, E, G, H, N, F	R,S,W, (OR 2 IF NOT KNOWN)??
UNCT	ONS SUP	PORTED:	
-PRIN	T BULLF	TIN	
-CASE	SWITCH	UPPER/LOWE	R)
E-ENTE	R MSG I	NTO SYSTEM	E()
G= GOOD	WITH F	EAVE SYSTEP) UNCTIONS	
- NULL	S: SET	O TO 9 AS RE	EQUIRED
SUIT	ARIZE M	TIN (UPPER/LOWE CH (FCHO/NO NTO SYSTEM EAVE SYSTEM) UNCTIONS 0 TO 9 AS RE G SGS E	
	WELCOM		
UNCTI	DN: B,C	, O, E, G, H, N, F	R,S,W, (OP ? IF NOT KNOWN)7hb'U
's			

STARTING MESSAGE NUMBER (C/R TO RETUPN TO MENU)?169 USE CTL-K TO ABORT, CTL-C TO SKIP, CTL-S TO PAUSE.

169 16 3/19/78 WARD CHRISTENSEN INSAL OWNERS

Survey Contest Results

The 1978 BYTE Reader Survey, mailed to 5000 randomly selected addresses on our mailing list on January 15 1978, featured an informal incentive contest drawing from among those individuals who returned completed survey forms. The drawing was held on March 15 1978 in our offices, with the names of the three winners documented here:

> First Place (the first name drawn) was a \$500 check sent to T L Balog of Cleveland OH.

> Second Place (awarded to the second two names drawn) was a \$250 check sent to J Edward Potzler of Brookfield IL and another \$250 check sent to Robin Sutton-Brown of Fresno CA.

We wish to thank all the individuals who participated in this survey for re-



SPECIFICATIONS SOURCES

Can you tell me where a beginning hacker can get transistor and integrated circuit specifications? Where I shop, one or two ratings are readily available, but more detailed characteristics under varying conditions are not.

> James Howard 3600 Parker Av Louisville KY 40212

Several mail order parts suppliers make available engineering documentation for the common integrated clrcuits. In our work at BYTE, the most frequently referenced books are those of Texas Instruments. This series of books includes one or two textbooks and manuals of specifications on subjects ranging from TTL integrated circuits to memory parts to optoelectronics to discrete transistors and linear integrated circuits. (These books are marketed by BITS Inc, 70 Main St, Peterborough NH 03458.) The next most frequently referenced compendium of technical specifications for integrated circuits is the set of documentation put out by National Semiconductor, but this set is much less readily available. For other manufacturers and parts not covered in these two libraries, we have to rely on a random collection of individual specification sheets, since books don't seem to be available.

turning the filled out forms. The results are being tallied as this is written (March 29 1978) and are expected to be summarized in BYTE towards the end of this coming summer as well as being made available in more complete form as a report available on request.

A Metamorphosis

Recently we received the first copy of a journal with which we have long been familiar under a previous name and format. The PPC Journal is the new format and name for the HP-65 Users Club publication formerly called 65 Notes. (The group is not affiliated with Hewlett-Packard.) This publication is the work of Richard J Nelson, 2541 W Camden Pl, Santa Ana CA 92704. Quoting from fine print in the volume 5 number 1 issue, "The Club is a volunteer, non-profit, loosely organized, independent, worldwide group of Hewlett-Packard personal programmable calculator users. The official Club publication, PPC Journal, formerly 65 Notes, disseminates user information related to applications, programs, programming techniques, problems, hardware, innovations,

any information related to the selection, care, use and application of Hewlett-Packard Personal Programmable Calculators."

The first issue of the new format contains 36 pages of material in a saddle stitched booklet form with three hole punching that enables the user to accumulate issues in an ordinary three ring binder. The materials in this issue include the following titles:

"Sampling Without Replacement" "Calculator Wish List" "Calculator Patents & Programs" "Adjusting HP-97 Print Density" "Uneven & Irregular Cash Flows" "The Games of King & Hammurabi" "Beginners' Programming Tricks" "Calendar Algorithms" "HP-67 Circuit Details" "HP-67 Modifications"

If you are a user or prospective user of the calculator products of Hewlett-Packard, this grass roots user phenomenon (independent of HP) will provide valuable information not available from any other source. The price of the *PPC Journal* is \$15 in the US, and membership is open to anyone anywhere in the world who uses HP calculators.

Free 48-page catalog to help you increase computer room efficiency.

The Minicomputer Accessories' new 1978 Summer Catalog is yours for the asking. Our same-day shipment policy means you get your order when you need it. And a full, no-nonsense guarantee on every product assures your satisfaction.




Clubs and Newsletters

NCCN

The Northwest Computer Society Inc meets at the Pacific Science Center in Seattle on the first and third Thursday of each month at 7:30 PM. The first meeting of the month is usually more formal with a featured speaker or a demonstration. The second meeting of the month is less formal, with freewheeling discussion and problem solving. To contact the Northwest Computer Society write Northwest Computer Club News, POB 242, Renton WA 98055.

Conducted by David Wozmak



TURN YOUR COMPUTER INTO A TEACHING MACHINE

The staff at Program Design did not learn about educational technology from a book we wrote the book! We have been innovators in such teaching materials as programmed instruction and multimedia presentations. We also belong to that minority in education who actually test materials to see that people can learn from them.

Now Program Design brings this experience to the personal computer field. PDI is developing a line of educational and game programs for the whole family—from preschool child to adults.

Program Design educational software uses the computer's full teaching potential in exciting and effective ways. Programs are simple to use and memory efficient, and most important see they teach!

TAPES NOW AVAILABLE FOR THE TRS-80, PET, APPLE II

SAMPLE OUR SOFTWARE FOR \$1.49. Send us \$1.49, your name, address, and type of computer, and we'll send you a tape for your computer with actual samples of our programs.

Or circle our number on the reply card for a printed catalog.

Department 200 PROGRAM DESIGN, INC. 11 IDAR COURT GREENWICH, CONN 06830

PET User Group

The newsletter of this Pennsylvania based group contains a veritable treasure trove of information and interesting facts about the Commodore PET. On the hardware side it has information about operating modems with PET, interfacing to an Altair (S-100) mother board, available peripherals, and more. In the software section there is a PET Errors and Bugs column, which offers solutions for the few bugs which have been found. There are also a number of columns by various contributors on the subject of PET programming.

PET User Notes is published six or more times a year by Gene Beals, PET User Group, POB 371, Montgomeryville PA 18936. Membership/subscription is \$5 per year in the US and Canada, \$10 in other countries.

APPLE

An Apple II users group has recently been formed in the Seattle Washington area, with membership open to all. The primary function of the group is the exchange of ideas and programs, which is accomplished through the medium of *Call Apple*, a monthly newsletter. For a sample copy of the newsletter and an application blank, send an SASE to APPLE, c/o Val J Golding, 6708 39th Av SW, Seattle WA 98136.

Theater Computer Users Group

The Theater Computer Users Group (TCUG) exists to provide a method of exchange of information about uses of computers in theater. The primary medium of communication is a periodic newsletter which is supported with a \$4 fee. Topics of interest include special programs for specific theater jobs such as set design and inventory, cutting lists and ticket sales and special uses of hardware for things like stage lighting and management of production cuing. Other areas of interest include ticket sales, mailing list and patron records, actors/casting lists, volunteer crew management, financial records and a number of inventory and management functions.

Material in the newsletter includes comments from theater people, descriptions of programs and problems and analysis of new products that might have special uses in theater. Book reviews and reports of past or upcoming meetings of interest are also included. Contact Mike Firth, Theater Sources Inc, TCUG-TSI, 104 N St Mary, Dallas TX 75214, (214) 827-7734.

Circle 330 on inquiry card.

TRS-80 User Group of Eastern Massachusetts . . .

The TRS-80 Users Group of Eastern Mass was formed in January 1978 to link the growing numbers of users of the new Radio Shack TRS-80. With thousands of these Z-80 based systems delivered since October 1977 and new peripherals and software becoming available each month, the group expects to be a popular and useful clearinghouse and generator of activities concerning effective use of the TRS-80. Interested TRS-80 users are invited to attend meetings, held at 7:30 PM on the second Wednesday of each month. For further information, write TRS-80 Users Group of Eastern Mass, c/o Miller, 61 Lake Shore Rd, Natick MA 01760.

... and Wisconsin

Hardware is the specialty of this group. Only the TRS-80, by Radio Shack, is dealt with. The aim of this group is to develop, jointly with members, hardware and interfaces to existing, lower cost peripheral units. Software will be handled via exchange. Hardware and software exchange pays a small royalty to developer. The newsletter *TRS-80 User Notes* is sent monthly. Membership cost is \$17 the first year, \$12 per year thereafter. For more information and a sample newsletter send a SASE to John P Marsh, 621 13th Av S, Onalaska WI 54650.

... and North Carolina

The TRS-80 Users Group of North Carolina has a newsletter which is packed with programs for such things as: biorhythms, math quiz, card games, wumpus, lunar lander, UFO and so on. There is also hardware information on the TRS-80. For more information contact R Gordon Lloyd, TRS-80 Users Group, 7554 Southgate Rd, Fayetteville NC 28304.

Computer Club of Western New York

The Computer Club of Western New York is an organization in the greater Buffalo area providing computer hobbyists, professionals and students the chance for hands on experience with the latest in microcomputers. The club presently has two Cromemco Z-80A microprocessors with up to 64 K core memory each, an 8 inch dual disk drive, tape cassette storage, a Teletype several CRTs, and is always adding more. Classes in BASIC, FORTRAN IV, assembly, and microcomputer engineering are held on a rotating basis.



GALLAHER RESEARCH, INC.

Winston-Salem, N.C. 27108

P.O. Box 10767

Salem Station

Circle 145 on inquiry card.

Club meetings are on the first Tuesday of every month at 7 PM, and a newsletter is being planned. Dues are \$20 for students, \$25 for nonstudents, with group discounts available on both memberships and computer time. For more information, write Computer Club of Western New York, 3834 Main St, Eggertsville NY 14226.

BUSS

Edited by Charles Floto, *Buss* is the independent newsletter of Heath Company computers. It contains Heath product information and user reports. The contact address for BUSS is Charles Floto, 325 Pennsylvania Av SE, Washington DC 20003.

COM-3

COM-3 is a huge newsletter (approximately 45 pages) from Victoria AUSTRALIA. Edited by Timothy Mowchanuk, this newsletter covers just about everything from calculators to PROM data rewrites. The name COM-3 is taken from the first three letters of the words computer, community and communication, and symbolizes the growing interaction between these things. To contact COM-3 write to Timothy Mowchanuk, editor, c/o Essendon Grammar School, POB 138, Essendon, Victoria 3040, AUSTRALIA.

Alpha Micro Systems AM-100 User Group

A program exchange and monthly newsletter is being established for users, owners and persons interested in the Alpha Micro Systems AM-100 computer system.

The newsletter will contain descriptions

of the programs that have been submitted by users. In addition, it is planned to include short announcements of programs that are in the process of being developed as well as other items of interest.

The distribution medium of the programs and their support files will be via floppy diskettes written in the IBM compatible AMOS format. For further information concerning membership and details of program submission contact Lefford F Lowden, 616 Long Pond Rd, Rochester NY 14612.

DG Users Group Formed

An independent users group has been formed to act as a clearinghouse for exchange of Digital Group information. The first issue of the group's newsletter features an evaluation of Micro Com software, an interface for a Selectric (hardware and software), a discussion of problems in expanding past 26 K, a flea market section, and so on. For information write to DG Users Group, POB 316, Woodmere NY 11598.

Tri-State Computer Club

The Tri-State Computer Club is a newly formed club with one main purpose in mind, to provide a common source of information and help to those interested in computers and other related equipment. Meetings are held every other Tuesday evening at 7:30 PM at 22 Beechurst Av. Anyone interested is invited to attend. For more information contact Randy Crowe at Rte 3, Box 84, Morgantown WV 26505 or phone (304) 292-1915 or (304) 292-9700.■



Programming Duickies

Those Calculating Romans

Laurence G Dishman 5525 Metropolitan Pky Sterling Heights MI 48077

Remember learning about Roman numerals and all the fun you had with the ungainly numbers? Now you can let your computer have fun with them too! The program in listing 1 is a 4 function Roman numeral calculator that displays intermediate values in Arabic notation. A slash (/) preceding a Roman numeral is substituted for a bar above the numeral. The slash signifies multiplication by 1000. The program was written in North Star BASIC and uses the variables shown in table 1. Table 2 is a brief description of the program.

The examples in listing 2 are, of course, addition, subtraction, multiplication and division. The program prompting is reminiscent of many old mathematics texts which are arranged as conversations between teacher and pupil. One interesting aspect of the program is that if a nonstandard Roman expression is entered in addition mode and nothing is added to it, the result will be a Roman expression in standard form.

FILL 51207,01 DIM N\$(40),N(40) FOR Pi=1 TO 40\N\$(Pi)=""\NEXT P1 PRINT TAB(28),"CENTURION" FOR Pi=1 TO 2\PRINT\NEXT P1 INFUT " ENTER FUNCTION (A, ;,M,D) :",F\$ IF F\$<2*A" THEN 180 PRINT TAB(10),"ENTER @=4 FOR SUM." S=0 PRINT TAB(10), "ADDEND ", GOSUB 590 GUSUH 590 IF N\$<>"=" THEN S=S+N1 ELSE 130 GUTO 90 FRINT TAB(10),9 ," == ", A=S GOSUB 850 PRINT NS

 S=N1
 FRINT TAB(10), "SUBTRAHEND ",

 GOSUB
 590

 A=S=N1
 FRINT TAB(10), A, " = ",

 GOSUB
 850

 FRINT TAB(10), A, " = ",

 GOSUB
 850

 FRINT TAB(10), A, " = ",

 GOTO
 1920

 IF
 F\$

 PRINT TAB(10), "FACTOR *,

 S=0
 GOSUB

 GOSUB
 590

 S=N1
 FBINT TAB(10), "FACTOR *,

 330 340 $S=AI^{+}$ FRINT TAB(10), "FACTOR ", GGSUB 590 A=S*N1 FRINT TAR(19), A, " = 4, OGSUB 850 FRINT N# GOTO 1920 GOTO 1920 DF INT TAR(10), "DTUPEND 1 FRINT TAR(10), "TAR(10), "TA IF F\${>"Ď" THEN 540 PRINT TAB(10),"DIVIDEND [™], S⇔0 GOSUB 590 S=M¹ S=N1 PRINT TAB(10),"DIVISOR ", 20SUB 590 FRINT TABE(10), "DIVISOR ", GOSUB 590 A=INT(\$/N1) PRINT TABE(10), A, " , GOSUB 850 PRINT N\$ GOTO 1220 PRINT TABE(17), "ET TU BRUTE...THE! GOTO 1220 GOTO 590 GOTO 1290 GOTO 1290 GOTO 1290 INPUT "ENTER ROMAN NUMERAL :",N\$ IF N\$=""" THEN RETURN FOR PI=1 TO 400N(PI)=0)NEYT P1 1920 TAB(17), "ET TU BRUTE...THEN SYSTEM CRASHES"

FOR P1=1 TO 40\N(P1)=0\NEXT P1

Listing 1: Roman numeral mathematics program written in North Star BASIC. Listing 1 continues on pages 110-111.

MICRO-PROCESSOR PROGRAMS VIA PHONE LINES DIAL-A-PROGRAM TOLL - Why spend time waiting for expensive software by mail when you can obtain low cost - 800 software in minutes on our Toll Free Phone Lines. This unique Software Service makes available to its subscribers a wide selection of Micro-874-4500 Processor Programs via conventional phone lines. - This system is TRS-80 and Kansas City FREE Standard compatible. - Call Toll Free for More Information between 9:00 a.m. and 11:00 p.m. EDT. Fla. residents call (904) 269-4406 A Division of Micro Systems Services, Inc., P. O. Box 1444, Orange Park, FL 32073 All Rights Reserved Listing 1, continued:

Table 1: Variables used in Roman mathematics program.

Table 2: Brief description of program broken down by line number.

A F\$ N N1 P, P1, P2 S	Intermediate Arabic value for later conversion to Roman Character value indicating function desired Array holding the Arabic value of each Roman numeral in the expression Array holding the Roman numeral expression Returned Arabic number after conversion Pointer variables Intermediate Arabic value used in calculations
Statement	Commentary
1	Switches from CRT to Printer mode in my system.

1 10-50	Switches from CRT to Printer mode in my system. Inputs desired function.
60-530	Based on which function is desired, the computer calls for the inputting of a Roman expression and calls the appropriate subroutines. Then prints the values and answer.
540	If no legal function is inputted, the program aborts.
5 60-580	Were used for diagnostics during program preparation. May be omitted.
590-740	Input Roman expression and evaluates it back to front using the sub- routine at 750.
750-840	Checks for value of Roman numeral then check to see if it is preceded by a slash. If so, muliplies by 1000.
850	Set the output array equal to 40 blanks.
860-1910	Is a common assembly line approach to assembling the standard Roman expression of the Arabic value calculated.
1920	Prints QED "It is finsihed."

MORE 6800 SOLUTIONS: FOR SWTPC 6800 FOR MOTOROLA "D2" M6800 SOFTWARE AS-1 ANALOG INTERFACE MODULE DA-1 UPGRADE KIT A/BASIC COMPILER 8K EXTENDED BASIC COMPILER CONVERTS BASIC PROGRAMS TO FAST, MEMORY EFFICIENT MACHINE LANGUAGE DESIGNED FOR R1/68 SUBJORT MULTIPROGRAMMING EXTREMELY VERSATILE TO FAST, ACCURATE A/D, D/A CONVERSIONS CONVERTS D2 TO TERMINAL I/O RETAINS FULL CASSETTE I/O EIGHT ANALOG INPUT CHANNELS ONE HIGH-SPEED ANALOG OUTPUT OCCUPIES ONE I/O SLOT CAPABILITY INCLUDES RT/68MX ROM -MONITOR/O.S. ALLOWS USE OF BASIC, EDITORS, SUBORIS \$90.00 KIT \$125.00 ASSM. ASSEMBLERS, ETC. RS-232 SERIAL INTERFACE KC CASSETTE + MANUAL -\$50.00 SC-1 SERIAL INTERFACE CARD DA1 w/70 p. MANUAL \$70.00 **RS-232 SERIAL INTERFACE RT/68MX OPERATING SYSTEM** FULL CONTROL SIGNALS IMPLEMENTED MOST VERSATILE SERIAL I/O AVAILABLE MOTOROLA MMS68104 16K RAM TXPANDEDCONSOLE MONIFOR ROM REAL TIME OPERATING SYSTEM DIRECT MIKBUG REPLACEMENT PLA OR MULTI-ACTA FO RT 68MX ROM W MANUAL \$55,00 16K BYTES DYNAMIC RAM ENGINEERED SPECIFICALLY FOR "D2" EXORCISOR --- TYPE BUSS \$395.00 ASSEMBLED \$40.00 KIT \$50.00 ASSM. Write or call for Free Catalog Master Charge & VISA Welcome MICROWARE SYSTEMS CORPORATION P.O. BOX 954 • DES MOINES, IOWA 50304 • (515) 265-6121

Listing 1, continued:

P=P+4 IF A/10000 0 1 THEN 1260 N\$(P,P+1)="/X" A=A-10000 P=P+2 1200 1210 1220 1230 1240 1240 P=P+2 1250 GOTO 1210 1250 GOTO 1210 1270 N\$ (P,F+2)="M/X" 1280 A=A-5000 1290 P=P+3 1300 F A/5000 (1 THEN 1340 1310 N\$ (P,P+1)="/V" 1320 A=A-5000 1330 P=P+2 1340 F A/4000 (1 THEN 1380 1350 N\$ (P,P+2)="M/V" 1360 F A/1000 (1 THEN 1430 1370 P=P+3 1380 F A/1000 (1 THEN 1430 1390 N\$ (P)="M" 1380 IF A/1000 \bigcirc 1 THEN 1430 1390 Ns(P)="M" 1400 A=A-1000 1410 F=P+1 1420 GOTO 1380 1430 IF A/900 \bigcirc 1 THEN 1470 1440 Ns(P,P+1)="CM" 1450 A=A-900 1460 F=P+2 1470 IF A/500 \lt 1 THEN 1510 1480 Ns(P)="D" 1490 A=A-500 1500 F=P+1 1510 IF A/400 \lt 1 THEN 1550 1520 Ns(P,P+1)="CD" 1530 A=A-400 1540 F=P+2 1550 IF A/100 \circlearrowright 1 THEN 1600 1540 P=P+2 1550 IF A/100 \circlearrowright 1 THEN 1600 1570 A=A-100 1540 P=P+21550 IF A/100, 1 THEN 1600 1550 IF A/100, 1 THEN 1600 1560 Ns(P)="C"1570 A=A-1001590 GOTO 1550 1600 IF A/90 < 1 THEN 1640 1610 Ns(P,P+1)="XC"1620 A=A-901630 P=P+21640 IF A/50 1 THEN 1680 1650 Ns(P,P+1)="X"1700 A=A-501700 IF A/40 1 THEN 1720 1690 Ns(P,P+1)="X"1700 IF A/10 1 THEN 1770 1720 IF A/10 1 THEN 1770 1730 Ns(P)="X"1740 A=A-101750 P=P+11740 A=A-101750 P=P+11740 A=A-101750 P=P+11740 A=A-101750 $IF A/2 \leq 1$ THEN 1800 1780 Ns(P,P=1)="X"1830 P=P+11840 $IF A/4 \leq 1$ THEN 1870 1850 Ns(P,P=1)="IV"1850 Ns(P)="I"1890 1900 1910 1920 A=A-1 P=P+1 GOTO 1870 PRINT TAB(30), "QED"

Listing 2: Examples of the four arithmetic functions which are arranged in the form of Roman mathematics texts. CENTURION ENTER FUNCTION (A. ...M.D) :A ENTER @= FOR SUM. ADDEND ENTER ROMAN NUMERAL :/M/M/MMMCMLXIV /M/M/MMMCMLXIV = 3002964 ADDEND ENTER ROMAN NUMERAL :/C/C/CMMCCV //C/C/CMMCCV = 3002905 ADDEND ENTER ROMAN NUMERAL :/MCJJ /MCTL = 1000102 ADDEND ENTER ROMAN NUMERAL := 4305371 = /M/M/M/C/C/C/VCCLXXI OFD READY CENTURION ENTER FUNCTION (A.S.M.D) :S MINUEND ENTER ROMAN NUMERAL :MCMLXXVII MCMLXXVII = 1977 PUBTRAHEND ENTER ROMAN NUMERAL :CMXCIX CMXCIX = 999 978 = CMLXXVIII OED READY RUN CENTURION ENTER FUNCTION (A.S.M.D) :M FACTOR ENTER ROMAN NUMERAL :MDCXII MDCXII = 1612 FACTOR ENTER ROMAN NUMERAL :LVJ LVI = 56 90272 = /X/CCCLXXII QED READY CENTURION ENTER FUNCTION (A,S,M.D) :D DIVIDEND ENTER ROMAN NUMERAL :/M/M/C/X/XM/XCCLVI /M/M/C/X/XM/XCCLVI = 2129256 DIVISOR ENTER ROMAN NUMERAL :DXIX DXIX = 519 4102 = M/VCII OED OF D READY CENTURION ENTER FUNCTION (A, J, M, D) :A ENTER @=" FOR SUM. ADDEND ENTER ROMAN NUMERAL :CMMMLXIX CMMMLXIX = 2969 ADDEND ENTER ROMAN NUMERAL (T 2969 = MMCMLXIX OFD

AAA C.C.C. 6800 Systems Specialists Dealer in the complete GIMIX[®] GHOST[™] line

This month's feature:

16K software addressable STATIC RAM board for the SS-50 bus

- Uses TMS 4044s
- Fully socketed.
- Assembled and tested.
- Separated into 4 independent 4K memory blocks

 CPU can read status of the software control registers. Each block can be:



Separately addressed Separately enabled or disabled Separately protected

Features above are under both software and hardware control.

\$495 Facillitates multi-programming and time sharing.

Editor - Text Processor with complete file handling capabilities, mailing lists and labels, right and left margin justification, up to 10 tabs, block move and copy for contract writing, easy enough for your secretary to use.

OFD D

\$100

Ask about our programs for payroll \$400, inventory \$400, stock club-market evaluation with tax reports \$75. Power supply modification kit for SWTPC computer \$20

AAA Chicago Computer Center

Specialists in 6800 Systems

 Smoke Signal
 SWTPC
 Percom • GIMIX • Motorola D2

30071/2 W. Waveland Avenue Chicago, IL 60618

(312) 539-5833

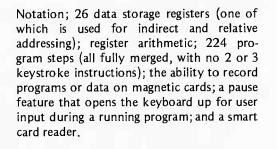
The HP-67 and HP-97

Hewlett-Packard's Personal Computers

Craig A Pearce 2529 S Home Av Brewyn IL 60402

Photo 1: The Hewlett-Packard HP-67 programmable calculator. Magnetic cards containing programs are inserted into the slot on the side of the unit. (Photo courtesy Hewlett-Packard Co.) Manufactured by Hewlett-Packard, the HP-97 and its software compatible younger brother the HP-67 are considered by many to be two of the best programmable calculators available.

The HP-97 costs \$750, compared with \$450 for the HP-67. Both feature a full complement of mathematical functions and statistical functions for two sets of variables; additional features include: Reverse Polish



Smart Card Reader

One of the HP-67's most interesting features is its "smart" card reader. When a card is fed into the unit, the reader begins accepting 28 byte blocks of data from the cards. The first block tells the calculator if the card being read is a program card (which means the remaining bytes are to be read into program memory), or if the card contains numerical data that must be fed into the data registers. The card, if it is a program card, will also set the display mode (fixed, scientific, or engineering, zero through nine places showing), the trigonometry mode (degrees, radians or gradians) and the calculator's four user flags (on or off). If side 2 of the card (containing steps 113 through 224) is fed into the reader first, they will be placed in the correct position, just as if side 1 had been fed in first (containing steps 1 through 112). When a card like this exists (that is to say, a program is recorded with more than 112 steps, or more than one side of the card), the calculator displays the word "Crd" as a prompt to the user that the second side of the card is required.

The same holds true for the data card. Side 1 contains the contents of the 16 primary registers. If data is also present in the secondary ten registers, the user is again prompted with "Crd." The contents of these





Photo 2: The Hewlett-Packard HP-97 programmable desk top calculator with printer. (Photo courtesy Hewlett-Packard Co.)

registers are contained on the second side of the data card.

A card may also contain data on one side and a program on the other. By placing data on side 1 and using a clever trick, the user can also get "Crd" when reading in one of these "half and half" cards. The card reader motor is under firmware control and will not switch on with a card present in the slot, if a program is running. However, the user does have the keyboard option of merging programs and data, or just feeding in 112 steps of program, under software control. Thus, with a 112 step card in the slot and a 224 step program running, all the user need do in order to feed in (overlay paging) those next 112 steps is to call for the keyboard active pause, which will cause the card reader to turn on and feed in that next card. Without any user intervention the HP-97 or HP-67 can run 336 steps of program automatically.

The Active Pause

Another powerful feature of these calculators is the "active pause" feature. Pause gives the user the ability to momentarily stop a running program and display the answer currently on the screen for one second or so. It also unlocks the keyboard for user use and accepts any cards fed in at this point.

Normally, pressing any key on an HP programmable calculator causes the program to halt immediately. This is not the case during the pause feature. When pausing, any key, including one of the ten user definable label keys, can be pressed and that function will be carried out. After this the pause will be extended an additional second, and the program will then continue. If a user definable key is pressed, that program is called as a subroutine (three levels of subroutining are available on the HP-97 and HP-67), and, if that subroutine ends with the "RTN" (return) command, program control is returned to the original pausing point in the main routine.

Data Entry Flag

In addition to being a general purpose, test clearable flag, the fourth flag (FLG 3) is also a data entry flag. When any of the digit keys is pressed, flag 3 switches to the on state. Thus the program, if so written, can sense the input of data, much like testing the status register on a full blown microcomputer, for keyboard input.

With this flag the user can define the ten keys for more than one function, A simple

Listing 1: Pinball Wizard, a game for the Hewlett-Packard HP-67 and HP-97 programmable calculators.

001	KEY ENTRY	KEY CODE	COMMENTS	STEP	KEY ENTRY	KEY CODE		CON	AMENTS
U1	f FRAC	16 44			R 🛊	-31			
	fπ	16-24			DSP 0	-63 00			
	X § Y	-41	NOTE: * indi-		RTN	24			
	f X=0?	16-43	cates the loca-	060 🔹	LBL B	21 12			
	4.	-55	tion of a label		RCL 1	36 01			
	f FRAC	16 44	address.	_	f X=0?	16-43			
	STO E	35 15	auuress.		GTO f a	22 16 11			
	5	05			1	01			
	0	00			STO 1	35-45 01			
10					-	+45			
	STO B	35 12 01		_					
_				_	PRINT X	-14			
	0	00			0	00			
	STO A	35 11		-	STO 0	36 00			
	X ²	53		070	5	05			
	STO C	35 13			STO 3	35 03			
	CLX	-51		*	LBLfb	21 16 12			
	STO 0	35 00			f CLF 0	16 22 00			
	STO 1	35 01			DSP 0	-63 00			
	STO 2	35 02			3	03			
20	GTO f a	22 16 11			STO 7	35 07			
*	LBL f e	21 16 15			EEX	-23			
	RCL E	36 15			3	03			
	9	09			STO 6	35 06			
	9	09		080 🔹	LBL f c	16 21 13			
	7	07		-	f CLF 3	16 22 03			
-		-35		-	RCL 3	36 03			
	X DDJG			-	f X=0?	16-43			
-	f FRAC	16 44 35 15							
-	STO E				GTO f a	22 16 11			
30 *	RTN	24			f PAUSE	16 51			
30 *	LBL A	21 11			f F? 3	16 23 03			
	2	02			f F? 3	16 23 03			
_	STO + 1	35-55 01		-	GTO f c	22 16 13			
	all .	-62			1	01			
	2	02		090	STO - 3	35-45 03			
	5	05		-	DSP 1	-63 01			
	STO 2	35-45 02			XŠX	-41			
	RCL 1	36 01		•	LBL f d	21 16 14			
	PRINT X	-14			GSB f e	23 16 15			
*	LBL f a	21 16 11			1	01			
40	2	02			2	02			
	CHS	-22			x	-35			
	STO I	35 46		_	f INT	16 34			
- 1	RCL 0	36 00			3	03			
	5	05		100	-	-45			
	EEX	-23		-	f X=Y?	16-33			
	4	04			GTO f d	22 16 14			
	÷	-24		-	£ X>0?	16-44			
-			*	-	GTO E	22 15			
	f INT STO + 1	<u>16 34</u> 35-55 01		-	f PAUSE	16 51			
50	RCL 0	36 00			f X=0?	16-43			
					GTO 0	22 00			
	f PAUSE	16 51		-	f F7 3	16 23 03			
-	GTO (i)	22 45			f F? 3	16 23 03			
	LBL C	21 13		110	GTO 0	22 00			
-	DSP 2	-63 02			CHS	-22			
	RCL 2	36 02		-	f X≠Y?	16-32			
	f PAUSE	16 51		ISTERS	- 1711	1 10 32 1		-	
_	1.	10	[3 4	ISTERS IS	6	17	8		9
	games	5\$\$	balls	ľ	bonus	targets			
score							58		59
_	SI	S2	S3 IS4	S5	S6	S7	30		59
score	SI	S2	S3 54	S5	IS6	57	30		59

example is the programming of the formula distance=rate x time. Each of three keys can accept data input if the third flag is on; if the third flag is off, the key just pressed can calculate the unknown variable. This feature is indispensible when writing games.

Other Features

Naturally the user has the ability to manually or automatically record data or programs on the 1 by 7 cm program cards. A write protect feature is available on the cards by clipping off the corners.

The HP-97 comes with its own built in thermal printer, and can print out the displayed value manually or during a running program without halting it. Because of the 7 level key buffer, a single print command will not even slow down the running program. Of course, the buffer works in the manual mode as well. The HP-97 can also list the contents of the 4 level Reverse Polish Notation (RPN) stack and give a complete program listing with line number. mnemonics, and an on and off switchable key code as well. There is even a trace mode of operation for program debugging or for keeping a detailed record of a manual operation. A "Normal" position is also available to keep a record of all numbers entered during a manual problem along with all the key mnemonics, but without the final answer, in case the user might want just a keystroke record of the steps taken.

The HP-67 is the pocket version of the HP-97. All the functions of the HP-97 are duplicated on the HP-67, including the print features. When a program with printing commands is run on some calculators, the commands are skipped over as though they were NOP when no printer is available. But in the same situation the HP-67 will pause for 5 seconds and blink the decimal point to show that a print statement is being executed. At this point the user can either stop the program and hand copy the answer displayed or just let the program run, since 5 seconds is usually enough time to get the answer written.

Although of no use on the HP-67, the paper spacing key is provided so that full control is possible when a HP-67 program is run on an HP-97.

Both machines come with huge manuals containing some of the clearest, most detailed documentation in the programmable calculator market. A standard "PAC" of blank and prerecorded program cards is also provided. These prerecorded cards cover dozens of various applications and include their own manual of several dozen more detailed pages. The latter gives programming tips and lists techniques about how certain of the prerecorded cards were written.

As with all of Hewlett-Packard's calculators, the units run on rechargable nickel cadmium batteries, or from AC through an adapter that recharges the batteries whether the machine is in use or not. A carrying case is also standard with the machines.

For all owners who join, an extensive users' library of contributed programs is available. A user can send a favorite brainchild and get free programs and blank magnetic cards in exchange. Even for those who do not write programs the library is of great importance, since dozens of widely different programming areas are covered.

HP-65, 67 and 97 owners receive free issues of *Keynotes*, a newsletter edited by Henry Horn. *Keynotes* keeps the user up to date about all the changes or corrections to the several PACs of preprogrammed cards available, as well as listing some of the newer programs submitted between library catalog updates.

Unsupported Features

As with the HP-65 (and later the Texas Instruments' SR-52), HP-67 and 97 users have managed to locate and use quite a number of features that Hewlett Packard had not originally intended to document.

Through the efforts of Louis Cargile, a member of PPC, an independently run users' group, the limited alphanumerics of the machines (both can form: r, C, o, d, E), have been brought under user control along with the ability to view internal registers, create moving marquee type displays, animation and dozens of other ingenious outputs. Even the hexadecimal representations for all the internal codes have been mapped and printed in PPC Journal, the newsletter of PPC. These codes include the six unused codes, formally unavailable to the user. (The HP-97 and 67 use 8 bit instructions, but only a total of 250 different commands, thus leaving six unused.)

One clever program by Cargile is called "Ida/Gerald/Ella." Through the use of an alphabetic overlay of the keys it allows the user to spell out mathematical functions and commands to the units and carry on a running dialogue with them.

Example Program

Of course, the proof of the ability of these machines lies in how intricate a program can be run on them. I offer a version of a program I wrote, called "Pinball Wizard," which duplicates many of the features on a standard pinball machine including dual flipper action, out hole bonus, and even an optional tilt feature for the wizards among you. It is playable on either the HP-67 or 97, but the keystrokes and codes shown in the program listing correspond to those of the HP-97. They can all be converted over to the HP-67 by using the manual's back pages, which list the various keystroke differences between the machines for example, the key sequence: f (a shift key) followed by FRAC (fractional truncation), will be converted to g frac on the 67.

As always, a card recorded on the 97 will show the corrected codes when read into a 67, and vice versa.

This article by no means explores all the intricate and complex programming capabilities of the HP-67 and HP-97, but I hope the reader now has a better idea of the sophistication these desk top wonders have to offer.

Note: PPC (not affiliated with the Hewlett-Packard Company) is an independently run users' group started for and by users of Hewlett-Packard programmable calculators. It is the largest calculator club in the world, with over 2500 members worldwide. The address is: PPC, Richard J Nelson, editor, PPC Journal, 2541 W Camden Pl, Santa Ana CA 92704.

Listing 1, continued:

STEP	KEY ENTRY	KEY CODE		COMMENTS	STEP	KEY ENTRY	KEY CODE	соми	ENTS
	GTO 0	22 00				f PAUSE	16 51		
	2	02]		20	f PAUSE	16 51		
	CHS	-22			-	GTO f d	22 16 14		
	f X≠Y	16-32			*	LBL 1	21 01		
	GTO f d	22 16 14				f F? 0	16.23 00		
	GSB f e	23 16 15				GTO 1	22 01		
	3	0.3				f STF O	16 21 00		
ling	x	- 35	-		_	DSP 9	-63 09		
	f INT	16 34				RCL A	36 11		
	f X=0?	16-43	-			GTOD	22 14		
	GTOfb	22 16 12				LBL 1	21 01		
-	GTO f d	22 16 14	-		180	DSP 1	-63 01		
*	LBL E	21 15	-			f CLF O	16 22 00		
	STO I	35 46	-			RCL A	36 11		
	GTO (i)	22 45	4			GTO D	22 14		
	LBL O	21 00	4			LBL 3 RCL C	21 03 36 13		
130	8	08	-		-				
. 30	CHS	-22	-			RCL A	36 11		
	STO I	35 46	-			GTO 3	22 03		
	RCL 0	36 00	-			LBL 4	21 04		
	£ X≠0? GTO 0	22 00	-		190	RCL 6	<u>06 06</u> 02		
-	1	22 00	1			5	02		
	STO + 3	35-55 03	-		1926	LBL 3	21 03		
	DSP 0	-63 00	1			GSB f e	23 16 15		
	GTO f c	22 16 13			-	335 I E	-35		
*	LBL 0	21 16	-			1	01		
40	1	01	1			E.	-55		
	f F? 0	16 23 00				f INT	16 34		
	2	02	1			×	-35		
	STO x 6	35-35 06				GTO 9	22 09		
	RCL 0	36 00	1		200 *	LBL 5	21 05		
	f PAUSE	16 51	1			RCL B	36 12		
	EEX	-23	1			GTO 9	22 09	1	
	3	0.3			۴.	LBL 2	21 02		
	STO = 6	35-45 06				LBL 6	21 06		
	STO + 0	35-55 00	1			EEX	-23		
150	RCL Q	36 00				3	03		
	f PAUSE	16 51				STO + 6	35-55 06		
	RCL 6	36 06	4			RCL C	36 13		
	f X≠0?	16-42	4		-	GTO 9	22 09		
	GTO (i)	22 45			210 *	LBL 7	21 07		
	R ¥	- 31	-			RCL A	36 11		
	f PAUSE	16 51	-		_	f DSZ (i)	16 25 45		
14	GTO f b	22 16 12	4			GTO 9	22 09		
	LBL 9	21 09				3 STO 7	35 07		
160	f F? O RCL A	16 23 00 36 11	-			1	35 07		
	f F? 0	16 23 00	1			1 STO + 3	35-55 03		
	x	-35	1		_	RCL C	36 13		
1.0	LBL D	21 14	1		-	GTO 9	22 09		
	STO + 0	35-55 00	1		220 🔹	LBL 8	21 08		
	RCL I	36 46]			RCL A	36 11		
	RCI. A	36 11	-			GTO D	22 14		
		-24	-						
	1	-55							_
Δ	18	k	LAE	BELS ID	E	FLAGS	+	SET STATUS	_
25	¢ CREI	DIT C	CL Ş	used	used	SPECIAL	FLAGS	TRIG	DISP
a use	b	c		d	le	1	ON OFF		
0			sed	used	rnd# gene			DEG 🖬 GRAD 🗆	FIX 🗹 SCI 🗅
but h		CIAL 'rol	l over	thumpers	špin. gat	3 2		RAD 🗆	
⁵ kick	out bonus	s adv. dro	targ.	slibg-sho	9 used	³ used	3 🗆 🛯		n_0_
	1	10		L					

Pinball Wizard: A Game for the HP-67 and HP-97

This program duplicates the play of standard pinball machines including features like out hole bonus points, "Special" for higher scoring, two thumper-bumpers, a spinner gate, three drop targets for a free ball, bonus advance roll overs, kick out holes, two flippers, and a tilt option for putting the ball into play in two out of three chances. The program is meant to be left running at all times, with all input from the

ENTER ADVANGE BONUS SPECIAL 1000 ON SPECIAL 1000 ON FCIAL DOUBLE O 01000 2000 C O 3000 SRECIAL SOO 4000 О O 5000 6000 ADVANCE ADVANCE BONUS BONUS 0 7000 OUT-HOLE BONUS FLIPPER FLIPPER EACH 50,000 - I GAME

user occuring during the active keyboard pause feature of the HP-67 or HP-97.

There are eight different scoring devices on the play field (see figure 1) and each device is given an identification number. When a score is made on a device, the display pauses twice, showing the amount of points just made to the left of the decimal point, and the device identification number to the right of the decimal point. The score to the left of the point is added to the player's total score, which will be displayed at the end of each round of play. The various devices are:

Device #1: Consists of two star roll overs (buttons) on the play field which, when hit, will add ten points to the player's score and switch on the "Special" scoring (which is indicated by turning on all the trailing zeroes after the device ID number). When this occurs, all devices so listed will score ten times higher than normal. Hitting device #1 repeatedly will alternately switch the Special scoring on and off.

Device #2: Consists of two top roll over lanes which score either 100 (or 1000 points if Special is lit), and advance the out hole bonus by 1000 points.

Device #3: Consists of two thumper (jet) bumpers. Each scores 100 points (or 1000 when Special is lit) whenever the "ball" strikes them. The ball can bounce between them up to ten times, so scores from 100 to 1000 (1000 to 10,000) can be made.

Device #4: This is a spinner gate that will score 50 (or 500 points for Special) each time it spins one turn. The gate can spin from one to 25 times.

Device #5: Consists of two kick out holes where the ball drops in, scores either 50 (or 500 points again depending on the state of Special), and is kicked back out.

Device #6: Consists of two bonus advance roll over stars and functions in the same manner as device number 2.

Device #7: Consists of three drop targets. Each time device 7 is hit, one target drops away and the player receives ten points added to his score. On the third hit, however, the player receives 100 points and is credited with a free ball. The targets are reset to try again. Special scoring increases the point value by ten times.

Device #8: Consists merely of two slingshot kickers giving a score of only ten points, whether or not Special is lit.

A "0" on the display means that the ball

OUT HOLE WITH TILT OPTION: -2

OUT HOLE O

Figure 1: Model pinball machine layout used in the game of Pinball Wizard (see listings 1 and 2).

has rolled past the flippers and through the out hole. At this point the player's score so far is shown on the display and the out hole bonus points accumulated during the game are added onto the player's score, 1000 points at a time. The display pauses for viewing each time. At the end of this scoring, the final total, is flashed once more and the display goes back to blinking the remaining number of balls (if any) in the game. If none remain, the final score is flashed. If Special was lit when the ball rolled out, the out hole bonus is doubled.

To shoot a ball, the player keys the decimal point (.) when the remaining number of balls left to play is flashed on the display.

Pressing key "A" adds two games to the "credit wheel" and deducts 25¢ from the player's cash register (no pun intended). The amount of money spent can be viewed by pressing key "C" during a pause at any time.

Pressing key "B" deducts a game from the credit wheel, and starts a new game.

Caveats

If a "-1" shows on the display, it means that the ball has reached the left flipper and requires the user to key in a "1" (pressing the left flipper button) in one second or the ball will roll out. Likewise, if a "-3" is displayed, the ball is at the right flipper, and requires an immediate input of the digit "3" from the user, or again the ball will roll out through the out hole.

When a "-2" appears on the display, it means the ball will miss both flippers, but the user has the option of keying in a "2" which effectly will "tilt" the machine, and, in two out of three cases, put the ball back in play. Be warned, however! If you should fail in the tilt attempt (that is, the machine has been tilted), you lose all collected bonus points and the next ball is immediately displayed, without a score review.

For each 50,000 points made, the player is credited with a free game. When a score over 50,000 is made, please refrain from pressing the "A" key.

Special note: If, on the first ball, before any score is made, you should lose the ball, it will be returned to you for reshooting, as in most pinball machines. (A failure at a tilt will not return the ball, however.)

Example of Play:

• Initialize game by inputting a seed number such that $0 \le 1.5$ For this example, let's use 0.1541790869.

• Press: RTN R/S Display will flash "0."

Obtain credit of two games and spend one quarter: press A . (A "2" will be displayed, confirming a credit of two games.)
Start first game: press B . (A "1" is displayed to show that there is one game remaining. Next, 5 is flashed on the display to show that there are five balls left to shoot.)

- Shoot first ball: press . See displayed:
 - 50.5 (50 points on a kick out hole)
 - 10.10000000 (10 points and Special is on)
 - 1000.60000000 (device 6 advances bonus and gives player 1000 points)
 - -2.00000000 (a tilt option has come up)

Try tilting the machine by inputting a 2 from the keyboard during the pause window. A flashing 4 will be displayed to show that there are four balls remaining to shoot. The machine was tilted and all bonus points were lost.

You can continue to play out this game in the same manner. Good luck.

Listing 2: User instructions for Pinball Wizard.

STEP	INSTRUCTIONS	INPUT DATA/UNITS	к	EYS	DATA/L	
1	Enter program		1			
2	Input seed (s) such that 0<(s)<1	seed	RTN	R/S	0	*
3	To obtain credit of 2 additional games (and					
-	spend 25¢):		A		2	**
	The number printed/paused, will show the			1		
	number of games the player has credit for.			1 1		
4	To start one game (which is deducted from the		1	I I		
	credit register):		В	1.1	1	**
	The first number printed/paused will be the		1 1	1	5	*
	remaining games left. The next number flashed		$\Gamma = 1$	1 1		
	will be the remaining balls left to shoot.			1		
5	To shoot current ball, displayed, during a 1		- L	1 脉		
	second pause 'window':		1	10		
	Storing being as described in the sourcam		4, 1	1		
	description on the previous pages.		1	1	[
6	When '-1' is displayed, to use the left flipper		n -	1		
	during a 1 second pause 'window', input:		1		[
	-OR-		1 1	1 1		
6	When '-3' is displayed, to use the right flipper					
	during a 1 second pause 'window', input:		3	1 1		_
	-OR-		1			
6	When '-2' is displayed, to attempt to 'tilt'		1.			
	the machine and chance putting the 'ball'			1 = 1		_
	back in play, input:		2	[]		
	If the tilt was successful, the scoring will		1	1	[
	continue. If the machine 'tilted', the		1	1 .]		
	remaining number of balls will be flashed		1 1	1	_	
	(if any) or the final score will be flash-		1. 1			
	ed, if the game is over.		1			
7	To shoot any remaining balls, go to step 5.		4 = 1	[]	_	
8	If no balls remain, to start a new game, go to					
	step 4.		1 1			
9	If no games remain on the 'credit wheel', go		y. 1			
	to step 3.					
***	Indicates a printed number, on the 97 or a					
	number aused for 5 se onds on the 67		1			
Ĩ.	Indicates a number flashed (paused for 1 sec.)		1			
	10 ·				_	

(Note: Pinball Wizard is reprinted with the permission of PPC.)

Book Reviews



Z-80 Programming Manual (publication number MK78515) MOSTEK Carrollton TX 75006 300 pages \$7.50


Although much has been published about the differences between the Z-80 and the 8080, the Z-80 Programming Manual is the first reference I have found that gives a detailed description of all the Z-80 instructions. The bulk of the book consists of one or two pages of description for each instruction. The preface accurately notes that this book is for those with some programming experience. It will not teach you when to use a certain instruction; rather it will confirm exactly what an instruction does.

When this manual arrived I was struggling to use the block search instruction for the first time. The detailed explanation of the instruction sequence and a detailed example are a far cry from the terse description in the Z-80 Technical Manual. In contrast, the explicitness of MOSTEK's programming manual continues to the level of triviality required to work at machine level coding. One note points out that the instruction "EX AF, AF' " does indeed mean exchange registers A and F with registers A' and F'. MOSTEK states that this manual is the standard for Z-80 assembly language.

There is no description of hardware other than a brief outline of the architecture. The printing is only of fair quality and the book is not an eye catcher. However, for those programming in an isolated environment, with no one nearby to quibble on fine points, this book will prove to be a useful source.

If it is not available at your local computer store, it should be available from your nearest MOSTEK distributor.

> David Clapp POB 111 Wellsville PA 17365



Motorola 6800 Microprocessor Course Technical Training Department Mail Stop 56-113 Motorola Semiconductor 5005 McDowell Rd Phoenix AZ 85003 \$25 (1-9 copies); \$20 (more than 10)

The Motorola 6800 microprocessor course is the 3 ring notebook used at the 3 day seminars given by Motorola. For those of us who don't have \$400 to spend on learning about the 6800 by attending the seminars, this \$25 book is a reasonable alternative.

The first part of the book consists of sections on number systems, the 6800 processor, programmable and read only memory, the 6820 peripheral interface adapter, and a discussion of the six addressing modes used by the 6800. Following this is a section on assembler techniques and sections which contain various sample programs. This part of the manual, along with the 6800 programming manual, should get you up to speed on 6800 assembly language programming if you have background in another assembly language.

The remainder of the manual is concerned with hardware design. There is a section on system configuration followed by the data sheets on all the 6800 family chips, some other integrated circuits used in most systems, and a copy of the M6800 EXORciser users guide. Also included is an M6800 reference card and a pad of graph paper.

Who should buy this book? If you are seriously looking at a 6800 system or have a system and want to start assembly language work with it, this book contains a lot of good information. Also, if you plan to do your own hardware design, this book would be very helpful. Those people who already own a SwTPC system have most of this information in the documentation package which comes with the system. Intrapropriate course

Phil Hughes POB 2847 Olympia WA 98507■





The Computer Mart of Massachusetts proudly announces the advent of a major new microcomputor system: the General from Technical Design Laboratories.

The General is a complete floppy disk — based system with a built in CRT, keyboard, and plenty of RAM and ROM memory. It comes fully assembled, tested and burned in, with all components in a single cabinet.

The General is a general purpose programming system with top-ranking hardware and software...at an affordable price. In fact, it has the best price/performance ratio of any disk-based system on the market.

To assure a steady supply for our customers, the Computer Mart has purchased a significant portion of TDL's planned production. However, we expect these units to sell very fast, so place your order early for early delivery. We are making the General available for mail order, and have a special Buyer Protection Plan to help guarantee satisfaction for our mail order customers.

PRELIMINARY FEATURES (PARTIAL LISTING):

COST: \$ 3500 (approx.)

SPECIAL INTRODUCTORY OFFER: 5% off for pre-paid orders placed before August 15, 1978

DELIVERY: First units...August 1, 1978

HARDWARE:

- 4MHz Z-80A CPU
- 32K RAM memory
- 80x25 upper/lower case video with high resolution graphics
- 12" built in high resolution video monitor
- one floppy disk = capacity 350,000 bytes (2nd disk optional)
- · one serial port, two parallel ports
- high guality keyboard with cursor controls, numeric pad and function keys

SOFTWARE:

- TDL's new disk BASIC with extensive data file handling
- TDL's new WORD PROCESSOR with full screen editing
- Optional : assembler, editor, debugger_etc.

PERIPHERAL SUPPORT:

- · low cost dot matrix printer
- X,Y Plotter
- Diablo Hytype II printer

FOR MORE DETAILS: on the General, the special introductory offer, and our Buyer Protection Plan, contact:

Computer Mart of Massachusetts 1097 Lexington St., Waltham Mass., 02154 (617) 899-4540

"We carry the largest selection of microcomputer systems of any computer retailer in New England."

Continued from page 6

tables and reverse Polish operand notation for use on his personal computers. What surprised me to no end, though, was when I heard from him words to the effect that, "With this language we've developed no one would really ever need more than 16 K bytes of memory."

It sounded vaguely familiar, as if the engineer's statement had merely been updated by a hexadecimal order of magnitude. (Of course the particular system involved did use a floppy disk secondary storage medium, so the memory limit of 16 K obviously applied only to resident capacity.)

Reflecting on both of these incidents, it is obvious that memory as a resource has become quite inexpensive yet people do not fully realize quite how inexpensive it has really become. Both points of view are in a sense equally valid, but based upon an economic impression formed when memory was dear and had to be economized much more than is currently the case.

Ten years ago people were still seriously talking about the expense of semiconductor memory relative to the existing core memory technology. Would semiconductor memory really catch on? Could it be made for the same price of core? Core memory, as a technology, has in many respects gone the way of the buggy whips in the automobile era. Except for the limited contexts in which its nonvolatility is useful, I would be surprised to find any engineer seriously considering it for a new design in view of the cost savings to be attained by using semiconductor memory parts. Semiconductor memory is basically a mass production item by comparison with core. The number of delicate manual operations required is independent of the number of bits for the most part, depending only on the number of pins in the package; for core memory, virtually every bit required a manual operation of some form during assembly by stringing cores on wires in a complicated braided pattern. The mass production of memory using silicon technology has changed the whole attitude which is appropriate toward memory as a system resource.

In short the era of memory riches is now upon us. All it takes now to add 16 K bytes of dynamic memory to a system is eight integrated circuits at a price of about \$50 per circuit in small quantities, and in another year the prices will be even lower as the parts progress further on the "learning curve" of semiconductor manufacturers. We find the single board microcomputer of contemporary "state of the art" design supplies enough sockets (both for read only and for volatile memory) to completely fill address space in a typical 8 bit microprocessor's design. And the trend toward lower cost will continue, of course, as the technology of the 64 K bit memory chip approaches marketability.

Reflecting this change in costs, the newer microprocessor designs are taking into account the need for additional memory address space so that more memory than 64 K bytes can be employed. The second generation 6800, 6502, 8080 and Z-80 machines are proving easy to saturate now that personal computers are using these processors as general purpose machines. As a result of this saturation, we find, for example, that the new Intel 8086 design is capable of addressing 20 bits worth of memory address space (more than one million bytes). As was strongly hinted at a recent IEEE Compcon session on microprocessor architecture, the new Zilog Z8000 may have some 23 bits worth of address space in its radical new design, allowing some eight million bytes of memory if one cares to implement it.

By this time, three years from now, I can almost expect the \$50 memory chip to have 64 K bits capacity. The personal computer of 1981 and 1982 will have one processor, one video display and keyboard interface chip, one floppy disk controller chip, eight 64 K memory chips, and one read only memory chip with a kernel of systems software including a P-code interpreter. Based on information from various manufacturers, we can expect this dual minifloppy disk system with 64 K memory still to retail at around \$2000 continuing the deflationary growth of the personal computer field. With a total of only about 12 integrated circuits, the electronics will certainly be simple enough. And returning to the theme which started this commentary, if you have 64 K available, I guarantee that as a user your programs and data will expand to fill the available memory.

THE MICRO THAT DWARFS THE COMPETITION

PASCAL

Here at last is your chance to see and operate a full PASCAL compiler/ interpreter working with an 8085 CPU.

- Full language implementation
 - Fast compiler (750 lpm)
 - Powerful debugging tools


THE PROGRAMMERS WORKBENCH!!!



Main Office 121 EAST ELEVENTH AVE. EUGENE, OREGON 97401 PHONE (503) 485-0626

See us at the Personal Computing Festival at N.C.C. in Anaheim!

85/P = 8085 + PASCAL



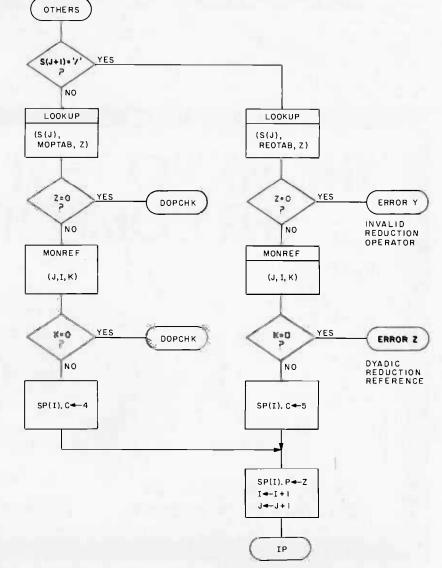
Please note that processing may exceed 30 days in unusual cases.

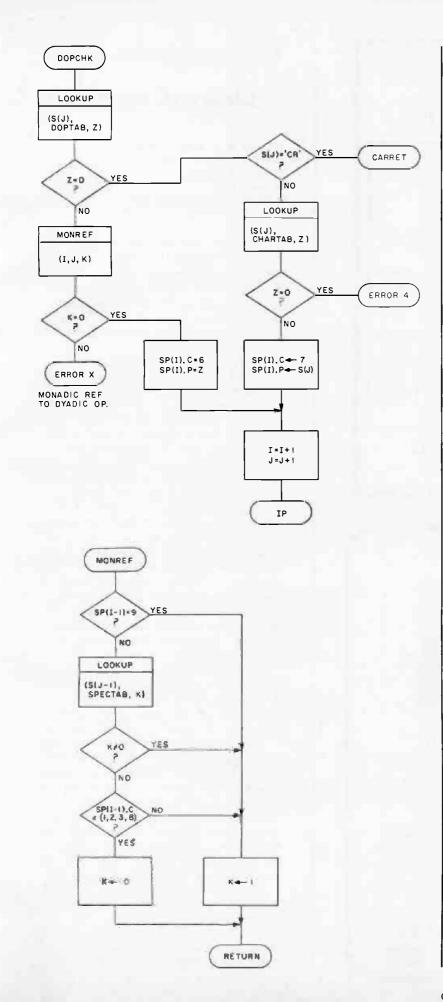
An APL Interpreter: Further Thoughts



Tom Brightman Texas Instruments 504 Totten Pond Rd Waltham MA 02154 Here is a possible solution to the problem of resolving monadic, dyadic, and reduction operation references in Mike Wimble's article "An APL Interpreter For Microcomputers, Part 1," August 1977 BYTE, page 62. The subroutine MONREF has been added to perform context checking for operator references. MONREF returns its third call parameter = 0 for dyadic contexts and = 1 for monadic contexts.

Since most reductions are monadic, the logic enclosed requires reductions to occur in a monadic context. However, ceiling, floor, and log reductions could be meaning-ful (and legal) in a dyadic context. They can be implemented simply by checking for appropriate tokens at the point marked ERROR Z in the figure.





<section-header><text><text><text></text></text></text></section-header>
Full file sort for variable length records, arbitrary length key(s). Ascending or descending order.
Single-key ^{\$} 95 Multi-key ^{\$} 145
Runs on 16K or larger system. Uses all available memory.
FILE INDEX Produce cross-index of file names sorted alphabetically across all diskettes in a collection.
\$45
To order or for more information, write
Rothenberg
260 Sheridan Avenue Palo Alto, CA 94306 (415) 324-8850
Please provide your CP/M Serial # California purchasers add Sales Tax Pre-paid only. Immediate delivery. Dealer inquiries invited *CP/M is a trademark of Digital Research

Circle 374 on inquiry card.

TRS-80 SOFTWARE EXCHANGE

785-80 TRS-80 TRS-80 TRS-80 TR8-80 TR8-80 TR8-80 TR8-

SOLICITING:

User prepared software in RS Basic Level I or II READY to LOAD. Topics-Any that you feel would be of interest to

others.

COMPENSATION:

In descending order of preference, and generosity and ascending order of quality standards applied – services, or comissions, or cash.

APPLICATIONS:

Accepted programs are catalogued and grouped in logical categories into volumes (60 minute tapes) for loan.

MECHANIC OF SERVICE:

 Volumes will be LENT for 3 week periods (including time in the mails).
 Deposit \$20 for each volume borrowed. Deposit re-

funded, less any late charges when cassette is returned.

Usage Fee of \$3 (not refunded) for each volume borrowed.

Sample catalog of software upon request. Catalog subscription \$3 per year.

Write: TRS-80 SOFTWARE EXCHANGE

17 Briar Cliff Drive

Milford, N. H. 03055



The Importance

of Choice of Languages

I R MacCallum, Senior Lecturer Dept of Computer Science University of Essex Wivenhoe Park Colchester C04 3SQ ENGLAND

It is good to see that structured programming is permeating the field of personal computing. However, David Higgins (October 1977 BYTE, page 147) should really know better than to reduce Dijkstra's contribution to the art of programming to a statement that "(he) simply observed that the more GOTOs that were in a program, the less likely it was to run correctly."

I doubt whether the great man himself ever uttered such words. What he did say, in a celebrated letter to the editor of the Communications of the ACM (March 1969) was that "For a number of years I have been familiar with the observation that the quality of programmers is a decreasing function of the density of GOTO statements in the programs they produce." Please note, Mr Higgins, that with 11 GOTOs in your Bug Program, Dijkstra's remarks cast doubt, not upon the quality of your program, but upon you! There have been reams of correspondence around the world on the vexed question of GOTOs, most of which, I believe, was settled by Donald Knuth in his constructive article in the December 1974 edition of ACM Computing Surveys, entitled, "Structured Programming with GOTO Statements."

To leave the matter there would ignore Dijkstra's principal contribution to the art of programming. In 1972 in a paper which forms part of the book Structured Programming (Academic Press), he discusses at great length, and with deep insight, the methods of top down step-wise program construction. The principals which he described, and the set of primitive control functions which he advocated have had a profound influence on modern high level programming languages. What Warnier and Orr have done is simply to offer a notation for writing down the top down step-wise construction of a program. This notation is not unique. Michael Jackson's approach is similar, but his diagrams are rotated through 90°.

Finally, I believe your readers should be warned concerning the choice of language. David Higgins suggests that it does not matter. It does. He ought to be the first to admit that his Bug Program would have looked far better in ALGOL or PL/I, where the use of compound statements would have removed the necessity for his GOTOs, and would have resulted in a program rather closer to the Warnier-Orr diagram. When personal computers are offered with a richer selection of languages, the "structured" programmer would do well to select his or her language with due care.

Toward a Common Pseudocode for Expression of Programs

Richard Wingerter 1780 Westwood Av Alliance OH 44601

I have been reading with interest the "flurry" of articles and correspondence concerning languages for small computers. I would like to pass on to readers some hints which I've picked up from literature that might be helpful in choosing a language, designing a language, or even using a language.

A large amount of work has been done in computer language design. One of the results of this work is the *Revised Report on the Algorithmic Language ALGOL 68* (A van Wijngaarden et al, Springer Verlag, New York, 1976). While we don't, of course, need to adopt all of their conclusions, ie: ALGOL 68, we might wish to consider several criteria they enumerate, especially if we design a language from scratch (as Glen Taylor suggested in November 1977 BYTE). They accepted the following aims:

- 1. Completeness and clarity of description
- 2. Orthogonal design
- 3. Security
- 4. Efficiency
- 5. Static mode checking
- 6. Mode independent parsing
- 7. Independent compilation
- 8. Loop optimization
- 9. Representations made possible in a minimal character set

In other words, a computer language should be simple and clear (1). It should be

We speak your language

And we're giving you what you want.

• a comprehensive product line. Hardware, assembled or kits, and software from major manufacturers. Plus books and current literature. Financing available.

 a trained, enthusiastic staff. We'll help you choose or design the system that's right for you. No high pressure here.
 service when you need it. We won't sell you something we can't keep running.

> • a brand new facility in Pennsylvania. We'll be able to serve our South Jersey-Pennsylvania customers more efficiently now.

• a bigger, better New Jersey store. We've enlarged our showroom in Iselin. Now there are more displays you can try out. There's more room to stock the products you need.

The Microcomputer People.¹¹⁸ Computer Mart of New Jersey Computer Mart of Pennsylvania

 New Jersey Store
 Penn

 501 Route 27
 550 I

 Iselin, NJ 08830
 King

 201-283-0600
 215

 Tue Sat. 10:00-6:00
 Tue.

 Tue & Thur. til 9:00
 Fri. 8

 (our only locations)
 (our only locations)

Pennsylvania Store 550 DeKalb Pike King of Prussia, PA 19406 215-265-2580 Tue.-Thur. 11:00-9:00 Fri. & Sat. 10:00-6:00 tions)



unit has hard plastic case, and is battery powered. Immediate delivery.



100 Nashua St., Prov., R.I. 02904. Tel. (401) 274-5100. TWX 710-381-0285 EXPORT: EMEC, BOX 1285, HALLANDALE, FLORIDA 33009 Circle 91 on inquiry card.



It's **TIME** you brought your LSI-11 up to **DATE**. **TIME** and **DATE**, two important parameters in the computer world, are available to your LSI-11 on one **DUAL SIZE BOARD**. When requested, the TCU-50D will present you with the date (month and day), time (hour and minutes), and seconds. Turn your computer off and forget about the time — your battery supported TCU-50D won't, not for 3 months anyway. The correct date and time will be there when you power up.

The TCU-50D is shipped preset to your local time, but can be set to any time you want by a simple software routine.

AT \$295 YOU CAN'T AFFORD TO IGNORE TIME

Time is only one way we can help you upgrade your LSI-11 or PDP-11 system. We'd also like to tell you about the others. So contact Digital Pathways if you're into -11's. **We are too**.



built on the smallest number of primitive concepts that can assure a powerful and expressive language, and those concepts should not overlap or cause "side effects" when combined (2). Syntactical and logic errors should be easy to find and should not propagate through the program (3). The compilation should not result in a kludge, nor should the compilation take too long (4). As much as possible, the data "types" should allow checking during compilation (5), and they should not be treated differently in similar constructs (6), ie: one ought not to have "Number 1 := Number 2" for integral values, but rather, "Move String 1 to String 2" for strings in the same language. Furthermore, the language should allow procedures (routines) to be compiled separately (7). The syntax should allow optimization of loops (8) and should allow for language to operate with a minimal character set (9), such as 64 character ASCII.

To these I might add that the syntax should suggest logical possibilities so that the programmer is not apt to forget to include things. To this end, the " $/f \dots$ then \dots [else] \dots fi" format is better than the limited "IF condition THEN statement" form, because in using the former, the programmer is reminded to think about the "else" possibility, which he might otherwise overlook. In other words, the language should support the programmer's thinking. [Here the token "fi" is used as an "end-if" marker ... CH.]

It might seem, by now, that we should pitch all of our current languages, and possibly give up in despair. But I don't believe we will. Most of us are saddled with "outdated" languages with no real hope of ever getting away from them. However, it may be possible to have the best of both worlds.

The great boon in using a "good" computer language is that it permits us to think easily. Since we are using, say, BASIC to program our computers, we tend to fall out of the habit of thinking in English and into the habit of thinking in BASIC. But BASIC is not necessarily a good language to think in. It lacks good control structures and good data structures. One cannot easily express complex ideas with it. And yet, I must program in it and many other users probably do, too.

Actually, I don't program *in* it; I program "into" it from another language, one which is convenient to think in. And I believe that if we would think and communicate in a language or group of languages which are easy to think in, and program in whatever language was available, we could avoid being limited by our computer languages.

This would have many advantages. The basic ones would be that we could apply the latest techniques to our communication language much more easily than to implemented languages, and that we wouldn't need to develop any new language at all. We'd need only choose the language(s) we wish to use for thinking and communicating, and request that routines submitted for publication be in one of them. Or we could set criteria for the communication language and ask that submitted routines be translated into some language that meets the criteria.

There would be one disadvantage to this method that I can foresee: it may be slower to work out and code a routine this way. Effectively, we would have to hand translate each procedure into whatever language we have implemented. But I should point out that some of this disadvantage would be mitigated by the gains due to faster design, less debugging, and easier communication of routines. My experience is that it may be worth the trouble, but this is no guarantee that everyone would find it so. I might note that "into" programming is recommended in its own right by Roy F Keller in "On Control Constructs for Constructing Programs" (SIGPLAN Notices, ACM Special Interest Group on Programming Languages, volume 12, #9, September 1977, pages 36 to 44), so I am not alone.

I hope that some readers might consider this approach, as it might be very helpful. Expecting people to throw away their BASIC, FORTRAN, or what have you, is not really practical, as we know from the experience of those with larger computers. But expecting them to communicate in a common language especially suited for that purpose is reasonable.

> Languages Forum is a feature which is intended as an interactive dialog about the design and implementation of languages for personal comoutina. Statements and opinions submitted to this forum can be on any subject relevant to its purpose of fostering discussion and comamong BYTE munication readers on the subject of lanquages. We ask that all correspondents supply their full names and addresses to be printed with their commentaries. We also ask that correspondents supply their telephone numbers, which will be printed unless we are explicitly asked to omit them.



Circle 120 on inquiry card.



SOLID STATE MUSIC MB-7 16K static RAM memory board, kit — list: \$449

..... OUR CASH PRICE: \$ 375

TDL 16K static RAM memory board, assembled and tested — list \$699

...... OUR CASH PRICE: \$ 399

TDL 32K dynamic RAM memory board, assembled and tested — list: \$869

..... OUR CASH PRICE: \$ 699

TOP OF THE LINE COMPUTER

TDL XITAN ALPHA 4, factory assembled and tested incl. Z80A CPU, 16K static RAM, system monitor board [SMB-II], video display board 25x80 (VDB), Interface I, and full Software Package "A" on cassettes featuring 12K BASIC – list: \$2149 CASH PRICE: \$1649

Quantities limited. Shipping and insurance extra. Prices quoted based upon cash purchases,



Technical Forum

Big Disks Must Be Managed Properly

Charles A Rovira 2250 Grand Blvd #21 Montreal Quebec H4B 2W9 CANADA

As a data processing professional, I view the announcement of the new 10 to 100 megabyte disk drive memory sub-systems (*Electronics*, January 19 1978, volume 5, number 2, page 33) with mixed feelings.

This development will at last put true workable mass storage within the reach of countless users who could not otherwise avail themselves of this much needed capacity. The believably low \$2000 price tag generates an enormous market potential. These new drives may cause an even larger revolution in data processing than the introduction of microprocessors; a revolution for the industry, by the elimination of high price tags and relief of software headaches caused by too much data and too little storage. Of course, the users benefit as a whole slew of new applications and data management tools present themselves at an affordable price.

A computer system that is easy to sell and easy to program is a software house's or original equipment manufacturer's dream. There is however a danger that this dream will turn a nightmare. My concern is based on two major points.

First are the limitations inherent in a fixed disk system. When a disk fails (as all

Circle 312 on inquiry card.

Circle 405 on inquiry card.

do at some point, either through hardware fatigue or software and operator errors) there arises a problem of data recuperation. In removable disk systems, external backups can be made and remounted. Data loss is limited to entries made since the backup's creation. Start-up time is the time it takes to get the disk back on the drive and running. A fixed disk system calls for backup onto an external device, which can be a very slow process, or by 100 percent redundancy (namely, buying two drives and using one for backup purposes).

Due to the impracticality of copying ten to 100 megabytes of data on diskette or cassette, the only practical solution is redundancy. The problem is that the low cost of these drives will open whole new markets of unsophisticated users who will not see the need for buying two drives until they call to cancel orders or sue because they have lost valuable data. Nobody needs this kind of aggravation. In order to protect both the users and the industry, I think such drives should be designed with at least a backup surface for data recovery.

Second, a 100 megabyte drive is a 100 megabyte drive and the software must be treated as such. Inadequate disk management systems are inexcusable, since the necessary software tools already exist. These devices will have to be provided with the proper routines (ie: dynamic disk allocation, catalogs and catalog path file allocation, binary files, spool and random access files, hash/sequential and multikey indexed/ sequential files (with keys in separate files) record oriented 10 and cylindrical allocations in multisurface systems).

The most sensible solution is to take the standard routines and some diagnostic routines, put them in read only memory with a dedicated microprocessor (thereby making the device intelligent) and to offer the controllers with serial, parallel and DMA interfaces for the major bus configurations (that includes the Altair (S-100) bus). Even if these steps triple the price of the drive, they will still result in a vast improvement over present prices. These steps also will ensure the smooth and painless creation of new and lucrative markets as well as rapid acceptance by existing markets.

I hope the manufacturers will act on my recommendations as I write this not as criticism, but merely with a critical eye. The only problems which don't occur are the ones that are foreseen and prevented.



Circle 291 on inquiry card.

FULLERTON, CA 92631

DIGI



NORTH STAR BASIC PROGRAMS

HUNDREDS SOLD, EACH SYSTEM COMPLETE ON DISKETTE READY TO RUN. WORD PROCESSING, NORTH STAR TUTORIAL I, NORTH STAR TUTORIAL II (TEACHES NORTH STAR BASIC), ACCOUNTS PAY-ABLE, ACCOUNTS RECEIVABLE, PAYROLL, GENER-AL LEDGER, MEDICAL-PROFESSIONAL, BILLING, SALES WITH SALES ANALYSIS AND GROSS PROFIT, INVENTORY, HISTOGRAM GENERATOR. \$35.00 each.

SOFTWARE LOCATER (LOCATE, INDEX-FREE SOFT-WARE), CHECKBOOK BALANCING, BOWLING-GOLF HANDICAPPER, COIN COLLECTION INVENTORY, IM-PORTANT DOCUMENT LOCATER, BUDGET PLAN-NER, GAME DISK. \$25.00 each.

IQ TESTER, COMPUTER MEMORY DIAGNOSTIC PER-SONAL FINANCE, BUSINESS FINANCE, BIORHYTHM GENERATOR, DIET PLANNER, CRYPTOGRAPHIC EN-CODER, MATH TUTOR. \$15.00 each.

EQUIPMENT REQUIRED, SINGLE DRIVE, 8K FREE MEMORY, PRINTER OPTIONAL.

TRS-80 LEVEL II (ON CASSETTE) STOCK MARKET ANALY-SIS, GRAPHICS, TREND LINE ANALYSIS. \$15.00.

BLANK DISKETTES \$3.80 (UNDER TEN ORDERED, ADD \$2.00 FOR SHIPPING; OVER TEN SHIPPED POSTPAID).



On Converting 60 Hz VDM-1s to 50 Hz Line Current

Timothy Mowchanuk Editor of COM-3 Senior Chemistry Master POB 268 Niddrie 3042 AUSTRALIA

I read Guy Burkill's letter in the June 1977 column of "Ask BYTE," page 60. The following is a modification to the Processor Technology VDM-1 board that may prove useful. (By the way, I have built two VDM-1 boards and they both work perfectly. I can strongly recommend them.)

Modify IC8 (93L16). Cut the land between pins 5 and 6, and connect pin 5 to ground (pins 3 and 4 of the same IC are handy). This will alter the field and line frequencies to suit 50 Hz main frequencies. The video levels may be inverted, but this can be changed using the switches on the VDM-1. The inversion problem depends on the particular TV standard and the method of input to the television. This modification will work with the PAL-D television system. It will not work with the French television standard. (PAL-D is the British standard.)

You may wish to publish this information for your foreign readers.

The Need for Relocating Loaders

K P Pielmeier Albstr 33 D-7014 Kornwestheim W GERMANY

I would like to make some suggestions. Today most machine code programs for personal computers are produced for fixed memory assignment and are relocatable

Circle 40 on inquiry card.

only after changing the source code and reassembling or recompiling. As program libraries grow, the drawback of reassembly becomes more and more obstructive.

It would be quite nice to have relocatable modules, and it would be even nicer to have one standard defined for any type of processor. (There are other ways to produce relocatable modules; see Borrmann's excellent "Relocatability and the Long Branch," page 26, in the October 1977 BYTE. This method produces programswhich are slower and a little longer.) From my experience with IBM's linkage editor and loader I can say that this is a valuable tool: any translator (assembler or compiler) can produce its code in the required format and the code may be executed on any IBM system without change.

Of course I have a proposal at hand and I hope that it will not remain the only one, so that a satisfactory solution may be found. My suggestion is that a relocatable load module consist of four parts, which are:

- 1. The code part, which contains the machine instructions and the data. This part will need some changes in relocation.
- 2. The relocation directory part, which defines the points in the code part, which must be processed during relocation.
- 3. The entry point directory part, which defines the entry points in the code part, ie: the names and the addresses of items defined in this program which may be referenced by other programs.
- 4. The external reference directory part, which defines the external references in the code part, ie: the names of references in this program to items defined in other programs.

(If the names look like IBM, this is because I took them from there.)

l propose that each part should have the same format: a descriptor field and the part itself. As a minimum, the descriptor field should contain the identification of the part and its length.

To keep the loader program simple and small, I suggest that only one operation be allowed for relocation: one (and only one) constant will be added to all points designated by the relocation directory. This constant can be passed to the loader as a parameter and need not be defined in the relocation directory itself. To keep the

canada **Boards DO Something** CL2400 **Real Time Clock** \$98—Kit \$135—Assembled If your system needs to know what time it is, our CL2400 is the board for you. The present time in hours, minutes, and seconds is always available for input, and is continuously updated by the highly accurate 60 Hz power line frequency. Need periodic interrupts? The CL2400 can do that, too, at any of 6 rates. Reference manual with BASIC and assembly language software examples included. PC3200 Power Control System PC3232 \$299-Kit \$360—Assm. PC3216 \$189-Kit \$240—Assm. PC3202 \$39.50-Kit \$52—Assm. If your system needs on/off control of lights, motors, appliances, etc., our PC3200 System components are for you. Control boards allow one I/O port to control 32 (PC3232) or 16 (PC3216) external Power Control Units, such as the PC3202 which controls 120 VAC loads to 400 Watts. Optically isolated low voltage, current-limited control lines are standard in this growing product line. P.O. Box 516 La Canada, CA 91011 systems, inc. (213) 790-7957 (formerly comptek) COMPUTER SHOPPING FIND YOURS! - In the comprehensive index of computer firms, The Computer Data Directory. Contains profiles of over 600 manufacturers, stores, distributors, publishers, and electronic dealers. All addresses are up-to-date and at your finger tips! Products are cross-referenced to their manufacturers. Similar to a telephone directory, Definitely a useful reference source. Order yours today. All orders shipped on day received. **ORDER NOW!** SYSTEMS Only SOFTWARE \$4.98 □ PERIPHERALS **Postage Included** □ ACCESSORIES □ EASY TO USE! □ COMPUTER STORES COMPUTER SERVICE ELECTRONIC PARTS/SERVICE □ BRAND NAME MANUFACTURERS □ WHERE TO WRITE FOR BROCHURES! <u>puter Data Director</u>y

Circle 66 on inquiry card.


BOX 598 · DEPT B

44107

CLEVELAND, OHIO

Circle 351 on inquiry card.

COMPUTER VOICE



Speech Technology voice generators operate from stored vocabularies - words. Spectri rechnology voice generators operate from stored vocabularies – wWrds, phrase, or messages of any length. Vocabularies are derived from real speech, thus preserving clarity and naturalness to a degree not obtained with other methods of low-data-rate synthesis. Average data rates for spoken messages are less than 120 bytes per second. Typically, only 8K bytes of memory are needed for 100 words and short phrases.

M188 is inserted into a slot in any S100 bus computer, including Z-80 systems. Only standard bus signals are used, and there is no interference with special bus assignments on some computers. M188 is readily adapted to Intel S8C and other buses. It operates from pro-grammed transfers of unlimited vocabulary data in computer memory or with 2-byte access to limited vocabularies in on-board EPROMS. 5395 price includes fully assembled and tested M188, with comprehensive reference manual and 95-word vocabulary on digital cassette.

M250 featuring small size and fully operaling power of 150 milliwatts is ideal for instruments and portable equipment. M250 operates with on-board PROM-stored vocabularies. Each word or phrase is selected by an external addressing byte and strobe. An end-of-message signal is supplied by the M250. Price with programmed vocabulary (up to 40 words) is \$395. Optional, larger capacity PROMs hold up to 80 words for \$565.

VOCABULARY LISTS / TECHNICAL INFORMATION - CONTACT:



SPEECH TECHNOLOGY CORPORATION

631 WILSHIRE BLVD., SANTA MONICA, CA 90401 (213) 393-0101

OAE'S new **PP-2708/16** PROM Programmer is the only programmer with all

- only programmer with all these features:
 Converts a PROM memory socket to a table top pro-grammer: No complex inter-facing to wire just plug it into a 2708 memory socket
 A short subroutine sends data over the address lines to program the PROM
 Programs 2 PROMS for less than the cost of a personal-ity module. (2708s and TMS 2716s)
 Connect 2 or more in paral-

- Connect 2 or more in paral-lel super for production
- programming Complete with DC to DC switching invertor and 10

'Pat's Pending

turn cermet trimmers (for precision pulse width and amplitude alignment) • All packaged in a handsome

aluminum case A & T \$295. PP-2708/16

PP-2716 (Programs Intel's 2716) A & T \$295.



relocation directory small, I suggest that it should consist simply of 1 byte entries, each of which describes the offset from the last relocation point to the next, with 255 (=FFH) as an "advance and do nothing" indication. The relocation points must be presented in ascending order. For the entry/ external directories I will only suggest that they should contain the name and the relative address of each reference.

I don't think it is reasonable to adopt a load module format very close to any external storage medium (as is the case with IBM's convention). It is better to separate the task of reading into internal memory and processing, so that a change in the external medium will not affect the processing part.

Unfortunately I have no knowledge of any existing relocatable load module format for personal computers. I have neither a translator program producing relocatable modules nor a loader program.

I think that many people have similar ideas, and I would like to discuss them to find a good and widely accepted solution.

Speeding Up MIKBUG IO Routines


T W Moore Amateur Computer Club 6800 Library 24 College Rd Maidenhead, Berkshire SL6 6BN ENGLAND

The Motorola MIKBUG ROM is widely used by 6800 hackers. It contains two entry points, E1D1 and E1AC, which can be used by a user program as input or output routines; these routines use a single bit of a PIA and the data rate timing is determined by software and a programmable monostable (MC14536).

Because of the software nature of the timing, some jitter will be introduced in the output waveform and there will be a jitter component in the sampling point of the received waveform. This effectively results in a maximum data rate at which

Circle 288 on inquiry card.

Circle 190 on inquiry card.



The jitter is caused by software loops in MIKBUG which wait for timeout of the monostable MC14536 but cannot quite catch the exact trailing edge of the monostable output. The following loop:

E1EF	DEL	TST	2,X	(7 cycles)
E1F1		BPL	DEL	(4 cycles)

senses bit 7 of the PIA in a loop and exits when bit 7 is a logic "1." In practice, the program exits anywhere between 7 and 18 machine cycles after the leading edge of the signal into pin 7, since bit 7 is only sampled every 11 machine cycles.

The input routine (E1AC) looks for a start bit by continually sensing bit 7 of side A of the PIA in a short loop, jumping out into the main routine when a logic zero is detected indicating a start bit. The main routine starts the programmable monostable which is sensed on bit 7 of side B of the PIA. The monostable effectively times out 1.5 T, where T is 1/data rate, 3.33 ms for a data rate of 300 bps. After this, the first bit of data is sensed and rotated into the accumulator via the carry bit. This procedure is repeated eight times for all eight bits separated by a delay routine (DEL above) which waits for the monostable to timeout.

The output routine works in a similar manner but then outputs data from the accumulator by rotating it into bit 0 of side A of the PIA.

The effective input and output data rates are therefore determined by the time interval between samples or program loops, and mostly dependent on the monostable pulse width. The actual time between input samples in MIKBUG is:

$$T_{mono} + 28.T_{cycle} + \begin{bmatrix} 0\\11 \end{bmatrix} .T_{cycle}$$

where T_{mono} is the monostable delay, T_{cycle} is the 6800 machine cycle time

0 11 is my notation for any number and between 0 and 11.

The time between output samples is:

 $T_{mono} + 62.T_{cycle} + \begin{bmatrix} 0\\11 \end{bmatrix} .T_{cycle}$

except for the width of the start bit which is:

 $T_{mono} + 56.T_{cycle} + \begin{bmatrix} 0\\11 \end{bmatrix} .T_{cycle}$





A "DATA BASE MANAGER" FOR YOUR MICROCOMPUTER

Much of the untapped potential of computers lies in their ability to store "data bases." of constantly Automation of the second sec

APPLICATIONS

Easily implemented on a small desktop computer with as little as 24K of total memory, the WHATSIT system Can be used in applications like these:

- A satesparson may need to store customer and prospect %sts, buyers' names and phone num bers, current order status.
- A professional person may need to index client records, appointment schedules, or technical data needed for frequent reference.
- A contractor might want quick access to material prices and specifications.
- A manufacturers data base might include tomers and suppliers, and recent price quotat issued and received.
- An investor might want to keep tabs on a port-folio of securities, with purchase dates and tax basis information.

OPERATING SIMPLICITY

on Erford Trans Diright Erfort Transmission about one or serveral aspects of your business, hobby, or other application. You are free to intermis unrelated data on a single disc, or to "dedicate" an individual disc to each of a veniety of applications.

or a warety or applications. Since the inducen pand disc topace allocation are per-formed automatically, the system can be used without learning complex procedures. And since both queries and updates are processed within a single program. Here's no need for the inconvenience and delay of a "menu selector," or for manuelly switching from one program to another.

In contrast to many programs, WHATSIT does not require you to commit yourself in advance to parti-cular data structures, or "record formats." The file structure is never frozen, but develops automatically to adapt to your requirements.

DYNAMIC FILE RESTRUCTURING

This "dynamic restructuring" of the data base takes place through normal use of the system, without operator intervention or reprogramming.

uperator intervention of reprogramming. This is how it works: Whateser information you with to store is automatically cross-indexed under "Subject" ad "Tag" headings you designate. Using WHATSIT's polyin English. Requests, you may add or change headings, as well as data, at any time. Because the systems is the import in facts stage, they may be changed readily be the program fact. CONVERSATIONAL QUERY CAPABILITY

Data retrieval is equally easy. You can query the system directly about any data item on file, or you

may inquire about any heading. All that's required is a pidgin English "Request," such as "WHEN'S DR, JEKYLL'S APPOINTMENT?" System response time is usually a matter of seconds. Up to two headings may be specified in a single Re quest, a capability that makes possible versatile cross indexing within the data base. INSTALLATION

INSTALLATION For easy installation, the WHATSIT programs are supplied in the widely available North Sur BASIC, and can be installed without modification on any S100 bus (8000 or 2.00) computer suppeat with a North Star disc system and at least 24K bytes of random access memory (RAM). For other 40% systems or accompatible computers, the programs would require modification.

SPECIFICATIONS MODEL NS-3, Version 1

- MODEL NS-3, Version 1 Hardware orimpatibility: Any S-100 Bus (B080 or 280) computer with one North Star disc system and 24K of RAM (random access memory). Hequiveryon: Stare BCK, Version Release 3 Hequiverse 3 Hequiverse BCK, Version Release 3 Hequiverse 3 Hequiv

WHATSIT is available for \$75.00 as a Ready-to-Run

System, including three plograms on Northstar disc and a 100-page user's manual written in non-technical language. The manual may be optionally ordered for \$25.00. Besides detailed startup and operating instructions, the manual includes complete programs listings n BASIC

INFORMATION UNLIMITED 698 W 70 So Private Rd Hebron Ind 46341 (219) 988-4450

Α



Circle 282 on inquiry card.



Assuming a 6800 machine cycle of 1 μ s, there will be a peak to peak jitter component of 11 μ s between bit samples. Unfortunately this jitter component is cumulative. If we refer the sample times of a waveform to the leading edge of the start bit, as most asynchronous devices operate, the trailing edge of the eighth bit can have a peak to peak jitter component of 88 μ s. Similarly, the MIKBUG input routine can sample the eighth bit anywhere within a 116 μ s window. These two figures are different since MIKBUG input routine adds an extra 39 μ s of jitter sensing the start bit.

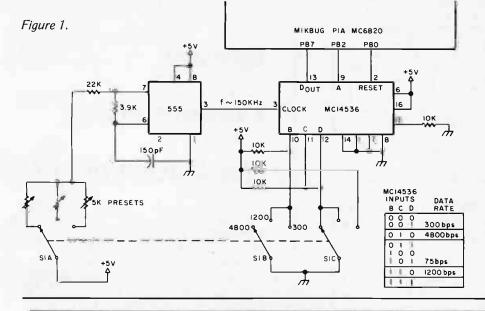
At low data rates, such as 300 bps, the jitter is comparatively small. If we take a maximum allowable jitter of 25 percent of data rate as a deterministic bound on reliable communications, then with a 1 μ s cycle time (and no clock cycle stealing), the maximum data rate at which MIKBUG will operate without errors is 1/(4.88) \approx 2400 bps. In practice, the jitter adds with a Ganssian envelope distribution and operation at 4800 bps, which for noncritical applications such as video displays, is quite possible with a few errors appearing.

For more critical applications, such as cassette program storage, reducing the data rate to 1200 bps should allow enough margin for jitter introduced by the rest of the system. In fact, MIKBUG operates very reliably at 1200 bps and I have used it to load programs from standard cassettes such as 8 K BASIC without any errors.

It should also be mentioned that at these high external clock rates, the output data rates from MIKBUG will be different from the input data rate. This is because of the different number of machine cycles taken in the input and output routines. In fact, the output routine produces an extra delay of 34 μ s between data edges. At 1200 bps this represents a disparity of 4 percent between input and output data rates.

A practical MIKBUG system configured for high speed would have say 4800 bps for video display output, 1200 bps for high speed cassette and 300 bps for standard Kansas City interface.

The circuit of figure 1 shows a typical configuration. Rather than switching the oscillator over such a wide range, the unused programming pins of the programmable monostable are used to give the required delays of 3.3 ms, 830 μ s, and 200 μ s. The oscillator shown is a separate 555 since this gives improved temperature stability, but is not essential. The oscillator frequency is around 50 kHz, but should be pulled slightly to compensate for the extra delays introduced by the 6800 cycle times.



Wait No Longer The new educational programs are here.

Discover how to get more out of your divide on your own level-in color!

Magnemedia has produced the innovative line of software products you've been waiting for. Designed for use both at home or in the classroom, these programs make learning an exciting experience.

This software comes in handsome twocassette albums. Each cassette provides voice instruction on one side and a machine readable code on the other. Separate instruction booklets are provided in nontechnical language.

PROGRAMS NOW AVAILABLE

All software is for Apple II. (Programs for other popular micro computers will be available soon).

●SupermathTM (16K)—The computer teaches you to add, subtract, multiply and

• True/False Quiz (8K)-Tells you how to enter your own quiz.

•Variable Message-You choose message and colors, the computer does the rest.

• Matching Quiz (8K)—Three changeable categories in each program. Match item on left correctly with one on right and they both disappear.

●Don't FallTM (8K)—The computer chooses a word-you try to guess the letters without falling off cliff. Then you give the computer a word.

• Memory Aide (8K)-Help memorizing facts, verses, lists. Computer prompts you, asks you to provide missing words, etc.

•Study Aide (8K)—The computer gives questions in random order. If you miss, it saves the question for a later try.

•Keyboard Organ (4K)-Turn your computer into a musical instrument. Play the keys like a piano!

•Grading Routine (16K)-Takes the drudgery out of finding class curves. Different categories, grading scales, etc.

• Drawing (4K)-Computer chooses word at random from list you supply.

Here's the best news of all-each package of two programs sells for only \$12.00! Individual programs are available for \$7.50. Include \$2.00 per order for shipping and handling. (California residents add 6%).

Magnemedia software is in stock at computer stores everywhere. (Dealers listed below). If not available yet at your store, order directly from us. Specify which programs and enclose your check.

DISTRIBUTORS

Arizona Personal Computer Place, Mesa (602) 833-8949 Arkansas Datacope, Little Rock (501) 666-8588

Datacope, Little Hock (501) 6b6-8588 California Byte Shop, Marina Del Rey (213) 530-3860 Byte Shop, Tustin (714) 731-1686 Byte Shop Computer Store, Walnut Creek (415) 933-6253 Byte Shop No. 8, Hayward (415) 537-2983 Computer Components, Westminster (714) 898-8330 Computer Joint (215) 232 5010 Computerland, El Cerrito (415) 233-5010 Computerland, Mission Viejo (714) 770-0131 Computerland of West L.A., Inglewood (213) 776-8080 Computers Are Fun, Los Angeles (213) 475-0566 Recreational Computer Ctrs, Sunnyvale (408) 735-7480 The Computer Store, Santa Monica (213) 451-0713 Colorado The Byte Shop, Inc., Englewood (303) 761-6232

Connecticut Computerland, Fairfield (203) 374-2227

Florida Byte Shop, Miami (305) 264-2983

Georgia

Byte Shop, Atlanta (404) 255-8984 Datamart Inc., Atlanta (404) 266-0336 Computerland of Atlanta, Smyrna (404) 953-0406

Illinois Byte Shop, Champagne (217) 352-2323 Computerland, Arlington Heights (312) 255-6488 Imperial Computer Systems, Rockford (815) 226-8200 Kansas Personal Computer Center, Overland Park (913) 649-5942 Louisiana Computer Shoppe, Metairie (504) 454-6600 Maryland Computerland, Rockville (301) 948-7676 Massachusetts The Computer Store, Burlington (617) 272-8770 Michigan Computerland of Grand Rapids, Kentwood (616) 942-2931 New Hampshire Computerland, Nashua (603) 889-5238 New Mexico Interactive Computers, Santa Fe (505) 892-9997 Write to: Magnemedia

17845 Sky Park Circle, Suite H Irvine, CA 92714 (714) 549-9122

New Jersey Computer Corner, Pompton Lanes (201) 835-7080 The Computer Emporium, Cherry Hill (609) 667-7555 New York

Computer Shop of Syracuse, De Witt (315) 446-1284 Computer Tree Inc., Endwell, (607) 748-1223 North Carolina

Byte Shop, Raleigh (919) 833-0210

Ohio 21st Century Shop, Cincinnati (513) 651-2111

Oklahoma Microlithics Inc., Oklahoma City (405) 947-5646 Texas

Byte Shop, Richardson (214) 234-5955 CompuShop, Dallas (214) 234-3412 Computer Terminal, El Paso (915) 532-1777 Computer land, Austin (512) 452-5701 Computers 'n Things, Austin (512) 453-5970 Interactive Computers, Houston (713) 453-5970 Interactive Computers, Houston (713) 772-5257

Micro Computers, Houston (713) 772-3237 Micro Computer Shop, Corpus Christi (512) 855-4516 Washington Ye Olde Computer Shoppe, Richland (509) 946-3330 Ontario, Canada The Computer Mart, Toronto (416) 484-9708

M6800 SOFTWARE TOOLS

NEW for Relocating Assembler Users:

The above two programs are furnished on cassette in relocatable formatted code with instruction manual and commented assembly listing. A short mini-loader program in standard Mikbug format is supplied to initially load the linking loader at any desired address.

The following programs are supplied on standard Mikbug formatted cassettes. See December BYTE.

M6800 DISASSEMBLER/TRACE. Our best selling program. It is a super powerful debugging tool that allows the user to examine, or examine and execute with full CPU status displays, any area of memory under complete operator control.

M68DT. \$20.00 M6800 DISASSEMBLER SOURCE GENERATOR will produce compacted source code or an assembler styled program listing with symbolic labels and inst. mnemonics. M68SG. \$25.00

Get under Ed Smith's Software RUG (Relocating assembler Users Group). All RUG members will have use of a building software support library in relocatable format. Upcoming items are a Floating Point package and a Trig package.

Order direct by check. Specify system configuration if other than SwTPCo. California residents add 6% sales tax.



TERMINALS FR	OM 1	FRAN	NSNE	T		
PURCHASE 12-24 MONTH FULL OWNERSHIP PLAN 36 MONTH LEASE PLAN						
DESCRIPTION	PURCHASE PRICE		ER MONTH 24 MOS.	36 MOS.		
DECwriter II DECwriter III DECprinter I VT52 DECscope VT55 DECgraphic CRT ADM 3A CRT ADDS Regent 100 TI 745 Portable TI 745 Portable Mem TI 765 Bubble Mem TI 810 RO Printer Data Products 2230 QUME, Ltr. Qual. KSR . QUME, Ltr. Qual. RO FlexiFile 21, Flpy. Disk FULL OWNERSHIP AF 10% PURCHASE OPTI	2,895 2,495 1,695 2,695 1,325 1,875 2,995 1,895 7,900 3,195 2,795 1,995 1,995	275 240 162 260 84 126 175 285 181 725 306 268 190 DR 24 M	145 125 85 135 45 67 94 152 97 395 163 143 102 ONTHS	99 86 59 94 30 46 65		
ACCESSORIES AND PE ACOUSTIC COUPLERS • M RIBBONS • INTERFACE MOD	ODEMS	• THER	MAL PA	PER		
PROMPT DELIVERY •	EFFIC	IENT	SERVI	CE		
2005 ROUT	PROMPT DELIVERY • EFFICIENT SERVICE TRANSNET CORPORATION 2005 ROUTE 22, UNION, N.J. 07083 201-688-7800					

136 June 1978 BYTE Publications Inc

Circle 373 on inquiry card.

Beware

Tom Pittman POB 23189 San Jose CA 95153

Compromising the Stack Pointer

In the November 1977 BYTE there are several articles on implementing real time clocks, and at least two of them suggest bringing the interrupts in on the NMI interrupt of the 6800 or 6502. I think your 6800 users should be warned that to do so *requires* (with no exceptions) a clean stack. This means *never* using the stack pointer for any other purpose.

I notice that SwTPC software is gaining wide acceptance in 6800 circles (especially among SwTPC users, naturally enough, but also elsewhere). By my count their 8 K BASIC (version 2.0) has no fewer than 13 places where the stack pointer is used to move a block of data. While this technique certainly works, it makes the software incompatible with interrupts such as those used by the various clock articles in the November BYTE. In two of these places the stack pointer is used to shift the user BASIC program over for line insertions and deletions, which tends to take a long time for large programs. This means that as you edit your BASIC program, little by little your real time clock will eat little holes in it, leaving debris which may cause the interpreter to self-destruct when you try to RUN. The SwTPC coresident editor and assembler does not even disable interrupts when fooling with the stack pointer, so any interrupt (NMI or IRQ) will compromise the data. I should remark here that the assembler part of this package appears to be a modified copy of the Motorola coresident assembler, and it is only the SwTPC modifications which compromise the stack.

The 6502 is less subject to such hazards because there is less temptation to use its 8 bit stack pointer for other purposes, and because its indirect addressing capabilities obviate the need for such machinations.

Both the 6800 and the 6502 are subject to a different hazard in the use of the NMI interrupt for a clock (or any other purpose, for that matter). This is the inherent conflict between the NMI and the other interrupts. You see, the NMI wins that conflict. In the case of an IRQ at the same time, this is not a

Circle 294 on inquiry card.

problem because the IRQ input to the CPU is level sensitive, and if the IRQ gets lost in the service of an NMI who cares? The interrupting device simply holds its level and when the NMI service is complete the IRQ is still waiting and gets its turn. But a software generated interrupt is a different matter. By the time this is decoded inside the processor, the program counter has already been incremented to point to the next instruction. But it is not too late for an NMI to replace that interrupt. When the NMI service completes, it returns to the next instruction after the SWI or BRK, just as if it were a NOP. This is true of both the 6800 and the 6502. I do not know it to be true of the Z-80, but it is a question worth asking.

What this means is that you cannot depend on SWI (or BRK) instructions in the same system that uses the NMI. Fortunately most present systems use these instructions for setting breakpoints in a program under test. If you want to be sure not to lose a breakpoint, put two in right next to each other; if you lose the first, the second will surely work. A few 6800 operating systems use the SWI as a monitor service call. Tough luck. The second byte of the service call (which identifies the monitor function to be performed) will occasionally be executed instead of being passed as data to the monitor.

By the way, in case you are thinking of a software fix like backing up the program counter, forget it. You have no way of knowing if a SWI got lost, or even if a SWI preceeds the instruction the NMI returns to. You could bail out if all service calls were identified by an illegal op code after the SWI (or *two* bytes after the BRK in a 6502). Otherwise hardware is required to fix the problem.

Technical Forum is a feature intended as an interactive dialog on the technology of personal computing. The subject matter is open-ended, and the intent is to foster discussion and communication among readers of BYTE. We ask that all correspondents supply their full names and addresses to be printed with their commentaries. We also ask that correspondents supply their telephone numbers, which will be printed unless we are explicitly asked to omit them.



Circle 179 on inquiry card.

Notes on Teaching with Microcomputers

Dr William H Norton RR 6, Box 7 Iowa City IA 52240

The microcomputer in a classroom is worth a thousand words. The visual demonstrations of computer function and design enable students to grasp ideas that would otherwise have to be abstract verbal constructs. The ability to help student understanding of computers reach a more profound level faster using microcomputer demonstrations opens up many possibilities for the instructor. The newness of microcomputers and probable future applications, such as energy conservation, lend interest to the subject for both student and teacher.

1976/	1977	Cover Price *
		plus postage
10	212 I U U	and handling
R/1		C
	Back	Issues for sale
2		
		#611637276366366667778461177672658666687
	The following issues	available:
	'76	'77
	2950 July	330 March
	60 August	700 May
=	200 October	950 June
	300 November	950 July
	300 November 500 December	950 July 1450 August
		950 July 1450 August 2550 September
		950 July 1450 August 2550 September 300 November
Ba		950 July 1450 August 2550 September 300 November 700 December
Back	500 December *Cover price for all iss	950 July 1450 August 2550 September 300 November 700 December ues thru August 1977 is
HUILING Back Issu	500 December *Cover price for all isss \$1.50 (\$3.50 foreign)	950 July 1450 August 2550 September 300 November 700 December ues thru August 1977 is plus \$.25 postage and
Back Issues	500 December *Cover price for all isss \$1.50 (\$3.50 foreign) handling. September	950 July 1450 August 2550 September 300 November 700 December ues thru August 1977 is plus \$.25 postage and 77 thru December '77
Back Issues	500 December *Cover price for all isss \$1.50 (\$3.50 foreign) handling. September issues are \$2.00 (\$4.	1450 August 2550 September 300 November 700 December ues thru August 1977 is plus \$.25 postage and
	500 December *Cover price for all isss \$1.50 (\$3.50 foreign) handling. September	950 July 1450 August 2550 September 300 November 700 December ues thru August 1977 is plus \$.25 postage and 77 thru December '77 00 foreign) plus \$.50
Back Issues For Sale	500 December *Cover price for all isss \$1.50 (\$3.50 foreign) handling. September issues are \$2.00 (\$4.	950 July 1450 August 2550 September 300 November 700 December ues thru August 1977 is plus \$.25 postage and 77 thru December '77 00 foreign) plus \$.50

The Teaching Tool

We recently purchased a KIM-1 from MOS Technology for use in the computer science program at Marycrest College in Davenport IA. Our conventional computer facilities consist of a remote line to the IBM 360/65 at the University of Iowa about 60 miles away. The KIM-1 compensates for the remoteness of the IBM computer and opens new possibilities for computer use as well.

As a teaching tool the microcomputer has several strong advantages over the larger computer systems:

- It is portable enough to be moved into a classroom.
- It is small enough to be nonthreatening to students.
- Students can get actual hands-on experience programming it.
- Small schools can afford to purchase a microcomputer system.

A whole microcomputer system with basic language facilities can provide an excellent computer facility for many small school systems and colleges. In the future a microcomputer system with a modest amount of bubble memory may finally make computer assisted instruction (CAI) a reality. Thus educational uses for microcomputer technology look very promising.

Talking to a class about computers is really different when you have one in your hand. It is almost like adding another dimension to the teaching situation. The KIM-1 we are using has the added advantage that programs can be stepped through one instruction at a time. This allows registers, addresses, op codes and data to be inspected after each instruction. We have even displayed voltages on a DVM and oscilloscope. These activities make computing a visible reality for the student; that seems to be an important part of learning.

My goal in setting up the computer curriculum has been to make it practical and career oriented rather than a theoretical science. The term "software engineering" is closer to describing the intended approach than is traditional computer science. The microcomputer fits nicely into this scheme. It enables me to base teaching software 'techniques on known hardware mechanisms rather than on abstract mathematical theories. Hopefully this will increase the range of students who can become good programmers.

The Microcomputer as a Friend

Students seem to have gotten used to the idea of the calculator as a friend. Big computers with flashing lights and noisy IO devices are totally beyond the understanding of many students, especially those in the introductory courses. The microcomputer seems to fit in the same category as the calculator: it somehow has to be understandable because it is so small. This is a significant contribution toward overcoming student fear of technological monsters.

Not only is it less threatening for the beginning student, but it is a thrill to make it actually work for the more advanced student. We are using the microcomputer as the basis for a course in large computer organization. The basic architecture of micros is similar enough to large scale computers so that actual hands-on experience is applicable to understanding most computer systems. In addition, by the time the students currently enrolled in this course graduate, microcomputing jobs may be plentiful, enabling them to apply their microcomputer experience directly to a career situation. Either way the students come out ahead.

But Is It Affordable?

Current prices put microcomputers within the range of most school systems and colleges as well as affluent students. According to Datamation (January 1977) the University of California and Pasadena Polytechnic High School are among the first users of microsystems. Computer Power and Light Inc of Studio City CA is a new business engaged in selling microcomputer systems to schools. Schoolwork on home computer systems as we have seen in BYTE is now a reality.

Computer assisted instruction requires little computing power and lots of memory. The ideal solution might be a micro with a video display and a bubble memory module containing the course to be learned. Perhaps a micro could integrate the verbal material with a visual display on a television using video tape.

Thus microcomputers are an ideal tool for teaching students about computers and hold much promise for deeper involvement in education in the future. This means many more marketing and occupational opportunities in microprogramming.

S-100 BUS Needs? Computer Enterprises Fills Them Quickly, Inexpensively And Of Course, Courteously.				
	Syster rface E			
		i		
	Credit Card Price	Cash Discount Price		
Dynabyte 250ns 16K RAM (assembled)	\$520.	\$500.		
Dynabyte Naked Terminal (assembled)	\$328.	\$315.		
Cromemco 250ns 16K RAM Kit	\$464. \$136.	\$446. \$131.		
Cromemco Z-2 Computer Kit Cromemco Z-2D Computer Kit IMSAI PCS-80/15 Kit	\$557. \$1399. \$731.	\$536. \$1345. \$703.		
IMSAI PIO 6-6 Kit	\$155. \$166.	\$149. \$160.		
IMSAI 8080 Kit with 22-slot M.B IMSAI VIO-C Kit	\$593. \$297.	\$870. \$286.		
Trace 16K Static RAM (assembled on 32K board) Trace 32K Static RAM (assembled)	\$529. \$883.	\$509. \$849.		
Trace 16K RAM Expansion	\$441. \$623.	\$424. \$599.		
North Star MDS Second drive Kit North Star Horizon 1 Computer Kit	\$395. \$1497.	\$350. \$1439.		
North Star Horizon Second Drive . North Star Horizon 1 (assembled)	\$395. \$1777.	\$380. \$1709.		
TDL ZPU (assembled)	\$183. \$769.	\$176. \$739.		
North Star disk) Lear Siegler ADM-3A Kit	\$228. write or ca	\$219. all for prices		
Seals Electronics 8K 250NS RAM (assembled) George Risk Model 756 ASC II	\$187.	\$180.		
keyboard Kit George Risk Model 756 ASC II	\$6 0.	\$58.		
keyboard (assembled)	\$71.	\$68.		
keyboard	\$2 8.	\$87.		

Shipping charges: \$10 per CPU on larger units; \$1.50 per kit. \$2.00 min. per order.

Delivery is stock to 30 days on most items. Shipment is immediate for payment by cashier's check, money order or charge card. Allow 3 weeks for personal checks to clear. N Y. State residents add approp. sales tax. Availability, prices and specs may change without notice.



Fayetteville, N.Y. 13066 Phone **(315) 637-6208** Today!

> Operating Hours: M-W 10-5 E.S.T. Th-F 10-9 E.S.T. Closed Sat. & Sun.

More Music

for the 6502

The following zero page locations must be loaded before execution

The followi	ng zero page location	s must be loaded	before execution:
000E	BEAT	bass downbeat	rate. Typical value = 08.
000P	MASK	determines la:	rgest table increment used. Typical value = OF.
0012	TEMPO	determines du: Typical value	ration of shortest note; controls tempo. = 0D.
Other label	s used:		
0010	INCR	Table increme	nt (harmonic number)
0011	CNTRL		inter (wraparound)
0013	BCNTR	Downbeat coun	
0014	CNTRH	Outer loop con	
0300	TABLE	-	ess of waveform table
F900	DAC	-	tput port connected to DAC
1,000	DAC	Address of on	cput port connecteu to bac
0200	A0 00 LD	¥ 0	y index is the note counter
0202	98 NOTE TY	•	split y into upper and lower halves.
0203	29 F0 AN	11110000	
0205	4A LS	R A	
0206	4A LS	R A	
0207	4A LS	R A	
0208	4A LS	R A	
0209	85 10 ST	INCR	
020B	98 TY		
020C	29 OF AN	00001111	
020E	25 10 AN	DINCR	AND the two halves
0210	65 10 AD		and add to lower half.
0212	25 OF AN	MASK	MASK out upper half.
0214	85 10 ST		Store result for use as table increment.
0216	A2 00 RESET LD		X is waveform table pointer
0218	A5 12 LD	TEMPO	Reset tempo counter.
021A	85 14 LD	CNTRH	
021C	BD 00 03 LOOP LD	TABLE	Get Xth byte of table and send to DAC
0217	8D 00 F9 ST		
0222	8A TX	`	Add the table increment INCR to X.
0223	18 CL	2	
0224	65 10 AD	INCR	
0226	λλ TA		
0227	C6 11 DE	CNTRL	Repeat until 256 X TEMPO table bytes are output
0229	D0 06 BN		(which constitutes one note)
022B	C6 14 DE		
022D	DO ED BN		
022F	F0 04 BE		
0231	EA RPEAT NO		Waste as much time as it takes to decrement CNTRL
0232	18 CL		where we made that the te takes to designant ching
0233	90 E7 BC		
0235	C8 NEXT IN		Go on to next note.
0236	C6 13 DE		do on to hext note.
0236	DO C8 BN		
023A	A5 OE LD		
0231	85 13 ST		
0233	A9 01 LD		
0235	85 10 ST		
0237	10 CL		
0238	90 D1 BC		

Listing 1: A program written for the 6502 which generates first order tone sequences. The program can reside in any 70 consecutive memory locations. It requires a 256 byte waveform table on page 03 and an 8 bit digital to analog converter address at F900. The program uses the X and Y registers and zero page locations 0E thru 14. This program was hand assembled and is reproduced here from the author's typed listing.

T C O'Haver Dept of Chemistry University of Maryland College Park MD 20742

Here is a simple "music" composition and generation program which should provide some fun for the experimentally inclined. In September 1977 BYTE, page 12, Hal Taylor wrote about rules describing the style and structure of computer generated music. He described zeroth order stochastic control, in which the note sequences and durations are completely random. This sort of thing is very easily implemented with a microcomputer, and I suspect many of you have already done so just for fun, but the novelty wears off very quickly. More interesting is first order control, in which the pitches (or more precisely the transitions between pitches, or intervals) and rhythms are governed by some set of rules derived from conventional music (or from mathematics, poetry, etc, according to Hal Taylor).

The algorithm given here generates a monotonic tone sequence under first order control based on simple arithmetic and Boolean relations. The tone generation itself is done by the conventional sampled waveform approach with a stored waveform and variable table increment (see Hal Chamberlin's article cited at the end of this article for explanation). In the conventional technique, the table increments which determine the pitches are stored in a table, which forces the computer to play a predetermined tune. In the system described here, though, the table increments are calculated in real time by means of a simple pattern generating algorithm. The result is music which is "natural," at least from the computer's point of view, because the elements of the pattern algorithm are simple binary machine operations such as increment, shift, AND, OR and add. While you might not consider the results serious competition for the top ten, I think you will find that the computer's idea of music has many elements in common with our own.

The hardware requirements are minimal: an MOS Technology 6502 based computer with 1 K of programmable memory, a simple 8 bit latched output port, and an 8 bit digital to analog converter (DAC). A KIM-1, Ebka 6502, PAIA 8700, or an OSI 400 board should be able to run this program by simply changing the output instruction (locations 021F to 0221) to the address of your output port (F900 on my Ebka).

The complete program is given in the accompanying listing. It is written to occupy the first 70 bytes of page 02, but is relocatable without change. The 256 byte waveform table is on page 03. Page zero locations OE to 14 are used. The pattern generating routine (hexadecimal addresses 0202 to 0213) produces a 4 bit integer table increment (INCR) from the value in the y index register, which is initialized to 0 and is incremented by 1 for each successive note (at location 0235). Then code at locations 0216 to 0234 generates the note with the duration determined by TEMPO. To add a rhythmic touch, locations 0236 to 0241 force the fundamental (lowest) frequency to be played every eight notes: a sort of bass drone effect.

The waveform table can be anything you like. Of the simple waveforms, a triangular wave sounds pleasant. Or you can use a more complex waveform such as the one given by Hal Chamberlin in his September 1977 BYTE article, page 62.

In addition to the waveform, several other variables can be changed for experimental purposes, including TEMPO, MASK, BEAT, and, most interestingly, the pattern generator itself. For example by changing the AND and ADC operations at 020E and 0210 to ORA, EOR, SBC, etc, a variety of other patterns can be generated.


Note that, since only integer table increments are used, the pitches obtained will be a "natural" harmonic series resulting in a so-called "scale of just intonation" rather than the equally tempered scale more familiar in post 17th century Western music (see Olsen's book in the references). The difference is slight for the first few harmonics, so for that reason the harmonic numbers (table increments) are limited by the MASK applied at 020B.

REFERENCES

- 1. Hal Taylor, "Scortos: Implementation of a Music Language," September 1977 BYTE, page 12.
- Hal Chamberlin, "A Sampling of Techniques for the Computer Performance of Music," September 1977 BYTE, page 62.
- H F Olson, Music, Physics, and Engineering, second edition, Dover, New York, 1967.

Harmonic		
Number	Note	Interval
	-	
1	c ₂	
2	C3	Octave
3	G ₃	Perfect 5th above C ₃
4	C ₄	Next octave
5	E ₄	Major 3rd above C ₄
6	G ₄	Perfect 5th above C ₄
7	B ^b 4	Harmonic minor 7th
8	c ₅	Next octave

Table 1: The harmonic series based on the note C_2 . (C_2 is two octaves below middle C.)



Microprocessor Lexicon, Acronyms and Definitions, by SYBEX. 110 pp. This little book is a necessity to anyone who wants an explanation of those hard-to-fathom acronyms and other micro terms. At $4\frac{3}{2}$ x $5\frac{1}{2}$ it can be pocketed easily. For only \$2.95 every microcomputerphile should have a copy.

Microprocessor Interfacing Techniques (2nd expanded edition) by Austin Lesea and Rodnay Zaks. Now available is this newly revised edition featuring: new material on "useful circuits," an enlarged floppy disk section with new double density controllers, updates on LSI controllers—and *much* more. Including basic concepts and techniques, this book is a very comprehensive handbook on interfacing. 416 pp. \$9.95.

Microprocessors: From Chips to Systems by Rodnay Zaks. 416 pp. \$9.95.

For convenience, please use the coupon on page 96, writing in this book's title. Processing may occasionally exceed 30 days.

Send now to: BITS, Inc, 70 Main St, Peterborough, NH 03458.

Master Charge and BankAmericard/VISA welcome.

Ciarcia's Circuit Cellar

Add a Voice to Your Computer for \$35

Talk to Me!

"Talk to me! Talk to me!"

"OK! I'll talk to you if you need it that much!" Ken called out as he descended the stairs into my cellar workshop. "You sure you aren't going a little buggy?"

I looked up from the video monitor and parted the piles of cassette tapes and printouts. Ken was a good neighbor and I knew his comment was only in jest. I hit the carriage return and the speaker said, "Talk to me!"

Ken smiled when he realized I was just exercising the voice synthesizer option I had previously added to my system.

"This synthesizer is part of the reason I'm here this evening," he said.

"What's the problem?" I asked.

"No problem really. We just got a microcomputer in my company's R and D lab and I've been playing with it lately. It's pretty sophisticated and has plenty of memory space. What would it cost to put that type of synthesized voice on our computer? I can probably raise \$50 among the technicians for it. They'd get a kick out of it."

"Well, depending on the manufacturer and the particular interface, they usually run from \$400 to \$800 and up." I looked at the startled expression on Ken's face. It was what I normally call "peripheral face," the look you get when you tell someone that it'll cost \$1100 for a video terminal to communicate with the computer he just bought for \$250.

"So much for that idea. How's the weather been lately?"

"Wait!" I interjected. "How much memory do you have on your lab microcomputer?"

"40 K, I believe. Why?"

"How much of a vocabulary do you need?"

"I suspect we'd only need the numbers 0 through 9 and a few letters. We want to monitor data and verbally record channel number and input value. But at that price it's far too expensive to justify."

"How about digitized speech? You prob-

ably have enough memory for that." "What's that?"

"It's a process to record speech digitally. For all practical purposes it's like a tape recorder, but instead of magnetic tape for the storage medium it uses the computer's programmable memory. The tape recorder uses an analog storage method while the computer stores the information digitally."

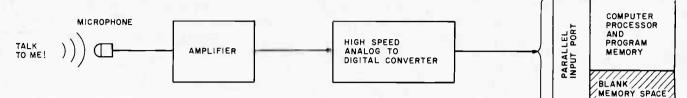
"If it's that simple why don't more people use it?"

"It's mostly because it's not very memory efficient. A voice synthesizer is an analog voltage generator that creates the speech phoneme sounds through a hard wired circuit. In its most advanced form a single 8 bit byte can be used to tell the synthesizer what discrete sound it should make. By sending it a series of byte codes, words can be made from the discrete sounds. That's the way my Votrax synthesizer works." I pulled out a pad to sketch my explanation. "In digitized speech the analog voice input is sampled very quickly with a high speed analog to digital converter, and the samples are stored in memory. To reconvert to analog or "say" the words, the stored digital data is sent to a digital to analog converter at the same rate and in the same order the samples were taken. The concept of digitized speech has been around for a long time, but up until recently the cost of a system dedicated to this was prohibitive. You already have the computer and enough memory for limited applications. All you need is the high speed analog to digital and digital to analog converters and the knowledge to do it."

"And what is that going to cost me, \$500?" Ken was still skeptical.

I opened a drawer under the bench. It was my "junk box" (in my case one corner of my cellar is a junk *room*). I rummaged through the prototype boards from previous experiments and pulled out a particular one. "Ah, here we are. You remember a few months ago when I designed that 8 channel digital voltmeter (December 1977 BYTE, page 76, and January 1978 BYTE, page 37).

Steve Ciarcia POB 582 Glastonbury CT 06033 Figure 1a: Block diagram of a digital speech recording system. Speech is picked up as sound waves by the microphone and is amplified and processed through a high speed analog to digital converter which samples the analog sound waveform several thousand times a second. These samples are stored in the computer's programmable memory.



I needed it to troubleshoot this board. This is all you need for digitized speech." I tossed the board to Ken. "It contains a 100,000 sample per second 8 bit analog to digital converter and an equivalent speed digital to analog converter. And now the beauty part: It cost less than \$35 to build."

"Great! Tell me how to use it. How much memory does it need? What kind of program does it use? Can you tell me how to use it so I can borrow it for work tomorrow?"

"Well, let's go over the concept in more detail...."

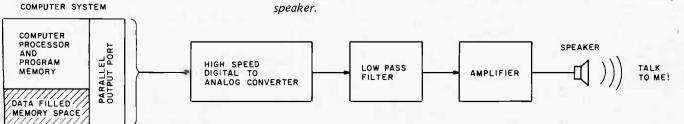
What is Digitized Speech?

Digitized speech is simply a standard data acquisition technique with a new definition. For years people have been using computers to scan analog to digital input converters and store the results in memory. Often, in high speed applications such as wind tunnels and nuclear experiments, the sample rates can exceed thousands of samples a second. In cases where the critical event is of short duration, these thousands of samples are stored directly into memory to increase system throughput capabilities. When the event has passed and sampling has stopped, the computer memory contains a record of that event in discretely timed intervals. The stored data is now available to be reduced, analyzed or listed. It's often listed in "slow motion." This technique employs an analog pen recorder and a digital to analog converter. Each sample is successively processed through a digital to analog converter at a slow rate to the pen recorder. The result is an expanded view of a short event.

An alternative method for utilizing this stored data is to play it back in real time. In this case the computer outputs the stored data to the digital to analog converter at the same rate the data is taken. The output of the converter would then exactly duplicate the values of the event previously recorded (at the times the samples were taken).

Digitized speech is a specific application of this type of data recording technique. Your voice, when applied to a microphone and amplifier, creates a fluctuating analog voltage that varies at the frequency rate of the sound. If this analog signal is applied to the input of a high speed (greater than 10,000 samples per second) analog to digital converter and stored in memory, the computer won't care whether the source is speech or a nuclear reaction. The analog fluctuations are "digitized" at discrete sampling intervals and stored (figure 1a). If the stored memory table is sent to a digital to analog converter at the same rate it was initially sampled, the speech is reproduced exactly. Of course there are trade-offs and limitations that have to be considered to produce a usable system (figure 1b). We will consider them in detail later.

Figure 1b: Block diagram of a digital speech playback system. Digital sample points stored by the system in figure 1a are converted by a high speed digital to analog converter into an analog speech waveform. A low pass filter is used to smooth the signal, which is then amplified and played back through a speaker.



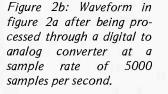
COMPUTER SYSTEM

A digitized speech system creates its output waveform by digital to analog conversion rather than by completely analog generation as in the case of a voice synthesizer. The major consideration that limits the usefulness of digital speech is the vast quantity of data which must be stored to reproduce a single spoken word.

Choosing the Correct Sampling Rate

The 8 channel digital voltmeter mentioned earlier has a maximum sampling rate of 25 conversions a second. A slow speed analog to digital converter of this type is of no value in this application. The normal human voice occupies a bandwidth of 4000 Hz, and taking

Figure 2a: A waveform (considerably simplified) which is characteristic of the voice. +¥



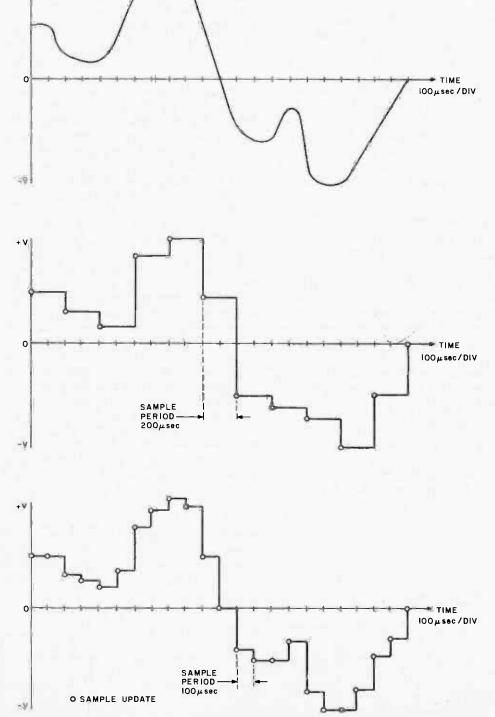


Figure 2c: Waveform in figure 2a after being processed through a digital to analog converter at a sample rate of 10,000 samples per second. 25 samples within a period of one second could not effectively record the event. At what sampling rate should audio speech be digitized?

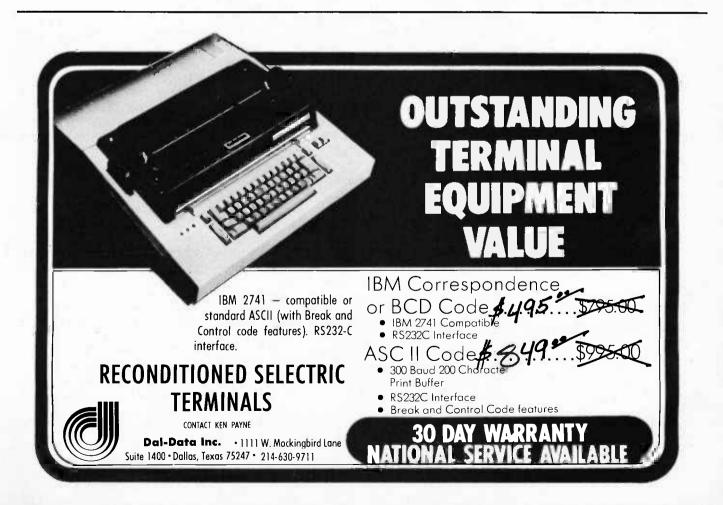
There is a specific law used to determine this rate, called the Nyquist criterion. It states that, at the very minimum, the sampling rate of the digitizer must be twice the maximum frequency of the input sample. If human voice extends to 4 kHz, the minimum sample rate should be 8 kHz. This presumes that there is an ideal low pass filter on the output of the converter. Ideal filters are something like perpetual motion, impossible to attain. In reality the sampling rate should be three or four times the highest input frequency. This means that to digitize voice fully you need a sample rate of from 12 to 16 kHz.

It is easier to explain the digitization process visually. Figure 2 illustrates an expanded view of a typical speechlike waveform. Voice waveforms are complex: the majority of the voice sounds exist below 1500 Hz, but intonation and accent occupy the higher frequencies. It is these added harmonics and inflections that make one voice different

from another, and capturing and recording them is an important consideration. The waveform in figure 2 has been digitized at two different rates for comparison. Figure 2a is the original waveform which consists of a fundamental frequency of approximatley 500 Hz and some added components of higher frequency. If this waveform is "digitized" or sampled at a 5000 samples per second rate and the stored values are sent to a digital to analog converter, the resultant waveform would be that shown in figure 2b. It is easy to see that only a vague representation of the original waveform would be recorded. Even though this output is filtered before being amplified, the higher frequency components of the original input would be lost. Increasing the sampling rate to 10,000 samples per second as in figure 2c gives a better record of the higher frequencies. The addition of a good low pass filter would eliminate the sharp transitions between samples.

Tradeoffs to be Considered

The benefits associated with the reduced cost of the voice input and output circuitry



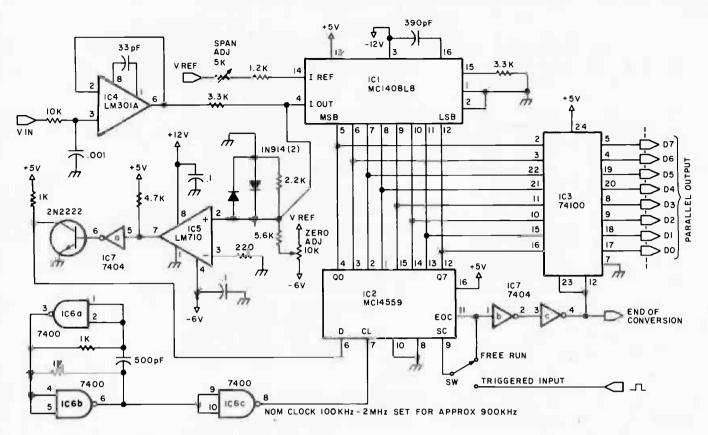


Figure 3a: An 8 bit successive approximation analog to digital converter.

are counteracted by the increased memory requirements. Digitized speech uses a lot of memory. In the previous example, if the voice input is sampled at 10,000 samples per second, the table in memory needed to store one second of data would be 10,000 bytes long (presuming an 8 bit analog to digital converter). If increased fidelity is required and the sampling rate is set for 16 kHz, the table would fill up at a rate of 16,000 bytes per second.

Obviously, systems like my own, which already have considerable amounts of programmable memory, would be easy to use for experimenting with digital speech. I do not recommend buying additional memory just to store a few words, but, if you have it, you'll be surprised at the results.

Building a Voice Digitizer

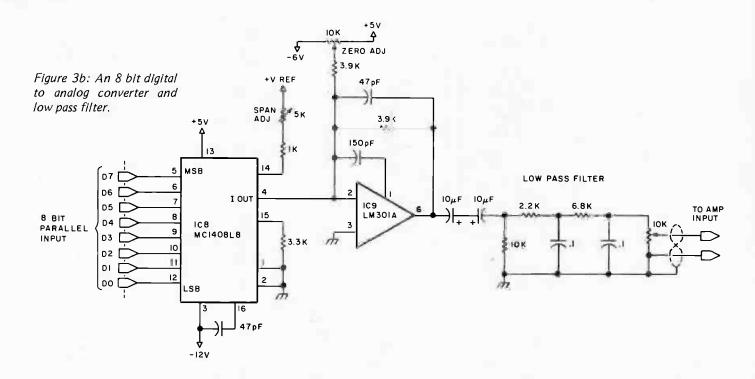
To experiment fully with digitized speech, it is necessary to have a high speed analog to digital converter to store the analog input and a high speed digital to analog converter to reconstruct the analog output.

Figure 3a shows the schematic of an 8 bit analog to digital converter capable of sample rates in excess of 200,000 samples per second. With an 900 kHz clock rate it will run at a modest 100,000 samples per second. Figure 3b shows an 8 bit digital to analog converter and low pass filter with similar capabilities. The estimated total cost for parts is \$35.

The analog to digital converter is a general purpose high speed 8 bit converter that can

IC Number	Туре	+5 V	Gnd	+12 V	-12 V	-6 V
IC1	MC1408L8	13	1		3	
IC2	MC14559	16	8			
IC3	74100	24	7			
IC4	LM301A			7		_ 4
1C5	LM710			8		4
IC6	7400	14	7			
IC7	7404	14	7			
1C8	MC1408L8	13	1		3	
IC9	LM301A			7	4	
			I			_

Table 1: Power wiringtable for figures 3a and 3b.



be used for any data acquisition application requiring high speed. The technique used to attain this speed is called successive approximation. The circular logic of successive approximation is best explained in a block diagram (see figure 4).

Initially, the output of the Successive Approximation Register (SAR) and mutually connected digital to analog converter is at a zero level. After a start conversion pulse, the register enables the output bits one at a time starting with the most significant bit (MSB). As each bit is enabled, the comparator gives an output signifying whether the amplitude of the input signal is greater

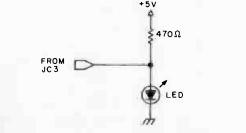
1.

2

3.

Notes for Figures 3a, 3b and 3c: All resistors are 1/4 W 5% unless otherwise indicated. All capacitors are 100 V ceramic unless otherwise indicated. With components shown, clock frequency is 900 kHz. This is 100,000 conversions per second in free run mode. 4. The following circuit can be added to each

- output pin of IC3 if a visual indicator is desired: 5. Clock rate is not critical. A slower clock of 100
- kHz (about 9 K samples per second) may be quite adequate.



than or less than the amplitude of the converter. If the converter output is greater, that particular bit is set equal to 0; if less than, it is set to 1. The register moves successively to the next least significant bit (retaining the setting on the previously tested bit or bits) and performs the same test. After all the bits of the converter have been tested, an EOC is output and then the conversion cycle is complete. The entire conversion period takes only nine clock cycles, and

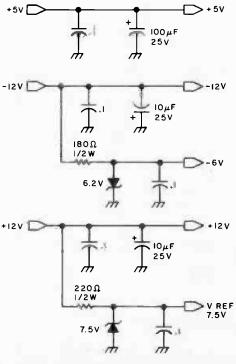


Figure 3c: Power supply circuitry for figures 3a and 36.

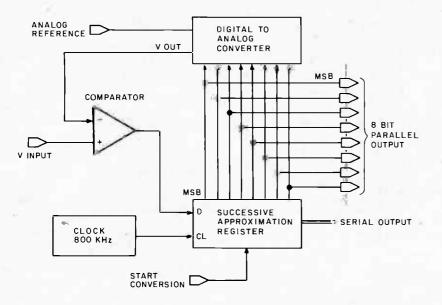



Figure 4: Block diagram of a typical successive approximation analog to digital converter. The device uses a digital to analog converter to perform its function. The successive approximation register is initially set to 0. After a start conversion pulse, the register enables the output bits one at a time, starting with the most significant bit (MSB). As each bit is enabled, the comparator gives an output signifying whether the amplitude of the input signal is greater than or less than the amplitude of the digital to analog converter. If the converter output is greater, the bit in question is set equal to 0. Otherwise it is set to 1. The process continues for the remaining bits until the conversion is complete.



another conversion begins on the next clock pulse when in free run mode. To retain the 8 bit value between conversions, an 8 bit register (1C3) has been added (see "Control the World," September 1977 BYTE, page 30, for a complete description of MC1408 digital to analog converter operation).

Assembly and Testing

- 1. Component types and values are chosen to allow high speed operation. Substitution of slower devices may compromise overall performance.
- 2. Assemble components on a prototype board as neatly as possible. Keep wires between components short and direct. The MC14559 is a CMOS device and it should be handled carefully. Sockets are suggested for all integrated circuits.
- 3. Check power supply voltage before inserting integrated circuits. Then insert clock oscillator IC6. The clock frequency should be around 900 kHz.
- 4. Insert the rest of the integrated circuits and ground the V input connection of IC4. Slowly rotate the zero adjust pot until the parallel output of IC3 reads binary 10000000. This output can be read either through a computer program which scans and displays this value or with LEDs attached to the output pins. In practice, the LEDs are easier in the long run.
- 5. Remove the short on V input and apply a voltage of +2 V. Adjust the span adjust pot until the displayed output is 1111111. The result of this procedure is an analog to digital converter with an input range of -2 to +2 V represented by binary 00000000 and 11111111 patterns respectively. 0 V is represented by 10000000. Any voltage span between + and -5 V can be set on this circuit using this method.
- 6. The digital to analog converter section should be assembled with the same care. Insert all ICs. With all parallel input pins at a logic zero level, adjust the zero pot until IC9 pin 6 reads 0 V.
- 7. With all parallel input pins at a logic 1 level, adjust the span pot until the output at IC9 pin 6 equals the +V setting of the analog to digital converter, or as in the example (2 V).
- 8. The low pass filter in the schematic is optimized for the speech samples in the text, but can be experimentally determined. The optimum cut off frequency of the low pass filter should be the sampling rate frequency. (ie: 10 kHz cut off for 10 kHz sample rate).

Circle 77 on inquiry card.

9. The easiest way to test the entire unit is to attach the analog to digital converter output to the digital to analog converter input. What goes in should come out! Since both units would be running continuously at the 100,000 samples per second rate, this will give the experimenter firsthand knowledge of the ultimate fidelity of the system. Don't expect miracles with an 8 bit unit: 12 bit units would be far superior. but 8 bit precision is more than adequate. A standard cassette recorder in the record mode serves as a handy amplifier. The amplified output is available at the earphone jack on most recorders.

Using the Interface with a Computer

Not everyone will want to add a voice to their home computer but the concept is none the less intriguing. Once you have built the analog to digital converter and digital to analog converter of figure 3 you are ready to digitize the spoken word. Listing 1 is a simple program that reads the analog to digital converter output and puts the values sequentially in a memory table. Hardware for the experiment should be arranged as in figure 1b. When the program is executed it will scan the input port containing the analog to digital converter information and will compare this value to hexadecimal A8 (when speech is started, the audio level will presumably exceed this trigger level). The amplifier should be adjusted to eliminate false triggering because of background noise.

When the input level is attained, the digitization process begins. The program sets the beginning address of the memory table and sequentially reads the input port and stores the value. The rate at which the sampling occurs is determined by the value of a constant, "SAMP." A value of hexadecimal 38 is approximately 3 kHz on my Z-80 system. When the table is filled, the program stops. All programs in this article, while written on a Z-80, use only 8080 instructions.

Once the table is filled with digital values corresponding to a voice input, we are ready for the next phase: voice output. The hardware is configured as in figure 1b, and the output program shown in listing 2 should be used. The same values as those of the input program should be used for START, END and SAMP. When the program is executed, the recorded data gives a speech output.

As with most computer experimenters, hearing is believing. To allow people to try out the concept without having to construct the analog to digital converter I have included a predigitized listing of a few words. This 2000 byte listing (listing 3), will say "Talk to me" when read out using the program of listing 2. Since I could not presume that everyone had the patience to hand load a 10,000 byte table with good fidelity, a compromise was in order. The sample rate on this table is only 3 kHz, but the speech will still be understandable. It should also be realized that since this example of digitized speech is actually recorded sounds, the words "Talk to me" will be in my voice. The fact that I have a fairly low voice allows understandable speech even at these very low sample rates.

Listing 1: An 8080 assembler program that reads the 8 bit parallel output of the analog to digital converter and stores the samples sequentially in memory. This assembly uses octal notation for machine codes.

120000 0130 120000 0140 120000 0150	* VOICE * * *	s.	CIARCIA	
120000 0170	END	EQU	110	MEMORY TABLE START HL ADDRESS MEMORY TABLE END H ADDRESS
			250 020	INPUT START CONVERSION LEVEL A/D INPUT FORT NUMBER
120000 0200	SAMP		070	SAMPLE RATE TIME CONSTANT
120000 0210 120000 0220				
120000 0230				
120000 333 020 0240 120002 376 250 0250		IN CP	IPORT TRIG	READ A/D INPUT VALUE COMP, INPUT TO CONVERT TRIGGER LEVEL
120004 302 000 120 0260				LOOP AGAIN IF NOT SUFFICIENT LEVEL
120007 041 000 010 0270				RT LOAD TABLE START ADDRESS
	AGAIN	IN	IFORT	TAKE A SAMPLE
120014 167 0290		L.D		STORE SAMPLE IN MEMORY
120015 315 030 120 0300			DELY	SAMPLE TIME DELAY
120020 043 0310 120021 174 0320			HL Az H	
120022 376 110 0320		CP	END	TEST TO SEE IF AT END OF TABLE
120024 302 012 120 0340		JP		IN IF NOT TAKE ANOTHER SAMPLE
120027 166 0350		HALT		
120030 0360				
120030 0370 120030 0380		E DAT	-	NG LOOP *
			B, SAMP	
120032 005 0400			B	
120033 302 032 120 0410		JP	NZ,DCR	
120036 311 0420		RET		

Listing 2: An 8080 assembler program designed to output digital speech samples to the digital to analog converter at the correct rate. This assembly uses octal notation for machine codes.

120000				0100	*			
120000				0110	*			
120000				0120	* MEMOR	NY TAI		VOICE OUTPUT TEST PROGRAM *
120000				0130				ARCIA
120000				0140			0.01	4011
								12
120000				0150				winess and a second to the second
120000					START	EQU	010000	MEMORY TABLE START HL ADDRESS
120000				0170		EQU	012	MEMORY TABLE END H ADDRESS
120000				0180	OPORT	ຬຨຏ	022	D/A OUTPUT PORT NUMBER
120000				0190	SAME	EQU	070	SAMPLE RATE TIME CONSTANT
120000				0200	*			
120000				0210	*			
120000				0220	*			
120000	041	000	010	0230	.,.	L D	HL STA	RT LOAD TABLE START ADDRESS
120003		000	V + V		AGAIN	LD		TABLE VALUE TO ACCUMULATOR
120004		000		0250	HOHIM	our		A DUTPUT BYTE TO D/A
120006		021	120	0260		CALL	DELY	SAMFLE TIME DELAY
120011				0270		INC	HL	
120012				0280		L.D	A,H	
120013	376	012		0290		CP	END	TEST TO SEE IF AT END OF TABLE
120015	302	003	120	0300		JP	NZ, AGA	IN IF NOT OUTPUT THE NEXT SAMPLE
120020	166			0310		HALT		
120021				0320	*			
120021				0330				
120021						E RA	TE TIME	NG LOOP *
120021	004	070			DELY	LD	B. SAMP	
120023		~/0		0360		DEC	B	
		007	100		T17217		-	
120024		025	120	0370		JP	NZ,DCR	
120027	311			0380		RET		

THE FOLLOWING LIST HAS THE ADDRESS LOCATION IN DECIMAL ALL MEMORY BYTE VALUES ARE GIVEN IN OCTAL NOTATION

Listing 3: A listing of the digital samples making up the phrase, "Talk to me" spoken by the author. This somewhat bandwidth limited signal allows interested readers to reproduce the message through an 8 bit digital to analog converter without having to build the analog to digital converter.

Ĩ.	MEMORY 32768	BYTE VALUES 277	ARE GIVEN	IN OCTA 320	L NOTAT	IDN 177	140	077	037	001	000
	32778 32788	000 213	000 21.0	000	027	101	220 054	274	303	300 014	260
	32798	003	030	047	040	100 050	037	007	001	077	007
	32808 32818	170	234	203	170 076	156 077	117 140	060	037 127	047 053	060
	32828	037	040	077	137	113	060	077	117	060	057
	32838 32848	043 160	060	076	067 107	120 077	077	157 060	200	174 057	137 041
	32858 32868	044	037 043	041 060	034 054	017 047	027 060	040	037	023	060
	32878	047	045	074	037	060	074	077	140	077	037
	32888 32898	377 000	370	004	123	220	274 077	127 377	000 260	136	047
	32908	176	377	107	000	077	357	240	017	000	240
	32918 32928	130 177	000 263	000 320	000	000	000 240	377 357	377 133	000	000 036
	32938 32948	327 101	020 240	000 317	017 061	000	000	227 377	377	130 057	000
	32958	140	077	000	020	007	000	000	377	377	000
	32968 32978	000 137	277	300 040	220 016	000 023	000	330	314	000 377	077 377
	32988	000	000	344	257	120	000	000	363	174	000
	32998 33008	147 240	140	037	027 340	030 224	017 047	000	000 076	077 377	377 040
	33018 33028	000 377	177	063	050 277	017 237	003 150	010	000	000 311	377 274
	33038	000	140	170	037	040	034	017	000	000	037
	33048 33058	377	300 054	000 157	107	320 074	230 007	043 020	000	137 000	377 000
	33068	377	377	000	050	316	227	140	000	027	370
	33078 33088	074 377	057 377	101 000	077 017	077 221	000 260	054 234	003 000	000 030	000 356
	33098	147	060	034	147	060	000	067	000	000	000
	33108 33118	377 140	377 037	000	017	210 014	237 007	213 074	000	077 007	303
	33128 33138	000	377 113	245 060	000 017	237 047	067 020	220 077	117 017	013	200 077
	33148	017	140	177 057	157	141	130	137	120	120	077
	33158 33168	047	070	057 107	057 120	060 134	057 117	047 100	070 077	077 077	073
	33178	064	027	020	036	037	040	074	067	120	120
	33188 33198	077 107	120 100	076 077	137	061 120	130 130	077 200	067 120	120 120	077 136
	33208 33218	103 100	130	077 077	077 100	120	077 077	077	071	077	077
	33228	070	077	061	070	076	060	070	074	067 060	060 070
	33238 33248	057 073	061	074 077	077 067	100 070	076 077	077 067	077 074	076	077 067
	33258	100	077	077	100	077	077	100	077	077	073
	33268 33278	076 077	077 077	101 100	07 6 077	077 077	101 075	120 077	077	077 101	100 077
	33288 33298	077	101 070	077	077	075	076	077	077	076	077
	33308	074	077	077 077	067 074	074 077	077 077	067 073	074 077	077 077	073 075
	33318 33328	077 077	077 061	073 074	076	077	071 076	076 067	077	070	076 067
	33338	063	074	077	063	074	077	067	076	077	067
	33348 33358	074 077	077 077	067 100	074	077 077	067	07 4 077	077	073 101	100 077
	33368	077	101	076	077	101	076	077	077	110	077
	33378 33388	077	110 077	077	077 077	101 076	077 077	077	101 076	077	077 077
	33398 33408	076	077	077 074	074 077	077	077	074	077	077 071	074 077
	33418	077	070	076	067	070	076	077	077	076	067
	33428 33438	060 074	074 067	067 063	061 074	076 077	067 071	063 074	074	067 067	063 074
	33448 33458	077	067 074	074 077	077 077	067	074 077	077	067	074	077
	33468	1.01	076	077	101	076	077	101	100 120	077 077	077
	33478 33488	120	077	077 077	103 110	077 077	077 077	103 076	077	077 077	077 076
	33498	077	077	074	077	077	071	076	077	071	076
	33508 33518	077	071	076	077	071 074	076 077	077 045	071 074	076 077	077 063
	33528	074 077	077	063 07 4	074 077	077	063 074	070 077	077 067	063 074	074 077
	33538 33548	067	074	077	067	063 070	077	067	070	077	073
	33558 33568	100 120	077 077	077 077	100 110	077 077	077 077	101 110	077 077	077 077	073 120
	33578	077	077	110	077	077	103	077	077	077	110
	33588 33598	077 077	077	100 077	077 077	077 073	100	077	077 071	100 076	077
	33608 33618	073 076	076	077 053	071 140	077 077	077	061 040	140 077	217 063	143
	33628	074	057	060	077	077	101	057	027	020	060
	33638 33648	027 107	060	077	143 067	120 120	077 137	077 147	120 140	130 077	077 077
	33658	120	134	077	140	130	077	120	074	077	063
	33668 33678	077 057	077 007	027 070	060	077 027	123 040	074 077	074 127	021 140	030 137
	33688 33698	137 013	200	150 057	077	060	040	037 107	020	030 137	017 137
	33708	140	144	147	140	134	077	063	074	047	040
	33718 33728	036 137	037 137	043 140	074	077 077	100 07 0	074 074	077 047	100	140 077
	33738	117	111	120	077	121	140	137	161	174	156
	33748 33758	117 000	074 277	076 317	047 320	040 174	037	017 010	020	003 077	000 121
	33768	076	017	073	070	077	051	070	027	000 040	000
	33778 33788	002 077	200	000 140	017	147 000	370 040	276 017	147 121	140	077
	33798 33808	043 360	060 260	017	023	000 134	000	200	000 130	157 077	243
	33818	030	037	101	077	157	133	074	057	073	060
	33828 33838	007 067	000	000	000	027 043	220	277 017	227 040	103	077 077
	33848 33858	073	150	137 147	127 200	060	077	043	020	007	001 127
	33868	077	077	053	050	037	177 041	060	130 076	101	130
	33878 33888	077	107	120 150	077	067 147	060 160	056 137	037 121	040 120	037 077
	33898	073	070	074	043	060	057	053	100	077	117
	33908	120	120	077	061	070	037	040	054	037	071

More Advanced Applications

I don't want you to finish this article and think that digitized speech is as limited as I have represented it so far. It is possible to totally simulate the capabilities of an analog speech synthesizer with more involved software. If you realize that the analog synthesizer works by connecting strings of distinctly independent phonemes, it is not hard to consider that the same can be true for the digital method. Each phoneme could be recorded separately and would occupy approximately 2 K bytes. As in the analog situation, a separate control program determines how these individual phonemes are to be connected together. Besides determining the type of phoneme to be used, the processor must also create the waveform. Such a system uses much more memory and takes considerably more processing time than something like the Votrax, but it is equally as versatile.

Listing 3, continued:

33918	134	1 2 7	153	140	177	127	140	077	077	070
33928	074	137	060	160 070	137 057	074	140	117	121	134
33938	077	073	074	047	041	050	037	040	060	077
3394B	120	160	157	133	140	077	077	100	077	057
33958	060	060	043	060	074	067	100	077	117	121
33968	077	077	061	064	037	040	050	037	041	076
33978	077	140	150	154	127	120	077	077	070	076
33988	057	040	060	047	060	076	077	120	134	137
33998	111	077	077	047	070	0.37	041	060	057	067
3400B 3401B	120	137	143 051	144	154 057	137	076	077	120	071 140
34028	077	103	076	076	057	060	037	041	040	057
34038	067	120	137	147	140	140	117	120	077	077
3404B	063	070	057	047	070	057	061	074	077	117
34058	140	077	077	074	076	057	060	056	037	060
3406B	057	067	120	137	137	140	140	117	107	120
3407B	077	063	070	057	041	060	057	057	074	077
34088	107	120	077	077	100	076	057	060	056	037
3409B	040	037	077	120	154	137	141	150	077	123
34108	120	077	063	060	037	040	060	076	057	076
3411B 3412B	077	147 001	140 020	134	077	063 230	060 176	037 167	040 120	034
34138	077	140	020	067	040	054	033	060	077	067
34148	100	077	147	140	140	077	063	060	037	040
34158	040	027	005	020	037	160	174	237	167	160
3416B	137	077	120	077	077	040	056	007	041	074
34178	057	070	076	117	140	150	077	073	074	057
34188	047	050	037	023	020	034	027	170	177	207
34198	200	136	137	100	130	077	067	070	037	041
34208	060	067	061	074	077	105	140	137	117	076
34218	074	057	060	037	033	040	017	007	040	170
34228	163	201	174	137	140	077	077	077	074	076
3423B 3424B	041 120	060 077	057	053	074	077	101 041	120	136	143
34258	034	047	140	160	177	200	140	057 137	101	040 076
34268	077	067	070	057	033	060	057	063	074	077
34278	103	140	140	127	100	076	067	060	070	047
34288	040	054	037	040	070	077	140	170	157	141
34298	140	077	117	110	077	077	060	070	057	060
34308	077	067	074	077	117	121	130	077	063	070
34318	057	041	070	047	043	070	047	061	074	077
34328	121	160	176	141	120	077	077	100	077	067
34338	060	070	047	060	076	067	100	077	117	121
34348	120	077	063	070	047	043	070	057	061	060
34358 34368	057 077	061	120	137	147	160	137	107	120	077
34378	121	074	076	057	060	057	047	060 070	077 057	077
34388	070	057	061	074	077	133	160	154	127	120
34398	077	077	100	077	077	070	074	057	060	077
3440B	077	120	120	077	071	070	074	060	070	057
3441B	047	070	057	061	074	077	063	140	137	133
34428	140	130	077	100	077	077	071	077	077	063
34438	076	067	060	074	057	060	070	047	040	070
3444B	077	140	140	156	137	130	077	077	100	077
34458	067	060	057	043	060	076	067	100	077	077
3446B 3447B	074	077 077	077 100	063	076	057	060	070	067	061
34488	077	077	107	077	077	103 075	076	077	117	120 074
34498	077	065	074	077	067	076	077	063	120	137
34508	123	140	136	107	100	077	067	070	074	057
34518	060	074	057	060	076	057	060	077	067	070
34528	076	067	070	076	077	100	077	077	107	077
34538	077	077	100	077	077	070	077	067	070	076
34548	063	070	076	057	070	076	067	100	077	067
34558	070	077	077	100	076	077	100	077	077	100
3456B 3457B	076	077	073	077	077	077	100	077	073	074
34588	077	073 077	100 077	077	077 077	110	077 077	077 077	100 110	077
34598	077	100	077	077	074	077	077	100	077	077
34608	101	077	077	075	076	077	065	074	077	063
34618	074	077	067	076	077	071	076	077	067	074
34628	067	061	070	077	061	074	077	063	074	077
34638	063	074	077	067	070	077	067	070	077	063
3464B	070	077	067	074	077	077	100	077	077	101
34658	077	077	100	076	077	067	074	077	071	076
34668	077	077	076	077	077	100	077	077	100	077
3467B 3468B	077	103 120	120 077	077	101 100	120	077	103	120	077
34698	100	077	077	075	077	077	077 077	100	077 077	077 073
34708	074	077	067	074	077	073	074	076	071	073
34718	077	067	074	077	063	070	076	053	070	077
34728	063	070	077	067	074	077	067	074	077	067
3473B	074	077	067	070	077	067	070	076	067	070
3474B	076	077	070	076	077	100	077	077	073	077
34758	077	073	074	077	073	076	077	077	120	077
3476B 3477B	077	110	077	077	101	077	077	103	120	077
34788	103	110	077 077	077 100	110 077	077	077	110	077	077
34798	076	077	075	076	077	073	075	077	077	075 074
34808	077	067	070	077	067	074	077	073	155	014
									_	

Next month: Keyboard Function Decoder. Please post or circulate

Make your reservations now for the

BUSINESS & PERSONAL COMPUTER EXHIBITION



3rd Annual Computerfest[™] '78 June 23–25, 1978 Detroit, Michigan

Presented by the Midwest Affiliation of Computer Clubs 24 Hour **Computerfest**[™] Hotline phone number (313) 775-5320

The **Computerfest[™] '78** to be held in the ultra new Detroit Renaissance Center, Detroit Plaza Hotel, June 23–25, will feature a *full scale* three day business and personal computer exhibition. The **Computerfest[™]** will include useful information on how to computerize your business, home or office. Bring your walking shoes to cover **over 100,000 square feet** of convention facilities!

Only \$5.00 for all three days, or **save 20%** now by pre-registering Deadline for \$4.00 advance registration tickets is June 15, 1978 Use coupon below to get 20% pre-registration discount

- Stupendous Hobbyist Exhibits
- Tours and Evening Activities
- Club Hospitality Suites
- Special Club Meetings
- Fabulous Programs

Special events to feature:

★ Tours of automotive facilities

★ Saturday evening Detroit/ Canada river cruise

Limited exhibit space is available!

For convention booths contact: Mr. Jim Rarus Chairperson **Computerfest™ '78** Box 9578 Department PAT Detroit, Michigan 48202 U.S.A. or call 24 hours (313) 775-5320

For convention *advertising* contact: Mr. Ken Ascher – Advertising Director c/o Communications Electronics[™] Box 1002 – Department DON Ann Arbor, Michigan, 48106 U.S.A. 24 hour *Advertising* phone (313) 994-4441

- Manufacturer's Party
- Technical Sessions
- Giant Flea Market
- New Product Displays

 Seminars in computer applications for: Education, Business systems, Computers for the Handicapped, Graphics/Art, Automotive, Hobbyist, New Technology.

Mail this coupon and make your check payable to:

SEMCO/Computerfest[™] '78 Box 9578 - Department ERIC Detroit, Michigan 48202 U.S.A.

□ send me ____advance tickets at \$4.00 each
 □ please put me on your mailing list
 □ send me more Computerfest[™] information
 □ send information on special hotel rates
 □ please send exhibitors information

please send advertising information

William Hemsath Dept of Psychology Uris Hall, Cornell University Ithaca NY 14853

James Seawright Visual Arts Program Princeton University Princeton NJ 08540

Emmanuel Ghent 131 Prince St New York NY 10012

Mimi Garrard Mimi Garrard Dance Co Inc 155 Wooster St New York NY 10012


A Theatrical Lighting Graphics Package

We recently developed an 8080 based composition and control system for theatrical lighting. This led us to the need for a way of displaying several time functions at once for examination and editing. Our system already made use of the Processor Technology VDM-1 display module, but the existing character set made it necessary to devote the entire screen to the display of one function in order to have useful resolution. Several functions could of course be superimposed, but this was awkward to program and left much to be desired in visual clarity.

Our first thought was to obtain a special read only memory integrated circuit to replace the control characters in the ASCII set with special characters consisting of a single scan line each, but the expense of this approach seemed impractical. Still, the improvement in resolution with such a character set was just what we needed, so we looked for other ways to modify the VDM-1 circuitry to achieve this; the results are detailed below.

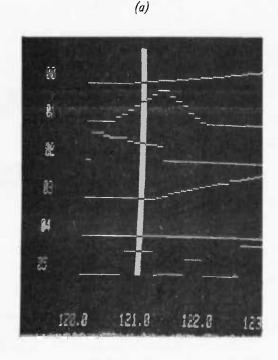
Photo 1 shows our modified terminal with a typical display. Six functions of time are shown, each representing the brightness of a group of theatrical lights over a 5 second time span. The brightness values are stored in memory as full 8 bit values and are scaled to the 26 possible display values. Two adjacent rows of 13 scan lines each make up the 26 line display for each function. A cursor indicates current time. The various timing marks, channel designations, cursor time value, etc, show that the normal text display mode of the VDM-1 is unimpaired.


Photos 2a and 2b show a comparison between two variations of the basic display. Photo 2a shows the straight graphic mode with the cursor at a point in time and the value at that point shown in reverse video. Photo 1: The authors' theatre lighting control graphics package in action. Six functions of time are shown displayed on a Processor Technology VDM-1 video display. Each function represents the brightness of a group of theatrical lights over a 5 second time span.



About The Authors

William Hemsath was formerly chief of electronic design with Robert Moog's music synthesizer company and is presently a design engineer and software specialist with Cornell University's Department of Psychology. James Seawright is Director of Visual Arts at Princeton University as well as the creator of electronically controlled sculpture. His wife Mimi Garrard has studied with Alwin Nikolais and is currently head of the Mimi Garrard Dance Company, a well known New York dance ensemble. She has been active in the design of new types of theatre lighting systems. Emmanuel Ghent is a composer in residence at Bell Labs and exponent of the GROOVE system, a computer driven electronic music studio, developed by Bell Labs. Photos 2a and 2b: Two variations of the basic display. Photo 2a shows the straight graphics mode with the cursor at a point in time and the value at that point shown in reverse video. Photo 2b shows the numeric mode in which the cursor is replaced by the numerical value of the lighting intensity.





(b)

Photo 3: Installation of the authors' custom modification to the VDM-1 board. A small strip of breadboard containing the circuitry in figure 2 is mounted with spacers on the back of the VDM-1 board.




Photo 2b shows the numeric mode in which the cursor is replaced by a block containing the actual stored value from 0 to 255 for greater accuracy in reading or editing.

Before considering the modifications in detail, let's take a look at the operation of the VDM-1, referring to the partial schematic shown in figure 1. Character generation is accomplished as follows: Characters in the current line of the display are fetched in sequence from the screen memory and latched in two 4 bit registers, IC5 and IC6. A scan divider, IC2, counts through the 13 scan line values of each text line. These two sets of data are presented to the character generator read only memory, IC4, which outputs the correct pattern of seven dots for each scan line of every character. This pattern is parallel loaded into a shift register, IC3, when clocked by LOAD CLOCK, and clocked out serially by DOT CLOCK as the video output signal. Various gates and latches provide for blanking of certain characters or cursor blinking.

Since we didn't want to impair the normal display of letters, numbers, or frequently used punctuation marks, we decided to use the control characters to override the operation of the shift register and to supply a single line of dots, only once in the generation of a given character and on the scan line we want. One way of doing this is shown in figure 2. A new 7485 4 bit comparator (ICA) looks for agreement between the low order bits of a character and the current scan line value. In order to limit this to control characters only, IC11, the control character

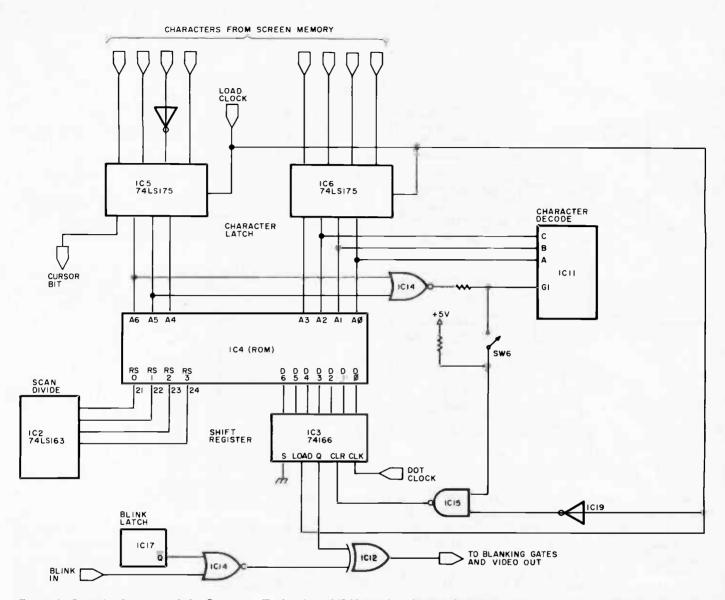


Figure 1: Partial schematic of the Processor Technology VDM-1 video display driver circuitry. Character generation is done by fetching the characters in the current line of the display in sequence from the screen memory in the form of 8 bit ASCII characters and latching them into two 4 bit registers, IC5 and IC6. This data and the scan line data from IC2 are presented to character generator IC4, a read only memory circuit. The latter outputs the correct pattern of seven dots for each scan line of every character; this information is routed through shift register IC3 to become the video output signal.

decoder, is modified to force a low state on the 0 output whenever the control character detector gate output goes high. (Control character blanking must be enabled with switch 6.) This modification will disable the automatic blanking from carriage return (CR) to end of line and from vertical tab (VT) to end of page, but if you're writing your own software this won't matter. Next, the control-character-low signal is inverted to enable the equals input of the 7485, and is ANDed with LOAD CLOCK in order to disable the shift register load when control characters are present. The comparator output supplies either a low (control character present, but not the one for the scan line where we are now) or a high (control character present and the right one for this scan line) to the serial input of the shift register. The video output will then appear as a blank or a line of dots, accordingly, when clocked out by DOT CLOCK. (The first circuit modification we tried fed the output of the comparator directly into the video line. This allowed the single scan line character to appear one character position too early. By sending the signal through the shift register it is delayed by one character position and appears in its proper place in the display.) The shift register serial input is normally

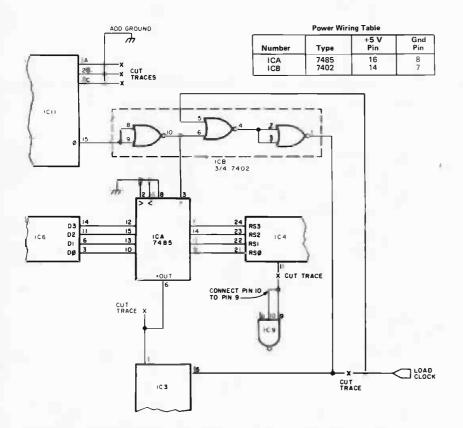


Figure 2: Modification to the VDM-1 circuitry enabling the software to generate single lines of dots when required for the theatre light control graphics package. The special display consists of two sets of adjacent parallel lines totalling 26 lines used to display lighting intensities as functions of time. Control characters are used to activate the new circuitry and produce a single line of dots only once in the generation of a given character and on the desired scan line. The new 7485 comparator (ICA) compares the low order bits of a character with the current scan line value and supplies either a low logic level output (indicating that a control character is present, but not the one for the current scan line), or a high level (control character present which is the correct one for the present scan line). The video output then appears as a blank line or a line of dots, respectively. Normal operation of the VDM-l is not affected by these modifications.

low, grounded in the unmodified VDM-1. When we don't have control characters in the character latch it will still be low, and LOAD CLOCK will get through to parallel load the shift register with the read only memory output, for normal text display.

The additional circuitry may be mounted on a small strip of breadboard and attached by spacers to the back of the board, as shown in photo 3. Between the first and second columns of ICs near the top of the board, just above the read only memory socket, are several small areas where ground is on one side and no traces on the other. Small holes for spacers may carefully be drilled at this location. ;THE A REGISTER CONTAINS THE NUMBER OF THE LINE TO BE OISPLAYED ;THE BC REGISTER PAIR POINTS TO THE UPPER CHARACTER POSTION

MOV	L,A	
MVI	н,0	;HL CONTAINS LINE NUMBER
DAD	н	TABLE CONTAINS DOUBLE BYTES
LXI	0,TABLE	GET ADDRESS OF LOOKUP TABLE
DAD	D	HL POINTS TO ENTRY IN TABLE
NOV	Α,Μ	GET FIRST CONTROL CHARACTER
STAX	в	; PUT IN THE UPPER CHARACTER POSITION
INX	н	; POINT TO SECONO CONTROL CHARACTER
MOV	A,M	GET IT
LXI	Н,64.	;LOWER CHARACTER POSITION IS
DAD	в	64 CHARACTERS BEYOND UPPER ONE
MOV	M,A	STORE LOWER CHARACTER
DET		

;THE FIRST ENTRY IN THE TABLE IS THE CONTROL CHARACTER FOR THE ;UPPER CHARACTER POSITION IN THE OISPLAY. THE SECOND ENTRY IS ;FOR THE LOWER POSITION.

;	DB	01H,04H	; BOTTO	M LINE	(01	IS	BLANK)
	OB	01H,05H					
	OB	01H,06H					
	OB	01H,07H					
	OB	01H,08H					
	OB	01H,09H					
	OB	O1H,OAH					
	DB	O1H,OBH					
	OB	01H,OCH					
	DB	O1H,ODH					
	DB	01H,0EH					
	OB	01H,0FH					
	DB	01H,00H					
	DB	04H,01H					
	DB	05H,01H					
	DB	06H,01H					
	DB	07H,01H					
	DB	08H,01H					
	DB	09H,01H					
	DB	OAH,01H					
	OB	OBH,01H					
	DB	OCH,01H					
	DB	ODH,01H					
	DB	0EH,01H					
	DB	OFH,01H					
	DB	OOH,01H	;TOP L	INE			

Listing 1: Display software used with the theatrical lighting graphics package. TABLE is a lookup table containing 26 pairs of control characters that turn on the proper line in a vertical pair of character positions.

Programming

TABLE

The scan divider starts with a count of 0 (top line of character) and counts down (0, F, E, etc), until it reaches a count of 4 (bottom line of character). It is then reset and counts down again for the next text line of characters. This means that characters 01, 02, and 03 will never appear as bars on the display since the scan counter never generates these codes and the comparator can never detect them. Character 04 will light up the bottom line in a character position. Character 05 will light up the next line up, and so on. Character 0F will light up the line below the top line, and 00 the top line.

In our display software we use a lookup table containing 26 pairs of control characters to turn on the proper line in a vertical pair of character positions (note that the lower character position is 64 locations after the upper character position). Listing 1 shows the display routine we use.

SAVE THE WHALE

The world's best computer may be inside a Sperm Whale's head.

The Sperm Whale has the largest brain of any creature that has ever existed on our planet. The brain of this 18-meter marine mammal weighs up to 9 kilograms. It uses echo-location to find giant squid at ocean depths of over 1,000 meters. More than 13,000 sperm whales are scheduled to be slaughtered this year by agreement of the International Whaling Commission.

The **CONNECTICUT CETACEAN SOCIETY** is a small, totally volunteer, non-profit education and conservation organization dedicated to seeking the abolition of all whale killing. Any concerned citizen can help our efforts by sending name and address and a \$10 or more contribution to . CCS, P.O. Box 145, Wethersfield, CT 06109.

There are two mountain peaks of evolution on planet earth: on the land, homo sapienshuman beings; in the sea, cetaceans- whales, dolphins, and porpoises.

Drawing by Don Sineti

Spring into Season with a BYTE T-shirt



At last! No more wardrobe crises! BYTE T-shirts are here! Now you have the perfect garb for computer club meetings, Altair Conventions, playing Shooting Stars and computer chess. (A pair of trousers from your own closet is suggested as an addition to the BYTE T-shirt. BITS can't do everything for you.)

BYTE T-shirts are of top quality 100% cotton or cottonpolyester. The original design, by artist Judy Lee Rehling, is silk-screened in red on white shirts with blue trim on collars and sleeves, or on blue heather shirts.

BITS, Inc. D 70 Main St.	ial charge card ord	ers toll free 1-800-258-5477.
Peterborough NH 0345	58	
Please send me:e	xtralargeblu	ie heather
	nge wh nedium	ite with blue trim and red letters
sr Total enclosed \$	(in	shirts @ \$5.50 each cludes postage and ndling).
Bill MasterCharge No		Exp. Date
Bill BankAmericard No	D ₀	Exp. Date
Name		
Address		
City	State	Zip
Signature		
	ases, processing may n are subject to chang	

GRAPH:

A System for Television Graphics

Part 2

John Webster John Young **Audio Visual Services** University of New Brunswick Keirstead Hall Fredericton NB CANADA E3B 5A3

Last month, John Webster and John Young's article (page 62) on GRAPH, a television graphics package for the VDM-1 and other memory mapped video displays, began a discussion which we continue with the detail discussion of program functions. Listing 1 provides the detail 8080 code for the program. We continue the table numbering sequence begun in part 1.

Listing 1: The GRAPH proaram. GRAPH was assembled at 00 using Processor Technology's ALS-8 assembler. The notation \$ + n indicates a displacement of n beyond the next instruction address. For example, JMP \$+5 indicates an unconditional jump to the address 6 bytes along in the listing. Listing 1 continues on pages 159 thru 163.

GRAPH ASSEMBLY LISTING

ADDRESS	HEX CODE		LINE	#
0000	C3 9D 02		0001	START JMP INIT
		* HOME *		
0003	21 OO CC		0002	HOME LX1 H, OCCOOH
		* CURSOR *		
0006	4E			CURSOR MOV C,M
0007	3A FB 03		0004	
000A	31		0005	ADD C
000B	77		0006	
0000	3A F5 03		0007	
000F	B7		8000	
0010	C2 81 02		0009	JNZ REPT
0017	DD 00	* STATIN *	0010	07471N 10 00
0013	DB 00			STATIN IN OO
0015	E6 40		0011	
0017	CA 13 00	+ DATIN +	0012	JZ STATIN
001A	DB 01	* DATIN *	0017	DATIN IN OIH
0010	47		0015	
0010	3A F6 03		0014	LDA 03F6H
0010	BO		0015	ORA B
0020	47		0017	
0021	C3 C5 02		0018	JMP CTRLC
0022		* DISPLAY *	0010	
0025	70	2101211	0019	DISP MOV M.B
0026	3A F7 03		0020	
0029	B7		0021	ORA A
002A	C2 3A 00		0022	JNZ LFP
0020	23		0023	ENX H
002E	3E DO		0024	MVI A, ODOH
0030	BC		0025	CMP H
0031	CA 03 00		0026	JZ HOME
0034	C3 O6 OO		0027	JMP CURSOR
		* LINEFEED *		
0037	OE AO			LFC MVI C,OAOH
0039	71			LF MOV M,C
003A	11 40 00			LFP LXI D,040H
003D	19		0031	DAD D
003E	3E DO		0032	MVI A, ODOH
0040	BC C2 46 00		0033	CMP H
0041 0044	26 CC		0034	JNZ \$+2 MVI H.OCCH
0044			0035	
0040		• LINE RETREAT	0000	JHF CURSUN
0049	OF AO		0037	LRC MVI C.OAOH
0045 004B	71			LR MOV M.C
004C	11 CO FF			LRP LXI D.OFFCOH
004F	19		0040	DAD D
0050	3E CB		0041	MVI A, OCBH

Page Up

Page Up, Page Down, Page Right and Page Left are some of the more complex subroutines in GRAPH.

Although the VDM-1 contains a scrolling feature which might, at first, seem useful for moving screen information up and down, it operates by changing the orientation of the display on the screen and not by actually moving data in memory. If, for example, the screen were scrolled halfway up or down, a character entered at hexadecimal CC00 would appear in the middle and not at the top. While this is a useful function in some driver applications, it does not allow information to be moved up or down on the screen and then stored away in its final configuration. Thus, to use GRAPH's store and recall functions properly, it is necessary to actually move data between memory locations within the 1 K byte screen programmable memory so that an image modified by a screen move up or down will be stored and recalled in its modified form. This function is useful for positioning complex drawings or charts which invariably turn out to be slightly off center when complete.

As in most other routines, Page Up first moves the contents of C to the present character position, thereby returning the screen to its original state and freeing register C for use. The contents of H and L are stored at hexadecimal locations 3FF and 3FE for future use. Because our program is designed

to co-reside with Processor Technology's ALS-8, and because this subroutine uses the stack pointer register, it is necessary to save the value of the stack pointer to allow a later jump back to the ALS-8. This probably applies to other resident monitors, too.

To accomplish this, H and L are loaded with hexadecimal 0000, the Stack Pointer is added to H and L (SPHL), and H and L are stored (SHLD) at hexadecimal memory locations 3FD and 3FC.

H and L are then initialized to hexadecimal CC00, D and E to hexadecimal 3C0, and the Stack Pointer to hexadecimal FFC0. The current character position is then hexadecimal CC00. Next, the program moves M to B (move contents of hexadecimal location CC00 to B) and adds D and E to H and L. Thus H and L becomes CC00 + 3C0 = hexadecimal CFC0 and this takes us to the first character position in the 16th line. (In Page Up and Page Down, information is moved on the screen by working in vertical rows rather than horizontal lines.)

The data in hexadecimal location CFC0 is moved to C, and B (old contents of hexadecimal CC00) is moved to M (hexadecimal position CFC0). This causes a wrap around from top to bottom. The contents of C are then moved to B and the Stack Pointer is added to H and L (CFC0 + FFC0 = hexadecimal CF80). At this point we compare H with hexadecimal CC to see if we are on one of the first four lines. If not (as in this case), we go through the cycle again: MOV M \rightarrow C, MOV B \rightarrow M, MOV C \rightarrow B, and jump up one line by adding the Stack Pointer.

On the 13th cycle, H becomes hexadecimal CC. When H is compared with hexadecimal CC, the answer is zero so the cycle is not immediately repeated as before. Instead, L is compared with hexadecimal 3F, the last character position on the first line (hexadecimal CC3F). If L is greater than hexadecimal 3F the current position is in either line 2, 3 or 4. The cycle continues, checking L every time, since H is still hexadecimal CC.

If the current position is in line 4, then on the next cycle it will be in line 3, then line 2, and finally in line 1. At that point, when L is checked as described above, it will be less than hexadecimal 3F. Next, B is moved to M (which in this example will now be hexadecimal CC00). The entire vertical row has now been shifted up, with the top wrapping around to the bottom. Finally, H and L are incremented (to hexadecimal CC01), and the entire process is repeated for row 2. This is done 64 times, once for each vertical row.

On the last (ie: right-hand) row, however, when L is compared to hexadecimal 3F, it

ADDRESS	HEX CODE	LINE #
0052	BC	0042 CMP H
0053	C2 58 00	0043 JNZ \$+2
0056	26 CF	0044 MV1 H,OCFH
0058	C3 06 00	0045 JMP CURSOR
	BACKSPACE *	
005B	OE AO	0046 BSC MVI C, 0A0
005D	71	0047 BS MOV M,C
005E	2B	0048 BSP DCX H
005F	3E CB	0049 MVI A, OCBH
0061	BC	0050 CMP H
0062	C2 67 00	0051 JNZ \$+2
0065	26 CF	0052 MVI H,OCFH
0067	C3 06 00	0053 JMP CURSOR
	*FORWARD SPACE *	
006A	OE AO	0054 FSC MVI C,0A0
0060	71	0055 FS MOV M,C
006D	23	0056 FSP 1NX H
006E	70	0057 MOV ALH
006F	FE DO	0058 CPI ODOH
0071	CA 03 00	0059 JZ HOME
0074	C3 06 00	0060 JMP CURSOR
00/9	* CRLF *	0000 JHE CURJON
0077	71	00C1 C0 MOV M C
	70	0061 CR MOV M,C
0078		0062 MOV A,L
0079	FE 40	0063 CPI 040H
007B	D2 83 00	0064 JNC \$+5
007E	2E 40	0065 MVI L,040H
0800	C3 9C 00	0066 JMP OUT
0083	7D	0067 MOV A,L
0084	FE 80	0068 CPI 080H
0086	F2 8E 00	0069 JP \$+5
0089	2E 80	0070 MVI L,080H
008B	C3 9C 00	0071 JMP OUT
008E	70	0072 MOV A,L
008F	FE CO	0073 CPI 0C0H
0091	F2 99 00	0074 JP \$+5
0094	2E CO	0075 MVI L.OCOH
0096	C3 9C 00	0076 JMP OUT
0099	24	0077 INR H
0095 009A	2E 00	0078 MVI L.00
0090	3E D0	0079 OUT MVI A,0DO
009C	BC	00/9 001 HV1 A,000
009E	C2 06 00	
0031 00A2	C3 03 00	0081 JNZ CURSOR 0082 JMP HOME
UUHZ	* PAGE UP *	UUGZ JIHF HUME
00A5	71	0083 PU MOV M,C
00A5	22 FE 03	
		0084 SHLD 03FEH
00A9	21 00 00 39	0085 LXI H,00
OOAC		
		0086 DAD 6
OOAD	22 FC 03	0087 SHLD 03FCH
00AD 00B0	22 FC 03 21 00 CC	0087 SHLD 03FCH 0088 LXI H,0CC00H
00AD 00B0 00B3	22 FC 03 21 00 CC 11 CO 03	0087 SHLD 03FCH 0088 LXI H,0CC00H 0089 LXI D,03C0H
00AD 00B0 00B3 00B6	22 FC 03 21 00 CC 11 CO 03 31 CO FF	0087 SHLD 03FCH 0088 LXI H,0CC00H 0089 LXI D,03C0H 0090 LXI 6,0FFC0H
00AD 00B0 00B3 00B6 00B9	22 FC 03 21 00 CC 11 CO 03 31 CO FF 46	0087 SHLD 03FCH 0088 LXI H,0CC00H 0089 LXI D,03C0H 0090 LXI 6,0FFC0H 0091 R0WU MOV B,M
00AD 00B0 00B3 00B6 00B9 00BA	22 FC 03 21 00 CC 11 CO 03 31 CO FF 46 19	0087 SHLD 03FCH 0088 LXI H,OCCOOH 0089 LXI D,03C0H 0090 LXI G,OFFCOH 0091 ROWU MOV 0092 DAD D
00AD 00B0 00B3 00B6 00B9 00BA 00BB	22 FC 03 21 00 CC 11 CO 03 31 CO FF 46 19 4E	0087 SHLD 03FCH 0088 LXI H,0CC00H 0089 LXI D,03C0H 0090 LXI G,0FFC0H 0091 ROWU MOV B,M 0092 DAD D 0093 LINEU MOV C,M
00AD 00B0 00B3 00B6 00B9 00BA 00BB 00BC	22 FC 03 21 00 CC 11 CO 03 31 CO FF 46 19 4E 70	0087 SHLD 03FCH 0088 LXI H,0CC00H 0089 LXI D,03C0H 0090 LXI 6,0FFC0H 0091 ROWU MOV B,M 0092 DAD D 0092 DAD D 0093 LINEU MOV C,M 0094 MOV M,B
00AD 00B0 00B3 00B6 00B9 00BA 00BB 00BB 00BC 00BD	22 FC 03 21 00 CC 11 CO 03 31 CO FF 46 19 4E 70 41	0087 SHLD 03FCH 0088 LXI H,0CC00H 0089 LXI D,03C0H 0090 LXI G,0FFCH 0091 R0WU MOV B,M 0092 DAD D 0093 LINEU MOV C,M 0094 MOV M,B 0095 MOV B,C
00AD 00B0 00B3 00B6 00B9 00BA 00BB 00BC 00BD 00BC	22 FC 03 21 00 CC 11 CO 03 31 CO FF 46 19 4E 70 41 39	0087 SHLD 03FCH 0088 LXI H,0CCC00H 0089 LXI D,03C0H 0090 LXI 6,0FFC0H 0091 ROWU MOV B,M 0092 DAD D 0093 LINEU MOV C,M 0094 MOV M,B 0095 0095 DAD 6
00AD 00B0 00B3 00B6 00B9 00BA 00BB 00BC 00BC 00BE 00BF	22 FC 03 21 00 CC 11 CO 03 31 CO FF 46 19 44 70 41 39 35 CC	0087 SHLD 03FCH 0088 LX1 H,0CC00H 0089 LX1 D,03C0H 0090 LX1 6,0FFC0H 0091 R0WU M0Y B,M 0092 DAD D 0093 LINEU MOV C,M 0094 MOV M,B 0095 DAD D 0096 DAD G 0097 MV1 A,0CCH
00AD 00B0 00B3 00B6 00B9 00BA 00BB 00BC 00BB 00BE 00BF 00BF 00C1	22 FC 03 21 00 CC 11 CO 03 31 CO FF 46 19 4E 70 41 39 3E CC BC	0087 SHLD 03FCH 0088 LX1 H,0CCOOH 0089 LX1 D,03COH 0090 LX1 G,0FCOH 0091 ROWU MOV B,M 0092 DAD D 0093 LINEU MOV C,M 0094 MOV M,B 0095 MOV B,C 0096 DAD G 0097 MV1 A,0CCH 0098 CMP H
00AD 00B0 00B3 00B6 00B9 00BA 00BB 00BC 00BB 00BC 00BE 00BF 00C1 00C2	22 FC 03 21 00 CC 11 CO 03 31 CO FF 46 19 4E 70 41 39 3E CC 8C C2 BB 00	0087 SHLD 03FCH 0088 LXI H,0CC00H 0089 LXI D,03C0H 0090 LXI G,0FFC0H 0091 R0WU MOV B,M 0092 DAD D 0093 LINEU MOV C,M 0094 MOV M,B 0095 MOV B,C 0096 DAD G 0097 MVI A,0CCH 0098 CMP H 0099 JAZ LINEU
00AD 00B0 00B3 00B6 00B9 00BA 00BB 00BC 00BB 00BE 00BF 00BF 00C1	22 FC 03 21 00 CC 11 CO 03 31 CO FF 46 19 4E 70 41 39 3E CC BC	0087 SHLD 03FCH 0088 LX1 H,0CCOOH 0089 LX1 D,03COH 0090 LX1 G,0FCOH 0091 ROWU MOV B,M 0092 DAD D 0093 LINEU MOV C,M 0094 MOV M,B 0095 MOV B,C 0096 DAD G 0097 MV1 A,0CCH 0098 CMP H
00AD 00B0 00B3 00B5 00B9 00BA 00BB 00BC 00BD 00BC 00BD 00BE 00BC 00BC 00BC 00C1 00C2 00C5 00C7	22 FC 03 21 00 CC 11 CO 03 31 CO FF 46 19 4E 70 41 39 3E CC 8C C2 BB 00	0087 SHLD 03FCH 0088 LX1 H,0CC00H 0090 LX1 G,0FC0H 0091 R0WU MOV B,M 0092 DAD D 0093 LNEU MOV C,M 0094 MOV M,B 0095 MOV B,C 0096 DAD D 0097 MOV M,B 0096 DAD G 0097 MVI A,OCCH 0098 CMP H 0099 JXZ LINEU 0100 MVI A,035H 0101 CMP L
00AD 00B0 00B3 00B6 00B9 00BA 00BB 00BC 00BC 00BE 00BF 00C1 00C2 00C5	22 FC 03 21 00 CC 11 CO 03 31 CO FF 46 19 4E 70 41 39 35 CC 8C C2 BB 00 3E 3F BD DA BB 00	0087 SHLD 03FCH 0088 LXI H,0CC00H 0089 LXI D,03C0H 0090 LXI 6,0FFC0H 0091 R0WU M0V B,M 0092 DAD D 0093 LINEU M0V C,M 0094 M0V M,B 0095 M0V B,C 0096 M0V B,C 0096 DAD 6 0097 MVI A,0CCH 0098 CMP H 0099 JNZ LINEU 0090 MVI A,03FH
00AD 00B0 00B3 00B5 00B9 00BA 00BB 00BC 00BD 00BC 00BD 00BE 00BC 00BC 00BC 00C1 00C2 00C5 00C7	22 FC 03 21 00 CC 11 CO 03 31 CO FF 46 19 42 42 70 41 39 3E CC 22 BB 00 3E 3F BD DA BB 00 CA D3 00	0087 SHLD 03FCH 0088 LXI H,0CC00H 0089 LXI D,03C0H 0090 LXI 6,0FFC0H 0091 R0WU M0V B,M 0092 DAD D 0093 LINEU M0V C,M 0094 M0V M,B 0095 M0V B,C 0096 M0V B,C 0096 DAD 6 0097 MVI A,0CCH 0098 CMP H 0099 JNZ LINEU 0100 MVI A,03FH 0101 CMP L 0102 JC LINEU 0103 JZ ENDU
00AD 00B0 00B3 00B6 00B9 00BA 00BB 00BC 00BC 00BC 00C2 00C5 00C5 00C7 00C8 00C8	22 FC 03 21 00 CC 11 CO 03 31 CO FF 46 19 44 70 41 39 35 CC 8C 62 BB 00 35 3F BD DA BB 00 CA D3 00 70	0087 SHLD 03FCH 0088 LXI H,0CC00H 0090 LXI D,03C0H 0091 R0WU MOY B,M 0092 DAD D 0093 LINEU MOV C,M 0094 MOV M,B 0095 MOV B,C 0095 MOV B,C 0095 MOV B,C 0097 MVI A,0CCH 0098 CMP H 0099 JAZ LINEU 0100 MVI A,03FH 0101 CMP L 0102 JC LINEU
00AD 00B0 00B3 00B6 00B9 00BA 00BB 00BC 00BB 00BC 00BF 00C1 00DF 00C2 00C2 00C2 00C2 00C8	22 FC 03 21 00 CC 11 CO 03 31 CO FF 46 19 44 70 41 39 35 CC 8C 8C 8D 19 19 19 19 19 19 19 19 19 10 19 10 10 10 10 10 10 10 10 10 10	0087 SHLD 03FCH 0088 LXI H,0CCOOH 0090 LXI D,03COH 0091 ROWU MOY B,M 0092 DAD D 0093 LINEU MOY C,M 0094 MOV M,B 0095 MOY B,C 0096 DAD 6 0097 MVI A,0CCH 0098 CMP H 0099 JAZ LINEU 0100 MVI A,03FH 0101 CMP L 0102 JC LINEU 0104 MOY M,B 0105 INX H
00AD 00B0 00B3 00B6 00B9 00BA 00BB 00BC 00BC 00BC 00C2 00C5 00C5 00C7 00C8 00C8	22 FC 03 21 00 CC 11 CO 03 31 CO FF 46 19 44 70 41 39 35 CC 80 62 BB 00 35 37 80 80 64 80 70 70 73 80 70 73 80 70 70 70 73 80 70 70 70 70 70 70 70 70 70 7	0087 SHLD 03FCH 0088 LXI H,0CC00H 0090 LXI 6,0FC0H 0091 LXI 6,0FC0H 0092 DAD D 0093 LINEU MOV B,M 0094 MOV M,B 0095 MOV B,C 0096 DAD 6 0097 MVI A,0CCH 0098 CMP H 0099 JNZ LINEU 0100 MVI A,03FH 0101 CMP L 0102 JC LINEU 0103 JZ ENDU
00AD 00B0 00B3 00B6 00B9 00B4 00B0 00BC 00B0 00BC 00BF 00C1 00C2 00C5 00C7 00C8 00C7 00C8 00CF	22 FC 03 21 00 CC 11 CO 03 31 CO FF 46 19 44 70 41 39 3E CC BC 22 BB 00 3E 3F BD DA BB 00 CA D3 00 70 23 39 00 70	0087 SHLD 03FCH 0088 LXI H,0CCOOH 0090 LXI D,03COH 0091 ROWU MOY B,M 0092 DAD D 0093 LINEU MOY C,M 0094 MOV M,B 0095 MOY B,C 0096 DAD 6 0097 MVI A,0CCH 0098 CMP H 0099 JAZ LINEU 0100 MVI A,03FH 0101 CMP L 0102 JC LINEU 0104 MOY M,B 0105 INX H
00AD 00B3 00B3 00B6 00B9 00B4 00B0 00BC 00B0 00BC 00BF 00C1 00C2 00C5 00C7 00C8 00C8 00C8 00C8 00C8 00C8	22 FC 03 21 00 CC 11 CO 03 31 CO FF 46 19 42 44 70 41 39 35 CC 22 BB 00 35 3F BD DA BB 00 CA D3 00 70 23 C3 B9 00	0087 SHLD 03FCH 0088 LXI H,0CCOOH 0089 LXI H,0CCOOH 0090 LXI 6,0FFCOH 0091 ROWU MOV B,M 0092 DAD D 0093 LINEU MOV C,M 0094 MOV M,B 0095 MOV B,C 0096 DAD 6 0097 MVI A,0CCH 0098 CMP H 0099 JNZ LINEU 0100 MVI A,03FH 0101 CMP L 0102 JC LINEU 0103 JZ ENDU 0104 MOV M,B 0105 INX H 0106 JMP ROWU
00AD 00B0 00B3 00B6 00B9 00B8 00BB 00BB 00BE 00BF 00C2 00C5 00C5 00C7 00C5 00C7 00C8 00C7 00C8 00C7 00C8 00C6 00C6 00C8	22 FC 03 21 00 CC 11 CO 03 31 CO FF 46 19 44 70 41 39 3E CC BC 22 BB 00 3E 3F BD DA BB 00 CA D3 00 70 23 39 00 70	0087 SHLD 03FCH 0088 LXI H,0CCOOH 0089 LXI D,03COH 0090 LXI 6,0FCOH 0091 ROWU MOY B,M 0092 DAD D 0093 LINEU MOV C,M 0094 MOV M,B 0095 MOV B,C 0096 DAD 6 0097 MVI A,0CCH 0098 CMP H 0099 JNZ LINEU 0100 MVI A,03FH 0101 CMP L 0102 JC LINEU 0103 JZ ENDU 0104 MOV M,B 0105 INX H 0105 INX H 0107 ENDU MOV M,B
00AD 00B0 00B3 00B6 00B9 00B4 00BB 00BE 00BF 00C1 00BF 00C1 00C5 00C7 00C2 00C5 00C7 00C8 00C6 00CE 00CF 00CC	22 FC 03 21 00 CC 11 C0 03 31 C0 FF 46 19 44 70 41 39 35 CC 8C 8C 8C 8C 8C 8D 19 19 23 23 23 23 20 23 20 23 20 24 FC 25 25 25 25 25 25 25 25 25 25	0087 SHLD 03FCH 0088 LXI H,0CC00H 0089 LXI H,0CC00H 0090 LXI 6,0FFC0H 0091 R0WU M0V B,M 0092 DAD D 0093 LINEU M0V C,M 0094 M0V M,B 0095 M0V B,C 0096 DAD 6 0097 MVI A,0CCH 0098 CMP H 0093 MVI A,0CCH 0099 JWZ LINEU 0100 MVI A,03FH 0101 CMP L 0102 JC LINEU 0103 JZ ENDU 0104 M0V M,B 0105 INX H 0105 JMP R0WU 0107 ENDU M0V M,B 0106 JMP R0WU 0107 ENDU M0V M,B 0108 LHLD 03FCH 0109 SHL
00AD 00B3 00B4 00B5 00B9 00B4 00BB 00BE 00BE 00BE 00BF 00C2 00C5 00C5 00C5 00C5 00C5 00C5 00C8 00C8	22 FC 03 21 00 CC 11 CO 03 31 CO FF 46 19 4E 70 41 39 35 CC 8C C2 BB 00 35 3F BD DA BB 00 CA D3 00 70 23 C3 B9 00 70 24 FC 03 F9	0087 SHLD 03FCH 0088 LXI H,0CCOOH 0089 LXI D,03COH 0090 LXI 6,0FFCOH 0091 ROWU MOV B,M 0092 DAD D 0093 LINEU MOV C,M 0094 MOV M,B 0095 MOV B,C 0096 DAD 6 0097 MVI A,0CCH 0098 CMP H 0099 JAZ LINEU 0100 MVI A,03FH 0101 CMP L 0102 JC LINEU 0104 MOV M,B 0105 JNX H 0105 JNX H 0105 JNX H 0105 JNX H 0105 JNX H 0105 JNX H 0105 JNT ENDU MOV M,B 0108 LHLD 03FCH 0109 SPHL 0101 JHLD 03FEH
00AD 00B3 00B3 00B6 00B9 00B4 00B0 00BC 00B0 00B5 000B 000B 000B 000B	22 FC 03 21 00 CC 11 CO 03 31 CO FF 46 19 44 70 41 39 35 CC 80 62 BB 00 35 3F 8D 19 19 41 39 39 35 CC 80 60 70 70 70 70 70 70 70 70 70 7	0087 SHLD 03FCH 0088 LXI H,0CC00H 0089 LXI H,0CC00H 0090 LXI 6,0FFC0H 0091 R0WU M0V B,M 0092 DAD D 0093 LINEU M0V C,M 0094 M0V M,B 0095 M0V B,C 0096 DAD 6 0097 MVI A,0CCH 0098 CMP H 0093 MVI A,0CCH 0099 JWZ LINEU 0100 MVI A,03FH 0101 CMP L 0102 JC LINEU 0103 JZ ENDU 0104 M0V M,B 0105 INX H 0105 JMP R0WU 0107 ENDU M0V M,B 0106 JMP R0WU 0107 ENDU M0V M,B 0108 LHLD 03FCH 0109 SHL
00AD 00B0 00B3 00B6 00B9 00B4 00BB 00BC 00BC 00BF 00C1 00C2 00C5 00C7 00C8 00C8	22 FC 03 21 00 CC 11 C0 03 31 C0 FF 46 19 46 70 41 39 38 CC 8C 8C 8C 8C 8C 8C 8D 90 70 23 C3 B9 00 70 23 C3 B9 00 70 23 C4 D3 00 70 23 C5 F F9 2A FC 03 F9 2A FC 03 F9 2A FC 03 F9 PAGE DOWN *	0087 SHLD 03FCH 0088 LXI H,0CCOOH 0090 LXI G,0FCOH 0091 ROWU MOY B,M 0092 DAD D 0093 LXI G,0FCOH 0094 MOV M,B 0095 MOV B,C 0096 DAD G 0097 MVI A,0CCH 0098 CMP H 0099 JAZ LINEU 0100 MVI A,03FH 0101 CMP L 0102 JC LINEU 0103 JZ ENDU 0104 MOV M,B 0105 INX H 0105 INX H 0106 JMP ROWU 0107 ENDU MOV M,B 0105 INX H 0106 JMP ROWU 0107 ENDU MOV M,B 0108 LHLD 03FCH 0110 LHLD 03FCH 0111 JMP LRP
00AD 00B0 00B3 00B6 00B9 00BB 00BB 00BE 00BE 00BE 00BF 00C2 00C2 00C5 00C2 00C5 00C7 00C8 00C8 00C8 00C8 00C8 00C8 00C8 00C8 00C8 00C8 00C8 00C8 00C8 00C8 00C9 00C8 00C9 00C8 00D0 00D8	22 FC 03 21 00 CC 11 C0 03 31 C0 FF 46 19 47 47 49 39 3E CC 28 B 00 3E 3F BD DA BB 00 CA D3 00 70 23 C3 B9 00 70 24 FF 03 79 2A FC 03 F9 2A FE 03 C3 4C 00 PAGE DOWN * 71	0087 SHLD 03FCH 0088 LXI H,0CCOOH 0089 LXI D,03COH 0090 LXI 6,0FFCOH 0091 ROWU MOV B,M 0092 DAD D 0093 LINEU MOV C,M 0094 MOV M,B 0095 MOV B,C 0096 DAD 6 0097 MVI A,0CCH 0098 CMP H 0095 MOV B,C 0099 JAZ LINEU 0100 MVI A,03FH 0101 CMP L 0102 JC LINEU 0103 JZ ENDU 0104 MOV M,B 0105 INX H 0105 JNX H 0105 JNX H 0105 SHL 0109 SPHL 0100 LHLD 03FCH 0110 LHLD 03FCH 0111 JMP LRP 0112 PD MOV M,C
00AD 00B0 00B3 00B6 00B9 00B8 00BB 00BB 00BE 00BF 00C2 00C5 00C2 00C5 00C7 00C5 00C7 00C5 00C7 00C8 00C5 00C7 00C8 00C7 00C8 00C6 00C9 00C9 00C9 00C9 00C9 00D9 00D4 00D8 00D8 00D5	22 FC 03 21 00 CC 11 CO 03 31 CO FF 46 19 46 70 41 39 3E CC BC C2 BB 00 3E 3F BD DA BB 00 CA D3 00 70 23 59 00 70 24 FC 03 F9 2A FC 03 F9 2A FC 03 F9 2A FC 03 C3 4C 00 PAGE DOWN • 71 22 FE 03	0087 SHLD 03FCH 0088 LXI H,0CCOOH 0090 LXI 6,0FCOH 0091 LXI 6,0FCOH 0092 DAD 0 0092 DAD 0 0093 LINEU MOV C,M 0094 MOV M,B 0095 DAD 6 0095 DAD 6 0096 DAD 6 0097 MVI A,0CCH 0098 CMP H 0099 JNZ LINEU 0100 MVI A,0SFH 0101 CMP L 0102 JC LINEU 0103 JZ ENDU 0104 MOV M,B 0105 INX H 0105 INX H 0105 INX H 0106 JMP ROWU 0107 ENDU MOV M,B 0108 LHLD 03FCH 0110 LHLD 03FCH 0111 JMP LRP 0112 PD MOV M,C 0113 SHLD 03FEH
00AD 00B0 00B3 00B6 00B9 00BB 00BB 00BE 00BE 00BE 00BF 00C2 00C2 00C5 00C2 00C5 00C7 00C8 00C8 00C8 00C8 00C8 00C8 00C8 00C8 00C8 00C8 00C8 00C8 00C8 00C8 00C9 00C8 00C9 00C8 00D0 00D8	22 FC 03 21 00 CC 11 C0 03 31 C0 FF 46 19 46 70 41 39 38 CC 8C 8C 8C 8C 8D 10 10 41 39 33 52 CC 8C 8C 8D 10 10 10 10 10 10 10 10 10 10	0087 SHLD 03FCH 0088 LXI H,0CC00H 0090 LXI 6,0FC0H 0091 LXI 6,0FC0H 0092 DAD D 0092 DAD D 0093 LINEU MOV C,M 0094 MOV M,B 0095 MOV B,C 0096 DAD 6 0097 MVI A,0CCH 0098 CMP H 0099 JNZ LINEU 0100 MVI A,03FH 0101 CMP L 0102 JC LINEU 0103 JZ ENDU 0104 MOV M,B 0105 INX H 0105 INX H 0105 ENDU 0104 MOV M,B 0105 INX H 0106 SPHL 0100 SPHL 0110 LHLD 03FCH 0111 JMP LRP 0112 SHLD 03FEH 0113 SHLD 03FEH 0114 LXI H,00
00AD 00B0 00B3 00B6 00B9 00B4 00B9 00B6 00B6 00BF 00C1 00C2 00C7 00C2 00C7 00C2 00C7 00C8 00C7 00C8 00C7 00C8 00C7 00C8 00C7 00C8 00C7 00C8 00C9 00D9 00D8 00D9	22 FC 03 21 00 CC 11 CO 03 31 CO FF 46 19 46 70 41 39 3E CC BC C2 BB 00 3E 3F BD DA BB 00 CA D3 00 70 23 59 00 70 24 FC 03 F9 2A FC 03 F9 2A FC 03 F9 2A FC 03 C3 4C 00 PAGE DOWN • 71 22 FE 03	0087 SHLD 03FCH 0088 LXI H,0CC00H 0090 LXI 6,0FC0H 0091 LXI 6,0FC0H 0092 DAD D 0092 DAD D 0093 LINEU MOV C,M 0094 MOV M,B 0095 MOV B,C 0096 DAD 6 0097 MVI A,0CCH 0098 CMP H 0099 JNZ LINEU 0100 MVI A,03FH 0101 CMP L 0102 JC LINEU 0103 JZ ENDU 0104 MOV M,B 0105 INX H 0105 INX H 0105 ENDU 0104 MOV M,B 0105 INX H 0106 SPHL 0100 SPHL 0110 LHLD 03FCH 0111 JMP LRP 0112 SHLD 03FEH 0113 SHLD 03FEH 0114 LXI H,00
00AD 00B0 00B3 00B6 00B9 00B8 00BB 00BE 00BE 00BF 00C2 00C5 00C7 00C5 00C7 00C8 00C7 00C8 00C2 00C5 00C7 00C8 00C6 00D0 00D4 00D4 00D7 00D8 00D8 00D8 00D8	22 FC 03 21 00 CC 11 C0 03 31 C0 FF 46 19 47 47 48 49 38 58 CC 28 B 00 38 3F 59 50 50 50 50 50 50 50 50 50 50	0087 SHLD 03FCH 0088 LXI H,0CCOOH 0090 LXI 6,0FFC0H 0091 LXI 6,0FFC0H 0092 DAD 0 0092 DAD 0 0092 DAD 0 0093 LINEU MOV C,M 0094 MOV M,B 0095 MOV B,C 0096 DAD 6 0097 MVI A,0CCH 0098 CMP H 0099 JNZ LINEU 0100 MVI A,03FH 0101 CMP L 0102 JC LINEU 0103 JZ ENDU 0104 MOV M,B 0105 INX H 0105 INX H 0105 INX H 0105 INX H 0106 JMP ROW 0107 ENDU MOV M,B 0108 LHLD 03FCH 0110 JMP LRP 0112 PD MOV M,C 0113 SHLD 03FCH 0114 LXI H,00 0115 DAD 6 0116 SHCD 03FCH
00AD 00B0 00B3 00B6 00B9 00B4 00B6 00B5 00B6 00BF 00C1 00D7 00C2 00C7 00C8 00C8	22 FC 03 21 00 CC 11 CO 03 31 CO FF 46 19 46 70 41 39 3E CC 80 62 BB 00 35 GC 40 53 FF 80 80 70 70 70 70 70 70 70 70 70 7	0087 SHLD 03FCH 0088 LXI H,0CCC0H 0090 LXI 6,0FC0H 0091 LXI 6,0FC0H 0092 DAD D 0092 DAD D 0093 LINEU MOV C,M 0094 MOV M,B 0095 MOV B,C 0096 DAD 6 0096 DAD 6 0097 MVI A,0CCH 0098 CMP H 0099 JNZ LINEU 0100 MVI A,03FH 0101 CMP L 0102 JC LINEU 0103 JZ ENDU 0104 MOV M,B 0105 INX H 0105 INX H 0105 JMP ROWU 0107 SHDU 03FCH 0108 LHLD 03FCH 0110 JMP LRP 0112 DD MOV M,C 0113 SHLD 03FCH 0114 LXI H,00
00AD 00B0 00B3 00B6 00B9 00B8 00BB 00BE 00BE 00BF 00C2 00C5 00C7 00C5 00C7 00C8 00C7 00C8 00C2 00C5 00C7 00C8 00C6 00D0 00D4 00D4 00D7 00D8 00D8 00D8 00D8	22 FC 03 21 00 CC 11 C0 03 31 C0 FF 46 19 46 70 41 39 35 CC 80 62 BB 00 35 3F 80 80 70 70 70 70 70 70 70 70 70 7	0087 SHLD 03FCH 0088 LXI H,0CCC00H 0089 LXI D,03COH 0090 LXI 6,0FFC0H 0091 ROWU MOV B,M 0092 DAD D 0093 LINEU MOV C,M 0094 MOV M,B 0095 MOV B,C 0096 DAD 6 0097 MVI A,0CCH 0098 MOV B,C 0099 MVI A,0CCH 0099 MVI A,0CCH 0099 JWZ LINEU 0100 MVI A,03FH 0101 CMP L 0102 JC LINEU 0103 JZ ENDU 0104 MOV M,B 0105 INX H 0105 JNX H 0105 JNX H 0105 JNX H 0105 JNX H 0105 JNX H 0105 JNX H 0101 LHLD 03FCH 0110 LHLD 03FCH 0111 SHLD 03FCH 0115 SHLD 03FCH 0115 SHLD 03FCH 0116 SHLD 03FCH 0117 LXI H,0CFCH0H
00AD 00B0 00B3 00B6 00B9 00B8 00BB 00BE 00BE 00BF 00C2 00C5 00C7 00C5 00C7 00C8 00C2 00C5 00C7 00C8 00C2 00C5 00C7 00C8 00C6 00D0 00D0 00D4 00D4 00D7 00D8 00D8 00D8 00D5 00D5 00D5 00D5 00D5	22 FC 03 21 00 CC 11 CO 03 31 CO FF 46 19 47 47 48 49 49 49 49 49 40 41 40 41 40 41 41 41 43 49 48 48 48 49 48 48 48 49 48 48 48 48 48 48 48 48 48 48	0087 SHLD 03FCH 0088 LXI H,0CC00H 0089 LXI D,03C0H 0090 LXI 6,0FFC0H 0091 R0WU M0V B,M 0092 DAD 0 0093 LINEU M0V C,M 0094 M0V M,B 0095 M0V B,C 0096 DAD 6 0097 MVI A,0CCH 0098 CMP H 0099 JNZ LINEU 0100 MVI A,03FH 0101 CMP L 0102 JC LINEU 0103 JZ ENDU 0104 M0V M,B 0105 INX H 0105 JNX H 0105 JNX H 0106 JMP R0WU 0107 ENDU M0V M,B 0108 LHLD 03FCH 0110 SHLD 03FCH 0111 JMP LRP 0112 PD M0V M,C 0113 SHLD 03FCH 0115 DAD 6 0116 SHLD 03FCH 0114 LXI H,00 0115 CHC H 0117 LXI H,0CFFFH 0119 LXI 6,040H
00AD 00B0 00B3 00B6 00B9 00B4 00B6 00B6 00B6 00BF 00C1 00C5 00C7 00C8 00C5 00C7 00C8 00C7 00C8 00C5 00C7 00C8 00C6 00C9 00C9 00D9 00D9 00D9 00D9 00D9 00D9	22 FC 03 21 00 CC 11 C0 03 31 C0 FF 46 19 46 70 41 39 35 CC 28 B0 00 36 35 37 BD DA B8 00 CA D3 00 70 23 23 24 FC 03 24 FE 03 25 4C 00 * PAGE DOWN * 71 22 FE 03 21 FC F 11 40 FC 31 40 00 46 * * 40 40 40 40 40 40 40 40 40 40	0087 SHLD 03FCH 0088 LXI H,0CCOOH 0090 LXI 6,0FCOH 0091 ROWU MOY B,M 0092 DAD D 0093 LNEU MOY C,M 0094 MOY M,B 0095 DAD 6 0095 DAD 6 0096 DAD 6 0096 DAD 6 0096 DAD 6 0096 DAD 6 0097 MVI A,0CCH 0098 CMP H 0099 JNZ LINEU 0100 MVI A,03FH 0101 CMP L 0102 JC LINEU 0103 JZ ENDU 0104 MOY M,B 0105 INX H 0105 INX H 0106 JMP ROWU 0107 ENDU MOY M,B 0108 LHLD 03FCH 0110 JHP LRP 0112 PD MOV M,C 0113 SHLD 03FCH 0114 LXI H,00 0115 DAD 6 0116 SHLD 03FCH 0114 LXI H,00 0115 DAD 6 0116 SHLD 03FCH 0117 LXI H,0CFFFH 0118 LXI D,0FCH0H 0119 LXI 6,040H
00AD 00B0 00B3 00B6 00B9 00BA 00BB 00BC 00BE 00BE 00BE 00BE 00C2 00C2 00C2 00C2 00C2 00C2 00C2 00C2 00C2 00C2 00C2 00C2 00C2 00C8 00C8 00C8 00C8 00C8 00C8 00C8 00C8 00C8 00C8 00C8 00C8 00C8 00C8 00C8 00C8 00C9 00C8 00C8 00C8 00C8 00C8 00C9 00C8 00C9 00C8 00C9 00C8 00C9 00C8 00C9	22 FC 03 21 00 CC 11 C0 03 31 C0 FF 46 19 47 47 48 49 39 3E CC 28 B 00 35 3F 80 80 41 41 43 39 35 CC 28 B 00 36 3F 80 80 70 70 70 70 70 70 70 70 70 7	0087 SHLD 03FCH 0088 LXI H,0CCC00H 0089 LXI D,03CCH 0090 LXI 6,0FFC0H 0091 ROWU MOY B,M 0092 DAD D 0093 LINEU MOV C,M 0094 MOV M,B 0095 MOV M,C 0095 MOV M,C 0095 MOV M,C 0090 MVI A,0CCH 0099 MVI A,0CCH 0099 MVI A,0CCH 0099 JWZ LINEU 0100 MVI A,03FH 0101 CMP L 0102 JC LINEU 0103 JZ ENDU 0104 MOV M,B 0105 INX H 0105 INX H 0105 JWX ROWU 0107 ENDU MOV M,B 0108 LHLD 03FCH 0110 LHLD 03FCH 0111 SHLD 03FCH 0113 SHLD 03FCH 0114 LXI H,00 0115 DAD 6 0116 SHLD 03FCH 0117 LXI H,0CFFCH 0117 LXI H,0CFCH 0119 LXI 6,040H 0120 ROWD MOV B,M 0120 ROWD MOV B,M 0120 ROWD MOV B,M 0120 ROWD MOV B,M
00AD 00B0 00B3 00B6 00B9 00B8 00BB 00BE 00BE 00BE 00BF 00C2 00C5 00C7 00C8 00C2 00C5 00C7 00C8 00C2 00C8 00C2 00C8 00C8 00C8 00C8	22 FC 03 21 00 CC 11 CO 03 31 CO FF 46 19 47 47 48 49 39 35 CC 28 B 00 35 3F 80 80 24 41 39 35 CC 28 B 00 36 3F 80 70 23 CO 23 CO 23 CO 24 CO 23 CO 24 CO 25 3F 80 70 24 FC 03 70 24 FC 03 70 24 FC 03 70 25 FC 03 21 00 00 39 22 FC 03 21 FC F 21 FC F 21 FC 5 21 FC 5 21 CO 23 CO 24 CO 25 CC 26 CO 27 CO 27 CO 28 CO 29 CO 20 CO	0087 SHLD 03FCH 0088 LXI H,0CCOOH 0090 LXI 6,0FFCOH 0091 LXI 6,0FFCOH 0092 DAD 0 0092 DAD 0 0093 LINEU MOV C,M 0094 MOV M,B 0095 MOV B,C 0096 DAD 6 0097 MVI A,0CCH 0098 CMP H 0099 JAZ LINEU 0100 MVI A,03FH 0101 CMP L 0102 JC LINEU 0104 MOV M,B 0105 JNX H 0105 JNX H 0105 JNX H 0105 JNX H 0105 JNX H 0105 SPHL 0110 JHLD 03FCH 0111 JMP LRP 0112 PD MOV M,C 0113 SHLD 03FCH 0115 DAD 6 0116 SHLD 03FCH 0116 SHLD 03FCH 0117 LXI H,0CFFFH 0118 LXI D,0FC40H 0119 LXI 6,040H 0122 LINEU MOV C,M
00AD 00B0 00B3 00B6 00B9 00B4 00B6 00B9 00B8 00B6 00B7 00C2 00C5 00C7 00C5 00C7 00C5 00C7 00C8 00C5 00C7 00C8 00C6 00C9 00D4 00D4 00D4 00D5 00D5 00E5 00E5 00E5 00E5 00E7 00E5 00E7 00E5 00E7 00E5 00E7 00E5 00E7 00E5 00E5 00E5 00E5 00E5 00E5 00E5 00E5 00D5 00E7 00E5 00E7 00E5 00E7	22 FC 03 21 00 CC 11 C0 03 31 C0 FF 46 19 46 19 47 47 48 49 49 49 40 41 40 41 40 41 41 40 41 41 41 41 41 41 41 41 41 41	0087 SHLD 03FCH 0088 LXI H,0CCOOH 0090 LXI 6,0FFC0H 0090 LXI 6,0FFC0H 0091 R0WU M0Y B,M 0092 DAD D 0093 LINEU M0V C,M 0094 M0V M,B 0095 M0V B,C 0095 DAD 6 0097 MVI A,0CCH 0098 CMP H 0096 DAD 6 0097 MVI A,0CCH 0098 CMP H 0099 JNZ LINEU 0100 MI A,03FH 0101 CMP L 0102 JC LINEU 0103 JZ ENDU 0104 M0V M,B 0105 INX H 0106 JMP R0WU 0107 ENDU M0V M,B 0105 INX H 0106 JMP R0WU 0107 ENDU M0V M,B 0108 LHLD 03FCH 0110 JMP LRP 0112 PD M0V M,C 0113 SHLD 03FCH 0114 LXI H,00 0115 DAD 6 0115 CAU 0115 DAD C 0116 SHLD 03FCH 0117 LXI H,0CFFFH 0118 LXI D,0FC40H 0120 R0WD M0V B,M 0121 DAD D 0122 LINED M0V C,N 0123 M0V M,B
00AD 00B0 00B3 00B6 00B9 00BA 00BB 00BC 00BE 00BE 00BE 00C2 00C7 00C2 00C7 00C2 00C7	22 FC 03 21 00 CC 11 C0 03 31 C0 FF 46 19 47 47 48 49 39 3E CC 28 B 00 35 3F 80 80 CA D3 00 70 23 C3 B9 00 70 24 FC 03 79 2A FC 03 79 2A FC 03 79 2A FC 03 79 2A FC 03 70 23 C3 40 00 70 24 71 25 FC 03 71 21 FC FF 11 40 FC 31 40 00 41 41 41 41 41 41 41 41 41 41	0087 SHLD 03FCH 0088 LXI H,0CCC0H 0089 LXI H,0CCC0H 0090 LXI 6,0FFC0H 0091 ROWU MOY B,M 0092 DAD D 0093 LINEU MOV C,M 0094 MOV M,B 0095 MOV M,C 0095 DAD 6 0097 MVI A,0CCH 0098 DAD 6 0097 MVI A,0CCH 0098 DAD 6 0099 JWZ LINEU 0100 MVI A,0SFH 01010 MVI A,03FH 01010 MVI A,03FH 0102 JC LINEU 0103 JZ ENDU 0104 MOV M,B 0105 INX H 0106 JMP ROWU 0107 ENDU MOV M,B 0108 LHLD 03FCH 0110 LHLD 03FCH 0111 JMP LRP 0112 PD MOV M,C 0115 DAD 6 0116 SHLD 03FCH 0117 LXI H,0CFFHH 0117 LXI H,0CFFHH 0118 LXI D,0FC40H 0119 LXI 6,040H 0120 LINED MOV C,M 0121 DAD D 0122 LINED MOV C,M 0124 MOV M,C
00AD 00B0 00B3 00B6 00B9 00B8 00BB 00BE 00BE 00BE 00BE 00C2 00C5 00C7 00C2 00C5 00C7 00C8 00C7 00C8 00C7 00C8 00C9 00C9 00C8 00C9 00C8 00C9 00C8 00C8	22 FC 03 21 00 CC 11 CO 03 31 CO FF 46 19 47 47 48 49 49 49 49 40 40 41 40 41 40 41 40 41 41 41 43 40 41 41 41 41 41 41 41 41 41 41	0087 SHLD 03FCH 0088 LXI H,0CCC0H 0089 LXI H,0CCC0H 0090 LXI 6,0FFC0H 0091 ROWU MOV B,M 0092 DAD D 0093 LINEU MOV C,M 0094 MOV M,B 0095 MOV B,C 0096 DAD 6 0097 MVI A,0CCH 0098 CMP H 0099 JAZ LINEU 0100 MVI A,03FH 0101 CMP L 0102 JC LINEU 0103 JZ LINEU 0104 MOV M,B 0105 JNX H 0105 JNX H 0105 JNX H 0105 JNX H 0106 JMP ROWU 0107 ENDU MOV M,B 0108 LHLD 03FCH 0101 LHLD 03FCH 0110 JMP LRP 0112 PD MOV M,C 0113 SHLD 03FCH 0115 DAD 6 0116 SHLD 03FCH 0115 LND 03FCH 0115 LND 03FCH 0116 SHLD 03FCH 0116 SHLD 03FCH 0117 LXI H,0CFFFH 0118 LXI D,0FC40H 0119 LXI 6,040H 0120 LND MOV M,B 0121 DAD D 0122 LINED MOV C,M 0125 MOV M,B 0124 MOV B,C 0125 DAD 6
00AD 00B0 00B3 00B6 00B9 00B4 00B8 00B8 00B8 00B8 00B8 00B8 00B8 00B8 00B8 00B6 00C2 00C5 00C7 00C3 00C5 00C7 00C8 00C6 00C9 00D4 00D4 00D4 00D5 00D4 00D5 00D5 00D5 00D5 00D6 00D6 00D7 00D8 00D8 00D8 00D8 00D8 00D8 00D8 00D7 00D8 00F7 00F7 00F7 00F8	22 FC 03 21 00 CC 11 CO 03 31 CO FF 46 19 46 70 41 39 3E CC BC C2 BB 00 3E 3F BD DA BB 00 CA D3 00 70 23 24 FC 03 F9 2A FC 03 F9 2A FC 03 F9 22 FC 03 21 00 00 39 22 FC 03 21 CO 00 39 22 FC 03 21 FC F 11 40 FC 31 40 00 41 39 42 42 70 41 44 70 44 70 70 70 70 70 70 70 70 70 70	0087 SHLD 03FCH 0088 LXI H,0CCOOH 0090 LXI 6,0FFC0H 0091 ROWU MOY B,M 0092 DAD 0 0092 DAD 0 0093 LINEU MOV C,M 0094 MOV M,B 0095 MOV B,C 0095 DAD 6 0097 MVI A,0CCH 0098 CMP H 0099 JNZ LINEU 0100 MVI A,0SFH 0101 CMP L 0102 JC LINEU 0103 JZ ENDU 0104 MOV M,B 0105 INX H 0105 INX H 0105 INX H 0105 INX H 0105 INX H 0106 JMP ROWU 0107 ENDU MOV M,B 0108 LHLD 03FCH 0110 SHLD 03FCH 0111 JMP LRP 0112 PD MOV M,C 0113 SHLD 03FCH 0114 LXI H,00 0115 DAD 6 0116 SHLD 03FCH 0117 LXI H,0CFFFH 0111 JANP LRP
00AD 00B0 00B3 00B6 00B9 00BA 00BB 00BC 00BE 00BE 00BE 00C2 00C2 00C5 00C7 00C2 00C2 00C5 00C7 00C8 00C9 00C9 00C9 00E2 00E2 00E2 00E5 00E7 00F3 00E9 00E7 00E9	22 FC 03 21 00 CC 11 C0 03 31 C0 FF 46 19 47 48 49 39 3E CC 28 B0 00 36 3F 80 80 80 80 80 80 80 80 80 80	0087 SHLD 03FCH 0088 LXI H,0CCOOH 0089 LXI H,0CCOOH 0090 LXI 6,0FFCOH 0091 ROWU MOY B,M 0092 DAD D 0093 LINEU MOV C,M 0094 MOV M,B 0095 MOV M,C 0095 MOV M,C 0095 MOV M,C 0095 MOV M,C 0097 MVI A,0CCH 0098 MOV M,B 0102 JC LINEU 0100 MVI A,03FH 0101 CMP L 0102 JC LINEU 0103 JZ ENDU 0104 MOV M,B 0105 INX H 0105 INX H 0105 INX H 0106 JMP ROWU 0107 ENDU MOV M,B 0108 LHLD 03FCH 0110 LHLD 03FCH 0111 JMP LRP 0112 PD MOV M,C 0113 SHLD 03FCH 0114 LXI H,0CFFHH 0114 LXI H,0CFFCH 0117 LXI H,0CFFCH 0112 ROU MOV C,M 0121 DAD D 0122 LINED MOV C,M 0123 MOV M,B 0124 MOV B,C 0125 DAD 6 0126 MVI A,0CFF
00AD 00B0 00B3 00B6 00B9 00B4 00BB 00BB 00BE 00BE 00BF 00C2 00C5 00C7 00C8 00C9 00F4 00F5 00F5 00F4 00F5 00F4 00F5 00F5 00F5 00F4 00F5	22 FC 03 21 00 CC 11 CO 03 31 CO FF 46 19 47 48 49 49 49 49 40 40 41 40 41 40 41 40 41 41 40 41 41 41 41 41 41 41 41 41 41	0087 SHLD 03FCH 0088 LXI H,0CCOOH 0089 LXI G,0FFCOH 0090 LXI G,0FFCOH 0091 ROWU MOV B,M 0092 DAD D 0093 LINEU MOV C,M 0094 MOV M,B 0095 MOV B,C 0096 DAD G 0097 MVI A,0CCH 0093 MVI A,0CCH 0099 JAZ LINEU 0100 MVI A,03FH 0101 CMP L 0102 JC LINEU 0103 JZ ENDU 0104 MOV M,B 0105 INX H 0105 JNX H 0115 DAD G 0116 SHLD 03FCH 0117 LXI H,0CFFFH 0118 LXI D,0FC40H 0119 LXI G,040H 0120 LNLD 03FCH 0122 LINED MOV C,M 0121 DAD D 0122 LINED MOV C,M 0123 MOV M,B 0124 MOV B,C 0125 DAD G 0126 MVI A,0CFH 0127 CMP H 0127 CMP H 0128 JNZ LINED
00AD 00B0 00B3 00B6 00B9 00BA 00BB 00BC 00BE 00BE 00BE 00C2 00C2 00C5 00C7 00C2 00C2 00C5 00C7 00C8 00C9 00C9 00C9 00E2 00E2 00E2 00E5 00E7 00F3 00E9 00E7 00E9	22 FC 03 21 00 CC 11 C0 03 31 C0 FF 46 19 47 48 49 39 3E CC 28 B0 00 36 3F 80 80 80 80 80 80 80 80 80 80	0087 SHLD 03FCH 0088 LXI H,0CCOOH 0089 LXI H,0CCOOH 0090 LXI 6,0FFCOH 0091 ROWU MOY B,M 0092 DAD D 0093 LINEU MOV C,M 0094 MOV M,B 0095 MOV M,C 0095 MOV M,C 0095 MOV M,C 0095 MOV M,C 0097 MVI A,0CCH 0098 MOV M,B 0102 JC LINEU 0100 MVI A,03FH 0101 CMP L 0102 JC LINEU 0103 JZ ENDU 0104 MOV M,B 0105 INX H 0105 INX H 0105 INX H 0106 JMP ROWU 0107 ENDU MOV M,B 0108 LHLD 03FCH 0110 LHLD 03FCH 0111 JMP LRP 0112 PD MOV M,C 0113 SHLD 03FCH 0114 LXI H,0CFFHH 0114 LXI H,0CFFCH 0117 LXI H,0CFFCH 0112 ROU MOV C,M 0121 DAD D 0122 LINED MOV C,M 0123 MOV M,B 0124 MOV B,C 0125 DAD 6 0126 MVI A,0CFF

will be greater than hexadecimal 3F for three cycles, as above, but on the fourth compare it will be exactly hexadecimal 3F, instead of less, as before.

At this point the program moves B to M (hexadecimal CC3F), loads H and L with the value at hexadecimal locations 3FD and 3FC, and exchanges it with the contents of the stack pointer to restore the stack pointer address.

Then, H and L are loaded with the contents of hexadecimal locations 3FF and 3FE, which contain the values of H and L before Page Up was executed (ie: the address of the leading cursor before the page was moved up). Operation then jumps to a section of the Line Retract subroutine (LRP) which moves the cursor up one line to restore its relative position on the screen. From Line Retract, operation returns to CURSOR.

Page Down

Page Down works the same as Page Up except that it starts at the lower right-hand position, hexadecimal location CFFF. It then moves up to hexadecimal location CC3F, or the upper right-hand corner, by adding D and E (hexadecimal location FC40). Then the MOVE cycle begins, moving information down vertical rows and finally arriving at the lower left-hand corner.

To restore the leading cursor to its relative screen position, the program jumps to a section of Linefeed (LFP) upon termination of Page Down. As explained above, Linefeed ends with a jump to CURSOR.

Page Left

Page Left commences in the same way as the preceding two subroutines by moving C to M, saving H and L at hexadecimal locations 3FF and 3FE, and saving the stack pointer value at hexadecimal locations 3FD and 3FC.

It then loads the stack pointer with hexadecimal FFC1 (the value needed to move left one line length), D and E with hexadecimal 3F (the value needed to move right one line length), and H and L with hexadecimal CFC0 (the address of the lower left-hand corner position).

The cycle begins by storing the contents of hexadecimal location CFCO in register B, and adds D and E to H and L moving the present position to lower right-hand corner (hexadecimal location CFFF). It then moves the contents of this location to register C, moves the contents of B to this location, and moves C to B, the same procedure as that found in the Page Up and Page Down subroutines.

ADDDCCC	HEY CODE		1 1 10 11
ADDRESS	HEX CODE		LINE #
0101	CA OC 01		0131 JZ ENDD
0104	D2 F4 00		0132 JNC LINED
0107	70		0133 MOV M, B
0108	2B		0134 DCX H
0109	C3 F2 OO		0135 JMP ROWD
010C	70		0136 ENDD MOV M, B
010D	2A FC 03		0137 LHLD 03FCH
	F9		
0110			0138 SPHL
0111	2A FE 03		0139 LHLD 03FEH
0114	C3 3A 00		0140 JMP LFP
		* PAGE LEFT *	
0117	71	THUE LETT	0141 PL MOV M,C
0118	22 FE 03		0142 SHLD 03FEH
011B	21 00 00		0143 LXI H,00
011E	39		0144 DAD 6
011F	22 FC 03		0145 SHLD 03FCH
0122	31 C1 FF		
0125	11 3F 00		0147 LXI D,03FH
0128	21 CO CF		0148 LXI H,OCFCOH
012B	46		0149 LINEL MOV B,M
0120	19		0150 DAD D
012D	4E		0151 BGNL MOV C,M
012E	70		0152 MOV M,B
012F	41		0153 MOV B,C
0130	2B		0154 DCX H
0131	3E CB		0155 MVI A,OCBH
0133	BC		0156 CMP H
0134	CA 52 01		0157 JZ ENDL
0137	3E 3F		0158 MVI A,03FH
0139	BD		0159 CMP L
013A	CA 75 01		0160 JZ NEXTL
013D	3E 7F		0161 MVI A,07FH
013F	BD		0162 CMP L
0140	CA 75 01		0163 JZ NEXTL
0143	3E BF		0164 MVI A, OBFH
0145	BD		0165 CMP L
0146	CA 75 01		0166 JZ NEXTL
0149	3E FF		
			0167 MVI A,OFFH
014B	BD		0168 CMP L
014C	CA 75 Ol		0169 JZ NEXTL
014F	C3 2D 01		0170 JMP BGNL
0152	2A FC 03		0171 ENDL LHLD 03FCH
0155	F9		0172 SPHL
0156	2A FE 03		0173 LHLD 03FEH
0159	7D		0174 MOV AL
015A	FE 00		0175 CPI 00
015C	CA 71 01		0176 JZ FIXL
015F	FE 40		0177 CPI 040H
0161	CA 71 01		0178 JZ FIXL
0164	FE 80		0179 CPI 080H
0166	CA 71 01		0180 JZ FIXL
0169	FE CO		0181 CPI 0C0H
016B	CA 71 01		0182 JZ FIXL
016E	C3 5E 00		0183 JMP BSP
0171	19		0184 FIXL DAD D
0172	C3 06 00		0185 JMP CURSOR
0175	39		0186 NEXTL DAD 6
0176	C3 2B 01		0187 JMP LINEL
		* PAGE RIGHT *	
0179	71	THE RIGHT	0100 DD HOV H C
			0188 PR MOV M,C
017A	22 FE 03		0189 SHLD 03FEH
017D	21 00 00		0190 LXI H,00
0180	39		0191 DAD 6
0181	22 FC 03		0192 SHLD 03FCH
0184	31 3F 00		0193 LXI 6,03FH
0187	21 3F CC		0194 LXI H, OCC3FH
018A	11 C1 FF		0195 LXI D,OFFC1H
018D	46		0196 LINER MOV B,M
018E	19		0197 DAD D
018F	4E		0198 BGNR MOV C.M
0190	70		0199 MOV M,B
0190	41		
			0200 MOV B,C
0192	23		0201 INX H
0193	3E DO		0202 MVI A,ODOH
0195	BC		0203 CMP H
0196	CA B3 01		0204 JZ ENDR
0199	AF		
019A	BD		0206 CMP L
019B	CA D6 01		0207 JZ NEXTR
019E	3E 40		0208 MVI A,040H
01A0	BD		0209 CMP L
01A1	CA D6 01		0210 JZ NEXTR
01A4	3E 80		0211 MVI A,080H
BIA6	BD		0212 CMP L
01A7	CA D6 01		0213 JZ NEXTR
01AA	3E CO		0214 MVI A,OCOH
01AC	BD		0215 CMP L
OIAD	CA D6 01		0216 JZ NEXTR
01B0	C3 8F 01		0217 JMP BGNR
01B3	2A FC 03		0217 ONF BONK 0218 ENDR LHLD 03FCH
01B6	F9		0219 SPHL
01B7	2A FE 03		0220 LHLD 03FEH
01BA	7D		0221 MOV A,L
O1BB	FE 3F		0222 CPI 03FH

Next, it decrements H and L and compares H with hexadecimal CB to determine if this new value is still on the screen. When it is not, the operation is complete and the subroutine exists as explained later. However, if the new value is on the screen, L is compared with the hexadecimal values 3F, 7F, BF and FF, consecutively, to determine if the present cursor position is a right-hand end of a line. If not, the cycle is repeated by moving the contents of the line, space by space, to the left until the current character position becomes one of the above mentioned right-hand end of line positions. This will mean that we have decremented (moved left) all the way through our present line, and then decremented once more, moving up to the right-hand end of the line above. When a right-hand end of the line is found, the subroutine adds the Stack Pointer contents (hexadecimal FFC1) to H and L, having the effect of moving the current character position to the left-hand end of the new line. The value at this location is stored in B; D and E are added to H and L as before, and the cycle continues, moving line by line to the left one space at a time.

After the last screen memory location has been transferred, the decrement changes H from hexadecimal CC to CB. When this condition is sensed by an appropriate check, the program jumps out of the cycle. At this point, the subroutine restores the values of H and L and the Stack Pointer. H and L now contain the address of the leading cursor position before Page Left was executed. The cursor, in order to maintain its relative screen position, must now also be moved to the left.

Part of the complexity of the above program comes from the fact that it was designed so that characters disappearing off the left-hand side of the screen reappear on the right-hand side and on the same line that they were on, rather than on the next line up, as in the case of a simple decrement/move loop.

If the new leading cursor position is moved to the left off the screen, it should appear on the right-hand end of the same line. Hence, knowing the pre-"Page Left" value of the cursor, it is not sufficient to simply decrement it, since if the cursor is on the left-hand end of a line, it would appear on the right-hand end of the next line up, and its position would no longer be relative. To avoid this, the subroutine checks to see if the old leading cursor position is one of the four left end values (hexadecimal 00, 40, 80, or C0) and if it is, then D and E are added to this value in H and L and this simply shifts the cursor position to the right-hand end of the same line. The pro-

ADDRESS	HEX CODE		LINE #
O1BD	CA D2 01		0223 JZ FIXR
0100	FE 7F		0224 CPI 07FH
01C2 01C5	CA D2 01 FE BF		0225 JZ FIXR 0226 CPI OBFH
0107	CA D2 01		0227 JZ FIXR
OICA	FE FF		0228 CPI OFFH
0100	CA D2 01		0229 JZ FIXR
01CF 01D2	C3 6D 00 19		0230 JMP FSP 0231 FIXR DAD D
01D2	C3 06 00		0232 JMP CURSOR
01D6	39		0233 NEXTR DAD 6
0107	C3 8D 01		0234 JMP LINER
O1DA	22 F9 03	* PAGE STORE *	0235 PAGER SHLD 03F9H
OIDA	71		0236 MOV M,C
OIDE	21 00 CC		0237 LXI H,OCCOOH
01E1	06 D0		0238 MVI B,ODOH
01E3	1E 00		0239 MVI E,00
01E5 01E8	3A F8 03 FE 00		0240 LDA 03F8H 0241 CPI 00
OIEA	CA 2E 02		0242 JZ ONE
O1ED	FE 01		0243 CPI 01H
01EF	CA 33 02		0244 JZ TWO
01F2 01F4	FE 02 CA 38 02		0245 CPI 02H 0246 JZ THREE
01F7	FE 03		0247 CPI 03H
01F9	CA 3D 02		0248 JZ FOUR
01FC	FE 04		0249 CPI 04H
01FE	CA 42 02 16 1C		0250 JZ FIVE 0251 MVI D.01CH
0201 0203	7E		0251 MVI D,01CH 0252 MOV1 MOV A,M
0204	12		0253 STAX D
0205	23		0254 INX H
0205	13		0255 INX D
0207 0208	7C B8		0256 MOV A,H 0257 CMP B
0209	C2 03 02		0258 JNZ MOV1
0200	3A F8 O3		0259 LDA 03F8H
020F	30		0260 INR A
0210 0212	FE 06 CA 18 02		0261 CPI 06H 0262 JZ RESET
0215	C3 1A 02		0263 JMP PLUG
0218	3E 00		0264 RESET MVI A,00
021A	32 F8 03		0265 PLUG STA 03F8H
021D 0220	2A F9 03 4E		0266 LHLD 03F9H 0267 MOV C,M
0221	3E CC		0268 MVI A,OCCH
0223	32 FA 03		0269 STA 03FAH
0226	3E 00		0270 MVI A,00
0228 0 22B	32 F9 03 C3 13 00		0271 STA 03F9H 0272 JMP STATIN
022E	16 08		0273 ONE MVI D,08H
0230	C3 03 02		0274 JMP MOV1
0233 0235	16 OC C3 O3 O2		0275 TWO MVI D,OCH 0276 JMP MOV1
0238	16 10		0277 THREE MVI D,010H
023A	C3 03 02		0278 JMP MOV1
023D	16 14		0279 FOUR MVI D,014H
023F 0242	C3 03 02 16 18		0280 JMP MOV1 0281 FIVE MVI D,018H
0244	C3 03 02		0282 JMP MOV1
		* PAGE RECALL *	0007 001 1 101 10 1000
0247 024A	21 00 08 06 0C		0283 RCL1 LXI H,0800H 0284 MVI B,0CH
0244	11 00 CC		0285 LDPX LXI D,OCCOOH
024F	3A F8 03		0286 LDA 03F8H
0252	3D 70 F0 07		0287 DCR A
0253 0256	32 F8 03 C3 03 02		0288 STA 03F8H 0289 JMP MOV1
0259	21 00 OC		0290 RCL2 LXI H,OCOOH
025C	06 10		0291 MVI B,010H
025E 0261	C3 4C 02 21 00 10		0292 JMP LDPX 0293 RCL3 LXI H,01000H
0261	21 00 10 06 14		0293 RULS LAT HJULUUUH
0266	C3 4C 02		0295 JMP LDPX
0269	21 00 14		0296 RCL4 LXI H,01400H
	06 18		0297 MVI B,018H
026E 0271	C3 4C 02 21 00 18		0298 JMP LDPX 0299 RCL5 LXI H,01800H
0274	06 1C		0300 MVI B,01CH
0276	C3 4C 02		0301 JMP LDPX
0279 027C	21 00 1C 06 20		0302 RCL6 LXI H,01COOH 0303 MVI B,020H
027E	C3 4C 02		0304 JMP LDPX
		REPEAT DELAY *	
0281 0284	11 FF 10 1D		0305 REPT LXI D,010FFH 0306 LOOK DCR E
0285	C2 84 02		0307 JNZ LOOK
0288	15		0308 DCR D
0289	C2 84 02 DB 00		0309 JNZ LOOK 0310 IN 00
028C 028E	E6 40		0311 ANI 040H
			0312 JZ DATIN
0290 0293	CA 1A 00 DB 01		0313 IN 01H

gram then jumps to CURSOR. If it is not a left-hand end of line position, program operation jumps to a section of the Backspace subroutine which moves the cursor to the left one space, and displays it on the screen.

Page Right

Page Right is similar to Page Left in program structure. The Stack Pointer is loaded with hexadecimal with 03F to move from the left to the right-hand end of a line. The D and E pair are loaded with hexadecimal FFC1, to move from the right to the lefthand end of a line, and H and L are loaded with a starting value of hexadecimal CC3F which is the upper right-hand corner of the screen.

Operation causes the H and L value to shift from upper right-hand to upper lefthand by adding D and E, then simple increment loops move operations to the right step-by-step. The Stack Pointer is used to move from the left to the right-hand side whenever a left-hand end of line is encountered.

This subroutine uses all registers in the same way as Page Left except that they are loaded with different values necessary to move characters to the right. In finishing this subroutine, the old leading cursor position is checked for a right-hand end of line value and, if true, this value is changed to a left-hand end of the line value, again by adding D and E and jumping to CURSOR as in Page Left. If the old leading cursor position is not at the end of a line, the program operation jumps to a section of Forward Space which moves the cursor to the right one space and displays it, while maintaining its relative position.

Page Store

Page Store is a memory block program which moves the present contents of the screen to one of several allocated memory sectors. This process duplicates screen information somewhere else in memory for later use without destroying the present screen information.

Page Store and Recall require an additional 6 K bytes of programmable memory to allow storage of six full screens of data for later recall. The number 6 was chosen to satisfy our needs, but could be easily modified to any number up to 256 depending on available memory. Note: to expand the Next Store operation to define more than six memory sectors, additional control checks are needed in the Control/W section. Screen storage locations are addressed in GRAPH to reside in the area from 2 K to 8 K in programmable memory. If they are to be

ADDRESS	HEX CODE	LINE #
0005	75.00	0711 1111 1 00
0295	3E 00	0314 MVI A,00
0297	32 F5 03	0315 STA 03F5H
029A	C3 13 00	0316 JMP STATIN
029D 02A0 02A1 02A2 02A3	* INITIALIZE * 11 F5 03 AF 12 13 12	0317 INIT LXI D,03F5H 0313 XRA A 0319 STAX D 0320 INX D 0321 STAX D
02A4	13	0322 INX D
02A5	12	0323 STAX D
02A6	13	0324 INX D
02A7	12	0325 STAX D
02A8	13	0326 INX D
02A9	12	0327 STAX D
02AA 02AB 02AD 02AE 02AF 02B1	13 3E CC 12 • 13 3E 80 12 * CLEAR *	0328 INX D 0329 MVI A,OCCH 0350 STAX D 0331 INX D 0332 MVI A,080H 0333 STAX D
02B2	3E 00	0334 CLEAR MVI A,00
02B4	D3 C8	0335 OUT OC8H
02B6	21 00 CC	0336 LXI H,OCCOOH
02B9	36 20	0337 BLANK MVI M,O2OH
02BB 02BC 02BE	23 3E DO BC	0338 INX H 0339 MVI A,0D0H
02BE 02BF 02C2	C2 B9 O2 C3 O3 O0	0340 CMP H 0341 JNZ BLANK 0342 JMP HOME
	* CONTROL CHECK	*
02C5	FE 16	0343 CTRLC CPI 016H
02C7	CA 39 00	0344 JZ LF
02CA	FE 14	0345 CPI 014H
02CC	CA 4B 00	0346 JZ LR
02CF	FE 06	0347 CPI 06H
02D1	CA 5D 00	0348 JZ BS
02D4	FE 07	0349 CPI 07H
02D6	CA 6C 00	0350 JZ FS
02D9	FE 96	0351 CPI 096H
02DB	CA 37 00	0352 JZ LFC
02DE	FE 94	0353 CPI 094H
02E0	CA 49 00	0354 JZ LRC
02E3	FE 86	0355 CPI 086H
02E5	CA 5B 00	0356 JZ BSC
02E8	FE 87	0357 CPI 087H
02EA	CA 6A 00	0358 JZ FSC
02ED	EG 7F	0359 ANI 07FH
02EF	FE OA	0360 CPI 0AH
02F1	CA 77 00	0361 JZ CR
02F4	FE 15	0362 CPI 015H
02F6	CA A5 00	0363 JZ PU
02F9	FE OD	0364 CPI ODH
02FB	CA DE OO	0365 JZ PD
02FE	FE 08	0366 CPI 08H
0300	CA 17 01	0367 JZ PL
0303	FE OB	0368 CPI 0BH
0305	CA 79 01	0369 JZ PR
0308	FE 13	0370 CPI 013 H
030A	CA DA 01	0371 JZ PAGER
030D	FE 10	0372 CPI 010H
030F	C2 3E 03	0373 JNZ CONT
0312	DB 00	0374 STIN IN 00
0314	E6 40	0375 ANI 040H
0316	CA 12 03	0376 JZ STIN
0319	DB 01	0377 IN 01H
031B	E6 7F	0378 ANI 07FH
031D	FE 31	0379 CPI 031H
031F	CA 47 02	0380 JZ RCL1
0322	FE 32	0381 CP1 032H
0324	CA 59 02	0382 JZ RCL2
0327 0329	FE 33 CA 61 02	0383 CPI 033H
032C	FE 34	0384 JZ RCL3 0385 CPI 034H
032E	CA 69 02	0386 JZ RCL4
0331	FE 35	0387 CPI 035H
0333	CA 71 02	0388 JZ RCL5
0336	FE 36	0389 CP1 036H
0338	CA 79 02	0390 JZ RCL6
033B	C3 13 00	0391 JMP STATIN
033E	FE 1C	0392 CONT CPI 01CH
0340	CA B2 02	0393 JZ CLEAR
0343	FE 1B	0394 CPI 01BH
0345 0348	CA 60 E0	0395 JZ 0E060H
034A	FE 17 CA 56 03	0396 CPI 017H 0397 JZ RINT
034D	FE 18	0398 CP1 018H
034F	C2 A5 03	0399 JNZ STBT
0352	71	0400 MOV M,C
0353	C3 O3 O0	0401 JMP HOME
0356	DB 00	0402 RINT IN 00
0358	E6 40	0403 ANI 040H
035A	CA 56 03	0404 JZ RINT

addressed elsewhere, it is only necessary to modify the start and end locations for each 1 K sector in the Store routine (see the Addressing and Memory Requirements Section).

A status word in hexadecimal memory location 3F8 is used as a counter to choose which sector is being accessed. The data in hexadecimal location 3F8 is initialized to zero at the beginning of the program, incremented every time a store is made, and checked by the program to determine where the next screen should be stored. Control/W allows this counter to set to any number from 0 to 5. This specifies one of six locations to which the next "STORE" will move the screen information. Otherwise, it will cycle automatically.

The information stored in each sector is recalled to the screen with a block move by entering Control/P followed by a number from 1 to 6. The information in the storage sector remains valid until written over by another store to that location. Thus stored information may be recalled as many times as desired.

The main block move operation in Page Store is also used by Page Recall, which changes certain parameter registers in order to move the information stored somewhere in memory back to the screen.

Upon entering the Page Store subroutine, the contents of H and L are stored at hexadecimal locations 3FA and 3F9. The contents of C are moved to the screen to restore the screen to pre-"leading" cursor state. Then, H and L are loaded with the screen starting hexadecimal location CC00, and B is loaded with the most significant byte of the first invalid location after the screen (hexadecimal D0).

Next, register E is loaded with zero for subsequent use with D, as a register pair. The accumulator is loaded with the contents of hexadecimal location 3F8, (a number from 0 to 5 denoting which of the six blocks in memory will contain this page).

To determine which of these six blocks is indicated, the accumulator contents are compared with these six numbers (0 thru 5), and a subsequent jump is made to a location governed by the results of the comparison.

If hexadecimal location 3F8 is found to be zero, the program loads register D with the most significant byte of the starting location of the memory to be used to store the screen information (hexadecimal 08). The actual move cycle then begins.

If the value is 1, 2, 3 or 4, the program jumps cause D to be loaded with the respective memory block starting address's most significant byte (hexadecimal OC, 10, 14 or 18). If the value is 5, no jump is encountered,

ADDRESS	HEX CODE	LINE #
0350	DB 01	0405 IN 01H
035F	E6 7F	0405 IN 017
	FE 1C	
0361		0407 CPI 01CH
0363	CA 9D 02	0408 JZ INIT
0366	FE 31	0409 CPI 031H
0368	C2 70 03	0410 JNZ \$+5
036B	3E 00	0411 MVI A,00
036D	32 F8 03	0412 STA 03F8H
0370	FE 32	0413 CPI 032H
0372	C2 7A 03	0414 JNZ \$+5
0375	3E 01	0415 MVI A,01H
0377	32 F8 03	0416 STA 03F8H
037A	FE 33	0417 CPI 033H
0370	C2 84 03	0417 CF1 0554
037E	3E 02	0418 JNZ 3+5 0419 MVI A.02H
0381	32 F8 03	0420 STA 03F8H
0384	FE 34	0421 CPI 034H
0386	C2 8E 03	0422 JNZ \$+5
0389	3E 03	0423 MVI A,03H
038B	32 F8 03	0424 STA 03F8H
038E	FE 35	0425 CPI 035H
0390	C2 98 03	0426 JNZ \$+5
0393	3E 04	0427 MVI A.04H
0395	32 F8 03	0428 STA 03F8H
0398	FE 36	0429 CPI 036H
0398	C2 A2 03	0430 JNZ \$+5
039D	3E 05	0431 MVI A,05H
039F	32 F8 03	0432 STA 03F8H
03A2		0433 JMP STATIN
03A5	FE 12	0434 STBT CPI 012H
03A7	C2 B2 O3	0435 JNZ \$+08H
03AA	3E 80	0436 MVI A,080H
03AA 03AC	3E 80 32 F5 03	0436 MVI A,080H 0437 STA 03F5H
03AA 03AC 03AF	3E 80 32 F5 03 C3 13 00	0436 NVI A.080H 0437 STA 03F5H 0438 JMP STATIN
03AA 03AC	3E 80 32 F5 03 C3 13 00 FE 01	0436 MVI A,080H 0437 STA 03F5H 0438 JMP STATIN 0439 CPI 01H
03AA 03AC 03AF	3E 80 32 F5 03 C3 13 00 FE 01 C2 C2 03	0436 NVI A.080H 0437 STA 03F5H 0438 JMP STATIN
03AA 03AC 03AF 03B2	3E 80 32 F5 03 C3 13 00 FE 01	0436 MVI A,080H 0437 STA 03F5H 0438 JMP STATIN 0439 CPI 01H
03AA 03AC 03AF 03B2 03B4	3E 80 32 F5 03 C3 13 00 FE 01 C2 C2 03	0436 NVI A,080H 0437 STA 03F5H 0438 JMP STATIN 0439 CPI 01H 0440 JNZ \$+0BH
03AA 03AC 03AF 03B2 03B4 03B7	3E 80 32 F5 03 C3 13 00 FE 01 C2 C2 03 3A FB 03	0436 MVI A,080H 0437 STA 03F5H 0438 JMP STATIN 0439 CPI 01H 0440 JNZ \$+08H 0441 LDA 03F8H
03AA 03AC 03AF 03B2 03B4 03B7 03BA	3E 80 32 F5 03 C3 13 00 FE 01 C2 C2 03 3A FB 03 C6 80	0436 MVI A,080H 0437 STA 03F5H 0438 JMP STATIN 0439 CPI 01H 0440 JNZ \$+0BH 0441 LDA 03FBH 0442 ADI 080H
03AA 03AC 03AF 03B2 03B4 03B7 03BA 03BC 03BF	3E 80 32 F5 03 C3 13 00 FE 01 02 C2 03 3A A FB 03 03 C6 80 32 S2 FB 03 C3 13 00	0436 NVI A,080H 0437 STA 03F5H 0438 JMP STATIN 0439 CPI 01H 0440 JNZ \$+0BH 0441 LDA 03FBH 0442 ADI 080H 0443 STA 03FBH 0444 JMP STATIN
03AA 03AC 03AF 03B2 03B4 03B7 03BA 03BC 03BC 03BF 032C2	3E 80 32 F5 03 C3 13 00 FE 01 C2 C2 03 3A FB 03 C6 80 32 FB 03 C3 13 00 FE 1A	0436 MVI A,080H 0437 STA 03F5H 0438 JMP STATIN 0439 CPI 01H 0440 JNZ \$+0BH 0441 LDA 03FBH 0442 ADI 080H 0443 STA 03FBH 0443 JMP STATIN 0445 CPI 01AH
03AA 03AC 03AF 03B2 03B4 03B7 03BA 03BC 03BF 03BF 03C2 03C4	3E 80 32 F5 03 C3 13 00 FE 01 C2 C2 03 C2 C2 03 C6 80 32 FB 03 C3 13 00 FE 14 C2 D2 03 C3 13 00 FE 14 C2 D2 03 C3 13 00 FE 14 C2 D2 03 C3 C3	0436 MVI A,080H 0437 STA 03F5H 0438 JMP STATIN 0439 CPI 01H 0440 JNZ \$+0BH 0441 LDA 03FBH 0442 ADI 080H 0442 ADI 080H 0443 STA 03FBH 0444 JMP STATIN 0445 CPI 01AH 0445 LNZ \$+0BH
03AA 03AC 03AF 03B2 03B4 03B7 03BA 03BC 03BF 03C2 03C4 03C7	3E 80 32 F5 03 C3 13 00 FE 01 C2 C2 03 SA FB 03 C6 80 32 FB 03 C3 13 00 FE 10 C2 C2 03 3A FB 03 C3 13 00 FE 1A C2 D2 03 3A F6 03	0436 MVI A,080H 0437 STA 03F5H 0438 JMP STATIN 0439 CPI 01H 0440 JNZ \$+0BH 0441 LDA 03FBH 0442 ADI 080H 0443 STA 03FBH 0444 JMP STATIN 0445 CPI 01AH 0446 JMZ \$+0BH 0446 JMZ \$+0BH
03AA 03AC 03AF 03B2 03B4 03B7 03BA 03BC 03BC 03BF 03C2 03C4 03C7 03CA	3E 80 32 F5 03 C3 13 00 FE 01 C2 C2 03 3A FB 03 C6 80 23 FB 03 C3 13 00 FE 1A C2 02 03 3A F6 03 C6 80	0436 MVI A,080H 0437 STA 03F5H 0438 JMP STATIN 0439 CPI 01H 0440 JNZ \$+0BH 0441 LDA 03FBH 0442 ADI 080H 0443 STA 03FBH 0444 JMP STATIN 0445 CPI 01AH 0446 JNZ \$+0BH 0447 LDA 03F6H 0448 ADI 080H
03AA 03AC 03AF 03B2 03B4 03B7 03BA 03BC 03BC 03BF 03C2 03C2 03C4 03C7 03CA 03CC	3E 80 32 F5 03 C3 13 00 FE 01 01 C2 C2 03 A FB 03 C6 80 32 7B 03 C3 13 FE 1.4 02 72 C3 13 00 FE FE 1.4 02 02 3A F6 03 34 C2 D2 03 3A S2 F6 03 32	0436 MVI A.080H 0437 STA 03F5H 0438 JMP STATIN 0439 CPI 01H 0440 JNZ \$+0BH 0441 LDA 03FBH 0442 ADI 080H 0443 STA 03FBH 0442 JNZ \$+0BH 0443 STA 03FBH 0445 JNZ \$+0BH 0446 JNZ \$+0BH 0447 LDA 03F6H 0448 ADI 080H
03AA 03AC 03AF 03B2 03B4 03B7 03BA 03B7 03BC 03BF 03C2 03C4 03C7 03CC 03CC 03CC	3E 80 32 F5 03 C3 13 00 FE 01 02 02 C2 C2 03 3A FB 03 C5 B0 32 FB 03 C3 13 00 TE 1A 02 FE 1A 02 02 03 3A F6 03 C6 80 32 F6 03 C6 13 00 72 F6 03 C3 13 00	0436 MVI A,080H 0437 STA 03F5H 0438 JMP STATIN 0439 CPI 01H 0440 JNZ \$+0BH 0441 LDA 03FBH 0442 ADI 080H 0443 STA 03FBH 0442 JMP STATIN 0445 CPI 01AH 0445 CPI 01AH 0446 JNZ \$+0BH 0447 LDA 03F6H 0448 ADI 080H 0449 STA 03F6H 0449 STA 03F6H
03AA 03AC 03AF 03B2 03B4 03B7 03B7 03B7 03BC 03BF 03C2 03C7 03C7 03CA 03CC 03CC 03CC 03CC 03CC 03D2	3E 80 32 F5 03 C3 13 00 FE 01 02 02 C2 22 03 3A FB 03 C3 13 00 FE 1A 02 FE 03 C3 13 00 FE 1A 02 72 03 3A F6 03 66 03 26 60 32 F6 03 C3 13 00 FE 11 11	0436 MVI A,080H 0437 STA 03F5H 0438 JMP STATIN 0439 CPI 01H 0440 JNZ \$+0BH 0441 LDA 03F8H 0442 ADI 080H 0443 STA 03F8H 0444 JMP STATIN 0445 CPI 01AH 0446 JMZ \$+0BH 0447 LDA 03F6H 0447 LDA 03F6H 0448 ADI 080H 0449 STA 03F6H 0450 JMP STATIN 0451 CPI 011H
03AA 03AC 03B2 03B4 03B7 03BA 03BF 03BF 03C2 03C4 03C7 03CA 03CC 03CC 03CC 03CC 03C2 03C2 03C4 03C2 03C2 03C2 03C2 03D2 03D4	3E 80 32 F5 03 32 F5 03 C3 13 00 FE 01 01 C2 22 03 3A FB 03 C6 80 32 3Z FB 03 C3 13 00 FE 1A 02 C2 D2 03 3A F6 03 C6 80 32 32 F6 03 C3 13 00 FE 11 03 C2 12 03	0436 MVI A,080H 0437 STA 03F5H 0438 JMP STATIN 0439 CPI 01H 0440 JNZ \$+0BH 0441 LDA 03FBH 0442 ADI 080H 0442 ADI 080H 0443 STA 03FBH 0444 JMP STATIN 0445 CPI 01AH 0446 JNZ \$+0BH 0447 LDA 03F6H 0448 ADI 080H 0449 STA 03F6H 0449 STA 03F6H 0449 STA 03F6H 0451 CPI 011H 0451 CPI 011H
03AA 03AC 03B2 03B4 03B7 03BA 03BC 03BF 03C2 03C7 03C7 03C7 03CC 03CC 03CC 03CF 03D4 03D7	3E 80 32 F5 03 C3 13 00 FE 01 02 C2 20 33 A FB 03 C3 13 00 FE 03 C3 C3 13 00 FE 14 C2 C2 20 03 SA F6 03 C6 80 32 S2 F6 03 C3 13 00 FE 11 C2 C2 20 33 A F7 03	0436 MVI A,080H 0437 STA 03F5H 0438 JMP STATIN 0439 CPI 01H 0440 JNZ \$+0BH 0441 LDA 03FBH 0442 ADI 080H 0443 STA 03FBH 0444 JNP STATIN 0445 CPI 01AH 0446 JNZ \$+0BH 0447 LDA 03F6H 0447 LDA 03F6H 0448 ADI 080H 0448 ADI 080H 0449 STA 03F6H 0450 JMP STATIN 0451 CPI 011H 0452 JNZ \$+0BH
03AA 03AC 03B2 03B4 03B4 03B7 03BA 03BC 03BF 03C2 03C4 03C7 03CA 03C7 03CA 03C7 03CA 03C7 03CA 03C7 03CA 03C7 03CA 03C7 03D2 03D4	3E 80 32 F5 03 C3 13 00 FE 01 02 02 C2 22 03 34 FB 03 C3 13 00 FE 10 02 02 03 3A FB 03 C3 13 00 FE 14 02 02 03 3A F6 03 C6 80 32 F6 03 C3 13 00 FE 11 02 12 03 3A F6 03 C3 13 00 FE 11 00 FE 11 02 12 03 3A F7 03 C6 80 34 F7 03 C6 80 34 F7 03 C6 60 03 03 F7 03 C6 80 03 C5 80 C3 13 0 F7 13	0436 MVI A,080H 0437 STA 03F5H 0438 JMP STATIN 0439 CPI 01H 0440 JNZ \$+0BH 0441 LDA 03FBH 0442 ADI 080H 0443 STA 03FBH 0444 JMP STATIN 0445 CPI 01AH 0445 JNZ \$+0BH 0446 JNZ \$+0BH 0446 ADI 080H 0448 ADI 080H
03AA 03AC 03B2 03B4 03B4 03BA 03BC 03BC 03C2 03C4 03C2 03C4 03CC 03CA 03CC 03CC 03CD 03D4 03D7 03DA 03DC	3E 80 32 F5 03 32 F5 03 32 F5 03 32 F3 00 FE 01 01 C2 C2 03 3A FB 03 C5 80 32 32 FB 03 C3 13 00 FE 1A 02 C2 D2 03 3A F6 03 C3 13 00 FE 1A 02 C4 03 13 C3 13 00 FC 03 13 C4 03 13 C2 22 03 3A F7 03 C4 20 03 C5 20 23	0436 MVI A,080H 0437 STA 03F5H 0438 JMP STATIN 0439 CPI 01H 0440 JNZ \$+0BH 0441 LDA 03FBH 0442 ADI 080H 0442 ADI 080H 0443 STA 03F6H 0444 JMP STATIN 0445 CPI 01AH 0446 JNZ \$+0BH 0447 LDA 03F6H 0447 ADI 080H 0449 STA 03F6H 0448 ADI 080H 0450 JMP STATIN 0451 CPI 011H 0455 LDA 03F7H
03AA 03AC 03B2 03B4 03B7 03BA 03BC 03BA 03C2 03C2 03C4 03C7 03C7 03C7 03C7 03C7 03C7 03C7 03C7	3E 80 32 F5 03 32 F5 03 C3 13 00 FE 01 C2 C2 C3 13 00 F8 03 C4 03 C4 13 00 FE 04 03 C3 13 00 FE 1A C2 D2 03 3A F6 03 C6 80 C3 27 F6 03 C3 13 00 FE 11 00 FE 11 00 FE 11 00 FE 12 03 3A F7 03 C6 80 32 F7 03 C6 80 32 F7 03 C6 31 00 F2 F1 03 00 F2 F1 00 F2 F1 00 F2 F1 03 C4 F3 00 F2 F1	0436 MVI A,080H 0437 STA 03F5H 0438 JMP STATIN 0439 CPI 01H 0440 JNZ \$+0BH 0441 LDA 03FBH 0442 ADI 080H 0443 STA 03FBH 0444 JNZ \$+0BH 0445 STA 03F6H 0446 JNZ \$+0BH 0446 JNZ \$+0BH 0447 LDA 03F6H 0448 ADI 080H 0449 STA 03F6H 0450 JMP STATIN 0451 CPI 011H 0452 JMZ \$+0BH 0453 LDA 03F7H 0455 STA 03F7H 0455 JMP STATIN
03AA 03AC 03B2 03B4 03B4 03BA 03BC 03BC 03C2 03C4 03C2 03C4 03CC 03CA 03CC 03CC 03CD 03D4 03D7 03DA 03DC	3E 80 32 F5 03 32 F5 03 32 F5 03 32 F3 00 FE 01 01 C2 C2 03 3A FB 03 C5 80 32 32 FB 03 C3 13 00 FE 1A 02 C2 D2 03 3A F6 03 C3 13 00 FE 1A 02 C4 03 13 C3 13 00 FC 03 13 C4 03 13 C2 22 03 3A F7 03 C4 20 03 C5 20 23	0436 MVI A,080H 0437 STA 03F5H 0438 JMP STATIN 0439 CPI 01H 0440 JNZ \$+0BH 0441 LDA 03FBH 0442 ADI 080H 0442 ADI 080H 0443 STA 03F6H 0444 JMP STATIN 0445 CPI 01AH 0446 JNZ \$+0BH 0447 LDA 03F6H 0447 ADI 080H 0449 STA 03F6H 0448 ADI 080H 0450 JMP STATIN 0451 CPI 011H 0455 LDA 03F7H
03AA 03AC 03B2 03B4 03B7 03BA 03BC 03BA 03C2 03C2 03C4 03C7 03C7 03C7 03C7 03C7 03C7 03C7 03C7	3E 80 32 F5 03 32 F5 03 32 F3 00 FE 01 12 C2 20 33 A FB 03 C3 13 00 FE 1A 00 FE 1A 00 FE 1A 00 FE 1A 00 S2 F6 03 C3 13 00 FE 1A 02 C2 12 03 3A F6 03 C3 13 00 FE 2 03 G2 2 03 G3 4 F0 G3 2 F7 G3 2 F7 G3 2 F7 G3 2 F7 G2 E0 03	0436 MVI A,080H 0437 STA 03F5H 0438 JMP STATIN 0439 CPI 01H 0440 JNZ \$+0BH 0441 LDA 03FBH 0442 ADI 080H 0443 STA 03FBH 0444 JNZ \$+0BH 0445 STA 03F6H 0446 JNZ \$+0BH 0446 JNZ \$+0BH 0447 LDA 03F6H 0448 ADI 080H 0449 STA 03F6H 0450 JMP STATIN 0451 CPI 011H 0452 JMZ \$+0BH 0453 LDA 03F7H 0455 STA 03F7H 0455 JMP STATIN
03AA 03AC 03B2 03B4 03B4 03BA 03BC 03BF 03C2 03C7 03C4 03C7 03C7 03C7 03C7 03C6 03C7 03C7 03C7 03C2 03D2 03D2 03D4 03D7 03DA 03DF 03DF 03DF 03DF 03DF	3E 80 32 F5 03 32 F5 03 C3 13 00 FE 01 C2 C2 C2 C2 03 34 FB 03 C3 13 00 FE 14 C2 12 03 C4 C4 C2 D2 03 3A F6 03 C6 80 32 F6 03 C6 13 00 FE 11 C2 C2 03 3A F7 03 C6 80 32 F7 03 C3 13 00 FE 7F 77 03 C3 13 00 FE 7F F7 F6 F7 F6 F6 F6 F6 F6 F6 F6	0436 MVI A,080H 0437 STA 03F5H 0438 JMP STATIN 0439 CPI 01H 0440 JNZ \$+0BH 0441 LDA 03FBH 0442 ADI 080H 0443 STA 03FBH 0442 ADI 080H 0445 CPI 01AH 0446 JNZ \$+0BH 0446 JNZ \$+0BH 0447 LDA 03F6H 0447 LDA 03F6H 0448 ADI 080H 0449 STA 03F6H 0450 JMP STATIN 0451 CPI 011H 0452 JNZ \$+0BH 0455 STA 03F7H 0455 JMP STATIN
03AA 03AC 03B2 03B4 03B4 03B7 03BA 03BC 03BF 03C2 03C7 03C4 03C7 03C4 03C7 03CA 03C7 03C4 03C7 03C2 03D4 03D2 03D4 03D2 03D4 03DC 03D2 03D4 03D2 03D4 03D2 03D4 03D2 03D2 03D4 03D2 03D4 03D2 03D2 03D4 03D2 03D2 03D2 03D2 03D2 03D2 03D2 03D2	3E 80 32 F5 03 32 F5 03 32 F3 00 FE 01 12 C2 20 33 A FB 03 C3 13 00 FE 1A 00 FE 1A 00 FE 1A 00 FE 1A 00 S2 F6 03 C3 13 00 FE 1A 02 C2 12 03 3A F6 03 C3 13 00 FE 2 03 G2 2 03 G3 4 F0 G3 2 F7 G3 2 F7 G3 2 F7 G3 2 F7 G2 E0 03	0436 MVI A.080H 0437 STA 03F5H 0438 JMP STATIN 0439 CPI 01H 0440 JNZ \$+0BH 0441 LDA 03FBH 0442 ADI 080H 0442 ADI 080H 0443 STA 03F6H 0444 JMP STATIN 0445 CPI 01AH 0446 JNZ \$+0BH 0447 LDA 03F6H 0447 LDA 03F6H 0448 ADI 080H 0449 STA 03F6H 0449 STA 03F6H 0450 JMP STATIN 0451 CPI 011H 0452 JNZ \$+0BH 0453 LDA 03F7H 0455 STA 03F7H 0455 STA 03F7H 0455 JNZ \$+6
03AA 03AC 03B2 03B4 03B4 03BC 03BC 03C2 03C2 03C2 03C4 03C7 03CC 03CC 03CC 03CC 03CC 03C7 03C7	3E 80 32 F5 03 32 F5 03 C3 13 00 FE 01 C2 C2 C2 C3 33 00 FE 03 C5 80 32 FB 03 C3 13 00 FE 1A C2 D2 03 3A F6 03 C3 13 00 FE 1A C2 22 03 3A F6 03 C3 13 00 FE 11 C2 22 03 3A F7 03 C4 80 32 F7 03 C4 80 32 F7 03 C3 13 00 FE 7F C2 E0 03 32 F7 03 C3 13 00 FE 7F C2 ED 03 32 F0 03 32 D0 52	0436 MVI A,080H 0437 STA 03F5H 0438 JMP STATIN 0439 CPI 01H 0440 JNZ \$+0BH 0441 LDA 03FBH 0442 ADI 080H 0442 ADI 080H 0443 STA 03FBH 0444 JMP STATIN 0445 CPI 01AH 0446 JNZ \$+0BH 0447 LDA 03F6H 0447 LDA 03F6H 0448 ADI 080H 0449 STA 03F6H 0448 ADI 080H 0449 STA 03F6H 0451 CPI 011H 0452 JNZ \$+0BH 0453 LDA 03F7H 0455 LDA 03F7H 0456 JMP STATIN 0457 CPI 07FH 0458 JNZ \$+6
03AA 03AC 03B2 03B4 03B2 03B4 03BC 03BC 03BC 03BC 03C4 03C7 03C4 03C7 03C4 03C7 03C6 03C7 03C6 03C7 03C6 03C7 03D4 03D7 03D4 03D7 03D4 03D7 03D4 03D7 03D4 03D7 03D4 03D7 03D4 03D7 03D4 03D7 03D4 03D7 03D4 03D7 03D4 03D7 03D4 03D7 03D4 03D7 03D4 03D7 03D4 03D7 03C6 03C7 03C6 03C7 03C7 03C7 03C7 03C7 03C7 03C7 03C7	3E 80 32 F5 03 32 F5 03 C3 13 00 FE 01 C2 C2 C3 13 00 F8 03 C4 10 C2 C2 03 3A FB 03 C3 13 00 FE 1 A C2 D2 03 3A F6 03 C6 80 32 F6 03 C3 13 00 FE 11 C2 E2 03 3A F7 03 C6 80 32 F7 03 C6 80 32 F7 03 C6 80 32 F7 03 C3 13 00 FE FE 7F C2 E1 03 33 03 F7 77 77 77	0436 MVI A,080H 0437 STA 03F5H 0438 JMP STATIN 0439 CPI 01H 0440 JNZ \$+0BH 0441 LDA 03FBH 0442 ADI 080H 0442 ADI 080H 0443 STA 03FBH 0444 JMP STATIN 0445 CPI 01AH 0445 CPI 01AH 0446 JNZ \$+0BH 0447 LDA 03F6H 0447 LDA 03F6H 0447 LDA 03F6H 0448 ADI 080H 0448 ADI 080H 0449 STA 03F6H 0450 JMP STATIN 0451 CPI 011H 0452 JNZ \$+0BH 0453 LDA 03F7H 0455 MV SAF7H 0456 JMP STATIN 0457 CPI 07FH 0458 JNZ \$+6 0459 MVI A,020H

but D is loaded with the appropriate value (hexadecimal 1C) at the next sequential program step.

After D is loaded, D and E are used as a register pair (E = 00). The move cycle moves the memory contents of the position specified by H and L to the accumulator (MOV A,M). This value is then stored in memory at the location indexed by D and E.

Next, D and E, and H and L are incremented, and the value of H is compared with the value in B (first invalid location) to see if the new value of H and L is still a valid screen position. If so, the cycle is repeated. When the comparison of H with B indicates that the new value of H and L is no longer a valid screen position, the entire screen has been transferred.

At this point A is again loaded with the value at hexadecimal location 3F8, the page store select number (0 to 5). This value is incremented and checked to see if it is equal

to 6. If so, the accumulator is loaded with 0 and stored at hexadecimal location 3F8. If not, the value in A is stored at hexadecimal location 3F8 unaltered.

The next time Page Store is entered, the page store select number will indicate that the screen is to be stored at the next memory block higher than the last screen was stored at. However, as described above, if the last screen is stored in page 6 (memory block 6, indicated by a 5 in this location) the program will have reset the location to 0 so that the next screen stored will be stored in page 1.

After the page number value has been determined and stored in hexadecimal location 3F8, H and L are loaded with their original prestore value (from hexadecimal locations 3FA and 3F9), and the value of M at this position is moved to C for use in any subsequent subroutine. Hexadecimal locations 3FA and 3F9 are then loaded with CC00 for subsequent use by page recall. Next, the program jumps back to the status input (STATIN) of the driver program. Hence, no cursor is on the screen after a store. This is a good way to see if you have already stored the present screen. A Page Store blanks the leading cursor.

Page Recall

Page Recall can be entered at six points, depending on which page the operator decides to recall. At each entry point, H and L are loaded with the value of the starting address of the page or block desired to be recalled, and B is loaded with the most significant byte of the first invalid address after this block of memory to be recalled. D and E are loaded with the screen starting location (hexadecimal CC00). Then A is loaded with the value of hexadecimal location 3F8 (the Page Store select value), decremented by 1 and deposited in hexadecimal location 3F8, since later on in the program it will be unavoidably incremented. (Thus a decrement followed by an increment leaves the Page Store select value at its original value.)

With D and E holding screen locations and H and L holding the page in memory locations, moving information indexed by H and L through the accumulator to positions indexed by D and E in effect moves information from the page in memory to the screen. Since the moves are accomplished by the move cycle in the Page Store routine, the program operation now jumps to this cycle, which operates as described in Page Store. The result is that the selected page in memory now appears on the screen.

Notice that, when the move cycle in Page Store is used by Page Store, hexadecimal locations 3FA and 3F9 are used to contain the address of the present leading cursor position of the page being stored. When the move cycle in Page Store is used by Page Recall, these locations contain hexadecimal CC00 to initialize the cursor on the recalled page. Also, as in a Page Store, no leading cursor appears on the screen. Hence, a Page Recall will set the cursor position to the upper left-hand corner of the screen, even though the cursor is not visible, until some other function is executed.

Users who do not have a hard copy output device in their systems may find a way to use the Page Store and Page Recall routines outside the GRAPH program. Running BASIC or even an assembler or editor with only a video terminal means that you often run information off the top of the screen that would be useful for later reference. Resident Page Store and Recall subroutines might help to reduce this problem. If the BASIC input routines, for example, could be modified to incorporate control character checks for Page Store and Recall, these routines would be called to store the existing screen without interfering with the program currently running in BASIC. This approach would be cumbersome (unless universally accepted) because all the higher level programs would have to be modified separately.

Other alternatives might incorporate interrupts to exit from main programs that reside above the 8080's RST addresses, or even some sort of parallel processor that would "preprocess" input data and route it either to special service routines or to the main program.

Repeat

Repeat simply loads hexadecimal location 3F5 with hexadecimal 80 and jumps back to STATIN in the Driver. Hexadecimal location 3F5 is subsequently reset by the program as soon as a second key after CTRL/R is pressed, as explained in the Driver section.

Vertical Write

When the control check subroutine recognizes the code for vertical write, it loads the accumulator with the contents of hexadecimal location 3F7 (which determines

System Clear

When a CTRL/W followed by a Clear is detected in the Control Check Section, a jump is made to INITialize and all system parameters are initialized. The screen is cleared and the cursor is moved to the upper left-hand corner.

System Clear is designed to be accessed by pressing CTRL/W and then Clear, to avoid accidental use. It is, however, occasionally handy to be able to reinitialize the entire program.

Clear Screen and Home Cursor

When only the Clear key is pressed, the program jumps to CLEAR. This clears the screen and returns the cursor to the upper left-hand corner. Memory status words are unchanged.

Home Cursor

When a CTRL/X is detected in the Control Check section, the program jumps to Home, which returns the cursor to the upper left-hand corner but does not affect the screen contents or the memory status words.

Escape

When the escape key (ESC) is pressed, it is detected by the Control Check section and a jump is made to hexadecimal memory address 345 where the program receives instructions for exit from GRAPH (see Program Function and Use).

Addressing and Memory Requirements

In its present assembly, GRAPH resides in hexadecimal memory locations 000 thru 3FFF and is designed to drive a VDM-1 addressed at hexadecimal CC00. VDM-1 status port (to reset scrolling) is addressed at hexadecimal C8.

In addition, six 1 K byte memory sectors are set aside for the STORE and RECALL functions (see table 3).

A keyboard inputs status information to 10 port 00 (data present = bit 6 set) and data to 10 port 01.

A 300 bps cassette of GRAPH in Kansas City, BYTE or Cuter formats with a CUTER header is available for \$5 (cash or money order) from UNB Audio Visual Services, UNB, Fredericton NB CANADA E3B 5A3.

Sector	Hexadecimal Beginning Address	Hexadecimal Locations of Begin Address in GRAPH Program	Hexadecimal End Address Plus One	Hexadecimal Location of End Address in GRAPH Program
1	0800	22F, 249 (08)	0C00	24B (0C)
2	0000	234, 25B (0C)	1000	25D (10)
3	1000	239, 263 (10)	1400	265 (14)
4	1400	23E, 26B (14)	1800	26D (18)
5	1800	243, 273 (18)	1C00	275 (1C)
6	1C00	202, 27B (1C)	2000	270 (20)

if the program is in the vertical write mode). It then adds the value 80 to the accumulator and deposits the result back into 3F7. This has the effect of alternately loading that location with hexadecimal 00 or 80 every time this routine is entered. Thus, one stroke of the appropriate key (CTRL/Q) puts you in the Vertical Write mode, and another stroke takes you out of that mode. Operation then jumps back to STATIN in the Driver.

Cursor (On/Off)

This operation works exactly the same as Vertical Write by alternately loading hexadecimal location 3FB with hexadecimal 00 or 80.

Cursor Write/Don't Write

Cursor write/don't write works exactly like Vertical Write, alternately loading location hexadecimal 3F6 with hexadecimal 00 or 80.

Next Store

When a CTRL/W and a number from 1 to 6 are detected (see Control Check Section). the Next Store routine is entered. This routine is actually only a series of comparisons in the Control Check Section which compare the input character with several ASCII hexadecimal values. For example, after CTRL/W and a numeral 1 are entered from the keyboard, the data input to the computer is hexadecimal 31. In this case a CPI 31 instruction would route the program to instructions that would load status word hexadecimal memory location 3F8 with hexadecimal 00, and when 3F8 is checked by the next STORE operation, it would store page 1 in the first memory sector. Entering a 3 would be detected by a CPI 33, which would load 3F8 with hexadecimal 02 and set up the next STORE operation for page 3.

Table 3: Six 1 K byte memory sectors which are set aside for the STORE and RECALL functions.

Adding a Virtual Tape Loop

Audio Processing with a Microprocessor

Tom O'Haver Dept of Chemistry University of Maryland College Park MD 20742

There is a lot of talk about digital audio processing, but talk is not the same as practical action. As the prices of microprocessor systems and interface devices continue to drop, such applications are sure to become quite common, even among amateurs. This article describes a few of the possibilities of the use of a small low cost microprocessor system for digital processing of audio signals. The effects described involve echo, reverb, fuzz, time delay, phase phlanging, mono-to-enhanced-stereo conversion, and frequency multiplication. These effects could also be quite useful for the experimentally inclined audio enthusiast or music group.

Hardware Requirements

To run the programs given here, you will need a 6502 (or equivalent) processor with from 1 K to 5 K bytes of programmable memory, an 8 bit input port connected to a fast 8 bit analog to digital converter (ADC), and a latched 8 bit output port connected to an 8 bit digital to analog converter (DAC). An additional output port and digital to analog converter are required for stereo applications. The basic hookup for a simple monaural system is shown in figure 1. The signal from the preamp is amplified, low pass filtered, converted to digital by the analog to digital converter, processed in the microcomputer, converted back into analog by the digital to analog converter, and then filtered some more before going to the power amp. The success of such a system in audio processing depends upon its ability to operate at ultrasonic speeds; that is, the rate at which the audio signal is digitized,

processed, and output must (or should) be as far above the upper limit of the audio spectrum as possible. Thus the speed of each of these steps is critical. We'll consider each step individually.

Next to the microcomputer itself, the analog to digital converter is really the most critical component. It must be a fast one; a conversion time of 50 μ s or less is necessary to allow sufficiently high sampling rates. I have been using a Datel Model E8HB1, an 8 bit successive approximation analog to digital converter with a 4 μ s conversion time (available from Datel Systems Inc, 1020G Turnpike St, Building S, Canton MA 02021, for \$85 in unit quantities). I recommend this unit. Its conversion time is probably faster than you will need, but at least you won't have to buy a new one when microsystems get faster (as they certainly will). In addition to speed, the Datel analog to digital converter has two other features you should look for in a converter. First, it is bipolar, which means it is capable of accepting both the positive and the negative excursions of the audio waveform. Otherwise, you would have to add some offset to the incoming signal. (The programs in this article assume offset binary coding.) Second, it clips on overload rather than wrapping around. That is, if the input audio signal exceeds the dynamic range of the analog to digital converter, the digital output simply stops at full scale rather than wrapping around or folding back to zero. The reason this is a useful feature is the fact that an audio signal contains many peaks and transients which greatly exceed the average signal amplitude. With only an 8 bit system, there is really no way to keep these transients from exceeding the range of the converter, at least occasionally; if you try to prevent it by adjusting the average amplitude to a very low level, you'll get too much quantization noise. Clipping the peaks may offend the audio purist, but I'll guarantee you that it sounds a lot better than wrapping around. Of course, a better solution would be to use 12 bit converters and a 12 or 16 bit (or faster 8 bit) computer. Sufficiently fast 12 bit analog to digital converters are available for about \$150, and 12 bit digital to analog converters are typically about \$30. But without a 12 or 16 bit processor, all processing would have to be done in double precision, which might slow things down too much (unless you have a 4 MHz 6502, which I do not). Anyway, an 8 bit converter which clips is good enough for the time being.

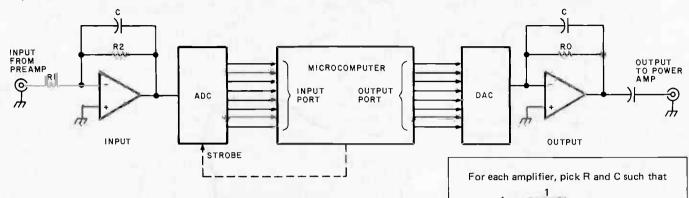
Selection of a digital to analog converter is much easier, since several fast, low cost 8 bit units are available. The digital to analog converter needn't be bipolar, since a DC blocking capacitor can be added easily. The Hybrid Systems 371-8 at \$10 is a good choice, as is the Motorola MC 1408L8 at about \$5. I've used both successfully. The Hybrid Systems unit is more convenient because it has a built-in reference supply, while you will have to supply an external (2 V) reference for the Motorola unit. This must be very well filtered but not necessarily well regulated for audio applications. (An advantage of the Motorola units is that they can be used as multiplying digital to analog converters. If you drive the reference input of one converter from the output of another converter, then the output of the first converter will be the product of the digital inputs to the two converters. This allows you to obtain automatic level control, compression, expansion, fading, and amplitude modulation effects without relying on much slower software multiplication routines and without getting into trouble with quantization noise.)

As for the processor itself, almost any 6502 system should do with the examples I've included in this article: KIM-1, Jolt, Ebka, OSI, PAIA, Apple-II, PET 2001, etc. I've used both the Ebka and the OSI systems with good results. OSI has a particularly convenient analog IO board (Model 430) which can be populated with two MC1408L8 8 bit digital to analog converters, an 8 bit analog to digital converter, and their associated latches and address decoding logic. The OSI Model 430 analog to digital converter circuit is of the synchronous tracking (updown counter) type. Be warned, however, that this analog to digital converter wraps around on overrange. It also requires some individual tweaking of component values to get it to work. If you want to use the OSI 430 board, I strongly recommend that you replace their analog to digital circuit with a better one, such as the Datel E8HB1. Other than that, the OSI board is just fine.

One very important concept which you must understand is the relation between sample rate, aliasing, and low pass filtering. If you don't understand these terms and their significance, then before you go on you should read the article by Hal Chamberlin on page 62 of the September 1977 issue of BYTE. For the programs presented in this article, the sampling rate will fall between 20 and 40 kHz with a 1 MHz processor clock frequency, assuming you are using a sufficiently fast analog to digital converter (less than 50 μ s sampling time). To control aliasing, you have to roll off the high frequency response of the input signal to the analog to digital converter at a frequency no higher than about 1/4 of the sampling frequency, ie: about 5 kHz for a 20 kHz sampling rate. This may not sound much like "hi-fi," but actually it sounds better than you might think. For better highs, you need faster processing and maybe a faster input converter. The 6502 is pretty good in this respect; it's available in versions at least up to 4 MHz. This would give you a sampling rate of 80 to 160 kHz for the programs given here and would extend the highs to the 20 to 40 kHz range. Now, *that's* a high fidelity computer!

The sampling rate therefore determines the frequency at which the response of the system must be rolled off (by means of appropriate low pass filters) in order to reduce aliasing to a tolerable level. In the simple circuit of figure 1, the only roll off is that provided by the capacitors in the feedback loops of the two op amps. Although this circuit is satisfactory for experimental purposes, the cutoff rate of the high frequency rolloff is not sharp enough for first class results. If you're really serious, you'll want more sophisticated, sharp cutoff filters. Hal Chamberlin gives the circuit of an excellent filter in his article in September 1977 BYTE, mentioned previously. The unpopulated printed circuit board, as well as an assembled and tested unit, is available from Hal. The cutoff frequency of this filter is 3 kHz, probably too low if you have a reasonably fast processor, so you might want to modify it or roll your own based on the designs in Don Lancaster's Active Filter Cookbook or other reference sources. Only one sharp cut filter is needed, between the preamplifier and the input analog to digital converter, to reduce aliasing. The filter on the output, between the digital to analog converter and the power

Figure 1: The system design of an audio processing test bed requires two simple peripheral devices and a computer. The input device is an analog to digital converter (ADC in this diagram) preceded by a filter. The output device is a digital to analog converter (DAC in this diagram) driving another filter. Source material from (for example) a broadcast program is input through the ADC, processed in real time by the program in the computer, then output in real time to the DAC where it (for example) goes to your audio power amplifier and speaker system. The program in the constraints of real time will allow, given the speed of the computer.



amplifier, needn't have as sharp a cutoff, but it should have the same cutoff frequency as the input filter. For the simple filters in figure 1, the cutoff frequency is equal to $1/2\pi$ RC, where R and C are the values of the feedback resistor and capacitor, respectively.

One last thing to consider about the hardware is the level (amplitude) of the audio signal. In order to avoid excessive quantization noise, the input signal must be amplified enough to utilize the whole dynamic range of the input analog to digital converter. In figure 1, the first op amp provides gain in addition to filtering. The gain of this amplifier, which is equal to R_2/R_1 , will have to be adjusted for your particular system. Given choices of R and C for filter cutoff, R_1 can be chosen given a desired gain level. For example, if your preamp provides a maximum output signal of 0.2 or 1 V peakto-peak, and your input converter has an input voltage range of ±5 V (10 V peak-topeak), then a gain of 10 V/1 V = 10 is appropriate. Also, the maximum output signal of the digital to analog converter must not be allowed to overload the power amplifier. This will dictate the selection of the feedback resistor R_{Ω} of the output op amp in figure 1; the output voltage is directly proportional to the value of this resistor.

Software Considerations

So what about the software? First, let's see how to get data in from the input converter and out to the output converter without any processing at all. If your analog to digital conversion device (which I reference symbolically as CONV) is connected to an input port whose address is F800, then to load one sample of the audio signal into the accumulator (A) register of a 6502 requires one instruction, thus:

 f_{c} is cutoff frequency (kHz)

(27 BC)

R is kilohms

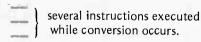
C is microfarads

LDA CONV

where

This is all you need if you're using a tracking converter such as that on the OSI board, but if you're using a strobed converter, you'll have to give the converter a strobe pulse first, allow it time to convert, then load the A register. The fastest way to do this is to assign the input conversion strobe to an unused address, decode that address, and use the address select line (address "strobe," as it is sometimes called) as the pulse which strobes the converter. I have used the latter approach for my strobed analog to digital converter and have (arbitrarily) assigned address EC00 (which I call STROBE symbolically) to the address strobe. With this arrangement the converter is strobed by any instruction which references that address; for example an STA as shown here:

STA STROBE



LDA CONV

The above routine strobes the converter and then loads the data into the A register. The dashes represent intervening instructions which take up enough time to allow the analog to digital converter to complete its conversion. This will always be a useful code, rather than just no operation instructions (NOPs) or a wait loop. Conversion times of commercial analog to digital converters vary all over the place. As I mentioned before, for audio processing you'll need a fast one which converts in a time of $50 \ \mu s$ or better. Just make sure there are enough instructions between referencing STROBE and the loading from CONV to give the input converter time to convert.

To output one sample to the digital to analog converter (called DAC symbolically) is quite simple. For example, if the converter is connected to an output port whose address is F900, then all I have to do is store the sample:

8D 00 F9 STA DAC

To test the proper operation of the input and output converters we can write a "straight wire" program which simply transfers the data from the input to the output without change. Listing 1 shows 6502 position independent code for such a program.

Note that the input conversion strobe instruction is placed right after the load CONV instruction. This may seem backwards but it gives the analog to digital converter a total of seven machine cycles (an STA and a IMP) to convert before it will load into A. On a 1 MHz machine, this means the conversion time could be as long as 7 μ s. If your converter is slower than this, put some NOP instructions or a wait loop right before the CLC instruction. The other programs in this article execute much more code between strobing and loading the input analog to digital converter and will usually allow you to get by with no additional instructions intended specifically to slow down execution.

The program of listing 1 is good for testing out the hookup to your audio system. The sound quality of music played "through your computer" this way may be better than you would expect, considering that the audio waveforms are being sliced up into discrete samples, converted into binary numbers, and then converted back into an analog audio waveform!

So what kind of audio processing can you do? I'll resist the temptation to say that the applications are limited only by your imagination. They are not. They are limited by your programming skill, your processor speed, and your system's programmable memory capacity. You can never have too much of these. I'll not claim to have even scratched the surface of potential applications in this article. I'll just tell you about a

AD	00	F8	START LDA CONV	
8D	00	EC	STA STROBE	
8D	00	F9	STA DAC	
18			CLC	
90	F4		BCC START	


get new data from converter strobe input conversion output to DAC unconditional branch to START

Listing 1: A 6502 "straight wire" program loop. In order to simply listen to the input data on the output channel without any processing, we must enter a tight machine coded loop which reads the input converter, then stores the input data into the output converter. This 6502 program assumes an input digital to analog converter at address space location F800 (CONV), an input conversion strobe which occurs on reference to address space location EC00 (STROBE) and an output digital to analog converter at location F900 in address space (DAC). These same assumptions about 10 apply to listings 2 thru 6 as well. With hardware like figure 1, try running this program using an audio signal from your favorite record album. The results will probably be of higher quality than you might have expected.

few things I've done, mostly because they were easy to program. If you don't come up with better ideas than these I'll be disappointed.

Waveform Modification

A very easy class of audio processing functions are those which are intended to distort the audio waveform. Believe it or not, distortion is actually considered desirable by musicians in some cases for obtain-





File 3

Black-on-white, 9 3/4H by 12 3/4W reproductions of computer generated designs. See Jan 78 Byte or phone or write for a brochure. Set of 12 \$20.00; singles \$2.00 each Minimum order 2 prints. Orders less then \$10.00 and all orders from outside continental U.S add \$2.00 postage and handling. Payment must be in U.S dollars. California residents add 6% sales tax. Send check or money order to

> Leland C Sheppard PO Box 60051, Dept B Sunnyvale, California 94086

Also available at selected retail outlets.

© LCS, 1978

AE	00	F8	START LDX CONV
8D	00	EC	STA STROBE
BD	00	03	LDA TABLE, X
8D	00	F9	STA DAC
18			CLC
90	F1		BCC START

Put converter data into x register Strobe converter. Look up xth byte of TABLE Output to DAC Repeat

Listing 2: Waveform modification. This 6502 program, obtained by modifying the program of listing 1 slightly, uses the input sample from the analog to digital converter (value 0 to 255) to look up the output sample in a "transfer function" table located at 0300 in memory and referenced with the name TABLE. The key to what the distorted output sounds like relative to the input is the data stored in TABLE (see text and figure 2).

> ing special effects (such as "fuzz") with electric guitars and other electronic instruments. The computer can perform a rather elegant general purpose distortion function by utilizing a stored transfer function as illustrated in the program of listing 2.

> To use this algorithm, you must set up a table in memory (on page 03 in this example) which serves as the *transfer function*. Each sample of the input waveform obtained from the input converter is used as an index to look up a corresponding byte in the table, which is then used as the output value. In this example the table is just 256 bytes long and is indexed by the 6502 processor's X register. Depending upon what we store in the table we can get any kind of distortion effect we want. A trivial case would be to use a straight line function, ie: put 00 in 0300, 01 in 0301, 02 in

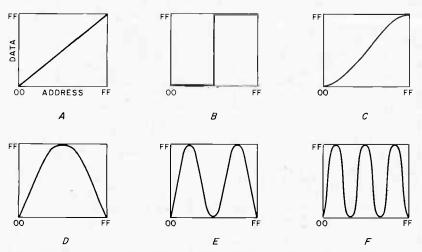


Figure 2: Examples of transfer functions for use with the waveform modification technique of listing 2. These curves are produced by plotting the data at an address versus the address within the table, with both values having a range of 00 to FF hexadecimal (eight bits worth). (A) is the simple linear transfer function. (B) is a transfer function which is equivalent to a saturated clipping amplifier: it puts out a square wave. (C) represents a slight distortion of the linear response of (A). (D) is a transfer function which effectively doubles the frequency of the input waveform, while (E) quadruples the input frequency and (F) multiplies the frequency by a factor of 8 (ie: three octaves higher).

0302...and FF in 03FF as shown in figure 2a. This would yield no effect at all; the output would be identical to the input as was the case with the program of listing 1. But if we use anything other than a straight line, we'll get distortion. Several possibilities are shown in figure 2. Figure 2b would give a square wave output while 2c would yield a somewhat less strongly distorted output. With the function shown in figure 2d, we would get a frequency doubling effect; that is, if the input were a sine wave of one frequency, the output would be an approximate sine wave of twice that frequency (one octave higher). With figure 2e, we'd get an output two octaves higher. This can be extended even further with the appropriate transfer function (eg: figure 2f). The effect on the sound of an electric guitar is quite remarkable, particularly as the frequency multiplication factor is a function of the amplitude of the input signal and changes at the input decays.

Quite apart from its potential uses in music recording or performance, the above technique is a neat way to teach (or learn) about the effect of transfer characteristic nonlinearity on audio distortion. Just put in the characteristic under consideration and listen to the effect it has on the audio.

Time Delay, Phase Shift and Reverb Effects

If we store digitized audio in an array in programmable memory, and read it out to the digital to analog converter at a later time, we have a time delay effect which can be used for phase shift and reverb. The maximum time delay you can achieve depends on the sampling rate and the amount of available memory; but even with only 256 bytes you can get some pretty good phase shift and phase "phlanging" effects. With 4 K bytes you can get a good reverb.

The essential programming technique behind all of these effects is quite simple: output a byte from the data buffer to the digital to analog converter; input a new sample from the analog to digital converter and put it in the same location in the data buffer as the byte just output; increment the pointer modulo the length of the buffer and repeat. (Thus, when you get to the end of the data buffer you reset the pointer to the beginning and continue.) By scaling and adding the new data from the input converter to the old data from the data buffer, we can generate a range of effects depending on the length of the time delay.

The routine of listing 3 adds the audio signal to a slightly delayed version of itself and outputs the scaled sum to the digital to analog converter. In this routine, page 03

serves as the data buffer and x as the pointer. The pointer is initialized to DELAY, decremented until it gets to zero, and then reset to DELAY. This results in a sort of circular data buffer which acts as a first in last out shift register. The new and old (delayed) data are added and sent to the output converter. (Note that to prevent overflow, the data are divided by two before adding.) The time delay, determined by DELAY, can be adjusted from 1 to 225 samples. Such short delays do not result in a perceptible echo. The effect is rather that of a "comb filter" with multiple peaks and dips distributed throughout the audio spectrum. This is due to the fact that there will be a cancellation at every frequency whose period is an integral multiple of twice the time delay and a reinforcement at every frequency whose period is an integral multiple of the time delay. This rearranges the amplitude and phase relationships of the harmonics of music and speech and has a quite noticeable effect on the sound, variously described as a "resonant" or "twangy" effect. (If you have a hum problem in your audio setup, you might try to find the value of DELAY which puts a dip right at the hum frequency.)

The above idea can be extended and the effect made much stronger by causing DELAY to change continuously in real time. This would cause the peaks and dips to sweep through the audio spectrum. This effect is called "phase phlanging" by some people. An easy way to do it (not necessarily the best way, however) is shown in listing 4. This is the same as the previous program except that the DEC DELAY instruction has been added to reset the buffer pointer to a different value each cycle through the buffer. The effect of this routine on voice and music is quite dramatic. With speech and solo singing it gives a kind of voice doubling effect, as if two people were speaking or singing in synchronization. It makes a 6 string guitar sound reminiscent of a 12 string guitar. A concert piano comes out distinctly like a questionably tuned honky tonk piano. The effect on organ music is unreal and unpleasant. If you play the guitar and sing, or think you do, try processing a tape recording of yourself this way. It will sound better, or at least different (which in my case is the same thing).

If you have two output ports and two digital to analog converters, you can generate two channels of audio output. For example, you can convert a monaural source to "pseudostereo" with a further

A6	10		RESET LDX DELAY
BD	00	03	NEXT LDA BUFFER, X
4A			LSR A
85	11		STA TEMP
AD	00	F8	LDA CONV
8D	00	EC	STA STROBE
9D	00	03	STA BUFFER, X
4A			LSR A
18			CLC
65	11		ADC TEMP
8D	00	F9	STA DAC
CA			DEX
D0	EF		BNE NEXT
18			CLC
90	E2		BCC RESET

initialize pointer to buffer length get oldest data divide by 2 keep get new data (strobe converter) replace old data with new divide by 2

output to DAC advance the buffer pointer and repeat

Listing 3: Time delays are possible with a buffer. Using the memory located at hexadecimal 300 to 3FF as a 256 byte delay buffer, a number of interesting effects can be achieved. This program supports a delay of up to 255 inner loop periods, too short to be perceptible as a delay per se, but it does transform signals by adding the delayed sample's points to the new input samples, producing an interesting filtered result. The delay buffer length is set by the value loaded into the X index register from location DELAY in the first instruction of the program. As in all the examples of this article, this 6502 program is position independent and can be loaded at any arbitrary place in memory address space which contains programmable memory not conflicting with IO or data storage locations.

A6 BD	10 00	03	RESET LDX DELAY LDA BUFFER, X
4A	00	03	LSR A
85	11		STA TEMP
AD	00	F8	LDA CONV
8D	00	EC	STA STROBE
9D	00	03	STA BUFFER, X
4 A			LSR A
18			CLC
65	11		ADC TEMP
8D	00	F9	STA DAC
CA			DEX
D0	E7		BNE NEXT
C6	10		DEC DELAY
18	-		CLC
90	E0		BCC RESET

Listing 4: Modifying the processing done by the delay program of listing 3 to sweep the time delay value results in this "phase phlanging" program. The difference between this program and that of listing 3 is the DEC instruction which changes the value of the delay parameter DELAY each time it is reloaded. The effects must be heard to be believed.

A6 10 BD 00 8D 00 AD 00 8D 00 9D 00 CA D0 E1 C6 10 18 90 E4) 03) EF) F8) EC) 03) F9	RESET LDX NEXT LDA BUFFER, X STA DAC2 LDA CONV STA STROBE STA BUFFER, X STA DAC 1 DEX BNE NEXT DEC DELAY CLC BCC RESET	delayed sound to one channel
---	--	---	------------------------------

Listing 5: Modifying the program of listing 4 to turn it into a pseudostereo processor. Here, the delayed data is sent to a second channel, with the amount of delay swept as it was with the phase phlanger approach. But instead of adding the two channels together, they are kept separate and sent to the left and right stereo speakers.

modification of the program in listing 3 (see listing 5).

In this example the additional DAC is connected to an output port whose address is EF00. Instead of being added together, the direct and delayed signals are simply sent to the two different channels. The result is a sort of stereo phase phlanging effect which sounds much like a "rechanneled for stereo" disk recording. Try this through stereo headphones. So now you can have a stereo electric guitar. Would anyone like to extend it to quadraphonic?

If you have at least 4 K bytes of memory available in your system for your buffer, then you can obtain echo and reverberation effects quite readily. The idea is basically the same as the phase shifter routines just

AUDIO REVERB SIMULATION

LABELS

F800 EC00	CONV STROBE	Address of 8 bit analog to digital converter Converter strobe line
F900	DAC	Address of 8 bit digital to analog converter
0009	FIRST	Lowest page number in data buffer
0010	LAST	1 + highest page number in data buffer
00A0	PNTRL	Low half of data buffer pointer
00A1	PNTRH	High half of data buffer pointer
0011	TEMP	Temporary storage

PROGRAM CODE

A0	00			LDY #0	Set pointer to zeroth byte of page "FIRST".
A9	00			LDA #0	
85	A0			STA PNTRL	
A5	09		RESET	LDA FIRST	
85	Al			STA PNTRH	
8D	00	EC	NEXT	STA STROBE	Strobe converter.
Bl	AO	-0		LDA (PNTR), Y	Get oldest byte.
4A				LSR A	Divide by 2.
85	11			STA TEMP	Save.
AD		F8		LDA CONV	Get new byte.
4A		••		LSR A	Divide by 2.
18				CLC	Add to oldest byte, and return to
10				CHC	data buffer.
65	11			ADC TEMP	data builet.
91	ÂÔ			STA (PNTR), Y	
8D	00	F9		STA DAC	Output.
C8	00	1.2		INY	
D0	E9			BNE NEXT	Go to next point.
DU	E9			DNE NEXI	Increment pointer (double precision).
E6	A1			INC PNTRH	precision).
A5	10			LDA LAST	When end of data buffer is reached.
115	10			LDA PASI	reset pointer to FIRST and
					continue.
C5	A1			CMP PNTRH	continue.
DO	EO			BNE NEXT	
18	•			CLC	
<u>90</u>	DA			BCC RESET	
	2				

Listing 6: The use of large amounts of memory can lead to interesting effects, for example this reverberation program. Here a 4 K byte buffer from address space locations 2000 to 2FFF is used to store delayed samples obtained from the input converter at location CONV. This code for the 6502 processor is position independent, provided it is not loaded in the same region as the delay buffer, the page zero constants, or the IO device addresses.

discussed, except that a much larger data buffer is used. Here we can use the indirect form of the LDA and STA instruction, and we maintain a 16 bit pointer in page zero (unlike the 6800, the 6502 has only 8 bit index registers). The routine of listing 6 yields a reverberation time which is adjustable up to about 0.5 seconds. The data buffer is assumed to be the 4 K byte block from addresses 2000 to 2FFF. On each cycle through the buffer, the old data is divided by two, added to the new data output, and returned to the buffer. Thus, the old signals (ie: the echo) die off by a factor of two each time they are heard. You can hear about five or six echos before they drop below audibility.

If START is set to 20, using the whole 4 K buffer, the effect is something like that of a large hall or perhaps an old railroad terminal. The difference is that the computer produces a clear, clean echo at very precisely timed intervals and with a precisely controlled decay rate. Compare this with either a natural reverberation situation or a mechanical unit: the result is a more mechanical sound, much like a tape loop reverb device, without the false resonances of a spring type device. The advantage over a tape loop device is, of course, that it will never wear out or get out of alignment.

Several useful modifications of this program can be made. For example, you could utilize a second digital to analog output and a stereophonic sound system to achieve spacial separation between the direct and "reflected" sound. You could then apply some filtering to the reflected sound channel to simulate selective absorption by the room furnishings. You could also improve the realism of this effect by writing the routine to provide more than one delay time, for example by maintaining two or more buffer pointers which would allow the incoming data to be added to several points in the data buffer. You'll need a fast processor to keep the sampling frequency up, however. Finally, by simply dropping the LSR and ADC instructions in the program of listing 6, you can get a simple time delay effect; say a word and it is repeated immediately. Great for language study; listen to and critique your pronunciation without wearing out your tape recorder. Or if you have lots of memory (at least 32 K), you can get delays long enough to allow you to sing a round with yourself! I won't comment on the frightening social significance of this.

GLOSSARY

Analog to digital converter (often abbreviated ADC): Integrated circuit or hybrid module which converts an analog voltage into a parallel digital number, usually in a binary or binary coded decimal format; characterized principally by the number of bits of parallel binary output (the more the better) and the conversion time (the shorter the better). Most commercially available analog to digital converters have from six to 14 bits, convert in 0.5 μ s to 200 ms, and cost from \$12 to \$300 each.

Address decoding: Logic circuitry present in all microcomputer systems which looks for certain addresses on the address bus and outputs a pulse (address strobe) whenever those addresses occur. Used to select individual IO ports, sections of memory, and devices tied to the data bus.

Address strobe: A pulse or logic level generated by the address decode logic in response to the occurrence of a particular address or a range of addresses in a microcomputer.

Aliasing: An instrumental artifact, caused by sampling a periodic waveform less than twice per period, which results in an apparent reduction in the frequency of the waveform. (The effect is quite analogous to the use of a stroboscope to "slow down" the action of periodic mechanical motion.) In audio processing, aliasing sounds like a gross distortion.

Conversion time: The time it takes an analog to digital converter to convert an analog voltage to a binary number. Specifically, it is defined as the time between the strobe pulse and the instant that the digital output is valid.

Cut off frequency: The frequency at which a low or high pass filter *begins* to cut off a signal (which means to reduce its amplitude).

Cut off rate: Also called attenuation rate. The rate at which the response of a low or high pass filter increases attenuation as you go to higher or lower frequencies. The response of a simple single section low pass RC filter drops off only at the rate of a factor of two for every factor of two increase in frequency (called -6 dB per octave in engineering jargon). More sophisticated "active" filters employing operational amplifiers can have much faster cut off rates. These have the advantage of extending the high frequency response as far as possible while still reducing aliasing to an acceptable level.

Digital to analog converter (frequently abbreviated DAC): An integrated circuit or hybrid module which converts a parallel binary or binary coded decimal number to an analog voltage or current proportional to the number. Commercially available digital to analog converters have resolutions from eight to 16 bits and cost from \$5 to \$100.

Data buffer: A section of programmable memory used to store data, usually temporarily.

Fuzz: A kind of distortion occasionally used by electric guitarists for special effect.

Offset binary coding: An arrangement for operation of a bipolar analog to digital converter in which a zero input voltage corresponds to a midscale digital output. For an 8 bit converter with a ± 5 V input range, an input of 0 V would be converted to hexadecimal 80, -5 V to hexadecimal 00, and ± 4.96 V to hexadecimal FF. (This differs from two's complement coding.) Peak-to-peak: The voltage difference between the average positive excursion and the average negative excursion of an AC signal.

Phase shift: A (usually small) time delay between two similar periodic waveforms.

Phlanging: An audio effect originally produced by playing duplicate tape or disk recordings in almost, but not quite exact, synchronization.

Quantization noise: The noise caused by the conversion of a smooth, continuous analog waveform into a "stair step" approximation in the process of digitization. It adds a "hiss" to audio signals, technically called "white noise." Like any other type of hiss, it can only be partially removed by filtering. The smaller the steps, the less the noise. Thus an 8 bit digitization, yielding 256 discrete steps or "quantization levels," results in a slightly noticeable quantization noise, but in a 12 bit conversion (4096 steps), the effect is quite negligible.

Sample rate: The rate at which the signal waveform is digitized. The larger the number of samples per period of the waveform, the closer the digitized waveform will be to the original analog waveform. The sample rate must be at *least* twice the highest frequency to be digitized in order to prevent aliasing. In this article, the sampling rates are determined by the execution times of the inner loops of the programs.

Strobe: In general, a pulse used for time synchronization of some event. In the context of an analog to digital converter, the term refers to the "start conversion" pulse applied to the converter to initiate the conversion process. In this article, the input conversion strobe is supplied by the microcomputer under software control.

Successive approximation: A popular type of analog to digital converter. Most fast converters are of this type. It performs the conversion bit by bit, starting with the most significant bit and progressing to the least significant bit. Although generally fine for audio processing applications, this type of converter can exhibit nonlinearity (and therefore distortion) if the input signal changes appreciably during conversion. To prevent this, a sample-andhold circuit can be used ahead of the converter, or, as in this article, one can reduce the problem to insignificance by using a converter with a conversion time much less than the period of the highest frequency passed by the input low pass filter.

Tracking analog to digital converter: A low cost type of converter which uses an up-down binary counter to track or follow the analog input. Its advantage is that it requires no strobe pulse, as its output is always trying to keep up with the output. This type is often implemented in software when conversion time is not particularly important.

Transfer function (or characteristic): The functional relationship between the output and the input of a device.

Wrap around: What happens to your car's mileage indicator after you've driven 99999.9 miles. It "wraps around" to 00000.0. The same thing occurs in electronic counters; in an 8 bit device, the next count after hexadecimal FF wraps it around to 00. Some analog to digital converters do this when the input voltage exceeds full scale. It must be prevented in audio processing.

Visit to an OEM Supplier

A Look at Shugart's New Fixed Disk Drive

Chris Morgan, Senior Editor




Photo 1: One of the high speed conveyors at Shugart Associates' Sunnyvale CA plant. Metal arms swing out to capture plastic bins of parts. 600 to 800 floppy disk drives and 300 to 400 minifloppy drives are turned out every day at the plant.

OEM can be a confusing term for people new to the personal computing field. It means "Original Equipment Manufacturer" --that is, a company which uses parts and equipment of *other* manufacturers in order to produce end user equipment for sale to the public.

Recently I had the opportunity to visit an OEM supplier whose name is well-known to the personal computing field: Shugart Associates. Shugart manufactures the floppy and minifloppy disk drives that go into equipment sold by North Star, Apple, PolyMorphics, Smoke Signal Broadcasting, Radio Shack, and many more. They also supply companies that manufacture large computer systems. All told, they claim to manufacture over three quarters of the floppy disk drives on the market, and two thirds of the minifloppies.

Upon entering their brand new 150,000 square foot facilities in Sunnyvale CA, I immediately noticed that the flow of production parts was controlled by an impressive array of high speed conveyor belts (see photo 1). Their workforce of over 700 people turns out 600 to 800 standard floppy drives and 300 to 400 minifloppy drives every day.

The most interesting feature of the tour, however, was getting a glimpse of the new Shugart SA4000 fixed disk drive—a unit that may have a major impact on the personal computer market a year or so from now. The SA4000 (see photos 2 and 3) is available in 14.5 and 29 megabyte (unformatted) capacities with an optional 144 K bytes of additional head-per-track storage. Winchester heads (named after IBM's "Winchester" disk technology) are used in the 35 pound (16 kg) unit, which is designed to fit in a 19 inch (48 cm) rack. But price is the most significant feature: the 14.5 megabyte

Photo 2: Prototype of the SA4000 fixed disk.



unit is \$2550, and the 29 megabyte unit is \$3500, both quantity one; prices for quantity 100 are \$1450 and \$2000, respectively.

The same voltage requirements are used for both the SA4000 drives and the Shugart standard size IBM compatible floppy drives, so the same power supply can be used for both types of drives in a system. In addition, the SA4600 intelligent controller (or equivalent) can be used to control up to four floppy disk drives and four SA4000 fixed disk drives with the same controller board. The new fixed disk drive has an interface similar to that of the standard Shugart SA800 and SA850 floppy drives, but it employs a higher transfer rate. The drive includes a data separator and encoder providing normalized NRZ read and write data.

Data on each disk surface is read by two read and write heads, each of which accesses 202 tracks. The drive is available in two basic configurations: one disk with four read

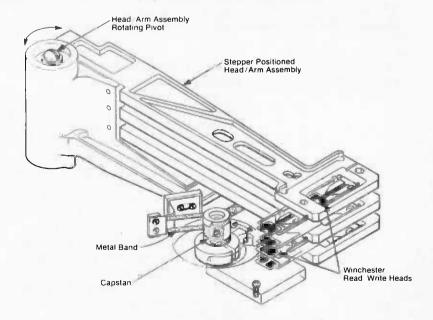


Figure 1: The Shugart SA4000 fixed disk head actuator assembly. A novel coiled-metal band driven by a stepper motor is used to position the head assembly. Graphics courtesy Shugart Associates.




Photo 3: Shugart SA4000 fixed disk drive (left) next to standard SA800 floppy disk drive.

and write heads, or two disks with eight read and write heads.

A separate read and write head mounted to the base casting reads a prerecorded track which provides the master clock for the drive as well as the clock for write clock generation. The optional fixed heads are mounted on an assembly which is mounted directly on the base casting. Delivery is currently four months from receipt of order from Shugart Associates, 415 Oakmead Pky, Sunnyvale CA 94086, (408) 733-0100.

Since the SA4000 disk is permanent, users will need some form of off line storage to keep back-up copies of vital files in practical systems: a double density full size floppy disk drive seems to be the most logical choice.

We should soon see the era of the 14.5 megabyte mass storage system *built into* a high end personal computer which sits on

top of a desk. The typical box might include:

SA4000 disk main filing system

SA800 removable media filing system (optional)

16 K bytes read only memory systems software

48 K bytes volatile program store

Any third generation processor (9900, Z8000, 8086, 6809, etc)

Video display (graphics plus full ASCII text capability)

Keyboard

Machine independent PASCAL systems software

Externally, this would look fairly conventional, but buried inside might be the SA4000 as a permanent on line nonvolatile memory resource.



YOUR

What's New?


PERIPHERALS

Adapter Doubles DECwriter Speed



A new adapter, the Accelewriter, adapts any LA36 DECwriter to operate at 600 bps, converting the standard 110, 150 or 300 bps DECwriter to

Analog Interface Board



A multifunction analog interface board, offered as a kit or fully assembled, has been introduced by Vector

220, 300 or 600 bps. The Accelewriter changes the internal timing of the DECwriter and causes it to print at 60 characters per second. Installation involves removal of two integrated circuits from the logic board of the DECwriter. These are replaced with low profile IC sockets. The Accelewriter is then installed in the board in place of the two original ICs, and the logic board is reinstalled in the DECwriter. The DECwriter can be reconverted to its original electronic configuration by unplugging the adapter and installing ICs of the original types in the sockets. Price is \$95 from Larks Electronics and Data, POB 22, Skokie IL 60077.

Circle 641 on inquiry card.

Graphic Inc, 790 Hampshire Rd, A and B, Westlake Village CA 91361. According to the firm, board design permits interfacing with potentiometers, joysticks, or voltage sources. An 8 bit digital port with latch strobe can be used as a keyboard input port. Tone pulse generators can also be used to produce sounds for games or keyboard audio feedback. Additional features include four analog to digital inputs, MWRITE logic, and a power on jump feature for computers lacking front panel. Price is \$75 in kit form, \$115 assembled.


Circle 642 on inquiry card.

New Interface Module from Creative Micro Systems

The 9650 is an asynchronous serial interface module specifically designed for compatibility with the Motorola 6800 processor bus. It is pin and outline compatible with the Motorola EXORciser and Micromodules and with the MED6800D2 Evaluation Kit. It features full address decoding and fully buffered data, address and control lines. This module utilizes eight MC6850 Asynchronous Communications Interface Adapters with full RS-232C signal conditioning. An on board bit rate generator simultaneously provides 14 standard rates that can be individually strapped to each ACIA.

The 9650 occupies 16 consecutive memory addresses. The lowest eight of these access the eight control and status registers and the next eight access the transmit and receive data registers. This map arrangement allows optimum use of indexed addressing in IO intensive systems and permits the use of a very tight interrupt polling loop.

The standard configuration of the 9650 is fully populated to eight channels. The price is \$395 in single Serial IO for the Apple II



Electronic Systems has announced a serial IO board for the Apple II computer. The board comes with software for input and output to and from a Teletype or other serial device via an RS-232 interface.

Features include switch selectable parity, selectable number of stop bits, and jumper selectable address. Data rates can be as high as 30,000 bps.

The board is available assembled and tested for \$62. The complete kit is \$42, and the board only is \$15. Contact Electronic Systems, POB 9641, San Jose CA 95157, (408) 374-5984. Circle 644 on inquiry card.

Altair (S-100) Bus Interface Board for PET 100


HUH Electronic Music Productions, POB 259, Fairfax CA 93930, has announced the PET 100, a PET to Altair (S-100) bus interface board for the Commodore PET computer. The Altair (S-100) sized card plugs into the mainframe of your choice and a cable connects it to the PET, which then enables you to use any of the peripheral and memory cards available for the Altair (S-100) bus. The PET 100 emulates the true Altair (5-100) bus including direct memory address, read and write wait states, 10 address mirroring, multiplexed status lines, and much more. The PET 100 is available in kit or assembled form for \$199.95 or \$279.95, respectively.

Circle 645 on inquiry card.

quantities. A partially populated 4 channel version is also available at a lower price.

The 9650 is one of a family of M6800 support modules. All cards of the family are 6.05 by 9.75 inches (15.4 by 24.8 cm) and utilize a 43 pin dual readout edge connector with 0.15625 inch (0.4 cm) pin spacing. Additional information is available from Creative Micro Systems, 6773 Westminster Av, Westminster CA 92683, (714) 892-2859.

Circle 643 on inquiry card.





Circle 296 on inquiry card.

Circle 241 on inquiry card.


What's New?

Axiom Announces EX-801

MicroPrinter

PERIPHERALS

Soft Touch Bill Paying Home Dial



An intelligent electrosensitive line printer, the model EX-801 Micro-Printer, has been announced by Axiom Corp, 5932 San Fernando Rd, Glendale CA 91202, for \$655. The EX-801, designed around an Intel 8048 processor, operates at up to 160 characters per second and offers users the choice of three character sizes to provide 80, 40 or 20 columns on the 5 inch (12.5 cm) wide electrosensitive paper. It is designed for video display hardcopy, data logging, program listing and record keeping. Standard features include RS-232C 20 mA serial input as well as parallel ASCII; 256 character multiline asynchronous input buffer as standard, optionally expandable to 2 K characters, making it possible to take a page dump from a video display terminal in approximately one second; 96 character ASCII standard, optionally expandable to 256 characters with user programmable fonts; software selection of "reverse" printing in which light characters are formed on a dark background; and optional 2 K bytes of user programmable read only memory.■

Circle 593 on inquiry card.



The Soft Touch Tone Dial for "bank by phone" is designed for use by customers of banks and thrift institutions. The unit is a tone dial that screws on the mouthpiece of a regular rotary dial telephone and immediately converts it into a push button telephone. It has all the letters (a thru z) on the buttons as well as an asterisk (*) and number symbol (#) for commands. Upon dialing to the bank computer, the consumer taps in his account number, secret code, merchant code and amount to pay bills. Soft Touch is both a tone dial and microphone in a standard 1 cubic inch telephone mouthpiece. The tone frequencies are crystal controlled. The keyboard is .05 inches thin, made with eight layers of special conductors. For additional information contact the Telephone Computer Company Inc, 1838 W Bayshore, Suite 4, Palo Alto CA 94303.

Circle 594 on inquiry card.

Floppy Disk System for RS-232 Communication Devices



The Comm-Stor II is a communications floppy disk system which uses IBM 3740 compatible diskettes and interfaces with all RS-232 communications devices. Comm-Stor II is microprocessor-based enabling the user to store and retrieve files by file source. The system gives the user increased file storage capacity and maximum usage of the diskette regardless of the mix of file sizes; provides the capability of merging and creating new files composed of existing files; provides buffering at the terminal or modem port which allows commands and data to be stacked, minimizing the handshaking and system delays and provides protection from data overruns; and allows the user to specify selected files as "protected" (unalterable) while retaining the ability to create or alter other files. Since it uses a very simple serial interface and IBM 3740 compatibility this type of mass storage system should prove quite useful in a number of personal computer situations. A single drive system lists for less than \$3000 and a dual system for less than \$4000. For more information contact Sykes Datatronics Inc, 375 Orchard St, Rochester NY 14606.■


Circle 595 on inquiry card.



Circle 6 on inquiry card.

Circle 146 on inquiry card.

Circle 26 on inquiry card.




Circle 65 on inquiry card.

What's New?


PERIPHERALS

8 Inch Floppy Disk System for SwTPC 6800




The Southwest Technical Products Corp DMAF1 is a dual drive, single density, double sided 8 inch floppy disk system. The hardware consists of an SS-50 bus (SwTPC 6800) compatible direct memory access (DMA) controller capable of handling up to four drives,

AC Wiring Controller



A new system designed to control AC devices remotely from any Altair (S-100) bus or Apple II computer over existing 110 VAC wiring has been announced by Mountain Hardware, POB 1133, Ben Lomond CA 95005. The new unit,

LSI-11/2 Compatible Data Acquisition Code



Three types of data acquisition cards that are compatible with the new LSI-11/2 computer as well as the older LSI-11 are now available from Andromeda Systems, 14701 Arminta St, Panorama City CA 91402. The three cards consist of: the ADC11, a 16 channel 12 bit analog to digital contwo CalComp 143M double density disk drives, aluminum chassis, regulated power supply, drive motor control board, cooling fan, diskette and interfacing cables. The unit is 5.4 by 17.1 by 20.5 inches (13.7 by 43.5 by 52 cm).

An 8 K BASIC interpreter with disk file capability and string functions is included with the system. Each diskette holds approximately 600,000 bytes of data. With two drives there is over one megabyte of data on line.

The system is available assembled or in kit form (the drives are fully assembled). The unit sells for \$2095 assembled, or \$2000 as a kit, plus postage. Contact Southwest Technical Products Corp, 219 W Rhapsody, San Antonio TX 78216.■

Circle 585 on inquiry card.


called Introl, provides on and off control and status checks at any AC outlet. The system impresses a 50 KHz control signal onto the ordinary AC wiring. It then decodes the signal at any outlet to switch AC devices on and off. In the home, such devices could include lights, TVs, stereos, solenoid valves, sprinklers, burglar alarms, etc. With the addition of input sensors the computer system can automatically control such variables as temperature, humidity and soil moisture. Programs are written in BASIC or assembler language. Software subroutines come with the equipment. Complete documentation is also provided. For Altair (S-100) bus computers, a 100,000 day calendar and clock board is offered as an option. Price of the AC controller is \$149 in kit form or \$189 assembled and tested. Dual channel AC remote units are \$99 each in kit form or \$149 assembled and tested. The calendar and clock board is \$179 in kit form or \$219 assembled and tested.

Circle 586 on inquiry card.

verter; the DAC11, a 4 channel 12 bit digital to analog converter; and the PRTC11, a programmable real time clock with 13 internally generated rates, five operational modes, and two external inputs. These products are all functional supersets of the similar DEC products (AAV11, ADV11-A KWV11-A) but are in the dual width (rather than quad width) format. Also available is the CB11 series of compatible connector boxes which facilitate external connection to the above products. Prices are \$850 for the ADC11; \$700 for the DAC11 (four channels, deduct \$75 for each deleted channel); and \$600 for the PRTC11. All connector boxes are \$150 each; cables are extra.

Circle 587 on inquiry card.

New Teleprinter Offers Many Options



The TC480 teleprinter is available in receive only, keyboard send and receive or automatic send and receive configurations. It prints 128 ASCII characters in a 7 by 9 dot matrix at speeds up to 30 characters per second. Up to 132 characters per line can be printed and up to 64 characters to be printed can be stored in the teleprinter's internal memory. An adjustable sprocket feed handles paper from 3 to 15 inches wide. Horizontal and vertical tabbing can optionally be controlled by programs resident in read only memory or by a program loaded into programmable memory. Other options include a numeric keypad, pin and front feeds, a paper tape reader or reader and punch, a 2 drive cassette unit, a minifloppy disk drive and 8 K bytes of additional memory. A logic level serial interface is standard with a variety of options including RS232 and 20 mA current loop interfaces. In quantities of five or more, the TC480's price ranges from \$1625 (receive only) to \$1750 (keyboard send and receive), from Ollvetti Corp of America, 500 Park Av, New York NY 10022, (212) 371-5500.

Circle 588 on inquiry card.

Serial Data Translator

A serial data translator, Model ST-1, which performs code translations on a serial data stream has been announced by Sigma Data Systems, 715 Torreya Ct, Palo Alto CA 94303. The device is said to be a self-contained module, including power supply, and communicates via two RS-232 ports at up to 19.2 bps. Standard translations include the ASCII, EBCDIC and Baudot codes. Translation of terminal control codes (such as cursor control) have been implemented. Other translations are available or may be user programmed. The unit contains an Intel 8035 processor and up to 1 K of programmable read only memory. The device allows the user to change peripherals without having to modify software written for peripherals using different codes. It should be compatible with any host computer due to its serial RS-232 interface.

Circle 589 on inquiry card.



Circle 214 on inquiry card.

Circle 11 on inquiry card.

Circle 211 on inquiry card.

What's New?

Easy to Install Add-on Memory for PDP-11



The ARM-1100P, an add-on parity memory for the PDP-11, uses only one backplane slot and requires just one Unibus load, facilitating installation on any PDP-11 computer employing a Unibus structure. Each unit is supplied complete with wired card rack, power supply, interface, parity control, cooling fans and interconnecting cables. Provision is made on the rear of the chassis to connect to another chassis or to terminate the bus. An on line and off line switch removes the memory from the bus for diagnostic purposes. The core memory, which has an access time of 375 ns and a full cycle time of 700 ns provides from 32 K to 128 K of memory in 32 K increments, starting at any 8 K boundary. The ARM-1100P is priced at \$4950 for 32 K 18 bit words to \$12,750 for 128 K, from Ampex Corp, 200 N Nash St, El Segundo CA 90245, (213) 640-0150.

Circle 591 on inquiry card.

Point of Sale and Inventory Control

An interactive computer program which allows a microcomputer using the 8080 or Z-80 processors to be used as a Point of Sale and Inventory Control system has been released by The Data Group Inc, 5947 East 82nd St, Indianapolis IN 46250. According to the firm, POSIS can be used by a person with absolutely no prior computer experience. The program is said to converse with the user in "plain English" and to lead him through each transaction. Error handling capabilities are claimed to insure that human mistakes will be caught by the computer without destruction of vital information. POSIS stores information up to 9000 individual inventory items and is said to be able to generate a variety of management reports based on a business's inventory transactions. Additional features include: ID and password security checks at key points in the program and a complete audit trail summarizing every transaction. Minimum hardware requirements are: an 8080 or Z-80 system with 48 K bytes of user memory, a video terminal, and a Micropolis Corp dual drive disk. POSIS and its detailed instruction manual may be purchased at a cost of \$750.■

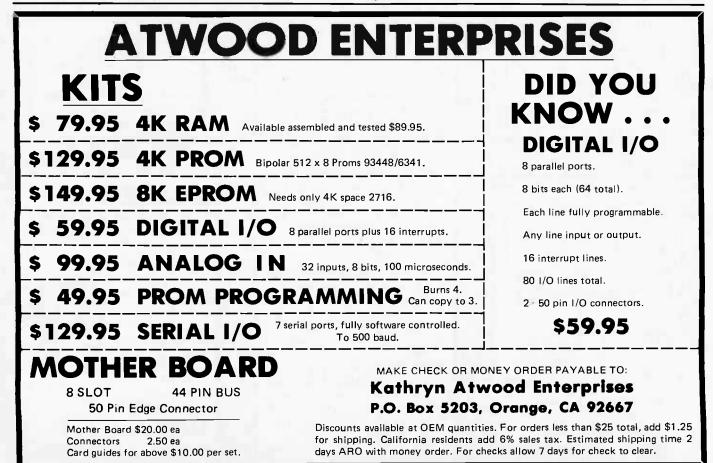
Circle 592 on inquiry card.

Apple Seeds. . .



We recently purchased an additional 32 K bytes of memory for our Apple, filling up the available sockets to a full 48 K bytes of memory. Here is a picture we took of what you (or your local computer store) will get, photographed prior to insertion of the memory into an Apple II: two packages with eight of the 16 K dynamic memory chips per package. Note that with computers like the Apple which employ the large memory integrated circuit technology, there is no need for plug in memory boards when expansion is desired up to the limit of sockets built into the computer. An important consideration in purchasing such a computer, then, is how much memory can be plugged in before a new cabinet and printed circuit boards are required.

For more information on additional memory for Apple, contact Apple Computer Inc, 20863 Stevens Creek Blvd, Bldg B3-C, Cupertino CA 95014.■ Circle 590 on inquiry card.



CALIFORNIA INDUSTRIAL Post Office Box 3097 B • Torrance, California 90503





SURPLUS Muffin type fans \$7,95, Lambda Power Supplies 5V/70A-\$145.00, 35A-\$89.00, 16A-49.00, 12V/7.3A-\$69.00 "The Case" Beautiful and sturdy anodized aluminum case in deep black designed to contain the OUR CATALOGUE (installed as shown above) Choose deep brown, light yellow, or crim-son to accent or color code your installation. The only choice for Shipping and Handling: Surface: \$0,40/lb. Air: \$0;75/lb., 1.00 minimum Cal. Tax: 6.5% Insurance: \$0.50 per \$100.00 hard-use institutional and educational applications. \$69.00, 10/ 59.00

Contains IC's, T.I. Sockets (Icent/pin)

Advice and much more. It is free.




Minifloppy System Offers Versatility

What's New?

MASS STORAGE


AED 101 Floppy Disk Power Supply



A power supply for floppy disk subsystems has been developed by Advanced Electronics Design Inc, POB 61779, Sunnyvale CA 94088. The AED 101 Triple Output supplies +5 VDC at 12 A, -12 VDC at 0.7 A, and +24 VDC at 3.5 A. It contains features such as switching regulation of +5 V, foldback limiting, current limiting and short circuit protection. The AED 101 is compact and is said to be available immediately. The cost is \$137.50 in large production quantities (\$.90 per watt).=

Circle 637 on inquiry card.

Organized Protection for Diskettes



The KAS-ETTE/10 Library Case has been announced by the Alpha Supply Company, 18350 Blackhawk St, Northridge CA 91326. These library cases are designed to handle diskettes while in use, permanently store diskettes or safely ship several diskettes in one library case. When open and in use, a plastic insert aids in locating the desired diskettes. Color coded labels applied to the spine of the library case permit users to organize a permanent library. The units are available in blue or beige. Write to the manufacturer for further information and complete price list.■

Circle 640 on inquiry card.

Fast, High Capacity Mass Storage



General Micro-Systems' new tape drive subsystem is a fast, inexpensive, high capacity mass storage device for microcomputers. The SYS 1 records biphase Manchester code at 1600 bits per inch on ANS1 specified data cassettes with a transfer rate of 2000 characters per second at ten inches per second.

The tape record is variable length,

which gives efficiency of storage space on tape, unlike the 128 or 256 byte fixed length records, where all bytes must be recorded, whether used or not. A 10 byte record may be followed by a 32 K byte record. The user program may dynamically load the next record, operating as a batch data processing system, with an unlimited amount of data. Over 700 K bytes may be recorded on one side of a cassette, using large records. Rewind time is less than 30 seconds at over 120 inches per second. Search can be accomplished at over 120 inches per second by counting the interblock gaps, getting to any record in an average time of less than 15 seconds.

One to four drives may be connected to the computer through the interface board. No power is taken from the computer bus, except what is necessary to run the simple synchronous serial interface board.

The unit is offered assembled, tested and guaranteed. The single drive is \$595, the dual drive is \$969, and the Altair (S-100) interface board is \$168. Contact Bob Smith, General Micro-Systems, 12369 W Alabama PI, Lakewood CO 80228.■


Circle 647 on inquiry card.



The DataMate minifloppy disk system is a data storage and editing unit for connection between any RS-232 asynchronous ASCII coded printer or display terminal and its modem. Features include 560 addressable records of up to 128 characters each, selective data transfer rates of up to 9600 bps, editing capabilities, search modes, and manual and remote controls. The price is \$1750 from Western Telematic Inc, 2435 S Anne St, Santa Ana CA 92704.

Circle 638 on inquiry card.

Data Cassettes Specially Tailored to Small Systems Use




The introduction of a full line of data cassettes and cassette tape data acquisition systems specifically designed for use in personal computers and various small business computers has been announced by the AVDEX Corp. For users who prefer to load different programs on separate cassettes, the cassettes are available in one minute, three minute and five minute lengths and are custom loaded with extra short leaders so that the leader at no time comes in contact with the recording head. This makes possible instant start operation and eliminates any lost data as a result of failure to allow the leader to run through. In addition to short loads, a group of three cassettes in the C-20, C-40 and C-60 configuration is also available. Retail prices are: CDC-1, \$4.95; CDC-3, \$5.65; CDC-5, \$6.35; DDC-20, \$4.50; DDC-40, \$5.00; and DDC-60, \$5.50 from AVDEX Corp, 2280 Grand Av, Baldwin NY 11510. Circle 639 on inquiry card.

188 June 1978 © BYTE Publications Inc

ELECTRONIC SYSTEMS P.O. Box 9641 San Jose, CA 95157 (408) 374-5984

FOR CATALOG INCLUDING PARTS LISTS AND SCHEMATICS. SEND A SELF ADDRESSED ENVELOPE WITH 24¢ POSTAGE.

RS-232/TTL



UART & BAUD RATE **GENERATOR***

Part no. 101 • Converts serial to parallel and parallel to serial

• Low cost on board baud rate generator

• Baud rates: 110, 150. 300, 600, 1200, and 2400

• Low power drain +5 volts and

-12 volts required

• TTL compatible

• All characters contain a start bit, 5 to 8 data bits, 1 or 2 stop bits, and either odd or even parity.

• All connections go to a 44 pin gold plated edge connector

• Board only \$12.00; with parts \$35,00

8K STATIC RAM

Part no. 300

- 8K Altair bus memory
- Uses 2102 Static memory chips
- Memory protect
- Gold contacts
- Wait states
- On board regulator • S-100 bus compatible
- Vector input option
- TRI state buffered

• Board only \$22.50; with parts \$160.00





converts RS-232 to TTL • Two separate circuits • Requires -12 and +12 volts • All connections go to a 10 pin gold plated edge connector • Board only \$4.50; with parts

\$7.00



Part no. 6085 • Board supplies a regulated +5 volts at 3 amps., +12, -12,

and -5 volts at 1 amp. • Power required is 8 volts AC at 3 amps., and 24 volts AC

C.T. at 1.5 amps. • Board only \$12.50; with parts \$42.50 excluding

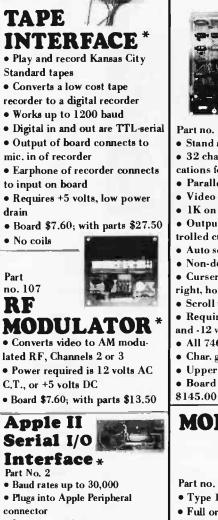
transformers

TIDMA Part no. 112 • Tape Interface Direct Memory

Access

• Record and play programs without bootstrap loader (no prom) has FSK encoder/decoder for direct connections to low cost recorder at 1200 baud rate, and direct connections for inputs and outputs to a digital recorder at any baud rate.

- S-100 bus compatible • Board only \$35.00;
- with parts \$110.00



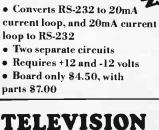
• Low-current drain

Part no. 111

• RS-232 Input and Output

SOFTWARE • Input and Output routine from monitor or BASIC to teletype or other serial printer.

- Program for using an Apple II for a video or an intelligent ter-
- minal. Board only \$15.00; with parts - \$42.00; assembled
- and tested \$62.00.



RS-232/TTY* INTERFACE

Part no. 600



Part no. 106


- Stand alone TVT
- 32 char/line, 16 lines, modifi-
- cations for 64 char/line included
- Parallel ASCII (TTL) input
- Video output
- 1K on board memory
- Output for computer con-
- trolled curser
- Auto scroll
- Non-destructive curser
- Curser inputs: up, down, left,
- right, home, EOL, EOS
- Scroll up, down
- Requires +5 volts at 1.5 amps,
- and -12 volts at 30 mA
- All 7400, TTL chips
- Char. gen. 2513
- Upper case only
- Board only \$39.00; with parts

MODEM*

- Part no. 109
- Type 103
- Full or half duplex
- Works up to 300 baud
- Originate or Answer
- No coils, only low cost components
- TTL input and output-serial
- Connect 8 ohm speaker and
- crystal micl directly to board
- Uses XR FSK demodulator
- Requires +5 volts
- Board \$7.60; with parts \$27.50

Mention part number and description. For parts kits add "A" to part number. Shipping paid for orders accompanied by check, money order, or Master Charge, BankAmericard, or VISA number, expiration date and signature. Shipping charges added to C.O.D. orders. California residents add 6.5% for tax. Parts kits include sockets for all ICs, components, and circuit board. Documentation is included with all products. Dealer inquiries invited. 24 Hour Order Line: (408) 374-5984.* Designed by John Bell. What's New?

Temperature Resistance Applications Report



Bulletin CA-195 from Texas Instruments, POB 5012, Dallas TX 75222, explains the temperature-resistance characteristics of the TSP102 PTC silicon thermistor. The 22-page applications report is titled *Temperature-Resistance Characteristics of the TSP102 Positive-Temperature-Coefficient Silicon Thermistor* and can be obtained by writing to the company.

Circle 654 on inquiry card.

Manual on Relocatable Assembler for 2650

A manual describing the Signetics 2650 Relocatable Assembler can be purchased for \$4 from Signetics. The assembler is a two pass program that builds a symbol table, issues error messages, produces a program listing, and outputs a computer readable object (load) module. The program includes conditional assembly, symbolic and relative addressing, forward references, free format source code, self-defining constants, complex expression evaluation, relocatability, and pseudo operations. The assembler is capable of generating data in several number based systems, including ASCII character code.

The manual covers such subjects as a summary of 2650 instruction mnemonics, ASCII code and character set, conversion of previous cross assembler source programs and 2650 assembler grammar.

Contact Signetics, MOS Microprocessor Marketing, POB 9052, 811 E Arques Av, Sunnyvale CA 94086, (408) 739-7700.■

Circle 655 on inquiry card.

Computer Aided Education Materials

PUBLICATIONS

ENTELEK is currently offering a large list of directories, reports, conference proceedings, and periodicals on the subject of computer-based education. Among the nearly 30 titles offered are Index to Computer Based Learning -1976, Research Guidelines For Computer-Assisted Instruction, The LOGO Language - Learning Mathematics Through Programming, Proceedings of the Fall 1976 EDUCOM Conference, and the 1978 edition of Computer Based Education Abstracts compiled by ENTELEK. The ENTELEK CBE Abstracts contain selected reports summarized in abstracts up to 250 words in length and brought together under headings that include "CAI in Reading," "CAI in Science," "Computer Aided Counselling," "Minicomputers," "Net-works," "Decision Rules," "Simu-lation," etc. A complete list of titles and prices is available from ENTELEK, Dept T, POB 810, Newburyport MA 01950.■ Circle 656 on inquiry card.

Electric Counter Selection Guide

A new six page, four color selection guide from Hewlett-Packard summarizes specifications and characteristics of 15 counters in HP's electronic counter line. Included are models from simple, low cost, frequency counters to sophisticated high speed universal and microwave counters. Described are two new microprocessor controlled models: Model 5342A Microwave Counter for automatic measurements to 18 GHz, and the Model 5370A Universal Time Interval Counter with a resolution of ±20 picoseconds. The selection guide Electronic Counters is available free of charge from Hewlett-Packard, 1501 Page Mill Rd,


Palo Alto CA 94304.■ Circle 658 on inquiry card.

Free Computer Guides

To keep you up to date on new computer products, stores, etc, the following guides are available free of charge: A Shopping Guide to Computer Stores, A Guide to Computing Magazines and Books, A Guide to Computer Clubs and User Groups, A Guide to the Home Computer. Each guide is approximately 50 pages long. To get a copy of any guide simply write to Microcomputer Resource Center, 5150 Anton Dr, Room 212, Madison WI 53719. It would be appreciated by the Center if you would send \$.35 in stamps for 1st class postage for each guide requested (18¢ for 3rd class).■

Circle 657 on inquiry card.

Electro Rent Microcomputer Development and Test Equipment Rental Catalog



This 8 page catalog features nearly 200 pieces of the latest microcomputer and minicomputer development and test equipment available for rental. Equipment manufacturers include Intel, Tektronix, Biomation, Prolog, Digital Equipment, Beehive, Hewlett-Packard, iCOM, Remex and Texas Instruments. For further information contact Electro Rent, 4131 Vanowen PI, Burbank CA 91505.

Circle 573 on inquiry card.

New "Breadboarding and Test Equipment" Catalog

A new, full-color 12 page catalog is available describing Continental Specialties Corporation's entire line of electronic prototyping development and testing hardware. The contents include quick test sockets, experimenter sockets, and Proto Board breadboards, Design Mate test instruments, Proto Clip IC test clips and clip-on IC Logic Monitors. Breadboarding & Test Equipment is available from Continental Specialties Corporation, 70 Fulton Ter, New Haven CT 06509.

Circle 572 on inquiry card.

Industrial Control Microcomputers Brochure

A new 8 page brochure describes Wyle's line of microcomputers, digital logic modules, and software. The line includes parallel and serial digital IO, analog IO, communications modules and a wide variety of other units including over 200 digital logic modules. Also available are modules to allow the Wyle hardware to couple directly to existing 4-20 and 10-50 mA current loops. To obtain a copy of this brochure contact Wyle Laboratories Computer Products, 3200 Magruder Blvd, Hampton VA 23666.

Circle 571 on inquiry card.

OUNCING The EW-2001 A "Smart" VIDEO BOARD A VIDEO BOARD + A MEMORY BOARD + AN 1/0 BOARD – ALL IN ONE!

 STATE OF THE ART TECHNOLOGY USING DEDICATED MICROPROCESSOR I.C.
 NUMBER OF I.C.S REDUCED BY 50% FOR HIGHER RELIABILITY = MASTER PIECE OF ENGINEERING = FULLY SOFTWARE CONTROLLED
 State of the art technology using dedicated microprocessor I.C.
 Priced at ONLY
 Basic Software Included

SPECIAL FEATURES:

- S-100 bus compatible
- Parallel keyboard port
- On board 4K screen memory (optional)* relocatable to main computer memory
- Text editing capabilities (software optional)
- Scrolling: up and down through video memory
- Blinking characters
- Reversed video
- Provision for on board ROM
- Provision for onboard scratch pad RAM (256 x 8)
- CRT and video controls fully programmable (European TV)

- Programmable no. of scan lines
- Underline blinking cursor
- Cursor controls: up, down, left, right, home, carriage return
- Composite video
 *Min. 2K required for operation of this board.

DISPLAY FEATURES:

- 128 displayable ASCII characters (upper and lower case alphanumeric, controls)
- 64 or 32 characters per line (jumper selectable)
- 32 or 16 lines (jumper selectable)
- Screen capacity 2048 or 512
 - Character generation: 7 x 11 dot matrix

OPTIONS:

Sockets	\$10.00
2K Static Memory (with Sockets)	\$45.00
4K Static Memory (with Sockets)	\$90.00
Complete unit, assembled and tested with	
4K Memory	\$335.00
Basic software on ROM .	\$20.00
Text editor on ROM	\$75.00

DEALER INQUIRIES WELCOMED

APPLE II I/O BOARD KIT

Plugs into slot of APPLE II MOTHER BOARD

FEATURES:

- 1 8-Bit Parallel Output Port (Expandable to 3 Ports)
- I Input Port
- 15mA Output Current Sink or Source
- TTL or CMOS Compatible
- Addressable anywhere in memory output area
- Can be used for peripheral equipment such as printers, floppy discs, cassettes, paper tapes, etc.

KIT INCLUDES:

P.C. Board, I.C.'s Sockets and Assembly Manual.

PRICE:

- 1 Input and 1 Output Port \$49
- 1 Input and Φ
- 3 Output Ports

DEALER INQUIRIES INVITED

SHIPPING: Keyboard and Video Board: \$3.50; I/O Board: \$1.00

California residents add 6% sales tax ELECTRONICS WAREHOUSE Inc. 1603 AVIATION BLVD. REDONDO BEACH, CA. 90278 TEL. (213) 376-8005 WRITE FOR FREE CATALOG You are invited to visit our store at the above address



- TTL Logic Circuits
- Power: +5V 275mA
- Upper and Lower Case
- Full ASCII Set (Alpha Numeric, Symbols, Control)
- 7 or 8 Bits Parallel Data
- Optional Serial Output
- Selectable Positive or Negative Strobe, and Strobe Pulse Width
- 'N' Key Roll-Over
- Fully Debounced
- Carriage Return Key
- Repeat Function Key
- Shift Lock, 2 Shift Keys
- 4 User Defineable Keys
- P.C. Board Size: 17-3/16" x 5"

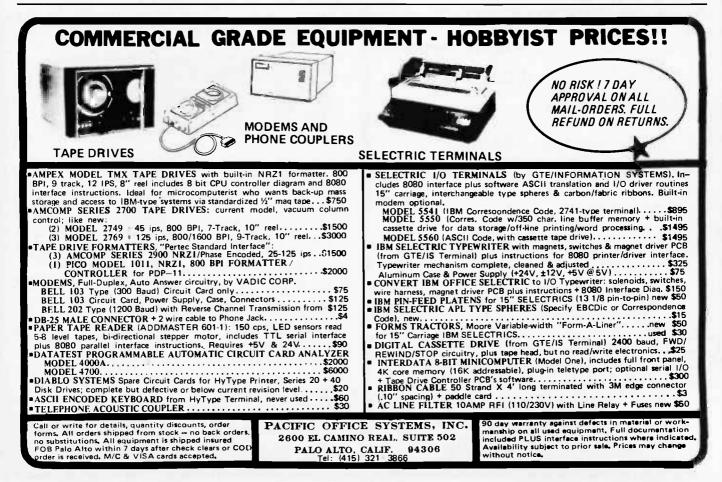
OPTIONS:

- Metal Enclosure Painted IBM Blue and White) \$25.00
- 18 Pin Edge Con. \$2.00
 - I.C. Sockets \$4.00
- Serial Output (Shift Register) \$2.00
- Upper Case Lock Switch for Capital Letters and Numbers \$2.00
 - \$2.00

KIT INCLUDES: Keyboard, P.C. Board, all required components & assembly manual.

NOTE: If you have this 63 Key Teletype Keyboard you can buy the Kit without it for only **\$44.95**. Circle 242 on inquiry card.

MB-1 MK-8 Computer RAM (not S-100), 4KX8, uses 2102 type RAMS, PCBD only \$22.00 MB-3 1702A EROM Board, 4KX8, S-100 switchable address and wait cycles, kit less PROMS\$58 00 MB-4 Basic 4KX8 ram, uses 2102 type rams 5-100	WMC inc. WAMECO INC. MEM-1 8KX8 fully buffered, S-100 uses 2102 type rams. PCBD \$25.95 Mother Board 12 slot, terminated, S-100, board only \$30.95 CPU-1 8080A Processor board S-100 with 8 level vector interrupt PCBD \$25.95 RTC-1 Realtime clock board. Two independent in- terrupts. Software programmable.PCBD \$23.95	MIKOS PARTS ASSORTMENTS All piece parts for assembly of Warneco and SSM PCBD's. All Factory Marketed Parts. Order PCBDs right. Mikos #1 Parts for MEM-1 PCBD with prime 2102AL-4 450 nsec rams. Less PCBD \$103.00 Mikos #2 Parts for CPU-1 PCBD with prime 8080A 8212's and 8214. Less PCBD \$60.00
buss. PC board \$25.95 MB-6A Basic 8KX8 ram uses 2102 type rams, S-100 \$25.95 MB-7 16KX8, Static RAM uses µP410 Protection, fully buffered. KIT\$375.00 MB-8 2708 EROM board, S-100, 8KX8 or 16KX8 kit without PROMS \$65.00 MB-9 4KX8 RAM/PROM Board uses 2112 RAMS or 82S129 PROM kit without RAMs or PROMS \$72.00 10-2 S-100 8 bit parallel I/O port, ∛of boards is for kludging. Kit \$46.00 PCBD 20/60 ma current loop: Two parallel I/O ports. Kit \$130. PCBD \$29.95	EPM-1 1702A 4K Eprom card PCBD \$25.95 10% discount on 10 or more of WAMECO PCBD in any combination. 2102AL-2 Prime 450 NSEC \$1.60 2102AL-4 Prime 450 NSEC \$1.25 2708 Intel Prime (SUSEC) \$15.00 2708 Prime (National) \$10.00 1702A-6 AMD Prime \$3.50 1702A Intel Nct Prime \$1.50 2501B \$1.50 1488N \$1.50 2502B 1.50 1489N 1.25 2504 1.50 8038 3.90 2510A 1.50 5250 5.95 2507V 1.50 8038 3.90 2510A 1.50 5254 1.90	Mikos #3 Parts for MEM-1 PCBD with prime 2102AL-2 250 nsec rams. Less PCBD .\$113.00 Mikos #4 Parts for OM-1A with super low loss gold plated connectors. Less PCBD. \$52.00 Mikos #5 Parts for RTC-1. Less PCBD \$40.00 Mikos #6 Parts for VB-1B less molex connectors and PCBD. \$62.00 82S06 \$1.00 8T26 \$2.00 82S06 \$1.00 8T26 \$2.00 82S07 1.00 8T28 2.00 82S62 1.00 8T37 2.50 82S90 1.00 8T36 2.50 82S91 1.00 8T36 2.50
VB-1B 64 x 16 video board, upper lower case Greek, composite and parallel video with software, S-100. S-100. Kit \$125.00 PCBD \$225.95 Altair Compatible Mother Board, 11 x 11½ x ½ ". Board only \$90.00 Extended Board full size. Board only \$ 9.00 With connector \$13.00 SP-1 Synthesizer Board S-100 New Low Price	2517V 1.50 5534 1.90 2518B 1.50 5555 2.50 2519B 1.50 5555 2.50 2521 1.50 5055 1.25 2522 1.50 5312 4.00 2525 1.50 MH0025 1.50 2527 1.50 MH0026 1.75 2532V 1.50 MH0028 1.90 2529 2.75 2533V 1.95	8T01 2.50 8T80 2.50 8T09 1.25 8T90 2.50 8T10 2.50 8T95 2.30 8T13 2.50 8T96 2.45 8T14 2.50 8T97 1.50 8T20 2.50 8T98 2.00 8T23 3.00 8T110 2.00 8T24 2.50 567 1.50
82S23 \$1.50 PRIME DEVICES 82S123 1.50 82S114 2.95 8080A \$12.00 82S114 2.95 8080A \$12.00 3.75 82S115 5.50 8212 3.75 82S126 1.95 8216 3.95 82S130 3.00 8224 5.00 82S136 3.95 82513 9.95 82S136 3.95 8255 9.95 MMI6330 1.50	A19 Portofino Drive San Carlos, California 94070 Please send for IC, Xistor and Computer parts list.	Check or money order only. If you are not a reg- ular customer and your order is large please send either a cashier's check or a postal mon- ey order, otherwise there will be a delay of two weeks for the check to clear. All items post paid in the U.S. Calif. residents add 6% tax. Money back 30 day guarantee. We cannot accept re- turned IC's that have been soldered to. Prices subject to change without notice. \$10 minimum order. \$1.00 service charge on orders less than \$10.




DIODES/ZENE		SOCK	ETS/BRIDGES	TBANSIST	ORS, LEDS, etc.
1N914 100v 10 1N4005 600v 1N4007 1000v	IIMA .05 1A .08 1A .15 IMA .05 z .25 z .25	8-pin pcb 14-pin pcb 16-pin pcb 18-pin pcb 22-pin pcb 24-pin pcb 40-pin pcb Molex pins 2 Amp Bridge 25 Amp Bridge	.25 ww .4 .25 ww .2 .25 ww .2 .25 ww .2 .45 ww 1.2 .35 ww 1.2 .35 ww 1.2 .50 ww 1.2 .01 To-3 Sockets .4 100-prv 1.2	15 2N2222A NPN 10 2N2907A PNP 10 2N3906 PNP 10 2N3906 PNP 10 2N3905 NPN 15 2N3055 NPN 10 T1P125 PNP 10 LED Green, Red, CI 15 D.L.747 7 seg c 16 MAN72 7 seg c 17 MAN3610 7 seg c 18 MAN3610 7 seg c 19 MAN24 7 seg c	2N2222 Plastic .10) .15 .15 .10 (Plastic) .10 .15 .10 .15 .10 .15 .10 .15 .10 .15 .10 .15 .10 .10 .35 Darlington .35
C MOS 4000 .15 7400 4001 .15 7401 4002 .20 7402 4004 3.95 7404 4006 .95 7404 4007 .35 7406 4008 .95 7406 4009 .45 7407 4010 .45 7406 4011 .20 7410 4012 .20 7412 4013 .40 7411 4014 .95 7412 4015 .90 7413 4016 .35 7414 4017 1.10 7416 4018 1.10 7417 4019 .50 7420 4020 .85 7430 4021 1.00 7447 4023 .25 7432 4024 .75 7433 4026 1.95 7442 <	$ \begin{array}{c} .15\\.20\\.20\\.20\\.15\\.25\\.35\\.55\\.25\\.15\\.10\\.25\\.30\\.35\\.10\\.25\\.30\\.35\\.10\\.25\\.30\\.35\\.10\\.25\\.30\\.30\\.35\\.25\\.115\\.30\\.30\\.35\\.25\\.115\\.30\\.30\\.35\\.25\\.15\\.30\\.30\\.35\\.25\\.15\\.30\\.30\\.35\\.25\\.15\\.45\\.65\\.95\\.95\\.95\\.95\\.95\\.95\\.95\\.25\\.25\\.25\\.20\\.25\\.25\\.25\\.20\\.40\\.45\\.45\\.45\\.45\\.45\\.45\\.45\\.45\\.45\\.45$	7473 .25 7474 .30 7475 .35 7476 .40 7480 .55 7481 .75 7485 .75 7486 .25 7489 1.35 7490 .55 7491 .95 7492 .96 7493 .36 7494 .75 7495 .60 7496 .80 74100 1.15 74121 .36 74123 .55 74124 .36 74125 .46 74126 .36 74151 .66 74153 .76 74154 .96 74155 .66 74154 .96 74155 .96 74156 .96 74157 .66 74163 .76 74154 .96 74155 .66 74166 1.36 74165 .	74176 1. 74180 74181 2. 74182 74190 1. 74191 1.0. 74192 74193 74194 1. 74195 74196 1. 74197 1. 74198 2. 74196 1. 74197 1. 74198 2. 74197 1. 74198 2. 74197 1. 74198 2. 74197 1. 74221 1. 74367 75108A 75491 75492 74H01 74H03 74H04 74H05 74H04 74H05 74H04 74H05 74H20	75 74H101 .75 25 74H103 .75 95 74H106 .95 75 74L02 .25 75 74L02 .25 85 74L03 .30 25 74L04 .30 95 74L10 .30 95 74L20 .35 25 74L30 .45 35 74L74 .195 90 74L51 .45 35 74L72 .45 35 74L73 .40 35 74L74 .45 50 74L74 .45 50 74L74 .45 50 74L73 .40 35 74L74 .45 50 74L73 .40 35 74L74 .45 50 74L74 .45 50 74L74 .45 50 74L74 .45 50 74S03 .30 35 74S04 .30 35	74S133.40 $74S140$.55 $74S151$.30 $74S153$.35 $74S157$.75 $74S158$.30 $74S194$.105 $74S257$ (8123)1.05 $74LS01$.35 $74LS02$.35 $74LS04$.30 $74LS05$.45 $74LS04$.30 $74LS05$.45 $74LS04$.30 $74LS05$.45 $74LS04$.30 $74LS05$.45 $74LS04$.35 $74LS10$.35 $74LS10$.35 $74LS10$.35 $74LS10$.35 $74LS10$.35 $74LS12$.25 $74LS12$.25 $74LS12$.25 $74LS12$.25 $74LS12$.25 $74LS40$.45 $74LS40$.45 $74LS40$.45 $74LS40$.45 $74LS40$.45 $74LS40$.95 $74LS151$.50 $74LS163$.00 $74LS153$.20 $74LS157$.85 $74LS164$.90 $74LS368$.75 $74C04$.25 $74C151$.25
4081 .70 4082 .45 MC14409 14.50 MC14419 4.85 9301 .85 95H031.10 9309 .35 9601 .45 9322 .75 9602 .45 MICRO'S, RAMS, CPU'S, ETC. .74S188 3.00 1702A 4.50 MM5316 3.50 2102-1 1.45 .450 MM5316 3.50 2102-1 1.45 .75 TR1602B 4.50 TMS 4044-45NL 14.50 8080AD 12.00 .200	8038 LM201 LM301 LM309H LM309K (3401 LM310 LM311D (Mini LM318 (Mini) LM320K5(790 LM320K12 INTE(7889 Cla	3.95 .75 .45 .95 .65 1.15 .75 .95 .95 .1.65 1.65 CRATED iremont Mesa	LM320T5 1.65 LM320T12 1.65 LM320T15 1.65 LM320T15 1.65 LM324N .95 LM339 .95 7805 (340T5) .95 LM340T12 1.00 LM340T15 1.00 LM340T18 1.00 LM340T24 .95 LM340K12 1.65 CIRCUITS Boulevard, San Di 278-4394 (<i>Calif.</i>	LM340K15 1.2 LM340K18 1.2 LM340K24 .9 78L05 .7 78L12 .7 78L15 .7 78M05 .7 LM373 2.9 LM380(8-14 PIN).9 LM709 (8,14 PIN).2 LM711 .4	5 LM725N 2.50 5 LM739 1.50 5 LM741 (8:14).25 25 5 LM747 1.10 5 LM1307 1.25 5 LM1458 .95 5 LM3900 .50 5 LM75451 .65 5 NE556 .95 NE566 .95 NE566 NE566 1.75 NE567 NE567 1.35
8T13 1.50 8T23 1.50 8T24 2.00 8T97 1.00 2107B-4, A 4.00 2708 11.50	Discounts avai		uantities California eed. All orders shippe	COD orders accepted Residents add 6% Sales Tax d same day received. erican Express / BankAmer	\$1000 Up 20%

What's New?

SOFTWARE

Video Checkers on Cassette for PolyMorphic Video Interface




Compu-Quote has developed several games on cassettes, recorded in the Tarbell format and programmed in MITS BASIC.

Contained on one cassette is Video Checkers, which produces checkerboard graphics on a video display when used with the PolyMorphic Video Interface and 64 character option. The game plays under MITS BASIC (3.1). Two versions

Low Cost Business Software Package

This new, low cost general business software package for microcomputers includes general ledger, accounts receivable, accounts payable, finished goods inventory control and payroll. The Grimes Business Information System (GBIS) is specifically designed for small businesses. In a typical application the GBIS can store up to 400 customer listings, 50 vendors, 400 line items of inventory, 25 employee records and 60 general ledger accounts on a single minifloppy diskette. Requiring only 24 K of memory, the GBIS is a system

INFO 2000 Disk Systems Fully Software Supported for 8080 and Z-80



INFO 2000 Disk Systems owners may now utilize expanded software for both 8080 and Z-80 microcomputers. Previously, the INFO 2000 Corporation offered Z-80 based software only for their disk systems, but have increased the disk operating software capability using Digital Research CP/M. of the program on one 60 minute cassette play a challenging game which conforms to international rules. The first version requires a total of 16 K of memory, inclusive of 8 K BASIC. The second version is more graphic and requires an additional 4 K.

The checkerboard is pictorially displayed on the video monitor. As the player and computer each take turns, the checkers blink and move to indicate their passage. Kinged pieces are identified on the display and messages appear at the right of the board relating to each move. In accordance with international rules of the game, the program will not accept illegal moves and warns of their entry.

Included with Video Checkers is a 9 page instruction book. The author of Video Checkers has invited purchasers of the cassette to add enhancements to the program. Therefore an entire program listing is included. Video Checkers and manual may be ordered for \$10 from Compu-Quote, 6914 Berquist Av, Canoga Park CA 91307.

Circle 648 on inquiry card.

in which receivables decrease book inventory, payables increase book inventory, and general ledger accounts are updated automatically. GBIS is written in North Star BASIC, although other disk BASIC languages can be used for the listings. There are 51 programs with 120 pages of documentation. A GBIS Users Group has been formed entitling purchasers to updates as they become available. The cost is \$200 (include \$2.50 to cover postage and handling). The package can be obtained from The Computer Mart, 633 W Katella Av, Orange CA 92667.■

Circle 649 on inquiry card.

Among the software packages which operate under CP/M are two full versions of disk BASIC, including Microsoft Extended Disk BASIC (4.41), priced at \$350. Also available is a Structured Systems Group QSORT at \$95. This is a high speed, general purpose sort package. A name and address maintenance system, called NAD, includes mailing labels, and is priced at \$79. The manufacturer states that all software is currently available for immediate delivery for use in INFO 2000 Disk Systems.

Still available for Z-80 systems is the complete TDL software package including 12 K BASIC, macro assembler, Z-TEL text editor and word processor. INFO 2000 has expanded this software to operate under CP/M and Zapple operating systems. The entire software package is priced at \$215.

All INFO 2000 software is designed to operate on INFO 2000 Disk Systems

Z-80 and 8080 Business Programs

Structured Systems Group announces a series of business programs designed to run on the 8080 or Z-80 processors with the CP/M operating system. All software comes fully documented. The following products are being offered:

General Ledger (GL) is a comprehensive system designed for professional accountants and small businesses. Any number of custom charts of accounts may be set up to handle single or multiple departments. The system verifies data interactively. Report formats and headings may be customized. Documentation is included, and no prior computer knowledge is required. Written in CBASIC, the GL system costs \$995.

The Name and Address (NAD) system maintains files and allows selection on all fields for printing labels, reports, or new files. NAD is documented and written in CBASIC. The price is \$79.

QSORT is a fast full disk sort and merge program featuring automatic operation, multiple sort keys, and complete backup. In 8080 code, the price is \$95.

CBASIC is a comprehensive, commercially oriented compiler and interpreter including full disk access, a PRINT USING feature, 14 digits of precision, and an 85 page manual. The price is \$99.95.

For more information, contact Structured Systems Group, 5615 Kales Av, Oakland CA 94618, (415) 547-1567.■

Circle 650 on inquiry card.

New Natural Language Operating System

NLOS is a phase oriented natural language operating system. Information in the form of sentences entered into the system is broken down into phrases which are classified both gramatically and by the type of information they convey. This is made possible by a dictionary of phrases maintained by the system in programmable memory. Hardware requirements include any 8080 or Z-80 processor, audio cassette tape interface, a serial IO board and a minimum of 12 K of programmable memory. NLOS/1 comes with a fully documented set of assembly language source listings with commentary on possible ways to use NLOS/1. The price for NLOS is \$200; it can be obtained from Cybermate, RD #3, POB 192A Nazareth PA 18064.

Circle 651 on inquiry card.

which employ the PerSci 277 dual diskette drive with intelligent controller. The disk system is available for all Altair (S-100) microcomputers using Z-80 or 8080 processors, for Digital Group Z-80 and 8080 systems and for the Heathkit H8. Contact INFO 2000 Corp, 20630 S Leapwood Av, Carson CA 90746, (213) 532-1702.

Circle 652 on inquiry card.


FOR ALL CUSTOMER	S EXC	EPT CAL	IF. CAI	LL TOI	LL FREE	800-4	21-5809
4100 6571AP 4096 Static Rams 100 for 58 75 m 5 for \$10.00 ea 100 for \$3 50 ca	DM8131N 100 for \$2.25 ea.	TMS-4027 Dynamic Rams 100 for \$3.50 ea	21L02 (450ns) Static Rams 100 for \$1 10 ea	1709A E PROM B lor \$3.75 ea	6502 Microprocessor 5 for \$11.00 va	2708 (450ns) E PROM 8 for \$11.00 ma	21L02 (250ns) Static Rums 100 for \$1.36 ra
Z-80A 8212 4116 (200ns) Microprocessor 8 Bit I O Print 16K Dynamic Rain 5 for \$25 00 ea 25 for \$3 00 ma 16 for \$24 00 ea	Z 80 Microprocessor 5 for \$20.00 re	82244 Cook Gross & Dec 25 for \$8.75 Pa	7439 ° Hex Burter TS 100 for 70e ea	74368 Hex Invester TS 100 for70g ea	74LS367 Hex Buller 100 for 70d	74LS368 Hex Inventor 103 for 70#	2513 (5v) Character Grin 5 for \$9.00 ea
MICROCOMPUTER COMPONE NICROFICE Proms NICROFICE Proms<	TS France 4 00 1 TS France 10 00 1 TS Encoder 10 00 1 TS Encoder 20 00 1 TS Encoder 50 0 Encoder 50 0 Encoder 50 0 C 60 0 C 50 0 TS Encoder 50 0	STATIC RA 250m ASSEMBLED 450m ASSEMBLED 250m KIT 450m KIT 8ARE BOARD 6800 ADAPTER 10 KIT 16M 250m ASSEMBLED 450m ASSEMBLED	& TESTED \$189.95 & TESTED \$149.75 \$169.95 \$125.00 \$-100 System \$12.95 \$ & TESTED \$435.00	The CT 200 H a remth or a collabor OT A CAL CLAS The CT 200 Ha a and a T 354 Inclusion with ANY STOB DUS constraints of Africa instrations of Africa instrations of Africa	CALADOC MICE AND	-wih PRO ONBOARD 3 \$135. \$149.	Z80 VISIONS IOF KIT 200 and POWER ON JUMP 00 EA. 12MH2 95 EA. 4MH2 DARD \$35.00
377 B Br - C Part 300 BBU S DPF AI 378 B Br - C Part 300 BBU S DPF AI 378 B Br - C Part 300 SUPP AI 378 B Br - C Part 300 SUPP AI 378 B Br - C Part 300 SUPP AI 378 B Br - C Part 300 SUPP AI 378 B Br - C Part 300 SUPP AI 378 B Br - C Part 300 SUPP AI 378 B Br - C Part 300 SUPP AI 379 B Br - C Part 300 SUPP AI 379 B Br - C Part 300 SUPP AI 379 B Br - C Part 300 SUPP AI 370 B Br - C Part 300 SUPP AI 370 B Br - C Part 300 SUPP AI 370 B Br - C Part 300 SUPP AI 370 B Br - C Part 300 SUPP AI 370 B Br - C Part 300 SUPP AI 370 B B	ност 50 16 65 - Аласто 16 65 - Аласто 10 00 1 10 0 1 10 0 0 10 0	450ns KIT 32k 250ns ASSEMBLED 450ns ASSEMBLED 450ns KIT DYNAMIC F On board Referth power states or cycle itealing	\$335.00 (& TESTED & TESTED & TESTED S775.00 S675.00 RAM BOARDS " \$'provided with no wa' " typovided with no wa' " typovided with no wa' " typovided with no wa' " typovided with no wa' typovided with no wa' typovided with no wa' status typovided with no wa' typovided wit	ful PROFESSIC Ful 128 Tri-Mos Soft and Soft and	PRICE \$249.00 , ASSEMBLED & TESTED I ASCII NAL KEYBOARDS Charane AGUI WOS Fronting TIL Comparately Comport Fibrary Alpha tack Alpha tack Alp	Change your JAD with this simple k only \$1	"UPGRADE" KIT E 2MH2 Z80 to a 4MH2 version it 7.95 with trade 9.95 purchase. I gree us your 2MH2 Z80 chip iver KIT" includes. 1.8K resistor
The Support Devices Total Support Total Support <thtotal support<="" th=""> Total Support Tot</thtotal>	18 000 18 000 19 000 10 000	EXPANDAR 16K (375ns) KIT 32K (375ns) KIT 48K (375ns) KIT 64K (375ns) KIT JADE PARA INTERFACE § 100 2 Serial Interlaces we netrfaces or 1 Kanssi onterfaces are. Seteral interlaces are.	LLE 64K \$281.00 \$519.00 \$757.00 \$995.00 LLEL/SERIAL KIT \$124.95 KIT \$124.95 KIT \$124.95 KIT \$124.95 KIT \$124.95 KIT \$124.95 KIT \$124.95 KIT \$124.95 KIT \$124.95 KIT \$125.00 \$12	CASSET - Plug decetjunto - Statistical - Statist	Lable by DiP suach mark can be the para also mark can be the para also mark can be be be be be in and the para also mark to be be be be mark to be be be be be mark to be be be be be mark to be be be be be be be be be be be be be mark to be b	MR-8 (8K uses with MR-16T (16K u	1K RAM Ises 2716) KIT \$99.50 1K RAM es 2708) \$99.00 6K uses any M) KIT \$117.00
1910 202 192 200 100 <td>35 135 135 200 200 200 200 200 200 200 200 200 20</td> <td>Cassette works up to Darafiel port JADE V INTERF FEATURES S-100 Bus Compation 32 or 64 Characte 16 lines Graphics (128 x 4 Parallel & Compos On board low-pow</td> <td>ACE KIT \$99.95 tible rs per line 8 matrix) titve video</td> <td>Orespiced for use networks, or 2 with FCC regulations All digital moduli box do UterMM NO AD UterMM A Locate Bul 100 at Bul 100 at Complete Complete Solder the Solder the</td> <td>leit (48 hr. born in) \$279.95</td> <td>-</td> <td></td>	35 135 135 200 200 200 200 200 200 200 200 200 20	Cassette works up to Darafiel port JADE V INTERF FEATURES S-100 Bus Compation 32 or 64 Characte 16 lines Graphics (128 x 4 Parallel & Compos On board low-pow	ACE KIT \$99.95 tible rs per line 8 matrix) titve video	Orespiced for use networks, or 2 with FCC regulations All digital moduli box do UterMM NO AD UterMM A Locate Bul 100 at Bul 100 at Complete Complete Solder the Solder the	leit (48 hr. born in) \$279.95	-	
MOXE OC 1301 (Corr	ator 7 500 0/er 2 60 0/er 2 60 5 00 5 00 5 00 5 00 7 50 7 50	Powerful software cursor, home, EOI character, etc. Upper case, lower Black-on-white stopper case, lower Black-on-white stopper case, lower time a stopper case, lower time a stopper case, lower time a stopper case, lower time a merchant community and stopper stopper cases and to be repaind requires a do mer and the system time and the stopper stopper cases and to be repaind requires a do merchant time and stopper stopper cases and the systematic stopper s	included for _, Scoll Graphics/ case & Greek white-on-black ARE CT 1000 CALENDAR Down that a real time clock becomes instantly available to be the second of the second e date, and counters are set DNAL FUNCTION a complemented by hardware thomasca software COMPU/ time calculation areas on that	I MH2 Crue indeme one internet for USEC in Ord USEC in Bonn offens code person Double side Sitk screen p JG-RT ASSEM JG-RT ASSEM JG-RT ASSEM JG-RT ASSEM	CLOCK FOR S-100 BUS to Occiliator dent interrogrammer to table 15 bit counter in 10 bit counters 10 bit counte	WRIT 17024 182 1943 direction and 1944 direction an	04 6834 9 your ALTAR INSAI Computer odule Board and External EPROM Aer Unit is connected to the Com- tom connector company to by White computer r Processor and let the Computer to Read EPROM's Contents into
CONNECTORS $DB = 25P$ \$3.00 $DB = 25S$ \$4.00 COVER \$1.50 44 Pin = PC & EYE \$1.95 44 Pin = PC & EYE \$1.95 44 Pin = WW \$2.50 86 Pin = (6800) PC \$5.00 86 Pin = (COSMAC ELF) \$5.00 PC 100 Pin = (Imsai) PC \$3.75 100 Pin = (Imsai) WW \$4.25	MEMOR for KIM– 8K RAM 8K EPROI	algebraic, trigonometric, b bs solied without the net software. Buy H COMPD TIME CTIOD \$11 COMPD TIME CTIOD \$11 COMPD TIME CTIOD \$13 COMPUTE PO Brand BLED & TESTE Y PLUS 1 (21L02)	siz arthmetic problems call of developing sopularizated Your Way 39 K \$245 Assembler 5 State State Assembler 5 State Sta	RETAIL Discounts	Comp 5351 LAWNDA STORE HOUR s available at O blbs, for shippi	West 144th ALE, CALIFI (213) 679-33 S: Monday EM quantitie	ducts Street ORNIA 90260 813 Friday 9–7 Saturday 9–5



SN/200N 16 SN/201N 16 SN/201N 18 SN/201N 19 SN/201N 19 SN/201N 10 SN/201N 10 SN/201N 10 SN/201N 10 SN/201N 10 SN/201N 10 SN/201N 10 </th <th>11 kam about he base concepts of s, uches, base, decodes, multi- 's, ROMs, and much, much more. - FO Dore compt 11', 21', 21' & d'' kanothe</th>	11 kam about he base concepts of s, uches, base, decodes, multi- 's, ROMs, and much, much more. - FO Dore compt 11', 21', 21' & d'' kanothe
SN7405N 20 SN7476N 35 SN74164N .89 DWBOOK II This roume will introduce you to the fabru	
SN7406N 29 SN7478N 5.00 SN74165N 89 SN7407N 29 SN74780N 5.00 SN74166N 125 SN7407N 29 SN74780N 5.00 SN74166N 125 SN7407N 20 SN7482N 99 SN74177N 1.95 SN7409N 20 SN7483N 59 SN74717NN 1.95 THE 555 TIMER APPLICATIONS 55,95 BUGBOOK III BUGBOOK III	
Strarton 18 Strarton S	IVIZ, Jostafas A. Timo WRAP • STRIP • UNWRAP.• 56.95 Bestes having method values for the rester completely address the WIRE WRAP WIRE — 30 AWG 95 ft min \$1.25 Soft \$1.95 thorft \$2.95 thorft \$1.50.00 95 ft min \$1.25 Soft \$1.95 thorft \$2.95 thorft \$2.95 thorft \$1.50.00 95 ft min \$1.25 Soft \$1.95 thorft \$2.95 thorft \$2.95 thorft \$1.50.00 95 ft min \$1.25 Soft \$1.95 thorft \$2.95 thorft \$1.50.00 95 ft min \$1.25 Soft \$1.95 thorft \$2.95 thorft \$2.95 thorft \$1.50.00 95 ft min \$1.25 Soft \$1.95 thorft \$2.95 thorft \$1.50.00 95 ft min \$1.25 Soft \$1.95 thorft \$2.95 thorft \$2.95 thorft \$1.50.00 95 ft min \$1.25 Soft \$1.95 thorft \$2.95 thorft \$1.50.00 95 ft min \$1.25 Soft \$1.95 thorft \$2.95 thorft \$1.50.00 95 ft min \$1.25 Soft \$1.95 thorft \$1.50.00 95 ft min \$1.25 Soft \$1.95 thorft \$1.50.00 95 ft min \$1.25 Soft \$1.95 thorft \$2.95 thorft \$1.50.00 95 ft min \$1.25 Soft \$1.95 thorft \$2.95 thorft \$1.50.00 95 ft min \$1.25 Soft \$1.95 thorft \$2.95 thorft \$1.50.00 95 ft min \$1.25 Soft \$1.95 thorft \$1.50.00 95 ft min \$1.25 Soft \$1.95 thorft \$1.50.00 95 ft min \$1.25 Soft \$1.95 thorft \$1.95 thorft \$1.50.00 95 ft min \$1.25 Soft \$1.50 thorft \$1.50 thorft \$1.50.00 95 ft min \$1.25 Soft \$1.50 thorft \$1.50 thorft \$1.50.00 95 ft min \$1.50 thorft \$1.50 t
SN/1415N 2:5 SN/1422N 4:3 SN/1417N 79 Anature factor SN/1417N 150 SN/1417N 2:5 SN/1473N 1:5 SN/1417N 1:5 SN/1417N 1:5 SN/1417N 1:5 SN/1417N 1:5 SN/1417N 1:5 SN/1418N SN/1418N SN/1418N 1:5	SPECIFY COLOR — White - Yellow - Red - Green - Blue - Black Mar A The Mar A The Mar A The The programming and Concerned and March 2005 Concerned and Co
SN7423N 25 SN7497N 3.00 SN74184N 1.95 OP AMP MANUAL by Howard M. Berlin W38H \$9.00 bdack of update electrons, breakouting a bubbok V. Integrates the digital constants SN74225N 29 SN74107N 3.9 SN74185N 1.35 An asprement quick to application of opentional ampties. Over 25 stopen- spectration and phases of Up Amps SN74107N SN74107N <t< td=""><th>el Bachoox V Moo Linement of instruction Deal & laboratory Strips 1" of insulation Specify — Blue-Yellow-White-Red Strips 1" of Insulation Specify — Blue-Yellow-White-Red replacement DISPENSER SPOOLS FOR WD 30</th></t<>	el Bachoox V Moo Linement of instruction Deal & laboratory Strips 1" of insulation Specify — Blue-Yellow-White-Red Strips 1" of Insulation Specify — Blue-Yellow-White-Red replacement DISPENSER SPOOLS FOR WD 30
SN4/29N 3/9 SN/4110N 1.52 SN/4119N 1.62 Bd00 interpreter debuger. A program for strama, debugging and storing ANU InAVUBURA. Were straphilded SN/420N 20 SN/412N 35 SN/4119N 1.25 SN/4119N 1.25 SN/421N 20 SN/412N 39 SN/419N 1.25 SN/419N 1.26 SN/421N 25 SN/412N 39 SN/419N 7.97 SOMPIETE MANUAL FOR Objects SUST at base increase of during and products SN/423N 25 SN/412N 49 SN/419N 7.97 SOMPIETE MANUAL FOR Objects to Lobe short during and John Broots SN/423N 25 SN/412N 49 SN/419AN 89 Familiarizes technician or hobbytixt with basic theories behind digital dicks. Includes trouble short SN/438N 25 SN/412EN 49 SN/419SN 58 Caracteristics of dicks, soldering techniques, clock compoond taba heats and construction fully	Interupti integration mo MSL Specify Dille, yellow, writte of red \$1.360/spool
SN7440N 20 SN74120N 7.5 SN74198N 89 SN7441N 89 SN74138N 7.5 SN74197N 89 125" dia. 51 SN7442N 49 SN74138N 7.5 SN74197N 89 Xc209 Red 5.51 SN7413N 7.5 SN74197N 89 Xc209 Red 5.51 SN74142N 2.95 SN74199N 1.49 Xc209 Green 4.51	190° dia. XR-L555 \$1.50 XR2242CP \$1.50 111 Red 5/51 Micro-Power version of the popular 555 Timer and directly generating timing pulses in mi- nutes, hours and days or up to Practision timing pulses in mi- nutes, hours and days or up to
SN/4445X /5 SN/4144N 2.95 SN/4211 1.1 XC2U9 Yellow 4.151 . 2007 fat	111 Orange 4/81 1/15th the power and operates 1 year by using two. Reduces 1 www. and the second s
SN7451N 20 SN74151N 59 SN7436N 69 XC22 Orange 4/31 XC356 Orange 4/3 SN745NN 20 SN74153N 59 SN7436N 69 SN745N Clear 4/31 XC356 Orange 4/31 XC356 Clear 4/31 XC356 Orange 4/31 XC356 Clear 7/3 SN745NA .20 SN7415N .79 SN7436N 69 SN7459A .25 SN74155N .79 SN7436N .69 SN7459A .20 SN74155N .79 SN74360N .69 SN7459A .20 SN74155N .79 SN7430N 1.95 SN260N .20 SN74155N .79 SN7430N 1.95 .20 SN260N .20 .20 .20 .20	W ⁺ x W ⁺ x 1/16" Flat XR2206KA-\$14.95 XR2206KB-\$19.95 xR205 \$ 8.40 xR1489 1.39 xR256\$ \$ 3.20 xR210 4.40 XR1800 3.20 xR2567 2.98 xR215 4.40 XR266 4.40 xR3403 1.95
SN7470N 29 SN74157N 65 SN74393N 1.95 CD4000 23 C/MOS C04070 55 MAN 1 Common Ande+md 270 2.95 MAN 650 Common Ande+md 200 2.95 MAN 670 Common Ande+md 200 2.95 MAN 670 Common Ande+md 2.02 2.95 MAN 670 Common Ande+md <th>.0560 99 XR567CP .99 XR2211 5.25 XR4202 3.60 1 .560 99 XR567CT 1.25 XR2212 4.35 XR4212 2.05</th>	.0560 99 XR567CP .99 XR2211 5.25 XR4202 3.60 1 .560 99 XR567CT 1.25 XR2212 4.35 XR4212 2.05
C04006 119 CD4076 1.39 MAN 4 Common Cathod-red 187 195 MAN 6740 Common Cathod-red C04007 25 C04030 49 CD40618 .23 MAN 520 Common Anode-preten 300 125 MAN 6750 Common Cathod-red C04009 49 CD4035 99 CD4082 .23 MAN 72 Common Anode-preten 300 125 MAN 6760 Common Cathod-red C04001 49 CD40401 19 CD40303 .99 MAN 72 Common Anode-red .300 .92 MAN 6760 Common Cathod-red .94 .70 .7	=1 560 99 XR148ECN 3.85 XR2264 4.25 XR4739 1.15 560 99 XR1488 1.39 ZENERS — DIODES — RECTIFIERS 1 300 99 ZENERS — DIODES — RECTIFIERS
CD3013 33 CD4043 89 MC14410 14 95 MAN 82 Common Anode-yellow 300 99 DL704 Common Anode-red CD4013 139 CD4044 95 MAN 82 Common Cathode-yellow 300 99 DL704 Common Anode-red CD4015 119 CD4044 1.79 MC14419 4.95 MAN 820 Common Anode-ronge 300 99 DL704 Common Anode-red CD4015 119 CD4046 1.79 MC14419 4.95 MAN 3620 Common Anode-red MC14417 Common Anode-red CD4016 1.00 99 DL747 Common Anode-red CD4016 1.9 CD4047 2.50 MC14413 19.55 MAN 3630 Common Anode-red 0.99 DL746 Common Anode-red CD4016 4.9 CD4047 2.50 MC14433 19.55 MAN 3630 Common Anode-red	. 300 .99 1N/764 3.3 400m 4/1.00 1N4005 600 PIV 1 AMP 10/1.00 .300 .99 1N/751A 5.1 400m 4/1.00 1N4006 800 PIV 1 AMP 10/1.00 .600 1.25 1N/752 5.6 400m 4/1.00 1N4007 1000 PIV 1 AMP 10/1.00
C04017 1.19 C04048 1.35 MC14507 PM MAN 3540 Common Ande-range 300 99 DLV47 Common Ande-red C04018 99 C04094 4.9 MC14507 99 MAN 4510 Common Ande-reange 300 .99 DLV47 Common Cathod=red C04019 49 C04050 .49 MC14562 1.45 MAN 4510 Common Ande-range 400 .99 DLV50 Cammon Cathod=red .400 .99 DLV50 Cammon Cathod=red .400 .99 DLV30 Cammon Cathod=red .400 .99 PLV30 Cammon Ande	
CD4023 23 CD4059 9.95 C04511 1.29 MAN 4510 Common Anode-yetlew 4.00 99 FMD503 Common Anode-yetlew CD4024 79 C04650 1.49 CD41515 2.95 MAN 4510 Common Anode-yetlew 4.00 99 FMD507 Common Anode Yetlew FMD507	0500) 500 99 1N5236 7.5 500m 28 1N4738 8.2 1w 28 510) 500 99 1N456 25 40m 61/100 1N4742 12 1w 28 500 19.95 1N458 150 7m 61/100 1N4744 15 1w 28 500 19.95 1N458 150 7m 51/100 1N1135 30 PU/3 3AMP 1.60
74C00 39 74C183 3.00 MAN 6660 Common Ander-arage 560 99 5082-7340 4 x 7 Sgl. Digit-Hexad	ecimal 500 22.50 11N4002 100 P/V 1 AMP 12/1.00 1N1185 150 P/V 35.AMP 1.70 DCK CHIPS 11N4004 400 P/V 1 AMP 12/1.00 111185 200 P/V 35.AMP 1.80 S 9.95 4.95 SCR AND FW BRIDGE RECTIFIERS 3.00 3.00
74C14 3.00 74C95 2.00 74C195 2.75 CA2023 2.15 CA3033 1.60 MMS725 2.95 MMS312 74C30 65 74C191 2.90 74C292 9.95 CA2023 2.56 CA30363 1.60 MMS725 2.95 MMS312 74C30 65 74C151 2.90 74C292 8.95 CA30335 2.48 CA3039 1.50 MMS726 1.95 MMS314 74C42 2.15 74C154 3.00 74C925 1.45 CA3039 1.35 CA3039 3.75 MMS738 2.95 MMS318 74C44 4.75 74C157 2.15 740525 1.95 CA3039 1.30 CA3039 3.75 MMS738 2.95 MMS318 74C48 4.75 74C157 2.15 74C925 1.35 CA3039 1.30 CA3130 1.39 DM8864 2.00 MMS318	4,95 C36D 15A @ 400V SCR2N1849) \$1,95 4,95 C38M 35A @ 600V SCR 1,95 6,95 2N2228 1,6A @ 300V SCR 6,9 9,95 MDA 980-1 12A @ 50V FW BRIOGE REC. 1,95
74C73 1.50 74C160 3.25 80C95 1.50 CA3(59) 3.25 CA3161 1.25 DM8865 1.00 MM5841 74C74 115 74C161 3.25 80C97 1.50 CA3060 3.25 CA3160 1.25 DM8865 1.00 MM5841 78MG 175 MX30H 3.25 CA3060 3.25 CA3160 1.25 DM8887 .75 7001 MX00H 80 LINEAR LM73N 1.00 LA3080 35 CA3400 3.50 5030 7.95 cammar LM30H 35 LINEAR LM73H 3.25 CA3080 3.50 5030 7.95 cammar	9.95 5.95 -segment LED driver anode LEDs \$.99 MPSA05 -segment LED s .99 -segment LED s
LM301CM .35 LM340T-8 125 LM741CN .35 H725 CBUDERTAIL — LOW PROFILE (TIN) SOCKETS LM302H 100 LM340T-8 125 LM747H .79 8 pm LP S 17 16 15 LM305H 60 LM340T15 125 LM747H .79 14 pm LP 20 19 18 22 pm LP S 22 pm LP S 3 LM305CN H .35 LM340T18 1.25 LM747H .79 14 pm LP 20 19 18 22 pm LP 32 24 pm LP 33	7 36 35 TIS133 5/1.00 PN3567 3/1.00 PN4249 4/1.00 3 37 36 TIS135 5/1.00 PN3568 4/1.00 PM4250 4/1.00 5 44 43 40409 1.75 PN3569 4/1.00 PM4250 4/1.00
LM308H 100 LM30724 1.25 LM374N 339 18 pm 19 29 28 27 LM309H 110 LM350N 1.00 LM350N 1.00 LM3030H 90 20 pm 19 .34 .38 .30 SOLDERTAIL STANDARD (TIN) 40 pm 1.P 6 LM309H 110 LM370N 1.15 LM370H 1.15 LM304H 1.19 LM300CN 1.15 LM370H 3.25 LM1305H 1.40 16 pm ST 30 27 25 24 LM305H 26 pm ST 53 86 pm ST 1.33 LM310CN 1.15 LM370H 3.25 LM1305H 7.40 16 pm ST 30 27 25 30 CM 100 100 100 100 100 100 100 100 100 10	3 62 61 40673 1.75 MFSS702 57,100 2M4412 47,100 9 90 918 4/10.00 2M3704 57,100 2M403 4/1,00 126 15 2M2213A 3/1.00 MFS3704 57,100 2M403 57,100 16 19 2M221A 3/1.00 2M5370 57,100 2M4059 5/1.00
LM311N .90 LM380N 1.25 LM131VN 2.39 24 pm ST 49 45 42 SOLDERTAIL STANDARD (GOLD) LM317X 6.50 LM380N 99 LM1414N 1.75 6 pm SG 5.30 27 24 SOLDERTAIL STANDARD (24 pm SG 5.7 LM319N 1.30 LM381N 1.79 LM1458CNH 59 14 pm SG 35 32 29 24 For ST 28 pm SG 11 LM319N 1.30 LM382N 1.79 MC1486 1.95 16 pm SG 35 32 29 24 for ST 28 pm SG 11 LM319N 1.30 LM382N 1.79 MC1486 1.95 16 pm SG 35 32 29 24 for ST 28 pm SG 11 LM319N 1.30 LM382N 1.79 MC1486 1.95 14 pm SG 35 32 29 24 for ST 28 pm SG 11 LM319N 1.30 LM382N 1.79 MC1486 1.95 14 pm SG 35 32 29 24 for ST 28 pm SG 11 LM319N 1.30 LM382N 1.79 MC1486 1.95 14 pm SG 35 32 29 24 for ST 28 pm SG 11 LM319N 1.30 LM382N 1.79 MC1486 1.95 14 pm SG 35 32 29 24 for ST 28 pm SG 11 LM319N 1.30 LM382N 1.79 MC1486 1.95 14 pm SG 35 32 29 14 pm SG 35 32 29 14 pm SG 11 LM319N 1.30 LM382N 1.79 MC1486 1.95 14 pm SG 35 32 29 14 pm SG 35 32 14 pm SG 35 34	21/2369 5/1.00 24/3766 5/1.00 24/3766 4/1.00 5/21/2369 4/1.00 MPS376 5/1.00 276598 4/1.00 5/21/23694 4/1.00 MPS376 5/1.00 276599 5/1.00 1/00 50 1/00 50 2/21/2484 4/1.00 24/3711 5/1.00 PN1513 5/1.00
UM320k-52 1.35 NE510A 6.00 114196N 35 10 00 30 32 44 123 WIRE WRAP SOCKETS (GOLD) LEVEL #3 LM320k-15 1.35 NE531H 3.00 MC1741SCP 3.00 8 pin WW 5.40 38 .35 22 pin WW .9 LM320k-15 1.35 NE531H 3.00 LM220h 2.55 10 pin WW 5.40 38 .35 22 pin WW .9	5 159 145 24/2300 4/1.00 24/372A 1.05 Ph0138 5/1.00 24/2307 5/1.00 24/372A 1.00 24/3736 24/2325 5/1.00 24/3772 2.25 24/321 5/1.00 5 85 .75 MJE295 1.25 24/323 1.00 24/349 3/1.00 5 95 85 24/3053 2/1.00 24/3903 4/1.00 24/5951 3/1.00
LM3201-5 125 NE550N 1.30 LM32065N 89 LM3201-52 1.25 NE555V 39 LM3200M(3401),49 LM3201-12 1.25 NE556 99 LM3200M(3401),49 LM3201-12 1.25 NE5569 5.00 LM3209 125 LM3201-12 LM3209 125 LM3201-12 LM3209 125 LM3201-12 LM3209 125 LM3201-12 LM3209 125 LM3201-12 LM3209 125 LM3201-12 LM3209 125 LM3209 125 LM320	PER ASST: 10 0 10 10 10 10 10 10 10 10 10 10 10 1
LM320T-13 1.25 NE5528 5.00 LM7525H 90 ASST.1 5 ea. 27 OHM 12 OHM 12 OHM 22 OHM LM320T-24 1.25 NE565H 1.75 LM753AH .75 5 ea. 27 OHM 30 OHM 39 OHM 47 OHM 56 OHM 1.40 LM322H - 5 .595 NE565N 1.25 B038B 4.95 68 OHM 82 OHM 100 OHM 120 OHM 150 OHM 56 OHM 1.74 LM322H - 1.80 NE5650N 1.75 LM75450 49 ASST.2 5 ea. 180 OHM 82 OHM 100 OHM 300 OHM 300 OHM 300 OHM 1/4 LM329H .99 NE5670H 1.75 T_57 T_5110H 36 ASST.2 5 ea. 180 OHM 220 OHM 300 OHM 300 OHM 1/4	22 pl .05 .04 .03 .0047µF .05 .04 .03 WATT 5% 50 PCS. .47 pl .05 .04 .03 .01µF .05 .04 .03 100 pl .05 .04 .03 .02µF .05 .04 .03 WATT 5% 50 PCS. .05 .04 .03 .02µF .05 .04 WATT 5% 50 PCS. .05 .04 .03 .04µF .05 .04 .05 .04 .03 .04µF .05 .04 .03 .04µF .05 .04 .05 .04 .03 .04µF .05 .04 .03 .04 .03 .075
LW340V-5 135 NE557V 99 75452CN 39 LW340V-5 135 NE557V 99 75452CN 39 LW340V-6 135 NE570 10.50 75453CN 39 LW340V-6 135 LW703CN/H 45 75454CN 39 3.3K 3.9K 4.7K 5.6K 6.6K	100 YOLT MYLAR FLM CAPACITORS WATT 5% 50 PCS. .001ml 1 1 0.7 022ml 13 .11 .08 .0022 12 10 0.7 .027ml 13 .11 .08 .0022 12 10 0.7 .047ml .21 .17 .13 .0047ml 12 .10 0.7 .1ml .27 .23 .17 WATT 5% 50 PCS. .01ml .12 .10 .07 .2ml .33 .27 .22
LM340k-18 1.35 LM710N .79 75494CN 89 224 27K 33K 39K 47X LM340K 21 35 LM710N 39 RC4151 5.95 55K 68K 82K 100K 120K 1/4 LM3407-5 1.25 LM723H .55 RC4194 5.95 100K 120K 1/4 LM3407 -1.25 LM723H .55 RC4195 4.49 ASST.6 5.8. 300K 470K 550K 680K 680K 82K 120K 120K 120K 120K 120K 120K 120K 12	+20% IIPED TAVITALIMIS (50.10) CAPACITORS +20% IIPED TAVITALIMIS (50.10) CAPACITORS 1/35V 28 23 .17 1.5/35V 30 26 21 15/35V 28 .23 .17 2.2/25V 31 27 22 2/2/35V 28 .23 .17 3.3/25V 31 27 22 WATT 5% 50 PCS. 47/35V 32 28 23 .33/35V 28 .23 .17 4.7/25V 32 28 23 .47/35V .28 .23 .17 4.7/25V .32 .28 .23 .47/35V .28 .23 .17 4.7/25V .32 .28 .31 .47/35V .28 .23 .17 4.7/25V .32 .28 .23 .17 4.7/25V .32 .28 .23 .17 4.7/25V .38 .31 .25 .31 .25 .31 .25 .31 .25 .31 .25 .31 .25 .31 .25 .31 .25 .31 .25 .31 .25 .31 .31 .31 .31 .31 .31 .31 .31 .31 .31
741503 23 /41574 35 /415160 89 741505 29 741576 35 7415161 89 741505 29 741576 35 7415162 89 741506 23 741576 35 7415162 89	WATT 5% 50 PCS. 58/35% 28 23 17 10/25% 40 35 29 \$9.95 ea. 10/35% 28 23 17 15/25% 63 50 40 Avia Leed Avia Leed Radia Lead Radia Lead Radia Lead Radia Lead
74LS10 2.3 74LS85 .99 74LS164 .99 Sa.U0 minimum Urger = 0.5. Funds Only Spec Sheets = 25g 74LS13 49 74LS86 .5 74LS175 .79 .74 <th>le—Send 35¢ stamp 1.0/50V .16 .14 .11 .4/50V .16 .14 .11 3.3/60V .14 .12 .09 .10/16V .15 .13 .10 4.7/28V .15 .13 .10 .10/28V .15 .14 .11 10/25V .15 .13 .10 .10/28V .16 .14 .11</th>	le—Send 35¢ stamp 1.0/50V .16 .14 .11 .4/50V .16 .14 .11 3.3/60V .14 .12 .09 .10/16V .15 .13 .10 4.7/28V .15 .13 .10 .10/28V .15 .14 .11 10/25V .15 .13 .10 .10/28V .16 .14 .11
74/527 29 74/535 79 74/5192 89 74/528 29 74/5196 89 74/15198 89 74/520 23 74/5109 .35 74/15194 89 74/522 29 74/5109 .35 74/5195 89 74/520 23 74/5109 .35 74/5195 89 74/540 29 74/5109 .35 74/5195 89	PHONE 22/25V .17 .15 .12 4.7/25V .15 .13 .10 ORDERS 22/50V .24 .20 .18 4.7/50V .16 .14 .11 WELCOME 47/25V .19 .17 .15 10/16V .14 .12 .09 (415) 592-8097 100/25V .22 .21 .19 10/25V .15 .13 .10
741542 69 741532 99 7415257 69 741547 69 7415132 79 7415260 55 741551 22 7415136 39 741537 59 741555 23 7415136 69 741537 59 741573 35 7415139 69 7415370 195 741573 35 7415139 69 7415370 195 741573 35 7415139 69 7415370 195	100/50V 35 30 28 47/50V 24 21 19 220/25V 32 28 25 100/16V 19 15 14 220/25V 32 28 25 100/16V 19 15 14 220/50V 45 44 38 100/25V 24 20 18

SYSTEMS

Intel 8085 with PASCAL






What's New?

The AID-80F is a complete disk based computer from MOSTEK that provides for hardware and software development and debug. The heart of the AID-80F is the SDB-80 which combines the Z-80 processor with 16 K bytes of on board programmable memory. The

Vector 1 Computer Now in Rack Mount Kit



RAM-80 memory and 10 expansion board includes 16 K bytes of programmable memory and four 8 bit IO ports. The FLP-80 flexible disk drive controller board interfaces the SDB-80 with up to four drives with soft sector format. An optional board, the AIM-80, allows real time in-circuit emulation with extensive debug, trace and diagnostic capabilities. Software programs and features include: monitor, text editor, assembler, relo-cating linking loader, debugger and a peripheral interchange program that takes completely unformatted soft sector diskettes, formats them to IBM 370, and records the system software. The program also copies files from disk to disk, disk to peripheral, or from any peripheral to any other peripheral. The AID-80F is priced at \$5995; each board is also available separately. Contact MOSTEK Corp, 1215 W Crosby Rd, Carrollton TX 75006.■

Circle 578 on inquiry card.


Vector Graphic Inc has announced availability of its Vector 1 computer in a new rack mount kit. The complete kit comprises a card cage, assembled and tested 18 slot mother board with 18 connectors, . card guides and locking buttons for 18 cards. The mother board is fully shielded to reduce noise on the bus. The price is \$225. A companion power supply kit, designed for rack mounting, also is available. The 18 A 8 V, 2.5±16 V custom supply provides power for a full 18 boards. Transformer has primary taps for 110 V, 120 V and 130 V. Price for the supply kit, including mounting bracket, fuse and all hardware, is \$90. Further information may be obtained from Vector Graphic Inc, 790 Hampshire Rd, Westlake Village CA 91361.

Circle 579 on inquiry card.

Bytemaster from Digital Group



The Digital Group's first completely integrated computer package, the Bytemaster, features either 18 K or 32 K of programmable memory, but will support up to 64 K memory if desired. The Bytemaster is fully wired to support various external peripherals with provisions for expansion. User options include a printer, monitor, and additional digital cassette minifloppy, or standard floppy disk drives plugged into any of the four available IO ports. The unit comes in a metal cabinet mounted on a heavy duty metal yoke and is priced at \$3245 for the top of the line Master 4 Model (minifloppy, 32 K of programmable memory, fully assembled). Details are available from The Digital Group Inc, POB 6528, Denver CO 80206. Circle 580 on inquiry card.



The 85/P, a programmer's workbench from Northwest Microcomputer Systems Inc, is a complete system which includes:

- 8085 processor with 54 K bytes of static programmable memory.
- One megabyte of storage in two double density Shugart floppy disk drives.
- 24 by 80 high resolution display.
- Two serial ports for printer and second terminal or modem.
- A choice of solid oak or walnut cabinet.

The system provides a 700 lines per minute PASCAL compiler and interpreter, random and sequential files, a screen oriented editor, interactive source linked debugger, plus documentation and a 90 day warranty.

The 85/P costs \$7495. Delivery is quoted at 30 to 60 days, with Northwest Microcomputer Systems paying for delivery on any order shipped later than 60 days. A variety of options are available, including a complete turnkey screen oriented accounts receivable package. The system also supports CP/M, FORTRAN, BASIC and 8080 compatible software. Contact Northwest Microcomputer Systems Inc, 121 E 11th, Eugene OR 97401.

Circle 581 on inquiry card.

Small Business Computer Systems

A complete small business accounting system, Micro Executive, has been announced by Microcomputer Business Systems Inc, 1776 E Jefferson St, Rockville MD 20852. The system is said to include accounts receivable, accounts payable, merchandise inventory, fixed assets inventory, payroll, financial reporting, and general ledger. The company has announced a computer system called Micro Executive II which consists of an 8080 processor, 64 K bytes of user memory, two full-size Shugart Associates floppy disk drives (Models 801 or 851 for either a total of 630,000 bytes or 1.2 million bytes of secondary storage). The system also comes with a Lear Seigler 80 by 24 video display terminal and a 30 cps printing terminal. Optional terminals, printers, and hard disk drives are available.

Circle 582 on inquiry card.

					_	
SAIDO SALA STATIC MEMORY BOARD Neutres: 1. ULLY STATIC - usable with all DMA devices. 2. BUFFERED - with noise suppressed control inputs. 3. MODULAR - populated in 1k increments. 3. MODULAR -	• Q-BUS STATIC • MODULAI • ADDRESS • MAPPABI ASSEMBLED, TESTED & BURNED IN LARGEST &	NI R • PI SABLE TO 128K LE IN 4K INCRE	UFFERED AND OISE SUPPRESS ROM COMPATIE WORDS MENTS COMPLETE KIT \$11090 MEMORY AVAILA Y WIRE WRAI	SED ILE ILE IDO ABLE COM KIT	SLOT EXPANDAE ne male and ferr ackplanes to be male may be use bard. ET—ground plan lines. IABLE—SAE 81 contact IPLETE \$6600 S-100 E	ABLE MOTHER BOARD BLE BACKPLANE—in tale connectors enable plugged together, or the ed in place of an extender ne decouples all signal 00 phenolic body, gold connectors. ASSEMBLED \$8900 XTENDER BOARD with connector ouble-
Kit ASSEMBLED 8K \$27000 \$29600 16K \$44000 \$46500 24K \$58000 \$61200 32K \$69500 \$74000 PRICES QUOTED ARE FOR 300ns MEMORIES KITS ANO ASSEMBLED UNITS INCLUDE DOCUMENTATION	MICRO CPU CARE ON BOARD REGULA	ON THE MARKET" D WITH S-100 BUS. 3 ATORS FITS ALL STAN ET CONFIGURATIONS \$2395	No. 2 UNIVERSAL BOAI SOCKET WITH SPACING MADE PUTER MANUFACTUR BOARO 1600 + HI SIZE 4-7/8" x7-5/8"	0.10" CONTACT BY LEADING COM- RER AS "IN HOUSE" DLES.	B	Computer boards \$1795 UILD YOUR OWN DGIC PROBE
MAXI SWITCH KEYBOARDS UNENCODED - MOUNTED ON G-10 GLASS EPOXY BOARDS METAL FRAME KEEPS KEY SWITCHES SECURELY IN F No. 1 -53 key main keyboard -10 auxiliary & cursor control keys -11 key numeric pad Bank of 5 auxiliary power and control, rocker arm switches-one of them lights up. BEIGE METAL FRAME	ntrol vitch \$29 ⁹⁵	HAS ON BO KEYBOARD HEX PAD OI PERIPHERAL	NEW DARD UV PROJ SECTION OF 5 F 15 KEYS AND KEYS. 89 KEY CODED for or	M, A MAIN 8 Keys, A 0 16 More 's Total &	DIODES 1N4001 1N4003 1N4007 1N250 1N3909 BRIDGES FAST RECOVERY 1N4436/T	SUPPLY PARTS
\$39 ⁹⁵ NO. 2 KEYBOARD WIRE WRAP SOCKET CONNECTOR FOR NO. 1 KEYBOARD \$2 ⁹⁵ NO. 2 KEYBOARD TTL COMPATIBLE	\$9 ⁹⁵ FOR \$2 ⁹⁵		MINIATURE	ads -20.0.40 \$249	PR -10F 5% ZENER: IN4733A IN4739A IN4744A VOLTAGE F UA723-VARIABLE	100V at 12A \$3.7 S
BUILD YOUR OWN PAPER TAPE READER 1/10" CENTER STACKABLE PHOTO TRANSISTORS 10/\$960 REED RELAY 400 OHMS \$149 7/\$975 I.C. SOCKETS LOW PROFILE-SOLDER	TMS-4045-4 450 HM-472114 300	fo ASSORTMENT O	16 BUTTON 4x4 MATRIX EN ssional touch CARBI or P.C. BOARD WO F SIZES FROM NO. 10 MIX/\$1249	DE DRILL BITS RK 55 TO NO. 70	CROWBAR CIRCUIT	AMP TO-220 2/9
GOLD WIRE WRAP SOCKET STRIPS GOLD INLAID MAKE UNIVERSAL END AND SIDE WRAP BOARDS 7 PIN STRIP TOP VIEW 8 PIN 10/\$1.59 14 PIN 10/\$1.59 16 PIN 10/\$1.99 12 PIN 3 LEVEL 48c SIDE VIEW 21 EVEL 48c 28 PIN 5/\$1.89 14 PIN 3 LEVEL 48c SIDE VIEW 22 PIN 28 PIN 5/\$1.99 14 PIN 3 LEVEL 56c 40 PIN 4/\$1.99	TIN 10/\$1.35 10/\$1.49 10/\$1.59 5/\$1.49 5/\$1.59 5/\$1.69 4/\$1.69	PHOTO TRANSISTORS SIMILAR TO FPT 100 4/98c PHOTO DARLINGTONS MOTOROLA 4/98c	OPTO DEVICE ULTRA HIGH SPEE PHOTO DETECTOR 0.5 ns RISE TIME \$3.75	EXTREMELY SENSITIVE LIGHT-ACTIVATEO	INFRA RE DETECTO ULTRA LOW LE PIV 7V I on Ima HEWLETI-PACK. JUMBO-RED HIGH EFFICIEN LED ON BOARD STATUS INDICATOR 6/	SULAR CELLS 2x2 cm 130ma \$495 159 ea. 10/\$9 ARD HIGH INTENSITY
GOLD EDGE CARD CONNECTORS WIRE WRAP POST Vo. 1 No. 2 No. 3 2 LEVEL JAC185/2·2 SINGLE ROW. 25 2 VH31/1C86 100 %2c INGLE ROW. 18 SINGLE ROW. 22 2 VH31/1C86 100 %2c INM CONNECTOR FIN CONNECTOR 0.125° CONTACT WITH 0 LISE" CON 1.55° CON CONTACT SPACING 3 LEVEL 99c 99c 99c 99c 99c	HI-REL GOLD WIRE WRAP SOCKET PIN 100/\$990 1000/\$7900 LIST PRICE 29c	OP AMPS SINGLE 709 10c 741 12c DUAL MC1458 39c QUAD LM3900 49c	DIODES IN91 15c IN270 12c IN914 15c IN3600 15c IN4148 10c	TRANSISTORS 2N2222 12c 2N3904 12c 2N3906 12c 2N3053 49c	D/A CONVERTER SIGNETICS NE5008 \$995	SUB MINIATURE CRYSTAL FILTER 455 KHZ WITH DATA \$295 \$295 3/88(
EG250 2500V at 350mA 95c HV60EL 6KV at 25mA \$1.95 SUBMINIATURE 20KV at 100mA \$2.95 FOR UNDER	8 HOUR PROCE	FUND DR BY SURF	ACE MAIL, IF SPECIFI LED DEVICES EXCI EY ORDER, CERTI	FIED OR CASHIER	D 6% SALES TAX MINIMUM S CHECK.	F. Reichert Sales 1110 E. GARVEY AVE. W. COVINA, CA. 91790
LIQUID CRYSTAL DISPLAY No. 1).4" CHARACTER WITH CONNECTOR \$695 LITEMS XUBJECT TO PRIOR SALE	RICO. U.S \$350 ALL O CHASE CITIZENS. 1 CANADIAN	LOS ANGELE. (213)967 LMN ELECTI 1042 E GARVEY AV. (VINCENT & SAN B TUE 10 SAT 10 8- CLOS	S 4611 RONICS W COVINA, CA. : IEROD. FWY)	OP INTO ONE OF PORTLAND (503) 646 WIZARD OF B225 SW CIRRUS OR (KOLL BUS CNTR/WASH	4044 PARTS BEAVERTON. ORE	DENVER (303) 573-5214 ELECTRONIC LOLLIPOP 5643 N. BROADWAY. DENVER. CO (1-25 & 58th AVE.) PRICES SUBJECT TO CH.

Circle 202 on inquiry card.



A Talking Clock



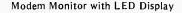
The TCE-124 Talking Clock, with a distinctive male voice, automatically logs the time of day in English, German or Arabic. The vocabulary of the talking clock is produced electronically by a custom speech synthesis processor. When used with either voice or device activated recorders, the TCE-124 inserts a distinct verbal announcement immediately following each recorded message. Each message is indexed with its own time reference. Although developed to be used with Omnicron recorders, the Talking Clock can be used in other applications where continuous or on demand time announcements are required. Features include: 12 or 24 hour format; visual LED display; monitor speaker; 1 W, 8 ohm audio output; "universal" IO control circuits; compact size. For further information contact Omnicron Electronics, POB 623, Putnam CT 06260.


Circle 574 on inquiry card.

Prevent Memory Glitches



The Velostat conductive floor mat can eliminate electrostatic discharge, one cause of computer equipment problems. The mat has been designed to drain static away from computer operators by providing a positive path to ground. The manufacturer recommends that users wear leather soled shoes. Velostat mats are supplied with a 15 foot (37.5 cm) ground cord, snap fasteners, and 1 megohm resistors. Two sizes are available: 24 by 32 inches (61 x 81 cm) at \$28.80, and 4 by 8 feet (1.2 x 2.4 meters) at \$98.40. Available from Alpha Supply Company, 18350 Blackhawk St, Northridge CA 91326. Circle 575 on inquiry card.






This compact signal display device can be placed in line between data sets and data communication terminals to isolate failures. The unit, called the Traffic Light, monitors without disrupting communications activity. Plugged in line, the monitor uses light emitting diodes (LEDs) to provide constant status display of seven key signals on the EIA RS-232 25 pin Business Machine Interface. The signals monitored include: transmitted data, received data, request to send, clear to send, data set ready, carrier detect, and data terminal ready. The monitor also has a spare LED circuit that can be used to show the status of any other signal. It provides test points for oscilloscopes, meters, and logic probes to the seven displayed signals, the spare circuit signal, and logic ground. All LED displays and test points are grouped logically: signals originating in the data set (modem) are grouped on one side of the circuit board; signals originating in the Business Machine and the spare circuit are grouped on the opposite side of the board. The unit is covered by a one year warranty on both parts and labor and is priced at \$89. It can be obtained from Sorbus Inc, 150 Allendale Rd, King of Prussia PA 19406.

Circle 576 on inquiry card.

Backgammon, the King of Games, for Your Computer




Gammonmaster II, the latest entry in the computerized games market, pits your skill and ingenuity against the computer at backgammon. Gammonmaster II is a self-contained, portable backgammon game programmed to recognize and defend itself against all the strategies of the game: running, blocking, blot hitting contest, back and semiback games, bearing off strategies and combinations of these basic techniques. Electronic rolling of the dice ensures randomness of play. The computer displays each of its moves electronically while recording your moves. You chart the game with regular pieces; the location of every man on the board can be verified at the touch of a button. The optional doubling cube feature allows the tournament backgammon player to compete against the computer at multiple point games. The opponent may double the computer, or the computer may double its opponent. Gammonmaster II is available from Tryom Inc, 23945 Mercantile Rd, Cleveland OH 44122 for \$199.50.

Circle 577 on inquiry card.

POLY PAKS	RTS WO INTRODUCES THE FIRST THE ELECTRONIC MAIL-O	RKSHO MAGAZINE RETAIL ST	
"RED" LED READOUTS! as low as 20¢ each Cat. No. Size 51273 Man.4: S loo 0 653093 .33 MAN.4: \$ loo 0 653093 .5 FND.500' \$ liso 0 653512 .5 FND.500' \$ liso 0 652840 .5 727.Dual: \$ 2.50 0 652256 .6 747' \$ liso 0 652255 .6 '747' \$ liso 'common Anode ''Common Cathede'' ''Common Cathede''	HEXADECIMAL MICROP Address microprocessors, control computer operator be assimed by user Automatic to the assimed by user Automatic to the assimed by user Automatic binary output TTI/CMOS Domatible, requires 5. 12VDC Complete kit Nothing lase to buy with instructions. Cat. No. 655009 Cat. No. 655009	NTROL RD KIT: 3495 designi 5 aves you time! sembled onto PC board! Hexadecimal Kit \$34.95 Hexadecimal Wired\$39.95	POLY PAKS SPECIAL BUY \$15 WORTH Take 10% DISCOUNT BUY \$100 WORTH Take 25% DISCOUNT FROM THIS AD ONLY MICROPROCESSORS:
DISCRETE LED'S 6 for \$1.19 Order In multiples Gat. No. Description Similar to of 6 of each type GS2133 Jumbo Redow MCS565 JUMBO .34" h GS2138 Jumbo Green MCS566 JUMBO .34" h GS2785 Medium Green XC236 MEDIUM .24" GS2131 Micro Red XC229 MICRO .21" GS2140 Micro Green XC2900 MICRO .21" GS2140 Micro Green XC2900 COMPUTER Mfd .000 50 2.275 GRADE 13,000 50 2.275 GRADE 13,000 50 2.275	KEYBOARD & ENCODER KIT Cat. No. 65 5001 Kit Stat. No. 65 5002 Wired \$79.95 Outputs standard 7 bit ASCII: interfaces with most	st of pressing the second seco	Area Area <th< th=""></th<>
CAPACITORS 15,000 12 1.50 0rder by Cat. No. 22,000 75 3.95 655112 and value! 24,000 30 2.55 0 44,000 30 3.95 0 44,000 30 3.95 COCCCCCCCCCCCCCCCCCCCCCCCCCCCCCCCCCCC	$\begin{array}{c c c c c c c c c c c c c c c c c c c $	C-MOS order By Cat. No. Type Sale Type No. CD4000 5.29 CD4022 1.19 CD4000 5.29 CD4022 1.19 CD4000 1.29 CD4022 1.19 CD4000 1.29 CD4022 1.39 CD4006 1.19 CD4023 .39 CD4006 7.19 CD4025 .69 CD4006 7.9 CD4025 .89 CD4009 .59 CD4028 .89 CD4009 .59 CD4029 1.19 CD4010 .59 CD4028 .89 CD4011 .29 CD4023 .69 CD4011 .29 CD4023 .69 CD4011 .29 CD4024 1.19 CD4011 .69 CD4040 1.19 CD4015 1.19 CD4040 1.25 CD4016 1.49 CD4040 1.25 CD4016 1.19 CD4040 1.29 CD4016 1.19 CD4040 1.29 CD4017 1.19 CD4040 1.29 CD4018 1.19 CD4040 1.29 CD4018 1.19 CD4049 .79	□ MMS203 2K EPROM 8:95 □ MMS203 1K Dyn RAM 99 □ Z12 8 bit (0 port 3:95 □ Z21 8 bit (0 port 3:95 □ Z22 8 bit (0 port 3:95 □ SN7401 1:4 □ SN7475 39 □ SN7405 0:14 □ SN7475 6 □ SN7405 1:16 □ SN7486 29 □ SN7404 1:17 □ SN7486 29 □ SN7486 20 □ SN74
SPECTRA-TWIST * Twisted pairs of brightly RIBBON Cat. No. 653 680 48 cond. 24 44WG CABLE Cat. No. 653 680 48 cond. 24 th 51.98 CABLE Cat. No. 653 680 48 cond. 24 th 51.98 RIBBON CABLE Cond. 54 cond. 24 th 51.98 RIBBON CABLE Cond. 54 cond. 24 th 51.98 RIBBON CABLE Cond. 54 cond. 24 th 51.98 Order Jy Cat. No. 653 693 and conductors 24 ft 51.98 Order by Cat. No. 653 693 and conductors 34 th 51.98 Order by Cat. No. 653 693 and conductors 34 th 51.98 HANDY COMPUTER	74L574 .49 74L5193 1.75 74L5190 .89 74L5193 1.25 74L5190 .89 74L5197 1.35 74L519 .89 74L5167 1.35 74L519 .89 74L5167 1.35 74L519 .89 74L5167 1.35 74L519 .89 74L5366 .66 74L513 .58 74L5368 .69 74L514 .49 74L5390 2.95 ************************************	SILICON POWER STUD RECTIFIERS: Order by Cat. No. Amperage and voltage. 12 AMP 50 AMP 250 AMP PVV (#65727) (#65685) 0 100 .36 1.10 6.50 0 40 .61 1.75 8.50 0 600 .79 2.25 10.50 0 800 .90 2.75 11.50 DIP SWITCHES	□ SN7407 .24 □ SN7493 .45 □ SN7410 .14 □ SN74107 .29 □ SN7410 .14 □ SN74121 .31 □ SN7411 .19 □ SN74123 .49 □ SN7414 .61 □ SN74122 .83 □ SN7417 .24 □ SN7412 .83 □ SN7417 .24 □ SN74153 .63 □ SN7417 .24 □ SN74153 .63 □ SN7417 .24 □ SN74153 .63 □ SN7437 .24 □ SN74153 .63 □ SN7437 .24 □ SN74157 .69 □ SN7437 .24 □ SN74161 .95 □ SN7417 .93 □ SN7417 .93 □ SN7417 .94 □ SN7417
WULTTTESTER • 1000 ohms per volt 1% precision, movements iode protected usuins burnout: Measures DC volts 0% and the second	CKR2376-139 BCD Encoder Rom 6-95 CKR2376-51 ASCII Encoder Rom 14-95 OSCINE 2000C 650MHz Prescaler 14-95 OSCINE 2000C 350MHz Prescaler 4-95 OMK1000C 350MHz Prescaler 8-88 DMK1000CP Char Cen. (sim 21-3). 3-35 DMK1000CP Char Cen. (sim 21-3). 3-35 DCM7107 3 ¹⁴ , Digit DVM/DMM 22-50 DMM5369 60Hz Timebase IC 1-95 3-3.579MHz Timebase IC 1-95 3-3.2768MHz Stopwatch Xtal 5-95 3-3.2768MHz Stopwatch Xtal 4-95 IC SOCKETS as low as 17C ea.	65 3668 2 5.77 65 3021 4 .93 65 3021 4 .93 65 3021 4 .93 65 3021 4 .93 65 3671 5 1.29 65 2677 7 1.79 SOLAR ENERGY DISCS • All Cells .5V! As low as \$3.95 • High efficiency! • Solw as \$3.95 • Gang for higher voltages and amps! Cat. No. Cat. No. Size Mils • 653862 3" 1000ma 8.88 • 653788 3" 1200ma 8.28	SN7452 SN745 SN7452 SN745 SN75 SN745 SN745
Complete with mounting 0 654037 DPDT 1.45 hardwarel 'Center off 654037 DPDT 1.45 ************************************	Low profile, solder tall. = 652133 8 pin minilely 5.17 = 651308 14 pin dip .19 = 651309 16 pin dip .22 = 653378 18 pin dip .22 = 653378 18 pin dip .23 MOTHER BOARD EDGE CONNECTOR = 106 pins 163 each sido; 0.126° pin etra, giolpiated \$2.50° wire wrap leads, Open ends, fi wide PC conards. 8 ozs. Cat. No. 653987 IP POWER TAB SCR'S, piv Sate	EECO 10-POSITION BCD THUMBWHEEL SWITCH 1-2-4-8 BCD encoding: 3 for Printional labeled 0.7 J L S for Prin	• IM330K-12V 113 • IM300K-12V 113 • LM32R 1.19 • LM39009N 33 • LM32R 1.19 • LM39009N 35 • LM32R 1.19 • LM39009N 1.9 • LM32R 1.19 • LM39009N 1.9 • LM32R 1.19 • LM35491 .69 • LM339N 1.09 • LM75491 .59 • LM339N 1.09 • LM75492 .75 • LM339N 1.09 • LM75492 .75 • LM37N 1.50 • M75492 .75 • CM30TCK • S42.50 • S4 .50 • Four JOOK pets! • Wt. 10 oz. Sale • Sale • Goroma Mitcut encased 5.198 • Sale • Sale • GAY 500ma Mitcut encased 5.198 • Sale • Sale • SAV 500ma Mitcut encased 5.198 • Sale • Sale • SAV 300ma Oren frame 52.249 • Sale • Sale • SAV 300ma Oren frame
Emergency: Frankie Complete In No 266 Complete In Bra own mich cabinet: Daily 1/8 x 1/8 x 1/2". small could bubble keys contact. Frankres output level synthesized (once, 54 05 55 VCC. Control 1/2 or buby WL 1/2 or State buby WL 1/2 or State buby WL 1/2 or State Cet. Wo 55 4005 vit 2526.85	Augustante and a series and a s	• 110VAC Primaries 654028 • 110VAC Primaries	12% 1A Open frame \$2.49 24YCT 300ma Open frame \$2.49 10v 300ma Island \$1.91 Terms: Add postage Rated : net 30 Phone : Wakefield, Mass. (617) 245-3829 Retait: 16-18 bel Carmine St., Wakefield, MINIMUM ORDER — \$6.00 POOLY PAKS C.O.D.'s MAY BE PHONED P.O. BOX 942-56 LYNNFIELD, MA. ZIP 01940

© COPYRIGHT 1978 POLY PAKS INC Circle 301 on inquiry card.





- Dual Trace- 2 channel: separate. chopped or alternate modes.
- 15 megahertz bandwidth.
- External and internal trigger.
- **FEATURES** Time Base 0.1 microseconds to
- 0.5 Sec/div = 21 settings.
- Battery or line operation.
- Automatic and line sync modes.

- Power consumption less than 15W.
- Verticle Gain 0.01 to 50 volts/div
- -12 settings.
- Weight is only 3 pounds.

From the originator of the Digital Voltmeter, Non-Linear Systems comes the MS-215 Miniscope. It is a fine electronic instrument with a great deal of measuring capability and excellent accuracy. Its design is modarn, utilizing the latest in low-powered integrated circuits, and it is packaged into the smallest practical size. The instrument fits into many briefcases and tool boxes with room to spare.

Operating characteristics have been chosen so that the MS-215 will make all of the measurements needed in servicing most electronic equipment. It is field-portable so its use is not restricted to the bench.

SPECIFICATIONS:

SPECIFIC	ATIONS:	Triggering Internal:	Sweep triggered from internal trigger source (In the
Vertical Mode:	CH1, CH2, CH1 & CH2 (Chopped) & CH1 & CH2 (Alt.) The Following Specifications apply to each channel	Automatic:	dual trace modes, the internal trigger source is CH1). Trigger source is internal calibrater frequency. To be used if there is no other trigger source available to
Y Axis Verticle Input:	10mV/div to 50V in 12 Calibrated ranges, as follows:	Line:	synchronize the sweep. Trigger is derived from line frequency when using the
verticle input.	x1-10mV/div to 10V/div in four renges, each contin- uously variable.	External:	battery charger. Controls function as for internal triggering (1 Megohm
	x2-20mV/div to 20mV/div in four ranges, each contin-	Slope:	input impedence). Selects sync to positive- or negative- going waveform.
	uously variable. x5-50mV/div to 50mV/div in four ranges, each contin-	Coupling:	AC
	uousiy vairiable. Accuracy is 3%	Sensitivity:	Less than 1 div for internal trigger and less than 1 volt for external trigger.
	es: 1M ohm shunted by 50 pF. DC/DC to 15 Mhz ±6 db (DC to 8 Mhz ±3 db). AC, same	Level:	Trigger Level control permits continuous adjustment of trigger point in all modes except Auto.
Bandwidth:	as OC down to 3Hz.	Internal Calibrate	r: A square-wave signal of 1 volt p-p ± 5% is provided. Frequency is approximately 1KHz.
Rise Time: Input Voltage:	Approximately 23 nS @ 1 division deflection. 250 maximum (DC and Peak AC).	Display	
Horizontal Mode:	Internal Time Base or External Horizontal, switch	Graticule:	4x5 div, each division is 0.25 inch. Viewing erea 1,1"Hx1.35"W
WIGHT.	selectable. In the XY mode, vertical input is through CH1 and horizontal input is through CH2	CRT:	Bluish-white phospher, medium peristence. CRT uses low power filament for low battery drain. Instant on
Bandwidth:	DC to 200 KHz (±3 db).	Power	
Coupling:	AC, DC or ground, switch salectable. Low frequency point on AC is 3 Hz.	Operating Time	ries: Three sealed, rechargeable lead acid "D" Cells : Typically 4 hours.
Input Impedence	e: 1 Meg ohm shunted by 50 pF.	Charging Time	Scope Operating: Will run indefinitely but not reach full
Oeflection Fact	tor: 10mV/div to 50V/div in 12 calibrated ranges.	Non-operating:	charge. Sixteen hours.
Input Voitage:	The ranges can be calibrated with the CH2 gain control 250V maximum (DC and Peak AC)		: Battery charger 115 vac (220 vac on request). 50-
Time Base:	0.1 uS/div to 0.5 Sec/div in 21' calibrated ranges,	2.4.00114211 01101	400Hz, less than 15 watts.
	as follows:	Dimensions:	3.1"Hx6.4"Wx8.0"D.
	x1, uS-0.1uS/div to 100 uS/div. x2, uS-0.2uS/div to	Weight: Environment	Three pounds.
	200 uS/div. x5. uS-0.5uS/div to 500 uS/div. x1, mS-0.1mS/div to		perature: O° to 40°C
	100 mS/div	Shock and Vibr	tion: Designed to with stand normal shock and vibration
	x2, mS-0.2mS/div to 200 mS/div. x5, mS-0.5mS/div to 500 mS/div.		encountered in commercial shipping and handling.
	all in four ranges, each continuously variable. (Range		
	increments ar .1, 1, 10, 100.) With vernier in full clock- wise position, calibrated time measurements are		
	wise position, calibrated time measurements are		

Triggering Internal:

Tilt stand, battery charger, 2 input cables, and 3 miniature banana plugs

Leather carrying case and probes One year parts and labor. Made in the U.S.A.

MS-215 with Rechargeable Batteries and Charger \$395.00

Leather Carrying Case

Learner Carrying Case The leather case has 2 separate compartments. One to hold the scope, the other to hold the charger, probe, shoulder strap, etc. The case can be worn on the belt, or over the neck. The snaps used on the case are "one way", thus accidental striking of the case against an object will not undo the snaps or let it be pulled off your bet.

41-140

Accessories Furnished

Optional: Warrranty:

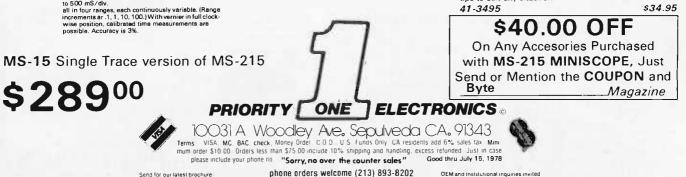
Probes

10 to 1 probe with 10 megohm input. Probe uses spring hook tip for sure connection. Compensation network is located at the connector rather than at the probe, so as to keep size and weight to a minimum. 41-141 \$24 50

\$30.00

Deluxe Combination Probe

Switchable 10to1 / 1to1 probe with an assortment of probe tips to suit any situation.



Send for our latest brochure

phone orders welcome (213) 893-8202

MS-15 MINISCOPE \$289.00 MS-15 MINISCOPE



Circle 303 on inquiry card.

BYTE June 1978 203

VLS MS-15

MINISCOPE

67

289.00

NLS

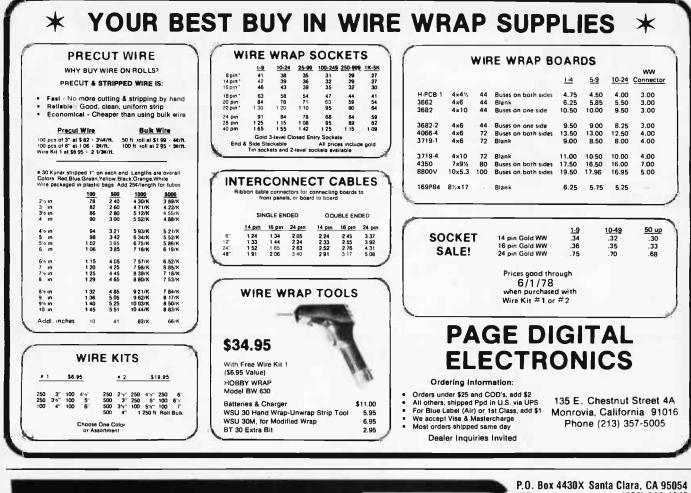
MS-15

MINISCOPE

(A

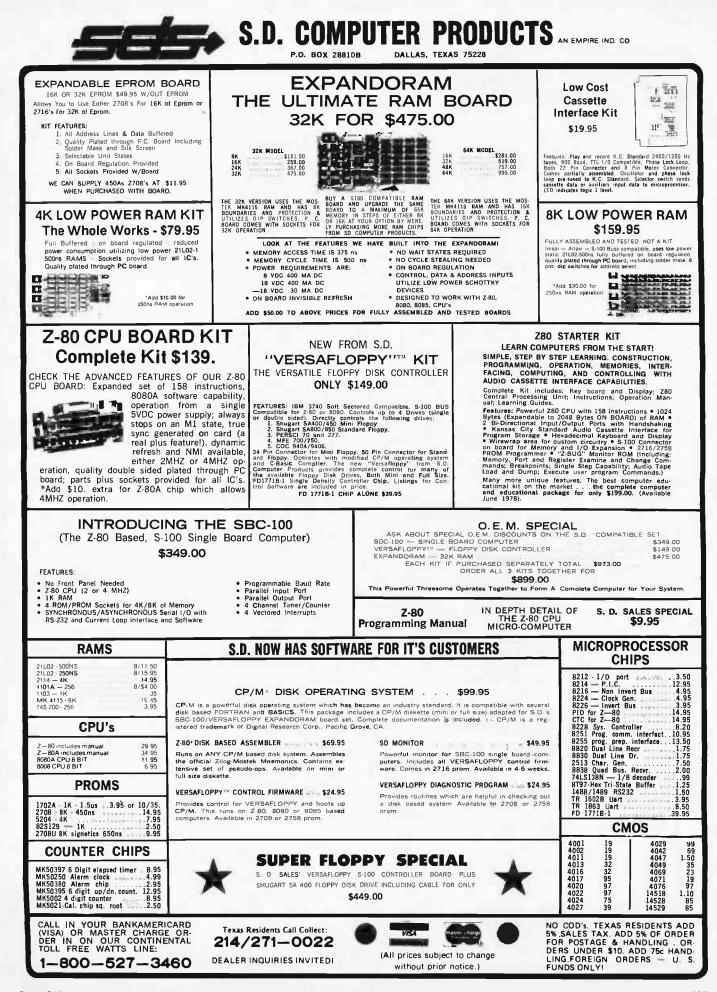
289.00

Circle 293 on inquiry card.



		Same day shipment. First line parts only. Factory tested. Guaranteed money back. Quality IC's and other components at factory prices.	For will call only: (408) 988-164
		BibBOA with data 7.95 8223 2.90 211 280 29.95 2716 33.95 211 8212 2.95 216 33.95 211 8214 8.00 C. SOCKETS MK 8214 8.00 C. SOCKETS MK 8214 2.95 8.15 24.4 36 8224 2.95 8.15 24.36 MK 8224 2.95 8.15 24.36 MK 8253 10.07 16 20.36 58 MK 8253 10.07 16 20.36 58 MK 8253 10.07 16 20.36 58 MK 8253 10.075 16 27.45 51 POL CDP16020 25.00 22 23.5 100 94.20 6550 24.95 41 16 20 420 6550 24.95 91L 420 6550 255 MK 1702.4	2-2 7.00 16 MHz 3.90 5.165 MHz 4.50 4 13.45 20 MHz 3.90 5.713 MHz 4.50 1116 27.50 32785 MHz 1.90 5.535 MHz 4.50 128.1 1.70 32785 MHz 1.00 1.518 MHz 4.50 128.1 1.70 32785 MHZ 1.00 1.518 MHz 4.50 128.2 1.40 3.5785 MHZ 1.02 1.218 MHz 4.50 128.2 1.40 3.5785 MHZ 1.02 1.218 MHz 4.50 128.3 0.00 60 Hz cyrand Time Base KHt 4.50 1.53 5.51 110-3 4.00 2.01 MHz 1.51 5.55 5.55 5.55 5.55
New Cosmac Super "ELF" RCA CMOS expandable to 64K micro- computer w/HEX keypad input and video output for graphics. Just turn on and start loading your program using the resi- dent monitor on ROM. Pushbutton selec- tion of all four CPU modes. LED indicators of current CPU modes and four CPU states.	w/all parts 4.95; Fully wired & tested in cabinet 151.70; 1802 software club, 10- 12 pg. monthly publication 12.00 per yr. 4K Elf Expansion Board Kit with Cassette I/F \$79.95 Available on board options: 1K super ROM moni- tor \$19.95, Parallel //0 port \$7.95, RS232 //F	Auto Clock Kit \$15.95 DC clock with 450" displays. Uses National MA-1012 module with alarm option. Includes light dimmer, crystal timebase PC boards. Fully regulated, comp. instructs. Add \$3,95 for beautiful dark gray case. Best value any- where.	Video Modulator Kit \$8.95 Convert your TV set into a high quality monitor without alfecting normal usage. Complete kit with full instructions. RCA CosmacVIP Kit \$275.00 Video computer with games and graphics.
Single step op. for program debug. Built in pwr. supply, 256 Bytes of RAM, audio amp. & spkr. Detailed assy. man. w/PC board & all parts fully socketed. Comp. Kit \$106.95 . High address display option 8.95 ; Low address display option 9.95 ; Custom hardwood cab.; drilled front panel 19.75; Nicad Battery Backup Kit	\$3.50. TTY 20 ma I/F \$1.95. S-100 Memory I/F \$4.50 Tiny Basic for ANY 1802 System Kansas City Standard Cassette \$10.00 On ROM Monitor \$38.00 Super Elf owners take 30% off. Object code listing or paper tape \$5.50 with manual	'78 IC Update Master Manual 1978 IC Update Master Manual Complete IC data selector 2175 pg. Master ref- erence guide. Over 42,000 cross references. Free update service through 1978. Domestic postage \$3.50. Foreign \$6.00. Final 1977 Master closeout \$15.00	Sinclair 31/2 Digit Multimeter Batt. oper. 1mV and .1NA resolution. Resis- tance to 20 meg. 1% accuracy. Small, portable. completely assem. in case. 1 yr. guarantee. \$89,95

204 BYTE June 1978



Unclassified Ads

FOR SALE: Cromemco 8ytesaver with MITS 8 K BASIC + 8 PROMs \$300. With 1 PROM \$150. MITS disk boot loader \$30. Multi boot loader \$20. IMSAI 4 K static \$80. MITS 4 K dynamic \$80. Ken Roberts, 10560 Main, #515, Fairfax VA 22030. (703) 591.6008 or (703) 378-7266.

WANTED: For Microdate 1600 processor (Reality) magnetic tape controller and disk controller and core memory boards. Jack Hardman, 140 Forest Av, Glen Ridge NJ 07028, (201) 429-8880.

FOR SALE: COSMAC microprocessor CDP1802 and 2 2101 programmable memory chips. Get started for \$20. CPU used less than 1 hour. Programmable memory new. I also have 10 new 2101s. \$2.50 each or all ten for \$20. Jeff Duntemann, 6424 N Albany Av, Chicago IL 60645, (312) 764-5069.

FOR SALE: SwTPC 6800 16 K system with AC30 cassette interface, fully socketed, first-class working condition, with documentation, \$700, delivered within 200 miles. Processor Technology VDM-1 video board, \$125 shipped prepaid. Robert Boyd, Woodlawn Av, Kennebunkport ME 04046.

FOR SALE OR SWAP: Altair 8800 kit microcomputer. Prefer ham gear. Write or call after 7 PM. Manley Nichols, Box 344, Henning MN 56551, (218) 583-2124.

FOR SALE: Viatron System 21. It has two tape storage units, a video monitor, a keyboard, two IO ports, etc. It also includes three tapes, two instruction manuals, and a technical manual (which includes all circuits). Asking \$600. P Gabrail, 209 Highland Av, Syracuse NY 13203.

FOR SALE: 200 CPM Burroughs B122 card reader, fair condition \$150. You provide transportation. P Carlson, 103 Drood Ln, Pittsburgh PA 15237. (412) 367-4632.

WANTED: Any information that you may have pertaining to hardware and software of personal computing systems, programming language and intarfaces. Any and all contributions gratefully acknowledged by correspondence. Am presently assigned overseas and have no access to such material. David E Feher, Box 22, US Naval Communications Station, Fleet Post Office, New York NY 09571.

FOR SALE: Processor Tech Video Display Module VDM-1 for \$160, 2 K Read Only Memory 2 KRO for \$50. Still in kit form. Includes manuels and VDM software. Will sell both for \$200. Shipped by return mail to first money order. G Briggs, 6195 Deer Path, Manassas VA 22110.

IMSAI MEMORY: Four programmable memory 4 A assembled, tested, and burned in \$99.95 each. These use NEC 2102AL-4 Chips. They are 4 K X 8 static memory cards with write protect in 1 K blocks. Excellent in all respects, with documentation. Cashier's check or money order to Don Johnson, 3139 SW Altadena Terr, Portland OR 97201, (503) 246-3139.

Readers who have equipment, software or other items to buy, sell or swap should send in a clearly typed notice to that effect. To be considered for publication, an advertisement should be clearly noncommercial, typed double spaced on plain white paper, and include complete name and address information. These notices are free of charge and will be printed one time only on a space available basis, insertions should be limited to 100 words or lass. Notices can be accepted from individuals or bone fide computer users clubs only. We can engage in no correspondence on these and your confirmation of placement is appearance in an issue of BYTE.

Please note that it may take three or four months for an ad to appear in the magazine.

FOR SALE: KSR37 Tech manual and schematics for maintenance and installation, including optoisolator mods, perf orig, \$25; HEATH LSI-11 manual set, including terminal and punch/reader in binders \$15; INTERFACE AGE end SCCS INTERFACE, vol 1, #1 to present, perfect, \$50; BYTE beck issues, \$1.75 each; misc set of microcomputer mags, including ROM, PERSONAL COMPUTING, etc, the lot for \$10; POLY-MORPHICS VTI-64 video board essembled, \$75; STAT/MATH/PERT program listings in BASIC, \$5 each, send SSAE for list; D E Mann, 1201 N Roosevelt St, Arlington VA 22205.

WANTED: Original soft LEATHER (not plastic) case for HP-35 calculator. State price, condition, and whether snaps or velcro. John Ball, Oak Hill Rd, Harvard MA 01451.

FOR SALE: HP 9830A 32 K (OPT 001) memory (B) with following ROMs strings, matrix, ext IO, API, APII, Plotter. 9871A Printer with form feed. 11203A BCD interface. Make offer. Robert Luke MD, Dept of Pathology, Maine Medical Center, Portland ME 04102, (207) 871-2843 days, (207) 883-9998 nights.

FOR SALE: Altair 680b with complete documentation, very little work left to get it up and running \$200. I pey shipping. William J Spencer, V-2 Div USS America (CV66), FPO New York NY 09501.

FOR SALE: 16 bits plus parity by 8096 words per board Texas Instruments memory labeled "1103 memory assembly number 226844-000 card number 226845-0001 and 8 K logic number 226846(L)", includes on board sense amps, clock sync etc \$100 per board, or all 3 boards (24 K x 16 bits) for \$250. Contect Robert Monaghan, Dept of Anthropology SMU, Dallas TX 75275.

FOR SALE: Complete Altair 8080a System II w/8 K programmable memory, 4 K static, 2SIO interface to COMTER II terminal and cassette tape recorder, VDM-1 kit, TV Dazzler kit, 4 slot expander board, 8 K BASIC tape papertape VDM driver and 5 K BASIC. All documentation included. \$2000 or best offer. Barry C Frank, 306 Oak Rd, Seaford DE 19973.

FOR SALE: Complete microcomputer system, new (purchased 12/77), fully assembled. Byte 8; Digicomm Byteuser (prom); Cromemco D + 7A IO (7 channel analog interface); Dazzler (color TV interface); Byte MPU (processor); SD Sales 4 K programmable memory; all manuals. Our cost \$1300, best offer takes it. D G Linville, 4865 Pasadena Av, Sacto CA 95841, (916) 485-4050.

FOR SALE: DEC rack mount building block system. Contains two DEC 749 power supplies, one DEC 721 power supply, one positive current driver, one negative current driver, twelve plug in units as follows: 2 clocks, 2 inverters, 6 delays, one flip flop, one pulse generator. Comes complete with two mother boards capable of accepting 20 of the plug in units. Will sell the whole thing for \$125. Also have Micro Switch keyboard \$15; and one industrial power supply 5 V 25 A \$35. Write or call Ron Demcko, POB 243, Richfield Spgs NY 13439, (315) 858-1755.

PET SOFTWARE: Bring your PET alive with this interesting collection of games, personal finance, teaching, and demonstration programs written in BASIC especially for a 4 K PET. Includes blackjack, children's meth, biorhythm, and 15 other programs. On cassette, ready to load and run. Accompanied by written program descriptions. All for \$15.95. Robert G Schmidt 14 Tinker Rd, Nashua NH 03060.

MOTOROLA 6800 USERS: I have a nifty trace program that prints out the results of each step: CC, B, A, X, plus the PC, opcode, and instruction of the next step. Program locates anywhere in memory. A beautiful debugging aid. Uses combined hardware/software trace and will trace through ROM. Works as is on any D2 kit interfaced to video or Teletype. Works on any MIKBUG or other system with NMI vector user available, with the addition of 2 ICS. Send \$3 and SASE for complete listing and instructions. Specify D2/ MIKBUG/Other. Lynn Kurzt, 2104 Campo Alegre Rd, Tempe AZ 85281. FOR SALE: Radio Shack TRS-80 with 16 K, level I and II BASIC. No monitor or recorder but all documentation and cables. Best cash offer. Mike Heck, 167 S Spring Mill Rd, Villanova PA 19085, (215) 525-0709.

WANTED: Memorex 3664 or IBM2311 disk drive. Please reply via air mail stating price and condition. Also, would like contact with anyone who owns a Memorex 40 minicomputer and for information exchange on its hardware or software. P R Williams, 15 Pinny Av, Lower Hutt NEW ZEALAND.

FOR SALE: IBM 1402 card reader/punch, manual included. Best offer over \$200 or trade for disk drive. You pay shipping. Steve Marsh, 5805 Boulder Creek, Austin TX 78724, (512) 926-5497.

FOR SALE: HAL-MCEM-8080 with keyboard, BASIC in ROM, 9 K programmable memory, 2708 programmer, dual cassette interface & power supply. Cost \$1200 will sell for \$695 used less than 4 hours. William C Dewberry, 314 Interbay Av, Pennsacola FL 32507, (904) 456-6644.

FOR SALE: Control Data 160-A computer system, 8 K by 12 bits core memory, two multipledevice IO channels, 350 cps paper tape reader, TTY BRPE punch (110 cps), in desk-type cabinet, 110 VAC; also 161A IO typewriter interface with stand, 168-2 auxiliary arithmetic unit, two Model 601 magnetic tape drives, all documentation, software on magnetic tape and listed, spare cards, cables. \$995 for all. Roger C Buck, 1122 Post Dr, Rockford IL 61108, (815) 399-2507.

FOR SALE: E and L Instruments MMD-1 microcomputer with MMD-1/MI memory interface board. ½ K of memory on processor board, 2 K on interface board. Cassette (K-C format) Load/ Dump PROM included. Fully tested and burned in. Only 8 months old. "Bugbooks" 1 thru 7 included. Good machine to learn on and expand. Cost me \$650; will sacrifice at \$485 or best offer. Serious inquiries may be sent to Gasth L Bock, RR #1 Box 123, LeRoy IL 61752.

WANTED: Any information, especially schematic, for UNIVAC core unit, type 9001-03, part number 4029200-00, serial 2792-B. This core was probably used in a UNIVAC 1004 card processor system. W E Hefley, 157 Marian Ln, San Jose CA 95127.

FOR SALE: Quay Z-80 processor, factory assembled and tested, \$250. VDM-1 video display module, factory assembled by Processor Tech, \$200. SD Sales 4 K static memory for Altair (S-100), Z-80 compatible, \$50. Godbout-Morrow "Smart Cassette Interface" for three cassettes and RS232 and 20 mA, \$75. CCTV high resolution professional video monitor, \$100. SwTPC ASCII keyboard, fully encoded with interface and parity, in cabinet, \$50. SwTPC power supply suitable for Altair (S-100), 5 and 12 and -12 V, in cabinet, \$50. IISAI 6 slot mother board, \$15. Or take all of the above with documentation for \$750. Eric Schneck, 426 E 85th St #5D, New York NY 10028, (212) 737-6458.

FOR SALE: One Tarbell cassette interface for \$85 and one DaJen cassette interface (CRI) for \$95. Both operate on popular Tarbell cassette bi-phase interface standard. DaJen board is completely software and hardware interchangeable with the Tarbell board but has switch selectable bps rates. Both fully assembled, socketed, Altair (S-100) compatible, and working perfectly. Dan S Parker, 1007 3rd Street #3, Davis CA 95616, (916) 758-2341 after 6:00 PM.

FOR SALE: Monroe #326 BETA "Scientist" programmable calculator with Model 392 digital tape unit. Tape drive fully controllable by program, permitting automatic read-in of program overlays plus automatic storage/retrieval of data. Features over 100 keyboard scientific functions, metric conversions, full edit and self-test capabilities, conditional jumps and nested subroutines, and large 12 digit display. Program size can extend to 27,000 keystrokes using the tape drive. Originally cost \$1300, asking \$650. In like-new condition with full documentation and fitted attaché carrying case with key lock. Gene Szymanski, 693 Rosedale Rd, Princeton NJ 08540, (609) 924-8856. USED FOR CHARACTER RECOGNITION FOR COMPUTERS WITH EXTERNAL CIRCUITS


VISIBLE

OR

INFRA RED

MAY BE USED IN A VACUUM, UNDER WATER, HIGH ALTITUDE IN MAGNETIC ENVIRONMENT BECAUSE THERE IS NO HIGH VOLTAGE OR MAGNETIC DEFLECTION





To get further information on the products advertised in BYTE, fill out the reader service card with your name and address. Then circle the appropriate numbers for the advertisers you select from the list. Add a 13 cent stamp to the card, then drop it in the mail. Not only do you gain information, but our advertisers are encouraged to use the marketplace provided by BYTE. This helps us bring you a bigger BYTE.

Inqui	ry No. Page No.
1	AAA Chicago Computer Center 111
3	Administrative Systems Inc 118
4	AJA Software 130
6	Alco Electronic Products 180
10	Anderson Jacobson 69
11	Apparat 183
15	Apple Computer 12, 13
*	Art-by-Computer 169
20	Artec Electronics Inc 51
21	ATV Research 181
25	Atwood Enterprises 184
26	Bit Basement 180
35	BITS 59, 96, 97, 122, 141, 157
*	BYTE Back Issues 138
39	California Industrial 185
40	Canada Systems 131
45	Central Data 71
50	Centronics 53
60	Component Sales 186
65	Computer Corner 181
66	Computer Data Directory 131
70	Computer Enterprises 139
71	Computer Hardware Store 181
75 72	Computerland 6, 7
72	Computer Mart of MA 120
73	Computer Mart of NJ 125 Computer Mart of PA 125
77	Computer Products of America 148
78	Contemporary Marketing 92, 93
79	Creative Software 179
80	Cromemco 1, 2
81	Dal Data 145
82	Databyte 100
83	Datec 183
90	Digital Group 29
91	Digital Pathways 126
95	Digital Research (CA) 83
100	Digital Research (TX) 187
105	Disc 3 183
110	Dynabyte 67
115	Electrolabs 186
120	Electronic Control Technology 127
125	Electronic Systems 189
130	Electronics Warehouse 191
131	EMM/CMP 99
140	Forethought Products 124
145	Gallaher Research Inc 107
146	Hamilton Logic Systems 180
155	DC Hayes Associates 81
156	Hazeltine 119

BOMB-**BYTE's Ongoing Monitop Box**

Article N	Io. ARTICLE	PAGE
1	Weinstein: A Programmable Character Generator	14
2	Thorson: A Programmable IC Tester	28
3	Tennant: Natural Language Processing and Small Systems	38
4	Georgiou: Give an Ear to Your Computer	56
5	Pearce: The HP-67 and HP-97	112
6	Norton: Notes on Teaching with Microcomputers	138
7	O'Haver: More Music for the 6502	140
8	Ciarcia: Talk to Me: Add a Voice to Your Computer	142
9	Hemsath-Seawright-Ghent-Garrard: Theatrical Lighting Graphics	153
10	Webster-Young: GRAPH: A System for Television Graphics	158
11	O'Haver: Audio Processing with a Microprocessor	166
12	Morgan: A Look at Shugart's New Fixed Disk Drive	174

Inqui	ry No. Page No.
160	Heath 34, CIV
170	Hobby World 177
175	IMSAI CIII
176	Information Unlimited 133
177	Integral Data Systems 77
179	Integrand 137
180	Integrated Circuits Unlimited 193
181	International Data Sciences 125
185	International Data Systems 54
186	International Technical Systems 179
190	Ithaca Audio 133
191	J & E Electronics 179
195	Jade 195
200	James Electronics 196, 197
201	Jim-Pak 49
202	LMN Electronics 199
203	MACC 152
204	Manchester Equipment 181
206	Magnemedia 135
207	Maxi-Switch 61
309 208	Micro Comp 183 Micro Computer Devices 55
208	Microlithics 183
203	Micro Mart 183
212	Micromation 15
213	Micro-Puzzles 179
214	Microsette Co 183
216	Micro Systems Services 109
240	Microware 110
241	MIJOBE 179
242	Mikos 192
243	Minicomputer Accessories 105
250	Mini Micro Mart 102
251	Mini Micro Mart 102
265	mpi 134
275	National Multiplex 87
280	Netronics Research 101
281	New England Electronics 126
282	Newman Computer Exchange 134
285	North Star Computer 17, 31
286	Northwest Microcomputing Systems 1
*	Ohio Scientific 24, 25, 26, 27
287	OK Machine & Tool 5
288	Oliver Advanced Engineering 132
289 *	Osborne & Associates 85
	Owens Associates 181
291	Pacific Digital 129
292	Pacific Office Systems 192
293 294	Page Digital 204
294 296	PAIA Electronics 137 PCE Electronics 179
230	

Inqui	ry No. Page No.	
297	PerCom Data 11	
298	PerSci 63	
299	Personal Computing '78 89	
*	PolyMorphic Systems 21	
301	Poly Paks 201	
302	Preferred Positions 181	
303	Priority 1 202, 203	
305	Processor Technology 8, 9, 10	
306	Program Design 106	
307	Quest Electronics 204	
*	Radio Shack 73	
311	Rothenberg Information Systems 123	}
312	S-100 128	
313	S & R Electronics 183	
310	Scelbi 36, 37	
322	Scelbi/BYTE Primer 65	
314	Scientific Research 39, 45	
314		
316	Seattle Computer Products 205	
317	Silver Spur 181	
318	Small Business Computer Magazine 98	2
319		,
321	Ed Smith's Software Works 136	
320	Smoke Signal Broadcasting 75	
325	Software Exchange 35	
330		
335	Solid State Music 23	
340	Solid State Sales 207	
350	Southwest Technical Products CII	
351	Speech Technology 132	
352		
353	subLOGIC 127	
354	Summagraphics 103	
356		
355	Synchro Sound 94	
358	Synchro Sound 95	
357		
360 370	Tarbell Electronics 43	
370	Technical Systems Consultants 41 Technico 79	
372	Telecommunications Services 179	
373	TransNet 136	
374	TRS-80 Software Exchange 124	
376	uPMEM 181	
377	US Robotics 183	
378	Vamp 179	
379	Whales 157	
	Worldwide Electronics 179	
400		
405		
	*Correspond directly with company	у.
		-

EROM BOMBs

21

"Program Your Next EROM in BASIC" by Steve Ciarcia, page 84, was the winning article in the March BOMB, placing 1.7 standard deviations above the mean. Steve will receive a bonus of \$100. Second place was a tie between "User's Report: The PET 2001" by Dan Fylstra, page 114, and "The Intelligent Memory Block" by Kenneth Castleman, page 186, each placing 1.5 standard deviations above the mean. Both authors will receive \$50. To find out more about BYTE's BOMB, see the card opposite.

Microcomputer System Solution. Announcing the IMSAI VDP-40.

- Fully integrated video data processor in a single cabinet.
- Twin floppies, professional keyboard, S-100 expansion slots.
- 24 line by 80 char. CRT, insert/delete, programmable font, protected fields, inverse video.
- Handsome flip-top cabinet for easy access.
- Serial and parallel I/O ports included.
- FORTRAN IV, Extended and Commercial BASIC.
- IMDOS (enhanced CP/M*).
- ISAM.

You've decided you want a microcomputer system—but what to buy? The component system? A computer box here, a CRT box there, a keyboard box here, a floppy disk box there... Messy! The \$695 system? But ... no disk; no way to add enough memory ... and, if you could, it's not so cheap anymore, and you still wind up with an expensive box collection anyway. Messy!

The IMSAI VDP-40, a fully integrated Video Data Processing system that, in one handsome package, combines a professional keyboard, heavy-duty power supply, twin mini-floppies, multi-slotted motherboard and 9-inch CRT at a new low price.

System Expansion? The IMSAI VDP-40 was built for you. The extra slots in our

S-100 bus motherboard and heavy-duty power supply allow almost unlimited expansion. Need more RAM? Add up to 1/2 MByte with our Intelligent Memory Manager and 64K RAM boards. Need more disk storage? A controller option of the VDP-40 will allow you to expand to nearly 5 megabytes! Add a line printer, an IBM-compatible tape drive, a MODEM! IMSAI has them all, with the interfaces and software to make it work for you. The standard of excellence IMSAI places at your disposal at a price/ performance no one else has put together allows you to achieve the full potential of your imagination.

Check us out. IMSAI has what you want and what you need. Visit your dealer or write us directly. Ask about the IMSAI VDP-40 and the entire IMSAI line. Features and prices subject to change without notice. 'CP/M is a trademark of Digital Research Corporation.



The Standard of Excellence in Microcomputer Systems

IMSAI Manufacturing Corporation, Dept. EWN, 14860 Wicks Boulevard, San Leandro, CA 94577 (415) 483-2093

IMSAI EUROPE Europa Terrassen 8 Rue Jean Engling Dommeldange, Luxembourg 43-67-46 Telex: 1428

See us at the NCC Show, booth 2860

Price/Performance no one else has put together.

Circle 175 on inquiry card.

the world's most powerful microcomputer comes home



sional machines. But they've had to settle for less. Professional machines were too expensive. Not anymore. Now there's the Heathkit H11



Professional performance, kit price. The H11 uses Digital Equipment Corporation's 16-bit LSI-11 CPU. Exactly the same CPU found in the famous DEC PDP-11-probably the most popular commercial and industrial computer in the world. So now a low-cost kit gives you the speed, power and throughput of the world's most popular professional computer.

Software and support. As an Hll owner, you have access to an incredible range of software – editor, relocatable assembler, linker, absolute loader, debug program, I/O executive program, dump routines, BASIC and FOCAL. And, by joining the DEC user's group (DECUS), you can have access to one of the larges software libraries in the world. And there's more to come. Much more. Of course, the H11 executes the powerful PDP 11/40 instruction set which includes over 400 commands. And the fully assembled KD-11F CPU board includes 4K x 16 bits of memory. The backplane accepts up to six additional modules (memory, serial and parallel I/O, etc.) Heath will soon introduce a dual floppy with a disk operating system to take

full advantage of the Hll's power. And the Hll is fully compatible with all DEC LSI-11 accessories.

Heath documentation is second to none. You get illustrated step-by-step instructions on how to build the kit, thorough explanations of the software and comprehensive operating instructions. If you want to see for yourself, we'll send you the entire manual set (#HM-1100) for just \$25. And you can apply the cost to the price of the computer.

With the Heathkit H11, you can enjoy power, speed, versatility and potential no 8-bit machine can match. And the Hll costs little more than lesser computers - just \$1295.*

Don't settle for less than the best. A close look in the latest Heathkit catalog will convince you that the Hll is the best home computer you can buy.



DEC, DECUS, PDP and FOCAL are registered trade-marks of Digital Equipment Corp.

*Mail order, FOB, Benton Harboi, Michigan, Retail price slightly higher.

Prices and specifications subject to change thaut notice



System Engineered for Personal Computing





Circle 160 on inquiry card.

Be sure to use coupon on page 34 of this magazine to order your FREE Heathkit Catalog!

