# POPULAR ELECTRONICS'\$1.95COMPLETE BUYER'S AND USER'S GUIDE TO CB RADIO

YOUR ONE-STOP SHOPPER'S GUIDE TO THE NEW 40-CHANNEL CB TRANSCEIVERS \*Latest prices \*Features \*Specifications \*Photos HOW THEY STACK UP AGAINST THE OLD 23's

0000000

HOW TO: \* Choose Mobile Angennas \* Communicate like a CB Pro \* Eliminate Ignition Interference \* Set Up for Emergency Communications \* Prevent CB Equipment Theft...& more

# At 55 mph, CB ought to be as easy to use as a push-button radio.

SBE Key/Com 1000, an entirely new experience in CB radio that has a microcomputer as its heart. A keyboard entry control system lets you do things no other CB radio can do. And do it as easily as operating a push-button radio.

With keyboard entry, you can tell the computer to do something as simple as change channels. Or as sophisticated as remembering any 10 channels you select...Channel searching for locating active channels...Automatic transfer to priority channels of your choice... Periodic channel 9 monitoring...



Instant keying for emergency channel communication ... And more.

Naturally, you get full legal power, a large, bright LED channel readout, and all the other controls you'd expect from a luxury SBE mobile CB.

The Key/Com 1000 is waiting for you at your SBE dealer. Go see it...the one CB radio with a brain.

Better Communications through Creative Technology



For information write SBE, Inc., 220 Airport Blvd., Watsonville, CA 95076

INTERNATIONAL OFFICES: E.S. Gould Marketing Co. Ltd., Montreal, Canada/Linear Systems S.A. Geneva 1, Switzerland

# Revolutionary breakthrough in CB antenna design

Photo courtesy of Edmund Scientific Co.

# **AVANTI Invents the Saturn<sup>®</sup> Base**

The reason the "Saturn" is so revolutionary is that it is absolutely the only combination vertical and horizontal omni-directional antenna. That's right, it needs no rotor! You can pick up mobiles (which are vertical) or horizontal and vertical beams.

- ic

The "Saturn", invented after years of research by Avanti engineers, is the latest development using AVANTI's unique CO-INDUCTIVE principle to give you the performance of two antennas combined into one.

The "Saturn" not only works on both polarities, but pounds out signals like an air hammer and picks them up like a magnet. Both polarities offer high gain figures.





Those of you who are worried about sun spots and "skip" can relax too. This antenna really helps. When the sun spots cause a signal shift, you can often change polarity (just like our P.D.L. or Moonraker) and still pick up the desired channel with no loss of transmission.

The P.D.L. and Moonraker made dual polarity famous as the only antennas to have during the last sun spot cycle, and this time around any serious C.B.'er will want to have the "Saturn."

In fact, having a "Saturn" and a "P.D.L." or "Moonraker" will put you in the elite group of C.B.'ers who "always seem to get out better."

Avanti makes a complete line of high performance base and mobile CB antennas from \$11.95 to \$404.00. Write for free Avanti catalog. CIRCLE NO. 8 ON FREE INFORMATION CARD

Creators of the famous



## PRESIDENT CB The second generation radios

### Every one with 40-channels.

Every one with a little something extra...like LED digital channel readout and Automatic Noise Limiter with manual override on even the least expensive model.

Every one sets a new standard of talk power. With President's new high level compression circuit and variable mike gain on every model, the modulation is fantastic. Every one with quality control second-to-none because every single radio is checked thoroughly for peak performance before it leaves the factory.

President may be a new CB company but the people who founded President aren't new to CB. They're industry leaders who were there in the beginning and want to offer the American people CB's with a little bit extra.



### **President Radios**

John Q 40-channel AM mobile. Mid-priced mobile with base station features. Volume, squelch, variable mike gain, ANL, receiver sensitivity switch, digital channel indicator with dimmer control, S/RF meter, PA.

Honest Abe—40-channel AM mobile. Designed and priced to become a best seller. Digital channel indicator with dimmer control, RF gain, delta tune, variable mike gain, S/RF/modulation meter, ANL, PA.

Teddy R —40-channel AM mobile. Top-of-the-line mobile. Volume, squelch, mike gain, RF gain, delta tune, true RF noise blanker, tone control, PA switch, S/RF modulation/SWR meter, digital channel display with variable dimmer control.

Zachary T—40-channel AM base station. A short step down from the top-of-the-line. Volume, squelch, variable mike gain, RF gain, S/RF meter, digital channel display, PA, ANL, AC/DC.

Dwight D—40-channel AM base station. Top-of-the-line base. Digital clock with built-in alarm, two meters reading signal

CIRCLE NO. 12 ON FREE INFORMATION CARD

strength, relative RF power output, modulation, SWR reflected and torward. Also, digital channel display, volume, squelch, mike gain, RF gain, tone, delta tune, true RF noise blanker, PA, AC/DC.

Grant—40-channel AM/SSB mobile. Variable brilliance channel indicator. Variable mike gain, local/distant switch, RF noise blanker, clarifier, large AM, upper and lower sideband control, LED transmit light, PA, volume, squelch.

Washington—40-channel AM/SSB base station. A quality price leader. LED transmit indicator. Volume, squelch, mike gain, RF gain, clarifier, PA, RF noise blanker, large S/RF meter, AC/DC, digital channel indicator.



President Electronics, Inc. I6691 Hale Avenue - Irvine, CA 92714 - (714) 556-7355 Iπ Canada: Lectron Radio Sales Ltd., Ontario

# CITZENS BAND HANDBOOK 1977

### CONTENTS

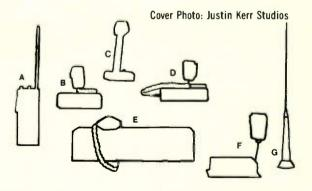
Directory of Manufacturers	6
The Age of Personal Communications is Here!	
What Do You Do After You Turn Your CB Transceiver "On?"	12
Is Your CB Station Ready for an Emergency?	
How to Avoid CB Radio Ripoffs	
What to Look for When Buying a CB Radio	
Performance Capabilities of 40-Channel CB Transceivers	
How to Correct CB Mobile Noise	
Mobile CB Antennas	
Glossary of CB Terms	

### **PRODUCT DIRECTORIES**

Mobile & Portable Transceivers	45
Base Station Transceivers	71
Mobile Station Antennas	79

- A. E. F. Johnson's "Messenger 92" Portable
- B. Boman's CBR-9950 AM-FM/CB In-dash
- C. Shure's 526 T Base-Station Mike
- D. President's "Grant" SSB Mobile
- E. Cornell-Dubilier's "Mark X" Base Station
- F. Hy-Gain's 2679X Mobile Transceiver
- G. Shakespeare's "White Knight" Antenna

Base Station Antennas	95
Microphones, Headsets, Speakers	104
Test Meters & Miscellaneous	109



EDGAR W. HOPPER, Publisher

ARTHUR P. SALSBERG, Editorial Director • STANLEY NEUFELD, Assoc. Publisher P. B. HOEFER, Managing Editor • EDWARD I. BUXBAUM, Art Director GARY GARCIA, Asst. Editor • PATRICIA GIRRIER-BROWN, Asst. Editor ANDRE DUZANT, Technical Illustrator JOSEPH E. HALLORAN, Adv. Director • JOHN J. CORTON, Adv. Sales LINDA BLUM, Adv. Service Manager

CITIZENS BAND HANDBOOK is published annually by Zlff-Davis Publishing Company at One Park Avenue, New York, New York 10016. Hershel B. Sarbin, President; John R. Emery, Senior Vice President-Finance and Treasurer; Charles B. Seton, Secretary. COPYRIGHT © 1977 BY ZIFF-DAVIS PUBLISHING COMPANY. ALL RIGHTS RESERVED.

Material in this publication may not be reproduced in any form without permission. Requests for permission should be directed to Jerry Schneider, Rights & Permissions, Ziff-Davis Publishing Co., One Park Ave., New York, N.Y. 10016

# Two-way improvement



Avoid CB radio theft with magnetic mount antenna. Just lift off and lock inside vehicle. Extrastrong magnet has 90-lb. pull.


Has your CB ever let you down? Right when you needed it the most?

It could be that "good deal" antenna. Or the lightweight mike that came with the set. To get the most out of your CB, switch to Turner at both ends.

Try a Turner amplified mike. You'll find out how much talk power your set can really deliver. For full range when you need it.

Make sure your antenna is dependable. Step up to a Turner. Turner builds them tougher. There are 43 models for all kinds of base and mobile installations. Ask anybody who has been around CB for awhile.

They know us. Wherever CB is sold, Turner.



# CITIZENS BAND HANDBOOK 1977

### ZIFF-DAVIS PUBLISHING COMPANY

Hershel B. Sarbin President

Furman Hebb Executive Vice President

John R. Emery Senior Vice President, Finance and Treasurer

> Phillip T. Heffernan Senior Vice President

Edward D. Muhlfeld Senior Vice President, Sports Division

> Philip Sine Senlor Vice President

Frank Pomerantz Vice President, Creative Services

> Arthur W. Butzow Vice President, Production

Lawrence Sporn Vice President, Circulation

George Morrissey Vice President

Sydney H. Rogers Vice President

> Sidney Holtz Vice President

Albert S. Traina Vice President

Philip B. Korsant Vice President

Paul H. Chook Vice President, Market Planning

Edgar W. Hopper

Charles B. Seton Secretary

Jerry Schneider Vice President & Administrative Director, Annuals

William Ziff

W. Bradford Briggs Vice Chairman

Ziff-Davis Publishing Company Editorial and Executive Offices One Park Avenue, New York, New York 10016 212-725-3500

Midwestern Office The Pattis Group 4761 West Touhy Ave. Lincolnwood, Illinois 60646, 312-679-1100 Gerald E. Wolf. Thomas Hockney Michael Neri

Western Office 9025 Wilshire Boulevard, Beverly Hills, Cal. 90211 213-273-8050, BRadshaw 2-1161 Western Adverlising Manager, Bud Dean

Japan James Yagi, Oji Palace Aoyama 6 Chome, Minato-Ku, Tokyo 407-1930/6821 582-2851

1977 CITIZENS BAND HANDBOOK is published annually by the Ziff Davis Publishing Company, One Park Avenue, New York, N.Y. 10016. Also publishers of Stereo Review, Popular Electronics. Electronic Experimenter's Handbook, Tape Recording & Buying Guide, Stereo Directory & Buying Guide, and Communications Handbook.

CITIZENS BAND HANDBODK

CONRAC

716 Oakland Road N.E., Cedar Rapids, Iowa 52402 CIRCLE NO. 13 ON FREE INFORMATION CARD



# sound and safe



Rel CB Hump Mount Speaker.

Eliminates CB installation problems. Any transceiver mounts on the Kamel speaker, speaker mounts on the hump, fits snugly when driving. CB dials easy to see, easy to reach. For safer operation. To remove, just unplug antenna and power leads, lift entire unit and place in trunk for maximum security. No screws to unscrew. No

hassle. Acoustically designed speaker deadens static and channel noise, eliminates voice distortion. We make having an expensive CB rig in your vehicle safe and worthwhile. Isn't it about time somebody did?

Kriket Cons

### **Sau/Kriket**

Acoustic Fiber Sound Systems, Inc. Indianapolis, Indiana

All afs®/KRIKET® products are manufactured in the U.S.A. Copyright 1977, Acoustic Fiber Sound Systems, Inc.


# DIRECTORY OF MANUFACTURERS

ABLE MFG. CO. INC. 12820 S. 7th Street, Grandview, Mo. 64030	
AIRCOMMAND, Superscope, Inc. 20525 Nordhoff St., Chatsworth, Cal. 91311	45
ALARON INC. 185 Park St., Troy, Mich, 48084	45, 71, 79, 95
ALPHA, Ehrhorn Technological Operations, Inc. P.O. Box 1297, Brooksville, Fla. 33512	
AMERICAN ELECTRONICS, INC. 91 N. McKinley, Greenwood, Ind. 46142	
5439 W. Fargo, Skokie, Ill. 60076	
ANTENNA INCORPORATED 23850 Commerce Park Rd., Cleveland O. 44122	80, 95
ANTENNA POWER, INC.	
Box 2426, Cedar Rapids, La. 52406 ANTENNA SPECIALISTS CO., THE 12435 Euclid Ave., Cleveland, O. 44106 ANTENNA SYSTEMS CORP.	80, 95
1926 Greenspring Dr., Timonium, Md. 21093	
6200 S. Freeway, Fort Worth, Tex. 76134	
261/W. /th St., Fort Worth: Tex. /610/	
ARMSTRONG & ASSOCIATES LTD. 3635 1st Ave., S.E., Cedar Rapids, Ia. 52402	
P.O. Box 44042, Dallas, Tex. 75234 ATLAS SOUND 10 Pomeroy Rd., Parsippany, N.J. 07054 AUDIOVOX	
150 Marcus Blvd., Hauppauge, N.Y. 11787	45, 84, 104
2 Main St., Melrose, Mass. 02176	
AVANTI RESEARCH & DEVELOPMENT, INC. 340 Stewart Ave., Addison, Ill. 60101	
BIG BRUTE, Comm Industries, Inc. One Gateway Center, Newton, Mass. 02158 BIRD, Antenna Incorporated	
23850 Commerce Park Rd., Cleveland, O. 44122	
BLAZER COMMUNICATIONS, INC. 34 Milred Dr., Fort Myers, Fla. 33901	
9300 Hall Rd., Downey, Cal. 90241	<b>45, 71, 85, 104,</b> 109
The Bristol Bldg., 651-657 Orchard St., New Bedfor	
1269 Union Ave., Laconia, N.H. 03246	46, 71
1916 Eleventh St., Rockford, Ill. 61101	
CB CO-PILOT, RCA Distributor & Special Products Div 2000 Clements Bridge Rd., Deptford, N.J. 08096	
CHANNEL MASTER, Div. of Avnet, Inc. Ellenville, N.Y. 12428	
3801 Willow Springs, Oklahoma City, Ok. 73112	
5500 Rosecrans Blvd., Lawndale, Cal, 90260	
COBRA COMMUNICATIONS, Dynascan Corp. 6460 W. Cortland St., Chicago, III. 60635	
5725 N. Central Ave., Chicago, Ill. 60646	
CONVOY COMMUNICATIONS 10250 N. 19th Ave., Unit A, Phoenix, Ariz. 85021	

CORNELL-DUBILIER
CORNELL-DUBILIER         48, 71           150 Avenue L., Newark, N.J. 07101         6000000000000000000000000000000000000
CPI, Communications Power, Inc
CRAIG CORPORATION
CRAIG CORPORATION         Mountain View, Cal. 90220         50, 72           921 W. Artesia Blvd., Compton, Cal. 90220         50, 72           CUSHCRAFT CORPORATION         86, 98, 110           P.O. Box 4680, Manchester, N.H. 03103         86, 98, 110           CUSTOM ELECTRONICS         110           21011-F Itasca St., Charsworth, Cal. 91311         110
CUSTOM ELECTRONICS 110 21011-F Itasca St., Charsworth, Cal. 91311
DRAKE, R.L. COMPANY 110 540 Richard St., Miamisourg, O. 45342 DX MAGNUS, Global Electron cs., Inc. 104 P.O. Box 5682, 5th at Hemlock, North Little Rock, Ark. 72119 E&G RESEARCH & MFG. INC. 110 220 S. Main St., Vermontville, Mich. 49096
DX MAGNUS, Global Electron cs, Inc. 104 P.O. Box 5682 5th at Hemiock, North Little Bock, Ark, 72119
E&G RESEARCH & MFG. INC. 110 220 S. Main St. Vermontville, Mich. 49096
EICO ELECTHONIC INSTITUMENT CO., INC
ELECTRONIC SPECIALISTS, INC. 111 171 S. Main St. Natick Mass 01760
ELECTRONIC SPECIALISTS, INC. 11107 ELECTRONIC SPECIALISTS, INC. 1111 171 S. Main St., Natick, Mass. 01760 ELECTRO-VOICE, INC. 104 600 Cecil St., Buchanan Mich. 49107 ELECTRO-UCE ECTRONICS INC. 111
ELENCO ELECTRONICS, INC. 111 1940 Raymond Dr., Northbrook, Ill. 60062 EMERGENCY BEACON CORP. 50 15 River St., New Rochelle, N.Y. 10801
EMERGENCY BEACON CORP. 50
15 River St., New Rochelle, N.Y. 10801 EMI-LINE, Marine Technology 111 2780 Temple Ave., Long Beach, Cal. 90806 EMPIRE MACHINES & SYSTEMS, INC. 105, 111
EMPIRE MACHINES & SYSTEMS, INC. 105, 111 Shore Bd. Glorwood Landiac N.Y. 11547
EMPIRE MACHINES & SYSTEMS, INC. 105, 111 Shore Rd., Glenwood Landing, N.Y. 11547 EV GAME INC. 87 196 Buffalo Ave. Freeport N.Y. 11500
FALCON CB ACCESSORIES
FALCON CB ACCESSORIES       111         3960 S. Marginal Rd., Cleveland, O. 44114       111         FANON/COURIER CORPORATION       50, 72, 87         990 S. Fair Oaks Ave., Pasadena, Cal. 91005       50, 72, 87
FIFLUMASTEW MADED CORPORATION 50.87.105
21212 Vanowen St., Canoga Park, Cal. 91303 FINCO, The Finney Company 34 W. Interstate St., Bedford, O. 44146
FULCOMM, Arthur Fulmer Communications
P.O. Box 177, Memphis, Tenn. 38101 GC ELECTRONICS
400 S. Wyman St., Rockford, Ill. 61101 GEMTRONICS, Gem Marine Products, Inc. 51, 72
356 South Blvd., Lake City, S.C. 29560 GENERAL ELECTRIC COMPANY, Audio Electronic Prod
GENERAL ELECTRIC COMPANY, Audio Electronic Prod
HANDIC OF USA 14560 N.W. 60th Ave., Kennedy Bldg., Miami Lakes, Fla. 33014
HEATH COMPANY
HICKOK FLECTRICAL INSTRUMENT COMPANY THE 112
10514 Dupont Ave., Cleveland, O. 44108 HUFCO
P.O. BOX 357, Provo, Utan 84601 HUNT CB ACCESSORIES
HUSTLER, New-Tronics Corporation

continued on page 69

# Americans have been using Motorola 2-way radios to find campsites for years.



synthesizer provides precise tuning (automatically, of course). A professional-quality 3½inch top-fire speaker gives the Motorola CB an audio quality that must be heard to be fully appreciated.

And every Motorola CB gives you the added advantage of a power mic that doesn't need batteries. That doesn't cost 50 bucks extra.

The Motorola 40-Channel CB radio. We believe it's the most sensibly engineered CB radio on the market. We believe it will deliver years of service at a level of performance few could match.

Put a Motorola CB radio under your dash and you'll believe, too.

OTOROLA

It's a fact that the people who first put radio on wheels also made the first radio on wheels on the moon.

But it's not surprising.

Because Motorola makes more radios for police, firemen, taxis, and lunar rovers than anybody.

And now Motorola makes a 40-Channel CB radio that shares much more than a name with our professional 2-way radios.

The clean, uncluttered lines of the Motorola CB, for instance.

Features that many manufacturers leave on the outside of their sets (or don't offer at all) are built into a Motorola CB.

Gain control, noise limiting, audio compression, even a TV interference filter are built-in, fully automatic circuits that actually make communication better.

And operation easier. A digital phase lock loop

From the voice of experience in 2-way radio.

otorola

CIRCLE NO. 11 ON FREE INFORMATION CARD

The 40-channel Cobra 29XLR. From the sleek brushed chrome face to the matte black housing, it's a beauty. But its beauty is more than skin deep. Because inside, this CB has the guts to pack a powerful punch.

The illuminated 3-in-1 meter tells you exactly how much power you're pushing out. And pulling in. It also measures the system's efficiency with an SWR check. In short, this Cobra's meter lets you keep an eye on your ears.

The Digital Channel Selector shows you the channel you're on in large LED numerals that can be read clearly in any light. There's also switchable noise blanking to reject short-pulse noise other systems can't block. The built-in power of DynaMike Plus. Automatic noise limiting

SWR

CAL

SQUELCH

VOLUME

DVNA

NB

and Delta Tuning for clearer reception.

And the added protection of Cobra's nationwide network of Authorized Service Centers with factory-trained technicians to help you with installation, service and advice.

The Cobra 29XLR. It has 40 channels. And it has what it takes to improve communications by punching through loud and clear on every one of them. That's the beauty of it.



Punches through loud and clear.


Cobra Communications Products DYNASCAN CORPORATION 6460 W. Cortland St., Chicago, Illinois 60635 White for color brochure EXPORTERS: Empire • Planview, NY • CANADA: Atlas Electronics • Toronto CIRCLE NO. 25 ON FREE INFORMATION CARD

MOD

# **AND BEAUTY**

bra 29xLA

RE GAIN



# THE AGE OF PERSONAL COMMUNICATIONS IS HERE!

USING the Citizens Band Radio Service for emergency and motorist-assist communications is one of its most significant applications. The comfort of knowing that you can cry out to "Good Buddies" wherever you are in time of crisis is well worth the modest cost of a CB radio/antenna in an automobile. It serves as the most economical, effective substitute for a telephone that's available today in our auto-oriented society.

Since there are more than 20-million CB rigs, help is generally available at a CB'ers fingertips. Moreover, there are teams of local volunteers who monitor emergency channel 9 continuously as a public service, as well as many state and local police departments that monitor channel 9 or a popular highway channel, such as channel 19.

In addition to supplying an information- or life-saving communication line of a few miles to the outside world, CB twoway radios serve a variety of other purposes. For example, a boring auto trip can be enlivened by talking to other CB'ers on the road, people who engage in outdoor activities, such as hiking and fishing, can maintain contact with each other, and so on.

With at least 12-million CB'ers on the air, it is clear that we are now in the age of personal communications. One out of 10 passenger cars today is equipped with a CB two-way radio; 3 out of 4 longhaul trucks; 4 out of 9 recreational vehicles; and 1 out of 7 pleasure boats. And CB radio is growing by leaps and bounds as more and more people realize that this easy-to-use equipment can be employed for pleasure, safety, business, and public service—all without requiring any technical knowledge or a test, as do some other radio services.

**Getting Your CB License.** A station license that also serves as an operator's

license is required before one can legally transmit on the CB band (unless you are a member of a household where a member holds a CB license and gives you permission to transmit under his or her responsibility).

Obtaining a CB license for the Citizens Band Radio Service, which is one of the services in the overall Personal Radio Service, is easy. Aside from not requiring any examination to get it, it's free! Simply meet a few basic requirements, such as being 18 years of age or older and affirming that you do not represent a foreign government, and you're eligible to get your license. You just complete FCC Form 505, packed with every new CB transceiver. This will take all of two minutes. Then mail the form to the Federal Communications Commission, P.O. Box 1010, Gettysburg, Pa. 17326 and await receipt of your license. Until the license arrives, however, you may operate a CB rig immediately for a

period of 60 days by completing a temporary permit (FCC Form 555-B, also packed with each new transceiver), which provides one with a temporary call sign while your regular application is being processed. This form is *not* mailed. Keep it in your possession.

**Rules and Regulations.** Also packed with a new transceiver is the section of Part 95 Rules and Regulations that applies to CB operators: Subpart D. This must be read by a CB'er and maintained in his home. It spells out what one's responsibilities are as a CB'er, what you can and cannot do.

For example, you may transmit telephone (voice) signals only . . . no code, whistling, etc. . . on any of the 40 frequencies (channels) authorized for use. Maximum radio-frequency power output permitted is 4 watts (AM) and 12 watts PEP on single-sideband (SSB). Adding a device (a linear amplifier) to boost power is illegal and subject to a heavy fine and/or imprisonment.

The use of channel 9 is restricted to emergency and motorist-assistance communications. On all other channels, permissible communications include those for personal or business activities, as well as for emergency/motoristassist purposes. There are additional communications permitted regarding Civil Defense activities and others. These exceptions are fully explained in Section 95. 461 of Subpart D. It is illegal, however, to use the CB channels to sell anything. And, obviously, a CB'er is forbidden to use obscene language, interfere with communications of other parties, give a false call sign, play music, and so on, as outlined in Subpart D.

In general, all communications should be as brief as possible. The legal maximum communications time for persons holding different station licenses is five minutes, followed by one minute of silence. For business or members of a family with the same station license, this time limit is not applicable, but conversations must be brief.

There are a number of other prohibitions. Among the key ones are the following: It's illegal to communicate with a station at a distance greater than 150 miles. The reason for this is to minimize overcrowding of channels in an area. After all, CB radio was designed for shortdistance communications, not to handle radio traffic beyond local areas even though possible from time to time when atmospheric conditions are "right." This is called "skip" and it's illegal to take advantage of it. Technical requirements that CB'ers must meet include limitations on antenna structures.

Omnidirectional antennas—the type most often used by CB'ers because they receive and transmit essentially the same in all directions—have a 60-foot above-ground-level limit, which includes its supporting structure, at the antenna's highest point. Furthermore, the highest point may be lowered if you are near an airfield. (The FCC makes available a worksheet to figure this out.)

Consequently, if one is mounting an omni atop a house at a point that is 20 feet above ground, maximum length of the antenna and its structure cannot exceed 40 feet. If the antenna is mounted atop a building that could cause the antenna to exceed 60 feet above ground, then the maximum height permitted is only 20 feet above the structure itself. If the antenna is mounted on the transmitting antenna structure of another authorized radio station (say, a ham radio antenna), it cannot exceed 60 feet above around level nor the height of the supporting structure. If mounted on an antenna that is used solely for receiving purposes (say, a TV antenna), it cannot exceed 20 feet in height nor the structure's height.

Beam antennas, on the other hand, which receive and transmit radio signals with greater gain than omnidirectional types, although not in all directions, cannot exceed 20 feet in height above ground level or a building structure upon which it is mounted.

When testing or adjusting an antenna a non-radiating "dummy antenna" must be substituted for the regular antenna so that transmissions are not "on-the-air." Brief test signals, with or without voice, may be made with the unit's antenna, though, when it's necessary to use a radiating antenna (such as matching a



"Gondola Luigi, gimme a 10-13. . . ."

transmitter to an antenna). However, one cannot interfere with communications already in progress, station identification must be made in the normal manner, and unmodulated test transmissions cannot exceed a total of one minute during any five-minute period.

Any tests, adjustments, or repairs of a transmitter, which may affect proper operation of the station, must be made by (or under the immediate supervision and responsibility of) a person with a first- or second-class operator license.

**Emergency & Motorist Aid.** All CB operators must give priority to emergency communications of other operators when it involves human safety or immediate protection of property. Although channel 9 is reserved exclusively for such emergency communications (and motorist-assist communications), *any* channel may be used for this purpose.

One point to keep in mind concerning emergency communications on channel 9: If immediate action is not required, it is not an emergency. For assisting a motorist-flat tire, out of gas, motel information, etc.-the message must be for a particular motorist, not for motorists in general. Also, if communications are lengthy, the exchange should be shifted to another channel if possible so that channel 9 will remain open for other emergency and motorist-assistance calls. Channel 9 can be used for marine emergencies, too, of course, but it is not a substitute for the authorized marine distress system since the Coast Guard does not officially participate in monitoring any Citizens Band channel.

There are priorities that should be observed when using channel 9. Communications relating to an existing situation dangerous to life or property (say, a fire or automobile accident) takes precedence over any other communications. This is followed by communications on potentially hazardous situations (car stalled in a dangerous intersection or a lost child, for example). Next is road assistance for a disabled vehicle on a highway or street. Last are road and street directions for lost motorists.

Used properly, a CB transceiver can make life safer and more pleasurable. More and more people are discovering this fact, which is why CB transceivers will one day be as commonplace as the AM radio is in the car. Now that the U.S. Department of Transportation is allocating funds to every state to set up highway emergency communications via CB radio, that day doesn't seem to be too far away now!

# The ultimate base. The ultimate manual.

If you are one of the many discriminating CB operators who has decided to purchase our D201 base station, we apologize for the delivery delay you are undoubtedly experiencing. We are sure that you understand that the D201 is not capable of being mass produced and customer demand for this radio continues to far exceed our limited production capability.

We would like to suggest, in the meantime, that you acquire the D201 owner's manual. Tram's technical staff has put the same concern for quality and detail into the manual that has gone into the D201. Sixty-seven pages of easy to understand text, photographs and diagrams will tell you all you need to know to get years of enjoyment out of your base station. while the technical sections contain all the information a qualified service person will ever need to keep your D201 operating at peak performance.

The D201 base statlon is the most sophisticated and complex CB radio available. D201

We believe that you owe it to yourself to review the D201 manual before the arrival of your base station, so that you will, as one of our customers recently told us, "be in CB'ers Heaven," from the first moment you put your D201 on the air.

D201 manual, \$5.00 from the factory. (Refundable upon receipt of your D201 warranty registration card.)

TRAM/DIAMOND CORPORATION Lower Bay Road, Box 187, Winnisquam, NH 03289 (603) 524-0622 CIRCLE NO. 26 ON TREE INFORMATION CARD

Bay Road PO En 187 W n

OWNER'S INSTRUCTION MANUAL SSBIAM CB BASE STATION

WHIT & FI

1 (3289 Ter 1673) 224 (1622 114)

# WHAT DO YOU DO AFTER YOU TURN YOUR CB TRANSCEIVER "ON"

Here are practical operating tips for anyone getting on the air for the first time.



**T**HE waiting is over and you are about to join the millions of Americans currently using the Citizens Band Radio Service by going on the air for the first time. You should not make your CB debut, however, until you have familiarized yourself with CB radio operating techniques, the knowledge of which will enable you to more fully enjoy the conveniences available through CB.

Let's say the CB radio you now own is a full-feature model with typical specifications. Fig. 1 shows the operating controls and indicators supplied on your rig. (For a comprehensive discussion of CB radio specifications, controls, and indicators, see the "Glossary of CB Technical Terms" found elsewhere in this Handbook.) You must know the function and use of this mass of dials, switches, meters, and lights. In addition, the neophyte must be aware of CB jargon and codes as well as operating procedures and conditions. Note that it is not necessary to keep your license (FCC Form 505 or 555-B) and a copy of Part 95, Subpart D with your mobile unit-these may be left at home. Until recently, it was necessary to affix a completed transmitter identification card (FCC Form 452-C) to your mobile CB radio in a readily visible location. Recently, however, the FCC eliminated this requirement, although posting of a station license-whether used as a base or mobile rig-remains the same.

Before you attempt to communicate with other CB'ers, it's a good idea to listen for a while, during which time you will learn to interpret what you hear and acquaint yourself with the use of the receiving controls on your rig. The ideal way to start is to park your car (preferably in an open space, such as an empty parking lot) so that you may actively monitor and operate your radio before attempting to do so while in transit. Set the various controls as follows: On-Off/ Volume to off: AM/USB/LSB to AM (we'll tackle SSB operation later); Squelch to open (usually fully counterclockwise); RF Gain to open; Clarifier to center position (this control is referred to as Delta Tune on AM-only transceivers); Automatic Noise Limiter (ANL) to off; Noise Blanker to off; Meter Function switch to RF; Microphone Gain to full-open; CB/PA switch to CB; and, finally, the microphone should be connected (some transceivers will not receive unless this is done). Now you're ready to turn on your ears!

What You'll Hear. When you turn on your rig the "S meter" should jump to life. Adjust the volume control for a comfortable listening level. Do not become concerned if you do not hear anyone speaking - there may be no one on the channel at the moment. This may be the case if you are operating in a rural area, where the CB channels may be sparsely populated. On the other hand, if you are located in a metropolitan area, where the density of CB radio users is high, you may find a jumble of conversations in progress simultaneously (CB'ers are always trying to disprove the saying "We can all sing together, but we can't all talk together").

You should now operate the channel selector until a fairly strong and intelligible signal is received. A word is in order here about the various types of transmissions you may expect to find on any one of the 40 channels available. Channels 1 to 7, 14, 15, 17, and 21 to 35 are used for general communications. Channel 11, once designated as a calling channel, is now also available for general communications. Channels 16, 18, and 36 to 40 are the habitat of stations operating in the SSB mode. If you listen to the "sidebanders" in action while your rig is set in the AM mode. all you will hear are distorted voices. Reception of SSB communications will be covered further on. Channels 10, 12, and 19 are mostly used by mobile stations in transit. In some areas channel 8 may be used for agricultural operations. In coastal areas or lake regions channel 13 is often used for maritime communications. Of course, channel 9 may be used for emergencies or motorist assistance. Except for channel 9, other channel applications have been adopted by CB'ers to bring some sense of order to the CB spectrum.

**CITIZENS BAND HANDBODK** 

Your first communication should be with a base station. The operator of a base station probably has more time and patience to devote to advising you about your rig's performance when transmitting-you will want to know if you are "getting out." A mobile-station operator, however, must concentrate on driving and could thus give you a cursory radio check at best. You should therefore first monitor one of the channels used for general communications, rather than a highway channel such as channel 19. Vary the RF Gain control (or Local/Distant switch) to achieve strong reception of any signal heard (advance it for better reception of weak signals, decrease the setting when receiving overly powerful signals). The Clarifier (Delta Tune where applicable) may also be varied to provide slightly improved reception clarity of AM transmissions which are off frequency.

When a readable conversation has been tuned in, you will notice that communicating via CB often involves a vocabulary and various codes which are much different than the language used for normal conversation. Refer to "Q Signals Often Used on SSB") and the APCO Ten-Signals as aids in deciphering what you hear. You will eventually recognize the commonly used APCO Ten-Signals and CB slang words. The base station or base-to-mobile conversations you are listening to may progress as follows:

"This is the Sheepdog, KAA0000. Break 15." "Go ahead breaker. This is the Salmon KAAA0000." "Thanks for the comback, Salmon. I've just installed a mobile rig in my car and would like to know how it sounds. Can you help me out, Good Buddy? C'mon.' "Sheepdog, this is the Salmon, back at you. Your audio sounds fine and you're hitting me with five pounds here at Maple and Elm. Is that a copy, Sheepdog?" "10-4, Salmon, My 10-20 is Smith and Riverside, and the first personal is John. Thanks for the break and the radio check, Good Buddy. I'll catch you on the flip-flop-threes to you. This is the Sheepdog, KAA0000. We're clear." "10-4 Sheepdog. The first personal here is Frank, and we'll modulate with you another day in another way-threes. This is the Salmon, KAAA0000, 10-8 on the frequency."

You should be able to derive the meaning of the above communications making use of the interpreting devices previously mentioned. It is also important that you understand the operating procedure used. After **1977 EDITION** 

listening for a few minutes it may become evident that the Salmon is "picking up" all the breakers and is directing the operations of the stations using the channel. Salmon is said to be acting as a monitor station or, more popularly, the "channelmaster" (CM). The purpose of the monitor station is simply to direct the local channel usage so that the goings-on remain orderly. The monitor station is prohibited from using the channel for personal communications while it is acting as monitor. Note that you are not required to submit to the authority of the monitor station. However, you may not intentionally interfere with the operations of the stations using the channel in question. Therefore, to communicate effectively you may wish to observe the directions of the monitor station. CB neighbors usually voluntarily abide by this system to provide for reliable two-way contacts.

Going on the Air. So that stations you are communicating with may identify you quickly, it is best to choose a "handle" for yourself. Something describing an outstanding characteristic or desired image of yourself or an old nickname will do. Or you can let your imagination run wild in choosing a unique handle. Whatever you choose to use as a handle will serve best if it is easily pronounced and recognized (avoid using handles already in use). Ask your friends or spouse what they think of the handle you have chosen. They may even be helpful in deciding on one. But be sure of your choice, because if you change it you'll have to re-educate all your CB contacts.

Using a handle still obligates one to use the legal call.

When you have chosen a handle, you are ready to go on the air. Operating your rig in the transmit mode causes a larger current drain on your car's electrical system than when the receiver alone is used. So if you are planning to transmit from a fixed position for any length of time you may wish to start the engine of your car and keep it running to avoid draining your battery. Hold the microphone approximately two or three inches from your mouth and turn it 45 degrees so when you talk, you are talking across the microphone rather than directly into it where breath noises would likely occur. When there is a pause in the conversation, press the PTT button on the microphone and, speaking in your natural voice, strike up a conversation similar to the one previously discussed. You may be told to stand by for a while until the stations operating on the channel have ended their communication. If you receive no answer at all, break again, or try another channel. When you eventually establish two-way contact with another CB'er, you may be told that your audio is too loud or too low. You can adjust the Microphone Gain control to compensate for this. Note that the person you are talking with can not hear you while he is modulating (your CB radio cannot be operated as is a telephone). You must wait until your contact has stopped transmitting before you can speak to him. Allow a few seconds to elapse between the time the other station stops transmitting and you begin, so that other breakers may be heard and acknowledged. Also, be

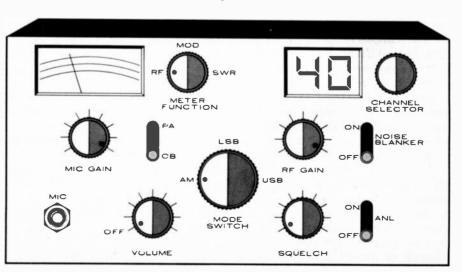


Fig. 1.

### REVISED APCO "TEN CODE" USED BY SOME CB'ERS

10-1	Signal Weak
10-2	Signal Good
10-3	Stop Transmitting
10-4	Affirmative (OK)
10-5	Relay (To)
10-6	Busy
10-7	Out of Service
10-8	In Service
10-9	Say Again
10-10	Negative
10-11	On Duty
10-12	Stand By (Stop)
10-13	Existing Conditions
10-14	Message/Information
	Message Delivered
10-16	Reply to Message
	Enroute

Urgent		
(In) Contact		
Location		
Call () by Phone		
Disregard		
Arrived at Scene		
Assignment Completed		
Report to (Meet)		
Estimated Arrival Time		
License/Permit Information		
Ownership Information		
Records Check		
Danger/Caution		
Pick Up		
Units Needed (Specify/		
Number/Type)		
Help Me Quick		
Time		

sure to press the PTT button all the way in before you start talking and release it after you have finished. Failure to do so will result in parts of your message not being transmitted.

During the first few weeks of your CB career you may notice various patterns concerning channel use and conditions. One factor affecting these characteristics is the time of day. You will notice that during the mornings and evenings many motorists make use of their CB's while enroute to or from work. Shortly after school lets out the number of children on the air will begin to increase. There is always a lull in channel activity during dinner time. Maximum use of the Citizens Band Radio Service occurs during the period following dinner right up to the early hours of the morning. Things will then guiet down until the morning's rush to work. On weekends you will find the din of rush-hour communications replaced by the less hectic talk of CB'ers motoring during their leisure time, perhaps visiting or enroute to a picinic.

During the morning hours and throughout the day you may notice that signals can be heard of stations giving their 10-20's as hundreds or perhaps thousands of miles distant from you! You may monitor these signals and perhaps even report the reception to the transmitting station by mail if enough information has been furnished. However, it is illegal to communicate with stations at a distance of greater than 150 miles from the location of your station. These long-distance communications are made possible by the occurence of certain atmospheric conditions and are referred to as "skip."

A noticeable decline in activity should be detected when you switch from one of the original 23 channels (except perhaps channel 9) to one of the 17 recently designated channels (24 to 40). The reason for this is that relatively few CB'ers have rigs which include the new channels. As a consequence of this, you will be able to communicate over greater distances on channels 24 to 40 than on one of the lower 23 (less of your receivable signal is absorbed in overcoming interference generated by on-channel and adjacent-channel operations). The upper channels thus provide more reliable communications over a greater distance (four times the distance covered on the lower 23 channels, allowing coverage of an area 16 times as great). This advantage offered through the use of the new 17 channels will decline in magnitude as more and more Good Buddies purchase 40-channel rigs and take to the higher frequencies, thus raising the noise levels of those channels. But owing to more stringent spurious response specifications for 40-channel rigs, communication range will be greater than that attainable with 23-channel transceivers.

Mobile Communications. The op-

erating conditions and methods used by mobile stations operating on channel 19 (or another channel used virtually exclusively on highways) differ from those found on other channels. To familiarize yourself with these procedures, monitor channel 19. You should adjust your rig for the operating conditions encountered while you are stationary. To do so while in transit would require a lapse of concentration on traffic conditions, possibly leading to you being the next 10-33 called in on channel 9!

You may notice that there are a number of mobile stations travelling in the same direction along a certain road communicating amongst themselves. A typical conversation heard would sound something like this:

"Salmon, this is the Sheepdog, KAA0000. My twenty is the half-mile marker before Exit 10. There's a Smokey taking pictures over the rise just past Exit 9. 10-4, Salmon?" "Roger, Sheepdog. This Salmon, KAAA0000, thanks you for that Smokey report, Good Buddy. I've got your back door and I'm just coming up on Exit 8. Keep the front door open for me. This is the Salmon, KAAA0000, standing by."

Or you may hear traffic conditions being relayed as follows:

Break 19 for a 10-13 on the Lincoln Highway, westbound. This is the Salmon, KAAA0000. C'mon." "Salmon, this is the Sheepdog, KAA0000, westbound on the Lincoln Highway. You've got a clear shot to that Exit 88. A half-mile further on there's a down four-wheeler on the right shoulder being assisted by an 18-wheeler. After that it's clean and green. Back to you, Salmon." "10-4, Sheepdog, thanks for the mail. I'll back it down around Exit 88. This is KAAA0000, standing by."

Again, with the help of the references mentioned, you should be able to understand the meanings of these conversations.

When operating a mobile station in transit you will notice variations in your ability to communicate. These variations are caused by a number of things, such as the distance between stations. Obstructions which absorb RF energy, such as large constructions (bridges, buildings, etc.), may cause the strength of the received and transmitted signals to decrease when you pass near them. In addition, you may notice that the transmissions of another mobile seem to fade in or out. This is caused in part by the fact that some antennas sway in the wind-this results in varying radiating characteristics of the antenna. Also, most mobile antennas are mounted in a convenient location (for example,

# **OUTSIDE ANTENNA NOT PERMITTED?**

here's your answer!





PATENT APPLIED FOR By New-Tronics Corp



"the home of originals"



AVAILABLE FROM ALL DISTRIBUTORS WHO RECOGNIZE THE BEST!

The "Homing Pigeon" is your antenna answer to operating CB from any location, condominium, office, home, apartment, motel etc. No installation required; antenna is supported between floor and ceiling like a pole lamp. Communications range is equal or superior to better mobile installations. The "Homing Pigeon" incorporates a unique method of easily and quickly adjusting SWR. One setting covers all channels for outstanding performance with any 23 or 40 channel CB radio, AM or SSB. Antenna is supplied complete with 17' coax, connectors attached, ready to use. Model HP-27.

new-tronics corporation

15800 Commerce Park Drive Brookpark, Ohio 44142 CIRCLE NO. 27 ON FREE INFORMATION CARD





the trunk lip or rear fender) that does not provide equalized radiation patterns.

You may also experience an increase in static and other noise. This is caused by your proximity to other cars which may be generating RF interference. Your ANL or Noise Blanker should be used to eliminate as much of this interference as possible. You will probably detect bleedover ("splash") as you near a base station located by the roadway and operating on another channel. Splash may also be caused by mobiles operating on parallel-running routes which are using, say, channel 10 or 12. The magnitude of such interference will decline as you move away from the source of it.

During operation when the channels are crowded, you may wish to set your Squelch control so that you can hear only those stations close to you. While the person you wish to copy is transmitting, adjust the Squelch until it blocks him out and then reduce the setting to just beyond the point that he can be heard. Now no sound will issue from your speaker unless the station you are interested in or one at least as strong transmits.

SSB Operation. There are many benefits to be derived from operation in the single-sideband mode. These include greater range, more reliable communications, and guieter reception. Switch to a channel used by sidebanders and turn the AM/ USB/LSB switch to LSB (lower sideband) or USB (upper sideband). Vary the Clarifier until the transmissions being received are intelligible. You will notice that the adjustment of this control is critical to the clear reception of SSB signals. When the stations operating on the channel are tuned in, you should monitor the conversation in progress. You may note the use of identification numbers in lieu of handles. Sidebanders (who tend to be more serious about their CB communications than most AM operators) sometimes use ham

"Q" SIGNALS OFTEN USED ON SSB

USE AS QUESTION	USE AS REPLY
Is my <i>signal weak?</i> What is the <i>intelligibil-</i> <i>ity</i> of my signal?	Your signal is weak. The intelligibility of your signal is (1. bad, 2. poor, 3. fair, 4. good, 5. excellent).
Is my transmission being <i>interfered</i> with?	Your transmission is being interfered with (1. nil, 2. slightly, 3. mod- erately, 4. severely, 5. extremely).
Are you troubled by static?	I am troubled by static (1-5 as for QRM).
When will you <i>call</i> me again?	I will call you again at (time).
What is the strength of my signal?	The strength of your signal is (1-5 as for QRK).
Can you acknowledge receipt?	I am acknowledging receipt.
Shall I repeat my last	Repeat your last message.
Can you talk with Joe?	I can communicate with Joe.
Will you relay to ?	I will relay to
Shall I change to another frequency?	Change transmission to (frequency o channel).
What is your location?	My location is
What time is it?	The time is
	<ul> <li>What is the intelligibility of my signal?</li> <li>Is my transmission being interfered with?</li> <li>Are you troubled by static?</li> <li>When will you call me again?</li> <li>When will you call me again?</li> <li>When the strength of my signal?</li> <li>Can you acknowledge receipt?</li> <li>Shall 1 repeat my last message?</li> <li>Can you talk with Joe?</li> <li>Will you relay to?</li> <li>Shall 1 change to another frequency?</li> </ul>

radio Q signals in place of the APCO Ten-Signals. These are primarily used by amateur radio operators when communicating and in some instances are more applicable to twoway communication than are APCO Ten-Signals. There are a number of CB clubs whose members operate frequently or even exclusively in the single-sideband mode. A good way to start a conversation on SSB would be to break on the upper or lower side of a SSB channel and ask about joining a club and obtaining an identification number.

Emergency Communications.

Channel 9 has been reserved for emergency and motorist-assistance communications. The priorities for use of this channel are explained in Part 95. Any licensed station may be operated on this channel under the proper conditions. When using channel 9 to request motorist assistance or to report an emergency you should be prepared to provide the responding station with specific information. The nature of the problem, where and when it occurred, whether or not there are injured parties, and vehicle license plate numbers and descriptions should be given. There are a number of CB organizations which monitor channel 9 continuously, ready to dispatch or call for whatever aid is needed. REACT is the best known of such groups. You can request a Team Directory (see "CB Organizations" insert) which lists the **REACT Team names and numbers for** specific areas. This will assist you in contacting a REACT station in your area, or elsewhere, should the need ever arise or if you wish to be a volunteer monitor. In additon, various lawenforcement agencies monitor channel 9 (in some areas channel 19 is monitored also).

This basically covers the operating procedures you should know to ease your entry into CB society. You will no doubt find that there are many friendly people using the Citizens Band Radio Service who are happy to answer your questions and provide you with advice over the air, at CB jamborees, or at "eyeballs." Be patient when using your CB, listen a lot, and talk only when necessary. You'll soon join the ranks of CB'ers who, with a moderate investment, are able to enjoy the fun and convenience of two-way radio communication presently available through the use of the Citizens Band Radio Service. ۲

**CITIZENS BANO HANDBOOK** 



# You can turn the CB boom into income... with NRI's Complete **Communications** Course

### NRI can train you at home for a part-time job or a fulltime career in communications.

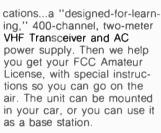
The field of communications is bursting out all over. More than 25 million CB sets are in operation with millions more being sold annually. That means countless careers in design, installation, and maintenance. Start training at home now, the NRI way.

### Get your all-important FCC License.

FCC rules require that CB transmitters be serviced only by the holder of a First or Second Class FCC Radiotelephone License, or under the supervision of a license holder when the transmitter is connected to a "radiating antenna." NRI will give you the necessary training to get that all-important First or Second Class FCC Radiotelephone License so that you can qualify for one of the many available openings.

### Learn on your own 400-channel digitally-synthesized VHF Transceiver.

The 48-lesson NRI Complete Communications Course teaches you to service and adjust all types of two-way radio equipment (including CB), using the one unit that is best equipped to train you for CB, Commercial, and Amateur Communi-



The complete program includes 48 lessons, 9 special reference texts, and 10 training kits. Also included are: your own electronics Discovery Lab<sup>™</sup>, a new Antenna Applications Lab, an Optical Transmission System, CMOS Digital Frequency Counter, and TVOM. The course covers AM and FM Transmission Systems; Radar Principles; Marine, Aircraft, and Digital Electronics; and Mobile Communications. You must earn vour First Class Radiotelephone FCC License or you get

your money back. TM McGraw Hill CEC



**CB** Specialist's Course also available. NRI now offers a special 37lesson course in CB Servicina. You get your own 40-Channel CB Transceiver, AC power supply and multimeter, for hands-on training. Also included are 8 reference texts and 14 coaching units to make it easy to get your Commercial

Radio-tele-

phone FCC License-enabling you to test, install and service communications equipment.

### Over a million have enrolled with NRI.

Send for the free NRI catalog and discover why more than a million people like yourself have chosen the NRI way as the right way to get ahead. You learn at home with bitesize lessons, progressing at your own speed to your FCC License and then into the communications field of your choice. There's no obligation

and no salesman will call.

CONAL

If insert card has been removed, write:



NRI SCHOOLS McGraw Hill Continuing Education Center 3939 Wisconsin Avenue Washington, D.C. 20016



# IS YOUR CB STATION READY FOR AN EMERGENCY?

## How to set up handling emergency calls received on Channel 9 or any other channel.

MUCH has been written about the public safety potential of the many CB radio stations spread across the country. Equally publicized is how CB'ers have responded to past large- and small-scale disasters. But a well-executed assist does not "just happen." It is planned in advance and is practiced over and over until both equipment and operators are ready to handle the emergency when it occurs.

Hundreds of CB clubs have organized emergency communications systems, and many of the more successful organizations have expanded to nationwide scope. REACT, ACBOA-ALERT, and REST Marine are typical of these emergency networks. However, in spite of these admirable efforts, many CB'ers are still not equipped to handle emergency communications. Are you?

What's an Emergency? The FCC defines an emergency that deserves channel priority as one which, "involves . . . the immediate safety of life . . . or the immediate protection of property." Only when a situation meets these requirements should the band be cleared for priority traffic. Then operating restrictions can be abandoned if necessary to initiate and direct rescue operations. However, misuse of priority or distress procedures can result in very heavy fines (up to \$10,000), imprisonment (up to one year), or both - not to mention widespread confusion!

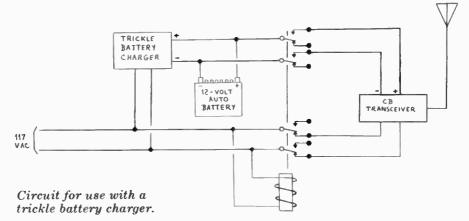
Less grave situations, such as motorist assistance, do not qualify for priority or distress traffic, but they may be conducted on the emergency channel 9, or any of the other 39 "free" class D channels. Channels 8 and 10, should be avoided, if possible to prevent possible "bleedover" on Channel 9. But in any event, as soon as contact is made on channel 9, you should move to another one to keep this emergency channel open.

**Being Prepared.** Public safety communications facilities should have reliable equipment, local maps and a list of needed phone numbers, a telephone, and most of all trained and dedicated operators.

Every CB'er is aware of equipment requirements—a good transceiver and a high-performance antenna. The rig should be checked regularly to make sure it's in top shape and to be certain that all channels are on frequency. Preventive maintenance schedules should be followed. To make a transceiver truly useful for emergency, it should be provided with a power source independent of the commercial power lines. For mobile units, which are powered by the car battery or alternator, there's no problem. But base stations are a different story. Obviously, if a real disaster occurs which knocks out the power lines, you won't be able to do much with a dead base transceiver.

Many transceivers, especially those of the "base/mobile" variety, will accept 12 volts dc as well as 117 volts ac. With such equipment, fullycharged automative storage batteries will provide the back-up power you might need. But the batteries must be charged. A trickle charger permanently attached to the power line will keep the battery topped up.

A relay can be used for automatic, instantaneous switching when the ac



**CITIZENS BAND HANDBOOK** 

line fails as shown in the diagram. For extended operations, more than one battery might be required. If needed, the additional batteries can be simply placed in parallel with the primary battery. But be sure to observe standard safety procedures for handling and charging lead-acid storage batteries. For ac-only base transceivers, a battery/ac inverter combination or an emergency generator will be needed.

Although not required, auxiliary equipment will be useful. This includes a vhf/FM scanner with local Public Service channels and (if you live near the shore) vhf/FM marine channels 2, 16, and 22. A special Channel 9 monitor, built into some transceivers, will allow you to communicate on another channel, but will automatically switch over to Channel 9 whenever an emergency message is broadcast. Some don't switch over to voice, but have a visual alert lamp when channel 9 is activated. A tape recorder and a phone patch might also prove handy, but I hardly ever use my patch unless the band is unusually quiet. This equipment should also have a back-up power source.

Other items that should be included are:

• Pencils, notepads and a logbook.

• Land-line phone within easy reach.

• City street listing and maps of your monitoring area.

• Telephone numbers for all local public safety agencies.

**Training Yourself.** As I mentioned earlier, all this equipment is of little value unless the operator is properly trained and can use it efficiently. In emergency communications, effectiveness is essential. The guidelines for emergency traffic handling can be summed up in the "Four C's."

Be Calm. No matter what the emergency, a calm, professional attitude will help cool the situation and instill confidence. Remember that the person reporting the emergency is likely to be excited, and might even be abusive or irrational in his anxiety.

**Be** Courteous. Persons seeking assistance sometimes expect the service of a professional operator. Try to act the part. No matter what the provocation, you *must* be courteous.

Be Concise. When you receive an emergency message, jot down all

the essential data needed to identify the nature of the incident, its exact location, the number and identity of persons or vehicles involved, and the nature and extent of injuries, if any. Make your transmissions as brief and clear as possible.

Be Correct. Before you relay a message, try to get confirmation from a second source, if possible. Note the call signs of reporting stations, vehicle registration numbers, etc. – any information which will identify the victim(s) and the caller. Be particularly careful to confirm the exact location of the incident. Excited informants are often confused about their exact whereabouts. Keep in mind that your information can do more harm than good when you direct emergency teams to the wrong location!

It's not easy to follow these four commandments in the heat and excitement of an emergency, but that's precisely the time when they are most necessary to get the message through. Play it cool. Keep emotion out of your voice. Remember—this takes self discipline and *practice*.

Whom to Notify. Generally, when you receive an emergency call at your base location you will be asked to relay a message to police or marine safety agencies. But you must know the jurisdictions of each organization so you can alert the proper one. For example, don't deliver a message to your *local* police concerning an accident on an interstate highway patrolled by state authorities. However, if you need an ambulance, a call to your local police (or to the 911 emergency service if available) may be your best bet.

If you monitor marine activity, you should know what marine safety groups are active in the area. Do the local police maintain a marine patrol, or is there an active Coast Guard Auxiliary Flotilla in your area? If you call the Coast Guard directly, chances are that they will refer your call to one of these other agencies. Precious time will be lost in the process. The best way to find out whom you should call for each situation is to visit these groups at their own bases of operations and see for yourself how they operate. Normally, they will appreciate your interest and efforts to learn. You will also find out which, if any, of the organizations operate CB

equipment of their own and how they can be contacted directly on the Citizens Band. (Most are far too busy to maintain a continuous CB watch, but might monitor one individual channel.) This knowledge is of particular value when you are reporting an emergency from your mobile unit.

The best way to handle emergency communications on the local level is to organize a CB monitor-and-assist team. Even if you're not presently associated with the local REACT, it's good practice to know the other emergency operators in your area. Perhaps your local CB club has an organized net. If not, try and form one yourself. Through an organized approach, you can quickly establish a working relationship with public safety agencies and such groups as the Red Cross. Also, a local emergency net can hold drills and simulated emergencies to sharpen operating skills.

Channel Usage. Remember that channel 9 is to be used only for emergency traffic. But if it's tied up, you can use any other channel. However, if you do use Channel 9, keep your transmissions short. If the emergency requires extended communications. switch to another channel as soon as contact has been established. Don't conduct simulated message relays on Channel 9, or use it for the administrative purposes of your local emergency team. Now that many truckers have moved their highway communications to channel 19, channel 9 is much less susceptible to heavy "bleed-over." But you might hear an emergency message about a highway accident first on channel 19 via the truckers. Marine messages might first be heard on channel 13, which is used by shipboard CB'ers.

If you are monitoring channel 9 and scofflaws are using it for nonemergency purposes, don't argue with them. The experienced operator avoids a confrontation of this sort because he knows that a response usually just compounds the problem. The FCC is stepping up its efforts to indict illegal operators, and will appreciate your efforts to provide them with positive identification. Sometimes, signals from Latin America will "skip" in on channel 9. These operators are not governed by U.S. regulations, and their transmissions are all quite legal. It's just one of the annovances that CB'ers must tolerate. ۲

# HOW TO AVOID CB RIPOFFS

### Some ideas on theft prevention

THE theft of CB rigs from boats and vehicles has grown to epidemic proportions during the past year and is becoming even more prevalent as each month goes by. There are few statistics available from official sources, but it is believed that as many as one in twenty mobile transceivers were stolen last year. So, when that guy from out-of-state promises you any new 40-channel rig you want at 50% off list price, within 24 hours, where do you think it will come from?



Mark your CB unit with an engraving tool.

Official Attitudes. I asked several local, state, and federal law enforcement agencies for their ideas on how the average CB'er can protect his investment in mobile equipment. Their unanimous answer was, "We are doing what we can, but we must have the help of the CB'ers themselves to stem this growing type of larceny." Most officials doubt that there is a single, foolproof countermeasure, but they believe that if each of us would take a few simple precautions, CB larceny would soon become too risky to attempt.

Some officials pointed out that insurance companies could do more than anyone to curb the rising tide of CB thefts, simply by insisting that those caught be charged and, if convicted, punished by the courts. All too often, the officials complain, the insurers of stolen property refuse to press charges against a thief who is caught because of trial expenses. Thus, the thief is out on the streets again in a few hours, ready to steal again. An alternative suggestion is that the insurance carriers relinquish their subrogation rights and urge owners with insurance to press charges, even though their claims have already been paid.

I found little statistical information of value collected by these companies; but, apparently, so many claims are being made that it is not profitable to insure mobile radios. As a result, many have advised that by the time you read this most policies will exclude all two-way radios (including CB, amateur, and vhf transceivers) from coverage.

Chief Francis Virgulak of the Norwalk (Connecticut) Police Department, his chief Crime Prevention Officer, Lieutenant Doug Lamb, and other department heads spent several hours in research and conferences to provide material and technical assistance for this article. In that city, the incidence of Auto Break and Entry cases increased only 9.4% in 1975 compared to the previous year. In the same period, however, the theft of tape decks increased 40.5%, and the theft of "radios" rose 425%. This police department does not differentiate among the types of radios stolen, but acknowledges that most of these were CB rigs.

Most sources I consulted indicated that, from personal experience, many (and possibly the majority) of CB thefts are not reported to the police. They could not explain why, but believed that many people feel that the police can do nothing about it, or that "illegal" (unlicensed) operators are afraid that the police will turn them in to the FCC. Lieutenant Lamb was quick to point out that the Police Department's concern was the prevention of larceny. No request to see a license is made when a theft is reported. He also said that any report of theft which includes the serial number of the stolen property will be put into the state and federal (NCIC) computers and remain on record for at least a year. Although the authorities admit that the chances of a successful recovery are not great, they point out that their only hope of catching the thief is through these records. So they really depend on the cooperation of the CB'er to report all thefts.

**Steps You Can Take.** With the help of the police, we developed a list of "Dos and Don'ts" to reduce your chances of getting ripped off. In the long run, if followed by most CB'ers, they will make CB larceny so unprofitable that it will be reduced to a minor problem.

• When you buy a rig, deal with a reputable dealer and get a sales slip on a printed letterhead form.

• Save that sales slip! When you take your new rig out of the box, record the serial number on the slip. Put it in a safe place, and remember where it is. Besides its usefulness in case of theft, it is a valid proof of purchase for warranty purposes.

• Remove the chassis from the cabinet and paste in a label that identifies you as the owner, requesting the technician to compare your name with that on his repair slip. (Be sure

### NOTICE TO CB REPAIRMAN

Fig. 1. Sample label to be attached to your equipment to aid recovery if it is stolen.

If the name and address on your repair order do not agree with those below, this set may be stolen. Please ask your local police to check the serial number through NCIC for possible theft. If it is stolen, please call collect the owner (number below) to notify him and arrange for a return.

> (Owner's name, address, and telephone) (Date of purchase)

> > **CITIZENS BANO HANOBOOK**


not to hamper convection cooling.) If the two names do not match, request on the slip that the technician report the serial number to the police for a check against NCIC records. A sample label is shown in Fig. 1. Many service techs will cooperate, either because they are dealers hurt by the black market, or because of warranty problems. Most manufacturers insist that their authorized service stations check all serial numbers against a "hot list." A more permanent ID can be engraved with a suitable stylus on the chassis itself.

• If your rig is stolen, report it immediately to your local police department. Include the serial number in your report and ask them to have it registered with NCIC.

• Consider investing a few dollars in a locking security mount which accommodates almost any transceiver and vehicle. These mounts usually require a key to gain access to the mounting bolts. An alternative, of course, is to remove your rig whenever you leave the vehicle. There are also power/antenna disconnect brackets that can accommodate CB rigs.

• If you live in a high-theft area, you might choose a CB transceiver that is installed out of sight. For example, a model with a control head separate from a remotely mounted electronics package could fill the bill. The remote unit can be locked in your trunk.

• There is no questioning the value of an intrusion alarm installed in your vehicle. It not only protects your CB equipment, but may even save the car itself! These are available from many sources, but you might prefer to build your own. They take many forms, varying from a simple "lock-in relay" to sophisticated time-delay devices for both trip and automatic



Remove your rig by using special mount.

# NORWALK WARNING!

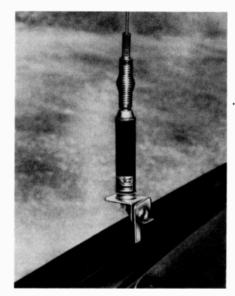
ALL ITEMS OF VALUE ON THESE PREMISES HAVE BEEN MARKED FOR READY IDENTIFICATION BY THE NORWALK POLICE DEPT. Fig. 2. A tag like this from your local police and affixed to your vehicle window can be a theft deterrent.

recycling. Some CB rigs incorporate a security mounting circuit which can be connected to the intrusion alarm to trigger it when the transceiver's mounting bolts are removed. It is also possible to have an alarm trigger when the transceiver's ground return lead is disconnected, although I'm not aware of a commercially available one.

• Check with your local police department to see if they have an "Operation Identification" plan. Some offer free decals similar to the one shown in Fig. 2. These decals, identifiable with a specific police organization, can be installed on a vehicle window. They are generally more effective deterrents than alarm warning decals that identify the type of alarm installed. (Here, the manufacturer's "advertisement" might be the tip-off to a smart burglar who knows how to bypass that particular alarm!)

• Efficient antennas are essential to effective mobile communications; but they tend to be very visible. For example, a pair of 108-inch phased whips mounted on a rear bumper practically "shouts out" the existence of a fancy rig. If you are willing to sacrifice a little performance, there are CB antennas that resemble the standard electric-powered auto antenna. Lowering the whip electrically into the cowling when you leave the car will hide the fact that you have a CB rig. (There are also nonelectric whips that can be pushed into the cowl manually.) "Flip-flop" attachments are available, too, to allow one to manually lower the antenna into a trunk without disconnecting it.

• There are certain "booby trap" devices marketed that I believe should not be used. One is a tear-gas canister that is widely advertised. It is attached to the back of the set, and a mechanical trigger releases the gas when the transceiver is removed. Even though some cities and states may not consider installation of this device a violation of its criminal code, you are needlessly endangering yourself by installing it. First of all, the unit might falsely trigger itself, giving you a dose of tear gas while driving – an invitation to disaster. Second, an inquisitive child, an innocent auto mechanic, or even a would-be thief might trip it, leaving you open to a civil lawsuit. If the thief is thus injured



Trunk-lip mount flips antenna into trunk.

in pursuit of his "trade," it's very likely that, as soon as he is released on bond, he will file suit for personal injury. He might even win, and get a \$100,000 judgment.

 How and where you leave your vehicle will have a great effect on how long you keep your rig. If you lock all doors, it will slow down the "honest" thieves. But car door locks offer no real barrier to professionals, who can open them faster that you can get your key in the lock! Your best bet is to park the car out of sight of the street. If you can't lock it in a garage at night, you might consider setting up an area alarm around your parking spot, using photo-relays, etc. In addition to an intrusion alarm, I now have a system that floodlights my parking area and sounds an audible alarm. A garage door control disarms the system when moving vehicles in or out.

# WHAT TO LOOK FOR WHEN BUYING A CB RADIO

**N**a wide choice of CB transceivers. There are 23-channel units, 40-channel units, and a variety of 3- to 6-channel units, divided into mobile units, base stations, and hand-held units. There are so many types that buyers are often bewildered. Here are some guidelines to simplify CB transceiver selection.

FCC Approval. Since November 22, 1974 all newly marketed CB transceivers have had to be type-accepted by the FCC. If you own an earlier, non-type-accepted transceiver, you must stop using it by November 23, 1978. So be wary if you plan to buy a "used" CB rig.

All transceivers manufactured after January 1, 1977 must meet tighter technical standards for type-acceptance and also must have receiver certification. This doesn't mean that one cannot use other type-accepted units, but there is a cut-off date on manufacture and sales. The manufacture of non-certified (but type-accepted) units must cease by August 1, 1977 and marketing must terminate by the end of the year. They can be resubmitted for type-acceptance and certified to ensure compliance with the latest FCC technical standards.

So, for your own protection, look at the transceiver identification plate and be sure that it bears an FCC data or FCC type number.

All mobile and base transceivers are rated at essentially 4 watts radio-frequency output, the legal limit (the old 5watt input limit no longer applies, even if the actual output is between 3 and 4 watts). Nearly all have a sensitivity rating of 1 microvolt ( $\mu$ V) or better. Modulation capability is nearly always rated at 100 percent, even if it is much lower when voice modulated. Where transceiver specifications vary most widely is the selectivity rating (more about that later).

Spec sheets appear to read alike, except in regard to size, weight, and

gadgetry---which do not contribute to performance. Here are tips on what to look for, with some of the "finer points" which do make a difference in performance.

**Basic Requirements.** An AM mobile transceiver has the following basic controls: volume (on-off switch), squelch control, and channel selector. Such frills as an S/RF meter, illuminated channel selector, and transmitter-on lamp do not contribute to performance. You can talk and listen as far without these convenience features.

Reports from public service monitors and police officers who use CB radios indicate that, in most cases, transmission capability is satisfactory. However, some receivers are inadequate, especially in regard to adjacent-channel interference (bleedover) rejection.

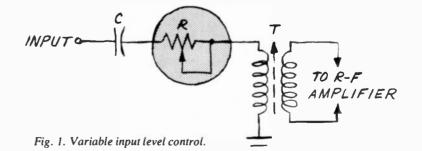
Modulation Level. The FCC requires all type-accepted CB transceivers rated at above 2.5 watts to include an automatic modulation limiter that prevents overmodulation (greater than 100 percent). Some can achieve only low positive (upward) modulation, but many can be modulated more than 100 percent negative (downward).

Negative overmodulation causes interruption of the transmitted signal on peaks and is one of the prime causes of bleedover and splatter, particularly when an improperly adjusted power microphone is used. Units type-accepted after January 1, 1976 must be incapable of greater than 100 percent positive and negative modulation.

New transceivers, type-accepted and certified after January 1977, must be designed to attenuate carrier frequency harmonics at least 60 dB below carrier level so that TVI (television interference) will be minimized. (The FCC plans to increase this standard in the future to further minimize TVI.) Accordingly, when output power is 4 watts, the power level of no harmonic may exceed 4 microwatts (4  $\mu$ W) under the existing 60 dB rule.

Output Power. Even if the spec sheet states that transmitter output power is 4 watts, the FCC limit for AM Class D CB transmitters, all sets of the same make and model do not deliver 4 watts. The actual output power may be between 3 and 4 watts. The variation is caused by differences in transmitter transistor characteristics. But don't worry about it. The difference at a distant receiver could hardly be noticed by the ear or the Smeter.

Receivers. The FCC does not set CB receiver standards except for its interference-producing capability. The FCC is not concerned with receiver sensitivity and selectivity, but manufacturers are since they have to be competitive. Listen to the rig you plan to buy (you don't need a license to do so). Switch channels to check intelligibility of male and female voices and children's voices. If you plan to use an external speaker, try one out. In most instances, sound quality will be



**CITIZENS BAND HANDBODK** 

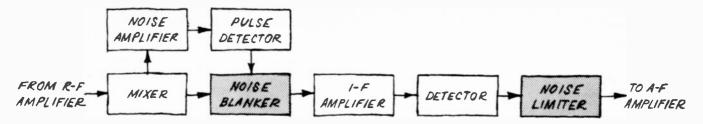


Fig. 2. Simplified block diagram showing location of noise blanker and noise limiter in receiver circuit.

improved. With very few rigs, however, the converse occurs.

Sensitivity. As stated earlier, most CB transceivers have a sensitivity rating of 1 microvolt or better-which is fine. When sensitivity is rated at 1 µV for 10 dB S + N/N, it means that an on-channel radio signal at the transceiver's antenna jack. having a level of 1 microvolt (1-millionth of 1 volt) will deliver 10 dB more audio to the speaker when modulated than when unmodulated. If sensitivity were significantly greater, receiving range may not necessarily be improved if the ambient electrical noise level masks very weak signals.

Selectivity. The better CB transceivers employ one or more selectivity filters that narrow the bandpass of the i.f. amplifier (s). If the ±10 kHz attenuation of the filter is 40 dB, for example, an adjacent-channel signal would have to be 100 times stronger (in voltage) than an on-channel signal to have the same effect at the output of the receiver and/or the automatic gain control (a.g.c.) circuit. If you're listening to a 5-microvolt signal, for example, the adjacent-channel signal would have to have a level of 500 microvolts at the receiver input. This doesn't mean the adjacent-channel signal will not affect your reception, but the 40-dB figure is a measure used by engineers. The higher the number, the less likelihood there is for bleedover of signals from channels on either side of the one switched in.

Even if a receiver has 60 dB adjacentchannel selectivity, an overly strong offchannel signal could overload the front end of your receiver and cause the a.g.c. to reduce sensitivity to on-channel signals. Since the CB channels are spaced only 10 kHz apart, it is difficult to design a receiver that will have both a sharp enough selectivity curve and immunity to strong off-channel signals without exceeding acceptable price limits for the general public.

On a spec sheet, the adjacent-channel (±10 kHz) rejection rating (in dB) is not the whole "selectivity" story. An important factor is how much of the signal passes through the i.f. filter's passband, 1977 EDITION

as if it were a narrow doorway. The FCC permits only a maximum of ±4 kHz to do so. More often, CB manufacturers design receiver sections to allow only ±3 kHz to pass, since this is all that's really needed for intelligible voice communications. The leaves a 2-kHz guard band for each adjacent channel, thereby improving adjacent-channel rejection. A selectivity spec may also read ±3 kHz at -6 dB, with the -6 dB figure being the effective voltage point on the passband curve. So look for both ways to specify "selectivity," as one has an effect on the other. If this spec is less than ±2.5 kHz, for example, voice intelligibility would be impaired, while the adjacent-channel rejection figure would look especially good.

Only a limited amount of selectivity is provided by the receiver front end. A 23channel receiver must pass all signals within the 26.96-27.26-MHz range, and a 40-channel unit must pass all signals within the 26.96-27.41-MHz range. The passband must be at least 450 kHz wide, although it is actually much wider since it would be very expensive to include an input filter that cuts off at 26.96 MHz and at 27.41 MHz. Since the r.f. amplifier and mixer input must be broadbanded, these stages do not add to adjacent-channel rejection; only to rejection of out-of-band signals.

Check image rejection too. The higher the number (-40 dB is better than -35 dB), the less possibility there is of another channel's signal sneaking through on the channel you are on.

When you tune an FM broadcast receiver, the r.f. amplifier and mixer input are tuned simultaneously to the frequency indicated by the dial. But in a CB receiver, channel selection is accomplished by changing the frequency of the local oscillator (s) without retuning the r.f. amplifier and mixer to a specific channel. The "front end" (where the antenna feeds in) is the mouth of the funnel whereas the r.f. amplifier (s) is the spout. Input Level Control. One of the more notable features of some CB receivers is the so-called r.f. gain control, or at least a local/distance switch. Without this

control, a very strong signal can overload the front end of a receiver. Some CB sets have an effective a.g.c. (automatic gain control) circuit that helps with this problem. It automatically reduces receiver amplification on strong signals. But, it might not totally prevent overload. A better way is to control the level of the signal at the receiver input.

The circuit of a continuously variable input level control is shown in Fig. 1. The signal from the antenna is fed through capacitor C and potentiometer R to the primary of r.f. input transformer, T. When the resistance of R is close to zero, the signal is not attenuated. As the resistance of R is increased, more of the signal is dropped across R and less of it reaches the primary of T. Thus, it varies the level of the signal reaching the receiver input, but does not vary the gain of the receiver. "Riding gain" is a popular, but inaccurate, term used in the audio field when audio level is controlled but not amplifier gain. For example, a receiver volume control is used to vary the level of the audio signal fed to the input of the audio amplifier, not the gain of the amplifier.

With a typical true r.f. gain control, a control is used to vary the gain of the field effect transistor (FET) that functions as the r.f. amplifier. As the control's resistance is increased, the source bias rises, causing the gate to become more negative with respect to the source, thereby reducing the gain of the FET. In addition to manual control of r.f. gain, a.g.c. voltage applied to the gate through a resistor automatically requlates the gain of the FET. This system costs more than the level control which. in turn, costs more than a local/distance switch setup.

Either an r.f. level control or an r.f. gain control enables a CB operator to offset the effects of overly strong signals. By reducing the gain of the r.f. amplifier or by adding attenuation in the input signal path, adjacent-channel bleedover and on-channel overload can be minimized.

Delta Tune. The "delta tune" feature included in many CB sets would not be at

### RELATIVE MERITS OF FEATURES

	ABBRITTS ABATIS OF FRATEADS	
Feature	Functions	*Improve Performance?
Amplified AGC	Improves immunity to overload by strong signals, and maintains more constant sound level from speaker as radio signal level varies.	YES
Channel Selector Illumination	Enables reading channel number in the dark.	ИО
Clarifier Control	Enables clear reception of SSB signals.	ESSENTIAL (for SSB only)
Controls in Microphone	Enables remote control of transceiver.	ио
Crystal Synthesizer	Enables 23-channel operating using only about 14 crystals.	ИО
Delta Tune	Enables clearer reception of off-frequency channels, and compensates for channel error.	Someti mes
Electronic Switching	Switches circuits from receive to transmit mode when PTT switch is keyed (more reliable because it eliminates need for relays).	NO
External Speaker Jack	Enables use of better-quality external speaker	TES
FET or MOSFET Amplifier	Provides greater immunity to interference and overload.	TES
FET or MOSFET Mixer	Provides greater immunity to intermodulation and overload.	YES
LED Channel Indicator	Provides electronic display of channel number.	NO
Microphone Gain Control	Enables adjustment of modulation level (can cause distortion if misused).	SOMETIMES
Modulation Lamp	Indicates that modulator is operating, but not actual modulation percentage.	NO
Noise Blanker	Blanks out noise pulses and reduces ambient noise.	YES
Noise Limiter	Reduces impulse-type noise by limiting amplitude of pulses.	YES
On-Off Lamp	Indicates that transceiver is turned on.	NO
PA Capability	Enables use of transceiver as a public address system.	NO
PLL Synthesizer	Enables use of few crystals for 23- or 40-channel operation.	NO
Polarity Protector	Protects transistors in the event battery cable leads are reversed.	NO
Positive/Negative Ground	Enables use of transceiver in any vehicle with 12-volt electrical system.	NO
Power Microphone	Provides stronger modulating signal to transmitter (can cause distortion if misused).	YES
Priority Channel Scan	Automatically scans a specific channel (such as 9) when transceiver set to any other channel.	NO
RF Gain Control	Enables reduction of receiver sensitivity to minimize overloading and bleed-over.	YES
RF Protector	Provides a warning and/or protects final r.f. power amplifier stage if antenna system SWR excessive.	NO
Selectivity Filter	Improves receiver selectivity	YES
Squelch	Mutes speaker when no signal is received.	ESSENTIAL
S/RF Meter	Indicates relative strength of received signal and relative output power.	NO
SSB Capability	Enables transmission and reception in LSB, USB and AM modes.	YES (in SSB mode)
SWR Meter	Indicates antenna system condition.	NO
Tone Control	Enables lowering of audio frequency response to suit ear or mask out high-frequency noise.	90metines
Transmit Lamp	Lights when transceiver keyed on.	NO
UL Approved	Certification that transceiver has been approved by Underwriters Laboratories.	NO
Voltage Regulator	Stabilizes voltage to critical stages.	YES

all necessary if all CB transmitters and receivers were absolutely on-frequency. But they aren't!

Assuming that your receiver's local oscillator (s) is on frequency, delta tune will enable you to offset the frequency error of a distant transmitter. On the other hand, if your receiver's local oscillator (s) is off-frequency, delta tune will enable you to offset the frequency error of your receiver. And, delta tune can help offset the frequency error of both the distant transmitter and your receiver. If the combined error is 2600 Hz, the i.f. (assuming it's 455 kHz) could be centered at 452.4 kHz or 457.6 kHz, with one of the sidebands extending beyond the i.f. bandpass. Typically, a delta tune control has a  $\pm 800$  Hz to  $\pm 1000$  Hz range.

With AM/SSB units, the control is called a "clarifier." In truth, the specification tolerance set down by the FCC is stringent enough to make the need for a delta tune control superfluous for AM units. It's imperative to have a clarifier control for SSB, though.

Channel Determination. Whereas 23channel CB sets two years ago employed 14 crystals to enable transmission and reception on 23 channels, using the heterodyne principle for frequency synthesis, the late-model 23-channel sets and all known 40-channel sets employ a digital PLL (phase locked loop) frequency synthesizer. The latter requires only a few crystals for all-channel operation. This is important to the manufacturer since crystals cost money. But to the user it means little in terms of actual performance. It does, however, make it easy to obtain, as a byproduct, digital channel number readouts.

Noise Reducers. All CB transceivers today contain an automatic noise limiter (a.n.l.), either permanently connected internally or switchable. It does a good job of limiting pulse-noise interference. But, a noise blanker is far more effective. An a.n.l. is connected in the circuit after the detector. In contrast, the noise blanker, shown in Fig. 2, is connected ahead of the detector where it senses a noise pulse and cuts off the signal flow ahead of the detector. The deluxe CB sets often include both a.n.l. and a noise blanker. Switchable is better.

Indicators. You don't really need indicators except one that shows you which channel has been selected. Yet, most CB sets have an S/RF meter, and some deluxe units also have an SWR meter. Many also have a transmitter-on lamp, power-on lamp and/or modulation lamp. They're nice luxuries that are most useful when needed, which is once in a CITIZENS BAND HANDBODK

BASIC CB	TRANSCEIVER	CONFIGURATION
----------	-------------	---------------

Mobile Unit	Transceiver designed for installation in a vehicle; usually operates from a 12-volt d.c. electrical system.
Base Unit	Transceiver designed for use at a fixed location, normally operates from a.c. power line (some can also be operated from a 12 V d.c. source).
Walkie-Talkie	Handheld transceiver operable from self-contained battery.
Solid State	Transceiver uses only semiconductors, such as transistors, ICs and diodes, but not tubes.
Integrated Circuit(s)	Transceiver employs one or more integrated circuits (ICs) which may contain the equivalent of many transistors or diodes or both.
Hybrid	Transceiver uses one or more tubes in addition to semiconductors, such as transistors, ICs and diodes.

while. If you've got the extra money, though, they are worth having.

An S/RF meter indicates the relative level of an incoming signal in S units from S-1 (barely audible) to S-9 (extremely strong). Some are calibrated to indicate S-9 when a 50- or 100- microvolt signal is being received, where every S-unit below S-9 indicates a 5-dB (drop to 56 percent) weaker signal. But, don't bank on it. The meter calibration may be arbitrary. However, you can be sure that an S-8 signal is weaker than an S-9 signal. The main value of an S-unit display is being able to respond to a request for a radio check by saying "You're putting in an S-5 signal, Good Buddy." (Don't ever underestimate this "social" benefit!)

When transmitting, the S/RF meter indicates the "relative" output power of your transmitter, not the actual watts. If meter indication suddenly drops, you can suspect transmitter trouble. If it suddenly rises, chances are that something has happened to your antenna system.

Very few CB sets have a built-in SWR meter (a separate meter or one of the functions of a combination S/RF/SWR meter) that will alert you to antenna system malfunction. Unlike a detachable separate SWR meter, a built-in one is there all the time. It's a convenience to have it if you install your own antenna and for occasionally checking for possible antenna problems.

When you talk into the mike when transmitting, the S/RF meter indication should rise. (If it drops, have a technician check your rig because modulation percentage is more negative than positive.) If you select a CB set that has a

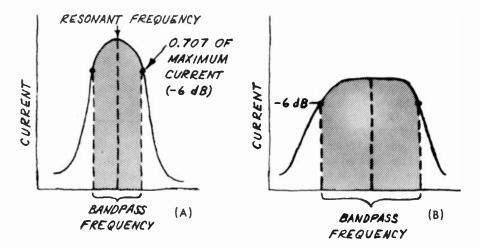


Fig. 3. (A) "Window" in which signal passes through receiver's tuned circuit. (B) Bandpass is wider, permitting broader range of frequencies to pass through. In tightly spaced channels, signals from adjacent channel would be passed to amplifier stages. More selective filters are used to avoid this, but if too selective would limit frequency range. 1977 E0ITION modulation lamp, the lamp will flicker as you talk, indicating that modulation is being applied to the transmitter. But it doesn't indicate modulation percentage, either positive or negative. It only indicates that when you talk into the mike the modulator is working.

It's a handy indicator, but a radio check from another CB user can tell you if your modulation is OK. For example, if you get a report that you're putting out an S-9 signal, but your voice is weak, it is an indication of low modulation (low talk power).

When you push on the mike button to transmit, you will know if you're on the air if you get a response. A transmitteron lamp will tell you that you have operated the PTT mike button, but won't tell you if your transmitter is operating (your S/RF meter will). The power-on lamp serves as a reminder that your CB set has been turned on. It could be the same one that illuminates the channel selector dial. Thus, if you can read the channel numbers you will know that the set is on.

One of the more interesting developments is the LED (light emitting diode) channel indicator. As you select channels, the number of the selected channel is displayed in glowing numerals as on an electronic calculator.

Transceiver Packaging. Remotely controlled mobile transceivers have been introduced of late to minimize CB radio theft. They come with a microphone that contains the basic operating controls and the channel indicator, generally a LED display. The transceiver box may be installed under the seat, hidden away under the dash, or in the trunk. It is connected to the microphone and through a long multi-conductor cable.

Also designed to make them more difficult to steal are the new in-dash CB transceivers that fit in the place intended for a car radio. They are available in combination with an AM radio, AM-FM stereo receiver, and AM-FM stereo receiver plus either a cassette or 8-track cartridge tape player. They usually cost more than a conventional mobile transceiver, but they save space and provide multiple functions.

Most popular by far, of course, are the conventional mobile transceivers that are designed for mounting under the dash or on the transmission hump. Using a quick-release mount, the transceiver can be removed and put in the trunk, or taken with you when the car is parked.

Most are designed for positive/negative ground electrical systems. Some are designed only for use in vehicles with a negative-ground electrical system, which is used in most cars. The advantage of a pos/neg ground type of set is that it can be used in any vehicle with a 12-volt electrical system.

Base Stations. You can use a mobile transceiver as a base station by powering it from an electric outlet through an a.c. adapter. Some of these adapters contain a front-facing speaker that is connected to the external speaker jack on the transceiver. Even walkie-talkies can be used as base stations in conjunction with an a.c. adapter and an external antenna system.

More convenient and usually more attractive is a transceiver specifically designed for base-station use. It contains an a.c. power supply to enable direct operation from the power line. Some also have a built-in voltage regulator that prevents loss of sensitivity and output power when line voltage is normally low and protects transceiver components when line voltage is abnormally high. The regulator maintains transceiver performance that could be affected by dips and surges in power-line voltage. Basestation units generally have more control frills than mobile types and invariably incorporate a front-panel headphone jack and larger speaker.

AM or SSB? It is easy to decide whether you want one or more mobile units for use in cars, boats, and other conveyances and/or a base station for the home or office, or for both. Many prospective CB users have never heard of SSB (single sideband) CB sets. Others have and ask themselves "should I buy an AM or SSB rig?"

According to a high FCC official, more than 90 percent of CB sets are AM-only types. But according to several CB dealers, there are more inquiries about SSB sets than in the past and many AM-only users are upgrading to SSB. Why?

SSB is a form of AM (amplitude modulation) that is more efficient than double sideband (conventional) AM. The result is greater talk range and two separate SSB channels in the spectrum space that a single AM channel would occupy.

When you use AM, your transmitter generates a carrier and two sidebands (AM is sometimes called "double sideband;" SSB is actually "AM" too, but uses only one sideband). Both of the sidebands (upper and lower) contain the same information while the carrier contains no information. The latter simply serves as a vehicle to carry information. Unfortunately, this vehicle uses up most of the power, leaving little left for the intelligence (audio). For instance, if your carrier power is 3 watts, the power in each sideband will be less than 0.75 watt, and then only during those voice peaks at which positive modulation approaches 100 percent. Keep in mind, too, that only one sideband is finally used.

In an SSB transmitter, the carrier and two sidebands are also generated. However, the carrier and one of the sidebands are suppressed (not transmitted) and only one sideband, which contains all of the available power, is transmitted. No signal is transmitted except when you talk into the mike. You can observe this on a CB radio's S meter, where the indicator moves up and down scale as the other party talks and drops to zero when talk ceases. When receiving AM, in contrast, the indicator remains steady on an S number. Because of the nature of the SSB wave, the FCC allows SSB transmitter output up to 12 watts p.e.p. (peak envelope power), whereas AM carrier output power is limited to 4 watts rms (root mean square) maximum.

If SSB is so much better, why use AM at all? For two reasons: (1) To demodulate an SSB signal, the carrier that was suppressed at the transmitter must be re-created at the receiver. This circuitry costs money. (2) Operating an SSB transceiver requires a minor "skill." An SSB set has a clarifier control that must be adjusted to clarify the reproduced voice which otherwise might sound like Donald Duck or Tubby the Tuba, or be just plain unintelligible. This is a slightly bothersome requirement, especially when one is driving.

There are very few SSB-only transceivers. Most are combination AM/SSB units that are operable in any of these modes: AM, LSB (lower sideband) and USB (upper sideband), on all channels. Some manufacturers advertise that their 23-channel AM/SSB sets have 69channel capability, or 40-channel rigs with 120-channel capability. This claim is not precisely correct. In the LSB mode, you occupy the lower half of the spectrum of a channel, and in the USB mode the upper half of the spectrum of a channel. The selected channel cannot be shared at the same time by an AM station when either or both SSB signals are present.

Although more costly, an SSB transceiver can give you greater range. Also, there are few children using SSB and operators are generally more serious and very interested in following FCC rules and regulations.

External Speakers. Most CB sets have

an external speaker jack to which a remote speaker or low-impedance headphone can be connected. When either is plugged in, the built-in transceiver speaker is automatically disconnected. In a noisy environment this is a good feature. You can install a more efficient external speaker aimed to direct the sound at you.

Many CB sets also have a p.a. (public address) speaker jack. It enables use of the transceiver's audio amplifier as a p.a. amplifier. With the CB/PA switch set to the PA position and with an external speaker plugged into the PA speaker jack, your voice will be amplified and reproduced as you speak into the microphone. In the PA mode, the transceiver will not transmit. This facility isn't used too often, but it should be. For example, installing a speaker under the auto's hood will give you a fine "hailing."


**The Final Choice.** Obviously, there are a host of factors to be considered when choosing a CB transceiver. These include size (do you have room under the dashboard, for example), aesthetics, brand name (are the manufacturer's models widely distributed), and dealer reliability, among them.

Be sure to check out magazine test reports such as those that appear in POPULAR ELECTRONICS, visit more than one dealer, check out the experiences of active CB-ers. If you don't know any of the latter, a CB dealer can generally tell you when a CB flea market or "coffee break" meet is being planned that's open to one and all.

There aren't many 23-channel units on the market now. Remaining ones are being sold at rock-bottom prices, but most don't perform up to the standards of the new 40-channel CB transceivers. Moreover, as more and more CB'ers use the added 17 channels to move away from the overcrowded ones, you'll be left out in the cold without them. Also, the 40-channel rigs enhance the radio communications environment because they cause less interference to other two-way radios, TV, and audio gear. More important to most people are the present extraordinarily low prices for 40channel units, which are likely to rise substantially soon when distress sales of older 23-channel models no longer lure buyers.

And, if you're a "Cadillac" buyer with extra dollars to spend, do keep your eye on the high-technology 40-channel rigs that use microprocessors and calculator-like pushbuttons.

# PERFORMANCE CAPABILITIES OF 40-CHANNEL CB TRANSCEIVERS



**RF** power output and modulation capabilities of expanded-band transceivers are examined.

### **BY BILL SCHERER\***

RUMORS have been circulating to the effect that the new 40-channel CB transmitters are not as "powerful" as those in former 23-channel transceivers. Deficiencies such as lower r-f output, low modulation, etc., are principally cited. To set the record straight, these statements are unfounded. As a matter of fact, even the FCC has seen fit to put these rumors to rest by issuing Public Notice No. 77385 titled "CB 40 Channel Power Limits Unchanged."

To make sure of the situation for ourselves, we tested three typical 40-channel AM transceivers and compared our results to those obtained with older 23channel rigs. Two of the transceivers were mobile types, while the third was a base station. All three were FCC typeaccepted.

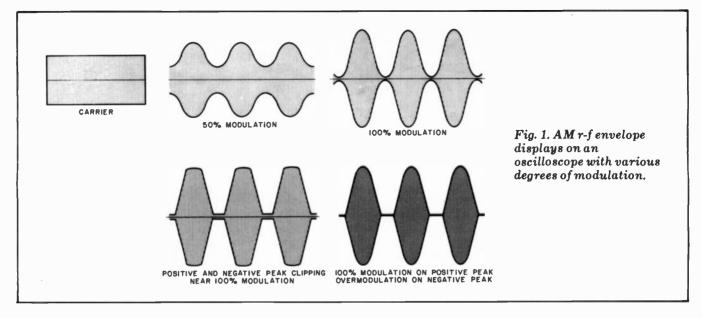
What the FCC Rules Say. The FCC's technical regulations still hold for both 40- and 23-channel CB transceiv-1977 EDITION ers. Specifically, the r-f carrier output must be limited to 4 watts on AM, with modulation held to within 100% on both the negative and the positive peaks. Single-sideband output must be held to 12 watts maximum peak-envelope-power (PEP), and a means must be provided for preventing the modulation from exceeding this or the rated power of the transmitter.

In the past, FCC type acceptance was often predicated on the manufacturer's say-so. The manufacturer simply pre-

### \*Bill Scherer has been writing technical communication articles for more than 30 years. For nine years, he was Technical Director for CQ magazine, where he was responsible for the technical reports on amateur equipment. Since 1970, Bill has been the reviewer for all the CB transceiver reports that have appeared in POPULAR ELECTRONICS.

sented his data to the FCC and received type acceptance as a matter of course. The eventual result was that many AM transceivers never really met the regulation-specified parameters, although they reached the market with FCC approval. While these transmitters usually were within the 4-watt output power limit, severe overmodulation, particularly on the negative peaks, was often possible, especially when using "power" microphones. This caused clipping carrier breakup, which, along with frequently used compression, produced a somewhat higher average modulating power. The foregoing was obtained at the price of high distortion and severe adjacentchannel splatter,

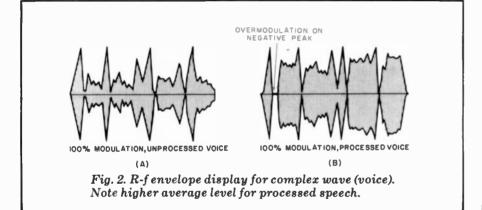
Strict adherence to the modulation capabilities is now being enforced with the new 40-channel transceivers. Now, transceivers must undergo type-acceptance tests at the FCC labs or the equivalent labs in Japan. Any adverse perfor-



mance is no longer acceptable. This may have given rise to the false notion that the apparent average overmodulated power of older CB transceivers made them better than the new transceivers.

What We Observed. All three of the

system at the microphone amplifier to hold the modulation on both peaks to just 100%. Even so, the excellent characteristics of the amc system allowed a very high *average* modulating power to be maintained within the required modulation limits, with very low distortion.

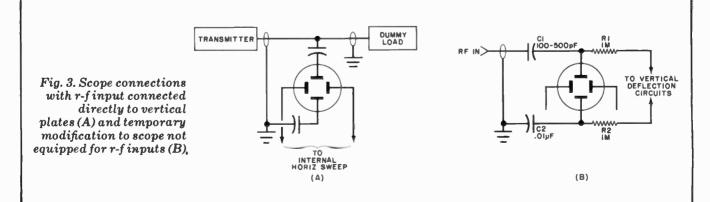


40-channel AM transceivers we selected at random for our tests delivered 4 watts of r-f carrier output power. Transceiver A (mobile) employed a bootstrap automatic-modulation-control (amc) Transceiver B (base station) employed a low-level audio-frequency clipper and a low-pass filter (to minimize distortion products) that produced results similar to those obtained with Transceiver A, but with occasional peaks to 100%. Again, a high average modulating level was obtained.

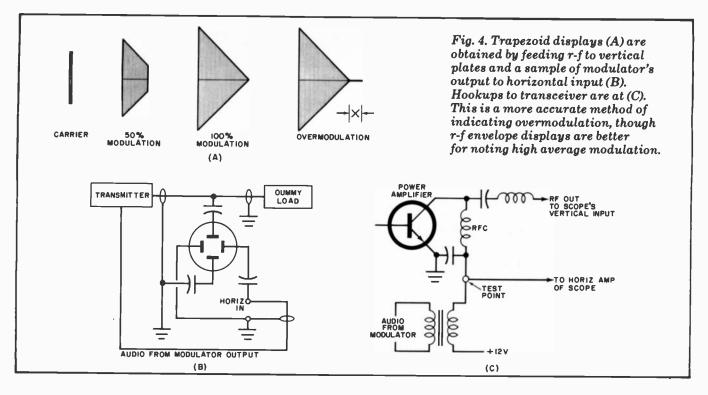
Transceiver C (another mobile rig) employed still another type of amc system that also yielded high average modulation with an occasional insignificant degree of overmodulation on the negative peak.

All three of our test transceivers produced a high degree of clean, average modulated output power. The output in all three cases was as great as, if not greater than, that of most of the older 23-channel transceivers. Furthermore, no matter how loud we spoke into the microphone, we observed the same results, and the adjacent-channel splatter held to within 60 dB down (at greater than ±5000 Hz from the carrier frequency). Compare this figure with the 40to-55-dB splatter figures obtained with many 23-channel transceivers of only last year and you will understand how much improved the new 40-channel tranceiver designs really are.

It should be noted that, for a given degree of relative average modulation, the aural difference between a 90% and a



**CITIZENS BAND HANDBOOK** 



100% modulated signal is minimal and insignificant. It amounts to less than 0.5 dB. Therefore, if your transceiver does not always quite reach a 100% modulation level, there is no need to be particularly concerned.

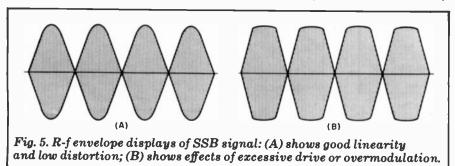
If you want more power (and range), you can always communicate via SSB, which is a considerably more efficient medium than AM. For a given expended power, SSB gives an effective signallevel increase of up to 9 dB over AM. This translates into an eight-fold relative power improvement, which is equivalent to raising the 4-watt output power of an AM transmitter to 32 watts. Additionally, by engaging the USB or LSB mode, a 40-channel transceiver yields up to 80 possible SSB communication channels, thereby saving spectrum space and thus alleviating user crowding.

### **Viewing Modulation Waveforms.**

Now let us see how various modulating conditions are displayed on the CRT of an oscilloscope. Typical r-f envelope patterns for a carrier modulated with a steady-amplitude, single-frequency test tone are shown in Fig. 1. The waveforms in Fig. 2 illustrate the display for a voicemodulated carrier without (A) and with (B) speech processing. These waveforms can be displayed by feeding the transmitter's output (using a dummy load in place of the antenna) directly to the vertical deflection plates of an oscilloscope (see Fig. 3A).

If your oscilloscope does not have provisions for direct r-f input, you can make the appropriate connections temporarily with isolating resistors (to prevent r-f energy from backing up into the other circuits in your scope) as shown in Fig. 3B.

The waveforms shown in Fig. 4A illustrate a trapezoid display that is obtained by feeding the r-f directly to the scope's vertical-deflection plates and applying a sample of the modulator's output signal to the scope's ac-coupled horizontal input. (See Fig. 4B for details.) The hookups to the transceiver are illustrated in Fig. 4C. Note that the modulator signal is picked off the test point on the +12volt power bus side of the choke (rfc) in the power amplifier's collector circuit. (If



the power-amplifier stage is emitter modulated, a similar test point in the emitter circuit is used for the modulator signal pickoff.) A test point is usually provided at the appropriate locations in the circuit.

The waveforms shown in Fig. 5 illustrate the r-f envelope displays of an SSB signal obtained with the scope setup shown in Fig. 3A. Two nonharmonically related test tones (such as 800 and 1800 Hz) are applied to the microphone input. Their levels are equalized to bring the displayed "valleys" together at the horizontal axis for this test.

In Conclusion. As you can see from the tests of three randomly selected new 40-channel AM CB transceivers (from different manufacturers), there are no real grounds for the rumors pertaining to inferior performance. This does not mean that every 40-channel CB transceiver exhibits top performance. There were, in truth, some models that performed poorly in the early FCC test program due to the zeal of some manufacturers to obtain quick FCC type acceptance. These models were generally warmed-over 23-channel designs which, in order to meet new FCC radiation and spurious response requirements, were less powerful than they should have been. (Lower than maximum power or modulation capabilities are not FCC test criteria.) But, by and large, the new transceivers are capable of superior performance when compared with the older 23-channel transceivers we have been using. ٥

# HOW TO CORRECT CB MOBILE NOISE

# Identifying and eliminating electrical noise in automobiles.

ANTENNA limitations aside, electrical noise is the major factor that impedes mobile CB communications. In fact, it can be so severe that it will override a transceiver's noiselimiting or noise-blanking circuits.

Noise appears in several different forms, each coming from a different part of the vehicle's electrical system. Although this interference is a pesky critter to tame, it *can* be done very effectively if you track it down in a logical, consistent manner.

Identifying the Source. Each type of electrical noise you hear through the transceiver gives a clue to its identity by its characteristic sound. Let's briefly examine these sounds, and then we'll develop methods for dealing with them. It's very important to first find out where the interference is coming from—otherwise you'll quickly become frustrated.

•Ignition noise, the most common type, is a popping sound that increases in tempo with higher engine speeds. It occurs whenever the engine is running (even when car is standing still), but stops instantly when ignition is shut off at fast idle.

•Generator and alternator noise is a high-pitched musical whine, increasing in frequency with higher engine speed. It does not stop instantly when the ignition is shut off at fast idle.

•Voltage regulator noise is a ragged, raspy sound occurring at an irregular rate, and is usually heard in concert with generator or alternator whine. It too does not stop instantly

when the ignition is shut off at fast idle.

•Instrument noises are hissing, crackling, or clicking sounds, occurring irregularly as the gauges operate, usually worse on rough roads. You can verify this source by jarring the dash. A loud intermittent hash, sometimes worse when the dash is jarred, is caused by the voltage limiter used with fuel and temperature gauges. This limiter is usually mounted on one of the instruments or behind the instrument cluster.

•Accessories, such as blower fans, windshield wipers, and turn signals will generate hash or clicks.

•Wheels and tires sometimes produce a ragged sounding pulse, irregular popping or a rushing sound. It usually occurs in dry weather and at higher speeds, and disappears when the brakes are lightly applied.

•Frame and body noise is produced when sections of the auto frame and body not properly bonded together intermittently come in contact with each other.

**Tracing Elusive Noise.** Sometimes you won't be able to locate the noise source immediately from the previous descriptions. If so, you should try these two tracing techniques. The first is called the "pigtail check." All that's needed is a conventional auto bypass capacitor, a short lead, and two clips—one large and one small. (The capacitor acts as a short circuit to noise, but is an open circuit to d.c.) Connect a large clip to the ground side of the capacitor, and the lead

and small clip to the "hot" side. (See Fig. 1.) Securely attach the large clip to the vehicle ground (body or engine block), and clip the hot side to all +12-volt points under suspicion. If a device is generating noise, the noise should disappear when the device's positive supply is bypassed with the capacitor.

The sniffer coil is another noise detector, and is used with the transceiver or an auto radio. First, disconnect the antenna. Then wrap 50 turns of insulated (bell) wire into a coil two inches in diameter and mount it on a wooden pole. Using a few feet of lamp cord, connect one side of the coil to the receiver or transceiver antenna jack, and the other side to ground. (See Fig. 2.) Start the engine, turn on the radio (with the noise limiter or blanker off), and probe around the engine and car body with the coil. Bounce or shake the vehicle while probing. You will hear very high noise levels when the probe is near the source.

Interference Suppression. Now that you have located the point(s) from which the interference emanates, you can follow these steps to eliminate it.

**Alternator.** Clean the slip rings and make sure the brushes are making good contact. Install a  $0.5-\mu$ F coaxial capacitor at the OUTPUT terminal, as shown in Fig. 3. Be sure the capacitor can handle the maximum alternator current. Do not connect a capacitor to the alternator FIELD terminal.

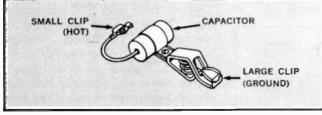


Fig. 1. The pigtail check. Clipping the capacitor across noisy electrical devices will silence them.

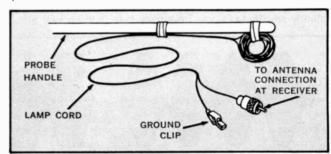


Fig. 2. Sniffer coil. Using coil with your transceiver will let you to track down noise sources.

32

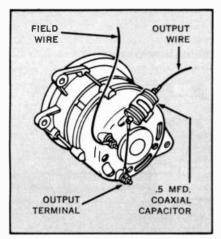


Fig. 3. Installing coaxial capacitor will silence alternator whine.

**Generator.** Clean the commutator and make sure the brushes are making good contact. If the commutator is badly worn, have the generator reconditioned. Then remove the factory-installed capacitor from the ARMATURE terminal, and install a 0.5- $\mu$ F coaxial capacitor. Be sure it is rated to handle the maximum generator current. Do *not* connect a capacitor to the generator FIELD terminal.

**Voltage Regulator.** A typical generator regulator has three contacts. Install  $0.5-\mu$ F coaxial capacitors as close as possible to the ARMATURE and BATTERY terminals. (See Fig. 4.) Some alternator regulators are solidstate, but most are single or double contact units. A single contact unit requires a  $0.5-\mu$ F coaxial capacitor at the IGNITION terminal, and the double contact regulator requires a second capacitor at the **BATTERY** terminal. Be sure the coaxial capacitors are rated to handle the maximum generator or alternator current. Do *not* connect a capacitor to the regulator FIELD terminal. An RC filter should be connected from this terminal to chassis ground if additional suppression is required. It can be obtained from the regulator manufacturer or from an auto supply house.

**Instruments.** Gauges and sender units can usually be silenced by installing  $0.5-\mu$ F capacitors at their terminals. If the voltage limiter is generating hash, install a  $0.5-\mu$ F capacitor at the battery terminal of the limiter. Alternatively, a  $0.1-\mu$ F disc capacitor can be connected directly across the limiter terminals. A stubborn case might require a hash choke (available commercially) in series with the battery lead.

**Accessories.** Blowers, windshield wipers, and turn signals can be suppressed by installing  $0.25-\mu$ F capacitors at their terminals.

**Frame and Body Bonding.** Areas suspected of generating noise (or proven so by the sniffer coil) can be silenced by bonding to the main chassis ground. Unfortunately, this is often no more than a hit-or-miss proposition. Location of the bonding points is sometimes critical, and a few inches either way can make the difference between good results and none at all. Bonding kits are available from some radio manufacturers. Follow their directions carefully. Typical bonding locations include:

- (a) Corners of engine to frame
- (b) Exhaust pipe to frame and engine
  - (c) Both sides of hood
  - (d) Both sides of trunk lid

(e) Coil and distributor casings to engine and fire wall

- (f) Air cleaner to engine block
- (g) Battery ground to frame
- (h) Manifold to engine and frame

(i) Steering column, oil gauge and other lines where they pass through fire wall

- (j) Front and rear bumper supports to frame
- (k) Radiator to supports

Heavy copper or aluminum braid should be used with self-tapping screws, tooth-type lockwashers, and wire lugs. Bonding straps must be as short and heavy as possible.

Wheels and Tires. Wheel static can be cured by installing static collector rings or springs inside the wheel caps. Tire static can be eliminated by putting antistatic powder inside each tire. This substance is available at auto supply houses, and comes supplied with an injector tool and instructions.

**Ignition Noise.** This is by far the most common and severe form of mobile electrical noise. It occurs when a high voltage is impressed across a spark plug, causing an electrical discharge containing energies that extend beyond the 27-MHz Citi-

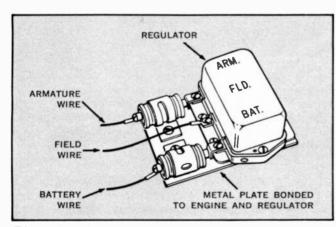
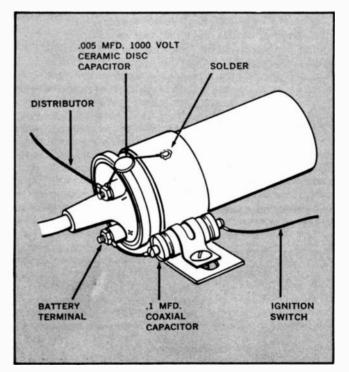


Fig. 4. Coaxial capacitors will eliminate noise from the voltage regulator.

Fig. 5. Installing capacitors on the low-voltage side of the coil.



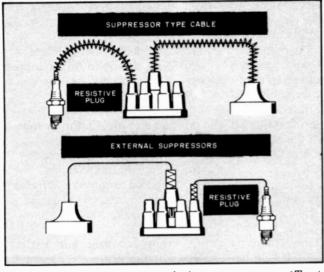


Fig. 6. Two ways to use resistive suppressors: (Top) resistive plugs and resistive cable, (Bottom) resistive plugs, external suppressors, and non-resistive cable.

zens Band. To make matters worse, the high-tension lead running from the distributor to each plug acts as an antenna. You can't use capacitors to filter out the radio-frequency (r-f) energies, because they would make it harder for the plug to fire. Besides, the cost of capacitors that can withstand 30,000 or more volts is prohibitive.

However, capacitors can be used in the low-voltage ignition circuit which sometimes contributes to the interference. Install a 0.1-µF coaxial capacitor as close as possible to the BATTERY (+) terminal of the ignition coil, as shown in Fig. 5. Then install a 0.005-µF, 1000-volt disc ceramic capacitor at the coil DISTRIBUTOR terminal. Finally, remove the ignition coil and its mounting bracket. Clean the paint (if any) off the bracket and the engine block, polishing for a clean metal-to-metal connection. Then reassemble tightly. In many cases this helps reduce the amount of noise radiated by the ignition system.

A distributor's breaker points can also cause interference, but it's easy to cure. First, make sure the points are in good condition. If they are burnt or pitted, replace them. Install a new condenser (capacitor) of suitable size (usually 0.18 to 0.25  $\mu$ F). Make sure that there are no loose connections.

**Ignition System Secondary.** The high-voltage part of the ignition system is the worst offender. There are several ways of dealing with this problem. As we noted earlier, using capacitors is *not* one of them.

Suppressor resistors can be used to reduce the level of radiated interference, often with a good degree of success. Various types are manufactured. Some are separate components for use at distributor towers or spark plug terminals. They are often molded into the distributor rotor, towers, and even the center contact button. In European vehicles, they are used to some extent as original equipment. But in the U.S., such suppressors are available mainly as service items.

The most common high-voltage interference suppressor is resistance

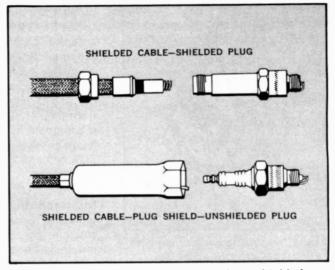



Fig. 7. Connecting high-tension leads to shielded or unshielded spark plugs. See text as to different ways this can be done: home-made "cans" or shielded plugs.

ignition cable. It contains resistive, carbon-impregnated strands instead of a wire conductor. Unfortunately, this wire is very fragile-it can be ruined by physically bending it. It also deteriorates when exposed to high temperatures over a period of time. Present SAE standards specify two resistance ranges for use in new vehicles. LR cable (3000 to 7000 ohms/foot) is more common, but HR (6000 to 12,000 ohms/foot) is sometimes used between the coil and distributor and for short plug cable. You can check the condition of the cable with an ohmmeter. If it reads about

Fig. 8. Shielding the distributor coil and high-tension leads with metal cans and copper braid. See text.



**CITIZENS BAND HANOBOOK** 

# If you want a career in servicing two-way radio communications equipment...you'll have to get **First or Second Class FCC Radiotelephone License.**

### One good way to prepare for your license exam is a specialized home-study course from CIE..."the FCC License school"

There's a gigantic potential market out there for communications equipment service skills. (For example, there are about 4 million mobile transmitters that are licensed by the FCC.) And that's just the beginning. Radio systems are also used in air and railroad traffic control; police, fire-fighting, and rescue vehicles; ship-to-shore communications; dispatching of fleet vehicles, such as taxis and trucks; assigning field service specialists; security networks; satellite communications; and many other new and growing applications. But before you can start a career servicing any radio system, you must have at least a Second Class FCC Radiotelephone License.

### How CIE Can Help You

We've been helping people prepare for the government-administered FCC License examinations since 1934. Our record speaks for itself: in continuing surveys, nearly 4 out of 5 CIE graduates who take the exams get their FCC Licenses. No wonder the people who know us best think of us as "the FCC License school."

CIE independent study courses combine the necessary FCC License preparation with a thorough education in electronics technology. In fact, one course ... "FCC License and Communications"... includes that in-depth instruction plus intensive training in the specific career skills needed to maintain and repair two-way FM radio equipment. In addition, CIE offers five other career courses which include FCC License preparation. Some even provide valuable "hands-on" training with professional equipment such as a solid-state oscilloscope, a Zenith color TV, and a color bar generator.

### Learning New Skills Is No Picnic

But, don't kid yourself. You really have to want success if you're going to build your skills properly. CIE independent training is no snap even with our Auto-Programmed® Lessons. It takes work and it takes time. But when you make it , the rewards can be worth it all.

So, if communications troubleshooting looks like the career field you want ... and want it enough to roll up your sleeves and work for it ... let us know.

### Send for CIE's FREE School Catalog

Mail the card or coupon or write and mention the name and date of this magazine. We'll send you a

copy of CIE's FRÉE school catalog — plus a Cleveland Institute of Electronics, Inc. complete package of 1776 East 17th Street, Cleveland, Ohio Adila According Newbork National House Study Council independent home-study information. For your convenience, we'll try I WANT MY FCC RADIOTELEPHONE LICENSE I want to earn an FCC License so I can service radio communications equipment. Send me my FREE CIE school catalog... which includes complete FCC License Information: I WANT MY FCC RADIOTELEPHONE LICENSE I want to earn an FCC License so L can service radio cor to have a representative contact you to answer your questions. Mail the card, coupon, or your letter to: CIE 1776 East 17th St., Cleveland, OH 44114. AGE PHONE (area code) All CIE career courses are approved for educational benefits under the G.I. Bill Check box for G.I. Bill information: Veteran Active Duty PRINT NAME ADDRESS CITY




Fig. 9. Metal can is used to shield top of coil, braid shields leads.

three times higher than it should, replace the entire set. This cable is available from auto supply houses and is inexpensive. Also, those cars not equipped with resistive cable can be switched over in a matter of minutes. Just remove all the old cables and replace them with a new resistive set.

Resistive spark plugs can also be used. They contain a built-in resistive element, and can be directly substituted for standard plugs. Voltage requirement levels for sparking are virtually the same for both types, so there will be no adverse effect on engine performance if the resistive plugs are used.

Some vehicles are produced with both resistive plugs and cable. Other suppression components can also be used. Make one of the following choices:

•Resistive plugs and resistive cable (See Fig. 6.)

•Resistive plugs with a 10,000-ohm suppressor in the center tower of the distributor, and 5000-ohm suppressors in the other distributor towers. Combining the two alternatives is *not* recommended.

**Shielding.** A very effective method of reducing interference is to shield the entire ignition system. The coil, distributor, high-tension leads and each spark plug are enclosed with metal shields, all of which are bonded to chassis ground. Here's how it's done.

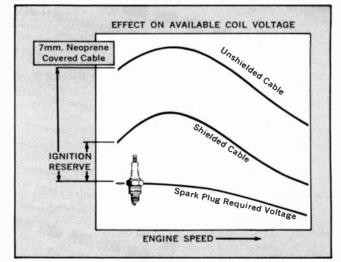
First, replace all spark plugs, hightension leads, points and condenser, and tune the engine. Next, slip copper braid (such as that inside good RG-8-U coaxial cable) over each spark plug cable, and over the wire going from the coil to the distributor. Then make enclosures for the coil and distributor out of copper flashing, with appropriate holes for all the wires entering and leaving. Solder the copper braids to these shields, and connect them to the engine block. Finally, the spark plugs are shielded. This can be done with home-made, slip-on metal tubes, or you can use shielded plugs (available in resistive non-resistive configurations and from auto stores), as shown in Fig. 7.

Make sure that all shields and braids are tied together and to the engine block through good, lower-resistance connections. The finished product should look something like Figs. 8 and 9. If you don't want to get involved in metalworking, you can buy a shielded ignition kit. Check your local auto store or a mail-order catalog. But shielding is well worth the effort—it's probably the most effective step you can take to eliminate noise problems.

However, shielding can affect engine performance. As shown in Fig. 10, the voltage that the coil is able to deliver to the plugs is significantly reduced. For this reason it's most important that the engine operate efficiently. That's why I recommended an engine tune up as a preliminary to shielding. If you're going to go the shielding route, you might consider installing a capacitive discharge ignition (CDI) system. These circuits boost the voltage applied to the coil primary, and thus increase the available voltage at the spark gap. Secondary benefits, such as increased fuel economy, greater engine horsepower and torque, and reduced wear to plugs and points, will also be realized

**Transceiver Circuits.** As we noted at the outset, transceivers have builtin noise limiters and/or noise blankers. These are useful to a certain degree, but you'll probably find that the nearby ignition system overwhelms them. The only choice that you can make if you want quiet mobile communications is to suppress and shield your own ignition system. Then let the rig's noise reducers deal with interference from the other fellow's car.

Fig. 10. Shielding reduces ignition reserve – the difference between required firing voltage and available voltage at the plug.



**CITIZENS BAND HANDBOOK** 

## **MOBILE CB ANTENNAS**

#### Different types and performances



OST of us are aware that no real antenna radiates isotropically (equally well in all directions). Even if there were such an antenna, its radiation characteristics would be distorted by many external physical factors, such as height, surrounding terrain, mineral deposits, towers, buildings, etc. In a mobile installation, many of these factors are constantly changing and cannot be controlled. However, when an antenna is mounted on a vehicle which is largely composed of metal, the metal components exert the major influence on the antenna's directional characteristics.

Radiation Patterns. A convenient way to describe an antenna's performance and directionality is by studying its radiation pattern. Ideally, we would like to display the antenna system's signal strength like contour lines on a map. That is, we would like to know at what distance(s) from the antenna we could expect to see the same signal strength, just as pressure "isobars" are plotted on a weather map. Unfortunately, this type of measurement is very difficult to perform. Instead, radiation patterns are developed by observing the signal intensity at a fixed radius from the antenna. These observations are then plotted so that the distance from the center point can be interpreted in terms of

1977 EDITION

decibels of signal strength (Fig. 1).

Why should we be concerned about the directional characteristics of a mobile antenna? Primarily, because as we ride along the highways, we talk to those in front of and behind us (assuming the road is not curved). A directional antenna will reduce interference from the sides as it increases our range in the needed directions. The efficiency of the antenna system has a much greater influence upon your range than the power output of your rig.

There are three important factors to consider when installing a mobile antenna:

• Be certain that the radiation pattern is either circular, or favors the foreand-aft direction.

• Be sure that it is radiating as much of the r-f power supplied to it as possible.

• Keep the primary lobe of radiated energy as low as possible, closest to the horizontal plane.

Although we normally examine the radiation pattern by looking "down" onto the horizontal plane, we should not overlook the fact that the radiation pattern is actually three-dimensional. Most antennas have a doughnut-shaped pattern. It is important to keep the "doughnut" as squat as possible and thus have the major lobe (most of the signal) down on the horizon where your contacts are.

Antenna Types. Most radiation studies to date on CB mobile antennas have dealt primarily with classic antenna theory as described by Jasik in the Antenna Engineering Handbook (McGraw-Hill). These studies reveal a combination of factors that strongly favor the quarter-wave antenna for mobile use.

The half-wave dipole is far too unwieldy in size (18-feet) for use on vehicles, although physically shortened versions are available for use on wood and fiberglass boats and other vehicles without adequate ground plane surfaces. However, the metal mass of most vehicles will provide a ground plane, whether it is needed or not. Even fiberglass vehicles possess large metal parts which affect the antenna system.

On the other hand, the quarterwave antenna requires a ground plane to reflect its mirror-image, making it "look" like a half-wave dipole. Ideally, the ground plane should extend at least a guarter wavelength in all directions from the antenna base. In practice, the ground plane is seldom as large (a circle 18 feet in diameter) as it should be. The ground plane should be a flat surface perpendicular to the axis of the antenna. A sloping ground plane will distort the radiation pattern by presenting the image of a bent dipole, and it will also modify signal polarization.

The sloping ground plane, such as might be encountered on a hatchback, will also tilt the major lobe both skyward in the front and into the ground towards the rear. The effects of an asymmetric or incomplete ground plane will normally tend to extend the major lobe in the direction of the largest ground plane area and suppress the lobe in the shortest direction of the ground plane.

Antenna Mounts. Ideally, the antenna should be placed at the geometric center of the highest horizontal metal surface, normally the roof. However, many people do not wish to punch holes in their automobiles, and instead mount the antenna on the trunk lid, the second most favorable location.

If the antenna is mounted on the left or right rain gutter or cowl, the pattern will be distorted, with the major lobe directed toward the opposite side of the car. A centerline location is far more desirable than either of these asymmetric locations. Similarly, an 108-inch whip mounted on the rear bumper will suffer the same deficiency. Even though it can offer a larger area for radiation and greater efficiency, its effectiveness is lost to the inadequate ground plane.

Another aspect which is important to an efficient antenna installation is the desirability of a "hard ground" directly to the ground plane at the antenna base, as well as through the coaxial antenna cable.

**Dual Antennas.** As more and more newcomers have joined the CB ranks this year, I have noticed a proliferation of dual, co-phased antennas on every type of a vehicle from 18-wheelers to Volkswagons. Why are these twin systems being installed? I guess

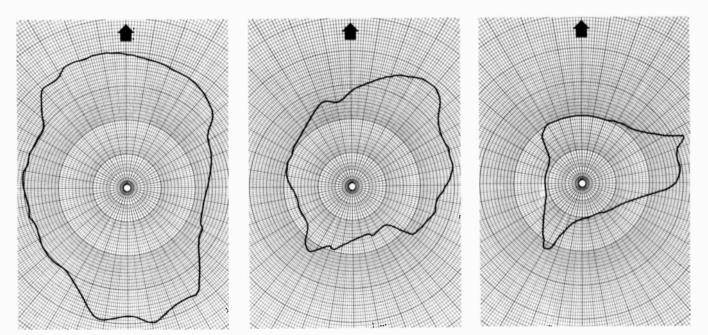


Fig. 1. Horizontal radiation patterns for vertical whip on roof center (left), trunk lip (center), left rear bumper (right). Arrows indicate front of vehicle.

the major reason is that uninformed operators feel that, "If one antenna can get my signal out five miles, two antennas ought to do twice as well." Unfortunately for those who have spent large sums to put two antennas on their vehicles, it is simply not true.

Antenna design engineers know that co-phased antennas mounted on a perfect ground plane and separated by a half wavelength (18 feet) will exhibit about 3 dB gain (or double the effective radiated power) over a single antenna. However, when the spacing between them is reduced to 10 feet, the gain is only about 1 dB (the minimum gain detectable). With smaller separations, the gain is even less and the radiated signal has about the same strength as that from a single, properly mounted antenna.

There are some circumstances in which dual antennas serve very useful purposes. But these situations are very limited and are difficult to handle in any other manner. For example, on an 18-wheeler that has a high metal box behind it, co-phased antennas mounted as far apart as possible on the side mirrors may be the only viable solution for "reaching around" the vehicle. Likewise, on a recreational vehicle with an upper cab entirely composed of fiberglass, side-mounted 108-inch whips might provide a good answer. However, they would definitely function most effectively if mounted as close as possible to the fore-n-aft center of the vehicle, rather than at one end. In this case, the reason for using co-phased antennas is to improve the radiation pattern, and power gain is not significant.

To be at all successful, dual antennas must be "co-phased" properly. That is, the coaxial feed cables must be of the correct impedance and exactly the correct length to cause the two antennas to radiate or pick up signals in such a manner that they will work together *additively*. It is imperative that the cables supplied by the manufacturer not be shortened, and I suggest that you do not try to make a harness unless you are well versed in antenna theory and practice.

I was astounded the other day to hear that some of my neighbors have "found a way to double their power legally." It seems that they have determined that there is no rule against operating two rigs from one vehicle each feeding a separate antenna but, using the same microphone.

There is only one trouble with their

theory: it won't work. Unless the two transmitters are driven from a common frequency-determining device (and that *is* illegal), they will not operate at precisely the same frequency. The result will be a fluctuating signal as the two transmitters shift in and out of phase. This would produce unbelievably bad heterodynes. Also, doubling the output power will increase the received signal only 3 dB – about one half of an S unit. Don't do it!

**Whips.** Quarter-wave mobile antennas are generally classified in one of the following types:

full-sized quarter-wave whip

- (108-inch length).
- base-loaded
- center-loaded
- top-loaded
- continuously loaded

The last three of these antenna types are sufficiently similar that they will be discussed as a single type.

Undoubtedly, the most efficient type is the full-length whip because it reaches higher, presents a greater radiation length than any of its loaded (physically shortened) cousins, and wastes no power heating up a coil. Unfortunately, a nine-foot antenna cannot be mounted in a position which will provide it with a full ground plane, as can many of its counterparts. Most of its plausible mounting locations result in radiation patterns which are badly distorted. For this reason, the shorter antennas are more popular and in most cases outperform the whip.

The workhorse of compact antennas has been the base-loaded whip. It requires an adequate ground plane and does not perform well without one. It features a low radiation angle, and is usually made of a slender steel spring shaft which offers little wind resistance and stands straight at highway speeds. The most favorable locations to mount a base-loaded antenna are the center of a steel roof or on the trunk lid of a sedan. It should be mounted on the vehicle's centerline.

The three final antenna types carry their loading coils higher on the antenna shaft. As a rule, the higher the coil is located, the more efficient the antenna. Therefore, they are more efficient than base-loaded whips. However, these antennas are more prone to damage from low obstructions than base-loaded ones. The vertical angle of radiation is generally higher for these antenna types, but they perform better in locations where the ground plane is poor and are better suited to mirror or gutter mounting. For this reason, they are usually found in co-phased arrays. They also work well where there is a good ground plane, but if their loading coils are bulky they will offer more wind resistance. However, some of the newer continuously loaded fiberglass antennas are nearly as slender as a base-loaded steel whip.

Other Considerations. Antennas that sway in the wind usually produce varying signal strengths at the receiver. Antennas which bend over backwards at highway speeds radiate obliquely polarized signals which are not well received by vertically polarized antennas. Whatever the antenna type, it is strongly recommended that it be well grounded at the antenna base as well as through the coax.

Now that 40 channels have been authorized for Class D, the bandwidth is increased to 0.405 MHz. Some antennas might not give adequate performance across the entire band. There should be no trouble with antennas in excess of three feet in length; but the shorter the antenna, the more critical tuning becomes. The center frequency of the extended band will fall between channels 20 and 21, whereas the older band center was at channel 13. If you get a 40channel rig, retune the antenna for optimum performance at the new center frequency. However, if you have a mini-whip, you might find it difficult to achieve an acceptable SWR across the entire band.

Speaking of SWR, it should be checked when the antenna is installed, and checked again periodically to insure that the antenna is still functioning properly. The SWR should be held under 3:1; and unless the rig is SWR protected, a higher SWR might severely damage your transmitter.

Following the guidelines given here, you should be able to plan an efficient mobile antenna system and select the proper antenna for your vehicle. You should buy a commercially available antenna of proven performance. If the mounting instructions are followed carefully, anyone who can handle a screwdriver should be able to install an antenna properly.

# GLOSSARY OF CB TERMS

Adj. Channel Rejection. Adjacent channel rejection is the ability of a receiver to attenuate signals on channels adjacent to the one the transceiver is tuned to. Since most channels are spaced 10 kHz apart, adjacent channel rejection is the same as selectivity at  $\pm 10$  kHz.

AGC. Automatic gain control is a means of controlling gain of the receiver section through feedback to suit the strength of the incoming signal. Ideally, the output level at the speaker should remain constant over a wide range of input signals. For low-level inputs, the feedback signal is small and gain is high. For stronger signals, the feedback loop cuts gain to prevent overload.

AF Response. In the receiver section, a measure of the uniformity or flatness of the AF output over the range of the human voice. In the transmitter, it indicates how uniformly the signal is modulated over the same range. Typical usage:  $\pm X dB$  or from -X dB to +Y dB from 300 to 3000 Hz. Usual deviation limits are 3 or 6 dB.

**AM**. A method of transmitting information by amplitude modulating or varying the strength of a carrier wave in step with the modulating (voice) signal. The composite AM signal contains a carrier and two sidebands, which are mirror images of each other and contain the transmitted information.

**AML.** Abbreviation for automatic modulation limiting. A circuit that uses an AGC effect to prevent overmodulation. As a stronger voice signal is applied, this stage reduces the gain of the audio amplifier(s), keeping the modulation level below 100%. **Audio Output.** The power in watts (W) that the transceiver will deliver to a speaker of a given impedance at a given level of distortion. Typical usage: 3 W into 8 ohms at 10% dist. Distortion can run as high as 10% without serious loss of voice intelligibility.

**Base-Loaded Antenna.** An antenna using a loading coil positioned at the bottom of the radiating element. Alternately, the loading coil may be located at the top of the radiating element (top-loaded) or in the center of it (center-loaded).

Beam Antenna. An antenna that favors

one direction. It "beams" the output power of the transceiver, as the reflector of a flashlight concentrates light from a small bulb into a bright beam of light. The apparent increase in power is called the antenna gain, and the more it concentrates the signal, the more directional the antenna is. A beam antenna also favors received signals from the same direction. **Carrier Suppression.** A measure of the attenuation of the carrier in an SSB transmitter. Good carrier suppression allows more power to be used for the sideband being transmitted and reduces interference.

Clarifier. A control on SSB transceivers. It is a fine-tuning control which must be carefully adjusted so the received signal sounds natural and is intelligible. Its effective range is usually  $\pm 600$  to  $\pm 1500$  Hz. Coax. Popular term for coaxial cable, the transmission line used to couple signals from the transceiver to the antenna, and vice versa. It is made up of a center conductor embedded in plastic or foam insulation (dielectric), around which a copper or aluminum braid is woven. Foam cable is better than plastic, since the dielectric contains much air, which is a very good insulator. Premium coax uses a copper tube in place of a braid, and small glass or foam beads spaced at regular intervals to separate the inner conductor from the tube. All coax causes some signal loss, which is specified in dB per 100 feet. Its characteristic impedance in CB work is usually 50 or 52 ohms, and the cable is identified by an RG number. (RG-58-U is low-power 52-ohm coax, RG-8-U can handle higher power levels and has lower loss.)

**Converter (CB).** A device that converts CB signals to a frequency in the AM broadcast band. A *superheterodyne* circuit performs this function. Such converters are useful only for receiving CB signals, not transmitting them.

**Co-Phase.** A method of feeding two antennas simultaneously in such a way that the antennas interact and provide a desired pattern (directive or omnidirectional) depending on the distance between the two antennas.

**Cross Modulation Rejection.** The ability of a receiver to prevent the modulation of desired signals by strong signals on nearby frequencies.

**Crystal.** A quartz crystal which exhibits piezoelectric properties. That is, when physically compressed, a voltage develops across it. Crystals also behave as tuned circuits. With external components, they oscillate at a frequency determined by the size and shape of the crystal, the way it is cut, circuit parameters, etc. Crystals are often used to generate signals in oscillators, as well as in filters, mikes, and phones. **Crystal Controlled.** A method of frequency generation by an oscillator circuit governed by a crystal.

Crystal Synthesized. A means of generating several different frequencies without using separate oscillators governed by *crystals* specially ground for each frequency. For example, a synthesizer composed of ten crystals (not all used simultaneously) can generate transmit and receive frequencies for the 23 CB channels. A more recent development, the digital synthesizer, uses only one reference crystal, a phase-locked loop, and a digital counter to generate a large number of stable frequencies. These circuits are used to reduce dependence on individual crystals, which are relatively expensive.

**dB.** An abbreviation for decibel, a measure of signal strength when compared to a specified reference. For voltage, the dB ratio is determined by the formula  $dB = 20 \log V_1/V_2$ . For power, the relation is  $dB = 10 \log P_1/P_2$ . When power is doubled, there is a gain of 3 dB. When power is multiplied by ten, the gain is 10 dB. Decibels are of ten used to express how much a stage will amplify a signal, how much greater a signal is than background noise (*S/N* or signal-to-noise ratio), or how an output varies over a given frequency range.

**Delta Tune.** A control or switch similar in function to a *clarifier*, found on many *AM* transceivers. It compensates for signals off the center frequency of a CB channel. Although its effective range is about the same as that of a *clarifier*, adjustment is not as critical.

**Desensitization.** The effect on the receiver section tuned to one channel that is caused by a strong signal on another channel. It is an AGC-type effect whereby the desired signal's strength appears to be decreased by the presence of a nearby signal. This effect will influence a receiver's overall *selectivity*.

#### Digital Frequency Synthesis. See PLL.

**Dipole Antenna.** A torm of antenna consisting of a half-wavelength-long conductor. A horizontal dipole is somewhat directive (the direction of maximum radiation is perpendicular to the antenna), while a vertical dipole (coaxial antenna) is omnidirectional.

**Distortion.** An unwanted modification of a signal's phase and/or amplitude that occurs when an amplifier stage is behaving nonlinearly. All amplifiers display some nonlinearity, but good ones are designed so that the nonlinearities are as small as possible. A nonlinear amplifier will produce a signal that looks distorted when viewed on the oscilloscope, and that contains energy at frequencies other than that

of the input signal. *Harmonics* are such products, as are intermodulation distortion, phase distortion, etc. Nonlinearities occur in AF as well as RF amplifiers.

Dual-Conversion. See Superheterodyne. Filters. In the broadest sense, filters are networks that favor or attenuate one group of frequencies more than others. A low-pass filter will allow all frequencies below a cutoff frequency to flow unimpeded, but will attenuate any above it. Such a filter is often placed at the output of a CB transceiver to attenuate any harmonics that could cause TV interference (TVI). A high-pass filter works in the opposite manner, passing all signals above the cutoff frequency. Bandpass filters allow signals between upper and lower limits to flow at the expense of signals outside the passband. Bandpass filters are used in the IF sections of receivers to boost selectivity. They are usually made in modular form, using quartz crystal, mechanical, or ceramic elements. Less critical filters, such as low-and high-pass types, are usually made from discrete coils and capacitors. Frequency Tolerance. Indicates how much the actual frequency generated inside the transceiver for a particular channel will vary from the ideal value. This deviation can be caused by slight changes in the oscillating crystal, the surrounding circuitry, wide variations in ambient temperature, supply voltage, etc. The maximum legal frequency tolerance is ±0.005% or about 1350 Hz on the CB band.

Front-to-Back Ratio. The ratio of power radiated in the direction of maximum gain by an antenna to power radiated in the opposite direction.

**Front-to-Side Ratio.** The ratio of power radiated in the direction of maximum gain by an antenna to power radiated 90 or 270 degrees from this direction (from the sides of the beam).

Gain (Antenna). The apparent increase in power that an antenna develops, measured in *dB*. If an antenna has a gain of 3 dB, the *effective radiated power* of the CB transceiver/antenna combination is 8 watts ( $4 \text{ W} \times 2$ ). There are not legal restrictions on antenna gain, but there are practical ones. The most important is physical size—high-gain antennas tend to be very large!

**Gamma Match.** A method of feeding the driven element of an antenna in such a way that the feedpoint location may be varied as a means of lowering the SWR.

Ground-Plane Antenna. A type of vertical antenna consisting usually of a quarterwavelength vertical radiator and a number of radials (usually three or four). The radials provide an artificial ground, thus allowing the antenna to be mounted high in the air and maintain a low angle of radiation, and thus its gain.

Harmonics. Undesired signals that appear at multiples (2, 3, etc.) of the desired fundamental frequency. They are produced by nonlinear amplifiers and can cause interference to TV receivers and other services. The second harmonic is the strongest, followed by the third, then the fourth, and so forth. For example, the strong second harmonic (54 MHz) of a 27-MHz CB carrier can cause severe interference to TV channel 2 (54-60 MHz).

Image Response. Converter stages of re-

**Impedance.** The opposition a circuit element, transmission line, or antenna displays toward an a.c. or RF signal. Although measured in ohms, like a resistance, it is a composite of resistive and reactive effects. The common impedance of CB gear is 50 or 52 ohms, and all equipment should be matched to this value.

**Isotropic.** An idealized antenna which radiates equally well in all directions. It is often used as a reference when evaluating antenna performance.

LED. A light-emitting diode that converts electrical energy into light. A seven-segment LED is often used to display the number of a channel on a digital frequency (PLL) CB transceiver, and as TX, RX, and mode indicators.

Loading Coil. A coil used in combination with a radiating element to produce an antenna which is resonant at the desired frequency. Loading coils permit the use of relatively short antennas, which are convenient for mobile use.

**Modulation.** A process by which intelligence is superimposed on an RF signal. This is done by varying a characteristic of the RF signal (in CB, the amplitude of the signal is modulated) in proportion to the frequency variations of the human voice. Too much modulation (greater than 100%) causes the generation of spurious emissions which can interfere with other CB'ers and radio services, and loss of intelligibility.

**Modulation Indicator.** A relative indicator (usually a small lamp) that glows brighter and brighter as the modulation level approaches 100%. It gives the operator some idea of how fully he is modulating the carrier.

Noise Blanker. Another circuit for reducing noise interference. It is usually placed in the RF section, or at the beginning of the IF section of the receiver, before the high-selectivity circuits. A noise blanker samples the received signal, and actually *squelches* the receiver for a very short period of time (the width of the noise spike). Noise blankers are more effective than noise limiters, but their circuitry is more complex.

**Noise-Cancelling Mike.** A microphone that is built in such a way as to minimize transmission of any background noise at the transmitting site.

Noise Limiter. Sometimes called a seriesgate noise limiter, a circuit that shaves off the noise spikes riding on the desired signal. Usually, diodes are used to obtain the clipping action. When the circuit operates at a predetermined threshold without any user activation, it is called an automatic noise limiter or ANL. These diode noise limiters are usually in the IF or AF sections of the receiver.

**Omnidirectional Antenna.** An antenna that radiates equally well in all directions. Some omnidirectional antennas have gain. **PEP.** Abbreviated form of peak envelope power. The power input or output of an SSB transceiver is measured in watts PEP.

Unlike an AM transceiver, an SSB rig only develops output power when modulated, so that terms like "rms carrier power" are meaningless. (There is no carrier to speak of.) The only practical way of measuring SSB output power is by determining the power contained in the signal at the maximum (peak) amplitude. The peak envelope power of a given transmitter is closely related to the amount of distortion that is considered tolerable. It is hard to measure PEP accurately, especially under practical operating conditions. Envelope peaks occur sporadically and are short-lived. Almost all meter movements are too sluggish to catch them, and readings will be averaged over several cycles of the modulating signal. (Note that these remarks are made in the context of voice signals, not 'pure' sine waves!) The relationship between average power or rms power and PEP varies widely with individual voice characteristics. When one person modulates a given transceiver, 12 W PEP of output power (the legal limit) might be developed, while the average power output is only 4 W. In that case the ratio of PEP to average power is 3:1. When someone else modulates the same transceiver. the PEP output might remain at 12 W, but the average power is only 3 W. In this case, the PEP/average ratio is 4:1. Other voices will develop lower values-say, 8 W PEP and 4 W average, or 2:1.

**Phone Patch.** A device for the interconnection of a CB transceiver and the telephone through an approved voice coupler (supplied by the telephone company). A phone patch allows a mobile CB'er to make a regular phone call, if he is in contact with a base station equipped with a patch. The base operator must operate certain controls to make a smooth patch. Unlike a regular telephone conversation, both parties *cannot* talk at the same time, and one cannot interrupt the other.

**Pi Network.** A tuned circuit at the output stage of a transmitter to match it to the antenna/feedline. Sometimes a transceiver will have screwdriver adjustments which allow the pi network to make the optimum *impedance* match for a given antenna.

**PLL.** A phase-locked loop is an electronic network consisting of a voltage controlled oscillator (VCO), a phase comparator, a low-pass filter, and an amplifier. The PLL can be used as an FM detector of extreme linearity, as a tunable filter, and as an extremely stable oscillator. When combined with an external reference oscillator and  $\div N$  circuit, it will function as a *frequency synthesizer*, yielding stable outputs at various frequencies.

**Polarization.** The plane in which the electromagnetic field is set up by an antenna. For best reception, the receiving and transmitting antennas should have the same polarization. Most mobile antennas are vertically polarized, while some base antennas offer a choice of horizontal or vertical polarization.

**Power Microphone.** A microphone with a built-in preamplifier which provides stronger modulating signals to the transmitter.

**PTT.** Abbreviation for push to talk. Usually a pushbutton on the microphone case

that activates the transmitter when depressed.

**Q Signals.** A code in which a message is represented by three letters, the first of which is Q. Q signals have been used primarily by amateur radio operators, but they are often used by single-sideband CB operators.

Quad Antenna. A directional antenna consisting of a driven element and a number of reflectors and directors in the shape of square loops mounted on a common boom. Each loop has a circumference of approximately one wavelength. Element for element, a quad is lighter and provides more gain than a yagi antenna, but it is bulky and more fragile than a yagi.

**RF Gain Control.** A manual control that sets the gain of the receiver section. It is included on some transceivers to supplement the AGC circuit. Some signals are simply too strong for the AGC to handle, and will overload the receiver unless gain can be further reduced by this control.

**RF Output.** For an AM transmitter, this specification rates the amount of carrier (in watts) that is delivered to the antenna jack. The legal limit for AM is 4 W. and most transceivers deliver that amount (or close to it). The RF power output of an *SSB* transceiver is rated in watts *PEP*, as previously described.

**RX Indicator.** An indicator light which glows when the transceiver is operating in the receive mode.

"S" Mèter. A meter that gives relative indications of the strength of received signals. It is calibrated in "S" units and dB. Nominally, each S unit equals 6 dB. Above S9, most meters are calibrated in 10-dB increments. Sometimes, a manufacturer will specify what input level (usually between 50 and 100  $\mu$ V) is required for a reading of S9. But this can vary widely even among transceivers of the same model number. Again, S meters are intended to be relative, rather than absolute, indicators. They are useful to an extent in comparing the strength of two stations, or the performance of two antennas at one location.

Selectivity. Basically, this relates to how well a receiver, can differentiate between the signal to which the receiver is tuned and an adjacent one. It is also expressed as adjacent channel rejection. The figure (a ratio in dB) shows how much stronger an adjacent channel signal (10 kHz away) must be to interfere with intelligible reception of the desired signal. Sometimes, selectivity is stated as the IF passband; that is, the "window" the receiver can see through to detect signals of a specified strength. It is stated, "X kHz at Y dB down." For example, at X kHz away from the operating frequency a signal will be reduced in strength by Y dB. In AM transceivers a typical bandwidth is about 3 kHz at 6 dB down, and 30 kHz at -60 dB. For proper AM reception, the window should be no narrower than 2500 Hz (2.5 kHz). SSB requires greater selectivity for best results, and a rating of 2.1 kHz at 6 dB down is not uncommon.

Sensitivity. Another key receiver specification. It describes the minimum signal strength that the receiver can work with to provide an intelligible output at the speaker. The signal strength is measured in microvolts, and the second part of the rating is called the signal-to-noise (S/N) ratio (See S/N), expressed in dB. A transceiver with an AM sensitivity of 1 µV for a 10-dB S + N/N will produce an output that is ten times louder than the background noise. That's a typical figure, although some AM transceivers will produce a 10-dB S + N/N ratio with as little as 0.25 µV of signal applied to the input. SSB receivers are generally a little "hotter" than AM units, with ratings of 0.15 µV for 10 dB S + N/N regularly achieved. In general, any rating below 1  $\mu$ V for a 10 dBS + N/N is adequate. Single-Conversion. See Superheterodyne. S/N. Abbreviation for signal-to-noise ratio. Expressed in dB, it relates how much louder a signal is than the background noise. It is measured at the speaker, and is used in sensitivity ratings. Often, S + N/Nis used, as it is easier to measure. It is the ratio of the signal and background noise to the background noise, and will yield an apparently higher sensitivity than straight S/N

Speech Compression. A means of boosting the average level of voice signals to provide increased "talk power" or higher average modulation levels. The human voice has a low average level with sharp, transient peaks. If the voice signal is not compressed, the carrier will not be modulated more than 20% or so most of the time, but will be fully modulated on voice peaks. Overall efficiency will be low. But if the peaks are clipped and the average level boosted, the average degree of modulation will rise. This form of processing is called speech clipping. Another technique, speech compression, has an AGCtype amplifier which cuts down gain on voice peaks while amplifying the average low levels. Clipping or compression can be introduced in the audio or RF sections of the transceiver. RF methods are more effective, and clipping produces better results than compression, but requires extensive shielding filtering within the transceiver.

Spurious Emissions. Undesirable RF energies appearing at the antenna jack. They often are at frequencies far removed from the operating channel. Harmonics, mixer products, and parasitic oscillations are all considered spurious emissions. They should all be at least 50 dB below the desired output signal.

**Spurious Response.** This describes how the receiver section handles undesired signals, especially ones generated inside the transceiver itself. Spurious response should be at least 25 or 35 dB down.

Squelch. A circuit that silences the receiver in the absence of signals above a certain level of signal strength. This squelch threshold is usually adjustable by a front-panel control. When properly adjusted it will stop background noise from reaching the speaker, but will activate the receiver when an intelligible signal is detected.

**SSB.** Abbreviation for single sideband. A type of amplitude modulation in which one sideband and the carrier are not transmitted. This gives SSB a 6:1 efficiency advantage over AM, and thus greater range per watt of output power. SSB occupies half of a conventional AM (double sideband) channel. So one can get 80 SSB frequencies while only 40 are available for DSB operation. Note that SSB can't be used at the same time as DSB, and vice

versa. However, transceiver circuitry for SSB is more complex and tuning methods are more critical than for AM. For these reasons, additional controls like *clarifiers* must be included, making SSB units more expensive than AM transceivers with similar features.

Superheterodyne. A common type of receiver in which the incoming signal is translated in frequency by means of frequency converters or mixers. The signal is translated to an intermediate frequency or IF. A receiver that translates the signal frequency only once (and thus has one IF) is called a *single-conversion* receiver. One with two IF's is a *dual-conversion* receiver. IF stages are used to provide *selectivity* and good spurious signal rejection.

SWR. Abbreviation for standing wave ratio. When impedances within a communications system are not equal, reflections are set up, sending power back toward the transceiver away from the antenna. As a result, standing waves of voltage and current are set up on the transmission line. The SWR can be determined mathematically by the formula SWR =  $Z_1Z_2$  with the higher impedance on top. So if a 50-ohm transmission line feeds a 50-ohm antenna. the SWR is 1:1 or "one to one." Under these conditions all power (neglecting feedline losses) delivered at the transceiver output reaches the antenna. If the antenna impedance is 100 ohms or 25 ohms. the SWR is 2:1. This figure is considered the upper limit that SWR should reach in a good communications system. SWR is usually measured by a reflectometer or SWR bridge. Such devices are available as external accessories, but are included in some CB transceivers.

**Ten Code.** Codified messages originally used in police work but now used by many CB'ers.

TVI. Television interference that is experienced when a CB transceiver is operated in the vicinity of a TV receiver. TVI can be attributed in some cases to inadequate sheilding or filtering in the TV receiver, and is not the fault of the transceiver or the operator. In some situations, TVI is caused by the radiation of undesired signals from the transceiver and then it is the CB'er's duty to clean up his signal either by having the set serviced or by installing a *filter* at the output of his rig.

**TX Indicator.** An indicator light which glows when the transceiver is operating in the transmit mode.

**VOX.** Voice-operated switch. When the operator speaks into the microphone, the VOX circuitry automatically activates the transmitter without depressing the PTT switch. When speech ends, the VOX delay circuit holds the transceiver in the transmit mode for an adjustable period of time. This prevents relay chatter between syllables or words.

Wattmeter. A device for measuring the power output of a CB transceiver. Unlike the common S/RF meter, which gives only a *relative* indication of the output, a wattmeter is calibrated in watts and will display the actual amount of power output with a given accuracy (usually  $\pm 10\%$ ).

Yagi Antenna. A directional antenna consisting of a driven element (dipole) and a number of other elements (reflector and directors) mounted in parallel on a common boom.



## Mobile & Portable Transceivers

#### AIRCOMMAND

#### **CB-640 Mobile Transceiver**

40-channel (PLL synthesized) mobile transceiver; dual-conversion receiver sensitivity 0.5  $\mu$ V at 10 dB S + N/N; adj. channel rejection -60 dB; image response -50 dB; audio output 4 W at 10% dist. RF output 4 W; spurious emissions -60 dB: max. modulation 100%; controls: RF gain, squelch, delta tune (±1.5 kHz). switchable ANL, switchable noise blanker. scan/hold control; S/RF/modulation/ SWR meter (LED); channel 9 autoscan; PA capability with aux. input; digital channel display; external speaker jack; supplied with microphone; 13.8-V d.c. ±15% positive or negative ground, max. current drain 1.5 A; 27/16" H × 65/16" W 

#### **CB-340 Mobile Transceiver**

40-channel (PLL synthesized) mobile transceiver; dual-conversion receiver sensitivity 0.5  $\mu$ V at 10 dB S + N/N; adj. channel rejection -60 dB; image response -50 dB; audio output 4 W at 10% dist.; RF output 4 W; spurious emissions -60 dB; max. modulation 100%; controls: RF gain, delta tune (±1.5 kHz), squelch S/ RF/modulation/SWR meter (LED); ANL; noise blanker; external speaker jack; PA capability; digital channel display; supplied with microphone; 13.8-V d.c. ±15% positive or negative ground, max. current drain 1.5 A; 27/18" H × 65/16" W × 91/18" D.... \$179.95

#### **CB-140 Mobile Transceiver**

40-channel (PLL synthesized) mobile transceiver; dual-conversion receiver



sensitivity 0.6  $\mu$ V at 10 dB S + N/N; adj. channel rejection -60 dB; image response -50 dB; audio output 4 W at 10% dist.; spurious emissions -60 dB; max. modulation 100%; controls: squelch; S/ RF/modulation/SWR meter (LED); ANL; noise blanker; external speaker jack; PA capability; digital channel display; supplied with microphone; 13.8-V d.c. ±15%, 

#### ALARON

#### **B-5750 AM-FM/Cassette/CB Transceiver**

Combines AM-FM radio, cassette player, and 40-channel (PLL synthesized) mobile CB transceiver; dual-conversion receiver sensitivity 1  $\mu$ V at 10 dB S + N/N; selectivity -6 dB at ±5 kHz; adj. channel rejection -45 dB; RF output 3.5 W; max. modulation 90%; frequency tolerance ±0.005%; controls: squelch, delta tune (±1.5 kHz), channel selector on microphone; digital channel display on microphone; 11-16-V d.c.; 21/8" H × 71/4" W × 61/2" D ...... \$249.95

#### **B-5200 AM-FM/CB Transceiver**

Combines AM-FM radio and 40-channel (PLL synthesized) mobile CB transceiver; dual-conversion receiver sensitivity 0.7  $\mu$ V at 10 dB S + N/N; selectivity -60 dB at ±10 kHz; audio output 4 W at 10% dist.; RF output 4 W; max. modulation 90%; frequency tolerance ±0.005%; controls: squelch, delta tune (±1.5 kHz), switchable ANL, CB stand-by switch; S/RF meter; CB mode and TX indicators; digital channel display on microphone; 11-15-V d.c.;  $2V_{8}$ " H × 7" W × 57/8" D...... \$189.95

#### **B-4900 Mobile Transceiver**

40-channel (PLL synthesized) mobile transceiver; dual-conversion receiver sensitivity 1  $\mu$ V at 10 dB S + N/N; selectivity -6 dB at ±4 kHz, -40 dB at ±20 kHz; adj. channel rejection -30 dB; audio output 4 W at 10% dist.; RF output 4 W; max. modulation 90%; frequency tolerance ±0.005%; controls: squelch, RF gain, delta tune (±1.5 kHz), switchable ANL and noise blanker; S/RF meter; PA capability; digital channel display; TX and modulation indicators; external speaker jack; 13.8-V d.c.;  $2V_4$ " H × 7"  $V_4$  ×  $8V_2$ " D....... \$119.95

#### **B-4075 Mobile Transceiver**

#### **AUDIOVOX**

#### MCB-3000 Mobile Transceiver

40-channel (PLL synthesized) coverage; volume, squelch, and RF gain controls; LED digital channel display; PA/CB switch; switchable ANL; built-in audio compression circuit; low-pass filter to reduce harmonics; TX and RX indicator lights; S/RF meter; dynamic PTT mike; 2'' H ×  $6^{3}/_{4}''$  W × 9" D ..... \$179.95

#### MCB-750 Mobile Transceiver

40-channel under-dash unit; 40-ch mechanical indicator; squelch; on/off/volume control; PA capability; SWR meter ....... \$139.95

#### **AUTOMATIC RADIO**

#### MXC-3420B AM-FM/CB Mobile Transceiver

Combines AM-FM radio, cassette plaver, and 40-channel (PLL synthesized) mobile transceiver; dual-conversion receiver sensitivity 0.5 µV at 10 dB S + N/N; selectivity -60 dB at ±10 kHz; image response -80 dB; spurious response -60 dB; audio output 4 W at 10% dist.; RF output 4 W; spurious emissions -60 dB at  $\pm 10$  kHz; max. modulation 95%; frequency tolerance ±0.005%; controls: squelch, tone; digital channel display and channel selector on microphone; TX and RX indicators; ANL; external speaker jack; 13.8-V d.c., 2 A max. current drain; 2" H  $\times$  71/4" W  $\times$ UCX-3418. Similar to MXC-3420B but with 8-track player in place of cassette; 21/16" H × 7<sup>1</sup>/<sub>4</sub>" W × 6<sup>1</sup>/<sub>2</sub>" D . . . . . . . . . . . . \$344.95


#### CBH-2265 Mobile Transceiver

40-channel (PLL synthesized) mobile transceiver; dual-conversion receiver sensitivity 0.5 µV at 10 dB S + N/N; selectivity -60 dB at ±10 kHz; image response -80 dB; spurious response -60 dB; audio output 4 W at 10% dist.; RF output 4 W; spurious emissions -60 dB at  $\pm 10$  kHz; max. modulation 95%; frequency tolerance ±0.005%; controls: RF gain, delta tune (±2 kHz), squelch, switchable ANL; S/RF meter; digital channel display; PA capability; external speaker jack; 13.8-V d.c. positive or negative ground; with theft-proof slip-out bracket . . . . \$202.50 DDC-3430. Similar to CBH-2265 but without RF gain or digital channel display; 2<sup>1</sup>/<sub>4</sub>" H × 5<sup>7</sup>/<sub>8</sub>" W × 7<sup>3</sup>/<sub>4</sub>" D . . . . . . . . \$151.95 UCB-3421. Similar to DDC-3430 but without delta tune or switchable ANL . . \$121.95

#### BOMAN

#### CBM-6000 Highway Hide-Away

40-channel (PLL synthesized) mobile transceiver; dual-conversion receiver; RF output 3.5 W; max. modulation 100%; ANL; digital channel indicator, TX/RX



CBRT-8850 AM-FM/8-Track/CB Transceiver Combines AM-FM/8-track stereo and 40channel (PLL synthesized) CB transceiver; dual-conversion receiver; RF output 3.5 W; max. modulation 100%; controls: squelch, tone, antenna trimmer; CB monitor with standby control; TX/RX indicators; in-dash mounting; 13.8-V d.c. operation ..... \$389.95 CBRT-7750. Similar to CBRT-8850 but with cassette player; delta tune, local/ distance switch; S/RF meter; TX indicator; PA capability; 13.8-V d.c. operation . . . ......\$389.95 CBR-9950. Similar to CBRT-7750 but without tape facilities, delta tune, or PA capability; with switchable ANL; four-speaker fader control ..... \$389.95 CBR-9940. Similar to CBR-9950 but without fader control and PA capability; with delta tune pushbutton control, and built-CBR-9700. Similar to CBR-9940 but without pushbutton control . . . . . . \$329.95 CBR-9600. Similar to CBR-9700; dualconversion receiver sensitivity 0.5  $\mu$ V at 10 dB S + N/N; selectivity -6 dB at  $\pm 5$  kHz; adj. channel rejection -60 dB; audio output 3.5 W at 10% dist.; spurious emissions -65 dB ..... \$249.97

#### C8-930 Under-Dash Transceiver

40-channel (PLL synthesized) mobile transceiver; receiver sensitivity 0.5  $\mu V$  at 10 dB S + N/N; selectivity -45 dB at ±10 kHz; audio output 4W; RF output 3.75 W; max. modulation 90%; controls: RF gain, squelch, switchable ANL and noise blanker, delta tune, CB monitor; modulation indicator; PA capability; S/RF/SWR meter; external speaker jack; digital channel display with dimmer control; 13.8-V d.c. operation ..... \$199.95 CB-920. Similar to CB-930 but without RF gain, delta tune, and CB monitor controls, modulation indicator, and SWR meter; with TX indicator and local/distance CB-910. Similar to CB-920 but without noise blanker, local/distance switch, and digital channel display ..... \$149.95

#### AM/SSB

#### CB-950 Mobile Transceiver

40-channel (PLL synthesized) mobile transceiver; dual-conversion receiver sensitivity 0.5  $\mu$ V at 10 dB S + N/N (AM), single-conversion receiver sensitivity 0.25  $\mu$ V at 10 dB S + N/N (SSB); selectivity -50 dB at ±10 kHz; audio output 3.5 W; RF output 4 W (AM), 12 W (PEP); controls: clarifier (±600 Hz), switchable noise blanker and RF gain, squelch; AM modulation indicator; digital channel display with dimmer control; S/RF/SWR meter; PA capability; external speaker jack; 13.8-V d.c. operation .......\$389.95

#### BRISTOL

#### **BCB 227 Mobile Transceiver**

40-channel capability (PLL synthesized); dual-conversion receiver sensitivity  $0.7 \mu V$ at 10 dB S + N/N; audio output 3 W at 15% dist.; selectivity -6 dB at ±3 kHz; image response -60 dB; delta tune ±1 kHz; 4 W RF output; adj. channel rejection -60 dB; spurious emissions -60 dB at ±2.5 kHz mod.; spurious response -50 dB; 95% max. modulation; controls: switchable ANL, squelch; ext. speaker jack; PA capability; S/RF meter; 13.8-V d.c.; 2.25" H × 6.50" W × 7.75" D ...... \$199.00 **BCB 228.** Similar to 227 except has digital channel indicator; RF gain control; no delta tune ..... \$249.00

#### BROWNING

#### Sabre Mobile Transceiver

#### **SST Mobile Transceiver**

40-channel (PLL synthesized) mobile transceiver; receiver sensitivity 0.5  $\mu$ V at 10 dB S + N/N; adj. channel rejection -55 dB; audio output 6 W; RF output 3.5 W; spurious emissions -60 dB; max. modulation 100%; controls: delta tune (±1.5 kHz), squelch, switchable noise blanker; S/RF meter; PA capability; supplied with dynamic microphone, bracket, and hardware; 11.5- to 16-V d.c. positive or negative ground; 1.97" H × 5.5" W × 6.9" D ... \$199.95

#### **Brownie Mobile Transceiver**

40-channel (PLL synthesized) mobile transceiver; receiver sensitivity 1  $\mu$ V at

10 dB S + N/N; adj. channel rejection --40 dB; audio output 2 W; RF output 3.5 W; spurious emissions -60 dB; max. modulation 100%; controls: switchable ANL, squelch; S/RF meter; PA capability; supplied with dynamic microphone, bracket, and hardware; 12.4- to 15-V d.c. positive or negative ground;  $2^{3}/_{8}$ " H ×  $6^{3}/_{10}$ " W ×  $9^{3}/_{8}$ " D ...... \$159.95

#### AM/SSB

#### **Baron Mobile Transceiver**

40-channel (PLL synthesized) mobile transceiver; receiver sensitivity 0.5  $\mu$ V at 10 dB S + N/N (AM), 0.25  $\mu$ V (SSB); adj. channel rejection -50 dB; audio output 6 W; RF output 12 W (PEP), 3.5 W (AM); spurious emissions -60 dB; max. modulation 100%; controls: RF gain, clarifier (±1.5 kHz), switchable ANL, switchable noise blanker; S/RF/SWR meter; PA capability; digital channel display with DIM/ BRT control; supplied with dynamic microphone, bracket, and hardware; 11.5to 16-V d.c. positive or negative ground;  $2^{3}$ /s" H × 7" W × 12" D ...... \$429.95

#### **CB CO-PILOT**

#### Model 14T410 AM-FM/CB Transceiver

Combines AM-FM stereo receiver with 40channel (PLL synthesized) CB transceiver; dual-conversion receiver sensitivity 1  $\mu$ V at 10 dB S + N/N; selectivity -6 dB at ±3 kHz; adj. channel rejection -50 dB; image response -40 dB; spurious response -60 dB; audio output 3.5 W; RF output 3.5 W; spurious emissions -60 dB; max. modulation 100%; frequency tolerance ±0.005%; controls: CB monitor switch, tone, squelch, delta tune (±500 Hz); built-in ANL; digital channel display; external speaker jack; S/RF meter; mounts in dash; 13.8-V d.c. negative ground, 1.2-A max. current drain;  $2 {\it 1_{16}}'' ~H \times 7 {\it 1_8}'' ~W \times 5 {\it 1_8}'' ~D$  . . 

#### Model 14T305 Mobile Transceiver

40-channel (PLL synthesized) mobile transceiver; dual-conversion receiver sensitivity 0.7 µV at 10 dB S + N/N; selectivity -6 dB at ±3 kHz; adj. channel rejection -50 dB; image response -40 dB; spurious response -60 dB; audio output 3.5 W; RF output 4 W; spurious emissions -60 dB; max. modulation 100%; frequency tolerance ±0.005%; controls: volume, squelch, and channel selector built into microphone; RF gain, switchable ANL and noise blanker, delta tune (±800 Hz); S/RF/SWR meter; digital channel display with dimmer control; modulation indicator; PA capability; external and PA speaker jacks; supplied with microphone and mounting bracket; 13.8-V d.c. positive or negative ground; 2¼" H × 7½" W × 5½" D . . . . . 

#### Model 14T304 Mobile Transceiver

40-channel (PLL synthesized) mobile transceiver; dual-conversion receiver sen-

sitivity 0.7  $\mu$ V at 10 dB S + N/N; selectivity -6 dB at ±3 kHz; adj. channel rejection -50 dB; image response -40 dB; spurious response -60 dB; audio output 3.5 W; RF output 4 W; spurious emissions -60 dB; max. modulation 100%; frequency tolerance ±0.005%; controls: squelch, switchable ANL, local/distance switch; TX indicator; digital channel display with dimmer control; S/RF meter; external and PA speaker jacks; PA capability; supplied with microphone and mounting bracket; 13.8-V d.c. positive or negative ground; 2<sup>15</sup>/16" H × 7" W × 8<sup>1</sup>/4" D ...... \$189.95

#### Model 14T270 Mobile Transceiver

40-channel (PLL synthesized) mobile transceiver; dual-conversion receiver sensitivity 0.5  $\mu$ V at 10 dB S + N/N; adj. channel rejection -40 dB; spurious response -45 dB; audio output 3 W; RF output 4 W; controls: squelch, delta tune, switchable ANL and noise blanker, local/distance switch; modulation and receive indicators; S/RF/SWR meter; external and PA speaker jacks; PA capability; supplied with dynamic microphone and mounting bracket; 12- to 15-V d.c. positive or negative ground; 2<sup>15</sup>/<sub>16</sub>" H × 7" W × 8<sup>1</sup>/<sub>4</sub>" D .... \$174.95

#### Model 14T260 Mobile Transceiver

40-channel (PLL synthesized) mobile transceiver; dual-conversion receiver sensitivity 0.5  $\mu$ V at 10 dB S + N/N; adj. channel rejection -40 dB; spurious response -45 dB; audio output 3 W; RF output 4 W; controls: squelch, RF gain, switchable ANL; TX indicator; S/RF meter; PA capability; external and PA speaker jacks; supplied with dynamic microphone and mounting bracket; 12- to 15-V d.c. positive or negative ground;  $2^{1}/_{4}$ " H ×  $6^{3}/_{8}$ " W ×  $7^{7}/_{8}$ " D ......\$149.95

#### AM/SSB

#### Model 14T302 Mobile Transceiver

40-channel (PLL synthesized) mobile transceiver: dual-conversion receiver sensitivity 0.7  $\mu$ V at 10 dB S + N/N (AM), 0.25  $\mu$ V at 10 dB S + N/N (SSB); selectivity -6 dB at ±3 kHz (AM), -6 dB at ±2.1 kHz (SSB); adi, channel rejection -40 dB; image response -40 dB; spurious response -60 dB; audio output 3.5 W at 10% dist.; RF output 4 W (AM), 12 W (PEP); max. modulation 100%; frequency tolerance ±0.005%; carrier suppression -50 dB; controls: switchable noise blanker, local/distance switch, clarifier (±1 kHz), squelch; modulation indicator; digital channel display with dimmer control; S/RF/SWR meter; PA capability; external and PA speaker jacks; 13.8-V d.c. positive or negative ground, 1.5-A max. current drain; 21/2" H × 71/2" W × 101/4" D . . \$299.95

#### CLARION

#### PE-672E CB/AM-FM Stereo/Cassette

40-channel coverage (PLL synthesized); 1977 EDITION

dual-conversion receiver sensitivity 0.5  $\mu$ V at 10 dB S + N/N; squelch sensitivity 0.5 µV; image rejection -60 dB; IF rejection -70 dB; RF output 4 W; frequency tolerance 0.002%; controls; AGC, ANL, automatic noise blanker, squelch; tuned RF stage; cassette section features dialin-door for easy viewing, automatic reverse for continuous play, locking fastforward/fast-rewind control; tape eject; anti-theft remote transceiver .... \$379.95 PE-621E. Similar to 672E except 8-track cartridge player ..... \$359.95 RE-367E. Similar to 672E except without tape unit; 5 pushbutton AM-FM station selector; up-front digital readout ..... 

#### **RCJ-003 40-Channel Transceiver**

40-channel coverage (PLL synthesized): dual-conversion receiver sensitivity 0.5  $\mu$ V at 10 dB S + N/N; squelch sensitivity 0.5  $\mu$ V; image rejection -60 dB; RF output 4 W; spurious suppression -70 dB; controls: automatic noise blanking, noise limiter, AGC; all controls on mike; antitheft remote transceiver; digital readout; removable mike for added protection; 13.8-V d.c. negative ground ..... \$229.95

#### COBRA

#### 47XLR AM-FM/CB Mobile Transceiver

#### 32XLR Mobile Transceiver

40-channel (PLL synthesized) mobile transceiver; receiver sensitivity 0.5  $\mu$ V; selectivity -6 dB at ±4 kHz, -50 dB at ±20 kHz; image response -40 dB; audio output 3 W; RF output 4 W; max. modulation 100%; controls: squelch, RF gain, Dynamike gain, delta tune (±1.5 kHz), switchable ANL and noise blanker, scan/ hold switch; S/RF/SWR/modulation meter; digital channel display with dimmer control; channel 9 and TX indicators; PA capability; PA and external speaker jacks; 13.8-V d.c. positive or negative ground; 2.36" H × 7.52" W × 9.35" D..... \$279.95

#### 45XLR AM-FM/CB Mobile Transceiver

Combines AM-FM radio and 40-channel (PLL synthesized) mobile transceiver; dual-conversion receiver sensitivity 0.5  $\mu$ V; selectivity –6 dB at ±5 kHz; image response –60 dB; audio output 4 W at 10% dist.; RF output 4 W; spurious emissions –60 dB; frequency tolerance ±0.005%; controls: Dynamike gain, squelch, switch-



able ANL, monitor switch; S/RF meter; digital channel display with dimmer control; TX indicator; 13.8-V d.c. negative ground, 2-A max. current drain; 2.3" H  $\times$ 7.125" W  $\times$  7.25" D..... \$269.95

#### **29XLR Mobile Transceiver**

40-channel (PLL synthesized) mobile transceiver; receiver sensitivity 1  $\mu$ V; selectivity -6 dB at ±7 kHz, -60 dB at ±10 kHz; image response -50 dB; audio output 4 W; RF output 4 W; max. modulation 100%; controls: Dynamike gain, squelch, RF gain, delta tune (±1.5 kHz), switchable ANL and noise blanker, hash filter switch; S/RF/SWR meter; modulation indicator; digital channel display with dimmer control; PA capability; 13.8-V d.c. positive or negative ground; 2.2" H × 7.28" W × 9.53" D. \$229.95

#### 21XLR Mobile Transceiver

40-channel (PLL synthesized) mobile transceiver; receiver sensitivity 1  $\mu$ V; selectivity –6 dB at ±7 kHz, –40 dB at ±10 kHz; image response –80 dB; audio output 4 W; RF output 4 W; max. modulation 100%; controls: Dynamike gain, squelch, switchable ANL; S/RF meter; digital channel display with dimmer control; PA capability; 13.8-V d.c. positive or negative ground; 2.125" H × 6.25" W × 9.53" D..... \$179.95

#### 77X Mobile Transceiver

40-channel (PLL synthesized) mobile transceiver; receiver sensitivity 1  $\mu$ V; selectivity -6 dB at ±7 kHz, -60 dB at ±10 kHz; image response -50 dB; audio output 4 W; RF output 4 W; max. modulation 100%; controls: Dynamike gain, squelch, switchable ANL; S/RF meter; PA capability; 13.8-V d.c. positive or negative ground; 2.25" H × 5.75" W × 8.5" D...... \$149.95

#### AM/SSB

#### 132XLR Mobile Transceiver

40-channel (PLL synthesized) mobile transceiver; receiver sensitivity 0.5 µV (AM), 0.25  $\mu$ V (SSB); selectivity –6 dB at  $\pm 3.8$  kHz and -50 dB at  $\pm 10$  kHz (AM), -6 dB at  $\pm 2.2$  kHz and -60 dB at  $\pm 5$  kHz (SSB); image response -50 dB; audio output 3 W; RF output 4 W (AM), 12 W (PEP); carrier suppression -40 dB; controls: squeich, RF gain, Dynamike gain, voice lock (±1.5 kHz AM, ±1 kHz SSB), switchable ANL and noise blanker; S/RF/SWR/ modulation meter; digital channel display with dimmer control; PA capability; TX and mode indicators; 13.8-V d.c. positive or negative ground; 2.36" H × 7.52" W × 10.94" D . . . . . . . . . . . . . . . . . \$399.95

47

#### **138XLR Mobile Transceiver**

#### COLT

#### SX-44 AM-FM/Tape/CB Transceiver

Combines AM-FM radio, tape player, and 40-channel (PLL synthesized) mobile transceiver; controls: squelch, delta tune, local/distant switch; ANL; noise blanker; S/RF meter; digital channel display on microphone; mounts in dash .... \$339.95

#### SX-32 AM-FM/CB Transceiver

#### 450 Mobile Transceiver

40-channel (PLL synthesized) mobile transceiver; dual-conversion receiver sensitivity 0.5  $\mu$ V at 10 dB S + N/N; selectivity -5 dB at ±4 kHz, -50 dB at ±20 kHz; adj. channel rejection -50 dB; image response -50 dB; audio output 5 W at 10% dist.; RF output 4 W; max. modulation 95%; frequency tolerance ±0.005%; controls: squelch, microphone gain, delta tune (±1 kHz), RF gain, switchable ANL and noise blanker; S/RF/SWR meter; digital channel display; TX and RX indicators; PA capability; external speaker jack; 13.8-V d.c. positive or negative ground,  $2V_{2''}$  H × 7 $v_{8''}$  W × 8" D...... \$229.95

#### 290 Mobile Transceiver

40-channel (PLL synthesized) mobile transceiver; dual-conversion receiver sensitivity 0.5  $\mu$ V at 10 dB S + N/N; selectivity -5 dB at ±4 kHz, -50 dB at ±20 kHz; adj. channel rejection -50 dB; image response -50 dB; audio output 5 W and 10% dist.; RF output 4 W; frequency tolerance ±0.005%; controls: RF gain, squelch, delta tune (±1 kHz), switchable ANL and noise blanker; S/RF meter; digital channel display; TX indicator; PA capability; external speaker jack; 13.8-V d.c. positive or negative ground; 2½8" H × 6¼4" W × 8" D..... \$199.95

#### 350 Mobile Transceiver

40-channel (PLL synthesized) mobile transceiver; RF output 4 W; controls: squelch; S, RF, and TX indicators; digital 

#### 220 Mobile Transceiver

#### 280 Mobile Transceiver

23-channel (PLL synthesized) mobile transceiver; dual-conversion receiver sensitivity 0.5  $\mu$ V at 10 dB S + N/N; selectivity -50 dB at ±10 kHz; image response -50 dB; audio output 4.5 W at 10% dist.; RF output 4 W; frequency tolerance ±0.002%; controls: squelch, switchable ANL and noise blanker; S/RF meter; TX and RX indicators; PA capability; external speaker jacks; 13.8-V d.c. positive or negative ground; 2%16" H × 7%" W × 711/16" D ..... \$129.95

#### PORTABLES

#### **190 Hand-Held Transceiver**

Six-channel (crystal controlled) hand-held transceiver; squelch, three-function meter; ANL; supplied with carrying case and strap; 12-V d.c. (battery) ....... \$99.95

#### AM/SSB

#### **480 Mobile Transceiver**

40-channel (PLL synthesized) mobile transceiver; dual-conversion receiver sensitivity 0.5  $\mu$ V at 10 dB S + N/N (AM), 0.25  $\mu$ V at 10 dB S + N/N (SSB); selectivity -5 dB at ±4 kHz, -50 dB at ±10 kHz; image response -50 dB; audio output 5 W at 10% dist.; RF output 4 W (AM), 12 W (PEP); max. modulation 95%; frequency tolerance ±0.005%; controls: clarifier, squelch, switchable ANL and noise blanker, local/ distant switch; S/RF meter; digital channel display; TX indicator; PA capability; external speaker jack; 13.8-V d.c. positive or negative ground;  $2^{1}/2^{"}$  H  $\times$  7 $^{1}/2^{"}$  W  $\times$  10" D. \$339.95

#### **CORNELL-DUBILIER**

#### Mark 16 Mobile Transceiver

40-channel mobile transceiver; dual-conversion receiver sensitivity 0.5  $\mu$ V at 10 dB S + N/N; selectivity -6 dB at ±2 kHz, -50 dB at ±10 kHz; RF output 4 W; spurious emissions -60 dB; max. modulation 100%; controls: squelch, RF gain, delta tune (±1.5 kHz), switchable noise blanker; S/RF/SWR meter; TX and RX indicators; PA capability; digital channel display; 13.8-V d.c. positive or negative ground, 1.3-A max. current drain; 2.4" H × 7.1" W × 9.1" D ...... \$229.95

#### Mark 12 Mobile Transceiver

40-channel mobile transceiver; dual-conversion receiver sensitivity 0.5  $\mu$ V at 10 dB S + N/N; selectivity -6 dB at ±2 kHz, -50 dB at ±10 kHz; RF output 4 W; spurious emissions -60 dB; max. modulation

85%; controls: squelch; S/RF meter; TX indicator; PA capability; digital channel display; 13.8-V d.c. positive or negative ground; 2.4" H  $\times$  7" W  $\times$  7.7" D .... \$149.95

#### AM/SSB

#### Mark 26 Mobile Transceiver

#### COURIER

#### Nightrider 40Dr Mobile Transceiver

40-channel (PLL synthesized) mobile transceiver; controls: RF gain, squelch, switchable ANL and noise blanker, tone; channel selector and digital channel display on microphone; PA capability; S/RF meter; TX indicator; positive or negative ground ......\$239.95

#### **Classic PLL 40 Mobile Transceiver**

40-channel (PLL synthesized) mobile transceiver; controls: local/distance switch, delta tune, squelch, switchable ANL; PA capability; S/RF meter; built-in a.c./d.c. power supply; TX indicator; positive or negative ground ..... \$219.95

#### Rangler 40D Mobile Transceiver

#### Blazer 400 Mobile Transceiver

#### **Renegade 40 Mobile Transceiver**

40-channel (PLL synthesized) mobile transceiver; controls: RF gain, squelch, switchable ANL; S/RF meter; TX indicator; positive or negative ground .... \$129.95

#### **Rogue 40 Mobile Transceiver**

40-channel (PLL synthesized) mobile transceiver; S/RF meter; ANL; PA capability; positive or negative ground ...... \$119.95

#### Rebel 40 Mobile Transceiver

40-channel (PLL synthesized) mobile

CITIZENS BAND HANDBOOK

# Compare two great power mikes.



New, clear case limited edition now available.

We'd like you to compare these two mikes. Ours, the Telex CB-73 Double Header vs. the Turner RK-76, theirs.

Compare them here, or at your CB Pro Shop.

You'll be able to see the difference pretty fast. First off, ours is manufactured to aviation quality – the first available to CB users. And the best. There's a powerful difference between it and other CB microphones, including the Turner model.

We call ours the Double Header because you get selectable noise cancellation. This means you can use it as a conventional power mike, or a superior noise-cancelling power mike that punches you through crisp and clear. You don't get that choice with the Turner RK-76. In fact, on every point in the feature chart, the Telex CB-73 comes out on top.

While you're comparing, check the price. You won't find a better mike for the money.

While you're at your CB Pro Shop, check out the Telex power mike headsets and ask for your free copy of the "CB Power Mike Fact Book."

#### A clear case of superiority

Pre-Amplified Microphones	TELEX CB-73	TURNER RK 70/76
Suggested Retail Price	\$42.95	\$44.00
Aircraft Quality & style	YES	NO
Selectable Noise Cancelling	YES	NO
Front/Rear mount	YES	NO
Highest Output*	-43db	-49db
Dynamic Element**	YES	NO
8 foot cord	YES	NO
*-43db is 6db stronger than -49	db. Re:	

IV/MICRODAR. "Only Turner's most expensive base mikes use a

dynamic element

And hear the difference!

### The Pilot People



COMMUNICATIONS, INC. 9600 Aldrich Ave. So., Minneapolis, MN 55420 U.S.A

1977 EDITION

Europe: 22 rue de la Legion D'Honneur, 93200 St. Denis, France. Canada: Telak Electronics, Ltd., Scarborough, Ontario CIRCLE NO. 37 ON FREE INFORMATION CARD transceiver; S/RF meter; squelch; PA capability ..... \$119.95

#### AM/SSB

#### Gladiator PLL 40 Mobile Transceiver

40-channel (PLL synthesized) mobile transceiver; controls: RF gain, clarifier, squelch, switchable noise blanker; S/RF/ SWR meter; PA capability; TX/RX indicators; positive or negative ground ....... \$429.95

#### Spartan PLL 40 Mobile Transceiver

#### CPI

#### **CP-400 AM/SSB Mobile Transceiver**

40-channel (PLL synthesized) mobile transceiver; single-conversion receiver sensitivity 0.5  $\mu$ V at 10 dB S + N/N (AM), 0.25 µV at 10 dB S + N/N (SSB); adj. channel rejection -- 80 dB; image response -- 70 dB; spurious response -70 dB; audio output 2 W at 3% dist.; RF output 4 W (AM), 12 W (PEP); spurious emissions -70 dB; controls: clarifier (±1.5 kHz), squelch, switchable noise blanker, two-position speaker switch, dual-control channel selector; S/RF meter; PA capability; supplied with preamp microphone; 11-15.5-V d.c., max. current drain 2.5 A; 21/4" H × CP-300. Similar to CP-400 but 23 channels BA-5. Base station module for CP-400 and CP-300; front mounted speaker; electronically regulated power supply; built-in short circuit and line fuse protection ..... ..... \$89.95 MB-1. Mobile mounting bracket for CP-400 and CP-300; locking ..... \$19.95

#### CRAIG

#### L600 AM-FM/C8 Mobile Transceiver

Combines AM-FM stereo receiver and 40channel (PLL synthesized) CB transceiver; dual-conversion receiver sensitivity 0.5  $\mu$ V at 10 dB S + N/N; selectivity -6 dB at ±2 kHz; adj. channel rejection -60 dB; image response -60 dB; audio output 8 W at 10% dist.; RF output 4 W; spurious emissions -60 dB; max. modulation 100%; frequency tolerance ±0.005%; controls: squelch, tone, local/distance switch, AM-FM push button; ANL; digital channel display; channel selector on microphone and transceiver; PA capability; modulation indicator; supplied with dynamic microphone and mounting hardware; 12-V d.c. negative ground, max. current drain 1.5 A;  $2^{1/8}$ " H × 7 $^{1/16}$ " W × 6 $^{1/4}$ " D . . . . . . \$279.95

#### L101 Mobile Transceiver

40-channel (PLL synthesized) mobile

transceiver; dual-conversion receiver sensitivity 0.5  $\mu$ V at 10 dB S + N/N; selectivity -6 dB at ±2 kHz; adj. channel rejection -60 dB; image response -60 dB; audio output 3.5 W at 10% dist.; RF output 4 W; spurious emissions -60 dB; max. modulation 100%; frequency tolerance ±0.005%; controls: squelch, switchable ANL; digital channel display with dimmer control; PA capability; modulation indicator; S/RF meter; supplied with dynamic microphone, mounting hardware, and reversible slide-out bracket; 13.8-V d.c. positive or negative ground, max. current drain 2 A; 21/8" H × 65/8" W × 87/8" D . . . . . .....\$169.95

#### AM/SSB

#### L131 Mobile Transceiver

40-channel (PLL synthesized) mobile transceiver; single-conversion receiver sensitivity 0.5  $\mu$ V at 10 dB S + N/N (AM), 0.18 µV at 10 dB S + N/N (SSB); selectivity -6 dB at ±2 kHz; adj. channel rejection -60 dB; image response -60 dB; audio output 3.5 W at 10% dist.; RF output 4 W (AM), 12 W (PEP); spurious emissions -60 dB; max. modulation 100%; frequency tolerance ±0.005%; carrier suppression -50 dB; unwanted sideband rejection -60 dB; controls: clarifier (±800 Hz), squelch, local/distance switch, switchable ANL and noise blanker; digital channel display with dimmer control; S/RF/SWR meter; PA capability; modulation indicator; supplied with dynamic microphone, mounting hardware, and reversible slide-out bracket; 13.8-V d.c. positive or negative ground, max. current drain 2.4 A; 2<sup>1</sup>/<sub>4</sub>" H × 8<sup>1</sup>/<sub>2</sub> W × 10<sup>1</sup>/<sub>4</sub>" D . . . . .....\$359.95

#### EICO

#### 7723 Mobile Transceiver

23-channel synthesized operation; 4 W RF power output; sensitivity 1  $\mu$ V at 10 dB S + N/N; S/RF meter; variable squelch; automatic modulation limiter; built-in speaker; dual conversion receiver; audio output 3 W at 10% dist.; on-the-air LED indicator; PA capability; plug-in mike; 13.8 V d.c. pos./neg. ground; 1¾," H × 5" W × 8½" D... \$69.95

#### EMERGENCY BEACON

#### **RT-40 Mobile Transceiver**

40-channel (PLL synthesized) mobile transceiver; dual-conversion receiver sensitivity 0.5  $\mu$ V at 10 dB S + N/N; selectivity -60 dB at ±10 kHz; image response -60 dB; spurious response -50 dB; audio output 4 W at 10% dist.; RF output 4 W; spurious emissions -60 dB; max. modulation 95%; frequency tolerance 0.005%; controls: squelch, switchable noise blanker, delta tune (±2 kHz); ANL; PA capability; digital channel display; external speaker jack; S/RF meter; supplied with dynamic microphone, mobile mounting bracket, and power cable; 11.5-14.5-V d.c. positive or negative ground, max. current drain 1.2 A;  $2\frac{5}{8}$ " H  $\times$   $7\frac{3}{4}$ " W  $\times$  10 $\frac{1}{4}$ " D . . . . . \$249.00

#### FANON

#### **ID-40 AM-FM/CB Mobile Transceiver**

#### Fanfare 190DF Mobile Transceiver

40-channel (PLL synthesized) mobile transceiver; controls: RF gain, squelch, tone, switchable ANL and noise blanker; S/RF meter; digital channel display and channel selector on microphone ....... \$239.95

#### Fanfare 185DF Mobile Transceiver

40-channel (PLL synthesized) mobile transceiver; controls: squelch, switchable ANL and noise blanker, tone, local/distance switch; S/RF meter; PA capability; digital channel display; TX indicator; positive or negative ground ....... \$199.95

#### Fanfare 184DF Mobile Transceiver

#### Fanfare 182F Mobile Transceiver

40-channel (PLL synthesized) mobile transceiver; controls: RF gain, squelch, switchable ANL; S/RF meter; PA capability; positive or negative ground ...... \$129.95

#### Fanfare 125F

40-channel	(PLL	synthes	ized)	mobile
transceiver;	S/RF	meter;	squel	ch; PA
capability; po	sitive	or negati	ive gro	und
				\$119.95

#### Fanfare 100F

40-channel (PLL synthesized) mobile transceiver; S/RF meter; squelch ...... \$119.95

#### AM/SSB

#### Fanfare 350 Mobile Transceiver

40-channel (PLL synthesized) mobile transceiver; controls: clarifier, squelch, switchable noise blanker, local/distance switch; S/RF meter; PA capability ...... \$349.95

#### FIELDMASTER

#### TR-40 Mobile Transceiver

40-channel (PLL synthesized) mobile transceiver; dual conversion receiver

#### **CITIZENS BAND HANDBOOK**

sensitivity 0.5  $\mu$ V at 10 dB S + N/N; selectivity -40 dB at ±9 kHz; RF output 4 W max.; digital dispersion; has ANL, noise blanker, variable squelch control, LED S/ RF meter, PA/CB switch, external speaker and PA jacks; 2<sup>1</sup>/<sub>8</sub>" H × 6" W × 8<sup>1</sup>/<sub>2</sub>" D ...... \$189.95

**Micro-Mini 40 Mobile Transceiver** 

40-channel (PLL synthesized) mobile transceiver; sensitivity 0.5  $\mu$ V at -10 dB



S + N/N; selectivity -40 dB at  $\pm$ 9 kHz; RF output 4 W max.; has variable squelch control, LED S/RF meter; LED channel selector, PA/CB switch, external speaker and PA jacks; 2" H × 4.4" W × 8" D. \$159.95

#### **TR-18P Mobile Transceiver**

23-channel coverage with phase-lockedloop synthesizer; RF power output 4 W; sensitivity 0.7  $\mu$ V at 10 dB S + N/N; selectivity -40 dB at ±8 kHz; image response -50 dB; dual-conversion receiver; spurious emissions -60 dB; has ANL, noise blanker, receiver fine tune, variable squelch, PA capability, S/RF meter, external speaker and PA output jacks; requires 1.8 A max. at 13.8 V d.c.; 2<sup>1</sup>/<sub>6</sub>" H × 6" W × 8<sup>1</sup>/<sub>2</sub>" D ......\$139.95

#### **Micro-Mini 23 Mobile Transceiver**

#### **CB 7000 Mobile Transceiver**

23-channel coverage with crystal synthesizer; RF power output 4 W; sensitivity 1  $\mu$ V at 10 dB S + N/N; has dual-conversion receiver, delta tune, ANL, PA capability, transmit indicator, S/RF meter, variable squelch, built-in speaker; requires 10.8-15.6 V d.c.; 27/16" H × 61/2" W × 91/2" D ..... \$99.95

FULCOMM

#### 16-8400 AM-FM/C8 Mobile Transceiver

Combines AM-FM radio and 40-channel (PLL synthesized) CB transceiver; receiver sensitivity 1  $\mu$ V at 10 dB S + N/N; adj. channel rejection -74 dB; audio output 2.5 W RMS per channel; RF output 4 W; max. modulation 100%; controls: squelch,

switchable ANL; S/RF meter; digital channel display; TX and RX indicators; CB stand-by; 11-14-V d.c. negative ground; chassis  $2^{4}$ 's" H  $\times$  7" W  $\times$  6" D . . . . . \$349.95

#### 15-8200 AM-FM/C8 Mobile Transceiver

Combines AM-FM radio and 23 channel (PLL synthesized) CB transceiver; dualconversion receiver sensitivity 1  $\mu$ V at 10 dB S + N/N; selectivity -40 dB at ±10 kHz; audio output 3.5 W at 10% dist.; RF output 4 W; max. modulation 100%; controls: delta tune, squelch; ANL; S/RF meter; 3" H × 7½" W × 8" D ...... \$329.95

#### 16-8200 AM-FM/C8 Mobile Transceiver

Combines AM-FM radio and 23-channel (PLL synthesized) CB transceiver; receiver sensitivity 1  $\mu$ V at 10 dB S + N/N; selectivity -40 dB at ±10 kHz; audio output 4 W RMS per channel; RF output 4 W; max. modulation 100%; controls: squelch, delta tune; ANL; S/RF meter; TX and RX indicators; CB monitor; antenna safety circuit; 13.8-V d.c. negative ground; 3" H  $\times$  7½" W  $\times$  8" D ..... \$239.95

#### 15-4035 Mobile Transceiver

40-channel (PLL synthesized) mobile transceiver; receiver sensitivity 0.7  $\mu$ V at 10 dB S + N/N; selectivity –6 dB at ±6 kHz, -50 dB at ±20 kHz; audio output 3 W; RF output 4 W; max. modulation 100%; controls: RF gain, squelch, switchable ANL, delta tune; TX and RX indicators; digital channel display; PA capability; external speaker jack; S/RF meter; 13.8-V d.c. positive or negative ground; 2" H × 6¼" W × 7¾" D ...... \$189.95

#### 15-2335 Mobile Transceiver

23-channel mobile transceiver; receiver sensitivity 0.7  $\mu$ V at 10 dB S + N/N; selectivity -6 dB at ±6 kHz, -50 dB at ±20 kHz; audio output 3 W; RF output 4 W; max. modulation 100%; frequency tolerance ±0.005%; controls: RF gain, squelch, switchable ANL; modulation indicator; antenna warning light; S/RF meter; PA capability; external speaker jack; 13.8-V d.c. positive or negative ground; 2" H × 6<sup>1</sup>/<sub>4</sub>" W × 7<sup>3</sup>/<sub>4</sub>" D ...... \$179.95

#### 15-2301 Mobile Transceiver

23-channel mobile transceiver; dual-conversion receiver sensitivity 0.7  $\mu$ V at 10 dB S + N/N; selectivity –6 dB at ±6 kHz; audio output 3 W; RF output 4 W; max. modulation 100%; controls: delta tune, squelch, switchable ANL; S/RF meter; modulation indicator; PA capability; external speaker jack; 13.8-V d.c. positive or negative ground; 2<sup>1</sup>/<sub>4</sub>" H × 6<sup>1</sup>/<sub>4</sub>" W × 7<sup>3</sup>/<sub>4</sub>" D . \$169.95

#### 15-4030 Mobile Transceiver

40-channel mobile transceiver; receiver sensitivity 0.7  $\mu$ V at 10 dB S + N/N; selectivity -6 dB at ±6 kHz, -50 dB at ±20 kHz; audio output 3 W; RF output 4 W; max. modulation 100%; frequency tolerance ±0.005%; controls: squelch, local/distance switch; S/RF meter; TX and RX indicators; PA capability; external speaker jack; 13.8-V d.c. positive or negative ground;  $2'' H \times 6^{1}/4'' W \times 7^{3}/4'' D \dots$  \$149.95

#### 15-2330 Mobile Transceiver

23-channel mobile transceiver; receiver sensitivity 0.7  $\mu$ V at 10 dB S + N/N; selectivity -6 dB at ±6 kHz, -50 dB at ±20 kHz; audio output 3 W; RF output 4 W; max. modulation 100%; frequency tolerance ±0.005%; controls: squelch; S/RF meter; TX indicator; PA capability; external speaker jack; 13.8-V d.c. positive or negative ground; 2" H × 6¼" W × 7¾" D ...... \$149.95

#### 15-2302 Mobile Transceiver

23-channel mobile transceiver; receiver sensitivity 0.7  $\mu$ V at 10 dB S + N/N; selectivity -6 dB at ±6 kHz, -50 dB at ±20 kHz; audio output 3 W; RF output 4 W; max. modulation 100%; frequency tolerance ±0.005%; controls: squelch; TX indicator; S/RF meter; PA capability; external speaker jack 13.8-V d.c. positive or negative ground; 2<sup>1</sup>/<sub>4</sub>" H × 6<sup>1</sup>/<sub>4</sub>" W × 7<sup>3</sup>/<sub>4</sub>" D. \$139.95

#### AM/SSB

#### 15-2303 Mobile Transceiver

23-channel mobile transceiver; dual-conversion receiver sensitivity 0.7  $\mu$ V at 10 dB S + N/N; selectivity -6 dB at ±3 kHz, -50 dB at ±10 kHz (AM), -6 dB at ±1.2 kHz, -50 dB at ±2.3 kHz (SSB); audio output 3 W; RF output 4 W (AM), 12 W (PEP); controls; clarifier, squelch, RF attentuator, switchable noise blanker; TX indicator; S/RF meter; PA capability; external speaker jack; quick-release thumbscrew mounting; 13.8-V d.c. positive or negative ground; 2<sup>1</sup>/<sub>4</sub>" H × 8" W × 9<sup>3</sup>/<sub>4</sub>" D... \$349.95

#### GEMTRONICS

#### **GTX-55 Mobile Transceiver**

#### GTX-4040 Mobile Transceiver

#### **GTX-44 Mobile Transceiver**

40-channel (PLL synthesized) mobile transceiver; dual-conversion receiver sensitivity 0.7  $\mu$ V at 10 dB S + N/N; image response -60 dB; spurious response -60 dB; audio output 3 W; RF output 4 W; max. modulation 100%; frequency tolerance  $\pm 0.005\%$ ; controls: delta tune ( $\pm$ 3 kHz), squelch, switchable ANL; S/RF meter; PA capability; external speaker jack; 13.8-V d.c. operation ...... \$169.95

#### AM/SSB

#### **GTX-77 Mobile Transceiver**

40-channel (PLL synthesized) mobile transceiver; dual-conversion receiver sensitivity 1  $\mu$ V at 10 dB S + N/N (AM), 0.3  $\mu$ V at 10 dB S + N/N (SSB); selectivity -6 dB at ±2 kHz (AM), -6 dB at ±6 kHz (SSB); adj. channel rejection -60 dB; image response -60 dB; spurious response -60 dB; audio output 3 W; RF output 4 W (AM), 12 W (PEP); max. modulation 100%; carrier suppression -40 dB; controls: clarifier (±800 Hz); squelch, tone; S/RF meter; SWR meter; ANL; noise blanker; PA capability; external speaker jack; 13.8-V d.c. operation ...... \$359.95

#### GENERAL ELECTRIC

#### 3-5821 Mobile Transceiver

40-channel (PLL synthesized) mobile transceiver; dual-conversion receiver sensitivity 1  $\mu$ V at 10 dB S + N/N; adj. channel rejection - 50 dB; image response -40 dB; spurious response -40 dB; audio output 2.2 W at 10% dist.; RF output 4 W; spurious emissions-60 dB; max. modulation 95%; frequency tolerance ±0.005%; controls: tone, squelch, RF gain, priority channel switch, switchable ANL and noise blanker, delta tune (±1.5 kHz), three-way PA switch; S/RF meter; modulation indicator; digital channel display; PA capability; PA and external speaker jacks; 13.8-V d.c., 1.2-A max. current drain; 2.37" H  $\times$  7.5" W  $\times$ 

#### 3-5819 Mobile Transceiver

40-channel (PLL synthesized) mobile transceiver; dual-conversion receiver sensitivity 1  $\mu$ V; adj. channel rejection -50 dB; image response -40 dB; spurious response -40 dB; audio output 2.2 W at 10% dist.; RF output 4 W; spurious emissions -60 dB; max. modulation 95%; frequency tolerance ±0.005%; controls: RF gain, squelch, three-way PA switch, switchable ANL and noise blanker, tone, delta tune (±1.5 kHz); S/RF/SWR meter; digital channel display; TX and antenna warning indicators; PA capability; PA and external speaker jacks; 13.8-V d.c., 1.2-A max. current drain; 2.5" H × 7.12" W × 8.5" 3-5812. Same as 3-5819 but without SWR meter, digital channel display, or RF gain; 2.25" H × 6.5" W × 8" D . . . . . . . . . \$174.95 3-5811. Same as 3-5812 but without delta tune and switchable ANL and noise blanker; 2.25" H  $\times$  6.5" W  $\times$  8.75" D . . . . . \$149.95

#### PORTABLES

#### 3-5975 Hand-Held Transceiver

Three-channel (crystal controlled) handheld transceiver; single-conversion receiver; RF output 1.2 W; frequency tolerance  $\pm 0.005\%$ ; controls: squelch; battery indicator; TX and RX indicator; frontpanel external power and earphone jacks; external antenna jack; 44-in telescoping antenna; supplied with channel 14 crystals; powered by eight "AA" cells (not included); 10" H  $\times 3^{1}/_{2}$ " W  $\times 2^{1}/_{8}$ " D... \$48.00

#### 3-5970 Hand-Held Transceiver

Two-channel (crystal controlled) handheld transceiver; controls: squelch; battery indicator; TX and RX indicators; frontpanel external power and earphone jacks; alert system for initiating calls; supplied with channel 14 crystals; 39-in telescoping antenna;  $8\sqrt[4]{4}$ "  $H \times 3\sqrt[6]{6}$ "  $W \times 1\sqrt[3]{4}$ " D... \$30.00

#### AM/SSB

#### 3-5825 Mobile Transceiver

40-channel (PLL synthesized) mobile transceiver; single-conversion receiver sensitivity 0.5 µV at 10 dB S + N/N (AM), 0.25 µV at 10 dB S + N/N (SSB); adj. channel rejection -50 dB; image response -35 dB; spurious response -40 dB; audio output 3.5 W at 10% dist.; RF output 4 W (AM), 12 W (PEP); carrier suppression -40 dB; max. modulation 95%; frequency tolerance ±0.005%; controls: squelch, RF gain, clarifier (±1350 Hz), tone, switchable ANL and noise blanker; S/RF meter; digital channel display; TX and antenna warning indicators; PA capability; PA and external speaker jacks; 13.8-V d.c., 1.2-A max. current drain: 21/2" H × 71/2" W × 105/s" D . . . . . 

#### HANDIC

#### 240 AM-FM/C8 Mobile Transceiver

Combines AM-FM receiver and 40-channel (PLL synthesized) CB transceiver; dual-conversion receiver sensitivity 0.5  $\mu$ V at 10 dB S  $\pm$  N/N; selectivity -60 dB at  $\pm$ 10 kHz; audio output 3.5 W at 10% dist.; RF output 4 W; max. modulation 80%; frequency tolerance  $\pm$ 0.005%; controls: squelch, delta tune ( $\pm$ 1 kHz); S/RF meter; TX, RX, and stand-by indicators; digital channel display; 13.8-V d.c., 1.8-A max. current drain; 2" H  $\times$  7" W  $\times$  7% " D...... \$259.95

#### **199 Mobile Transceiver**

40-channel (PLL synthesized) mobile transceiver; dual-conversion receiver sensitivity 0.5  $\mu$ V at 10 dB S+ N/N; selectivity -60 dB at ±10 kHz; audio output 3.5 W at 10% dist.; RF output 4 W; max. modulation 80%; frequency tolerance ±0.005%; controls: squelch, switchable ANL, delta tune (±1 kHz); external speaker jack; controls on microphone; 13.8-V d.c., 1.6-A max. current drain; 6" H × 2" W × 8" D. \$239.95

#### 230 Mobile Transceiver

40-channel (PLL synthesized) mobile transceiver; dual-conversion receiver sensitivity 0.6  $\mu$ V at 10 dB S + N/N; selectivity -60 dB at ±10 kHz; audio output 3.5 W at 10% dist.; RF output 4 W; max. modulation 80%; frequency tolerance ±0.005%; controls: squelch, delta tune (±1 kHz), RF gain, tone, switchable ANL and noise blanker; S/RF meter; TX and RX indicators; digital channel display; external speaker jack; PA capability; 13.8-V d.c., 1.6-A max. current drain; 2" H × 6½" W × 7¼" D ......\$199.95

#### PORTABLES

#### Hand-Held Transceivers

Four models available; battery-operated (10 nickel-cadmium cells); may be powered by Power Pack Sleeve for use as base; crystal controlled; ANL; squelch; external power supply, battery charger, earphone, and external speaker jacks.

#### HY-GAIN

#### 2703 Mobile Transceiver

40-channel (PLL synthesized) mobile transceiver; dual-conversion receiver sensitivity 0.5  $\mu$ V at 10 dB S + N/N; selectivity -6 dB at ±6 kHz; adj. channel rejection -50 dB; image response -35 dB; spurious response -40 dB; audio output 3 W at 10% dist.; RF output 4 W; max. modulation 100%; frequency tolerance ±0.001%; controls: RF gain, squelch, switchable ANL and noise blanker; S/RF/ SWR meter; digital channel display; PA capability; TX and RX indicators; external speaker jack; 13.8-V d.c. positive or negative ground; 2¼4" H × 7½6" W × 9½6" D..... \$249.95

#### 2716 Mobile Transceiver

40-channel (PLL synthesized) mobile transceiver; dual-conversion receiver sensitivity 0.5  $\mu$ V at 10 dB S + N/N; selectivity -6 dB at ±6 kHz; adj. channel rejection -50 dB; image response -35 dB; spurious response -40 dB; audio output

**CITIZENS BAND HANOBOOK** 

#### 2679A Remote-Mount Transceiver

40-channel (PLL synthesized) remotemount mobile transceiver; dual-conver-



sion receiver sensitivity 0.5  $\mu$ V at 10 dB S + N/N; selectivity -6 dB at ±6 kHz; adj. channel rejection -50 dB; image response -35 dB; spurious response -40 dB; audio output 3 W at 10% dist.; RF output 4 W; max. modulation 100%; frequency tolerance ±0.001%; controls; on/off/volume, PTT, channel selector, squelch, digital channel display, TX indicator, and microphone/speaker element on microphone body; external speaker and AM-FM muting jacks; 13.8-V d.c. positive or negative ground; 2½<sup>o</sup> H × 8<sup>o</sup> W × 8<sup>3</sup>/4<sup>o</sup> D ... \$239.95

#### 2702 Mobile Transceiver

40-channel (PLL synthesized) mobile transceiver: dual-conversion receiver sensitivity 0.5  $\mu$ V at 10 dB S + N/N; selectivity -6 dB at ±6 kHz; adj. channel rejection -50 dB; image response -35 dB; spurious response -40 dB; audio output 3 W at 10% dist.; RF output 4 W; max. modulation 100%; frequency tolerance ±0.001%; controls: switchable ANL, squelch, RF gain; S/RF meter; PA capability; digital channel display; external speaker jack; 13.8-V d.c. positive or negative ground; 21/4" H × 63/4" W × 91/6" D..... \$199.95

#### 2710 "Hide & Speak" Transceiver

40-channel (PLL synthesized) remotemount mobile transceiver; dual-conversion receiver sensitivity 0.5  $\mu$ V at 10 dB S + N/N: selectivity -6 dB at ±6 kHz; adj. channel rejection -50 dB; image response -35 dB; spurious response -40 dB; audio output 3 W at 10% dist.; RF output 4 W; max. modulation 100%; frequency tolerance ±0.001%; controls: PTT, channel selector, squelch, on/off/volume, TX indicator, and microphone/speaker element on microphone body; ANL; external speaker and AM-FM muting jacks; 13.8-V d.c. positive or negative ground; 2½" H × 8" W × 8¾" D ..... \$199.95

#### 2701 Mobile Transceiver

40-channel (PLL synthesized) mobile transceiver; dual-conversion receiver sensitivity 0.5  $\mu$ V at 10 dB S + N/N; selectivity -6 dB at ±6 kHz; adj. channel rejection -50 dB; image response -35 dB; spurious response -40 dB; audio output 3 W at 10% dist.; RF output 4 W; max. modulation 100%; frequency tolerance ±0.001%; controls: squelch; S/RF meter; ANL; external speaker jack; 13.8-V d.c. positive or negative ground; 2½" H × 6¾" W × 9⅓" D.....\$139.95

#### 2680A Mobile Transceiver

40-channel (PLL synthesized) mobile transceiver; dual-conversion receiver sensitivity 0.5  $\mu$ V at 10 dB S + N/N; selectivity -6 dB at ±6 kHz; adj. channel rejection -50 dB; image response -35 dB; spurious response -40 dB; audio output 3 W at 10% dist.; RF output 4 W; max. modulation 100%; frequency tolerance ±0.001%; controls: squelch; ANL; external speaker jack; 13.8-V d.c.; 2½," H × 6¾," W × 9½° D.....\$129.95

#### 437 Base Console

Base console for mobile CB transceivers; provides 13.8-V d.c., 1.5 A; front-panel power switch and pilot light; short circuit and overload protection; for use with Hy-Gain Models 2680A, 2701, and 2702; 115-V a.c.;  $6\frac{3}{8}$ " H × 11 $\frac{1}{2}$ " W × 10" D..... \$59.95

#### PORTABLES

#### 1292 Hand-Held Transceiver

Six-channel (crystal controlled) handheld transceiver; single-conversion receiver sensitivity 1  $\mu$ V at 10 dB S + N/N; selectivity -40 dB at ±10 kHz; image response -10 dB; audio output 2.3 W at 10% dist.; RF output 4 W; max. modulation 100%; frequency stability ±0.001%; controls: squelch, internal/external microphone/speaker switch: S/RF/battery meter; ANL; external microphone/speaker, battery charger, external antenna, and earphone jacks; 11-section 57-in telescopic antenna; supplied with carrying sling and crystals for channel 11 only; 12-V d.c.; 10<sup>1</sup>/<sub>2</sub>" H × 3" W × 3<sup>1</sup>/<sub>2</sub>" D......

\$109.95 **1291.** Similar to 1292 but three-channel: audio output 0.8 W at 10% dist.; RF output 1 W .....\$79.95

#### AM/SSB

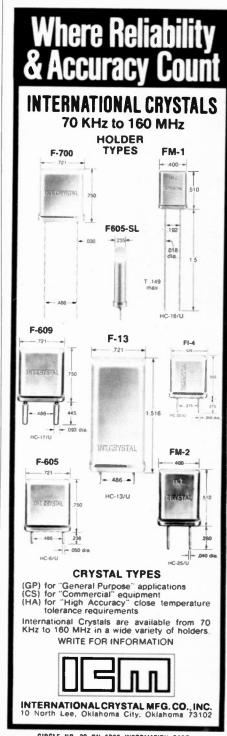
#### 2705 Mobile Transceiver

40-channel (PLL synthesized) mobile transceiver; dual-conversion receiver sensitivity 1  $\mu$ V at 10 dB S + N/N (AM), 0.25  $\mu$ V at 10 dB S + N/N (SSB); selectivity -6 dB at ±6 kHz (AM), -6 dB at ±2.4 kHz (SSB); adj. channel rejection -50 dB; image response -35 dB; spurious response -40 dB; audio output 3 W at 10% dist.; RF output 4 W (AM), 12 W (PEP); max. modulation 100%; frequency tolerance ±0.001%; carrier suppression -40 dB; controls: squelch, RF gain, clarifier ( $\pm 600$  Hz), RF gain, switchable noise blanker; S/RF meter digital channel display; PA capability; external speaker jack; ANL; 13.8-V d.c. positive or negative ground;  $29_4$ " H  $\times 81_2$ " W  $\times 111_2$ " D . \$369.95

#### J.I.L.

#### 860CB CB/AM-FM Stereo/8-Track

Combines 40-channel CB coverage with AM-FM stereo receiver, and 8-track stereo cartridge player; CB function controls on mike include channel selector, LED channel readout, RF gain, PTT switch; front-



53

CIRCLE NO. 30 ON FREE INFORMATION CARD

panel controls for squelch, standby monitor, RX & TX indicator lights; receiver has selector switch, manual tuning, local/ distant switch, stereo indicator light. antenna trimmer; cartridge player has dialin-door cartridge slot, channel indicator lights, manual track selector, volume with bass boost, balance & tone controls;  $2'' H \times 7'' W \times 7'' D \dots $359.95$ **615CB.** Similar to 860CB but includes stereo cassette player with eject/fastforward button, tape play indicator in place of 8-track player;  $2'' H \times 7'/_2'' W \times$  $7'' D \dots $369.95$ 

#### E. F. JOHNSON

#### Messenger 4170 Mobile Transceiver



LED S/RF meter ...... \$199.95

#### Messenger 4140 Mobile Transceiver

40-channel (PLL synthesized) mobile transceiver; receiver sensitivity 0.5  $\mu$ V at 10 dB S + N/N; selectivity -6 dB at ±6 kHz, -60 dB at ±30 kHz; audio output 3 W; RF output 4 W; max. modulation 100%; frequency tolerance ±0.005%; controls: squelch, switchable ANL; S/RF meter; digital channel display with dimmer control; PA capability; external speaker jack; 13.8-V d.c. positive or negative ground; 2" H × 6.2" W × 8.9" D.........\$149.95 **Messenger 4145.** Same as 4140 but with LED S/RF meter.....\$149.95

#### **Messenger 4120 Mobile Transceiver**

40-channel (PLL synthesized) mobile transceiver; receiver sensitivity 0.5  $\mu$ V at 10 dB S + N/N; selectivity -6 dB at ±6 kHz, -60 dB at ±30 kHz; audio output 3 W; RF output 4 W; max. modulation 100%; frequency tolerance ±0.005%; controls: squelch; digital channel display; external speaker jack; 13.8-V d.c. positive or negative ground; 2" H × 6.2" W × 8.9" D . \$99.95

#### PORTABLES

**Messenger 92 Hand-Held Transceiver** 

Five-channel (crystal controlled) hand-

held transceiver; RF output 1.7 W; controls: squelch; LED battery indicator; flexible compact antenna; external antenna and speaker jacks; metal chassis and case ......\$169.95

#### AM/SSB

#### Viking 4740 Mobile Transceiver

#### KALIMAR

#### K-740 Mobile Transceiver

40-channels with PLL; dual-conversion receiver; sensitivity 0.7  $\mu$ V at 10 dB S + N/N; -55 dB adj. channel rejection; delta tune ±1 kHz; 3-W audio output; spurious emissions 70 dB; 3.6 W RF output; ±0.002% frequency tolerance, 85% modulation; PA capability; switchable ANL; squelch control; external speaker jack; S/RF meter; RF gain control; digital channel indicator; 13.8-V d.c. operation; 27/6" H × 67/2" W × 97/2" D ..... \$239.95

#### K-747 Mobile Transceiver

23-channels with PLL; dual-conversion receiver; sensitivity 1  $\mu$ V at 10 dB S + N/N; 3.5-W audio output; 4-W RF output; ANL; squelch control; S/RF meter; delta tuning; comes with mike, mike hanger, mobile mounting bracket; 13.8-V d.c. operation; 27/16" H × 6 1/2" W × 9 1/2" D . . . . . \$169.95 **K-727.** Similar to K-747 except does not have delta tune . . . . . \$149.95

#### KRACO

#### 4090 AM-FM/8-Track/CB Transceiver

Combines AM-FM radio, 8-track tape player, and 40-channel (PLL synthesized) mobile transceiver; dual-conversion receiver sensitivity  $0.5 \ \mu$ V at 10 dB S + N/N; adj. channel rejection -90 dB; image response -70 dB; spurious response -65 dB; audio output 4 W at 10% dist.; RF output 4 W; max. modulation 75%; frequency tolerance ±0.005%; controls: squelch, fine tune (±2 kHz), switchable noise blanker, stand-by switch; digital channel display on microphone; external speaker jack; 13.8-V d.c. positive ground, 1.7-A max. current drain; 27/8" H × 71/4" W × 6" D...... \$444.95

#### 4088 AM-FM/CB Transceiver

Combines AM-FM radio and 40-channel

#### 4070 AM-FM/CB Transceiver

#### 4005 Mobile Transceiver

40-channel (PLL synthesized) mobile transceiver; dual-conversion receiver sensitivity 1  $\mu$ V at 10 dB S + N/N; adj. channel rejection -100 dB; image response -95 dB; spurious response -65 dB; audio output 4 W at 10% dist.; RF output 4 W; max. modulation 90%; frequency tolerance ±0.005%; controls: squelch, fine tune (±1 kHz), switchable ANL and noise blanker, RF gain; TX and RX indicators; S/RF meter; PA capability; external speaker jack; 13.8-V d.c. positive or negative ground, 1.5-A max. current drain; 2½3" H × 7" W × 8½" D ..... \$219.95

#### 4004 Mobile Transceiver

40-channel (PLL synthesized) mobile transceiver; dual-conversion receiver sensitivity 2.5  $\mu$ V at 10 dB S + N/N; adj. channel rejection -70 dB; image response -70 dB; spurious response -65 dB; audio output 2.5 W at 10% dist.; RF output 4 W; max. modulation 70%; frequency tolerance  $\pm 0.005\%$ ; controls: squelch, delta tune ( $\pm$ 1 kHz), RF gain, switchable ANL; digital channel display; S/RF meter; TX and RX indicators; PA capability; external speaker jack; 13.8-V d.c. positive ground; 1.5-A max. current drain; 21/8" H × 61/2" W × 81/2" D ......\$219.95

#### 4030 Mobile Transceiver

40-channel (PLL synthesized) mobile transceiver; dual-conversion receiver sensitivity 1  $\mu$ V at 10 dB S + N/N; adj. channel rejection -70 dB; image response -80 dB; spurious response -65 dB; audio output 4 W at 10% dist.; RF output 4 W; max. modulation 90%; frequency tolerance ±0.005%; controls: squelch, delta tune, switchable ANL and noise blanker, RF gain; S/RF meter; PA capability; external speaker jack; 13.8-V d.c. positive or

#### CITIZENS BAND HANOBOOK

54



CIRCLE NO. 4 ON FREE INFORMATION CARO

negative ground, 1.5-A max. current drain;  $2\frac{1}{2}$ " H × 7 $\frac{1}{6}$ " W × 9 $\frac{1}{6}$ " D . . . \$219.95

#### 4020 Mobile Transceiver

40-channel (PLL synthesized) mobile transceiver; dual-conversion receiver sensitivity 1  $\mu$ V at 10 dB S + N/N; adj. channel rejection -75 dB; image response -80 dB; spurious response -65 dB; audio output 4 W at 10% dist.; RF output 4 W; max. modulation 90%; frequency tolerance ±0.005%; controls: delta tune, squelch, switchable ANL; S/RF meter; PA capability; external speaker jack; 13.8-V d.c. positive or negative ground, 1.5-A max. current drain; 2<sup>1</sup>/<sub>4</sub>" H × 6<sup>1</sup>/<sub>2</sub>" W × 8<sup>3</sup>/<sub>6</sub>" D .......\$179.95

#### 4010 Mobile Transceiver

40-channel (PLL synthesized) mobile transceiver: dual-conversion receiver sensitivity 1  $\mu$ V at 10 dB S + N/N; adj. channel rejection -75 dB; image response -80 dB; spurious response -65 dB; audio output 4 W at 10% dist., RF output 4 W; max. modulation 90%; frequency tolerance ±0.005%; controls: squelch; S/RF meter; ANL; external speaker jack; 13.8-V d.c. positive or negative ground, 1.5-A max. current drain; 2<sup>1</sup>/<sub>4</sub>" H × 6<sup>7</sup>/<sub>8</sub>" W × 8<sup>3</sup>/<sub>4</sub>" D.

#### KRIS

#### **XL-40 Mobile Transceiver**

40-channel (PLL synthesized) mobile transceiver: dual-conversion receiver sensitivity 0.5 µV at 10 dB S + N/N; selectivity -6 dB at ±5 kHz; adj. channel rejection -60 dB; image response -25 dB; spurious response -50 dB; audio output 3 W at 10% dist.; RF output 4 W; spurious emissions-60 dB; max. modulation 100%; frequency tolerance ±0.005%; controls: squelch, two-position speaker switch, switchable ANL; PA capability; external speaker jack; S/RF meter; S-meter jack; TX indicator; 13.8-V d.c., max. current drain 2 A; 2.3" H × 6.5" W × 8.4" D. \$179.95 XL-45. Similar to XL-40 but with switchable noise blanker; RF gain; microphone gain; TK BK switch; digital channel display ..... \$299.95 XL-50. Similar to XL-45 but with image response of -45 dB; spurious response -55 dB; separate S, RF, and modulation meters; tone control; LED dimmer switch; delta tune; TX/RX indicator; max. current drain 2.5 A; 3" H × 8.9" W × 9.5" D . \$259.95

#### LAFAYETTE

#### HB-940 40-Ch Mobile Transceiver

40-channel coverage; digital synthesizer; 4-W RF output; 90% AM modulation; sensitivity 0.7  $\mu$ V at 10 dB S + N/N; selectivity, -45 dB down at ±10 kHz; spurious response -50 dB; audio output 3 W into 8 ohms; LED digital channel readout; switchable noise blanker & ANL; SWR/Cal control; RF gain control; delta fine tuning; switchable CB/PA modes; variable 

#### PORTABLES

#### Dyna-Com 23 CB Portable Radio

#### Dyna-Com 12A CB Portable Radio

Hand-held, 12-channel crystal-controlled portable with provision for optional external mike/speaker; operates on selfcontained battery pack with provision for external 12-volt d.c. battery source, battery eliminator/charger for operation on 117volt a.c. available as optional extra; combination battery/RF/S meter; variable squelch and volume controls; range-boost circuitry; pi-network antenna output; PA switch; superhet receiver with 0.7  $\mu$ V sensitivity at 10 dB S + N/N; includes transmit/receive crystals for channel 10, telescoping whip antenna ......... \$109.95

#### Dyna-Com 3b

#### AM/SSB

#### Telsat SSB-120 Transceiver

40-channel coverage (PLL synthesized); dual-conversion AM receiver sensitivity 1  $\mu$ V for 10 dB S + N/N, single-conversion SSB receiver sensitivity 0.25  $\mu$ V for 10 dB S + N/N; audio output 3 W at 10% dist.; spurious response -60 dB; adjacent channel rejection -70 dB; image rejection 50 dB down; RF output 4 W (AM), 12 W PEP (SSB); clarifier range ±600 Hz; selectivity 6 kHz at 6 dB down (AM), 2 kHz at 6 dB down (SSB); 100% max. modulation; PA



capability; switchable noise blanker; controls: squelch; external speaker jack; RF gain; S/RF meter; SWR meter; fine tune control; tone/lo switch; CB/PA switch 13.8-V d.c. positive or negative ground;  $2 \frac{1}{2}$ " H ×  $7 \frac{3}{4}$ " W ×  $9 \frac{1}{2}$ " D; 99-33631 W ..... \$249.95 **Telsat SSB-80.** Similar to SSB-120 except SSB receiver sensitivity 0.3  $\mu$ V; clarifier range ±800 Hz; has no PA facilities; ANL built-in; no RF gain control; 3" H ×  $8\frac{3}{4}$ " W ×  $10\frac{1}{2}$ " D, 99-33607 W ...... \$199.95

#### LAKE

#### 5000 AM-FM Stereo/CB Transceiver

#### 750 Mobile Transceiver

40-channel (PLL synthesized) coverage; receiver sensitivity 0.5  $\mu$ V for 10 dB S + N/N; selectivity -50 dB at 10 kHz; image rejection 70 dB; 3 W audio output into 8 ohms; RF power output 4 W; max. modulation 100%; harmonic suppression 66 dB; digital LED channel display; S/RF meter; noise blanker switch; CB/PA switch; TX and RX LED indicators; squelch control; delta tune; SWR warning indicator; detachable mike with locking ring; underdash mounting bracket; 13.8-V d.c. positive or negative ground ...... \$159.95

#### **B50 Mobile Transceiver**

#### 650 Mobile Transceiver

40-channel (PLL synthesized) coverage; receiver sensitivity 1  $\mu$ V; selectivity -60 dB; image rejection 50 dB; audio output 3 W into 8 ohms; RF power output 4 W; 100% max. modulation; LED channel display; S/RF meter; PA capability; TX LED indicator; squelch control; detachable mike; 13.8-V d.c. positive or negative ground;  $1^{7}/_{8}$ " H  $\times$  6<sup>5</sup>/<sub>8</sub>" W  $\times$  9" D . . \$139.95

#### MEDALLION

#### 63-030 CB/AM-FM Stereo Radio

#### 63-240 CB/AM-FM Stereo Radio

Combines 40-channel CB coverage with AM-FM stereo radio; in-dash mounting; PLL synthesizer; dual-conversion receiver; spurious response -60 dB; 4 W audio output at 10% dist.; sensitivity 0.7  $\mu$ V at 10 dB S + N/N; selectivity -45 dB at  $\pm$ 10 kHz; max. modulation 100%; AGC; variable squelch: S/RF meter; local/distance, tone & fader controls; LED channel indicator; 13.8-V d.c. negative ground;  $2^3/_4$ " H  $\times$  7 $/_8$ " W  $\times$  6 $/_8$ " D ..... \$299.90

#### MIDLAND

#### 77-899 AM-FM/CB Mobile Transceiver

Combines AM-FM receiver and 40-channel (PLL synthesized) CB mobile transceiver; dual-conversion receiver sensitivity 0.7  $\mu$ V at 10 dB S + N/N; RF output 4 W; controls: pushbutton channel selector, volume, and squelch on microphone; ANL; digital channel display; external speaker jack; AM-FM section mounts in dash; CB section mounts on firewall or in trunk; 13.8-V d.c. negative ground ...... \$359.95

#### 77-955 Mobile Transceiver

40-channel (PLL synthesized) mobile three-component modular transceiver;



dual-conversion receiver sensitivity  $0.7 \,\mu V$  at 10 dB S + N/N; RF output 4 W; controls: on/off, channel selector, PA/CB/Ext CB on control head; PTT, volume, and squelch on microphone; S/RF meter; TX

#### 77-861 Mobile Transceiver

40-channel (PLL synthesized) mobile transceiver; dual-conversion receiver sensitivity 0.7 µV at 10 dB S + N/N; selectivity -45 dB at ±10 kHz; spurious response-40 dB; audio output 3 W; RF output 4 W; spurious emissions -60 dB; max. modulation 95%; controls: up/down channel selectors on microphone and transceiver, squelch, RF gain, switchable ANL and noise blanker, hi-filter switch; digital channel display with dimmer control; S/RF meter; PA capability; PA and external speaker jacks; supplied with dynamic microphone, mounting bracket and hardware, d.c. power cable, owner's manual and FCC forms; 13.8-V d.c. positive or negative ground;  $2^{1}/_{4}$ " H  $\times$  7" W  $\times$   $8^{1}/_{4}$ " D 

#### 77-883 Mobile Transceiver

40-channel (PLL synthesized) mobile transceiver; dual-conversion receiver sensitivity 0.7  $\mu$ V at 10 dB S + N/N; RF output 4 W; controls: auxiliary volume control on microphone; squelch, tone, delta tune (±1 kHz), switchable ANL and noise blanker; S/RF/SWR meter; TX and antenna warning indicators: PA capability; PA and external speaker jacks; supplied with microphone, mounting bracket, and hardware; 13.8-V d.c. positive or negative ground;  $2^{1}/_{2}$ " H ×  $6^{7}/_{8}$ " W ×  $8^{1}/_{2}$ " D . \$229.95

#### 77-861 Mobile/Portable Transceiver

40-channel (PLL synthesized) mobile/ portable transceiver; dual-conversion receiver sensitivity 0.7  $\mu$ V at 10 dB S + N/N; RF output 4 W (mobile), switchable 3.1/ 1.5 W (portable); controls: squelch. hi/lo power switch, "Check-Lite" button: S/ RF/battery meter; speaker in microphone; ANL; telescoping antenna; external speaker, antenna, and power jacks; supplied with carrying case, shoulder strap and pad, microphone/speaker, antenna, mounting bracket and hardware. d.c. power cord, manual, and FCC forms; 13.8-V d.c. positive or negative ground or battery operation: 31/4" H × 45/8" W × 75/8" D overall; 3.25 lbs ..... \$207.95

#### 77-825 Mobile Transceiver

#### 77-830 Mobile Transceiver

40-channel (PLL synthesized) compact mobile transceiver; dual-conversion receiver sensitivity 0.7  $\mu$ V at 10 dB S + N/N; RF output 4 W; controls: squelch, hi-filter switch; S/RF meter; TX indicator; ANL; external speaker jack; top-view control panel; PA capability; 13.8-V d.c. positive or negative ground;  $2'' H \times 5 \frac{1}{8}'' W \times 9'' D$ \$149.95

PORTABLES

#### 13-796 Hand-Held Transceiver

#### 13-779 Hand-Held Transceiver

6-channel (crystal controlled) hand-held transceiver: single-conversion receiver sensitivity 1  $\mu$ V at 10 dB S + N/N; RF output 4/2 W; max. modulation 100%: controls: squelch, hi/lo power, internal/external speaker/microphone; battery meter; ANL; 57-in 11-section telescoping removable antenna; external antenna, speaker/ microphone, speaker/earphone, a.c. adapter, and battery charger jacks; supplied with carrying case, shoulder strap, antenna case, and crystals for channel 11; 12-V d.c.; 91/16" H  $\times$  31/4" W  $\times$  11/8" D...... \$139.95

#### 13-785 Hand-Held Transceiver

#### AM/SSB

#### 79-893 Mobile Transceiver

40-channel (PLL synthesized) mobile transceiver; RF output 4 W (AM), 12 W (PEP): controls: microphone gain, squelch, RF gain, clarifier, tone, switchable noise blanker; S/RF meter; PA capability; supplied with microphone, d.c. power cord, mounting bracket, and hardware: 12-V d.c. positive or negative ground ... \$369.95

#### 79-892 Mobile Transceiver

40-channel mobile transceiver; RF output 4 W (AM). 12 W (PEP); controls; clarifier on microphone. RF gain, squelch, tone, switchable noise blanker; S/RF meter; PA capability; supplied with microphone. d.c. power cord, mounting bracket, and hardware; 12-V d.c. positive or negative ground ...... \$339.95

#### MOTOROLA

All four of the company's 40-channel under-dash models feature digital phaselock-loop synthesizer; dual-gate FET front end; plug-in power mike with builtin amplifier; top-fire speaker; illuminated S/RF meter; external PA and speaker capability; ANL; AGC.

**4020.** In addition to standard features has both "extender" noise blanker which re-



jects ignition noise in receiver and LED digital channel readout with dimmer ...... \$249.95 **4010.** Similar to 4020 but without "extendder" but with LED readout with dimmer. \$219.95

4005. Similar to 4020 but without L	_ED dig-
ital readout	\$219.95
4000. Basic unit	\$189.95

#### PACE

#### 8340 AM-FM/CB Mobile Transceiver

Combines AM-FM radio and 40-channel (PLL synthesized) mobile transceiver; dual-conversion receiver sensitivity  $0.5 \,\mu$ V at 10 dB S + N/N; adj. channel rejection -60 dB; RF output 4 W; max. modulation 100%; frequency tolerance  $\pm 0.005\%$ ; controls: squelch, stand-by switch; LED S/RF meter; digital channel display; TX and stand-by indicators; ANL; PA capability; external speaker jack; 13.8-V d.c.;  $2^3/a^r$  H  $\times 7^3/a^r$  W  $\times 7^3/a^r$  D ..... \$289.95

#### 8047 Mobile Transceiver

40-channel (PLL synthesized) mobile transceiver; dual-conversion receiver sensitivity 0.5  $\mu$ V at 10 dB S + N/N; selectivity -6 dB at ±5.5 kHz; adj. channel rejection -55 dB; image response -50 dB; audio output 3 W; RF output 4 W; spurious emissions -60 dB; max. modulation 100%; frequency tolerance ±0.005%; controls: Scan Alert controls (monitors channels 9, 19, and one of your choice), channel 9 switch, dual squelch, RF gain, delta tune (±2 kHz), switchable ANL and noise blanker; S/RF meter; Scan Alert and TX/antenna warning indicators; digital channel display; external speaker jack; PA capability; 13.8-V d.c. positive or negative ground;  $1\frac{7}{6"} H \times 6\frac{5}{6"} W \times 9" D \dots$ \$259.95

#### **CB 145C Mobile Transceiver**

Combines National Weather Service receiver and 40-channel (PLL synthesized) mobile transceiver; dual-conversion receiver sensitivity  $0.5 \ \mu$ V at 10 dB S + N/N; adj. channel rejection -60 dB; audio output 3 W; RF output 4 W; max. modulation 100%; frequency tolerance ±0.005%; controls: RF gain, squelch, delta tune (±2 kHz), switchable noise blanker; S/RF meter; TX, RX, and mode indicators; PA capability; external speaker jack; 13.8-V d.c.;  $2V_4$ " H ×  $7V_2$ " W × 10" D..... \$249.95

#### 8046 Mobile Transceiver

40-channel (PLL synthesized) mobile transceiver; dual-conversion receiver sensitivity  $0.5 \mu$ V at 10 dB S + N/N; adj. channel rejection -55 dB; image response -50 dB; audio output 3 W; RF output 4 W; spurious emissions -60 dB; max. modulation 100%; frequency tolerance ±0.005%; controls: squelch, RF gain, delta tune (±2 kHz), switchable ANL and noise blanker; S/RF meter; RX and TX/antenna warning indicators; digital channel display; PA capability; external speaker jack; 13.8-V

## **Aircommand 40-channel CB.**

From the people who bring you Marantz—the world's finest stereo systems comes the Aircommand CB-640—the finest in 40-channel CB. With Aircommand you get over 25 years experience in outstanding 2-way communications products. Full 6 Watts of audio power. Provides plenty of punch so your speaker cuts through freeway noise

cuts through freeway noise. Dual-conversion superheterodyne receiver with dual-cascaded ceramic filters. Together, both features provide the most complete rejection of unwanted signals, assuring you unsurpassed selectivity and sensitivity. 4 big Watts of RF power. Aircommand delivers the maximum power legally allowable to let you belt out the big sound. 100% modulation capability. Even when you talk softly into the mike, your message cuts through loud and clear, thanks to one of the most advanced mike preamp and compressor designs in CB today. With Aircommand, you don't have to spend an extra \$30 to \$40 on a "power mike." You can't buy better modulation than Aircommand. Specially tailored frequency response.

**LED 40-channel selection display.** Easy-to-read, night or day. **8-LED (light emitting diode) meter display.** Provides an easy-to-read display of SWR (standing wave ratio), modulation, and incoming or outgoing signal strength instantly, accurately.

Special emergency Channel 9 scan with exclusive Aircommand "beep" alert. No matter what channel you're on, a special Aircommand CB-640 circuit continuously and silently monitors Emergency Channel 9. When someone starts transmitting on Channel 9, a unique "beep" alerts you, so you can tune yourself in and give assistance. Public address capability. The versatile Aircommand CB-640 public address package lets you (1.) Talk into the CB mike and out an exterior public address speaker. (2.) Attach a tape recorder to the auxiliary jack on the

**CITIZENS BAND HANDBOOK** 

d.c. positive or negative ground; \$229.95

#### **8015 Mobile Transceiver**

40-channel (PLL synthesized) mobile transceiver; dual-conversion receiver sensitivity 0.5  $\mu$ V at 10 dB S + N/N; selectivity -6 dB at ±5.5 kHz; adj. channel rejection -50 dB; image response -50 dB; audio output 5 W; RF output 4 W; spurious emissions -65 dB; max. modulation 100%; controls: squelch, RF gain, delta tune (±1 kHz), switchable ANL; S meter; digital channel display; PA capability; external speaker jack; TX indicator; 13.8-V d.c. positive or negative ground; 2¼" H × 7" W × 10" D...... \$209.95

#### C8 2300C Mobile Transceiver

#### 8041 Mobile Transceiver

40-channel (PLL synthesized) mobile transceiver; dual-conversion receiver sensitivity  $0.5 \mu$ V at 10 dB S + N/N; adj. channel rejection -55 dB; image response -50 dB; audio output 3 W; RF output 4 W;

spurious emissions -60 dB; max. modulation 100%; frequency tolerance ±0.005%; controls: squelch, RF gain, delta tune (±2 kHz), switchable ANL; S/RF meter; RX and TX/antenna warning indicators; PA capability; external speaker jack; 13.8-V d.c. positive or negative ground; ..... \$199.95

#### **CB 166C Mobile Transceiver**

40-channel (PLL synthesized) mobile transceiver; dual-conversion receiver sensitivity  $0.5 \,\mu$ V at 10 dB S + N/N; adj. channel rejection -50 dB; audio output 4 W; RF output 4 W; max. modulation 100%; frequency tolerance  $\pm 0.005\%$ ; controls: squelch, switchable ANL and noise blanker; S/RF meter; TX and RX indicators; PA capability; external speaker jack; 13.8-V d.c.;  $17_{8}$ " H  $\times 6\%_{8}$ " W  $\times 8$ " D ...... \$189.95

#### 8025 Mobile Transceiver

#### **8010 Mobile Transceiver**

#### 8008 Mobile Transceiver

40-channel (PLL synthesized) mobile transceiver; dual-conversion receiver sensitivity  $0.5 \mu$ V at 10 dB S + N/N; adj. channel rejection -50 dB; image response -50 dB; audio output 4 W; RF output 4 W; spurious emissions -60 dB; max. modulation 100%; controls: squelch; S/RF meter; PA capability; external speaker jack; 13.8-V d.c. pos./neg. gnd.......\$139.95

#### PORTABLES

#### **CB 155 Hand-Held Transceiver**

Six-channel (crystal controlled) handheld transceiver; receiver sensitivity 0.5  $\mu$ V; RF output 4 W; max. modulation 100%; controls: squelch, hi/lo input power switch (1 or 5 W), power/charge switch; S/RF/ battery meter; telescoping antenna; re-



CB-640 rear panel, and boom your tape out through the same external speaker. (3.) Mix your voice from the CB microphone with the program material on the tape recorder. Both voice and tape sound at the same time through the external speaker. (4.) Beam your received signal through the external speaker.

**Built-in standing wave ratio circuitry.** Measures the efficiency of the antenna system for optimum performance.

Other outstanding features include: Delta fine tuning control, digital synthesizer with phase-locked loop,

automatic noise limiting switch, noise blanking switch, squelch control, RF gain control.

Also available: Aircommand CB-140; Aircommand CB-340. All 3 units bring you state-of-art design, flawless craftsmanship and day-in, day-out reliability. Try them out now at your Superscope Aircommand dealer.





© 1977 Superscope, Inc., 20525 Nordhoff St., Chatsworth, CA 91311, Prices and models subject to change without notice.

mote microphone, speaker, PA speaker, adapter/charger, earphone, and external antenna jacks; PA capability; 12-V d.c. (battery or adapter); supplied with Texon carrying case with shoulder strap, earphone, and channel 11 crystals... \$99.95

#### **CB 150 Hand-Held Transceiver**

#### **CB 125 Hand-Held Transceiver**

#### **CB 115 Hand-Held Transceiver**

#### AM/SSB

#### CB 1000MC Mobile Transceiver

40-channel (PLL synthesized) mobile transceiver; dual-conversion receiver; adj. channel rejection -40 dB; image response -40 dB; audio output 3.5 W; RF output 4 W (AM), 12 W (PEP); max. modulation 100%; carrier suppression -40 dB; frequency tolerance  $\pm 0.005\%$ ; controls: squelch, RF gain, clarifier ( $\pm 1.2$  kHz), switchable noise blanker; S/RF meter; TX, RX, and mode indicators; PA capability; ANL; external speaker jack; 13.8-V d.c.;  $2^{1}/_{4}$ " H  $\times$  7 $\frac{1}{2}$ " W  $\times$  10" D ...... \$399.95

#### PACER

#### XLR 29 Mobile Transceiver

40-channel (PLL synthesized) mobile transceiver; dual-conversion receiver sensitivity 1  $\mu$ V at 10 dB S + N/N; selectivity -6 dB at ±4 kHz, -40 dB at ±20 kHz; image response -30 dB; audio output 2.5 W at 10% dist.; RF output 4 W; spurious emissions -60 dB; max. modulation 100%; frequency tolerance ±0.005%; controls: squelch, RF gain, delta tune (±1.5 kHz), switchable ANL and noise blanker; TX and modulation indicators; digital chan-

net display; S/RF meter; PA capability; PA and external speaker jacks; 13.8-V d.c. positive or negative ground, 1.5 A max. current drain;  $2^{1}/_{2}^{"}$  H ×  $8^{1}/_{2}^{"}$  W ×  $8^{1}/_{2}^{"}$  D . . . . \$179.95

#### PALOMAR

#### 4100 Mobile Transceiver

40-channel (PLL synthesized) mobile transceiver; dual-conversion receiver sensitivity 0.5 µV at 10 dB S + N/N; selectivity -6 dB at ±3 kHz; adj. channel rejection -60 dB; image response -60 dB; RF output 4 W; max. modulation 100%; controls: RF gain, squelch, switchable ANL and noise blanker, delta tune (±1500 Hz); S/RF meter; TX indicator; PA capability; digital channel display; PA and external speaker jacks; 13.6-V d.c. positive or negative ground;  $2^{1}/_{4}$ " H  $\times$  7 $^{1}/_{4}$ " W  $\times$  7 $^{1}/_{2}$ " D . . . 49. Similar to 4100 but with modulation indicator; image response -50 dB; audio output 2.5 W . . . . . . . . . . . . . . . . \$209.95 41. Similar to 49 but without modulation and TX indicators, noise blanker, RF gain, or delta tune; spurious response -60 dB;  $2^{1}/_{4}$ " H × 6" W × 7 $^{1}/_{2}$ " D . . . . . . . . . \$175.00

#### 21 Mobile Transceiver

23-channel (crystal synthesized) mobile transceiver; dual-conversion receiver sensitivity 1  $\mu$ V at 10 dB S + N/N; selectivity -6 dB at ±4 kHz, -40 dB at ±20 kHz; image response -30 dB; audio output 2.5 W; max. modulation 100%, frequency tolerance ±0.005%; controls: switchable ANL, microphone gain, squelch; S/RF meter; external speaker jack; 13.8-V d.c. positive or negative ground, 1.5-A max. current drain;  $2V_4$ " H × 57/8" W ×  $8V_2$ " D .... \$165.00

#### PANASONIC

**RJ-3450 Remote-Mount Mobile Transceiver** 40-channel (PLL synthesized) mobile transceiver; dual-conversion receiver sensitivity 0.5 µV at 10 dB S + N/N; selectivity -6 dB at ±5 kHz; adj. channel rejection -55 dB; image response -45 dB; spurious response -45 dB; audio output 4 W (with external speaker), 0.2 W with built-in speaker at 10% dist.; RF output 4 W; spurious emissions -60 dB; max. modulation 100%; frequency tolerance ±0.005%; controls: squelch, switchable ANL and noise blanker, channel 9 emergency switch, auto/manual scanner switch; digital channel display; controls on microphone; remote-mount transceiver; external speaker jack; 13.8-V d.c., 2.0-A max. current drain;  $2\%'' \text{ H} \times 7\%'' \text{ W} \times$ 8<sup>11</sup>/16" D.....\$229.95 RD-9340. 13-ft coax for trunk-mounting RJ-3450 ..... \$19.88

#### **RJ-3250 Mobile Transceiver**

40-channel (PLL synthesized) mobile transceiver; dual-conversion receiver

sensitivity 0.5 µV at 10 dB S + N/N; selectivity -6 dB at ±5 kHz; adj. channel rejection -55 dB; image response -45 dB; spurious response -45 dB; audio output 2 W at 10% dist.; RF output 4W; spurious emissions-60 dB; max. modulation 100%; frequency tolerance ±0.005%; controls: delta tune (±1 kHz), squelch, switchable ANL and noise blanker, three-step RF gain; S/RF meter; antenna warning indicator; external speaker jack; PA capability; modulation meter; channel 9 emergency switch; digital channel display; TX indicator; 13.8-V d.c., 2.0 A max. current drain; overall size  $2\%_{16}$ " H  $\times$  9" W  $\times$  10 $\frac{1}{2}$ " D. .....\$199.95

#### **RJ-3150 Mobile Transceiver**

40-channel (PLL synthesized) mobile transceiver; dual-conversion receiver sensitivity 0.5  $\mu$ V at 10 dB S + N/N; selectivity -6 dB at ±5 kHz; adj. channel rejection -55 dB; image response -45 dB; spurious response -45 dB; audio output 2 W at 10% dist.; RF output 4 W; spurious emissions -60 dB; max. modulation 100%; frequency tolerance ±0.005%; controls: delta tune (±1 kHz), squelch, switchable ANL; S/RF meter; PA capability; external speaker jack; with easy release dualposition mounting bracket; 13.8-V d.c., 2.0-A max. current drain;  $2^{9}$ 16″ H × 8″ W × 10½″ D ...... \$159.95

#### **RJ-3050 Mobile Transceiver**

40-channel (PLL synthesized) mobile transceiver; dual-conversion receiver sensitivity 0.5  $\mu$ V at 10 dB S + N/N; selectivity -6 dB at ±5 kHz; adj. channel rejection -55 dB; image response -45 dB; spurious response -45 dB; audio output 2 W at 10% dist.; RF output 4 W; spurious emissions -60 dB; max. modulation 100%; frequency tolerance ±0.005%; controls: squelch; S/RF meter; ANL; external speaker jack; digital channel display; 13.8-V d.c., 2.0-A max. current drain; 2%16" H × 6%" W × 10%2" D ...... \$129.95

#### AM/SSB

#### **RJ-3700 Mobile Transceiver**

40-channel (PLL synthesized) mobile transceiver; dual-conversion receiver sensitivity 0.5  $\mu$ V at 10 dB S + N/N (AM), 0.25  $\mu$ V at 10 dB S + N/N (SSB); selectivity -6 dB at ±5 kHz (AM), -6 dB at ±4 kHz (SSB); adj. channel rejection -55 dB (AM), -60 dB (SSB); image response -45 dB; spurious response -45 dB; audio output 2 W at 10% dist.; RF output 4 W (AM), 12 W (PEP); spurious emissions -60 dB; max, modulation 100%; frequency tolerance ±0.005%; controls: squelch, clarifier, switchable ANL and noise blanker, RF gain; S/RF meter; modulation indicator; digital channel display; external speaker jack; PA capability; with quickrelease mounting bracket; 13.8-V d.c. positive or negative ground, 3-A max. current drain; 27/16" H × 811/16" W × 125/16" D.....\$299.95

#### **PEARCE-SIMPSON**

#### "Leopard A" CB/AM-FM Stereo Mobile

In-dash 40-channel (PLL synthesizer) coverage plus AM-FM stereo reception; dual-conversion receiver sensitivity  $0.5 \,\mu$ V at 10 dB S + N/N; adj. channel rejection -45 dB; selectivity -6 dB at ±5 kHz; delta tune ±5 kHz; image response -80 dB; audio output 3.5 W at 10% dist.; RF output power 4 W; spurious response -60 dB; 100% max. modulation; ANL; squelch; S/RF meter; radio includes balance & volume controls; AFC; local/distant selector, tone control, FM stereo indicator, rotary tuning control; two external 4-8 ohm speakers required; 13.8-V d.c. operation;  $2'/_{16}'' H \times 7'_{78}'' W \times 5'_{78}'' D \dots $299.95$ 

#### "Lion 40" Mobile Transceiver

40-channel (PLL synthesized) coverage; dual-conversion receiver sensitivity 0.7  $\mu$ V at 10 dB S + N/N; audio output 3 W at 10% dist.; adj. channel rejection -50 dB; selectivity -6 dB at ±5 kHz; image response -90 dB; delta tune ±1 kHz; spurious response -50 dB; frequency tolerance ±0.002%; PA capability; ANL; squelch; external speaker jacks; SWR & S/RF meter; RF gain control; 100% max. modulation; 2½4" H × 7" W × 8½2" D...... \$249.95

#### "Super Tiger 40" Mobile Transceiver

40-channel (PLL synthesized) coverage; dual-conversion receiver sensitivity 0.5  $\mu$ V at 10 dB S + N/N; audio output 3 W at 10% dist.; RF power output 4 W; adj. channel rejection -50 dB; selectivity -6 dB at ±5 kHz; image response -80 dB; delta tune ±1 kHz; spurious response -60 dB; frequency tolerance ±0.002%; 100% max. modulation; PA capability; ANL; squelch; external speaker jack; SWR & S/RF meter; RF gain control; 13.8 V d.c. operation;  $2\%_{16}$ " H ×  $67_{16}$ " W ×  $91_{2}$ " D . . . . . . . \$239.95

#### "Tiger 40" Mobile Transceiver

#### AM/SSB

#### "Super Panther SSB 40" AM/SSB Mobile

40-channel (PLL synthesized) coverage plus USB & LSB; dual-conversion receiver sensitivity (AM) 1  $\mu$ V at 10 dB S + N/N, single-conversion (SSB) 0.3  $\mu$ V; audio output 3 W at 10% dist.; RF power output 4 W (AM), 12 W PEP (SSB); adj. channel rejection -60 dB; selectivity -6 dB at 6 kHz (AM), -6 dB at 2 kHz (SSB); image response -60 dB; clarifier range ±800 Hz; spurious response -60 dB; carrier suppression -40 dB down; frequency tolerance ±0.002%; max. modulation 100%; PA capability; ANL: squelch; external speaker jack; S/RF meter; 13.8 V d.c.;  $2V_2^{"}$  H  $\times 7V_4^{"}$  W  $\times 97_8^{"}$  D.... \$369.95

#### **JC PENNEY**

#### 6225 AM-FM/CB Mobile Transceiver

Combines AM-FM receiver and 40-channel transceiver; dual-conversion receiver sensitivity 1  $\mu$ V; adjacent channel rejection -100 dB; RF output 4 W; max. modulation 90%; controls: squelch, fine tune, local/distance switch, stand-by switch; ANL; S/RF meter; digital channel display; 12-V d.c.; 2<sup>11</sup>/<sub>16</sub>" H × 7<sup>1</sup>/<sub>2</sub>" W × 5<sup>15</sup>/<sub>16</sub>" D ..... \$229.95

#### 6221 Mobile Transceiver

40-channel mobile transceiver; dual-conversion receiver sensitivity  $0.35 \ \mu$ V; selectivity -50 dB at ±10 kHz; adj. channel rejection -60 dB; audio output 5W; RF output 4 W; max. modulation 90%; controls: RF gain, squelch, fine tune, switchable ANL and noise blanker; S/RF meter; modulation indicator; channel-9 scanner; PA capability; aux. jacks; digital channel display; 12-V d.c.;  $2\frac{1}{2}$ " H ×  $7\frac{3}{3}$ " W ×  $9\frac{1}{16}$ " D

#### 6218 Mobile Transceiver

40-channel mobile transceiver; dual-conversion receiver sensitivity 0.5  $\mu$ V at 10 dB S/N; selectivity –6 dB at ±3 kHz; adj. channel rejection –55 dB; RF output 4 W; max. modulation 100%; controls: RF gain, delta tune, squelch, tone, switchable ANL and noise blanker; S/RF/SWR meter; PA capability; digital channel display; external speaker and PA speaker jacks; 12-V d.c. positive or negative ground; 65 mm H × 175 mm W × 211 mm D ...... \$149.99

#### 6214 Mobile Transceiver

40-channel mobile transceiver; dual-conversion receiver sensitivity 0.5  $\mu$ V at 10 dB S/N; selectivity –6 dB at ±3 kHz; adj. channel rejection –55 dB; RF output 4 W; max. modulation 100%; controls: squelch, delta tune, switchable ANL and noise blanker; S/RF meter; external speaker and PA speaker jacks; TX indicator; PA capability 12-V d.c. positive or negative ground; 57 mm H × 163 mm W × 199 mm D.......\$109.99

#### AM/SSB

#### 6247 Mobile Transceiver

40-channel mobile transceiver; dual-conversion AM/single-conversion SSB receiver sensitivity 0.5  $\mu$ V at 10 dB S/N (AM), 0.25  $\mu$ V at 10 dB S/N (SSB); selectivity -6 dB at +4 kHz, -3.8 kHz; adj. channel rejection -50 dB; RF output 4 W (AM), 12 W (PEP); max. modulation 100%; controls: squelch, fine tune, RF gain, switch-

able ANL and noise blanker; S/RF meter; PA capability; external speaker and PA speaker jacks; digital channel display; 12-V d.c. positive or negative ground; 65 mm H × 155 mm W × 248 mm D... \$219.99

#### PRESIDENT

#### "Teddy R" Mobile Transceiver

40-channel coverage; RF power output 4 W; sensitivity 0.5  $\mu$ V; adjacent channel rejection -60 dB; spurious emissions -65 dB; has channel selector, volume, squelch, delta tune, meter mode, mike gain, RF gain, SWR calibrate controls; PA/CB, noise blanker on/off, tone control switches; combination S/RF modulation/SWR meter; antenna, mike, PA, external speaker jacks; requires 13.8-V d.c. positive- or negative-ground;  $2^{3}/_{4}$ " H  $\times 7^{5}/_{16}$ " W  $\times 9^{5}/_{8}$ " D.......\$229.95

#### "Honest Abe" Mobile Transceiver

40-channel unit; RF power output 4 W; sensitivity 0.5  $\mu$ V; adjacent channel rejection -60 dB; spurious emissions -65 dB; controls include channel selector, volume, squelch, delta tune, mike gain, RF gain; has PA/CB ANL, on/off, meter mode switches; combination S/RF modulation meter; antenna, mike, PA, external speaker, power supply jacks; operates on 13.8-V d.c. positive- or negative-ground;  $2\eta_4$ " H ×  $7\eta_1s$ " W ×  $9\eta_8$ " D ...... \$199.95

#### "John Q" Mobile Transceiver

#### AM/SSB

#### "Grant" Mobile

#### **RAY JEFFERSON**

#### **CB-B45 Mobile Transceiver**

40-channels (PLL synthesized); dual-conversion receiver sensitivity  $0.5 \mu V$  at 10 dB S + N/N; 3 W audio output; RF output 3-4 W; PA capability; controls: CB/PA switch;

noise blanker & limiter; variable RF & gain controls; has digital readout; S/RF meter; delta tune; SWR meter; 13.6 V d.c.; comes with PTT mike, mounting gimbal, mike hanger;  $2^{1}/_{2}$ " H × 7" W ×  $8^{1}/_{2}$ " D . . . \$199.95 **CB-740**. Similar to CB-845 but squelch sensitivity 0.5  $\mu$ V to 300  $\mu$ V; does not have delta tune, SWR meter, noise limiter or variable RF gain and tone controls; 13.8-V d.c. positive or negative ground;  $2^{1}/_{4}$ " H × 6" W × 8" D . . . . . . . . . . . . \$149.95

#### AM/SSB

#### **CB-7120 AM/SSB Transceiver**

#### REALISTIC

#### TRC-457 AM/SSB Mobile Transceiver

40-channel (PLL synthesized) base station transceiver; dual-conversion receiver sensitivity 0.5  $\mu$ V at 10 dB S + N/N; selectivity -70 dB at ±10 kHz; image response -80 dB; audio output 5 W; RF output 4 W (AM). 12 W (PEP); spurious emissions -65 dB; max. modulation 100%; controls: clarifier (±1.25 kHz), switchable ANL and noise blanker, squelch, RF gain; S/RF and SWR meters; digital channel display; digital clock (12- or 24-hr time); PA capability; external speaker and headphone jacks; 117-V a.c. or 13.8-V d.c., 1.6-A max. current drain; 4" H × 15" W × 11½" D. \$419.95

#### TRC-458 AM/SSB Mobile Transceiver

40-channel (PLL syntehsized) base station transceiver; dual-conversion receiver sensitivity 0.5  $\mu$ V at 10 dB S + N/N (AM), 0.25  $\mu$ V at 10 dB S + N/N (SSB); selectivity -70 dB at ±10 kHz; image response -80 dB; audio output 4 W; RF output 4 W (AM), 12 W (PEP); spurious emissions -65 dB; max. modulation 100%; controls: clarifier (±1.25 kHz); switchable ANL and noise blanker, squelch, RF gain; S/RF meter; digital channel display; PA capability; external speaker and headphone jacks; 117-V a.c. or 13.8-V d.c., 1.6-A max. current drain; 4" H × 13 ½" W × 11 ½" D. . . . . . \$349.95

#### **TRC424 Mobile Transceiver**

40-channel (PLL synthesized) mobile transceiver: dual-conversion receiver sensitivity 0.18  $\mu$ V at 10 dB S + N/N: selectivity -6 dB at ±3 kHz: adj. channel rejection -60 dB; audio output 5 W; RF output 4 W; spurious emissions -65 dB; max. modulation 100%; frequency tolerance ±0.002%; controls: squelch. RF gain. delta tune (±1.3 kHz), switchable noise blanker; S/RF



#### **TRC-461 Mobile Transceiver**

40-channel (PLL synthesized) mobile transceiver; dual-conversion receiver sensitivity 0.5  $\mu$ V at 10 dB S + N/N; selectivity -6 dB at ±3 kHz; adj. channel rejection -60 dB; audio output 5 W; RF output 4 W; spurious emissions -65 dB; max. modulation 100%; frequency tolerance ±0.002%; controls: all on detachable microphone; external speaker jack; built-in ANL and noise blanker; 13.8-V d.c., 1.5-A max. current drain; 1<sup>1</sup>/<sub>2</sub>" H × 5<sup>1</sup>/<sub>4</sub>" W × 7" D...... \$169.95

#### **TRC-452 Mobile Transceiver**

40-channel (PLL, synthesized) mobile transceiver; dual-conversion receiver sensitivity  $0.5 \,\mu$ V at 10 dB S + N/N; adj. channel rejection -65 dB; image response -45 dB; audio output 5 W; RF output 4 W; spurious emissions -40 dB; max. modulation 100%; frequency tolerance ±0.002%; controls: squelch, RF gain, switchable ANL; S/RF meter; TX indicator; PA capability; external speaker jack; 13.8-V d.c., 1.8-A max. current drain; 2" H × 57/s" W × 71/2" D ...... \$139.95

#### **TRC-467 Mobile Transceiver**

40-channel (PLL synthesized) mobile transceiver; dual-conversion receiver sensitivity 0.5  $\mu$ V at 10 dB S + N/N; adj. channel rejection -80 dB; audio output 5 W; RF output 4 W; spurious emissions -65 dB; max. modulation 100%; frequency tolerance ±0.002%; controls: squelch, switchable ANL; S/RF meter; TX indicator; external speaker jack; 13.8-V d.c., 1.85-A max. current drain;  $2\frac{5}{32}$ " H ×  $5\frac{1}{4}$ " W ×  $9\frac{1}{2}$ " D ...... \$119.95

#### **TRC-468 Mobile Transceiver**

40-channel (PLL synthesized) mobile transceiver; dual-conversion receiver sensitivity 0.5  $\mu$ V at 10 dB S + N/N; adj. channel rejection -60 dB; audio output 5 W: RF output 4 W: spurious emissions -65 dB: max. modulation 100%; frequency tolerance ±0.002%; controls: squelch; TX indicator: PA capability; external speaker jack; ANL; 13.8-V d.c., 1.3-A max, current drain; 1%" H × 5%" W × 85%" D.... \$99.95

#### AM/SSB

#### **TRC-449 Mobile Transceiver**

40-channel (PLL synthesized) mobile transceiver; dual-conversion receiver sen-

sitivity 0.4  $\mu$ V at 10 dB S + N/N (AM), 0.2  $\mu$ V at 10 dB S + N/N (SSB); selectivity -65 dB at ±10 kHz; image response -80 dB; audio output 4 W; RF output 4 W (AM), 12 W (PEP); spurious emissions -60 dB; max. modulation 100%, controls: clarifier (±1.25 kHz), switchable noise blanker, squelch. RF gain; S/RF meter; digital channel display with dimmer control; PA capability; external speaker jack; 13.8-V d.c., 2-A max. current drain; 2<sup>3</sup>/<sub>8</sub>" H × 7<sup>7</sup>/<sub>8</sub>" W × 10<sup>1</sup>/<sub>2</sub>" D ...... \$299.95

#### TRC-448 Mobile Transceiver

40-channel (PLL synthesized) mobile transceiver; dual-conversion receiver sensitivity 1  $\mu$ V at 10 dB S + N/N (AM), 0.5  $\mu$ V at 10 dB S + N/N (SSB); selectivity -60 dB at ±10 kHz; image response -50 dB; audio output 4 W; RF output 4 W (AM), 12 W (PEP); max. modulation 100%; frequency tolerance ±0.002%; controls: clarifier (±1.5 kHz), squelch, RF gain; S/RF meter; digital channel display; PA capability; ANL and noise blanker; 13.8-V d.c. operation ... \$259.95

#### REGENCY

#### **CB-601 Mobile Transceiver**

40-channel (PLL synthesized) mobile transceiver; dual-conversion receiver sensitivity 0.5  $\mu$ V at 10 dB S + N/N; selectivity -7 dB at  $\pm$ 7 kHz; adj. channel rejection -60 dB; image response -55 dB; audio output 4 W at 10% dist.; RF output 4 W; spurious emissions -60 dB; max. modulation 100%; controls: RF gain, squelch, tone, switchable noise blanker; ANL; digital channel display with DIM control; S/RF meter; external speaker jack; PA capability; security or quick-connect hardware supplied; 13.8-V d.c. operation.. \$199.00

#### **CB-501 Mobile Transceiver**

40-channel (PLL synthesized) mobile transceiver; dual-conversion receiver sensitivity 0.5  $\mu$ V at 10 dB S + N/N; selectivity -6 dB at ±7 kHz; adj. channel rejection -55 dB; image response -50 dB; audio output 4 W at 10% dist.; RF output 4 W; spurious emissions -60 dB; max. modulation 100%; controls: squelch. switchable ANL; digital channel display with DIM control: S/RF meter; external speaker jack; PA capability; security or quick-connect hardware supplied; 13.8-V d.c. operation \$179.00

#### **CB-401 Mobile Transceiver**

#### ROBYN

#### **GT-410D Mobile Transceiver**

40-channel (PLL synthesized) coverage; built-in BFO to permit USB & LSB reception; dual-conversion receiver sensitivity 0.5 µV; adjacent channel & image rejection -55 dB; 4 W audio output; RF power output 4 W; spurious & harmonic -60 dB; 100% max. modulation; automatic channel scanning; channel-9 priority; mike controlled channel selection; illuminated SWR and S/RF meters; TX & RX lights; LED digital channel display; features meter calibration, power & volume controls; delta tune, combination squelch & tone control, adjustable RF gain and ANL; 13.8-V positive or negative ground; 25/8" H  $\times 8 \$ \prime_8" \ \mathsf{W} \times 8 \$ \prime_4" \ \mathsf{D} \ldots \ldots \ldots \ldots \$ 259.95$ SX-12. Base module with digital alarm clock & power supply which permits GT-410D to be used as base station . . \$109.95 SX-402D. Similar to GT-410D except without RF gain control, automatic channel



scanning, or channel-9 priority; has mike gain control; 25/8" H × 73/4" W × 8/2" D. \$239.95 **SX-10.** Base module with digital alarm clock & power supply which permits SX-402D to be used as base station ... \$99.95

#### **SX-401 Mobile Transceiver**

40-channel (PLL synthesized) coverage; dual-conversion receiver sensitivity 0.5  $\mu$ V; adj. channel & image rejection -55 dB; 4 W audio output; RF output power 4 W; 100% max. modulation; spurious & harmonic -60 dB; controls: delta tune, volume, squelch, meter calibration; pushbutton switches for power, tone control; RF gain; CB/PA selection, external speaker; TX & RX lights; illuminated channel selector; mike gain control; 13.8-V negative or positive ground;  $25^{6''}$  H  $\times$   $73^{4''}$  W  $\times$ SX-10. Base module with digital alarm clock & power supply to permit SX-401 to be used as base station . . . . . . . . . \$99.95

#### **TR-210D Mobile Transceiver**

40-channel (PLL synthesized) coverage; dual-conversion receiver sensitivity 0.5  $\mu$ V; adj. channel & image rejection -55 dB; audio power output 4 W; RF power output 4 W; 100% max. modulation; spurious & harmonics -60 dB; controls: tone, concentric power/volume/squelch; CB/PA selection, external speaker, ANL & RF gain switches; illuminated S/RF meter; LED digital channel display; 13.8-V positive or negative ground; 2<sup>1</sup>/<sub>2</sub>" H × 6<sup>1</sup>/<sub>2</sub>" W × 8<sup>3</sup>/<sub>4</sub>" D ......\$179.95

#### **DG-130D Mobile Transceiver**

40-channel (PLL synthesized) coverage; dual-conversion receiver sensitivity 0.5  $\mu$ V; adj. channel & image rejection -55 dB; audio power output 4 W; RF power output 4 W: 100% max, modulation; spurious & harmonics -60 dB; LED digital channel display; TX & RX lights; illuminated S/RF meter; push-pull squeich & tone control; power & volume switch; CB/PA selection, external speaker, and ANL switches: 13.8-V positive or negative ground; 2<sup>9</sup><sub>32</sub>" H × 6<sup>9</sup><sub>64</sub>" W × 7<sup>1</sup><sup>7</sup>/<sub>32</sub>" D . . . . . .....\$159.95 LB-120. Similar to DX-130D but with vertical S/RF meter; no LED digital readout; has wood-grain front panel . . . . \$149.85 SX-7. Base module with power supply & speaker permits DX-130D & LB-120 to operate as base stations . . . . . . . \$89.95

#### WV-110 Mobile Transceiver

40-channel (PLL synthesized) coverage; dual-conversion receiver sensitivity 0.5  $\mu$ V; adj. channel & image rejection -55 dB; audio power output 4 W; RF power output 4 W; 100% max. modulation; spurious & harmonics --60 dB; features CB/PA selector, external speaker switch; ANL, adjustable squelch controls; illuminated S/RF meter & channel selector; 13.8-V positive or negative ground; 2%32" H  $\times$  $6\%_{64}$ " W ×  $7^{17}/_{32}$ " D . . . . . . . . . . . . \$139.95 WV-110P. Similar to WV-110 except packaged with plug-in mike, trunk/roof-mount antenna, weatherproof PA speaker, all necessary hardware ..... \$159.95 SX-7. Base module with power supply & speaker permits WV-110 & WV-110P to be used as base stations . . . . . . . . \$89.95

#### **ROYAL SOUND**

#### **RS-546 Mobile Transceiver**

#### ROYCE

#### 1-617 AM-FM/CB Mobile Transceiver

Combines AM-FM radio and 40-channel (PLL synthesized) mobile transceiver; dual-conversion receiver sensitivity  $0.5 \,\mu$ V at 10 dB S + N/N; selectivity -6 dB at ±5 kHz; audio output 4 W; RF output 4 W; spurious emissions -60 dB; max. modulation 80%; controls: squelch, CB stand-by switch, local/distant switch; S/RF meter;

digital channel display; TX and stand-by indicator; in-dash mounting .... \$329.95

#### 1-682 Mobile Transceiver

40-channel (PLL synthesized) mobile transceiver; dual-conversion receiver sensitivity 0.5  $\mu$ V at 10 dB S + N/N; selectivity –6 dB at ±5 kHz; audio output 6 W at 6% dist.; RF output 4 W; spurious emissions –60 dB; controls: RF gain, delta tune, squelch, switchable ANL; S/RF meter; volume control on microphone; digital channel display with dimmer control; TX indicator; PA capability; PA and external speaker jacks; 12-V d.c. positive or negative ground, 1.8-A max. current drain ....

#### 1-678 Mobile Transceiver

40-channel (PLL synthesized) mobile transceiver; dual-conversion receiver sensitivity 0.5  $\mu$ V at 10 dB S + N/N; selectivity -6 dB at  $\pm$ 5 kHz; audio output 6 W; RF output 4 W; spurious emissions -60 dB; controls: RF gain, delta tune, squelch, switchable ANL; S/RF meter; TX indicator; PA capability; volume control on microphone; PA and external speaker jacks; 12-V d.c. positive or negative ground;  $2\frac{3}{8}$ " H  $\times$  7%<sub>16</sub>" W  $\times$  8<sup>13</sup>/<sub>16</sub>" D .... \$189.95

#### 1-680 Mobile Transceiver

40-channel (PLL synthesized) mobile transceiver; dual-conversion receiver sensitivity 0.5  $\mu$ V at 10 dB S + N/N; selectivity -6 dB at ±5 kHz; audio output 6 W at 6% dist.; RF output 4 W; spurious emissions -60 dB; controls: squelch, switchable ANL; S/RF meter; digital channel display; TX indicator; PA capability; PA and external speaker jacks; 12-V d.c. positive or negative ground, 1.8-A max. current drain;  $2\psi_{8}$ " H ×  $8\psi_{16}$ " W ×  $8^{1}\psi_{16}$ " D .... \$189.95

#### 1-675 Mobile Transceiver

40-channel (PLL synthesized) mobile transceiver; dual-conversion receiver sensitivity 0.5  $\mu$ V at 10 dB S + N/N; selectivity -6 dB at  $\pm$ 5 kHz; audio output 6 W; RF output 4 W; spurious emissions -60 dB; controls: squelch, delta tune, local/distant switch, switchable ANL; S/RF meter; TX indicator; PA capability; PA and external speaker jacks; 13.8-V d.c. positive or negative ground;  $23/_{8}$ " H  $\times$   $79/_{16}$ " W  $\times$   $813/_{16}$ " D .....\$169.95

#### 1-673 Mobile Transceiver

#### 1-648 Mobile Transceiver

40-channel (PLL synthesized) mobile transceiver; receiver sensitivity 0.5  $\mu$ V at

10 dB S + N/N; selectivity –6 dB at ±5 kHz; adj. channel rejection –50 dB; spurious response –45 dB; audio output 3 W at 8% dist.; RF output 4 W; spurious emissions -60 dB; max. modulation 100%; frequency tolerance ±0.005%; controls: squelch; S/RF meter; PA capability; PA and external speaker jacks; positive or negative ground ......\$136.95

#### PORTABLES

#### 1-408 Hand-Held Transceiver

Six-channel (crystal controlled) hand-held transceiver; receiver sensitivity 0.7  $\mu$ V at 6 dB S + N/N; RF output 1 or 3 W; controls: squelch, power/charge switch; S/RF/ battery meter; ANL; external antenna. earphone/external speaker, external microphone, a.c. adapter/external power/ charger jacks; telescoping antenna: PA capability; supplied with case and channel 11 crystals; 9¼″ H × 3¼″ W × 2½″ D; 30 oz .....\$109.95

#### 1-406 Hand-Held Transceiver

#### 1-590 Hand-Held Transceiver

#### 1-402 Hand-Held Transceiver

#### 1-400 Hand Held Transceiver

#### AM/SSB

#### 1-632 Mobile Transceiver

40-channel mobile transceiver; receiver sensitivity 0.5  $\mu$ V at 10 dB S + N/N (AM),

0.2  $\mu$ V at 10 dB S + N/N (SSB); selectivity -6 dB at ±5 kHz (AM), -6 dB at ±1.8 kHz (SSB); audio output 3.5 W; RF output 4 W (AM), 12 W (PEP); spurious emissions -60 dB; controls: squelch, clarifier (±1.5 kHz), pushbutton mode selector; S/RF meter; TX indicator; PA capability; PA and external speaker jacks; 12-V d.c. positive or negative ground; 2%" H × 8" W × 9%" D .....\$309.95

#### RYSTL

#### **CB-4010 CB Transceiver**

40-channel (PLL) transceiver; sensitivity 0.5  $\mu$ V at 10 dB S + N/N; 3 W audio output; 4 W RF output; spurious emissions -65 dB; 95% max. modulation; has PA capability; switchable ANL; built-in noise blanker; variable squelch control; external speaker jack; S/RF meter; digital LED channel readout; delta tune; PTT mike; 10.5-16-V d.c. positive or negative ground;  $2V_{8}$ " H  $\times 6V_{4}$ " W  $\times 8$ " D...... \$199.95

#### SBE

#### Key/Com 1000 Mobile Transceiver

40-channel (PLL synthesized) mobile transceiver; dual-conversion receiver sen-



sitivity 0.5  $\mu$ V at 10 dB S + N/N; selectivity -70 dB at ±10 kHz; image response -60 dB (first), -50 dB (second); spurious response -60 dB; audio output 3 W at 10% dist.; RF output 4 W; spurious emissions -60 dB; max. modulation 95%; frequency tolerance ±0.005%; controls: keyboardentry channel selector, RF gain, switchable noise blanker, variable NL, squelch, delta tune (±1.5 kHz); S/RF meter; TX and RX indicators; digital channel display; PA capability; external speaker jack; 10-channel memory with selectable priority channel; 13.8-V d.c., 1.9-A max. current drain; 2.12" H × 5.87" W × 8.75" D .... \$279.95

#### Touch/Com 40 Mobile Transceiver

#### **Stowaway Mobile Transceiver**

40-channel (PLL synthesized) mobile

transceiver; dual-conversion receiver sensitivity 0.5  $\mu$ V at 10 dB S + N/N; selectivity -60 dB at ±10 kHz; image response -60 dB (first), -50 dB (second); spurious response -60 dB; audio output 2 W at 10% dist.; RF output 4 W; spurious emissions -60 dB; max. modulation 95%; frequency tolerance ±0.005%; controls: on/off, volume, squelch, channel selector, and PTT on microphone; ANL; S/RF meter (LED) on microphone; remote mount (trunk): 13.8-V d.c., 1.6-A max. current drain; 1.77" H × 5.9" W × 7" D ...... \$249.95

#### Formula D Mobile Transceiver

40-channel (PLL synthesized) mobile transceiver; dual-conversion receiver sensitivity 1  $\mu$ V at 10 dB S + N/N; adj. channel rejection -60 dB; audio output 3.5 W at 10% dist.; RF output 4 W; controls: delta tune, squelch, tone, PA gain, local/distance switch, switchable NL; S/RF meter; TX indicator; external speaker jack; 13.8-V d.c.; 2.3" H × 6.6" W × 9.1" D..... \$229.95

#### **Cortez Mobile Transceiver**

#### Aspen Mobile Transceiver

40-channel (PLL synthesized) mobile transceiver; dual-conversion receiver sensitivity 1  $\mu$ V at 10 dB S + N/N; adj. channel rejection -60 dB; audio output 3 W at 10% dist.; RF output 4 W; controls: squelch, local/distance switch; S/RF meter; TX and RX indicators; digital channel display; ANL; external speaker jack; 13.8-V d.c.; 2.12" H × 5.87" W × 8.75" D ...... \$189.95

#### Tahoe Mobile Transceiver

40-channel (PLL synthesized) mobile transceiver; dual-conversion receiver sensitivity 1  $\mu$ V at 10 dB S + N/N; adj. channel rejection -60 dB; audio output 2 W at 10% dist.; RF output 4 W; controls: squelch; S/RF meter; TX indicator; digital channel display; PA capability; external speaker jack; 13.8-V d.c., 1.6-A max. current drain; 1.375" H × 4.5" W × 7.25" D ..... \$179.95

#### Malibu 40 Mobile Transceiver

#### AM/SSB

Sidebander V Mobile Transceiver 40-channel (PLL synthesized) mobile

CITIZENS BAND HANDBOOK

transceiver; single-conversion receiver sensitivity 0.5  $\mu$ V at 10 dB S + N/N (AM), 0.25  $\mu$ V at 10 dB S + N/N (SSB); selectivity -65 dB at ±10 kHz; image response -70 dB; spurious response -60 dB; audio output 3 W at 10% dist.; RF output 4 W (AM), 12 W (PEP); max. modulation 95%; frequency tolerance ±0.005%; controls: RF gain, squelch, clarifier (±1.5 kHz), switchable NL and noise blanker; S/RF meter; digital channel display; PA capability; RX indicator; channel 9 priority monitor; external speaker jack; 13.8-V d.c., 2.7-A max. current drain; 2.3" H × 6.6" W × 9.1" D ...... \$419.95

#### Sidebander IV Mobile Transceiver

#### SEARS

62676 AM-FM/CB Transceiver 40-channel (PLL synthesized) mobile



transceiver with AM-FM stereo radio; accessary on/off switch for use with VOXcontrolled headset, power telephone, and power mike; LED stereo and digital channel displays; CB stand-by switch; PA capability; switchable ANL and noise blanker; antenna warning LED indicator; for indash or under-dash mounting ... \$269.99

#### 28-62674 FM/CB Transceiver

61-3808 Mobile Transceiver

40-channel (PLL synthesized) mobile

transceiver; receiver sensitivity 0.5  $\mu$ V at 10 dB S + N/N; selectivity -50 dB at ±10 kHz; RF output 4 W; max. modulation 100%; controls: RF gain, delta tune, squelch, switchable noise blanker; digital channel display with dimmer control; S/RF/SWR meter; PA capability; PA and external speaker jacks; 12-V d.c. pos./ neg.gnd 21/2" H × 71/2" W × 91/2" D. \$149.50

#### 61-3807 Mobile Transceiver

40-channel (PLL synthesized) mobile transceiver; receiver sensitivity 0.5  $\mu$ V at 10 dB S + N/N; selectivity -50 dB at ±10 kHz; RF output 4 W; max. modulation 100%; controls: squelch, RF gain, switchable ANL; S/RF meter; PA capability; PA and external speaker jacks; digital channel display with dimmer control; 12-V d.c. positive or negative ground;  $2\gamma_4''' H \times 7\gamma_4'''$  W  $\times 9\gamma_8'' D$  ..... \$119.50

#### 61-3806 Mobile Transceiver

40-channel (PLL synthesized) mobile transceiver; receiver sensitivity 0.5  $\mu$ V at 10 dB S + N/N; selectivity -50 dB at ±10 kHz; RF output 4 W; max. modulation 100%; controls: squelch; ANL; external speaker jack; 12-V d.c. positive or negative ground: 17/8" H × 51/4" W × 84/8" D... \$99.50

#### AM/SSB

#### 61-3826 Mobile Transceiver

40-channel (PLL synthesized) mobile




CIRCLE NO. 7 ON FREE INFORMATION CARO

transceiver; receiver sensitivity 0.5  $\mu$ V at 10 dB S + N/N; selectivity -50 dB at ±10 kHz; RF output 4 W (AM), 12 W (PEP); max. modulation 100%; controls: local/distance switch, fine tune, switchable noise blanker, squelch; S/RF meter; PA capability; PA/external speaker jack; SWR alert lamp; ANL; 12-V d.c. positive or negative ground; overall size  $3\frac{1}{6}$ " H ×  $8\frac{3}{4}$ " W × 11" D . . . . . .....\$249.50

#### **CB2460 40-Ch Mobile Transceiver**

40-channel coverage; digital synthesizer; 4-W RF output; sensitivity 0.7 µV at 10 dB S + N/N; adjacent channel rejection --50 dB; selectivity --50 dB at 3kHz, --60 dB at 10 kHz; image response -60 dB; delta tune ±1 kHz; dual-conversion receiver; 3 W audio output at 10% dist.; spurious emissions -60 dB at any frequency; spurious response -60 dB; frequency tolerance ±0.003%; 100% max. modulation; PA capability; built-in ANL; squelch; external speaker jack; S/RF meter; LED digital



channel indicator (flashes on Ch 9); 13.8 V d.c.;  $2^{1}/_{4}$ " H ×  $5^{3}/_{4}$ " W ×  $7^{7}/_{8}$ " D . . . . \$149.95 CB2260. Same as CB2460 except without digital channel indicator . . . . . . \$139.95

#### **CB-800 Transceiver**

23-channel mobile transceiver; 3-W RF power output; sensitivity 0.7 µV at 10 dB S + N/N; adj. channel rejection -60 dB; selectivity -60 dB at 3 kHz -50 dB at 10 kHz; image response -60 dB; delta tune ±1 kHz; spurious emissions -50 dB at any freq. except fundamental; spurious response -60 dB; max. current drain 1.2 A; dual-conversion receiver; audio output 3 W at 10% dist.; digital synthesizer; 1/2" LED channel indicator; flashing channel 9 and PA indicator; ext. speaker & PA speaker jacks; detachable mike; ANL; squelch; automatic modulation limiter; built-in speaker; S/RF meter; 13.8 V d.c.;  $2\,{}^{\prime\prime}\!{}^{\prime\prime}_{\prime}$  H  $\times\,5\,{}^{\prime\prime}\!{}^{\prime\prime}_{\prime}$  W  $\times\,7\,{}^{\prime\prime}\!{}^{\prime\prime}_{\prime8}$  D . . . . . . . . . \$149.95 CB-760A. Similar to CB-800 except without LED's; red channel 9 indicator . . . . . ..... \$139.95 CB-700. Similar to CB-760A except does not have ANL, PA jack, or S/RF meter ... .....\$119.95

#### **AD-112 Base Station Adapter**

Designed to permit the company's mobile transceivers to be used as base stations; plugs into a.c. power line; on-off lever switch; power indicator (LED); 12-V d.c. output terminals; 3" H  $\times$  5½" W  $\times$  6¾ " D . . . 

#### SPARKOMATIC

#### In-Dash Stereo/CB

All units combine an AM-FM radio with a 40-channel (PLL synthesized) mobile transceiver: dual-conversion receiver sensitivity 0.7  $\mu$ V at 10 dB S + N/N; adj. channel rejection -50 dB; image response -55 dB; spurious response -60 dB; audio output 4.5 W at 10% dist.; RF output 4 W; spurious emissions --70 dB; frequency tolerance ±0.005%; controls: squeich, stand-by switch, switchable noise blanker; channel selector, digital channel display, PTT, and RF gain on microphone; TX and RX indicators; requires external speaker; 13.8-V d.c., 1.9-A max. current drain.

SR-48/CBM-1. Includes cassette player;



 $2'' H \times 6_{4''} W \times 7_{4''} D \dots$  \$319.95 SR-46/CBM-1. Includes 8-track player;  $1^{3}_{4}$ " H ×  $7^{1}_{2}$ " W ×  $6^{3}_{4}$ " D . . . . . . . . \$299.95 SR-44/CBM-1. Push-button radio; 13/4" H× 5<sup>3</sup>/<sub>4</sub>" W × 7<sup>1</sup>/<sub>4</sub>" D . . . . . . . . . . . . . . . . \$289.95

#### **CB-2040 Mobile Transceiver**

40-channel (PLL synthesized) mobile transceiver; dual-conversion receiver sensitivity 0.7 µV at 10 dB S + N/N; adj. channel rejection -50 dB; image response -55 dB; spurious response -60 dB; audio output 3 W at 10% dist.; RF output 4 W; spurious emissions -70 dB; frequency tolerance ±0.005%; controls: squelch, delta tune, switchable ANL and noise blanker; S/RF meter; digital channel display; TX and RX indicators; push-button channel selector; PA capability; PA and external speaker jacks; 13-8-V d.c. pos./ neg.gnd; 21/4" H × 7" W × 83/4" D ... \$159.95

#### **CB-1040 Mobile Transceiver**

40-channel (PLL synthesized) mobile transceiver; dual-conversion receiver sensitivity 1 µV at 10 dB S + N/N; adj. channel rejection - 45 dB; image response -50 dB; spurious response -55 dB; audio output 3 W at 10% dist.; RF output 4 W; spurious emissions -65 dB; frequency tolerance ±0.005%; controls: squelch, switchable ANL: S/RF meter; digital channel display; TX indicator; PA capability; PA and external speaker jacks; 13.8-V d.c. pos./ neg.gnd;  $2\frac{1}{4}$ " H ×  $6\frac{1}{4}$ " W × 9" D . . \$129.95

#### STANDARD

#### Horizon 29-A Mobile Transceiver

40-channel transceiver with phaselocked loop synthesizer; 26.965-27.405 MHz frequency range; 500 ohm dynamic microphone; 4 W max. RF output; sensitivity 0.5  $\mu$ V at 6 dB S + N/N; audio output 5 W at 10% dist; squelch control; delta tune control; RF gain control; hailer switch; noise blanker; automatic noise limiter; channel selector; on/off volume control; 12 V d.c. -16 V d.c. power supply; 2" × 7" × 8" . . . . . . . . . . . . . . . \$229.95

#### SURVEYOR

#### 2630 AM-FM Stereo/CB Transceiver

40-channel (PLL synthesized) coverage; LED channel indicator; delta tuning; tone modulator; TX indicator light; in-dash mounting; preset standby mode breaks into AM-FM when CB transmissions received ..... \$279.50

#### 2770 Mobile Transceiver

40-channel (PLL synthesized) coverage; two separate modules (one to be mounted in trunk or under hood, other with all controls in mike); on-off, volume, squelch controls on mike; ANL; pushbutton channel selector with digital readout; RF gain control; TX and RX indicator; guick disconnect attachment ..... \$249.50

#### TEABERRY

#### 4004 "T" Bear Mobile Transceiver

40-channel (PLL synthesized) mobile transceiver; receiver sensitivity 1  $\mu$ V at 10 dB S + N/N; selectivity -6 dB at ±6 kHz; image response --60 dB; audio output 2 W at 10% dist.; RF output 4 W; max. modulation 100%; frequency tolerance  $\pm 0.003\%$ ; controls: RF gain, tone, squelch, switchable noise blanker; S/RF meter; digital channel display with dimmer switch; modulation indicator; PA capability; PA and external speaker jacks; 13.8-V d.c. positive or negative ground;  $2\frac{1}{4}$ " H  $\times$   $7\frac{1}{2}$ " W  $\times$ 

#### 4008 "T" Hawk Mobile Transceiver

40-channel (PLL synthesized) mobile transceiver; receiver sensitivity 0.5  $\mu$ V at 10 dB S + N/N; selectivity -6 dB at ±6 kHz; adi, channel rejection -55 dB; image response -50 dB; audio output 3 W at 10% dist.; RF output 4 W; max. modulation 100%; frequency tolerance ±0.003%; controls: RF gain, squelch, delta tune (±1.4 kHz), switchable noise blanker; S/RF meter; digital channel display; PA capability; PA and external speaker jacks; 13.8-V d.c. positive or negative ground; 21/8" H  $\times$ 6<sup>1</sup>/<sub>2</sub>" W × 9<sup>3</sup>/<sub>16</sub>" D . . . . . . . . . . . . \$189.99

#### 4005 Titan "T" Mobile Transceiver

40-channel (PLL synthesized) mobile transceiver; receiver sensitivity 1  $\mu$ V at 10 dB S + N/N; selectivity -6 dB at  $\pm 7$  kHz; adj. channel rejection -60 dB; image response -50 dB; audio output 2 W at 10% dist.; RF output 4 W; max. modulation 100%; frequency tolerance ±0.003%; controls: squelch, switchable ANL; S/RF meter; digital channel display with dimmer switch; modulation indicator; PA capa

#### 4006 Racer "T" Mobile Transceiver

40-channel (PLL synthesized) mobile transceiver; receiver sensitivity 0.5  $\mu$ V at 10 dB S + N/N; selectivity –6 dB at ±6 kHz; adj. channel rejection –65 dB; image response –50 dB; audio output 3 W at 10% dist.; RF output 4 W; max. modulation 100%; frequency tolerance ±0.003%; controls: squelch, delta tune (±1.4 kHz), switchable ANL; S/RF meter; modulation indicator; PA capability; PA and external speaker jacks; 13.8-V d.c. positive or negative ground;  $2^{3/16''}$  H ×  $6^{1/2''}$  W ×  $9^{1/4''}$  D . S169.99

#### AM/SSB

#### 4001 Stalker One Mobile Transceiver

40-channel (PLL synthesized) mobile transceiver; receiver sensitivity 0.5  $\mu$ V at 10 dB S + N/N (AM), 0.25  $\mu$ V at 10 dB S + N/N (SSB); selectivity -6 dB at ±6 kHz; adj. channel rejection -60 dB; image response -40 dB; audio output 3 W at 10% dist.; RF output 4 W (AM), 12 W (PEP); max. modulation 100%; frequency tolerance ±0.003%; controls: squelch, clarifier (±1.5 kHz), local/distance switch, switchable noise blanker; S/RF meter; TX and RX indicators; PA capability; PA and external speaker jacks; 13.8-V d.c. positive or negative ground; 2%s" H × 7%4" W × 10%s" D.

#### 4012 Ranger "T" Mobile Transceiver

#### **TEXAS INSTRUMENTS**

#### SM-172 AM/SSB Mobile Transceiver

40-channel computer-controlled AM/SSB mobile transceiver; receiver sensitivity 0.6  $\mu$ V at 10 dB S + N/N (AM), 0.4  $\mu$ V at 10 dB S + N/N (SSB); adj. channel rejection 60 dB; image response -60 dB; audio output 3 W into 3.2 ohms at 5% dist.; RF output 4 W (AM), 12 W (PEP); spurious emissions -60 dB; carrier suppression 40 dB; max. modulation 100%; frequency tolerance ±0.002%; all transceiver functions controlled and monitored from control head: five-digit LED channel number, SSB mode, signal strength, and SWR display; channel select, volume, squelch, PTT, busy and empty channel scan, digital selective call; automatic clarification with other TI CB radios; computer-monitored SWR shuts down transmitter and displays warning if SWR is too high; modular design consists of transceiver unit, control head, and speaker; 13.8-V d.c. positive or negative ground \$325.00

#### TRAM

#### 042 Mobile Transceiver

40-channel; 4 W audio output at 10% dist.;

sensitivity 0.5  $\mu$ V at 10 dB S + N/N; adj.



# For the serious CB'er... an indoor antenna Colled the Antenna Ment PBS 3

The Pacer people offer the only indoor gain base station antenna on the market designed especially for apartment dwelling CB'ers. Lightweight, portable and POWERFUL, the 64" AntennaMent is free standing and completely collapsible. Made of Pacer's Military grade fiberglass, this base antenna goes anywhere indoors and outdoors a transceiver can go. The AntennaMent handles 500 watts and operates across all 40 channels with an SWR of 1.2:1.

For travelers, campers and stay-at-home CB buffs, another Pacer quality product ... for the serious CB'er.

Suggested retail price \$34.95.

Quality and performance across 40 channels . . . for the serious CB'er from



Manufactured in the USA. Progress, inc. 3321 N.W. 79th Avenue Miami, Florida 33122

CIRCLE NO. 29 ON FREE INFORMATION CARD

#### **D12 Mobile Transceiver**

40-channels with PLL; 3 W audio output at 10% dist.; sensitivity 0.7  $\mu$ V at 10 dB S + N/N; adj. channel rejection -55 dB; RF output 4 W; CB/PA and local/distance switches; volume/mike gain and ANL/ squelch controls; PTT mike; 13.8-V d.c. positive or negative ground; 2½° H × 5½″ W × 6½° D ...... \$165.00

#### AM/SSB

#### D62 AM/SSB Mobile Transceiver

40-channels with PLL; features include ANL, RF noise blanker, RF gain control, SWR meter, mike gain control; antenna monitor warns of antenna system failure; LED digital channel display; 13.8-V d.c. positive or negative ground ..... \$450.00

#### ULTRA

#### **402 Mobile Transceiver**

40-channel mobile transceiver; controls: squelch, RF gain, delta tune, switchable ANL and noise blanker; TX, RX, and modulation indicators; S/RF meter; digital channel display; PA capability... \$159.95

#### 401 Mobile Transceiver

40-channel mobile transceiver; controls: delta tune; squelch; S/RF meter; ANL; TX indicator; PA capability ...... \$129.95



#### 405 Mobile Transceiver

#### UTAC

#### **TRX-500 Mobile Transceiver**

#### VECTOR

#### 780 Mobile Transceiver

40-channels (PLL synthesized); dual-conversion receiver sensitivity 0.5  $\mu$ V at 10 dB S + N/N; selectivity -6 dB at ±2.8 kHz; image response -80 dB; spurious response -80 dB; audio output 5 W at 10% dist.; RF output 4 W; spurious emissions -70 dB TX; max. modulation 100%; frequency tolerance ±0.002%; controls: ANL switch; NB switch; squelch; external speaker jack; S/RF meter; RF gain control; digital channel indicator; PA capability; internal/external speaker switch; delta tune; channel scan & speed control; push button microphone channel control; instant Ch 9 button; 13.8-V d.c.; 27/8" H ×  $6_{8''} W \times 8'' D \dots$ \$239.00 770. Same as 780 except without delta tune or noise blanker; has tone control switch; TX light ..... \$189.00

#### XII Mobile Transceiver

40-channel (PLL synthesized); dual-conversion receiver sensitivity 0.5  $\mu$ V at 10 dB S + N/N; selectivity -3 dB at ±3 kHz; adj. channel rejection -50 dB; audio output 4 W at 10% dist.; RF output 4 W; spurious emissions -70 dB; max. modulation 100%; controls: switchable ANL & noise blanker; squelch; external speaker jack; S/RF meter; RF gain control; has PA facilities; digital channel indicator; tone control; TX & mod. lights; 13.8-V d.c. positive or negative ground;  $2^{1}/_{4}$ " H ×  $6^{1}/_{2}$ " W ×  $8^{1}/_{2}$ " D ...... \$219.00 X. Similar to XII but without noise blanker or tone control ...... \$209.00

#### XTAL

#### XCB-880 AM-FM/8-Track/C8 Mobile

Combines 40-channel (PLL synthesized)

#### XC8-88 AM-FM/8-Track/C8 Mobile

Combines 23-channel transceiver, AM-FM stereo receiver, and 8-track player; receiver sensitivity 0.5  $\mu$ V at 10 dB S + N/N; selectivity -6 dB at ±6 kHz; adj. channel rejection -60 dB; audio output 4 W at 10% dist.; RF output 4 W; controls: squelch; ANL; supplied with microphone; 13.8-V d.c. positive or negative ground;  $2^{3}/_{4}$ " H ×  $7^{3}/_{2}$ " W ×  $7^{3}/_{8}$ " D . . . . . . . . . . . \$349.95

#### XCB-28 AM-FM/8-Track/CB Mobile

#### XCB-40 Modular Mobile Transceiver

40-channel (PLL synthesized) modular mobile transceiver; dual-conversion receiver sensitivity 0.5  $\mu$ V at 10 dB S + N/N; selectivity -6 dB at ±5 kHz; adj. channel rejection -50 dB; spurious response -50 dB; audio output 3 W at 10% dist.; RF output 4 W; max. modulation 100%; frequency tolerance ±0.005%; controls (on microphone): squelch, on-off/volume, channel selector; digital channel display and TX/ RX indicator lights on microphone; ANL; external speaker jack; supplied with microphone; 13.8-V d.c. negative ground, max. current drain 1.6 A; 15/8" H × 71/8" W × 61/4" D ...... \$199.95

#### **XCB-71 Mobile Transceiver**

40-channel (PLL synthesized) mobile transceiver; dual-conversion receiver sensitivity 0.5  $\mu$ V at 10 dB S + N/N; selectivity -6 dB at ±4 kHz, -30 dB at ±10 kHz, -60 dB at ±40 kHz; adj. channel rejection -60 dB; spurious response -50 dB; audio output 4 W at 10% dist.; RF output 4 W; max. modulation 100%; frequency tolerance ±0.005%; controls: switchable ANL, squelch, delta tune, aux. volume control on microphone; S/RF meter; PA capability; external speaker jack; supplied with microphone; 13.8-V d.c. negative ground, max. current drain 1.4 A; 2%s" H × 7½" W × 8½" D ...... \$179.95

HY-GAIN DE PUERTO RICO, INC. 1320 South Dixie Highway, Miami, Fla. 33146	
HY-GAIN ELECTRONICS CORPORATION 8601 Northeast Highway 6, Lincoln, Neb. 68505	
INSIDER, Scarbrough Laboratories	89
Box 605, 540 South St., Piqua, O. 45356 JFD ELECTRONICS CORPORATION Pine Tree Road, Oxford, N.C. 27565	89, 99, 105, 113
J.I.L. CORPORATION OF AMERICA 737 W. Artesia Blvd., Compton, Cal. 90220	53, 89
JOHNSON, E.F. CO., Personal Communications Div 1401 Sixth Ave. South, Clear Lake, Ia. 50428	
KALIMAR INC.	54, 89
P.O. Box 310, Chesterfield, Mo. 63017 KMM CORPORATION	
P.O. Box 31524, Dallas, Tex. 75231 KODIAK, American Modular Electronics	99
6964 Plainfield Rd., Cincinnati, O. 45236 KRACO ENTERPRISES, INC. 505 E. Euclid Ave., Compton, Cal. 90244	
505 E. Euclid Ave., Compton, Cal. 90244 KRIKET, Acoustic Fiber Sound Systems, Inc.	105
P.O. Roy 50829 Indiananolis Ind 46250	
N144 W5660 Pioneer Rd Cedarburg Wis 53012	
LAFAYETTE RADIO ELECTRONICS CORP. 111 Jericho Tumpike, Syosset, N.Y. 11791 LAKE COMMUNICATIONS INC. 1948 E Lehigh Rd., Glenview, III. 60025 LEADER INSTRUMENTS CORP. 151 Duracti St. Plainier, M.Y. 11002	
LAKE COMMUNICATIONS INC.	99, 106, 113 56, 89
1948 E Lehigh Rd., Glenview, Ill. 60025	
151 Dupont St., Plainview, N.Y. 11803	
MAGITRAN CO.	
311 E. Park St., Moonachie, N.J. 07074 MAYCOM COMMUNICATIONS PRODUCTS Stevensville, Mich. 49127	
MEDALLION Div. of Midland International	
1900 Johnson Dr. at State Line, Shawnee Mission, Kan. MIDLAND INTERNATIONAL CORP.	. 66205
P.O. Box 1903, Kansas City, Mo. 64141 MILLER, J.W., Div. Bell Industries	114
19070 Reyes Ave., Compton, Cal. 90224	
MONOBEAM ANTENNAS, INC. 20 Jones St., New Rochelle, N.Y. 10802 MOTOROLA COMMUNICATIONS DIV.	
1301 Algonduin Hd., Schaumburg, III, 60172	
MOUNTIE, Magni-Power Co.	
Box 122, Wooster, O. 44691 MURA CORPORATION	
Box 122, Wooster, O. 44691 MURA CORPORATION 177 Cantiague Rock Rd., Westbury, N.Y. 11590	90, 100, 106, 114
Box 122, Wooster, O. 44691 MURA CORPORATION 177 Cantiague Rock Rd., Westbury, N.Y. 11590 NPC, Nucleonic Products Company 6660 Variel Ave. Canoga Park Cal 91303	90, 100, 106, 114
Box 122, Wooster, O. 44691 MURA CORPORATION 177 Cantiague Rock Rd., Westbury, N.Y. 11590 NPC, Nucleonic Products Company 6660 Variel Ave., Canoga Park, Cal. 91303 NYE VIKING Wm N. Nuc Company.	90, 100, 106, 114
Box 122, Wooster, O. 44691 MURA CORPORATION 177 Cantiague Rock Rd., Westbury, N.Y. 11590 NPC, Nucleonic Products Company 6660 Variel Ave., Canoga Park, Cal. 91303 NYE VIKING, Wm. N. Nye Company, Inc. 1614 130th Ave., N.E., Bellevue, Wash. 98005 PACE COMMUNICATIONS, Pathcom, Inc.	90, 100, 106, 114
Box 122, Wooster, O. 44691 MURA CORPORATION 177 Cantiague Rock Rd., Westbury, N.Y. 11590 NPC, Nucleonic Products Company 6660 Variel Ave., Canoga Park, Cal. 91303 NYE VIKING, Wm. N. Nye Company, Inc. 1614 130th Ave., N.E., Bellevue, Wash. 98005 PACE COMMUNICATIONS, Pathcom, Inc. 24049 S. Frampton Ave., Harbor City, Cal. 90710	90, 100, 106, 114 
Box 122, Wooster, O. 44691 MURA CORPORATION 177 Cantiague Rock Rd., Westbury, N.Y. 11590 NPC, Nucleonic Products Company 6660 Variel Ave., Canoga Park, Cal. 91303 NYE VIKING, Wm. N. Nye Company, Inc. 1614 130th Ave., N.E., Bellevue, Wash. 98005 PACE COMMUNICATIONS, Pathcom, Inc. 24049 S. Frampton Ave., Harbor City, Cal. 90710 PACER, Progress Inc. 3321 N.W. 79th Ave., Miami, Fla. 33122	90, 100, 106, 114 
Box 122, Wooster, O. 44691 MURA CORPORATION 177 Cantiague Rock Rd., Westbury, N.Y. 11590 NPC, Nucleonic Products Company 6660 Variel Ave., Canoga Park, Cal. 91303 NYE VIKING, Wm. N. Nye Company, Inc. 1614 130th Ave., N.E., Bellevue, Wash. 98005 PACE COMMUNICATIONS, Pathcom, Inc. 24049 S. Frampton Ave., Harbor City, Cal. 90710 PACER, Progress Inc. 3321 N.W. 79th Ave., Miami, Fla. 33122	90, 100, 106, 114 
Box 122, Wooster, O. 44691 MURA CORPORATION 177 Cantiague Rock Rd., Westbury, N.Y. 11590 NPC, Nucleonic Products Company 6660 Variel Ave., Canoga Park, Cal. 91303 NYE VIKING, Wm. N. Nye Company, Inc. 1614 130th Ave., N.E., Bellevue, Wash. 98005 PACE COMMUNICATIONS, Pathcom, Inc. 24049 S. Frampton Ave., Harbor City, Cal. 90710 PACER, Progress Inc. 3321 N.W. 79th Ave., Miami, Fla. 33122 PAL ELECTRONICS CO. 2614 E. Adams, Phoenix, Ariz. 85034 PALOMAR ELECTRONICS CORP. 665 Opper St., Escondido, Cal. 92025	90, 100, 106, 114 
Box 122, Wooster, O. 44691 MURA CORPORATION 177 Cantiague Rock Rd., Westbury, N.Y. 11590 NPC, Nucleonic Products Company 6660 Variel Ave., Canoga Park, Cal. 91303 NYE VIKING, Wm. N. Nye Company, Inc. 1614 130th Ave., N.E., Bellevue, Wash. 98005 PACE COMMUNICATIONS, Pathcom, Inc. 24049 S. Frampton Ave., Harbor City, Cal. 90710 PACER, Progress Inc. 3321 N.W. 79th Ave., Miami, Fla. 33122 PAL ELECTRONICS CO. 2614 E. Adams, Phoenix, Ariz. 85034 PALOMAR ELECTRONICS CORP. 665 Opper St., Escondido, Cal. 92025 PANASONIC, Matsushita Electric Corp. of America	90, 100, 106, 114 
Box 122, Wooster, O. 44691 MURA CORPORATION 177 Cantiague Rock Rd., Westbury, N.Y. 11590 NPC, Nucleonic Products Company	90, 100, 106, 114 
Box 122, Wooster, O. 44691 MURA CORPORATION 177 Cantiague Rock Rd., Westbury, N.Y. 11590 NPC, Nucleonic Products Company 6660 Variel Ave., Canoga Park, Cal. 91303 NYE VIKING, Wm. N. Nye Company, Inc. 1614 130th Ave., N.E., Bellevue, Wash. 98005 PACE COMMUNICATIONS, Pathcom, Inc. 24049 S. Frampton Ave., Harbor City, Cal. 90710 PACER, Progress Inc. 3321 N.W. 79th Ave., Miami, Fla. 33122 PAL ELECTRONICS CO. 2614 E. Adams, Phoenix, Ariz. 85034 PALOMAR ELECTRONICS CORP. 665 Opper St., Escondido, Cal. 92025 PANASONIC, Matsushita Electric Corp. of America One Panasonic Way, Secaucus, N.J. 07094 PARA DYNAMICS CORPORATION 14501 N. 73rd St., Scottsdale, Ariz. 85260	90, 100, 106, 114 
Box 122, Wooster, O. 44691 MURA CORPORATION 177 Cantiague Rock Rd., Westbury, N.Y. 11590 NPC, Nucleonic Products Company 6660 Variel Ave., Canoga Park, Cal. 91303 NYE VIKING, Wm. N. Nye Company, Inc. 1614 130th Ave., N.E., Bellevue, Wash. 98005 PACE COMMUNICATIONS, Pathcom, Inc. 24049 S. Frampton Ave., Harbor City, Cal. 90710 PACER, Progress Inc. 3321 N.W. 79th Ave., Miami, Fla. 33122 PALEECTRONICS CO. 2614 E. Adams, Phoenix, Ariz. 85034 PALOMAR ELECTRONICS CORP. 665 Opper St., Escondido, Cal. 92025 PANASONIC, Matsushita Electric Corp. of America. One Panasonic Way, Secaucus, N.J. 07094 PARA DYNAMICS CORPORATION 14501 N. 73rd St., Scottsdale, Ariz. 85260 PEARCE-SIMPSON, Div. Gladding Corp. P.O. Box 520800, Biscayne Annex, Miami, Fla. 33152	90, 100, 106, 114 
Box 122, Wooster, O. 44691 MURA CORPORATION 177 Cantiague Rock Rd., Westbury, N.Y. 11590 NPC, Nucleonic Products Company 6660 Variel Ave., Canoga Park, Cal. 91303 NYE VIKING, Wm. N. Nye Company, Inc. 1614 130th Ave., N.E., Bellevue, Wash. 98005 PACE COMMUNICATIONS, Pathcom, Inc. 24049 S. Frampton Ave., Harbor City, Cal. 90710 PACER, Progress Inc. 3321 N.W. 79th Ave., Miami, Fla. 33122 PAL ELECTRONICS CO. 2614 E. Adams, Phoenix, Ariz. 85034 PALOMAR ELECTRONICS CORP. 665 Opper St., Escondido, Cal. 92025 PANASONIC, Matsushita Electric Corp. of America. One Panasonic Way, Secaucus, N.J. 07094 PARA DYNAMICS CORPORATION 14501 N. 73rd St., Scottsdale, Ariz. 85260 PEARCE-SIMPSON, Div. Gladding Corp. P.O. Box 520800, Biscayne Annex, Miami, Fla. 33152 JC PENNEY COMPANY, INC. 1301 Avenue of the Americas, New York, N.Y. 10019 PRESIDENT ELECTRONICS, INC.	90, 100, 106, 114 
Box 122, Wooster, O. 44691 MURA CORPORATION 177 Cantiague Rock Rd., Westbury, N.Y. 11590 NPC, Nucleonic Products Company 6660 Variel Ave., Canoga Park, Cal. 91303 NYE VIKING, Wm. N. Nye Company, Inc. 1614 130th Ave., N.E., Bellevue, Wash. 98005 PACE COMMUNICATIONS, Pathcom, Inc. 24049 S. Frampton Ave., Harbor City, Cal. 90710 PACER, Progress Inc. 3321 N.W. 79th Ave., Miami, Fla. 33122 PAL ELECTRONICS CO. 2614 E. Adams, Phoenix, Ariz. 85034 PALOMAR ELECTRONICS CORP. 665 Opper St., Escondido, Cal. 92025 PANASONIC, Matsushita Electric Corp. of America. One Panasonic Way, Secaucus, N.J. 07094 PARA DYNAMICS CORPATION 14501 N. 73rd St., Scottsdale, Ariz. 85260 PEARCE-SIMPSON, Div. Gladding Corp. P.O. Box 520800, Biscayne Annex, Miami, Fla. 33152 JC PENNEY COMPANY, INC. 1301 Avenue of the Americas, New York, N.Y. 10019 PRESIDENT ELECTRONICS, INC. 16691 Hale Ave., Irvine, Cal. 92714	90, 100, 106, 114 
Box 122, Wooster, O. 44691 MURA CORPORATION 177 Cantiague Rock Rd., Westbury, N.Y. 11590 NPC, Nucleonic Products Company 6660 Variel Ave., Canoga Park, Cal. 91303 NYE VIKING, Wm. N. Nye Company, Inc. 1614 130th Ave., N.E., Bellevue, Wash. 98005 PACE COMMUNICATIONS, Pathcom, Inc. 24049 S. Frampton Ave., Harbor City, Cal. 90710 PACER, Progress Inc. 3321 N.W. 79th Ave., Miami, Fla. 33122 PAL ELECTRONICS CO. 2614 E. Adams, Phoenix, Ariz. 85034 PALOMAR ELECTRONICS CORP. 665 Opper St., Escondido, Cal. 92025 PANASONIC, Matsushita Electric Corp. of America. One Panasonic Way, Secaucus, N.J. 07094 PARA DYNAMICS CORPORATION 14501 N. 73rd St., Scottsdale, Ariz. 85260 PEARCE-SIMPSON, Div. Gladding Corp. P.O. Box 520800, Biscayne Annex, Miami, Fla. 33152 JC PENNEY COMPANY, INC. 1301 Avenue of the Americas, New York, N.Y. 10019 PRESIDENT ELECTRONICS, INC. 16691 Hale Ave., Ivine, Cal. 92714 RAIDER CORPORATION 29245 Stephenson Highway, Madison Heights, Mich. 48	90, 100, 106, 114 
Box 122, Wooster, O. 44691 MURA CORPORATION 177 Cantiague Rock Rd., Westbury, N.Y. 11590 NPC, Nucleonic Products Company 6660 Variel Ave., Canoga Park, Cal. 91303 NYE VIKING, Wm. N. Nye Company, Inc. 1614 130th Ave., N.E., Bellevue, Wash. 98005 PACE COMMUNICATIONS, Pathcom, Inc. 24049 S. Frampton Ave., Harbor City, Cal. 90710 PACER, Progress Inc. 3321 N.W. 79th Ave., Miami, Fla. 33122 PAL ELECTRONICS CO. 2614 E. Adams, Phoenix, Ariz. 85034 PALOMAR ELECTRONICS CORP. 665 Opper St., Escondido, Cal. 92025 PANASONIC, Matsushita Electric Corp. of America. One Panasonic Way, Secaucus, N.J. 07094 PARA DYNAMICS CORPORATION 14501 N. 73rd St., Scottsdale, Ariz. 85260 PEARCE-SIMPSON, Div. Gladding Corp. P.O. Box 520800, Biscayne Annex, Miami, Fla. 33152 JC PENNEY COMPANY, INC. 1301 Avenue of the Americas, New York, N.Y. 10019 PRESIDENT ELECTRONICS, INC. 16691 Hale Ave., Irvine, Cal. 92714 RAIDER CORPORATION 29245 Stephenson Highway, Madison Heights, Mich. 48 RAY JEFFERSON Main & Cotton Streets, Philadelphia, Pa. 19127	90, 100, 106, 114 
Box 122, Wooster, O. 44691 MURA CORPORATION 177 Cantiague Rock Rd., Westbury, N.Y. 11590 NPC, Nucleonic Products Company 6660 Variel Ave., Canoga Park, Cal. 91303 NYE VIKING, Wm. N. Nye Company, Inc. 1614 130th Ave., N.E., Bellevue, Wash. 98005 PACE COMMUNICATIONS, Pathcom, Inc. 24049 S. Frampton Ave., Harbor City, Cal. 90710 PACER, Progress Inc. 3321 N.W. 79th Ave., Miami, Fla. 33122 PAL ELECTRONICS CO. 2614 E. Adams, Phoenix, Ariz. 85034 PALOMAR ELECTRONICS CORP. 665 Opper St., Escondido, Cal. 92025 PANASONIC, Matsushita Electric Corp. of America. One Panasonic Way, Secaucus, N.J. 07094 PARA DYNAMICS CORPORATION 14501 N. 73rd St., Scottsdale, Ariz. 85260 PEARCE-SIMPSON, Div. Gladding Corp. P.O. Box 520800, Biscayne Annex, Miami, Fla. 33152 JC PENNEY COMPANY, INC. 1301 Avenue of the Americas, New York, N.Y. 10019 PRESIDENT ELECTRONICS, INC. 16691 Hale Ave., Irvine, Cal. 92714 RAIDER CORPORATION 29245 Stephenson Highway, Madison Heights, Mich. 48 RAY JEFFERSON Main & Cotton Streets, Philadelphia, Pa. 19127 RCA, Distributor & Special Products Div. 2000 Clements Bridge Rd., Deotford, N.J. 08096	90, 100, 106, 114 
Box 122, Wooster, O. 44691 MURA CORPORATION 177 Cantiague Rock Rd., Westbury, N.Y. 11590 NPC, Nucleonic Products Company 6660 Variel Ave., Canoga Park, Cal. 91303 NYE VIKING, Wm. N. Nye Company, Inc. 1614 130th Ave., N.E., Bellevue, Wash. 98005 PACE COMMUNICATIONS, Pathcom, Inc. 24049 S. Frampton Ave., Harbor City, Cal. 90710 PACER, Progress Inc. 3321 N.W. 79th Ave., Miami, Fla. 33122 PAL ELECTRONICS CO. 2614 E. Adams, Phoenix, Ariz. 85034 PALOMAR ELECTRONICS CORP. 665 Opper St., Escondido, Cal. 92025 PANASONIC, Matsushita Electric Corp. of America. One Panasonic Way, Secaucus, N.J. 07094 PARA DYNAMICS CORPORATION 14501 N. 73rd St., Scottsdale, Ariz. 85260 PEARCE-SIMPSON, Div. Gladding Corp. P.O. Box 520800, Biscayne Annex, Miami, Fla. 33152 JC PENNEY COMPANY, INC. 1301 Avenue of the Americas, New York, N.Y. 10019 PRESIDENT ELECTRONICS, INC. 16691 Hale Ave., Irvine, Cal. 92714 RAIDER CORPORATION 29245 Stephenson Highway, Madison Heights, Mich. 48 RAY JEFFERSON Main & Cotton Streets, Philadelphia, Pa. 19127 RCA, Distributor & Special Products Div. 2000 Clements Bridge Rd., Deptford, N.J. 08096 REALISTIC, Radio Shack. 2617 W. 7th St., Fort Worth, Tex. 76107	90, 100, 106, 114 
Box 122, Wooster, O. 44691 MURA CORPORATION 177 Cantiague Rock Rd., Westbury, N.Y. 11590 NPC, Nucleonic Products Company 6660 Variel Ave., Canoga Park, Cal. 91303 NYE VIKING, Wm. N. Nye Company, Inc. 1614 130th Ave., N.E., Bellevue, Wash. 98005 PACE COMMUNICATIONS, Pathcom, Inc. 24049 S. Frampton Ave., Harbor City, Cal. 90710 PACER, Progress Inc. 3321 N.W. 79th Ave., Miami, Fla. 33122 PAL ELECTRONICS CO. 2614 E. Adams, Phoenix, Ariz. 85034 PALOMAR ELECTRONICS CORP. 665 Opper St., Escondido, Cal. 92025 PANASONIC, Matsushita Electric Corp. of America. One Panasonic Way, Secaucus, N.J. 07094 PARA DYNAMICS CORPORATION 14501 N. 73rd St., Scottsdale, Ariz. 85260 PEARCE-SIMPSON, Div. Gladding Corp. P.O. Box 520800, Biscayne Annex, Miami, Fla. 33152 JC PENNEY COMPANY, INC. 1301 Avenue of the Americas, New York, N.Y. 10019 PRESIDENT ELECTRONICS, INC. 16691 Hale Ave., Irvine, Cal. 92714 RAIDER CORPORATION 29245 Stephenson Highway, Madison Heights, Mich. 48 RAY JEFFERSON Main & Cotton Streets, Philadelphia, Pa. 19127 RCA, Distributor & Special Products Div. 2000 Clements Bridge Rd., Deptford, N.J. 08096 REALISTIC, Radio Shack 2617 W. 7th St., Fort Worth, Tex. 76107 REGENCY ELECTRONICS, INC. 7707 Records St., Indianapolis, Ind. 46226	90, 100, 106, 114 
Box 122, Wooster, O. 44691 MURA CORPORATION 177 Cantiague Rock Rd., Westbury, N.Y. 11590 NPC, Nucleonic Products Company 6660 Variel Ave., Canoga Park, Cal. 91303 NYE VIKING, Wm. N. Nye Company. Inc. 1614 130th Ave., N.E., Bellevue, Wash. 98005 PACE COMMUNICATIONS, Pathcom, Inc. 24049 S. Frampton Ave., Harbor City, Cal. 90710 PACER, Progress Inc. 3321 N.W. 79th Ave., Miami, Fla. 33122 PAL ELECTRONICS CO. 2614 E. Adams, Phoenix, Ariz. 85034 PALOMAR ELECTRONICS CORP. 665 Opper St., Escondido, Cal. 92025 PANASONIC, Matsushita Electric Corp. of America. One Panasonic Way, Secaucus, N.J. 07094 PARA DYNAMICS CORPORATION 14501 N. 73rd St., Scottsdale, Ariz. 85260 PEARCE-SIMPSON, Div. Gladding Corp. P.O. Box 520800, Biscayne Annex, Miami, Fla. 33152 JC PENNEY COMPANY, INC. 1301 Avenue of the Americas, New York, N.Y. 10019 PRESIDENT ELECTRONICS, INC. 16691 Hale Ave., Irvine, Cal. 92714 RAIDER CORPORATION 29245 Stephenson Highway, Madison Heights, Mich. 48 RAY JEFFERSON Main & Cotton Streets, Philadelphia, Pa. 19127 RCA, Distributor & Special Products Div. 2000 Clements Bridge Rd., Deptford, N.J. 08096 REALISTIC, Radio Shack 2617 W. 7th St., Fort Worth, Tex. 76107 REGENCY ELECTRONICS, INC. 7707 Records St., Indianapolis, Ind. 46226 REPCO PRODUCTS, INC.	90, 100, 106, 114 
Box 122, Wooster, O. 44691 MURA CORPORATION 177 Cantiague Rock Rd., Westbury, N.Y. 11590 NPC, Nucleonic Products Company	90, 100, 106, 114 
Box 122, Wooster, O. 44691 MURA CORPORATION 177 Cantiague Rock Rd., Westbury, N.Y. 11590 NPC, Nucleonic Products Company 6660 Variel Ave., Canoga Park, Cal. 91303 NYE VIKING, Wm. N. Nye Company. Inc. 1614 130th Ave., N.E., Bellevue, Wash. 98005 PACE COMMUNICATIONS, Pathcom, Inc. 24049 S. Frampton Ave., Harbor City, Cal. 90710 PACER, Progress Inc. 3321 N.W. 79th Ave., Miami, Fla. 33122 PAL ELECTRONICS CO. 2614 E. Adams, Phoenix, Ariz. 85034 PALOMAR ELECTRONICS CORP. 665 Opper St., Escondido, Cal. 92025 PANASONIC, Matsushita Electric Corp. of America. One Panasonic Way, Seciaucus, N.J. 07094 PARA DYNAMICS CORPORATION 14501 N. 73rd St., Scottsdale, Ariz. 85260 PEARCE-SIMPSON, Div. Gladding Corp. P.O. Box 520800, Biscayne Annex, Miami, Fla. 33152 JC PENNEY COMPANY, INC. 1301 Avenue of the Americas, New York, N.Y. 10019 PRESIDENT ELECTRONICS, INC. 16691 Hale Ave., Irvine, Cal. 92714 RAIDER CORPORATION 29245 Stephenson Highway, Madison Heights, Mich. 48 RAY JEFFERSON Main & Cotton Streets, Philadelphia, Pa. 19127 RCA, Distributor & Special Products Div. 2000 Clements Bridge Rd., Deptford, N.J. 08096 REALISTIC, Radio Shack. 2617 W. 7th St., Fort Worth, Tex. 76107 REGENCY ELECTRONICS, INC. 7707 Records St., Indianapolis, Ind. 46226 REPCO PRODUCTS, INC. 4800 Oakman Bivd., Dearborn, Mich. 48121	90, 100, 106, 114 
Box 122, Wooster, O. 44691 MURA CORPORATION 177 Cantiague Rock Rd., Westbury, N.Y. 11590 NPC, Nucleonic Products Company	90, 100, 106, 114 114 115 58,73 60, 90, 100 90, 100 60, 73, 115 60, 73, 90 115 61, 74 61, 74 61, 74 90, 100 1071 61, 74 91, 100, 106, 115 62 62, 74 115 91, 100 91, 100

ROGERS ELECTRO-MATICS, INC. Box 186, Syracuse, Ind. 46567	
ROYAL SOUND COMPANY, INC. 248 Buffalo Ave., Freeport, N.Y. 11520	
ROYCE ELECTRONICS CORP. 1746 Levee Road, North Kansas City, Mo. 64116	63, 76, 91, 106, 116
RYSTL ELECTRONICS CORP. 328 N. W. 170th St., North Miarni Beach, Fla. 33169	
SBE, INC. 220 Airport Blvd., Watsonville, Cal. 95076	
SEARS, ROEBUCK AND CO. Sears Tower, Chicago, Ill. 60684	
SENCORE, INC. 3200 Sencore Dr., Sioux Falls, N.D. 57107	
SHAKESDEADE COMDANY	
P.O. Box 246, Columbia, S.C. 29202 SHARP ELECTRONICS CORP. 10 Keystone Place, Paramus, N.J. 07652	
SHURE BROTHERS, INC. 222 Hartrey Ave., Evanston, III. 60204 SIGNAL ENGINEERING	107
SIGNAL ENGINEERING	
SIGNAL ENGINEERING 11348 Churton Ave., Los Altos, Cal. 94022 SILTRONIX, A Cubic Corp. Co. 330 Via El Centro, Oceanside, Cal. 92054 SOLITRON DEVICES, INC.	
SOLITRON DEVICES, INC.	
256 Oak Tree Rd., Tappan, N.Y. 10983 SONAR RADIO CORPORATION 3918 N. 29th Ave., Hollywood, Fla. 33020	
SPARKOMATIC CORP. Millord, Pa. 18337	66, 76
SPRAGUE PRODUCTS COMPANY	
North Adams, Mass. 01247 STACO INCORPORATED	
2240 E. Third St., Dayton, O. 45403 STANDARD COMMUNICATIONS CORP.	
P.O. Box 92151, Los Angeles, Cal. 90009 STONER	
John Hancock Bidg., Mercer Island, Wash. 98040 SUPEREX ELECTRONICS CORP.	
51 Ludiow St., Yonkers, N.Y. 10750 SUPER SLIDE, Gamber-Johnson, Inc.	
801 Francis St., Stevens Point, Wis. 54481 SURVEYOR MANUFACTURING CORP.	66, 76, 92
7 Electronics Court, Madison Heights, Mich. 48071	
SYLVANIA, GTE Sylvania Incorporated	
SYLVANIA, GTE Sylvania Incorporated 100 First Ave., Waltham, Mass. 02154 SYT CORPORATION	
SYLVANIA, GTE Sylvania Incorporated 100 First Ave., Waltham, Mass. 02154 SYT CORPORATION 1220 Barranca, El Paso, Tex. 79935 TABGET S&A Electronics	
SYLVANIA, GTE Sylvania Incorporated 100 First Ave., Waltham, Mass. 02154 SYT CORPORATION 1220 Barranca, El Paso, Tex. 79935 TABGET S&A Electronics	
SYLVANIA, GTE Sylvania Incorporated 100 First Ave., Waltham, Mass. 02154 SYT CORPORATION 1220 Barranca, El Paso, Tex. 79935 TARGET, S&A Electronics 202 W. Florence St., Toledo, O. 43605 TEABERRY ELECTRONICS CORP. 6330 Castleplace Dr., Indianapolis, Ind. 46250 TEKNIK, INC.	
SYLVANIA, GTE Sylvania Incorporated 100 First Ave., Waltham, Mass. 02154 SYT CORPORATION 1220 Barranca, El Paso, Tex. 79935 TARGET, S&A Electronics 202 W. Florence St., Toledo, O. 43605 TEABERRY ELECTRONICS CORP. 6330 Castleplace Dr., Indianapolis, Ind. 46250 TEKNIK, INC. 1193 South 400 West, Salt Lake City, Utah 84101 TELCO PRODUCTS CORP.	
SYLVANIA, GTE Sylvania Incorporated 100 First Ave., Waltham, Mass. 02154 SYT CORPORATION 1220 Barranca, El Paso, Tex. 79935 TARGET, S&A Electronics 202 W. Florence St., Toledo, O. 43605 TEABERRY ELECTRONICS CORP. 6330 Castleplace Dr., Indianapolis, Ind. 46250 TEKNIK, INC. 1193 South 400 West, Salt Lake City, Utah 84101 TELCO PRODUCTS CORP. 44 Sea Cilff Ave., Glen Cove, N.Y. 11542 TELEX COMMUNICATIONS, INC.	
SYLVANIA, GTE Sylvania Incorporated 100 First Ave., Waltham, Mass. 02154 SYT CORPORATION 1220 Barranca, El Paso, Tex. 79935 TARGET, S&A Electronics 202 W. Florence St., Toledo, O. 43605 TEABERRY ELECTRONICS CORP. 6330 Castleplace Dr., Indianapolis, Ind. 46250 TEKNIK, INC. 1193 South 400 West, Salt Lake City, Utah 84101 TELCO PRODUCTS CORP. 44 Sea Cilff Ave., Glen Cove, N.Y. 11542 TELEX COMMUNICATIONS, INC. 9600 Aldrich Ave., S., Minneapolis, Minn. 55420 TENNA CORPORATION	118 92 66, 76 118 118 108
SYLVANIA, GTE Sylvania Incorporated 100 First Ave., Waltham, Mass. 02154 SYT CORPORATION 1220 Barranca, El Paso, Tex. 79935 TARGET, S&A Electronics 202 W. Florence St., Toledo, O. 43605 TEABERRY ELECTRONICS CORP. 6330 Castleplace Dr., Indianapolis, Ind. 46250 TEKNIK, INC. 1193 South 400 West, Salt Lake City, Utah 84101 TELCO PRODUCTS CORP. 44 Sea Cliff Ave., Glen Cove, N.Y. 11542 TELEX COMMUNICATIONS, INC. 9600 Aldrich Ave., S., Minneapolis, Minn. 55420 TENNA CORPORATION 19201 Cranwood Parkway, Cleveland, O., 44128 tenna-lok, Vernitron Corp.	118 92 66, 76 118 118 108
SYLVANIA, GTE Sylvania Incorporated 100 First Ave., Waltham, Mass. 02154 SYT CORPORATION 1220 Barranca, El Paso, Tex. 79935 TARGET, S&A Electronics 202 W. Florence St., Toledo, O. 43605 TEABERRY ELECTRONICS CORP. 6330 Castleplace Dr., Indianapolis, Ind. 46250 TEKNIK, INC. 1193 South 400 West, Salt Lake City, Utah 84101 TELCO PRODUCTS CORP. 44 Sea Cilff Ave., Glen Cove, N.Y. 11542 TELEX COMMUNICATIONS, INC. 9600 Aldrich Ave., S., Minneapolis, Minn. 55420 TENNA CORPORATION 19201 Cranwood Parkway, Cleveland, O., 44128 tenna-lok, Vernitron Corp. 175 Community Drive, Great Neck, N.Y. 11021 TEXAS INSTRUMENTS INCORPORATED	118 92 66, 76 118 118 108 92 118
SYLVANIA, GTE Sylvania Incorporated 100 First Ave., Waltham, Mass. 02154 SYT CORPORATION 1220 Barranca, El Paso, Tex. 79935 TARGET, S&A Electronics 202 W. Florence St., Toledo, O. 43605 TEABERRY ELECTRONICS CORP. 6330 Castleplace Dr., Indianapolis, Ind. 46250 TEKNIK, INC. 1193 South 400 West, Salt Lake City, Utah 84101 TELCO PRODUCTS CORP. 44 Sea Cliff Ave., Glen Cove, N.Y. 11542 TELEX COMMUNICATIONS, INC. 9600 Aldrich Ave., S., Minneapolis, Minn. 55420 TENNA CORPORATION 19201 Cranwood Parkway, Cleveland, O., 44128 tenna-lok, Vernitron Corp. 175 Community Drive, Great Neck, N.Y. 11021 TEXS INSTRUMENTS INCORPORATED D. Boy E612, Dallac	118 92 66,76 118 118 108 92 118 67,78
<ul> <li>SYLVANIA, GTE Sylvania Incorporated</li></ul>	118 92 
<ul> <li>SYLVANIA, GTE Sylvania Incorporated</li></ul>	118 92 
<ul> <li>SYLVANIA, GTE Sylvania Incorporated</li></ul>	118 92 66,76 118 118 108 92 118 67,78 118 93 67,78
<ul> <li>SYLVANIA, GTE Sylvania Incorporated</li></ul>	118 92 66,76 118 118 108 92 118 67,78 118 93 67,78 118
<ul> <li>SYLVANIA, GTE Sylvania Incorporated</li></ul>	118 92 66, 76 118 118 108 92 118 67, 78 118 93 67, 78 118 93 67, 78
<ul> <li>SYLVANIA, GTE Sylvania Incorporated</li></ul>	118 92 66, 76 118 118 108 92 118 92 118 67, 78 118 93 67, 78 118 93 67, 78 118 93 67, 78
<ul> <li>SYLVANIA, GTE Sylvania Incorporated</li></ul>	118 92 66, 76 118 118 108 92 118 67, 78 118 67, 78 118 93 67, 78 118 67, 78 118 93 67, 78 118 68, 78, 118 61 93, 103 68, 78
<ul> <li>SYLVANIA, GTE Sylvania Incorporated</li></ul>	118 92 66,76 118 118 108 92 118 67,78 118 67,78 118 57,78 118 67,78 118 67,78 118 67,78 118 67,78 118
<ul> <li>SYLVANIA, GTE Sylvania Incorporated</li></ul>	118 92 66,76 118 118 108 92 118 57,78 118 57,78 118 93 67,78 118 53 67,78 118 63,78 118 64 78 118 64 78 118 65,78 118 65,78 118 61 93,103 66,76
<ul> <li>SYLVANIA, GTE Sylvania Incorporated</li></ul>	118 92 66,76 118 118 108 92 118 08 92 118 67,78 118 67,78 118 57,78 118 68,78,118 61 93,103 68,78 118 94,103 94,118

## Why buy GE CB? That's what Howard Cosell wanted to know.

"Finally, a company I've actually heard of is making CBs. (A subject, I freely acknowledge, I know little about.) But neither do a lot of people, so on behalf of everyone, I questioned General Electric. Their answers make it abundantly clear why GE is expert in CB."

**COSELL:** Give me one persuasive reason to buy GE CB versus another make.

**GE:** Performance. For instance, our new 40channel models are as powerful as our 23's yet exceed FCC guide lines on interference.

**COSELL:** Another reason?

**GE:** Quality. All GE sets are made with specially designed heavy-duty parts. They continue to perform from 20 below zero to 120 above.

**COSELL:** Impressive. Does GE have any features I won't find in every brand on the shelf?

**GE:** Sure. For example: an antenna warning indicator that lets you know if you're not hooked up right or transmitting with enough power ... a channel priority feature that automatically and continuously monitors any channel you select...

a switchable noise suppressor...

**COSELL:** That's terrific. Now, what have you guys done to make sure your new 40-channel units don't turn out to be turkeys?

**GE:** Researched the devil out of them. With new products, GE's procedure is to place hundreds of units in a test market, then survey the owners and investigate any complaints. We tear down the entire set to find out what's wrong. Once we've isolated the problem we can eliminate it.

**COSELL:** One last question. Do your designers ever think about the guy who'll be using your units?

GE: Absolutely! He's why we do all we can to make our numbers extra legible ...why we position our controls so they're easily reached...why GE mikes are designed for either hand...we even backlight our meters to improve readability.

> **COSELL:** Where does Cosell come out after investigating the subject with my usual thoroughness? *GE. That's more* than you can say about any other CB.

GENERA

Audio Electronics Products Department, Syracuse, N.Y. 13201

ELECTRIC



## **Base Station Transceivers**

#### ALARON

#### **B-5050 Base Station Transceiver**

40-channel (PLL synthesized) base station transceiver; RF output 4 W; max. modulation 90%; controls: squelch, local/distance switch; S/RF meter; PA capability; ANL; TX and RX indicators; PA speaker and front-panel headphone jacks; 115-V a.c. or 12-V d.c. \$129.95

#### BOMAN

#### **CHB-990 Base Transceiver**

40-channel (PLL synthesized) base transceiver; dual-conversion receiver sensitivity 0.5  $\mu$ V at 10 dB S + N/N; selectivity -6 dB at ±5 kHz; adj. channel rejection -60 dB; audio output 4 W at 10% dist.; RF output 3.5 W; spurious emissions -65 dB; max. modulation 100%; controls: RF gain, squelch, tone, switchable ANL and noise blanker, delta tune; S/RF meter; external speaker and headphone jacks; digital channel display; PA capability; 12-V d.c. or 115-V a.c. operation ...... \$269.95

#### BROWNING

#### Golden Eagle Mark IV SSB/AM Base

Comprised of separate transmitter and receiver; dual-conversion receiver 40-chan-



nel (crystal controlled) and continuously tunable (26.965 to 27.595 MHz); sensitivity 0.32  $\mu$ V at 10 dB S + N/N; adj. channel rejection -65 dB; audio output 4 W; controls: RF gain, tone, switchable AGC, switchable ANL, squelch, bandspread, dual noise limiter; S meter; 40-channel (PLL synthesized) transmitter; RF output 12 W (PEP), 4 W (AM); spurious emissions -60 dB; max. modulation 100%; frequency stability ±0.002%; carrier suppression -70 dB; controls: scan rate, AM/SSB spotting, channel reset, LO/HI channel selector; FWD-REF RF/modulation/plate current meter; digital channel display; 117-V a.c.; 63/4" H × 151/2" W × 10" D (each unit)

#### **CB CO-PILOT**

#### Model 14T303 Base Transceiver

40-channel (PLL synthesized) base trans-1977 EDITION ceiver; dual-conversion receiver sensitivity 0.5  $\mu$ V at 10 dB S/N; adj. channel rejection -40 dB; audio output 3 W; RF output 4 W; max. modulation 100%; controls: tone, switchable ANL and noise blanker, delta tune, RF gain, squelch; TX/RX indicators; S/modulation and RF/SWR meters; digital channel display; external speaker. PA speaker, and headphone jacks: PA capability; supplied with microphone; 12-V d.c. positive or negative ground or 120-V a.c. operation;  $4V_4$ " H ×  $10V_8$ " W ×  $12V_4$ " D...... \$239.95

#### COBRA

#### **89XLR Base Station Transceiver**

40-channel (PLL synthesized) base station transceiver; receiver sensitivity 1  $\mu$ V; selectivity -6 dB at ±7 kHz, -60 dB at ±10 kHz; image response -50 dB; audio output 4 W; RF output 4 W; max. modulation 100%; controls: Dynamike gain, squelch, RF gain, delta tune (±1.5 kHz), tone, switchable ANL; S/RF and SWR/modulation meters; digital channel display; PA capability; 120-V a.c. or 13.8-V d.c. positive or negative ground; 5.75" H × 13.375" W × 12.625" D ..... \$289.95

#### **86XLR Base Station Transceiver**

40-channel (PLL synthesized) base station transceiver; receiver sensitivity 1  $\mu$ V; selectivity -6 dB at ±4 kHz, -50 dB at ±10 kHz; image response -40 dB; audio output 2 W; RF output 4 W; max. modulation 100%; controls: Dynamike gain, squeich, delta tune (±1 kHz), switchable ANL; S/RF meter; external speaker jack; 120-V a.c. or 13.8-V d.c. positive or negative ground; 5.91" H × 10.24" W × 8.27" D. \$199.95

#### AM/SSB

#### 135XLR Base Station Transceiver 40-channel (PLL synthesized) base station



transceiver; receiver sensitivity 0.75  $\mu$ V (AM), 0.25  $\mu$ V (SSB); selectivity –6 dB at ±3.8 kHz and –50 dB at ±10 kHz (AM), –6 dB at ±2.2 kHz and –60 dB at ±5 kHz (SSB); image response –50 dB; audio output 3.5 W; RF output 4 W (AM), 12 W (PEP); carrier suppression –40 dB; controls;

squelch. Dynamike gain. RF gain, voice lock (±1.5 kHz AM, ±1 kHz SSB), automatic turn-on, switchable ANL and noise blanker: S/RF/SWR meter; digital channel display; TX and mode indicators; PA capability; digital clock; 120-V a.c. or 13.8-V d.c. positive or negative ground. \$519.95

#### **139XLR Base Station Transceiver**

#### COLT

#### 800 Base Station Transceiver

#### **CORNELL-DUBILIER**

#### Mark 20 Base Station Transceiver

40-channel base station transceiver; receiver sensitivity 0.5  $\mu$ V at 10 dB S + N/N; selectivity -6 dB at ±2 kHz, -70 dB at ±10 kHz; RF output 4 W; spurious emissions -60 dB; max. modulation 100%; controls: tone, squelch, RF gain, fine tune (±1.5 kHz), IF gain, switchable ANL; S/ modulation, RF, and SWR meters; TX and stand-by indicators; PA capability; digital channel display; front-panel headphone jack; 115-V a.c. or 13.8-V d.c. negative ground, 1.7-A max. current drain. \$329.95

#### COURIER

Conqueror 40D Base Transceiver 40-channel (PLL synthesized) base transceiver; controls: RF gain, tone, switchable ANL; digital clock; built-in a.c./d.c. power supply; S/RF meter; digital channel display; PA capability; TX/RX indicators .... \$269.95

#### **Caravelle 40D Base Transceiver**

40-channel (PLL synthesized) base transceiver; controls: RF gain, tone, switchable ANL; built-in a.c./d.c. power supply; S/RF meter; digital channel display; PA capability; TX/RX indicators ...... \$239.95

#### AM/SSB

#### **Centurion PLL 40 Base Transceiver**

#### CRAIG

#### L231 AM/SSB Base Transceiver

40-channel (PLL synthesized) base transceiver; single-conversion receiver sensitivity 0.5  $\mu$ V at 10 dB S + N/N (AM), 0.18 µV at 10 dB S + N/N (SSB); selectivity -6 dB at ±2 kHz; adj. channel rejection -60 dB; image response -60 dB; audio output 3.5 W at 10% dist.; RF output 4 W (AM), 12 W (PEP); spurious emissions -60 dB; max. modulation 100%; frequency tolerance ±0.005%; carrier suppression -50 dB; unwanted sideband rejection -60 dB; controls: clarifier (±800 Hz), RF gain, squelch, two-position antenna switch, switchable ANL and noise blanker; digital channel display; S/RF and SWR meters; modulation and mode indicators; digital clock; external speaker jack; supplied with dynamic microphone; 120-V a.c. or 13.8-V d.c. operation, max. current drain 2.4 A; 5<sup>1</sup>/<sub>16</sub>" H × 17<sup>1</sup>/<sub>16</sub>" W × 10<sup>1</sup>/<sub>2</sub>" D . . . . . 

#### FANON

#### **Fanfare BBODF Base Transceiver**

40-channel (PLL synthesized) base transceiver; controls: RF gain, squelch, tone, switchable ANL; S/RF meter, TX/RX indicators; PA capability; digital channel display; built-in a.c./d.c. power supply ..... \$239.95

#### FIELDMASTER

#### **PRO 400 AM/SSB Base Station**

Three-unit base station composed of CB transceiver, 10-channel programmable VHF monitor receiver, and matching speaker/digital clock; transceiver has 40-channel coverage in AM, LSB and USB modes with phase-locked-loop synthesizer; RF power output 4 W (AM), 12 W PEP (SSB); sensitivity 1  $\mu$ V at 10 dB S + N/N (AM), 0.5  $\mu$ V at 10 dB S + N/N (SSB); selectivity -6 dB at ±3 kHz, -30 dB at ±10 kHz (AM), -6 dB at ±2.1 kHz, -50 dB at ±6 kHz

(SSB); image response -50 dB; delta tune range ±2.5 kHz; audio output 5 W at 10% distortion; carrier suppression-50 dB; unwanted sideband suppression -50 dB: spurious emissions -40 dB; audio response 300-2700 Hz (SSB), 300-3000 Hz (AM); has AGC, noise blanker, variable squelch, tone control, built-in speaker, seven-segment LED channel display, S/RF meter, VSWR bridge, audio compression, PA capability dual-conversion receiver; transceiver unit measures 5.9" H × 13.8" W x 7.9" D. consumes 40 W max. at 117-V a.c., also accepts 12-V d.c. supplies; VHF monitor covers 30-50, 144-148, 148-178, 450-470, and 470-512 MHz ..... \$849.95

#### GEMTRONICS

#### **GTX-5000 Base Transceiver**

40-channel (PLL synthesized) tube transceiver: dual-conversion receiver sensitivity 0.8  $\mu$ V at 10 dB S + N/N; selectivity –6 dB at ±6 kHz; image response –60 dB; spurious response –60 dB; audio output 4 W; RF output 4 W; spurious emissions –60 dB; max. modulation 100%; frequency tolerance ±0.005%; controls: fine tune (±1 kHz), squelch; S/RF meter; TX and RX indicators; PA capability; digital channel display; ANL; noise blanker; external speaker jack; 105-120-V a.c. or 13.6-V d.c., 7 A max. current drain ....... \$329.95

#### **GENERAL ELECTRIC**

#### 3-5B71 Base Station Transceiver

40-channel (PLL synthesized) base station transceiver; dual-conversion receiver sen-



#### HANDIC

#### 4005 Base Station Transceiver

40-channel base station transceiver; RF output 4 W; max. modulation 100%; con-

trols: squelch, switchable ANL; S/RF/ SWR meter; external speaker jack; selective call;  $3V_2$ " H × 17" W × 8" D . . \$279.95

#### 3605 Base Station Transceiver

40-channel (PLL synthesized) base station transceiver; dual-conversion receiver sensitivity 0.6  $\mu$ V at 10 dB S + N/N; selectivity -60 dB at ±10 kHz; audio output 3.5 W at 10% dist.; RF output 4 W; max. modulation 100%; frequency tolerance ±0.005%; controls: squelch, delta tune (±1 kHz), switchable noise blanker; S/RF meter; ANL; PA capability; external speaker jack; selective call; 3" H × 13" W × 8<sup>3</sup>/4" D ... \$249.95

#### **HY-GAIN**

#### **3114 Base Station Transceiver**

#### **3107 Base Station Transceiver**

40-channel (PLL synthesized) base station transceiver; dual-conversion receiver sensitivity 0.5  $\mu$ V at 10 dB S + N/N; selectivity -6 dB at ±6 kHz; adj. channel rejection -50 dB; image response -35 dB; spurious response -40 dB; audio output 3 W at 10% dist.; RF output 4 W; max. modulation 100%; frequency tolerance ±0.001%; controls: squelch, delta tune (±400 kHz); S/RF meter; digital channel display; 117-V a.c.;  $4\vartheta_{16}$ " H ×  $8\vartheta_4$ " W ×  $12\vartheta_6$ " D ...... \$219.95

#### AM/SSB

#### 310B Base Station Transceiver

40-channel (PLL synthesized) base station transceiver; dual-conversion receiver sensitivity 1  $\mu$ V at 10 dB S + N/N (AM), 0.25  $\mu$ V at 10 dB S + N/N (SSB); selectivity -6



dB at  $\pm 6$  kHz (AM), -6 dB at  $\pm 2.4$  kHz (SSB); adj. channel rejection -50 dB; image response -35 dB; spurious response -40 dB; audio output 3 W at 10% dist.; RF output 4 W (AM), 12 W (PEP); max. modulation 100%; frequency tolerance  $\pm 0.001\%$ ; carrier suppression -40

dB; controls: squelch, switchable ANL and noise blanker, RF gain, tone, clarifier ( $\pm$ 600 Hz); S/modulation and RF/SWR meters; external speaker jack; PA capability; digital channel display; TX and RX indicators; digital clock; 117-V a.c. or 12-V d.c.;  $4\%_4$ " H × 16" W × 11" D... \$499.95

#### **E.F. JOHNSON**

Messenger 4250 Base Station Transceiver 40-channel (PLL synthesized) mobile transceiver; receiver sensitivity 0.5  $\mu$ V



at 10 dB S + N/N; audio output 3 W; RF output 4 W; max. modulation 100%; frequency tolerance  $\pm 0.005\%$ ; controls: squelch, speaker/handset switch; S/RF meter; digital channel display with dimmer control; PA capability; external speaker jack; radiotelephone design .... \$259.95

#### **Messenger 4230 Base Station Transceiver**

40-channel (PLL synthesized) base station transceiver; receiver sensitivity  $0.5 \ \mu$ V at 10 dB S + N/N; selectivity –6 dB at ±6 kHz, -60 dB at ±60 kHz; audio output 3W; RF output 4W; max. modulation 100%; frequency tolerance ±0.005%; controls: squelch, switchable ANL, local/extended/ normal range switch; LED S/RF meter; digital channel display with dimmer control; PA capability; external speaker jack; 117-V a.c.; 4.16" H × 11" W × 12.175" D . \$199.95

#### KRACO

#### **4045 Base Station Transceiver**

40-channel (PLL synthesized) base station transceiver; dual-conversion receiver sensitivity 0.6  $\mu$ V at 10 dB S + N/N; adj. channel rejection -80 dB; image response -80 dB; spurious response -70 dB; audio output 4 W at 10% dist.; RF output 4 W; max. modulation 90%; controls: squelch, delta tune (±1 kHz). switchable ANL; S/RF meter; PA capability; external speaker jack; 117-V a.c. or 13.8-V d.c. positive or negative ground. 1.5-A max. current drain;  $3\frac{3}{4}$ " H ×  $12\frac{1}{4}$ " W ×  $9\frac{5}{6}$ " D . . . . . . \$279.95

#### LAFAYETTE

#### Telsat 1140 40-Ch Base Station

40-channel coverage (PLL synthesizer); dual-conversion receiver sensitivity 0.7  $\mu$ V at 10 dB S + N/N; selectivity -45 dB at 10 kHz; image rejection -40 dB; delta tune ±1.2 kHz; spurious rejection -50 dB; RF power output 4 W; 100% max. modulation; PA capability; switchable ANL; squelch; external speaker/PA jack; SWR meter; S/RF meter; has modulation and channel indicators; phone jack; has CB/ PA, tone, local/distant, delta tune switches; 117-V, 50/60 Hz a.c. or 13.8 V d.c.;  $4^{1}/4^{"}$  H × 12<sup>1</sup>/4" W × 10<sup>1</sup>/8" D; 99-33581W ...... \$169.95

#### AM/SSB

#### **Telsat SSB-140 Base Station**

#### MIDLAND

#### 76-863 Base Station Transceiver

40-channel (PLL synthesized) base station transceiver; dual-conversion receiver sensitivity 0.7  $\mu$ V at 10 dB S + N/N; RF output 4 W; controls: squelch, delta tune, switchable ANL and noise blanker; S/RF meter; TX and antenna warning indicators; PA capability; PA and external speaker jacks; supplied with a.c. and d.c. power cords; 115-V a.c. or 12-V d.c. negative ground;  $4\frac{5}{16}$ " H ×  $12\frac{1}{6}$ " W ×  $8\frac{9}{16}$ " D ...... \$263.95

#### 76-858 Base Station Transceiver

40-channel (PLL synthesized) base station transceiver; dual-conversion receiver



sensitivity 0.7  $\mu$ V at 10 dB S + N/N; RF output 4 W; controls: squelch, hi-filter switch; S/RF meter; TX indicator; PA capability; external speaker jack; supplied with microphone and a.c. and d.c. power cords; 117-V a.c. or 13.8-V d.c. positive or negative ground; 4%" H × 11%" W × 8%2" D .... \$231.95

#### PACE

#### 8155 Base Station Transceiver

40-channel (PLL synthesized) base station transceiver; dual-conversion receiver sensitivity 0.5  $\mu$ V at 10 dB S + N/N; adj. channel rejection -55 dB; image response -55

#### AM/SSB

#### **CB 1000BC Base Station Transceiver**

40-channel (PLL synthesized) base station transceiver; dual-conversion receiver; adj. channel rejection -40 dB; image response -40 dB; audio output 3.5 W; RF output 4 W (AM), 12 W (PEP); max. modulation 100%; frequency tolerance  $\pm 0.005\%$ ; controls: squelch, clarifier ( $\pm 1.2$  kHz), RF gain, switchable noise blanker; S/RF/SWR meter; TX, RX, and mode indicators; PA capability; digital clock; external speaker



jack; 117-V a.c. or 13.8-V d.c.;  $3\frac{1}{2}$ " H × 14 $\frac{1}{4}$ " W × 10 $\frac{3}{4}$ " D..... \$499.95

#### PALOMAR

#### **HF-50 Base Station Transceiver**

40-channel base station transceiver; dualconversion receiver sensitivity 0.5  $\mu$ V at 10 dB S + N/N; selectivity –6 dB at ±3 kHz; adj. channel rejection –60 dB; RF output 4 W; max. modulation 100%; controls: RF gain, squelch, microphone gain, tone, switchable ANL; S/RF meter; TX and RX indicators; digital channel display; external speaker jack; 115-V a.c. operation; 9" H × 12½" W × 10" D ...... \$295.00

#### PANASONIC

**RJ-3660 PSB/CB Base Station Transceiver** Combines public service band receiver and 40-channel (PLL synthesized) base station transceiver; dual-conversion receiver sensitivity 0.5  $\mu$ V at 10 dB S + N/N; selectivity -6 dB at ±5 kHz; adj. channel rejection -55 dB; image response -45 dB; spurious response -45 dB; audio output 2 W at 10% dist.; RF output 4 W; spurious emissions-60 dB; max. modulation 100%; frequency tolerance ±0.005%; controls: switchable ANL and noise blanker, dual squelch, channel 9 emergency switch, CB monitor switch, RF gain; S/RF and modulation meters; digital channel display; external speaker jacks; antenna warning indicator; built-in whip for PSB receiver; 120-V a.c. or 13.8-V d.c., 2-A max. current drain; 51/4" H × 139/16" W × 8<sup>1</sup>/<sub>16</sub>" D ..... \$279.95

#### **RJ-3600 Base Station Transceiver**

40-channel (PLL synthesized) base station transceiver; dual-conversion receiver sensitivity 0.5  $\mu$ V at 10 dB S + N/N; selectivity -6 dB at  $\pm$ 5 kHz; adj. channel rejection -55 dB; image response -45 dB; spurious response -45 dB; audio output 2 W at 10% dist.; RF output 4 W; spurious emissions -60 dB; max. modulation 100%; frequency tolerance  $\pm$ 0.005%; controls: squelch, switchable ANL and noise blanker, RF gain control; antenna warning indicator; digital channel display; external speaker jack; 120-V a.c. or 13.8-V d.c., 2-A max. current drain; 51/4" H × 13%16" W × 811/16" D \$249.95

#### PEARCE-SIMPSON

#### "Jaguar 40" Base/Mobile Transceiver

40-channel (PLL synthesized) coverage; dual-conversion receiver sensitivity  $0.5 \,\mu$ V at 10 dB S + N/N; 4 W audio output; RF power output 4 W; adj. channel rejection -70 dB; selectivity -6 dB at 5.6 kHz; image response -80 dB; delta tune ±1 kHz; spurious emissions -70 dB; spurious response -80 dB; frequency tolerance ±0.002%; 100% max. modulation; PA capability; ANL; squelch; external speaker jack; SWR & S/RF meter; RF gain control; 117-V a.c. or 13.8 V d.c. operation;  $4V_2$ " H  $\times 12^{3}4$ " W  $\times 9^{3}4$ " D ..... \$339.95

#### AM/SSB

#### "Super Bengal SSB 40" AM/SSB

#### **JC PENNEY**

#### 6237 Base Transceiver

40-channel base transceiver; dual-conversion receiver sensitivity 0.5  $\mu$ V; selectivity -60 dB at ±10 kHz; audio output 5 W; RF output 4 W; max. modulation 90%; controls: switchable ANL, delta tune, squelch; S/RF meter; TX and modulation indicators; PA capability; headphone and aux. jacks; digital channel display; 12-V d.c. or 110-120-V a.c.;  $3\%_{16}$ " H × 11% W ×  $9\%_{16}$ " D ...... \$169.99

#### AM/SSB

#### 6241 Base Transceiver

40-channel base transceiver; dual-con-

version receiver sensitivity 0.5  $\mu$ V (AM), 0.2  $\mu$ V (SSB); selectivity -50 dB at ±10 kHz (AM), -60 dB at ±10 kHz (SSB); adj. channel rejection -60 dB; audio output 5 W; RF output 4 W (AM), 12 W (PEP); max. modulation 100%; controls: RF gain, squelch, fine tune, tone, switchable ANL and noise blanker; S/RF/SWR meter; digital channel display; PA capability; aux. jacks; 12-V d.c. or 120-V a.c. operation;  $2\gamma_4$ " H × 87 $\theta$ " W × 12716" D...... \$279.99

#### PRESIDENT

#### "Dwight D" 40-Ch Base Station

40-channel coverage; digital synthesizer; 4 W RF output; spurious & harmonic sup-



pression -60 dB; receiver sensitivity 0.5  $\mu$ V; spurious rejection -55 dB; adj. channel rejection -60 dB; squelch range 1-1000  $\mu$ V; built-in ANL; noise blanker with manual override, RF gain control; SWR/ Mod and S/RF output meters; digital clock; digital channel display; comes with external speaker, plug-in mike, mobile mounting bracket, d.c. power cord and plug; 13.8-V positive/negative ground and 117-V a.c. operation;  $4^{3}4^{''}$  H  $\times$  15" W  $\times$  11½" D; speaker  $4^{3}4^{''}$  H  $\times$  53/4" W  $\times$  11½" D; speaker  $4^{3}4^{''}$  H  $\times$  53/4" W  $\times$  11½" D

#### "Zachary T" CB Base Station

40-channel coverage with PLL synthesizer; RF power output 4 W; sensitivity  $0.5 \,\mu$ V; adjacent channel rejection -60 dB; spurious emissions -65 dB volume, squelch, mike gain, RF gain controls; PA/CB and ANL switches; S/RF meter; jacks for antenna, RF gain, PA, external speaker, phone, and mike; operates from a 117-V a.c. or 13.8-V d.c. source;  $4^3/_4$ " H  $\times 13^{1}/_2$ " W  $\times 11^{1}/_2$ " D ..... \$249.95

#### AM/SSB

#### "Washington" 40-Ch AM/SSB

40-channel AM plus LSB and USB; 4-W RF output (AM), 12-W PEP (SSB); sensitivity 0.5  $\mu$ V (AM), less than 0.25  $\mu$ V (SSB) at 10 dB S + N/N; adjacent channel rejection -60 dB; controls for channel selection, volume, squelch, mike gain, RF gain; switches include PA/CB, noise blanker on/off; operates on 117-V a.c. or 13.8-V d.c.; 5" H × 13½" W × 11" D .... \$429.95

#### **RAY JEFFERSON**

#### **CB-702 Marine CB Transceiver**

40-channels (PLL synthesizer) plus three VHF/FM Wx receive; dual-conversion receiver sensitivity 0.5  $\mu$ V at 10 dB S + N/N (CB), 2  $\mu$ V (Wx); 3 W audio output; RF

power output 3-4 W; max. modulation 85-100%; squelch sensitivity  $0.5 \mu$ V; controls: RF gain; noise limiter; front-panel speaker; PA capability; S/RF meter; plug-in PTT mike; 115-V a.c. \$279.95 **CB-712.** Mobile version of CB-702; same except does not have noise limiter; comes with mounting gimbel & mike hanger; 13.6-V d.c.; 3" H × 7<sup>1</sup>/<sub>2</sub>" W × 9" D. \$229.95

#### REGENCY

#### CB-701 Base Transceiver

40-channel (PLL synthesized) base transceiver; dual-conversion receiver sensitivity 0.5  $\mu$ V at 10 dB S + N/N; selectivity -7 dB at  $\pm$ 7 kHz; adj. channel rejection -60 dB; image response -60 dB; audio output 4 W at 10% dist.; RF output 4 W; spurious emissions -60 dB; max. modulation 100%; controls: RF gain, squelch, microphone gain, switchable ANL; modulation indicator; S/RF meter; digital channel display with DIM control; PA capability; external speaker jack; 117-V a.c. or 13.8-V d.c. operation \$219.00

#### ROBYN

#### **T-240D Base-Station Transceiver**

40-channel (PLL synthesized) coverage; dual-conversion receiver sensitivity  $0.8 \,\mu V$ 



for 10 dB S + N/N or 30% modulation; adj. squelch; automatic floating noise limiter; direct image 70 dB; audio output 4 W; RF power output 4 W; 100% max. modulation; hum -45 dB; harmonic suppression -60 dB; pi-network antenna match 30 to 70 ohms; built-in high-pass filter; features instant-on/volume switch; squelch & tone control; fine tuning & adjustable RF gain; PA capability; multi-color function lights; LED digital channel readout; illuminated S/RF meter; 117-V, 50/60 Hz a.c. operation or 12-V d.c. (negative-ground only); 5" H  $\times$  12" W  $\times$  8¼4" D ...... \$299.95

#### AM/SSB


**SB-520D AM/SSB Base-Station Transceiver** 40-channel (PLL synthesized) coverage plus USB & LSB; dual-conversion receiver sensitivity 0.5  $\mu$ V; adj. channel & image rejection -60 & -50 dB, respectively; audio power output 4 W; RF power output 4 W; 100% max. modulation; spurious & harmonic -60 dB; LED digital channel display; illuminated SWR & S/RF meters; TX & RX lights; CB/PA selector, noise blanker, meter function, and external speaker switches; power/volume switch; squelch control; signal clarifier; adjustable RF gain; meter calibration control; a.c./d.c. operation ...... \$369.95

74

# Announcing the NEW STANDARD in Stereo Testing! Get the All-New Model SR12 STEREO TEST RECORD The most complete...most sophisticated...most versatile Test Disc available today... For Just SC

# Who Needs the New Model SR12?

If you've read this far, you do. Whether you're an avid audiophile who'll settle for nothing but peak performance from his stereo components . . . a casual listener who'd like more insight into the challenging world of stereo reproduction . . . or a professional technician who needs precise standards for lab testing . . . the new MODEL SR12 will be the most important disc in your entire collection.



Like its predecessor Model 211. MODEL SR12 has been produced by Stereo Review Magazine (formerly HiFi/Stereo Review) as a labor of love - by music lovers . . . for music lovers who want immediate answers to questions about the performance of their stereo systems and how to get the best possible sound reproduction.

Now greatly expanded and up-dated with the most modern engineering techniques, MODEL SR12 is the most complete test record of its kind - containing the widest range of checks ever included on one test disc. An ear-opener for every serious listener!

# You'll make these important stereo checks BY EAR...(no test instruments of any kind required)

Frequency response-a direct warble-tone check of nineteen sections of the frequency spectrum, from 20 to 20,840 Hz, which will pinpoint any frequency response defects in your system.

Separation-an ingenious test which indicates whether you have adequate separation for good stereo.

Cartridge tracking-the most sophisticated tests ever devised for checking the performance of your cartridge, stylus and tone arm.

Channel balance-two broad-band, random-noise signals which permit you to eliminate any imbalances originating in cartridge, amplifier, speakers or rcom acoustics.

Hum and rumble-foolproof tests that help you evaluate the actual audible levels of rumble and hum in your system.

Flutter-a sensitive "musical" test to check whether your turntable's flutter is low, moderate, or high.

Cartridge and Speaker Phasing Anti- Skating

Adjustment "Gun Shot Test" for Stereo Spread

Multi-purpose Musician's "A" • Equal-tempered Chromatic Octave • Guitar-tuning Tones.

# Don't waste another minute on less-than-perfect stereo-Order Your Model SR12 Stereo Test **Record NOW!**

Consider the hundreds-even thousands-you've spent on your setup and you'll agree \$6.95 is a small price to pay for the most valuable performance tool ever made. So to be sure your order is promptly filled from the supply available, mail the coupon at right with your remittance . . . today



FXPRESS

CHARGE YOUR ORDER TO YOUR AMERICAN BANKAMERICARD MASTER CHARGE OR DINERS CLUB ACCOUNT.



# AND, for the ultimate in stereo testing, 7 critical TEST EQUIPMENT checks . . .

Attention professionals: Stereo Review's new Model SR12 Stereo Test Record is also designed to be used as a highly efficient design and measurement tool. In the following tests, recorded levels, frequencies, etc. have been controlled to laboratory tolerances-affording accurate numerical evaluation when used with oscilloscope, chart recorder, output meter, intermodulation-distortion meter and flutter meter,

- 1,000-Hz square waves to test transient and high-frequency response of phono pickups.
- 500 to 20,000 Hz frequency-response sweep. .
- Sine-wave tone-bursts to test transient response of pickup.
- Intermodulation test using simultaneous 400-Hz and 4,000-Hz signals.
- ٠ Intermodulation sweep to show distortion caused by excessive resonances in tone arm and cartridge.
- 1,000-Hz reference tones to determine groove velocity.
- 3,000-Hz tone for flutter and speed tests.

Sample waveforms-illustrating both accurate and faulty responses are provided in the Instruction Manual for comparison with the patterns appearing on your own oscilloscope screen.

# **FREE** Instruction Manual Includes Detailed Instructions, Charts, Tables and Diagrams.

Nothing is left to chance . . . or misinterpretation. Every segment of every band is fully, clearly, graphically explained. You'll know exactly what responses to listen for in each test. Which sounds and patterns indicate accurate performance ... which ones spell trouble ... as well as the cause of trouble and precise corrective measures to follow and help you pinpoint, analyze and cure your stereo headaches!

Diners Club Exp. Date (4 numbers over your name (4 numbers over your name
Exp. Date
Exp. Date
Diners Club
Discuss Olub
Master Charge
eles tax.)
of Calif., Col., Fla., Ill., Mich., Mo.
W 40.30, postpara ODINI
oadway, New York, N.Y. 10012. I @ \$6.95, postpaid CBH+77

**1977 EDITION** 

# ROYCE

# 1-625 Base Station Transceiver

40-channel base station transceiver; dualconversion receiver sensitivity 0.5  $\mu$ V at 10 dB S + N/N; selectivity -6 dB at ±5 kHz; audio output 4 W; RF output 4 W; spurious emissions -60 dB; controls: squelch, RF gain, delta tune, switchable ANL, tone; S/RF, calibration, and SWR meters; TX indicator; PA capability; external speaker jack; front-panel headphone jack; digital channel display with dimmer control; 115-V a.c., 60 Hz or 12-V d.c. positive or negative ground; 43/4'' H × 15'' W × 101/2'' D ...... \$349.95

# 1-621 Base Station Transceiver

40-channel base station transceiver; receiver sensitivity 0.5  $\mu$ V at 10 dB S + N/N; selectivity -6 dB at ±5 kHz; adj. channel rejection -55 dB; audio output 3 W; RF output 4 W; spurious emissions -60 dB; controls: squelch, tone, delta tune (±1.5 kHz), switchable noise blanker; S/RF meter; TX and RX indicators; PA capability; PA and external speaker jacks; 117-V a.c. or 12-V d.c. positive or negative ground;  $4V_{2''}$  H × 12'' W × 8'' D ...... \$219.95

#### AM/SSB

#### 1-641 Base Station Transceiver

40-channel (PLL synthesized) base station transceiver; receiver sensitivity 0.5  $\mu$ V at 10 dB S + N/N (AM), 0.2  $\mu$ V at 10 dB S + N/N (SSB); selectivity -6 dB at ±5 kHz (AM), -6 dB at ±1.8 kHz (SSB); audio output 3.5 W; RF output 4 W (AM), 12 W (PEP); spurious emissions -60 dB; controls: tone, clarifier (±1.5 kHz), squelch, switchable noise blanker, pushbutton mode selectors; S/RF meter; digital channel display; TX and RX indicators; PA capability; PA and external speaker jacks; front-panel headphone jack; 117-V a.c. or 12-V d.c. positive or negative ground; 23/8" H × 8" W × 9//8" D ...... \$399.95

## SBE

#### **Trinidad III Base Station Transceiver**

40-channel (PLL synthesized) base station transceiver; dual-conversion receiver sen-



sitivity 0.5  $\mu$ V at 10 dB S + N/N; adj. channel rejection -55 dB; audio output 3 W at 10% dist.; RF output 4 W; controls: squelch, delta tune, switchable ANL; S/RF/SWR meter; digital channel display; modulation indicator; PA capability; emergency d.c. operation; 115-V a.c. or 13.8-V d.c.; 5.75" H × 17.75" W × 8.75" D ...... \$279.95

# SONAR

# FS-2340 Base Transceiver

40-channel (PLL synthesized) base transceiver; hybrid circuitry; dual-conversion receiver sensitivity 0.4  $\mu$ V at 10 dB S + N/N. 1  $\mu$ V at 20 dB S + N/N; selectivity –6 dB at ±2.5 kHz, –60 dB at ±7.5 kHz; adj. channel rejection –80 dB; image response –60 dB; audio output 2.5 W at 10% dist.; RF output 4 W; max. modulation 100%; controls: RF gain, squelch, fine tuning (±4 kHz), switchable ANL; digital channel display; S/RF meter; external speaker jack; built-in low-pass filter; 120-V a.c.;  $5\frac{3}{4}$ " H × 11 $\frac{3}{4}$ " W × 11 $\frac{3}{4}$ " D ..... \$495.00

# **SPARKOMATIC**

# **CB-5100 Base Station Transceiver**

40-channel (PLL synthesized) base station transceiver; dual-conversion receiver sensitivity 0.7 µV at 10 dB S + N/N; adj. channel rejection --55 dB; image response -60 dB; spurious response -65 dB; audio output 4 W at 10% dist.; RF output 4 W; spurious emissions -72 dB; frequency tolerance ±0.005%; controls: squelch, fine tuning (±1 kHz), tone, switchable ANL and noise blanker, local/distance switch; S/RF and SWR meters; digital channel display; digital clock; TX, RX, and antenna warning indicators; modulation percentage indicator; PA capability; PA and external speaker jacks; front-panel headphone jack; 117-V a.c.; 51/2'' H  $\times$  $15 \textit{y}_{\textit{4}}'' \; \textsf{W} \times 11 \textit{y}_{\textit{4}}'' \; \textsf{D}. \ldots \ldots \ldots \qquad \$ 349.95$ 

## **CB-5000 Base Station Transceiver**

40-channel (PLL synthesized) base station transceiver; dual-conversion receiver sensitivity 1  $\mu$ V at 10 dB S + N/N; adj. channel rejection -45 dB; image response -50 dB; spurious response -55 dB; audio output 3 W at 10% dist.; RF output 4 W; spurious emissions -65 dB; frequency tolerance ±0.005%; controls: squelch. switchable ANL; S/RF meter; digital channel display; TX indicator; PA capability; PA and external speaker jacks; front-panel headphone jack; 117-V a.c. or 13.8-V d.c.; 4 $V_{4^{''}}$  H × 13" W × 8" D...... \$149.95

# STONER

#### **PR0-40 SSB Base Transceiver**

40-channel (PLL synthesized) SSB-only transceiver; single-conversion receiver sensitivity 0.5  $\mu$ V at 10 dB S + N/N; selectivity -6 dB at ±2.1 kHz, -60 dB at ±4 kHz; adj. channel rejection -90 dB; image response -75 dB; spurious response -80 dB; RF output 12 W (PEP); spurious emissions -60 dB; max. modulation 100%; frequency tolerance ±100 Hz; carrier suppression -40 dB; controls: microprocessor channel selection, clarifier range ±0.5 kHz, switchable dual noise blanker, discriminator-type squelch, RF gain, adjustable audio notch filter; digital frequency 

#### SURVEYOR

# 2790 Base-Station Transceiver

40-channel (PLL synthesized) coverage; LED channel readout; TX to RX indicator; switchable noise blanker; triple-function SWR meter; built-in power supply...... \$299.50

# TEABERRY

#### 4007 "T" Command Base Transceiver

40-channel (PLL synthesized) base transceiver; receiver sensitivity 1  $\mu$ V at 10 dB S + N/N; selectivity -6 dB at ±7 kHz; adj. channel rejection -65 dB; image response -70 dB; audio output 3 W at 10% dist.; RF output 4 W; max. modulation 100%; frequency tolerance ±0.005%; controls: squelch, microphone gain, RF gain, tone, delta tune (±1.5 kHz), switchable noise blanker; S/RF/modulation meter; digital channel display; PA capability; PA and external speaker jacks; front-panel headphone jack; digital clock; 13.8-V d.c. positive or negative ground or 117-V a.c.; 4¾," H × 15" W × 11½" D...... \$299.99

# 4011 Model "T" Base Transceiver

40-channel (PLL synthesized) base transceiver; receiver sensitivity 0.8  $\mu$ V at 10 dB S + N/N; selectivity -6 dB at ±6 kHz; adj. channel rejection -55 dB; image response -70 dB; audio output 3 W at 10% dist.; RF output 4 W; max. modulation 100%; frequency tolerance ±0.005%; controls; squelch, fine tune (±1.5 kHz); digital channel display; S/RF meter; TX, RX, and modulation indicators: PA capability; PA and external speaker jacks; 117-V a.c. operation; 5" H × 12" W × 8¼4" D ..... \$289.99

# 4009 "T" Control Base Transceiver

40-channel (PLL synthesized) base transceiver; controls: squelch, RF gain, delta tune, switchable ANL; digital channel display; S/RF meter; TX and modulation indi-



cators; PA and external speaker jacks; front-panel headphone jack; PA capability;  $4^{1}_{16}$ " H  $\times$  11<sup>3</sup>/<sub>8</sub>" W  $\times$  9<sup>7</sup>/<sub>8</sub>" D . . . \$259.99

#### 4003 "T" Dispatch Base Transceiver

40-channel (PLL synthesized) base transceiver; receiver sensitivity 0.5  $\mu$ V at 10

# **CITIZENS BAND HANOBOOK**

# TURN SPARE TIME INTO MONEY!

Start your own business, or prepare for a career, with this selfstudy

# **CB RADIO REPAIR COURSE**

Even if you don't know anything about electronics, you can learn how to repair CB radios if you study this course and can master the use of hand tools. Lessons are mailed to you weekly, and they're easy to study because they employ the step-by-step PROGRAMMED INSTRUCTION TECHNIQUE!

Before you start learning about CB radio circuits, you learn about the fundamentals of electronics as explained in simple, easy to understand language.





You can learn to TUNE UP RECEIVERS AND TRANSMITTERS-USE AN SWR METER-MEA FREQUENCIES SURE MEASURE MODULA TION-INSTALL AND CHECK MOBILE UNITS AND BASE STATIONS INSTALL ANTENNAS TEST TUBES & TRAN SISTORS-ISOLATE RA DIO TROUBLES—and perform other service functions!





To aid you in getting your Second Class Radio-Telephone Operator license, you will be given a FREE license examination study manual. No license is required if your work is to be checked by an appropriately licensed operator.

After satisfactory completion of the course, you should be able to earn extra money (going rate is \$16. per hour!) — as a part time radio technician working out of your own home; set up your own full-time CB radio repair business — or, work for a dealer or manufacturer!

You can buy the course on a cash-in-advance basis, on a low monthly payment basis, or through a national credit card firm. (No refunds will be made if you decide not to complete the course.)

	Complete and mail the coupon below, or — send postcard marked "CB COURSE" to: CB RADIO REPAIR COURSE, INC., 531 North Ann Arbor, Oklahoma City, OK 73127 NO SALESMAN WILL CALL	
1	CB RADIO REPAIR COURSE, INC. Dept 531 North Ann Arbor, Oklahoma City, OK 73127 Yes, please send information about CB RADIO REPAIR COURSE!	. CBH-77
	CB Call SignTelephone/	
ß	Name	
	Address	
-	CityStateZip_	



Engineered to be the very best.

# The POPULAR line at **POPLAR**

We're Factory Direct Distributor, carrying the complete President line. We offer quick, courteous service and are well stocked. Please your wallet with President quality delivery. Our goal is to help you build your business. We are looking forward to serving you.



Honest Abe 40-Channel AM Mobile



Grant 40-Channel AM/SSB Mobile



Zachary T 40-Channel AM Base Station



Washington 40-Channel AM/SSB Base Station

# Dealers Needed Poplar Electronics

5030 Poplar Level Road - Louisville, Kentucky 40219 Telephone 502/966-2106

CIRCLE NO. 17 ON FREE INFORMATION CARD

dB S + N/N; selectivity -6 dB at  $\pm$ 6 kHz; adj. channel rejection -60 dB; image response -40 dB; audio output 3 W at 10% dist.; RF output 4 W; max. modulation 100%; frequency tolerance  $\pm$ 0.003%; controls: squelch, switchable ANL; S/RF meter; PA capability; TX indicator; PA and external speaker jacks; 13.8-V d.c. positive or negative ground or 117-V a.c.;  $4\frac{3}{4}$ " H  $\times$  13" W  $\times$  10<sup>1</sup>/<sub>4</sub>" D ..... \$219.99

# AM/SSB

# 4002 Stalker Two Base Transceiver

40-channel (PLL synthesized) base transceiver; receiver sensitivity 0.5  $\mu$ V at 10 dB S + N/N (AM), 0.25  $\mu$ V at 10 dB S + N/N (SSB); selectivity -6 dB at ±6 kHz; adj. channel rejection -70 dB; image response -40 dB; audio output 3 W at 10% dist.; RF output 4 W (AM), 12 W (PEP); max. modulation 100%; frequency tolerance ±0.003%; controls: squelch, RF gain, clarifier (±1.5 kHz); switchable noise blanker; S/RF and SWR meters; TX and RX indicators; switchable noise blanker; PA capability; PA and external speaker jacks; 13.8-V d.c. positive or negative ground or 117-V a.c.;  $5V_2''$  H × 13%s'' W × 11¼4'' D ..... \$439.99

# **TEXAS INSTRUMENTS**

# SM-172 AM/SSB Base Transce ver

40-channel computer-controlled AM/SSB base transceiver; receiver sensitivity 0.6  $\mu$ V at 10 dB S + N/N (AM), 0.4  $\mu$ V at 10 dB S + N/N (SSB); adj. channe rejection 60 dB; image response -60 dB; audio output 3 W into 3.2 ohms at 5% dist.; RF output 4 W (AM), 12 W (PEP); spurious emissions -60 dB; carrier suppression 40 dB; max. modulation 100%; frequency tolerance ±0.002%; all transceiver functions controlled and monitored from control head: five-digit LED channel number, SSB mode, signal strength, and SWR display; channel select, volume, squelch, PTT, busy and empty channel scan, digital selective call; automatic clarification with other TI CB radios; computer-monitored SWR shuts down transmitter and displays warning if SWR is too high; modular design consists of transceiver unit and control head; 117-V a.c. ..... \$375.00

# TRAM

# 0201 AM/SSB Base Station

23-channel; audio output 4 W at 10% dist. into 4 ohms; sensitivity 0.1  $\mu V$  at 10 dB



S + N/N (SSB), 0.35  $\mu$ V (AM); selectivity -60 dB at 4.65 kHz (SSB), -70 dB at 20 kHz (AM); RF output 12 W (PEP), 4 W (AM); controls: mike gain, transmitter tone, receiver tone, clarifier, RF noise blanker, variable ANL, optional foot-switch, crystal/manual switch RF gain, two-speed reverse vernier tuning; comes with GD104 mike; 117-V a.c.;  $7^{1}/_{2}$ " H ×  $21^{1}/_{2}$ " W × 13" D .... \$895.00

# ULTRA

# **403 Base Transceiver**

40-channel base transceiver; controls: RF gain, tone, delta tune, squelch, switchable ANL; S/RF meter; SWR meter; digital channel display; TX, RX, and modulation indicators; PA capability ...... \$229.95

# AM/SSB

# 406 Base Transceiver

40-channel base transceiver; controls: RF gain, squelch, fine tune, switchable ANL



and noise blanker, tone; S/RF meter; SWR meter; digital channel display with dimmer control; RX, TX, PA, and mode indicators; digital clock; headphone jack... \$389.95

# UTAC

# Studio/6000 Base Transceiver

40-channel (PLL synthesized) base transceiver; dual-conversion receiver sensitivity 1  $\mu$ V at 10 dB S + N/N; selectivity -60 dB at ±10 kHz; adj. channel rejection -50 dB; image response -50 dB; audio output 4 W; RF output 4 W; controls: RF gain, microphone gain, squelch, touch channel change control (up and down), switchable ANL and noise blanker; S/RF and SWR meters; PA capability; external speaker jack; digital channel display; two channel VHF; 5½" H × 24" W × 9½" D.... \$329.95

# VECTOR

# 790 Base-Station Transceiver

**CITIZENS BAND HANDBOOK** 



# **Mobile Station Antennas**

# ABLE

# Model ATL 10-4

Base-loaded; 52-in whip; stainless-steel construction; spring trunk-lip mount; comes with 17-ft RG-58/U cable . . \$35.95

#### **Fiberglass Antennas**

Antennas are double-loaded with fiberglass whips; 17-ft RG-58/U cable with connectors is included.

AST 10-8. 48-in whip; adjustable mirrormount ..... \$26.95 ADT 10-8. Same except co-phased; 18-ft harness ..... \$49.95 AFTL 10-4. 48-in whip; trunk-lip mount ... .....\$25.95 CO-AFTL 10-4. Same except co-phased . . SMHM 10-2. 48-in whip; swivel mount; fits AST-12. 12-in whip; adjustable mirrormount ..... \$19.95 ADT-12. Same except co-phased; 18-ft harness with 3 connectors ..... \$39.95 AFTL-12. 12-in whip; trunk-lip mount ..... CO-AFTL-12. Same except co-phased .... AFHM-12. 12-in whip; fits V2-in hole .... AF 3/8-24. 48-in whip; 3/8-24 thread base replacement whip ..... \$12.95 AF 1/4-20. Same except fits 1/4-20 thread base ..... \$12.95 AF 12-1/4. 12-in whip; 1/4-20 thread base replacement whip ..... \$9.95 AF 12-%. Same except fits %-24 thread base ..... \$9.95

The company also offers an extensive line of antenna accessories and mounts.

# ALARON

#### TMM-80 Dual Whips

Top-loaded twin mirror-mount whips; element length 50 in; max. SWR 1.5:1; stainless steel; adjustable whips and mounting bases; 18-ft coax with PL-259 ... \$19.95

# **MM-70 Mirror Mount**

Top-loaded mirror-mount whip; element length 50-in; max. SWR 1.5:1; stainless steel; adjustable whip and mounting base; 13-ft coax with PL-259............\$11.95

#### **TLS-100 Mobile Whip**

Bottom-loaded trunk-lid-mount whip; element length 43<sup>1</sup>/<sub>2</sub> in; stainless steel; adjustable whip with shock-spring base; 16-ft coax with PL-259...... \$9.95

# GTC-50 Mobile Whip

Center-loaded gutter-mount whip; element length 22 in; max. SWR 2:1; stainless steel; adjustable whip with springclamp mount; 10-ft coax with PL-259.... \$7.45

# **AMERICAN ELECTRONICS**

# Mobile Whip Line

The company offers ten top-loaded, 46-in whips; stainless-steel construction; 1.5:1 SWR; all come with coax cable, tunable tips.%-in dia. loading coils. 93-058. Cowl-mount, 108-in coax . . . . . . 93-104. Rain-gutter mount, 216-in coax, foldover base adapter ..... \$23.95 93-114. Universal mount, 216-in coax, foldover base adapter ..... \$25.95 93-136. Universal mount, 216-in coax ... 93-146. Dual universal mount, co-phasing harness, two 144-in "V" coax .... \$35.45 93-154. Dual mirror/luggage rack, cophasing harness, two 144-in "V" coax ... 93-190. Mirror/luggage rack mount, 216in coax ..... \$15.45 93-180. Rain-gutter mount, 216-in coax 93-314. Trunk-lip mount, 216-in coax ... 93-324. Dual-loaded whips, dual-trunk-lip mount, co-phasing harness, 144-in and two 144-in coax ..... \$30.45 They offer ten center-loaded, 29-in whips; stainless-steel construction; 1.5:1 SWR; all come with 216-in coax cable, tunable tips. 93-105. Rain-gutter mount, foldover adapter ..... \$22.45 93-120. Magnetic mount, no-mar contact 93-115. Universal mount, foldover adapter \$16.95 93-137. Universal mount ..... \$17.95 93-147. Dual-loaded whips, co-phasing harness, two 144-in "V" coax cables .... 93-155. Dual-loaded whips, dual-mirror mount, co-phasing harness, two 144-in coax ..... \$23.95 93-181. Gutter mount . . . . . . . . . \$15.45 93-191. Mirror/luggage-rack mount .... 93-315. Trunk-lip mount ..... \$15.45 93-325. Dual trunk-lip mount; co-phasing harness; two "Y" type 144-in coax cables They offer six center-loaded, 61-in whips, stainless-steel construction; 1.5:1 SWR,

all come with 216-in coax cable, tunable tips.

93-102. Gutter-mount, foldover adapter
93-112. Universal mount, foldover adapter
\$31.95
93-134. Universal mount \$24.95
93-184. Rain-gutter mount \$22.95
93-188. Mirror/luggage rack mount
93-312. Trunk-lip mount \$22.45
93-152. Dual-loaded whips, dual-mirror/
luggage rack mount, co-phasing harness,
two 144-in "V" cables \$38.45
93-153. Dual mirror/luggage rack mount,
59-in whip, co-phasing harness, two 144-
in V coax cables \$43.45
93-322. Dual-loaded whips, dual trunk-lip
mount co-phasing harness, two 144-in
and one 144-in "Y" cable \$41.95
93-189. Mirror/luggage rack mount, 59-in
whip \$24.95

# ANIXTER-MARK

#### HW Heliwhip Antennas

Top-loaded, 50-ohm imp., molded fiberglass whips with "Static Sheath" to improve S/N ratio up to 20 dB; can be mounted on trunk lip, cowl, fender, or hood; 40-channel coverage except HW-11SL-18 which is tunable to 40 channels. HW-11-SL18. 18 in; 2:1 SWR across 350 HW-11-S2. 24 in; 2:1 SWR across 350 kHz; 1 dB gain over isotropic ..... \$8.00 HW-11-S3. 36 in; 2:1 SWR across 400 kHz HW-11-S4. 48 in; 2.1 SWR across 500 kHz HW-11-S5. 60 in; 2:1 SWR across 700 kHz; 2 dB gain over isotropic ..... \$9.75 HW-11-S6. 72 in; 2:1 SWR across 1000 HW-11-3. 36 in; 2:1 SWR across 400 kHz; 1.5 dB gain over isotropic ..... \$12.75 HW-11-4. 48 in; heavy-duty; 2:1 SWR across 1000 kHz ..... \$12.50 HW-11-5. 60 in; 2:1 SWR across 700 kHz; 2 dB gain over isotropic ..... \$13.90 HW-11-6. 72 in; heavy-duty; 2:1 SWR across 1000 kHz ..... \$14.00 HW-11-8. 96 in; heavy-duty; 2:1 SWR across 2500 kHz ..... \$16.50

# Mark III-IV Heliwhip Co-Phase Antennas

CHWT-S4 Mark III. Same but trunk mount \$44.20 CHWT-11-4 Mark IV. Same but heavy-duty mirror mount.....\$54.95 CHW-11-4 Mark IV. Same but chromeplated mounts.....\$54.95 CHWG-S3 Mark III. 36 in; 2:1 SWR across 500 kHz; 1.5 dB gain over isotropic; gutter mount.....\$38.25

# Mark Kilowhip Antennas

Heavy-duty versions of HW Heliwhips. **KW-11-4.** 48 in; 2:1 SWR across 400 kHz; 1.75 dB gain over isotropic ..... \$22.60 **KW-11-6.** 72 in; 2:1 SWR across 700 kHz; 2 dB gain over isotropic ..... \$24.70

# AAC-11-4 Antenna

Top-loaded; fiberglass and brass; trunk-lip mount; 40-channel coverage; 54 in;1.1:1 SWR; 2 dB gain over isotropic; 18-ftcoax\$36.00HWC-11-4. Same but Heliwhip and springonly\$20.50

# AAF-11-3 AM-FM/CB Disguise Antenna

Bottom-loaded; stainless steel; cowl mount; 36 in; 1.2:1 SWR; 1.5 gain over isotropic; 6-ft coax \$34.95 AAF-11-4. Similar but telescoping mast 22 to 55 in \$34.95

# AAG-S3 Antenna

#### AAL-S3 Antenna

Top-loaded; fiberglass; trunk-lip mount; 36 in; 2:1 SWR across 400 kHz; 1.5 dB gain over isotropic; 18-ft coax ... \$24.95 AAL-S4. Similar but 48 in; 2:1 SWR across 500 kHz; 1.75 dB gain over isotropic .... \$24.95 AAL-D-S4. Same but deluxe mount .... \$25.95

#### AAM-11-S3 Antenna

# AAS-11-5 Antenna

# AAT-S3 Antenna

Top-loaded; fiberglass; trunk-groove mount; 36 in; 2:1 SWR across 400 kHz; 1.5 dB gain over isotropic; 18-ft coax .... \$23.50 AAT-S4. Similar but 48 in; 2:1 SWR across 500 kHz; 1.75 dB gain over isotropic ..... \$23.50

#### SS-11-5 Antenna

Bottom-loaded; stainless steel; mounts in any position; 60 in; 1.2:1 SWR; 1 dB gain over isotropic; tunable .......... \$14.50

# MAR-11-3 Antenna

Top-loaded; fiberglass; roof/trunk/hood magnetic mount; 36 in; 1.4:1 SWR; 1.5 dB gain over isotropic; 18-ft coax ... \$24.95

# M-11-B Marine CB Antenna

Eight-foot half-wave antenna with deluxe ferrule; permits operation on wood or fiberglass boats as well as mast-mounted; top-loaded; load coil wound on low-loss fiberglass; fiberglass tube with polyolefin; bottom ferrule machined brass with tripleplated chrome finish; ferrule threaded 1"-14 to mate with all marine mounts; launcher-matching cable to insure low VSWR across 40 CB channels ......... \$79.95

#### M-11-6 Marine CB Antenna

# ANTENNA INCORPORATED

# Mobile CB Antenna Line

All units feature VSWR of 1.5:1 or less; coaxial cable included except as noted. 11004. AM/FM/CB antenna; cowl-mount; 32-in disguise whip; stainless-steel; no field tuning; special cable harness ..... .....\$34.95 11101. Cowl-mount; base-loaded; 34-in whip; stainless-steel; shock spring; 17-ft coax ..... \$25.95 12510. Roof-mount, base-loaded, stainless-steel 34" whip; 3/8" snap-in mount; 17-ft coax; in-line connector ..... \$21.25 12520. Roof-mount, base-loaded, fiberglass 34" whip; 3/6" snap-in mount; 17-ft coax ..... \$24.40 12610. Universal hatchback mount, baseloaded; stainless-steel 34" whip; 17-ft coax ..... \$25.95 12611. Dual universal hatchback mount; base-loaded; stainless-steel 34" whip; 17ft coax harness ..... \$47.95 13010. Roof-mount, center-loaded, stainless-steel 22" whip; 3/8" snap-in mount; 17-ft coax ..... \$20.50 13110. Gutter-mount, center-loaded, stainless-steel 22" whip; semi-permanent mount; 10-ft coax ..... \$21.50 13210. Gutter-mount, center-loaded, stainless-steel 22" whip; spring gutter mount; 10-ft coax ..... \$21.50 13111. Gutter-mount, base-loaded, stainless-steel 34" whip; semi-permanent gutter mount; 10-ft coax ..... \$25.95 13114. Center-loaded; dual gutter-mount; 22" stainless-steel whip; 17-ft coax harness ..... \$35.95 13212. Base-loaded; spring gutter-mount; 34" stainless-steel whip; 17-ft coax .....  13510. Roof- or trunk-mount, base-loaded, stainless-steel 34" whip; magnetic mount; 17-ft coax ..... \$28.88 13511. Roof- or trunk-mount, centerloaded, stainless-steel 22" whip; magnetic mount; 17-ft coax ..... \$28.88 14010. Mirror-mount, top-loaded, fiberglass 48" whip; single mirror mount; 17 ft coax ..... \$29.95 14110. Same as 14010 except dual-mirror mount ..... \$39.95 14011. Mirror-mount, base-loaded, stainless-steel 34" whip; single mirror mount; 17-ft coax ..... \$28.88 14111. Same as 14011 except dual-mirror mount ......\$39.00 16010. Full-size, body-mount, stainlesssteel 102" whip; swivel ball & spring; no coax cable ..... \$24.75 16020. Same as 16010 except 96" fiberglass whip ..... \$25.95 16012. Quarter-wave; 102" stainless-steel split whip; body-mount; no coax . . \$26.95 16013. Same as 16012 except bumpermount ..... \$30.95 16011. Full-size, bumper-mount, stainlesssteel 102" whip; bumper mount & spring; no coax cable ..... \$28.88 16021. Same as 16011 except 96" fiberglass whip ..... \$31.88 17610. Base-loaded; trunk-lip mount; stainless-steel 34" whip; 17-coax; in-line connector; preassembled mount . . \$25.95 17620. Base-loaded; trunk-lip mount; fiberglass 33" whip; 17-ft coax .... \$28.88 17720. Top-loaded; trunk-lip mount; 48" fiberglass whip; 17-ft coax ..... \$23.95 38820. Top-loaded, marine half-wave 84" fiberglass whip; 7-ft coax ..... \$39.95

# ANTENNA SPECIALISTS

#### MR415 Antenna

#### MS315 Antenna

T-handle clamp mirror-mount; 50-in stainless-steel whip; center-loaded; 1.75:1 SWR in 40 channels; comes with 17-ft coax and in-line connector ...... \$41.95

#### M313 Antenna

Five-position, flipper, gutter-mount; 47-in stainless-steel whip; center-loaded; 2.0:1 SWR in 40 channels; comes with 17-ft coax ......\$39.95

# MR267 Antenna

AM/FM/CB antenna; cowl-mount; 47-in stainless-steel whip; center-loaded; 1.5:1 SWR in 23 channels, 1.75:1 SWR in 40 channels; comes with 17-ft coax.. \$37.95

#### MR312 Antenna


Antenna for use on hatchback cars; 51-in stainless-steel whip; center-loaded 1.75:1 SWR in 40 channels; comes with 17-ft coax ......\$36.95

# The best performing CB antennas are made by **ANIXIER-MARK**

The right CB antenna is durable and compatible with your transceiver.

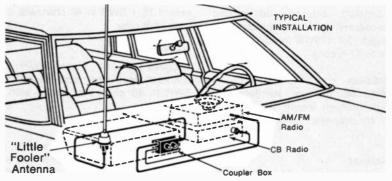
For the clearest sound, match a quality transceiver with a quality antenna. Anixter-Mark makes the match easy because Anixter-Mark has over 25 years of engineering and manufacturing experience in specialized communication antennas . . . from CB's to satellites.

Match your system to one of these Anixter-Mark quality antennas and see how CB is supposed to sound.



Manufacturers of a Full Line of Point-To-Point Antennas Microwave • Two-Way • Amateur • CB 5439 W. Fargo, Skokie, IL 60076 (312) 675-1500 Made in U.S.A.

# "The Little Fooler"<sup>™</sup> because you've got something to hide.



#### "The Little Fooler" 1.

CB/AM/FM antenna keeps your CB a secret, because it doesn't look like a CB antenna. It looks like an ordinary telescopic AM/FM antenna, but punches out clear CB signals simultaneously without disturbing radio reception. Plus easy coupler adjustment tunes a VSWR of 1.2 to 1 on any one of the 40 channels. Easy to mount too with "out-of-sight" universal mounting coupler and coaxial cable.

#### "The Champ"<sup>™</sup> 2.

A fully adjustable top loaded antenna that compliments even the sportiest car. The loading coil is wound on a high quality fiberglass whip attached to a heavy chrome plated metal mast and sturdy spring. Adjusts to any one of the 40 channels. Easy to install to trunk lip and transceiver.

# 3.

"The Long Gainer"™ A stainless steel base loaded antenna that's easy to tune. A simple turn of the frequency adjustment screw brings in all the channels across the band. Snaps easily to any trunk lip-no drilling needed.

#### "The *heliwhip* "™ 4.

The original top loaded fiberglass antenna designed and engineered by Anixter-Mark. A covering of tough plastic STATIC SHEATH elimi-nates the effects of precipitation static and with Anixter-Mark's "Little Devil" adapter the "Heliwhip" can be used with all popular mounts.

All Anixter-Mark antennas are ready for channel expansion now. Anixter-Mark also manufactures a full line of base station antennas.

Write for free copy of catalog "CB, Amate Two-Way Antennas & Accessori	eur, 5439 W. Fargo Skokie, IL 60076
Name	
Company	
Address	
CityStat	e
Zip	

**CIRCLE NO. 34 ON FREE INFORMATION CARD** 

# MR510 Antenna

Trunk-lip or roof-top mount antenna; 45in stainless-steel whip; base-loaded; 1.5:1 SWR in 40 channels; comes with 17-ft coax ......\$36.75

# M-480 Antenna

Roof-top mount for recreational and offthe-road vehicles; for thick (up to 3/6") roof mounting; 53-in fiberglass whip; base-loaded; comes with 17-ft coax ..... \$34.95

#### M-485 Antenna

Bumper-mount; full-size whip; 108-in max element length; 1.5.1 SWR in 40 channels; comes with 17-ft coax ...... \$34.95

# MR306 Antenna

#### M-486 Antenna

Bumper-mount; full-size stainless-steel whip; max element length 108-in; 1.5:1 SWR in 40 channels; comes with 17-ft coax ......\$32.00

#### M-488 Antenna

Gutter-mount antenna; 21-in stainlesssteel whip; center-loaded; 2.0:1 SWR in 23 channels; comes with 17-ft coax .... \$32.00

# MR247 Antenna

Camper-mount for flat surfaces; 47<sup>1</sup>/<sub>2</sub>-in stainless-steel whip; base-loaded; 1.75:1 SWR in 40 channels; comes with 17-ft coax .......\$30.75

#### MS264 Antenna

AM/FM/CB antenna; cowl-disguise mount; 47-in stainless-steel whip; coupler-loading; 2.0:1 SWR in 40 channels; comes with 17-ft coax ..... \$29.95

#### **MR275** Antenna

Trunk-lip mount; 50-in stainless-steel whip; base-loaded; 1.5:1 SWR in 23 channels, 1.75:1 SWR in 40 channels; includes swivel whip adapter to adjust to vertical; comes with 17-ft coax ...... \$25.95

#### MR304 Antenna

Trunk-lip mount; 46-in fiberglass whip; base-loaded; 1.75:1 SWR in 40 channels; comes with 17-ft coax ...... \$29.95

#### MR-276 Antenna

Trunk-lip waterproof-mount; 47-in stainless-steel whip; base-loaded; 1.5:1 SWR in 23 channels, 1.75:1 SWR in 40 channels; comes with 17-ft coax ..... \$27.95

#### M-1 Antenna

#### MR176 Antenna

#### MR431 Antenna

Waterproof-mount for use on hatchback; 51-in stainless-steel whip; base-loaded; 1.5:1 SWR in 23 channels, 1.75:1 SWR in 40 channels; comes with 17-ft coax ..... \$26.95

# MR128 Antenna

#### MR210 Antenna

Luggage-rack or mirror-mount; 49-in stainless-steel whip; base-loaded; 1.75:1 SWR in 40 channels; comes with 17-ft coax ......\$25.95

# MR303 Antenna

Roof-mount; 46-in fiberglass whip; baseloaded; 1.7:1 SWR in 40 channels comes with 17-ft coax ...... \$24.95

# MS178 Antenna

Die-cast ceramic magnetic-mount; 47-in stainless-steel whip; base-loaded; 1.5:1 SWR in 23 channels, 1.75:1 SWR in 40 channels; comes with 24-ft coax.. \$24.75

# M-542 Antenna

"Quick Break" hatchback-mount; 50-in stainless-steel whip; center-loaded; 1.5:1 SWR in 23 channels, 2.0:1 SWR in 40 channels; comes with 17-ft coax.. \$24.75

#### MS180 Antenna

Five-position flipper gutter-mount antenna; 47-in stainless-steel whip; centerloaded; 1.5:1 SWR in 23 channels, 2.0:1 SWR in 40 channels; comes with 10-ft coax ......\$22.95

# MR124 Antenna

#### MS131 Antenna

#### MR130 Antenna

Gutter-mount installs in  $y_8$ -in hole; 48-in stainless-steel whip; base-loaded; comes with 17-ft coax ...... \$20.95

#### **MR310 Antenna**

Trunk-lip mount; 47-in stainless-steel

whip; center-loaded; 1.75:1 SWR in 40 channels; comes with 17-ft coax.. \$19.95

#### M-316 Antenna

Mirror-mount; 50-in stainless-steel whip; center-loaded; 1.75:1 SWR in 40 channels; comes with 10-ft coax ..... \$19.95 **M-326.** Same as the M-316 except includes T-handle clamp mount ...... \$19.95

#### M-432 Antenna

#### M-440 Antenna

#### M-489 Antenna

Temporary gutter-mount; 21-in stainlesssteel whip; center-loaded; 2.0:1 SWR in 23 channels; comes with 12-ft coax ..... \$15.50

#### M-376 Trunk-Lip Mount

Base-loaded 38-in whip; trunk-lip mount; 1.75:1 SWR; stainless-steel spring; swivelwhip adapter adjusts whip to vertical; inline connector 2-ft from mount; 17-7 ph stainless-steel construction; 17-ft coax...

# M-600 CB/AM-FM Antenna

Telescopic 46<sup>1</sup>/<sub>2</sub>-in whip; AM-FM/CB coupler; rear-fender mount; power retractable antenna; requires <sup>7</sup>/<sub>8</sub>" dia. hole; dash-mounted rocker switch; chromeplated construction; comes with complete harness including power leads & coax ... \$69.95

ANTENNA SYSTEMS

#### 40-D Mobile Antenna

Disguised antenna with detachable 42-in whip; stainless-steel construction; 40 channel operation; 1.75 av. SWR; cowl/ front fender mount; fits 7/8-in to 1-in mounting hole; has high-performance matching network with outputs for CB and AM/FM; comes with coax ... \$34.95

#### ANTLER

#### Mobile CB Antenna Line

All units feature moisture sealed coils; chrome-plated brass coil fittings; chromeplated heavy gauge steel mounting hardware; stainless-steel whips; matched coax assembly including connector and terminal luos.

1C10.	44-in	no-hole,	trunk-moun	t, 18-ft
coax				\$24.95
1011.	No-	hole tr	unk-mount,	base-
loaded	l; pre-	wired fib	erglass whip	
				\$27.50
1C18.	Roof-	or trunk-i	mount; fibe <mark>r</mark> g	lass

1C19. Roof/no-hole, trunk-mount combi-
nation \$26.95
1C20. Roof-mount \$21.50
1C21. Snap-in roof-mount; base-load-
ed; pre-wired fiberglass whip
\$23.95
1C30. Gutter-mount/center-load . \$22.95
<b>1C32.</b> Twin gutter-mount \$31.95
1C40. Single trucker, mirror-mount
\$24.95
1C42. Twin trucker, mirror-mount. \$38.95
1C51. 48-in fiberglass whip \$11.95
1C56. 102-in stainless-steel whip . \$10.95
1C57. Full-size quarter-wave whip; fiber-
glass; mounts with ball, bumper mount,
or bracket (not included) \$11.95
<b>1C70.</b> Base-load, gutter-mount \$24.95 <b>1C75.</b> Base-loaded stainless steel whip;
mounts on mirror or luggage rack
\$24.95
1C80. 44-in magnetic-mount, base-load .
\$27.50
1C90. Center-loaded stainless steel whip;
no-hole trunk-lip mount; 40-channel cov-
erage

# Mobile CB Accessories

# ARCHER

# 21-904A Mobile Antenna

# 21-906A Mobile Antenna

#### 21-908A Mobile Antenna

Bottom-loaded trunk mount (no-hole) mobile whip; element length 48 in; stainless steel; 16-ft coaxial cable ..... \$21.95

#### 21-909A Mobile Antenna

Center-loaded gutter mount mobile whip; element length 28 in; stainless steel; 10-ft coaxial cable ...... \$17.95

# 21-912A Marine Antenna

#### 21-915A Mobile Antenna

Full-size bumper mount mobile whip; element length 102 in; stainless steel ..... \$19.95

# 21-925A Mobile Antenna

Bottom-loaded roof mount mobile whip; 1977 EDITION

element length 44 in; fiberglass; 16-ft coaxial cable ...... \$19.95

# 21-926A Mobile Antenna

Bottom-loaded trunk mount (no-hole) mobile whip; element length 46 in; fiberglass; 16-ft coaxial cable ........ \$21.95

# 21-927A Mobile Antenna

Full-size bumper mount mobile whip; element length 102 in; fiberglass . . \$22.95

#### 21-928 Mobile Antenna

# 21-930 Mobile Antenna

Top-loaded cowl or side mount mobile whip; element length 50 in; stainless steel; 68-in coaxial cable with PL-259 connector.....\$18.95

# 21-940 Mobile Antenna

# 21-941 Mobile Antenna

Center-loaded mirror mount mobile whip; element length 56 in; stainless steel; 10-ft coaxial cable ......\$21.95

# 21-942 Dual Mobile Antennas

# 21-943 Dual Mobile Antennas

# 21-944 Mobile Antenna

Center-loaded bumper mount mobile whip; element length 56 in; stainless steel. \$24.95

# 21-970 Retractable Mobile Antenna

Center-loaded fender mount retractable mobile whip; element length 33 in; stainless steel; motorized antenna extends and retracts electrically; 18-ft coaxial cable... \$59.95

# 21-975 Mobile Antenna

#### 21-1094 Mobile Antenna

Full-size body mount mobile whip; element length 102 in; stainless steel. \$14.95

# **ARMSTRONG & ASSOCIATES**

#### Mobile Antenna Line

All antennas feature stainless-steel whips



Antler CB Antennas help slash through the chatter of city CB traffic... reach out for real CB range. That's a fact you can count on whether you're using a 23 channel CB or one of the new 40's.

Professional truckers, the "Smokeys" and CB dealers rely on Antlers. It's the sure way to make the most of any CB. You're always WALL-TO-WALL and TREE-TOP-TALL when you've got your Antlers on!

at Authorized Dealers Everywhere



and rods; stainless-steel hardware; connectors installed; coax with 95% braid coverage to minimize RF and stranded center conductor for flexibility; pre-tuned to Ch. 20.

TLS. Shunt-fed, base loaded; 42-in whip; 0.093-in steel trunk-lip mount; max. SWR 1.5:1 at band edges, flat at center; 18-ft coax; swivel ball standard; two-turn quickdisconnect coil ..... \$32.50 TL. Same as TLS except without whip shock spring ..... \$30.50 MBS. Shunt-fed, base-loaded, 50-in whip; magnetic-mount (not recommended for use on vinyl roofs); max. SWR 1.8:1 at band edges, flat at center; 18-ft coax . .....\$32.50 MB. Same as MBS except without whip shock spring ..... \$30.50 SS. Shunt-fed, base-loaded, 42-in whip; surface mount; max. SWR 1.5:1 at band edges, flat at center ..... \$28.50 S. Same as SS but without whip shock spring ..... \$26.50 MCSS. Single center-loaded 45-in whip; quick disconnect mirror mount; max. SWR 1.6:1 at band edges, flat at center; 18-ft coax; standard ball assembly; aerodynamic drag coil form; optional hardware to adapt to RV's, gutter, or trunk-groove MCPS. Same as MCSS except co-phased center-loaded; 18-ft coax each leg ..... MCSL. Same as MCSS but designed for 18 wheelers or other tall vehicles . . \$28.00 MCPS. Same as MCPS but designed for 18 wheelers or other tall vehicles . . \$56.00 MTS. Single top-loaded, 21-in whip; quick disconnect mirror mount; max. SWR 3.2:1 at band edges, flat in center; 18-ft coax . . MTP. Same as MTS except co-phased with dual 18-ft coax cables ..... \$52.00 GS. Single top-loaded 21-in whip; folddown and removable gutter mount using Dzus fastener; may be removed with guarter-turn twist or tilted down 90 degrees; max. SWR 3.2:1 at band edges, flat at center; 18-ft coax ..... \$24.50 GP. Same as GS except co-phased; dual 18-ft coax ..... \$49.00 TGS. Single center-loaded 45-in whip; trunk-groove mount; max. SWR 1.6:1 at band edges, flat in center; 18-ft coax .... .....\$25.00 TGP. Same as TGS except co-phased; dual 18-ft coax ..... \$50.00 RVBS. Shunt-fed, base-loaded 42-in whip; RV mount with 90-degree fold-down capability; max. SWR 1.5:1 at band edges. flat at center; 18-ft coax . . . . . . . \$32.50 RVB. Same as RVBS except without RVT. Single top-loaded 21-in whip; RV mount with 90-degree fold-down capability; 18-ft coax ..... \$24.50 RVIP. Same as RVT except co-phased; dual 18-ft coax ..... \$49.00 RVC. Single, center-loaded 45-in whip; RV mounting; max. SWR 1.6:1 at band edges, flat at center; 18-ft coax . . . \$26.50 

# **AUDIOVOX**

# MA-40 Electric CB/AM-FM Antenna

Completely automatic electric antenna; extends & retracts with ignition switch; built-in relay prevents damage to output transistors as CB operates only when antenna is fully extended; can be adjusted to any height for optimum AM or FM reception; installs in front or rear of most cars; comes with signal-splitting coupler with fine tuning; top load with positive SWR adjustment \$69.95 MA-30. Similar to MA-40 but does not extend or retract automatically \$59.95

#### C8X-115 Disappearing Antenna

Pilfer-proof design; built-in safety dummy load to prevent damage to output transistors; top-load with positive SWR adjustment: mast retracts completely; 34½-in four-section extended height; 72-in cable \$24.95

# AUTOMATIC RADIO

# ACC-2216 AM-FM/CB

#### CMA-1186

#### CGA-1187

Center-loaded stainless-steel and fiberglass co-phased whips; gutter mount; 24in element length; 17-ft coax with connectors \$42.95 GMA-1191. Similar to CGA-1187 but 52<sup>1</sup>/<sub>4</sub>in element length; single element; no connectors \$22.95

# C8A-1177

#### **MMA-1189**

Center-loaded stainless-steel whip; mag-

# AVANTI

#### AV-529 Truck Antenna

#### Fazer Mobile Antennas

Top-loaded; stainless-steel construction; unity gain; 1.5:1 SWR over 23 channels, 1.45:1 SWR over 40 channels; coax included.

AV-535. 18-in max element length; gutter-<br/>clip mount; 24-ft co-phase harness; 23-<br/>channel operation\$42.95AV-524. 48-in max element length; gutter-<br/>clip mount; 9-ft coax; 40-channel opera-<br/>tion\$23.95AV-520. 18-in max element length; trunk-<br/>lip mount; 17-ft coax; 23-channel opera-<br/>tion\$23.95AV-523. 48-in max element length; trunk-<br/>lip mount; 17-ft coax; 40-channel opera-<br/>tion\$23.95AV-523. 48-in max element length; trunk-<br/>lip mount; 17-ft coax; 40-channel opera-<br/>tion\$22.95AV-522. 18-in max element length; gutter-<br/>clip mount; 9-ft coax; 23-channel opera-<br/>tion\$21.95

#### "Hippo" Mobile Antennas

#### Racer 27 Mobile System

Quarter-wave whip; 17-7 PH stainlesssteel radiator; stainless-steel spring; whip 48-in; chrome-plated brass base with A.B.S. to form base and cover coil; VSWR 1.3:1; imp. 50-52 ohms; comes with 17-ft RG-58/U coax; requires ½-in hole. ... \$25.95

# AV-369 "Gatorwhip"

**CITIZENS BANO HANOBOOK** 

# **Racer Mobile Antennas**

Top-loaded, inductively shortened, guarter-wave antennas; SWR tunable to 1.1:1: stainless-steel and chromed brass hardware; setscrew adjustment for positive locking of tuning tip; impervious to moisture, corrosion, salt air, or fumes; militarytype fiberglass; can be co-phased with various mounts and harnesses; 3/8"-24 thread fits standard mounting brackets. Racer 4. 48 inches long ..... \$17.25 Racer 6. 72 inches long ..... \$18.50 Racer 105. 105 inches long, non-tunable ... .....\$18.50

# BLAZER

# **Blaster Antenna Line**

All units feature VSWR of 1.5:1 or better: impedance 50-52 ohms; 18-ft RG-58/U cable or phasing cables for twin mounts; stainless-steel whip; max. overall length including coil, spring and base 36". B-1100. Deck or roof-mount . . . . \$19.95 B-1121. Snap-in deck- or roof-mount, spring ..... \$23.45 B-1101S. Deck or roof-mount, spring, swivel ..... \$26.45 B-1231S. Quick-removal gutter/luggage mount, spring, swivel ..... \$34.95 B-1310. Mirror or side mount . . . . \$26.95 B-1400. Trunk-lid mount ...... \$23.95 B-1401. Trunk-lid mount, spring . . \$27.95 B-1501. Magnetic mount, spring . . \$28.95 B-2101S. Twin roof/deck mount, springs, swivels ..... \$52.95 B-2310. Twin mirror/side mount ... \$53.95

B-2400. Twin trunk-lid mount . . . . \$47.95

# **Booster Antenna Line**

All units feature VSWR of 1.5:1 or better: impedance 50-52 ohms; 18-ft RG-58/U cable; stainless-steel whip, overall length from base to static ball including spring 22" max.

<b>B-4110.</b> Roof or deck-mount \$18.95
B-4131. Snap-in roof or deck-mount,
spring \$21.95
B-4211. Quick-removal gutter/luggage
mount, spring \$22.95
B-4301. Mirror/side-mount, spring
\$26.45
B-4411. Trunk-lid mount, spring \$26.95
B-4510. Magnetic mount \$23.95
B-4201S. Gutter/luggage mount, spring,
swivel \$25.95
B-4111S. Roof or deck mount, spring,
swivel \$24.95
B-8211. Quick-removal twin gutter/lug-
gage mount, spring \$45.95
B-8411. Twin trunk-lid mount, spring
B-8301. Twin mirror/side mount, spring

#### **Brute Antenna Line**

All units feature VSWR of 1.5:1 or better: impedance 50-52 ohms; 18-ft RG-58/U cable; stainless-steel whip, max, overall length from base to static ball 52". B-3203. Gutter/luggage mount, spring

B-3203S. Gutter/luggage mount, spring, B-3303S. Mirror/side mount, spring, swivel ..... \$34.95 B-3210S. Quick-removal gutter/luggage mount, swivel ..... \$23.95 B-6203. Twin gutter/luggage mount, spring ..... \$56.95 B-6300S. Twin mirror/side mount, swivel ... B-6303S. Twin mirror/side mount, spring, Blazer also offers an extensive line of mounts.

# BOMAN

# **CB/AM/FM Mobile Antennas**

Mobile antennas designed to operate with AM/FM-MPX combination CB radios.

CAMP-45. Fully-automatic motor-driven antenna extends when ignition switch is turned on, retracts when car is "shut off" CAMP-43. Automatic motor-driven antenna; fully tunable; comes with 16-in coax. PL-259 and 3-position switch .... \$59.95 CAMP-40. Automatic motor-driven antenna; factory pre-tuned; comes with mounting hardware, coax, PL-259 and 3-position switch ..... \$49.95 CAR-35. Center-loaded antenna disappears into fender; stainless-steel construction; 54-in whip; fully tunable; comes with coupler, coax cable and connectors CAR-33. Center-loaded; fender-mount; 43<sup>1</sup>/<sub>2</sub>-in whip; transmit signal light; automatic relay switch; comes with mounting hardware ..... \$39.95 CAR-30. Center-loaded; stainless-steel construction; 52-in whip; cowl or fender mount; fingertip tuning; comes with coupler, coax and connectors ... \$34.95

# CABM-27 Mobile CB Antenna

Dual, center-loaded antenna; Western mirror-mount; comes with tuned 38-ft cophased harness, mounting hardware and PL-259 connectors ..... \$59.95 CATM-26. Similar to CABM-27, except 33-ft co-phased harness ..... \$43.95 CATM-25. Similar except fingertip tuning 

# **CAFT-28 Mobile Antenna**

Dual mobile antenna; Western-type mount; fiberglass construction; fingertip tuning; includes co-phased harness and connector; no drilling ..... \$38.95

# **CANT-22 Mobile Antenna**

Center-loaded antenna designed for fastback cars; trunk-edge mount; adjustable swivel ball; transmitting signal light; 431/2in whip; fingertip tuning; comes with mounting hardware ..... \$24.95



CANT-20. Similar except 57-in whip; 180 degree swivel ball...... \$21.95

#### **CAMG-5 Mobile Antenna**

# **CARTER-CRAFT**

# 90-510 Twin Trucker Antenna

Center load, 23-40 channel coverage; 72inch element; 2 dB gain over isotropic; max. SWR 1:2; horiztonal or vertical mounting; mirror-mount; stainless steel construction; comes with 18-ft coax cable; molded co-phase harness; all connectors ......\$39.95

# 90-515 Trunk/Roof Antenna

Center load, 23-40 channel coverage; 32-in whip; 2 dB gain over isotropic; max. SWR 1:2; six-pole magnet holds up to 120 mph through unpadded vinyl top; stainless-steel construction; comes with 18-ft coax.....\$29.95

# 90-505 Trunk/Roof Antenna

Base load, 23-40 channel coverage; 54-in whip; 2 dB gain over isotropic; max. SWR 1:2; comes with 18-ft coax...... \$24.95

#### 90-507 Gutter-Clamp Antenna

Center load, 23-40 channel coverage; 44" whip; 2 dB gain over isotropic; chromeplated gutter clamp; for vans, station wagons, RV's; stainless-steel construction; comes with 12-ft coax ...... \$21.95

# CHANNEL MASTER

# **5013A Co-Phased Antennas**

#### Model 5031 Mobile Antenna

# Model 5029

Base-loaded; magnetic-mount; stainlesssteel construction; 46-in whip; 1.5:1 SWR; comes with 24-ft coax ...... \$32.95

#### Model 5033 Mobile Antenna

#### Model 5000

Base-loaded; trunk-lip mount with shock spring; stainless-steel construction; 44%in whip; 1.5:1 SWR; comes with 17-ft coax \$26.95 5003. Same except trunk-groove mount . \$26.95 5004. Co-phased version of 5003; phasing harness \$49.95 5008. Similar to 5001 except mirror-mount \$26.95 5007. Co-phased version of 5008; phasing harness \$49.95 5005. Similar to 5001 except with snap-in mount \$22.95

# 5010A Mobile Antenna

# Model 5025

Center-loaded; window-mount; stainlesssteel construction; 20-in adjustable whip; 1.5:1 SWR; comes with factory assembled harness \$21.95 5026. Co-phased version of 5025; phasing harness \$39.95 5020. Similar to 5025 except gutter-mount \$20.95 5021. Co-phased version of 5020; phasing harness \$39.95

#### Model 5044

Full-size whip; fiberglass construction; 96-in element length;  $y_8$ -24 thread fits all standard mounts ...... \$12.95

# Model 5042

Full-size whip; stainless-steel construction; 102-in element length; 1.2:1 SWR;  $y_{8}$ -24 thread fits all standard mounts .... \$10.95

#### 5018A Mobile Antenna

# CIBCO

# **DX-16 Whip Antenna**

Center-loaded whip; 25-in element; 4 dB gain over isotropic; 1.5 SWR in vertical position; 17-7 ph construction; dual mirror mount; comes with 18-ft coax........ \$39.95

#### **DX-400 Disguised Antenna**

Base-loaded whip; 40-in element; 2 dB gain over isotropic; 1.5 SWR in vertical position; cowl mount (disguise); 17-7 ph construction; no coupler or tuner; Ford/ Chrysler trim available extra; 6-ft coax....

# DX-10-11 Trunk-Lip Mount

Base-loaded whip; 48-in element; 3 dB gain over isotropic; 1.5 SWR in vertical position; trunk-lip mount; 17-7 ph construction; easy disconnect; coil-spring loaded contact; 18-ft coax. \$27.95-\$24.95

#### **DX-45-46 Magnetic-Mount Antenna**

Base-loaded whip; 48-in element; 3 dB gain over isotropic; 1.5 SWR in vertical position; 110-lb rated magnet; 17-7 ph construction; 17-ft coax....... \$21.95

# COURIER

# ACB-14A Motorized AM/FM/CB Antenna

# ACB-13T Double Co-Phased Antenna

# ACB-15 Trunk-Lid Mount

Antenna features 26.9-27.505 MHz frequency range; 44.5-in overall length; 18-ft cable and connector; weight 2.3 lbs ...... \$21.95

#### ACB-12 Cowl Mount Antenna

#### ACB-11 Gutter-Mount Antenna

# CUSHCRAFT

# **CM-421 Twin Buster**

Co-phased, no-hole trunk mount; 48-in fiberglass whips; comes with co-phase harness and connectors; pre-assembled \$36.50 CM-422. Same except with tunable tip whips .....\$39.50

#### **CM-423 Truck Buster**

CM-424	Ψ.	•	S	d	n	R	3		e.	×	U	e	μ	L.	1	w	ц		ι	ų		a	Die	_ 04	,
whips	•	•				•	•	•	•			•	•	•		•	•	•			•		\$3	8.50	)

#### CSQ-11 Squalo

Horizontally polarized antenna with suction cups for car-top mounting; 50-in square; comes with short aluminum boom

#### CITIZENS BAND HANOBOOK

# CM-406 Adjuster Buster

Tunable tip whip	with	10-ft.	cable	and Jiffy
mirror mount				. \$24.50

# CM-403 Trunk Buster

Fiberglass 48-in. whip; no-hole trunk-lip mount; foam pad protects finish; comes with 15-ft. cable and connector ... \$22.50 **CM-404.** Same except with tunable 48-in. whip ......\$24.50

# CM-405 Uni Buster

# CM-402 Top Buster

Solid fiberglass shaft; sealed radiator; flexible; resists corrosion; stainless-steel tip for tuning; 48-in. overall ..... \$12.50 CM-401. Similar to CM-402 except top loaded, high-Q coil; 48-in. overall ...... \$10.50

# EICO

# CA-10 Trunk Lip/Roof Antenna

Quarter-wave, base-loaded whip antenna; stainless-steel construction; 42 in long; designed for no-hole quick mount on trunk lip or on rooftop with 3/8'' hole; comes with 18-ft coax cable ...... \$19.95

# **CA-20 Gutter-Mount Antenna**

Center-loaded whip antenna; stainlesssteel construction; 18 in long; gutter-clip mount; comes with 9-ft coax cable ..... \$14.95

# EV GAME

# 10-500 "Breaker Beam" Antenna

Motor-driven CB/AM/FM mobile antenna; retracts automatically when vehicle ignition is switched off; transmit-actuated neon lamp glows when microphone is in use; 40-channel operation; center-loaded; cowl mount; 40-in tunable whip; stainlesssteel construction; comes with cables.... \$79.00

# FANON

#### **BL-ACB-14A Motorized AM/FM/CB Antenna**

#### **BL-ACB-13T** Oouble Co-Phase

# **BL-ACB-15 Trunk Lid Mount**

 **BL-ACB-12 Cowl Mount** 

## **BL-ACB-11 Gutter Mount**

# FIELDMASTER

# **MF-311T Twin Whips**

Twin-phased whips; for mirror mount; overall length 50.4 in.; nominal feedpoint impedance 50 ohms; VSWR 1.5:1 at resonant frequency; center-loaded stainless-steel radiator; comes with coaxial phasing harness and connector, mounting hardware \$34.95

#### MF-311 Whip

# MF-311B Bumper-Mount Whip

# MF-4 Whip

Top-loaded; 4-ft whip; fiberglass construction ...... \$12.95

# FULCOMM

# 15-2211 Oual Truck Antenna

#### 15-2290 Electric AM-FM/CB Antenna

#### 15-2299 Oual Truck Antenna

# 15-2296 Trunk/Roof Mount

# 15-229B Trunk/Roof/Trunk Lip Mount

Base-loaded tempered-steel whip; 40-in

### 15-2297 Gutter-Mount Antenna

Center-loaded, 20-in gutter-mount antenna; tempered-steel construction; comes with 12-ft coax cable ..... \$15.95 15-2292. Same except magnetic roof mount......\$17.95

# GC

#### Whip Antennas

18-2000. Top-loaded 48" whip: optional mounting position; fiberglass-covered stainless steel; 2 dB gain over isotropic: 1.2 SWR ..... \$10.95 18-2023. Bottom-loaded 46" whip: optional mounting; stainless-steel rod; 1.5 SWR (rooftop); comes with 17-ft. RG-58/U ca-18-2025. Bottom-loaded 48" whip; optional mounting; stainless-steel rod; 1.5 SWR (rooftop); comes with 17-ft, RG-58/U coax ..... \$20.70 18-2050. Top-loaded 19" whip; gutter mount; stainless-steel rod; 1.75 SWR; comes with 17-ft. RG-58/U coax . . \$18.20 18-2040. Center-loaded 50" whip; optional mounting position; stainless-steel rod; 1.5 SWR max ..... \$13.20 18-2066. Top-loaded 36" whip; optional mounting position; fiberglass-encased stainless-steel rod; 1.5 SWR max . . \$17.90 18-2064. Top-loaded 48" whip; optional mounting position; fiberglass construction; 1.5 SWR max.; factory pre-tuned ... 18-2060. Top-loaded whip; 54" convertible to 96"; optional mounting position; fiberglass; 1.5 SWR in bumper position; two pieces (54" loaded stub, whip top) ..... \$30.65 18-2070. Top-loaded 96" whip; optional mounting position; fiberglass construction; 1.5 SWR in bumper position ..... 18-2077. Center-loaded 23" whip; magnetic mount; stainless-steel construction; 17-ft coax ..... \$18.30

# **GENERAL ELECTRIC**

# EA6B×45 Mobile Antenna

Base-loaded mobile whip; element length 41 in; 1.5:1 SWR; magnetic mount; noncorrosive construction; 5-m coax. \$34.97

#### EA68×44 Mobile Antenna

# HUSTLER

# DFG "Double Talk"

42-in twin antennas designed specifically

for rain-gutter mounting on station wagons, truck cabs and VW's, and other unusual body styles; fiberglass construction; 40 channel operation; to be used in pairs with phasing harness for exact match and minimum standing-wave ratio .... \$48.65

# SDTs "Double Talk"

# HTM-1 "Twin Huskies"

Designed especially for trucks; twin 51-in antennas; slotted mirror-mounts for attachment to all West Coast style mirrors; non-corrosive superflex stainless-steel radiators; 40 channel operation; oversize power resonators; positive lock-in tip rods; 17-ft coax to each antenna.. \$47.75 HSM-1. Single Husky for RV's and vehicles with single West Coast style mirror; 12-ft coax.....\$23.85

# FGB-27M CB/AM/FM Antenna

#### DTG "Double Talk"

#### XBL-3

# HQ-27M "Power Packer"

# CB-111 "Original Hustler"

# TLA-27Ls

Center-loaded trunk-lip mounting antenna; 48-in radiator; stainless-steel construction; 40 channel operation; includes 17-ft cable and connector ..... \$23.65

#### TLS-27L

Center-loaded; 30-in whip; trunk-lip mount; chromed brass and stainless-steel construction; comes with 17-ft coax cable ......\$21.95

# RTS-27L

#### FGB-27Ls

#### RTG-27L

Center-loaded gutter-clamp antenna; 25in long radiator; adjustable stainless-steel tip rod; includes 12-ft cable and connector.....\$19.65

#### FG-27s

Center-loaded; 48-in whip; fits any standard mobile mount,  $\frac{3}{8}$ "-24 base; adjustable stainless-steel tip rod; 40 channel operation .......\$10.20

# **HY-GAIN**

#### Hellcat 1

Base-loaded whip; max. element length 54 in.; rooftop mount; nominal feedpoint impedance 52 ohms; VSWR 1.5:1 at resonant frequency; stainless steel whip; comes with 18-foot coaxial cable and connector.......\$21.95

#### Hellcat 2

Base-loaded whip; max. element length 24 in.; rooftop mount, nominal feedpoint impedance 52 ohms; VSWR 1.5:1 at resonant frequency; stainless steel whip; comes with 18-foot coaxial cable and connector.......\$21.95

#### Hellcat 3

Base-loaded whip; max. element length 35 in.; magnetic mount; nominal feedpoint impedance 52 ohms; VSWR 1.5:1 at resonant frequency; stainless steel whip; comes with 16-foot coaxial cable and connector......\$24.95

#### Hellcat 4

#### **Helicat 5**

Same as the Hellcat 1, but without stainless steel spring ...... \$18.95

#### Helicat 6

Base-loaded whip; element length 54 in.; nominal feedpoint impedance 52 ohms; VSWR 1.5:1 at resonant frequency; has foldover mount for installation on top or side of camper; stainless steel whip; comes with 18-foot coaxial cable and connector......\$35.95

#### Helicat 7

#### Hellcat 10

#### Hellcat X

# Mother Trucker II

Two center-loaded whips with coaxial phasing harness; overall height 75 in.; mirror mount; nominal feedpoint impedance 52 ohms; stainless-steel whip ...... \$59.95

#### Gypsy II

#### Ten Pounder

Bottom-loaded whip; loading coil is helically wound into lower fiberglass whip section; upper section is stainless steel, overall height 80 in.; nominal feedpoint impedance 52 ohms; VSWR 1.5:1 at resonant frequency; for use with any mount that accommodates a  $\frac{3}{6}$ -24 thread.....

# Son-of-a-Guns

# Model W102

Full-sized quarter-wave stainless-steel whip; max. element length 102 in.; nominal feedpoint impedance 52 ohms; for

use with any mount that accommodates a  $\gamma_{8}$ -24 thread ...... \$10.95

# 424 Motorized Antenna

Top-loaded, retractable motorized whip for AM-FM/CB; front or back fender mount; chrome-plated steel construction; 2.0:1 max. SWR; comes with 18-ft coax... \$79.95

# 426/428 Antenna

#### 538 Antenna

#### 537 Antenna

Gutter-clip, foldover, zinc-plated steel whip; requires 3/8" mounting hole ... \$3.95



# 48A Hidden Antenna

40-channel coverage; installs inside ve-
hicle; entire car body acts as capture
area; no coils to burn out; no-holes mount-
ing; stainless-steel construction; 1.5:1
SWR; mounts in trunk of auto; comes with
21-ft coax \$25.95
48B. Same as 48A except mounts inside
car; 9-ft coax \$25.95

JFD

All antennas have sealed heavy-duty wound copper wire base coil; non-corrosive, rust-proof 34½" stainless-steel whips; d.c. grounding; removable coil and rod assembly; heavy-duty shock springs; copper conductors; chrome-plated brass machined fittings; come complete with mount, cable, connectors, and hardware. **10-MR.** Center-loaded dual twin-mirror mount; horizontal or vertical mount; omnidirectional coverage; center loading; dual phasing harness includes pre-assembled 8-ft impedance matching coax from each antenna plus 14-ft cable with preattached connectors for solderless connection...

# J.I.L.

# FAA-1001 Power Antenna

Covers CB and AM-FM stereo frequencies; fully automatic: operates from ignition switch or "on-off" switch of car stereo; extends to 42 in, retracts out of sight into fender; operates on 12-V d.c. positive or negative ground; VSWR 1.5:1 on CB; isolation (CB from AM-FM) 30 dB. \$79.95

# KALIMAR

# SA-400 Rooftop Antenna

# S-100 Trunk-Mount Antenna

# KRACO

# 2411 Motor-Driven Telescopic

# 2404 Mobile Whip

Center-loaded mirror-mount whip; element length 50 in; max. SWR 1.87:1; stainless steel; 17-ft coax....... \$44.95

## 2401 Mobile Whip

# 2409 Magnetic Mount

# 2408 Magnetic Mount

Center-loaded magnetic-mount whip; element length 251/4 in; max. SWR 1.5:1; stainless steel; 17-ft coax ....... \$22.95

# 2424 Mobile Whip

#### 2407 Mobile Whip

Center-loaded gutter-mount whip; ele-

ment length 32 in; max. SWR 1.5:1; stainless steel; 11-ft coax..... \$20.95

# LAFAYETTE

# **Criterion Starfire III**

# Criterion Starfire 1

Adjustable cowl-mount for front, rear fender or deck mount; includes stainlesssteel tapered whip, chrome-plated shock spring, weatherproof base-loaded matching coil, 17-ft coax cable, solderless coaxial connector; 46" high; for <sup>7</sup>/<sub>8</sub>" to <sup>15</sup>/<sub>16</sub>" mounting hole; 42-01745 WV ....... \$21.95

# **Criterion Trunk-Lip Mount**

Rapid-grip trunk-lid mount mobile with coax guard; no holes to drill; 52-in stainless-steel tapered whip with chromeplated shock spring; weatherproof base loading coil with d.c. ground; includes 17-ft RG-58/U cable, solderless coaxial connector; 99-33177 WV ....... \$27.95

#### **Criterion Starfire IV**

Mobile rooftop mount; VSWR 1.5:1; stainless-steel tapered whip; chrome-plated shock spring & trim parts; weather-proof loading & matching coil; snap-in mount for  $3_{6}$  dia. hole; with 17-ft cable & solderless coaxial connector; 42-01778 HWV ... \$18.95

# LAKE

# 210 Antenna Converter

Permits radio antenna to serve as CB antenna; converter is connected to CB transceiver and car radio; no visible external equipment to identify CB installation; tuning setscrew permits adjustment of SWR; indicator light for proper antenna tuning; CB/car radio switch; comes with mounting screws and bracket;  $1\frac{1}{2}$ " H  $\times 2\frac{3}{4}$ " W  $\times 3\frac{1}{2}$ " D..... \$19.95

# MAYCOM

# **GW-40** Champ

Top-loaded mobile antenna; stainless steel construction; element length 39-51 in (adjustable); <sup>3</sup>/8-24 ferrule; tunable ... \$19.25

# GW-60 8ig Gainer

Bottom-loaded mobile antenna; stainless steel construction; 3/e-24 ferrule; adjust-able for 40-channel coverage .... \$16.50

#### **GW-102 MayPole**

Full-size quarter-wave mobile whip; element length 102 in; fiberglass construction; performance comparable to %-wave antenna \$14.95

#### **Helical Whips**

Top-loaded mobile whips; molded fiberglass construction; 50-ohm imp.; dielectric plastic covering serves as static shield reducing precipitation static resulting in up to 20 dB noise level reduction; standard- or heavy-duty diameters; some models available in choice of nine colors;  $\frac{3}{8}$ -24 ferrule.

 GW-11-8. Heavy duty gray fiberglass; 8-ft

 length
 \$17.95

 GW-11-6. Same but 6-ft length
 \$16.25

 GW-11-5. Same but 5-ft length
 \$14.85

 GW-11-4. Same but 4-ft length
 \$14.25

 GW-11-3. Same but 3-ft length
 \$13.50

 GW-11S-6. Standard duty white fiberglass;
 6-ft length; available in nine colors

 6ft length; available in nine colors
 \$11.95

 GW-11S-4. Same but 4-ft length
 \$10.95

 GW-11S-3. Same but 3-ft length; white only
 \$9.25

 GW-11SL-18. Same but 18-in length
 \$8.50

#### **GW-11-8M Marine CB Antenna**

Top-loaded marine CB antenna; element length 8 ft; static shielded; 3 dB gain; 1½-in brass base, triple plated (chrome and nickel), with 1-14 standard marine thread; fiberglass construction; terminates in SO-239 connector ...... \$79.95

# **GW-11-6M Marine CB Helical**

Special design mounts anywhere; element length 6 ft; fiberglass construction; static shielded; supplied with antenna mount and 50-ohm imp. matching section ...... \$36.95

# **GW-24 Antenna Hoop**

Increases mobile antenna performance caused by improper ground plane; stainless steel construction; clamps to metal or fiberglass antennas ......\$3.95

# MURA

#### **CBA-1** Gutter-Mount Antenna

# **CBA-2 Trunk/Roof-Mount Antenna**

# **CBA-3 Twin Mirror-Mount Antenna**

Designed for trucks and vehicles with paired, outside rear-view mirrors; no-

holes mirror installation; 17-7 stainlesssteel whip; center-loaded; PL-259 connectors; 18-foot co-phased coax ...... \$45.95

#### **CBA-4 Mobile Antenna**

Twin gutter-mount antenna; chromeplated brass and stainless-steel construction; tunable for low SWR; clip-on mount \$29.95

#### **CBA-6 Mobile Antenna**

#### PACER

# **Top-Loaded Mobile Antennas**

PTM-48. Trunk-mount with spring; rapidgrip mount for installation without holes; adapter permits removal of antenna; 20-ft RG-58/U cable with PL-259 connector . . ..... \$29.95 PTM-19. Same except with 19-in antenna .....\$25.95 PGM-19. Gutter-mount; tunable toploaded 19-in fiberglass antenna with aluminum mounting bracket; no-holes installation; adapter permits removal of antenna; 17-ft white RG-58/U cable with PL-259 connector ..... \$24.95 PDG-19. Same except dual gutter mounts; two 19-in antennas; diplexer phasing harness ..... \$44.95 PDM-48. Dual mirror-mounts with spring; two 48-in antennas; adapter permits removal of antenna; 101/2-ft RG-59/U white diplexer cable harness; PL-259 connector \$44.95 PMM-48. Same except single 48-in antenna; 101/2-ft RG-58/U white cable; PL-259 connector ..... \$29.95 PBM-72. 72-in antenna; heavy-duty swivel ball for side mount installation on vans and RV's, adapter permits removal of antenna; 20-ft RG-58/U white cable with PL-259 ..... \$29.95 PBM-96. Same except with 96-in quarterwave whip ..... \$29.95 PBU-72. Bumper-mount; heavy-duty stainless-steel adjustable mount; 72-in antenna: 20-ft RG-58/U white cable: PL-259 connector ..... \$29.95 PBU-96. Same except with 96-in quarterwhip antenna ..... \$29.95 PBU-48. Same except with 47-in antenna; designed for Corvettes and VW's . . \$34.95 PMG-19. Magnetic and weatherproof mount; low-profile 19-in antenna covers 40 channels; prewired with 15-ft RG-58/U cable; PL-259 connector . . . . . . . \$24.95

# **Base-Loaded Mobile Antennas**

comes with mounting hardware and cable. \$17.95																
<b>P-200-S.</b> 2 <sup>1</sup> / <sub>2</sub> -in sta	S	an	ne		ex	C	ep	t	1	e	qu	ij	pl	р	90	d with
Individual cable or I				<u> </u>		s		ar	nt	e	nn	18	IS		۷	vithout
P-48																\$12.95
P-19-R.																\$12.95
P-48R.																\$14.95
P-72																\$13.95
P-96																\$12.95

# PCM-33 AM-FM/CB Cowl Mount

33-in black fiberglass antenna for cowl
mounting; top loaded; fingertip tuning;
comes with splitter and 71/2-ft cable har-
ness \$34.95
PCM-33-S. Same except with stainless-
steel spring \$39.95

# PAL

#### "Firestiks"

Top-loaded, heavy-duty whips; fiberglass construction; tuned from 26.965-27.405+ MHz; 1.5:1 av. SWR; $\gamma_{\text{B}}$ -24 threaded base; fits any single or co-phased antenna system; red with white tip or white with red tip. KW-3. With 3-ft whip\$13.95 KW-5. With 5-ft whip\$15.95 KW3-R. Trunk-lip mount, dual 3-ft whips
\$45.85
KW3-R-469. Dual-mirror or side mount;
3-ft co-phased whips \$53.95
KW5-R-469. Same except 5-ft co-phased
whips \$57.95
KW3-R-478. Single trunk-lip mount; with
3-ft whip \$28.95
KW5-R-478. Same except with 5-ft whip
\$30.95
KW3-R-468. Single mirror or side mount;
3-ft whip \$27.95
KW5-R-468. Same except with 5-ft whip
\$29.95
K-9. 18-ft co-phasing harness \$10.95
K-10. V-bar mount to make rabbit ears
\$2.95

# PANASONIC

#### **TA-CB100 Mobile Antenna**

40-channel trunk-lid antenna; neon lamp for transmission test; pre-fixed connector. \$19.88

# RAIDER

#### 800 Twin-Trucker Antenna

# **120 Omnidirectional**

Omnidirectional fiberglass 102-in whip CITIZENS BAND HANOBOOK 

# 750 Magnet-Mount Antenna

# **110 Truck-Mount Antenna**

Stainless-steel whip; overall height 44inch; VSWR 1.5:1; omnidirectional pattern; input imp. 50 ohms; no-holes mounting; comes with chrome-plated shock spring and base cup, solderless connectors, 17-ft coax cable, PL-259 plug....... \$21.95

#### 700 Rooftop-Mount

#### **600 Gutter-Mount Antenna**

Omnidirectional 18-in center-loaded antenna; gutter mount for use on RV's, vans, pickups, and cars; comes with chromeplated shock spring, 10-ft coax cable, PL-259 plug; can be tuned by raising or lowering whip within loading coil ....... \$19.95

#### 115 Truck-Mount Antenna

No-hole trunk-mount antenna uses printed circuit board instead of wound loading coil; 39-in whip; VSWR 1.2:1 or better; fully assembled base and cable; comes with 18-ft coax and PL-259 connector ... \$18.95

#### 140 Hand-Held Antenna

# RCA

# **Mobile Antenna Line**

Each antenna is preassembled; no-hole mounting; stainless steel elements; weather-resistant loading coils; adjustable elements; blister-packed with all mounting hardware, Allen wrench, and coax cable with connectors attached.

14T150. Trunk-lip mount; base-loaded; 50-ohm imp.; 45-in length; 17-ft coax .... \$21.95 14T151. Gutter-mount; center-loaded;

50-ohm imp.; 28-in length; 11-ft coax .... \$14.95 14T152. Magnetic mount; center-loaded; 50-ohm imp.; 28-in length; 11-ft coax; not recommended for use on vinyl or fiberglass......\$19.95 **14T153.** Dual mirror mount; center-loaded; 45<sup>3</sup>/<sub>4</sub>-in length; 40-channel operation; with co-phasing harness and 12-ft coax... \$39.95 **14T162.** Trunk-lip mount; base-loaded; 46<sup>1</sup>/<sub>2</sub>-in length; 40-channel operation; 18-ft coax... \$24.95

# RIVERSIDE

# "Whirly Bird II"

Omnidirectional; 40-channel coverage; four tapered stainless-steel whips tunable by means of patented full-resonance tuning ring; fiberglass loading coil; SWR 1.05:1 at band center, 1.45:1 on channel 1 or 40; trunk lip mount; no holes to drill; comes with 16.5-ft coax cable.... \$39.95

# "Sonic" Mobile Whip

# RMS

# **CBRD-1 Replacement Whip Antenna**

# **ROYAL SOUND**

#### **Base-Loaded Mobile Antennas**

Company offers seven base-loaded mobile whip antennas; all with stainless-steel construction (except as noted); all supplied with coax.

AFCB-3. Bumper mount; 1.3 SWR max.... \$80.00 AFCB-2. Bumper mount; 1.3 SWR max... \$60.00 AFCB-1. Bumper mount; 1.4 SWR max... \$40.00 ABM-2. Full-size whip; bumper mount; 1.4 SWR max.; fiberglass construction ... \$35.00 ABI-1. Same as ABM-2 except stainlesssteel construction ... \$35.00 ATM-1. Trunk-lip mount; 38-in element length; 1.5 SWR max.; 72-in coax .. \$32.00 AMM-1. Magnetic-mount; 23-in element

#### **Center-Loaded Mobile Antennas**

length; 1.4 SWR max.; 72-in coax . . \$24.00

# ROYCE

# 2-200A Mobile Whip

#### 2-202A Mobile Whip

#### 2-212A Magnet Mount

Center-loaded magnet mount mobile whip; element length 20 in; stainless steel whip with chrome base; mounts on smooth metal surface; complete with 17-ft polyfoam cable and PL-259 ..... \$21.95

# 2-214 Co-Phased Whips

Top-loaded gutter mount mobile whips; three-piece mounting brackets with chrome plated shock springs; complete with 12-ft co-phased cable and connector \$35.95

# 2-220 Replacement Radiator

Center-loaded replacement radiator; element length 48 in; fiberglass core with stainless steel whip section; 3/8-24 thread ......\$13.95

### 2-222 Mobile Whip

# 2-223 Knight Riders

# 2-226 Mobile Whip

Base-loaded rooftop or deck mount mobile whip; element length 36 in; stainless steel with chrome plated shock spring; requires  $y_8$ -in hole for mounting; complete with 17-ft foam cable and connector ..... \$22.95

# 2-227 Mobile Whip

Base-loaded trunk mount mobile whip; element length 36 in; stainless steel whip

with chrome plated shock spring; complete with 17-ft foam cable and connector .....\$26.95

# 2-234 Marine CB Antenna

Marine CB whip antenna; element length 60 in; fiberglass construction; high-efficiency coil system; complete with 17-ft cable and PL-259 connector ..... \$54.95

# SHAKESPEARE

# Model 4039

Center-loaded marine CB antenna; fiberglass construction; 10-ft 6-in whip; style 366 ratchet-mount (not included); 1.5:1 SWR; comes with 7-ft coax...... \$33.95

#### Model 464

#### 4156-1 Black Knight

Base-loaded; trunk-lid mount; graphite tip; preassembled with cable and connectors......\$29.95

# 4125-1 White Knight

Trunk-lip mount; removable fiberglass tip; comes with cable and preassembled mount ......\$26.95

#### Model 4050

Full-length RV antenna; fiberglass construction; base-mount; 36-in whip; 2.0:1 SWR; includes 7-ft coax ...... \$24.95

#### \*VIP 173-4

Top-loaded; cowl, trunk, ball and spring or mirror-mount; fiberglass construction; 48-in whip; 1.5:1 SWR; comes with cable ......\$24.95

#### Model 181

Capacitive-load; bumper-mount; fiberglass construction; 102-in whip; 1.2:1 SWR ......\$12.95

#### Model 10-3

Ball, cowl or bumper-mount; fiberglass construction; 96-in whip; 1.5:1 SWR .... \$10.95

# 4148 Mighty Mite Antenna

# SHARP

#### **CA12 Mobile Antenna**

Base-loaded 35" whip antenna; fiberglass

# SURVEYOR

# **5019 Mobile Antenna**

Base-loaded magnetic mount; 35-in fiberglass whip; protective vinyl bottom protects car finish; 40-channel coverage; comes prewired with 17-ft coax.. \$24.95

# SYLVANIA

#### **Mobile Antenna Line**

All models feature sealed, heavy-duty wound copper-wire base coils; non-corrosive, rustproof 37-in solid stainless-steel radiator whip and spring; d.c. grounding; removable coil and rod; covers all AM and SSB channels; supplied complete with mount, cable, connectors, and hardware; base-loaded models may be used as roof-top antenna by drilling one  $y_{8}$ " hole; universal size base fittings.

SYL-MR. Dual twin-mirror-mount; vertical or horizontal mounting; center loaded; factory tuned dual phasing harness includes 8-ft RG-58/U coax from each antenna plus 14-ft RG-59/U coax with preattached connectors ..... \$53.00 SYL-MM. Base-loaded; magnetic mount; 18-ft RG-58/U coax with factory preassembled PL-259 type connector on one end ..... \$33.00 SYL-RV. Base-loaded; flips down 90 degrees from vertical to horizontal position; for RV's, trailers, motor homes, and campers; same connectors as MM ..... \$37.80 SYL-RT. Base-loaded combination roof/ trunk mount; no-holes trunk lid leakproof mount; can be permanently installed; mounting cap with rubber gasket for marfree installation; same connectors as MM ..... 28.95 SYL-LM. Base loaded luggage/mirror mount: adjustable mount attaches to horizontal or vertical parts (up to 13/16" o.d.) of mirror or luggage mounts; same connectors as MM ..... \$27.40

# TARGET

# Mobile CB Antenna Line

Company offers extensive line of mobile antennas; maximum height 43-inches; all come with tapered stainless-steel whips; SWR 1.5:1 or better: 52 ohms nominal impedance; chrome-plated steel mounting hardware; PL-259 connector; 17-ft coax. CB-35. Fold-down side-mount; snaps into position ..... \$26.95 CB-20. Rain-gutter/luggage carrier mount; no drilling ..... \$25.45 **CB-30.** Mirror-mount ..... \$24.95 CB-5. Adjustable trunk-lip mount; for use with hatchback and fastback automobiles CB-25. Trunk-groove mount . . . . . \$23.15 CB-10. Trunk-lip mount; uses two set 

#### CB 160

#### CB-320

Center-loaded 36" whip; fold-down side mount for RV's; nickel-chrome steel & fiberglass construction; 1.5:1 SWR; comes with 18-ft coax cable ............ \$25.85

# CB-380

Top-loaded 48" whip; mirror mount; stainless steel & fiberglass construction; 1.5:1 SWR; 18-ft coax cable ...... \$22.00

# CB 90

19-inch antenna; gutter/luggage rackmount; SS high efficiency center-loaded; adjustable for minimum SWR; heavy-duty chrome-plated mounting hardware; PL-259 connector; 10-ft. cable ...... \$16.60

#### CB 85

19-inch antenna; clip-on gutter-mount; SS high efficiency center-loaded; adjustable for minimum SWR; heavy-duty chromeplated mount; PL-259 connector; 10-ft. coax ......\$16.60

#### PC5

# Magnetic Mount Antennas

All use a multi-pole ceramic magnet and vinyl covering to protect painted surfaces; have tunable tips; 1.5:1 SWR over 40 channels; constructed of ABS, chrome brass and stainless-steel; 17-ft coax. **CB-330.** 36" whip; 37½-in element length; PL-259 connector; top load ..... \$26.00 **CB-332.** Same as CB-330 except 27-in whip; 28½-in element length ..... \$24.25 **CB-334.** Similar to CB-332 except center load; 24" whip; 26-in element length .....

# TENNA

# **TBE-1 Electric CB/AM-FM Antenna**

Center-loaded, 41-in whip; rear fender or trunk cowl mount; electrically operated; signal splitter; switch turns radio on/off; stainless-steel construction; SWR 1.5:1; comes with connectors and 18-ft coax ... \$69.95

CITIZENS BANO HANDBOOK

# **CBE-10 Power Antenna**

Retractable electric antenna designed for fender mounting; antenna extends to full length at flick of switch turning radio on; retracts and turns radio off at same time; center-loaded; SWR fine tuner; low VSWR \$59.95

# **TBD-1 Disappearing CB/AM-FM**

# TBA-1 CB/AM-FM Antenna

Center-loaded, 45<sup>1</sup>/<sub>2</sub>-in whip; front cowl mount; stainless-steel construction; SWR 1.0:1; removable mast; signal splitter; connectors and 4-ft coax included. \$25.95

#### **Mobile Antenna Line**

All parts are stainless-steel; whips are made of 17-7 PH stainless-steel; all coax cable is RG-58/U.

# TIGER

# **Mobile Antenna Line**

40-channel coverage; all have  $\frac{3}{6}$ "-24 solid brass mounting studs; chrome plating; solid core fiberglass shafts; dielectric plastic wrap; top-loaded.

THW-4. Hide-Away mount; mounts on underside of trunk lid; comes with 48-in antenna, 18-ft coax, PL-259; assembled . . \$25.95 TSM-3. 36-in replacement antenna. \$6.50 TSM-T4. Trunk-lip mount; 48-in antenna; antenna removable from mount; assembled ..... \$21.95 TTL-4. Twin mirror-mounts; two 48-in antennas; plated hardware; fits mirror or racks; comes with co-phasing harness, PL-259 connector, hardware; assembled \$39.95 TSL-4. Single mirror-mount; 48-in antenna; comes with 18-ft coax, connectors; assembled ..... \$21.95 TGM-4. Gutter-mount; one 48-in antenna; comes with 18-ft coax, PL-259; assembled 

# TURNER

# **Gutter-Mount Antennas**

SK500. Single 47-in antenna with air coil 1977 E0ITION

#### **Mirror-Mount Antennas**

SK801. Single stationary antenna fastens to mirror strut with clamp; can be installed and removed without tools; center-loaded with low-drag air coil; 10-ft cable; standard PL-259 connector ..... \$23.50 SK802. Twin-Kicker dual co-phased antennas with tuned coax harness: two stainless-steel center-loaded antennas ..... SK811. Single adjustable antenna; can be lowered as much as 16 in: supplied with 10-ft cable and PL-259 connector ..... .....\$31.00 SK812. Twin-Kicker dual co-phased antennas with adjustable mounts; harness consists of quarter-wave leads Y'd into 12-ft cable with standard PL-259 connector ..... \$62.00 SK850. Mount clamps directly to horizontal mirror struts; heavy-duty steel construction; antenna loading coil; stainless whip ..... \$23.50 SK855. Same as 850 except dual stainless whips ..... \$47.00 FG850. Same as 850 except fiberglass whip ..... \$17.50 FG855. Same as 850 except dual fiberglass whips ..... \$35.00 SK860. Chrome-plated steel bracket; can be mounted vertically or horizontally; tuning tip for obtaining desired VSWR; stainless-steel whip ..... \$29.50 SK866. Same as SK860 except dual stainless whips ..... \$59.00 FG860. Same as 860 except fiberglass whip ..... \$23.50 FG866. Same as 860 except dual fiberglass whips ..... \$47.00 SK870. Mounts with two hooks and spring mechanism (encased in aluminum tube); tuning tip: stainless whip ..... \$31.50 SK877. Same as 870 except dual stainless whips ..... \$63.00 FG870. Same as 870 except fiberglass whip ..... \$25.50 FG877. Same as 870 except dual fiberglass whips ..... \$51.00

#### **Trunk-Mount Antennas**

adjustable swivel ball can be locked to assure vertical polarization ..... \$30.95

#### **Roof-Mount Antennas**

#### **Bumper-Mount Antennas**

SK300. Complete bumper-mount antennaassembly; 102-in from bracket to antennatip\$24.95SK310. Antenna assembly with heavy-dutystainless-steel shock spring; 106 in\$31.00

## "Yellow Jackets" Antenna Line

All antennas are 23/40 channel units: of fiberglass construction; have microtunable stinger (tip). FG-310. Full-size whip; 102-in; bumper mount with spring ..... \$30.00 FG-450. 30-in whip; gutter mount with swivel ball ..... \$18.00 FG-455. Same as FG-450 but co-phased pair ..... \$32.00 FG-500. 46-in whip; trunk groove mount ... FG-502. Same as FG-500 except cophased pair ..... \$37.00 FG-850. 46-in whip; mirror mount ..... .....\$17.50 FG-855. Same as FG-850 except cophased pair ..... \$35.00 FG-900. 30-in whip; magnetic mount ... FG-200. 46-in whip; trunk lip mount .... .....\$19.00 FG-201. Same as FG-200 except with swivel ball ..... \$20.00 FG-210. Same as FG-200 except with spring ..... \$20.00 FG-460. 30-in whip; fold-down gutter mount with swivel ball ..... \$22.50

# VALOR

# **VE-027-FR Electric Antenna**

# 636 Mobile Antenna

Tunable whip; trunk/bumper mount; toploaded; 50-ohm imp.; 6-ft length; fiberglass construction with metal tip;  $\gamma_{e}$ -24 threaded base fitting......\$16.50 **634.** Similar to 636 but 4-ft length; trunk mount.....\$15.50





highway speeds. Chrome plated die-cast metal base, rugged Noryl coil cover and stainless steel whip.

**ORDER TODAY!** SK900 Without spring \$21.95 **SK910** With spring \$23.49

includes shipping and handling (Illinois residents add 5% tax)

#### Expander 500 TURNER'S NEWEST \$57<sup>95</sup> PREAMPLIFIED BASE MIKE Write for complete price list on CB, TV, **STEREO & ACCESSORIES**

Wholesale & Retail Distributors **SINCE 1964** 



CIRCLE NO. 20 ON FREE INFORMATION CARD

3719 ELM

60050

McHENRY, ILL



P.O. BOX 4680, MANCHESTER, N.H. 03108 **CIRCLE NO. 15 ON FREE INFORMATION CARO** 

633. Similar to 634 but 3-ft length; unlimited mounting position . . . . . . \$14.50

# 334 Mobile Antenna

Quarter-wavelength whip: bumper mount; 50-ohm imp.; fiberglass construction; 3/8-24 threaded base fitting . . . . . . \$15.50 333. Similar to 334 but with loading coil; 3331/2. Similar to 333 but 2-ft length ..... 

# VMT-001 Magnet Mount

Top-loaded magnetic mount; fiberglass construction; supplied with 18-ft coax and PL-259 ..... \$27.95

#### 337-72" Road Hog Antenna

Top loaded; 50-ohm imp.; 72-in length; 3/8-24 heavy chrome-plated ferrules . . . .

.....\$24.95 336-60". Similar to 337-72" but 60-in 335-48". Similar to 336-60" but 48-in 

# WILSON

# **TM-1 Dual Mount Trucker's Antenna**

Center-loaded, 54" whip antenna; dualmirror mount: 17-7 PH stainless-steel construction; +1 dB gain over isotropic; SWR 1.5:1 in mirror-mount position; cophased mounts on horizontal or vertical bars of mirror; adjustable tip rod;

weatherproof coax connectors; comes with dual 18-ft cables ..... \$37.95

#### **MM-1** Sportster

Base-loaded mobile antenna; 70 lb magnetic mount; tip and radiators constructed from 17-7 PH stainless-steel; coax included ..... \$29.95

# **AM-1 Mobile Antenna**

Base-loaded, 42" whip; trunk-lip or rooftop mount: 17-7 PH stainless-steel construction; unity gain over isotropic; SWR 1.5:1 in either position; comes with weatherproof coax connector; 16-ft, 6-in coax cable ..... \$23.95

# WINEGARD

# Mobile CB Antenna Line

All antennas feature 1.5:1 max. SWR; stainless-steel shock springs; triple chrome-plated brass fittings; and come with RG-58/U coax and connectors. MR-100. Base-loaded; mirror and luggage-rack mount; stainless-steel whip;

height 451/2-in; 17-ft coax ..... \$27.95 MR-300. Similar to MR-100 except centerloaded; height 57-in . . . . . . . . . . . \$23.50 MR-303. Dual version of MR-300; cophasing harness ..... \$48.95 MR-500. Top-loaded; mirror-mount and luggage-rack mount; fiberglass whip; height 48-in; 17-ft coax . . . . . . . . \$27.50 MR-505. Dual version of MR-500; cophasing harness ..... \$53.75



The STAM COMM Good Buddy Radar Detector is one of the most sensitive radar receivers on the market today. Just plug it into your cigarette lighter, and it will pay for itself in fines and/or lost time.

- Visual or audible mode for your convenience
- . Low power drainage enables unit to be left installed for long periods of time without affecting your battery
- Service is practically eliminated due to high quality control · Light-weight and easily attached to the dashboard of your
- car with a 1%" square section of Velcro fiber
- Response from signals other than speed radar have been greatly reduced

Give yourself an edge when you drive . . . order your STAM COMM Good Buddy Radar Detector today.

STAM COMM PRODUCTS DIVISION OF MONITOR CRYSTAL SERVICE. INC. P.O. BOX 237 • WATSEKA, ILL. 60970 CALL TOLL FREE (800) 435-1855

CIRCLE NO. 16 ON FREE INFORMATION CARD



# **Base Station Antennas**

# ABLE

# ABA 10-2 Base Antenna

8-ft fiberglass base station antenna for hideaway application in attics, trailer homes and apartments; comes with coax hookup terminals ......\$29.95

# ALARON

# PB-88 Indoor Base Antenna

Center-loaded transceiver-mounted whip; element length 25 in; stainless steel; adjustable whip mounts directly on transceiver using elbow base and PL-259 ..... \$7.45

# AMERICAN ELECTRONICS

# 93-373 Base-Station Antenna

Omnidirectional, ground-plane, %-wave antenna; overall height of radiator 22-ft, 6-in; 100 mph max. wind survival; surface area 1.4 sq ft; double-thick aluminum construction; 50-ohm feedpoint imp.; shunt reactance feed; 4-dB gain over isotropic; max. SWR 1.5:1; vertical polarization; 40-channel capability; comes with SO-239 cable connector ........ \$46.45

# 93-385 Base-Station Antenna

# **ANIXTER-MARK**

# **MK-V Base Station Antenna**

Colinear array with two in-phase elements; feedpoint internally at center of antenna; low angle radiation; maximum omnidirectional gain through use of 20-ft antenna length; VSWR 1.2:1 at edges of band, 1.5:1 across 800 kHz, 2.0:1 across 1200 kHz for other low-power services adjoining Citizens Band; 52-ohm match across band; three-wire cage acts as electrical sleeve to isolate antenna from support structure; aluminum and galvanized steel pipe construction; terminated in SO-239 connector ............ \$56.95

#### **AMB-2 Base Station Antenna**

Half-wave single 18-ft element; feedpoint imp. 50 ohms; launcher harness feed; gain over isotropic 4 dB; max SWR 1.2:1; d.c. ground; static sheath ..... \$49.75

#### **MK-IIP Base Station Antenna**

# CBB-1-P "Beacon" Antenna

# **HWD-11 Base Station Antenna**

#### HW-11-18R Base Station Antenna

# **ANTENNA INCORPORATED**

# 22630 Base-Station Antenna

%-wave, ground-plane, 19-ft antenna; aircraft seamless aluminum construction; 50 ohms; PL-259 feed; 4 dB gain over isotropic ......\$39.95

## 22530 Base-Station Antenna

# **ANTENNA SPECIALISTS**

#### M-216 "Big Daddy"

Five-element yagi base station antenna; max. element length 18-ft, 22-ft boom length; aluminum construction; 50 ohm feedpoint impedance; gamma match; 15.5 dB gain over ¼ wave ground plane; 25 dB front-to-back ratio; 1.5:1 or less SWR; vertical and horizontal polarization; assembled weight 40 lbs ...... \$219.95

#### **MS-119 Base Station Antenna**

Omnidirectional and directional antenna, control box permits switching; 3 elements; max. element length 18-ft; aluminum construction; 50 ohm feedpoint impedance; split feed; 5.75 dB gain over <sup>1</sup>/<sub>4</sub> wave ground plane in omnidirectional mode, 8.75 dB gain over <sup>1</sup>/<sub>4</sub> wave ground plane in directional mode; front-to-back ratio 23 dB; 1.5:1 or less SWR; vertical polarization; d.c. ground in omnidirectional mode; assembled weight 17 lbs.. \$129.95

# M-215 "Boss 303"

Three-element yagi antenna; max. element length 18-ft; 10-ft, 3-in boom length; aluminum construction; 50 ohm feedpoint impedance; gamma match; 9.75 dB gain over <sup>1</sup>/<sub>4</sub> wave ground plane; 25 dB front-to-back ratio; 1.5:1 or less SWRvertical and horizontal polarization; assembled weight 11 lbs ...... \$109.95

## M-134 Base Station Antenna

Five-element directional-beam antenna; max. element length 18-ft; 22-ft boom length; aluminum construction; 50 ohm feedpoint impedance; gamma match; 14.5 dB gain over <sup>1</sup>/<sub>4</sub> wave ground plane; 25 dB front to back ratio; 1.5:1 or less SWR; vertical or horizontal polarization; assembled weight 18 lbs ....... \$89.95

#### M-201 Base Station Antenna

# M-202 Base Station Antenna

# M-227 "Mighty Magnum II"

Omnidirectional antenna with dual phasing coil; aluminum construction; 50 ohm feedpoint impedance; tapped autotransformer; 4 dB gain over  $\frac{1}{4}$  wave ground plane; 1.5:1 or less SWR; vertical polarization; d.c. ground; loading coil; assembled weight 7 lbs ........ \$44.95

# M-400 "Starduster"

Omnidirectional antenna; aluminum con-

struction; 50 ohm feedpoint impedance; split dipole; 5 dB gain over ¼ wave ground plane; 1.5:1 or less SWR; vertical polarization; comes with SO-239 connector; assembled weight 3½ lbs . \$44.95

# M-117 "Super Magnum"

Omnidirectional antenna; aluminum construction; tapped autotransformer; 3.75 dB gain over ¼ wave ground plane; 1.5:1 or less SWR; vertical polarization; loading coil; d.c. ground; assembled weight 7 lbs. \$39.95

# M-409 Apartment Window Antenna

Omnidirectional with two 4½-ft loaded elements stacked to perform as loaded half-wave; unity gain; performance depends on mounting location and apartment house configuration; stainless-steel construction; assembled weight 4 lbs. \$39.95

# M-417 "Polecat"

Omnidirectional base station antenna; aluminum construction; 50 ohm feedpoint impedance; tapped autotransformer; 3.75 dB gain over  $\frac{1}{4}$  wave ground plane; vertical polarization; comes with SO-239 connector; d.c. ground; assembled weight 5 lbs. \$26.75

# M-184 Base Station Antenna

Omnidirectional antenna; aluminum construction; 50 ohm feedpoint impedance; split feed; 1.5:1 or less SWR; vertical polarization; comes with SO-239 connector; assembled weight 3 lbs... \$16.95

# M-203 Antenna

Portable base station antenna for temporary operation of transceiver; omnidirectional; stainless-steel; 1.5:1 or less SWR; vertical polarization; center-loaded; d.c. ground; assembled weight 1 lb.... \$9.95

# ANTLER

# **B-12 Base Station Antenna**

# ARCHER

# 21-901 Ground Plane Antenna

Quarter-wave ground plane; beta match; SWR 1.5:1 across 40 channels; aluminum construction; omnidirectional; incorporates three 108-in radials; accepts PL-259 connector; mounts on 1<sup>s</sup>/<sub>8</sub>-in OD (or less) mast......\$12.95

# 21-902 Ground Plane Antenna

Half-wave ground plane; 52-ohm imp.; SWR 1.5:1 across 40 channels; aluminum construction; omnidirectional; end-fed, four-section radiator with static dissipator; incorporates three 55-in radials and loading coil; accepts PL-259 connector; mounts on  $1\frac{5}{6}$ -in o.d. (or less) mast ...... \$24.95

#### 21-933 Beam Antenna

Three-element beam; gamma match; SWR 1.5:1 across 40 channels; aluminum construction; directional; 12-ft boom with three 18-ft elements; includes hardware for horizontal or vertical mounting...... \$39.95

φ.

# 21-1133 Ground Plane Antenna

Five-eighths-wave ground plane; 50-ohm imp.; SWR 1.5:1 across 40 channels; aluminum construction; omnidirectional; end-fed, five-section, 20-ft radiator with static dissipator; incorporates three 103-in radials and loading coil; accepts PL-259 connector; mounts on 1<sup>5</sup>/<sub>8</sub>-in o.d. (or less) mast......\$34.95

# AVANTI

# AV-146 Moonraker 6

Six-element dual-polarity beam combining five sets of crossed-dipole-type elements and quad-type reflector; gain 17 dB over isotropic; front-to-back separation 44 dB; VSWR 1.2:1; imp. 50-52 ohms; side rejection 24 dB; 31.5-ft boom with fiberglass rods as inner guy wire supports for boom; 3/16" solid fiberglass rods interlock elements; 24-inch, 1/8" dia. stainlesssteel wire tips to reduce wind load area and ice prone surfaces; tunable gamma match on both vertical and horizontal elements; requires heavy-duty rotor; wind load of beams 6.9 sq. ft; weight 39 lbs; comes with switchbox which makes contact on one polarity before it breaks contact on the other ..... \$404.00 Moonraker 4. Similar to above except gain 14.5 dB over isotropic; front-to-back separation 38 dB; vertical to horizontal separation 25 dB; power multiplication 28 times; medium- to heavy-duty rotor required; boom length 16.5 ft; weight 24 lbs; comes with switchbox ..... \$170.50

# AV-120-2 P.O.L. II Antenna

Polar-diversity-loop antenna; cross arm spread and height 13-ft; aperture 90 sq ft; boom length 4-ft, 10-in; dual-polarity; forward gain 12 dB over isotropic; frontto-back ratio 32 dB; polarity isolation 23 dB vertical to horizontal; VSWR 1.2:1; suggested coax foam-filled RG-8/U; 50-52 ohms imp.; requires light- or medium-duty rotor; d.c. ground; power multiplication 16 times; comes with AV-501 single-switch switchbox; weight 13.5 lbs..... \$117.50 **AV-130.** Stacking kit for above antenna; comes with co-phasing harness; requires heavy-duty rotor ...... \$104.75

# AV-150 Astro Beam

Three-element beam with company's "Astro Plane" antenna as driven element; aircraft-quality aluminum tubing con-

struction; hubs of weather-resistant Cycolac; forward gain 11 dB over isotropic; rejection 40 dB plus signal drop front-toback; imp. 50-52 ohms; boom length 10<sup>1</sup>/<sub>2</sub> ft; vertical beam; VSWR 1.3:1; turning radius 63 in; power multiplication 12.6 times; light- to medium-duty rotor can be used (including inexpensive TV rotors); weight 14 lbs......\$79.95

# AV-170 Sigma 5/B

# AV-101 Astro Plane

Omnidirectional; vertical polarization; top loaded; 4.46 dB gain over isotropic; pretuned for SWR 1.2:1; imp. 50-52 ohms; power multiplication 2.8 times; total length 12 ft; weight 4 lbs; needs no rotor \$39.95

# AV-160 Ramrod

# CHANNEL MASTER

#### 5052 Base Station Antenna

Half-wave dipole base antenna; 4 elements; max. element length 8-ft; fiberglass construction; center-fed; .83 sq. ft surface area; 60 mph windloading; 50 ohm feedpoint imp. at 10-ft; 5 dB gain over  $V_4$ -wave ground plane; 1.5:1 SWR; vertical polarization; weight 4 lbs ...... \$54.95

# 5050 Half-Wave Oipole

Base antenna; 4 elements; max. element length 16-ft; aluminum construction; center-fed; 1.5 sq. ft surface area; 60 mph windloading; 50 ohm feedpoint imp. at 10-ft; 5 dB gain over ¼-wave ground plane; 1.5:1 SWR; vertical polarization; assembled weight 4 lbs ........... \$49.95

# 5058 5/8-Wave Colinear Antenna

Four elements; max. element length 22<sup>1</sup>/<sub>2</sub>ft; 2.1 sq. ft surface area; 60 mph windloading; aluminum construction; coil match end-fed; 50 ohm feedpoint imp. at 10-ft; 5 dB gain over <sup>1</sup>/<sub>4</sub>-wave ground plane; 1.5:1 SWR; vertical polarization; d.c. ground; assembled weight 10 lbs ... \$49.95

# **5056 Half-Wave Colinear Ground Plane**

Four telescoping sections; 17<sup>1</sup>/<sub>2</sub>-ft max. element length; 1.5 sq. ft surface area; aluminum construction; coil match endfed; 60 mph windloading; 50 ohm feedpoint imp. at 10-ft; 4 dB gain over <sup>1</sup>/<sub>4</sub>-wave ground plane; 1.5:1 SWR; vertical polari-

# When you drive, your magnet mount shouldn't walk.

Most magnet mount antennas go sliding across your car at highway speeds. It's called "walking," and it detunes the antenna, reducing performance. Then what good is the convenience and anti-theft protection for which you bought the magnet mount?

The Antenna Incorporated Zapper doesn't walk. The Pros give you a heavy-duty 2½-inch diameter ceramic magnet to hold the base-loaded antenna at all legal highway speeds, even through vinyl roofs. Our unique capacitive coupling design provides a consistent ground plane with the entire vehicle body, giving you an SWR of 1.75:1 or less across all 40 AM and SSB channels. And, of course, we use only the highest quality materials, including 17-7PH stainless steel for the radiating whip to provide maximum flex strength and mimimized bending at high speeds.

Our magnet mount antennas come complete with 24 feet of professional grade RG-58/U coaxial cable with PL-259 type connector. You just attach the antenna to your roof or trunk lid, plug the cable into the transceiver, and you've got a magnetic mount antenna that equals or out-performs many permanent mounts.

Ask your CB dealer for the Zapper (Model 13510), and take your new magnet mount antenna for a ride —instead of a walk.

# You deserve the best. You get it from the Antenna pros.



23850 Commerce Park Road, Cleveland, Ohio (216) 464-7075 In Canada: E.S. Gould Marketing Co. Ltd., 109 Montee De Liesse, Montreal, Quebec H4T 1S9 Canada Antenna Incorporated, International Division, P.O. Box 1002, Rockville Centre, New York 11571 CIRCLE NO. 21 ON FREE INFORMATION CARO zation; d.c. ground; loading coil, assembled weight 7 lbs ..... \$39.95

# CUSHCRAFT

# **CFB-B** Superfire

# **CB-115 Beam Antenna**

Five-element beam; forward gain 10.5 dB; front-to-back ratio 28 dB; VSWR 1:1; boom 20-ft  $\times$  1¾-in; element diameter ¾-"-½"; turn radius 12-ft; solid-hold telescope clamps; weight 20 lbs.... \$99.95 CB-114. 4-element beam; forward gain 9.5 dB; front-to-back ratio 26 dB; boom 16-ft  $\times$  1‰-in; turn radius 8-ft; weight 14 lbs... \$69.95 CB-11. 3-element beam; forward gain 8 dB; front-to-back ratio 22 dB; boom 10  $\times$ 1½-in; turn radius 5-ft; weight 10 lbs... \$54.95

#### **CB-2KD Dual-Beam Stak Pak**

For use with 3-, 4-, or 5-element beams to provide up to 3-dB signal increase; includes heavy-duty seamless aluminum horizontal support boom with diagonal braces; coaxial phasing harness with preassembled connectors; adjustable to  $2\frac{1}{2}$ in o.d. mast mount, all hardware.. \$69.95

# **CX-1000 Antenna**

# **CR-1** Ringo Antenna

Half-wave base antenna; "power ring" tuning for 3.75 dB gain; 10-inch ring dia.; can be installed in various positions; direct d.c. ground; low angle of radiation; will withstand winds of 80 mph; 17-ft, 10-in high ......\$29.95

#### **CGPA Ground Plane**

Can be set for any service in 27-50 MHz range; comes with element setting chart; for two-way radio or monitor applications \$40.00

# TS-1 Trik Stik Antenna

All-purpose antenna for high or low monitor, CB, etc.; universal mount .... \$15.95

# FINCO

#### Stinger 540 Antenna

Five-element yagi; 19-ft element length;

# Stinger 440 Antenna

# Stinger 340 Antenna

# Stinger 300 Antenna

%-wave ground plane; radiator 22.3 ft; wind loading 58.9 lbs at 80 mph; 50 ohm feedpoint imp.; inductance loop feed; gain over isotropic 5.50 dBi; max. SWR 1.25:1; vertical polarization; static discharge hat; aluminum construction; assembled weight 10 lbs.........\$48.95

# **Stinger 200 Antenna**

#### **Stinger 100 Antenna**

# Stinger W-40 Window-Mount Antenna

Half-wave loaded dipole; element length 3.9 ft; feedpoint imp. 50 ohms; beta feed; gain over isotropic 2.05 dBi; max. SWR 1.8:1; vertical or horizontal polarization;

d.c. ground; low profile; fits most windows; aluminum construction .... \$18.95

# **GOLD LINE**

# GLC-1107 Indoor CB Antenna

# HUSTLER

# 27TD "Super Swamper"

#### 27JR "Jam Ram"

Colinear 0.64 wavelength, single element antenna; heat-treated aluminum; vertical polarization; d.c. ground; shunt fed; 50 ohms nominal imp.; 1.2:1 or better SWR over 40 channels; 108-in radials; 19-ft 10%-in element height; weight 7.9 lbs....

# HP-27 "Homing Pigeon"

#### **TMR-27**

# HY-GAIN

#### **Big Gun II Cubical Quad**

Four-element cubical quad antenna; 14.6 dB gain over isotropic; half-power beam width 49 degrees; front-to-back ratio 38.7 dB; twin driven elements; vertical-horizontal separation 18 dB; feedpoint impedance 52 ohms nominal; VSWR 1.5:1 at resonant frequency; boom length 20 feet; boom diameter 2 inches; accommodates masts from  $1\frac{1}{4}$  to  $2\frac{1}{2}$  inches; turning radius 11 feet; surface area 5.7 sq. feet; weight 39 lb.; wind survival 90 mph; stranded aluminum wire elements, all-aluminum frame ........ \$189.95

#### SDB 6 Super Duo-Beam

Twin "stacked" three-element yagi beams; 12.7 dB gain over isotropic; frontto-back ratio 23 dB; feedpoint impedance 52 ohms nominal; VSWR 1.5:1 at resonant frequency; boom length 12 ft. 2 in.; cross boom length 14 ft.; max. element length 18 ft. 6<sup>1</sup>/<sub>2</sub> in.; boom diameter 1<sup>1</sup>/<sub>4</sub> in; cross boom diameter 2 in.; turning radius 9 ft. 6 in.; accommodates masts from 11/4 in. to 21/2 in.; surface area 6.1 sq. ft.; maximum wind survival 100 mph; weight 33.2 lb. . . . .....\$129.95

# **Eliminator II Cubical Quad**

Two-element quad with twin driven elements; 9 dB gain over isotropic; front-toback ratio 30 dB; vertical-to-horizontal separation 15 dB; feedpoint impedance 52 ohms nominal; VSWR 1.5:1 at resonant frequency; overall spreader lengths 12 ft. 91/4 in. (driven element), 12 ft. 81/4 in. (reflector); boom diameter 11/4 in.; accommodates masts from 11/4 in. to 15/8 in.; turning radius 9 ft. 2 in.; surface area 3 sq. ft.; wind survival 90 mph; weight 13.7 lb.; stranded aluminum wire elements and taper swaged spreaders . . . . . . . \$89.95

#### Long John Beam

Five-element yagi beam; 12.3 dB gain over isotropic; front-to-back ratio 31 dB; feedpoint impedance 52 ohms nominal; VSWR 1.5:1 at resonant frequency; boom length 24 ft.; max. element length 21 ft.; turning radius 14 ft.; surface area 5.34 sq. ft.; maximum wind survival 90 mph; weight 23 lb.; boom and elements made of aluminum, insulators molded of Cycolac, steel hardware is iridite treated; driven element at d.c. ground through beta match ..... \$89.95

#### 411 5-Element Yagi

Five-element yagi beam; 10 dB gain over isotropic; front-to-back ratio 22 dB; feedpoint impedance 52 ohms nominal; VSWR 1.5:1 at resonant frequency; boom length 17 ft.; max. element length 21 ft.; turning radius 10 ft.; surface area 3.86 sq. ft.; max. wind survival 90 mph; weight 14.1 lb.; constructed of aluminum tubing; all hardware iridite treated; driven element at d.c. ground through beta match ..... \$59.95

# **Golden Penetrator**

Omnidirectional base antenna; 5.1 dB gain over isotropic; composed of four quarter-wave radials and a %-wave radiator, gold iridite plated; feedpoint impedance 52 ohms nominal; VSWR 1.2:1 at resonant frequency; radiator at d.c. ground; overall radiator height 22 ft. 91/2 in.; radial length 8 ft. 9 in.; wind survival 100 mph; accepts masts from 11/4 in. to 1% in.; weight 12.4 lb . . . . . . . . \$59.95

#### **CB 3 Yagi Beam**

Three-element yagi beam; 8.2 dB gain over isotropic; front-to-back ratio 20 dB; feedpoint impedance 52 ohms nominal; VSWR 1.5:1 at resonant frequency; boom length 8 ft.; max. element length 18 ft.; turning radius 4 ft.; max. wind survival 80 mph; surface area 3 sq. ft.; weight 6.6 lb.; all-aluminum construction; iridite treated hardware ..... \$49.95

# The Penetrator Super CLR

Omnidirectional base-station antenna: 5.1 dB gain over isotropic; feedpoint impedance 52 ohms nominal; VSWR 1.2:1 at resonant frequency; composed of four quarter-wave radials and a %-wave radiator with capacitive hat: overall radiator height 22 ft. 91/2 in.; radial length 8 ft. 9 in.; wind survival 100 mph; accepts masts from 11/4 in. to 15/8 in.; weight 12.4 lb.; radiator at d.c. ground . . . . . \$49.95

# **4BB** Omnidirectional

Loaded, half-wave dipole; 101/2-ft element length; wind loading 80 mph; chromeplated brass ferrules, fiberglass mast, stainless-steel whip and Lexan ratchet mount; feedpoint 50 ohms tunable (factory pretuned with 50-ft coax); ground independent feed (usable with any length coax, no ground plate or radials required); 2:1 max. SWR at any height; vertical polarization: comes with all hardware, matching network, and ratchet mount; 5.9 lbs assembled weight . \$49.95

#### **CLR2 Base Antenna**

Omnidirectional base antenna; 4 dB gain over isotropic; feedpoint impedance 52 ohms nominal; VSWR 1.04:1 at resonant frequency; composed of three guarterwave radials and a 3/8-wave radiator with capacitive hat; overall radiator height 19 ft. 10 in.; radial length 8 ft. 6 in.; accepts mast from 11/2 in to 15/8 in.; wind survival 80 mph; weight 7.8 lb.; aluminum construction ..... \$39.95

#### The Silverrod

Omnidirectional base antenna: 3.8 dB gain over isotropic; feedpoint impedance 52 ohms nominal; VSWR 1.2:1 at resonant frequency; composed of three short, curved radials and a half-wave radiator; matching transformer places the radiator at d.c. ground; overall radiator height 17 ft 8 in; accepts masts up to 1% in.; wind survival 80 mph; weight 5.1 lb.; aluminum construction ..... \$29.95

#### **CBGP Base Antenna**

Omnidirectional ground plane antenna with three quarter-wave radials and a quarter-wave radiator; feedpoint impedance 52 ohms nominal; VSWR 1.2:1 at resonant frequency; radiator is d.c. grounded through beta match; radiator and radial length 9 ft.; accepts masts from 11/4 in. to 15/8 in.; wind survival 80 mph; weight 3.1 lb.; aluminum elements, Cycolac base insulator, and iridite-treated hardware ..... \$16.95

#### JFD

# **10-BS Base-Station Antenna**

Omnidirectional transmit and receive; full aperture, half-wave dipole; SWR 1.5:1 or less on all channels; 17-ft vertical whip radiator; 6-ft wing span; feedpoint unit can be secured by 11/4-in o.d. tubing or threaded 1-in waterpipe; corrosion- and wind-proof construction; comes with mounting hardware and assembly/installation instructions ..... \$44.85

# KODIAK

#### **Full-Wave Quads**

All models constructed of aircraft aluminum, have corrosion-resistant hardware. stainless-steel fasteners, high-tensile Copperweld wires; equipped with tuning stubs to enable user to adjust output for optimum efficiency; diagonal polarization for reduced fading; d.c. ground; max. SWR 1.5:1 (40 channels); max. element size 9-ft square.

DX-4. Four elements; 12-ft, 3-in boom; turning radius 9-ft. 8-in; surface area 7.24 sq. ft; assembled weight 15 lbs; 52-ohm to 75-ohm linear balun; gain over isotropic 16 dB; front-to-back & front-toside ratios 35-40 dB; half-power beamwidth 50 degrees ..... \$180.50 DX-3. Three elements; 7-ft, 8-in boom; turning radius 7-ft, 5-in; assembled weight 5.23 lbs; gain over isotropic 14 dB; frontto-back 30-35 dB, front-to-side 35-40 dB; half-power beamwidth 55 degrees . . . . . . ..... \$146.50 DX-2. Two elements; 3-ft, 4-inch boom

length; turning radius 5-ft, 3-in; assembled weight 7 lbs; surface area 3.31 sq. ft.; gain over isotropic 12 dB; frontto back 25-30 dB, front-to-side 35-40 dB; half-power beamwidth 60 degrees . . . . . .

# ..... \$112.50

#### **Inverted-V Antenna**

Omnidirectional long-wire antenna; dipole element; comes with Amphenol connectors, insulators, Copperweld wire, RG-58/U coax; 1/2 lb assembled weight ... ......\$15.95

# KRACO

#### 2410 Base Antenna

Vertical half	-wave; element	length 10 ft;
max. SWR	1.98:1; alumii	num; tuning
ring		\$48.95

# LAFAYETTE

#### **Criterion Starfire V**

Half-wave center-fed base station antenna; 5 dB gain; VSWR 1.5:1; withstands 100 mph wind; span less than 6 ft; 17 ft high; radials 8-ft, 10 in long; seamless aircraft aluminum tubing; mounts on 11/4" mast or threaded 1" water pipe; waterproof coaxial connector; comes without cable: 42-01786WV . . . . . . . . . . . \$44.95

# **3-Element Vertical**

Directional pattern; forward gain 8 dB, front-to-back ratio 22 dB; 50-ohm feedline match; comes with bracket for vertical or horizontal mounting;  $1\frac{1}{2}$ " o.d. aluminum boom 8-ft long;  $\frac{5}{8}$ " to  $\frac{7}{16}$ " o.d. elements approx.  $16\frac{1}{2}$ -ft long; less mast and coax; 42-02206W ...... \$42.95

# Deluxe Range-Boost/II

End-fed, half-wave omnidirectional antenna; 4 dB gain; has hi-Q impedance matching coil; VSWR 1.4:1; loaded ground radials; seamless aircraft tubing and corrosion-proof steel; withstands 100 mph winds; direct-ground lightning protection; overall height 18 ft; stainless-steel mounting hardware will take up to  $1\frac{1}{2}$ " mounting mast; less mast and coax; 42-01604W ......\$39.95

# Range-Boost/II Antenna

End-fed, half-wave antenna; anti-static cloverleaf ball design; 3.75 dB gain; VSWR 1.5:1; phasing transformer rubber covered for moisture resistance; vertical consists of 3 seamless aluminum tube sections topped by solid aluminum 108" top section; three 54" radials; directground lightning protection; 17-ft, 6-in overall length; accepts up to 1½" masts; less mast and coax; 42-01448W... \$28.95

# MAYCOM

#### **GW-V Deluxe Colinear Beacon**

Omnidirectional antenna; element length 20 ft; heavy-duty construction; two inphase elements with center feed point; low angle of radiation; low VSWR over wide bandwidth; 52-ohm imp .... \$59.95

#### **GW-11P Super Beacon**

# **GW-1P Beacon**

# MONOBEAM

## "Gladiator 720" Base-Station Antenna

Cross-polarized on the X, Y and Z planes for maximum radiation and omnidirectional reception; consists of triple section Cycolac center insulator and six full-length aircraft-aluminum elements with Cycolac static discharge balls on each end; mounts vertically from tripod or mast; 19.2 dB gain over isotropic; 1:2 or 1:0 VSWR; 90 mph wind rating; feedline RG/58, RG/59, RG/8, RG/11 as required; suggested mount, BSM-1000 ..... \$129.95 "Trojan 360c". Similar to 720 but in two planes; 10 dB gain over isotropic . . \$99.95 "Centurion 360". Similar to 360c but mounts vertically from window sill, vertically or horizontally from mast or tripod; 15.4 dB gain over isotropic; comes preassembled ..... \$89.95

# "Avenger 180c" Compact Antenna

#### **BSM-1000 Universal Mounting Bracket**

Designed to be used with any of the above antennas; Cycolac construction; comes with U bolts and stainless-steel screws ... \$15.95

# MURA

# **CBA-10 Base-Station Antenna**

Full <sup>1</sup>/<sub>4</sub>-wave ground plane; omnidirectional radiation from five 104-in arms which make up vertical radiator and horizontal ground plane; lightweight, corrosion resistant aluminum construction ... \$39.95

#### PACER

# **Base-Station Antennas**

PBS-3. "AntennaMent" indoor/outdoor fiberglass base-station antenna for apartment dwellers; 4 dB gain; 64-in high; also for campers; prewired with SO-238 connector at feedpoint; 40 channel coverage \$44.95

PBS-3-X. Same except with addition of 101/2-ft cable; PL-259 connectors ..... .....\$49.95 PBS-1. "Sunburst" military-grade fiberglass antenna; protection against electrical shock; half-wave dipole with full aperture design for 5.0 dB; no coils or matching devices; 16-ft high; mount designed to accept threaded 1-in water pipe or 11/2-in steel tubing; 1000 watt capacity; prewired with SO-238 connector at feedpoint ..... \$44.95 PBS-4. "Gemini" military-grade fiberglass antenna; gain 12-dB; front-to-back ratio 30 dB; SWR 1.1:1; end-fire array; two elements; 16-ft high × 9-ft wide; mounts on 11/2-in dia. tubing; prewired with PL-259 connector; 100 watt input; covers entire CB band ..... \$109.95 PIK-18. Base-station installation kit; contains three 6-ft telescoping anodized aluminum masts, mounting bracket, 50-ft RG-58/U cable ..... \$29.95 PBS-5. "Big Kicker" military-grade fiberglass and aluminum antenna; half-wave vertical; mounts directly onto a 11/4-in mast; factory pretuned for low SWR . . . . 

# PAL

# "UFO" Base-Station Antenna

Loaded whip; top-mounted loading coil; four 5-ft elements; 1.5:1 max. SWR; 90% fiberglass construction; 5 dB gain over 

# RAIDER

# 400 Crossbow Directional

#### **550 Omnidirectional**

# **505 Half-Wave Colinear**

#### 200 Omnidirectional

Ground-plane antenna; three aluminum quarter-wave, 108-in radials; quarterwave vertical radiator; VSWR 1.5:1; base input imp. 50 ohm; comes with SO-239 connector; U clamp fits masts up to 15/e-in dia.; static discharge protector . . \$24.95

# RCA

#### Model 14T161

# Model 14T160

# RIVERSIDE

#### "Super Rangemaster"

Omnidirectional; 40-channel coverage; 9-ft radials, 34-in top elements; overall height 13-ft; requires self-supporting  $1\frac{\gamma_4}{}$ dia. tubular mast, 10-ft high (not supplied); feed cable runs down inside of mast (not supplied); top elements screw directly into loading coils; bracket accommodates  $1\frac{\gamma_4}{}$ mast; comes with PL-259 connector ....

.....\$54.95

# SHAKESPEARE

#### 4104 Directional Yagi Antenna

4 elements, 1 driver, 1 reflector and 2 directors; fiberglass construction; polycarbonate feeding; 91-in max. element length; 15-ft 8-in boom; 26 dB front-to-

# **CITIZENS BAND HANDBOOK**

# FREE INFORMATION:

# 1977 CITIZENS BAND HANDBOOK

Here's an easy and convenient way for you to get additional information about products advertised in this Handbook. Just follow the directions below...and the material will be sent to you promptly and free of charge from the manufacturer.

1. Tear out one of the perforated postage-free cards. Please print or type your name and address where indicated. Use only one card per person.

2. Circle the number on the card that corresponds to the key number at the bottom of the advertisement that interests you. (Key numbers for advertised products also appear in the Advertisers' Index.)

3. Simply mail the card. No postage is required.

4. This address is for our "Free Information Service" only. All other inquiries are to be directed to, 1977 Citizens Band Handbook, One Park Avenue, New York, N.Y. 10016.

L

÷

PLEASE PRINT OR TYPE-Use only one card per person.

NAME
ADDRESS
CITY
(ZIP CODE MUST BE INCLUDED TO INSURE DELIVERY)
1 2 3 4 5 6 7 8 9 10 11 12 13 14 15 16 17 18 19 20 21 22 23 24 25
26 27 28 29 30 31 32 33 34 35 36 37 38 39 40 41 42 43 44 45 46 47 48 49 50
51 52 53 54 55 56 57 58 59 60 61 62 63 64 65 66 67 68 69 70 71 72 73 74 75
76         77         78         79         80         81         82         83         84         85         86         87         88         89         90         91         92         93         94         95         96         97         98         99         100           101         102         103         104         105         106         107         108         109         110         111         112         113         114         115         116         117         118         119         120         121         122         123         124         125
101 102 103 104 105 106 107 108 109 110 111 112 113 114 115 116 117 118 119 120 121 122 123 124 123 CB 773
(VOID AFTER FEB. 23, 1978)
PLEASE PRINT OR TYPE-Use only one card per person.
NIANAE
NAME
ADDRESS
CITYSTATEZIP (ZIP CODE MUST BE INCLUDED TO INSURE DELIVERY)
1 2 3 4 5 6 7 8 9 10 11 12 13 14 15 16 17 18 19 20 21 22 23 24 25
26 27 28 29 30 31 32 33 34 35 36 37 38 39 40 41 42 43 44 45 46 47 48 49 50
51 52 53 54 55 56 57 58 59 60 61 62 63 64 65 66 67 68 69 70 71 72 73 74 75
76 77 78 79 80 81 82 83 84 85 86 87 88 89 90 91 92 93 94 95 96 97 98 99 100
101 102 103 104 105 106 107 108 109 110 111 112 113 114 115 116 117 118 119 120 121 122 123 124 125
CB 772
(VOID AFTER FEB. 23, 1978) PLEASE PRINT OR TYPE-Use only one card per person.
NAME
ADDRESS
CITYSTATEZIP
(ZIP CODE MUST BE INCLUDED TO INSURE DELIVERY) 1 2 3 4 5 6 7 8 9 10 11 12 13 14 15 16 17 18 19 20 21 22 23 24 25
1       2       3       4       5       6       7       8       9       10       11       12       13       14       15       16       17       18       19       20       21       22       23       24       25         26       27       28       29       30       31       32       33       34       35       36       37       38       39       40       41       42       43       44       45       46       47       48       49       50
51 52 53 54 55 56 57 58 59 60 61 62 63 64 65 66 67 68 69 70 71 72 73 74 75
76         77         78         79         80         81         82         83         84         85         86         87         88         89         90         91         92         93         94         95         96         97         98         99         100
101 102 103 104 105 106 107 108 109 110 111 112 113 114 115 116 117 118 119 120 121 122 123 124 125
CB 771

(VOID AFTER FEB. 23, 1978)

FIRST CLASS PERMIT NO. 217 CLINTON, IOWA I

Г 

Г

I Г

1

# BUSINESS REPLY MAIL

NO POSTAGE NECESSARY IF MAILED IN THE UNITED STATES

POSTAGE WILL BE PAID BY-

# 1977 **CITIZENS BAND** HANDBOOK

P.O. BOX 2925 CLINTON, IOWA 52732

> **FIRST CLASS** PERMIT NO. 217 CLINTON, IOWA

# BUSINESS REPLY MAIL NO POSTAGE NECESSARY IF MAILED IN THE UNITED STATES

POSTAGE WILL BE PAID BY -

# 1977 **CITIZENS BAND** HANDBOOK

P.O. BOX 2925 CLINTON, IOWA 52732

> FIRST CLASS PERMIT NO. 217 CLINTON, IOWA

# BUSINESS REPLY MAIL NO POSTAGE NECESSARY IF MAILED IN THE UNITED STATES

POSTAGE WILL BE PAID BY -

# 1977 CITIZENS BAND HANDBOOK

P.O. BOX 2925 CLINTON, IOWA 52732



# The most complete... most sophisticated... most versatile Test Disc available today... For Just \$695!

Who needs the New Model SR127 You do. Whether you're an avid audiophile, a casual listener, or a professional technician . . . the new MODEL SR12 will be the most im-portant diac in your entire collection. MODEL SR12 has been produced by Stereo Review Magazine for music lovers who want imme-diate answers to questions about the per-formance of their stereo systems and how to get the best possible sound reproduction. It is the most complete test reacord of its kind-containing the widest range of checks kind-containing the widest range of checks ever included on one test disc.

Make these important stereo checks BY EAR . . . (no test instruments required) \* Frequency response • Separation • Cart-ridge tracking \* Channel balance • Hum and rumble • Flutter • Cartridge and Speaker Phasing • Anti-Skating Adjustment • "Gun Shot Test" for Stereo Spread • Multi-purpose Musician's "A" • Equal-tempered Chromatic Octave • Gultar-tuning Tones.

Attention professionals: For the ultimate in stereo testing, 7 critical TEST EQUIPMENT checks . . .

 1,000-Hz square waves to test transient and high-frequency response of phono pickups. 500 to 20,000 Hz frequency-response sweep

- 500 to 20,000 Hz frequency-response sweep.
   Sine-were tone-bursts to test transient response of pickup.
   Intermodulation sweep to show distortion caused by excessive rea-onances in tone arm and carridge.
   1,000-Hz reference tones to determine groove velocity.
   3,000-Hz tone for flutter and apeed tests.
- Sample waveforms-illustrating both accurate and faulty responses are provided in the instruction Manual for comparison with the patterns appearing on your own oscilloscope screen.

**FREE Instruction Manual Includes Detailed** Instructions, Charts, Tables and Diagrams

# HERE'S HOW TO ORDER

CASH: Mail your order along with your name, address and remittance in the amount of \$6.95. Residents of CA, CO, FL, IL, MI, MO, NY STATE, DC and TX add applicable sales tax.

CHARGE: To your American Express, BankAmeri-card, Master Charge or Diners Club account! Mail your order, name, address, credit card # and ex-piration date (Master Charge customers include 4-digit Interbank # above your name). Be sure your signature is on your order. You will be billed at \$6.95.

OUTSIDE U.S.A. RECORD IS \$8,95.

ORDER FROM: STEREO TEST RECORD, CONSUMER SERVICE DIVISION, 595 BROADWAY, NEW YORK, N. Y. 10012

back ratio; 22 dB side rejection; 50-ohm nominal imp.; 2.0:1 SWR; 100 mph windloading; weight 9 lbs. 4 oz ...... \$94.95

# Model 176

Two-element antenna; fiberglass construction; 18-ft 6-in max. element length; 50-ohm feedpoint imp.; "V" polarization; 125 mph windloading; weight 8 lbs. 5 oz; comes with RG-58/U coax ...... \$42.95

# Model 4061

# SIGNAL ENGINEERING

# "White Lightning" Base Antenna

Four-element quad; 14-ft max. element length; 15-ft boom length; 4.2 sq. ft surface area; vertical or horizontal polarization; max. SWR 1.3:1; wind loading 84 lbs at 60 mph; 50 ohms feedpoint imp.; signal feed system; gain over isotropic 14.6 dB; front-to-back & front-to-side ratios 38 dB; half-power beamwidth 40 degrees; d.c. ground to boom; aluminum & fiberglass construction; comes pre-tuned for all 40 channels; 20 lbs assembled weight

# "Superhawk" Base Antenna

Two-element quad; 14-ft max. element length; 5-ft boom length; 1.8 sq. ft surface area; vertical or horizontal polarization; max. SWR 1.3:1; wind loading 36 lbs at 60 mph; 50 ohms feedpoint imp.; signal feed system; gain over isotropic 10.6 dB; front-to-back ratio 32 dB, front-to-side 20 dB; half-power beamwidth 50 degrees; d.c. ground to boom; aluminum & fiberglass construction; comes pre-tuned for all 40 channels; 8 lbs assembled weight ...

# SYLVANIA

#### **SYL-BS Omnidirectional Antenna**

# TURNER

#### **Ultrakicker Beam Antenna**

>

Five-element base-station antenna with eight-direction beam control; 8.3 dBi gain in directional mode; 3 dBi in omni

mode; electronic switching for directional control to any of eight primary compass points; remote switching unit with lighted direction indicator; discrimination 25 dB max. rejection; VSWR 1.5:1 wind loading 100 mph +; height 20 feet; width 14 feet; mast-size 2" o.d.; weight 42 pounds .....

# **Trikicker Beam Antenna**

Three-element beam antenna with twin balanced-fed folded dipoles as an active center element; outer director and reflector elements spaced to optimize beam gain; gain 9.3 dB over an isotropic; VSWR 1.5:1; discrimination 20 dB max. rejection; wind loading 100 mph +; height 20 feet; width 14 feet; mast size 2" o.d.; weight 32 pounds ...... \$129.95

# SK -22B Base-Station Antenna

Designed for omnidirectional performance; gamma matching system eliminates critical mast length problems; 4 dB gain over isotropic; VSWR 1.1:1; tapered 13-ft mast and 10-ft radials form  $\frac{5}{8}$  wave antenna assembly; mounting hub accepts standard 1-in threaded pipe or  $\frac{11}{4}$  aluminum tubing masts; total height 20 ft, mast 13 ft above hub; width 14 ft ..... \$44.95

#### VALOR

#### 640 "Super Extractor"

#### 641 "Super Spider"

# 643 "Mini-Spider"

Ground plane; 40-channel coverage; 1.5 to 1 SWR; 6-ft length; three radials; weather and corrosion resistant ....... \$39.95

#### 642 "Super Stick"

#### 639 Tag-A-Long

#### WILSON

### "Super Laser" 500

Sixteen-element yagi-quad; boom length

40 ft; max. element length 17-ft, 5-in; turning radius 21-ft, 8-in; assembled weight 70 lbs: wind loading 160 lbs at 80 mph; surface area 10 sq ft: A/C aluminum 6061 T6 construction; feedpoint imp. at 45-ft 50 ohms; gamma match; 18 dB gain over isotropic; front-to-back and front-to-side ratio 50 dB; max. SWR 1.5:1: vertical or horizontal polarization (switchable); d.c. grounded elements; guad reflector, yagi parasitic elements; fiberglass spreaders; requires 3" o.d. boom ..... \$465.00 12-Element Laser. Similar to Super Laser but with 12 elements; max. element length 17-ft, 5-in; boom length 31 ft; turning radius 17-ft, 8-in; assembled weight 45 lbs; wind loading 120 lbs at 80 mph; surface area 7.5 sq ft; gain over isotropic 17 dB; front-to-back and front-to-side ratio 40 dB; 2" o.d. boom ..... \$289.00 Shooting Star. Similar to 12-Element except 8 elements, 16-ft boom length; 11-ft, 8-in turning radius; 29 lbs assembled weight; wind loading 80 lbs at 80 mph; surface area 5 sq ft; gain over isotropic 14.5 dB; front-to-back ratio 38 dB, frontto-side 25 dB; 2" o.d. boom .... \$149.00 Y-Quad. Similar to Shooting Star except 4 elements; 6-ft boom length; 9-ft turning radius: 12 lbs assembled weight: wind loading 40 lbs at 80 mph; 2.5 sq ft surface area; gain over isotropic 10.5 dB; front-toback ratio 25 dB, front-to-side 30 dB; 15/8" o.d. boom ..... \$84.00

#### M108C Base-Station Antenna

8-element yagi; max. element length 19-ft; boom length 40-ft turning radius 24-ft; assembled weight 60 lbs; wind loading 80 Ibs at 80 mph; surface area 4 sq ft; A/C aluminum 6061 T6 construction; feedpoint imp. 50 ohms; gamma match; gain over isotropic 18 dB; front/back and front/side 50 dB; max. SWR at 45-ft mounting height 1.5:1; vertical or horizontal polarization; d.c. ground; adjustable from 26.5-30 MHz; 3" boom ..... \$295.00 M106C. Similar to M108C except 6 elements; boom length 31 ft; turning radius 17 ft; asembled weight 36 lbs; wind loading 60 lbs at 80 mph; gain over isotropic 17 dB ..... \$165.00

#### V 5/8 Omni Antenna

#### V-1 Vertical Ground Plane Antenna

Omnidirectional % wave vertical ground plane antenna; 21-ft high; loop loading with adjustable capacitive coupling; 3 dB gain over isotropic; 1.1:1 SWR; 26.5 to 29 MHz frequency range; weight 5 lbs. \$29.00



# Microphones, Headsets, Speakers

# ATLAS SOUND

# **AP-15 Extension Speaker**

#### **SC-15 Extension Speaker**

15 W, 8 ohm ext. speaker; sound level 120 dB at 4-ft on axis; 130° dispersion; impact-molded re-entrant driver; for indoor/outdoor installation; 315-14,000 Hz;  $6^{\frac{1}{7}}2''$  dia.  $\times 6^{\frac{5}{7}8''}$  D; beige finish .... \$23.25 **SC-15-4.** 4 ohms ...... \$25.35

#### **WR-5 Extension Speaker**

# AUDIOVOX

# **CBS-5 External CB Speaker**

External CB speaker; nominal input 5 W; high-low hash eliminator to reduce background static; 8 ohms;  $4 \times 6$ -in speaker;  $5 \times 7$ -in cabinet; comes with 8-ft cord with  $\gamma_8$ " plug, mounting hardware ..... \$17.95

#### **CBS-20 CB/PA Speaker**

Weatherproof  $4\frac{1}{2}$ -in horn with  $3\frac{1}{2} \times 3$ -in bell; frequency range 800-6000 Hz; nominal input 5 W; 8-ohms; comes with mounting hardware, 12-ft cord with  $\frac{1}{8}$ -in plug ... \$11.50

#### **CBS-1 Mini Portable Speaker**

Compact, fully portable unit; comes with mike stand for floor mounting and clip for sun-visor mounting; 3-in speaker, 4 × 4-in cabinet; 3 W nominal input; 8 ohms; comes with 8-ft cord with 1/8" plug ....... \$11.50

#### AUTOMATIC RADIO

# PAS-2103 All-Weather PA Horn

5-in diameter indoor/outdoor PA horn; aluminum construction; swivel mounting bracket; wiring and hardware included .... \$10.50

#### **FSC-2101 CB Extension Speaker**

4-in by 6-in speaker; heat-resistant ABS case; aluminum 360 degree swivel mounting bracket; 8-ohm imp.; wiring and hardware included;  $4\frac{5}{8}$ " H ×  $6\frac{3}{8}$ " W ×  $3\frac{1}{8}$ " D... \$10.50

#### **TSC-2102 CB Extension Speaker**

# **BIG BRUTE**

# **CB** Speakers

# BOMAN

#### SK-69TR-40 Trisonic Speaker

All-in-one dynamic speaker; 40 oz. ceramic magnet circuit; air suspension  $6'' \times 9''$ woofer cone; 3'' powerful midrange; 2'' high-frequency tweeter .......... \$59.95

#### **Coaxial Speakers**

Flush mount speakers with 40 oz. ceramic magnet circuit. SK-525CX-20. Air suspension 5<sup>1</sup>/<sub>4</sub>" woofer cone; 2" high-frequency coaxial tweeter . . \$29.95 SK-69CX-20. Air suspension 6" × 9" woofer cone; 3" high-frequency tweeter . . \$24.95

# **PM-1 CB Power Mike**

Automatic background noise canceller; sliding volume control; PTT switch \$29.95

#### **CBS-40 External Speaker**

5 W slim-line speaker;  $5'' \times 7''$  cone; large magnet circuit; black matte and chrome housing; can be mounted at any angle .... \$23.95

#### **CBS-30 External PA Horn Speaker**

#### **CBS-20 External CB Tach Speaker**

# MH-1 Magnetic Microphone Holder

Adheres to metal or plastic dashboards . . . \$2.95

# COBRA

# CA-60 "Dynamike Plus"

### CA-50 "Dynamike Plus"

Amplified mobile microphone; adjustable gain control; PTT; 12 to 72-in coiled cable with prewired connector ........ \$24.95

#### **CA-30 Speaker**

Base station speaker; 8-ohm imp.; walnut wood grain styling ..... \$19.95

#### **CA-10 Speaker**

Mobile speaker; 8-ohm imp.; Lexan construction; 6-ft cord with 3.5-mm plug ..... \$14.95

#### **DX MAGNUS**

Speech processor system with microphone; preamplifier provides high-level modulation; variable output impedance; output level control; TX indicator; automatic circuitry protection; high- and lowpass noise filters; supplied with mounting bracket; wires permanently to automobile electrical system (12.2- to 13.8-V d.c.). \$49.95

# EICO

#### **RS-12 CB Extension Speaker**

# PM-4 "Power Mike"

Amplified mike; has easy-to-adjust volume control on housing; uses 9 V transistor battery; wired for relay and electronically switched CB transceivers ....... \$24.95

#### PAS-10 CB Paging Speaker

5 W, 8 ohm speaker; 5<sup>1</sup>/<sub>2</sub>-in diameter; 6-in length; weatherproof reflex horn . . \$10.95

# **ELECTRO-VOICE**

# 625ST Handset

Dynamic noise-cancelling handset, cancels sound more than <sup>1</sup>/<sub>4</sub>-in away; output -60 dB; shaped response 300-4000 Hz;

# 620L Dynamic Microphone

# **619 Dynamic Microphone**

# **602F Dynamic Microphone**

Dynamic noise-cancelling element, cancels sound more than ¼-in away; output -60 dB; shaped response 200-4000 Hz; high- or low-impedance models available; on/off switch; gray finish; integral cable. \$48.00

# 600E Dynamic Microphone

Dynamic element; output -55 dB; shaped response 100-7000 Hz; high- or lowimpedance models available; on/off switch; gray finish; comes with integral cable. .....\$39.00

# EMPIRE

# **Paging Speaker**

# FIELDMASTER

# **MF-100 External Speaker**

8 W, 8 ohm; 3-in magnetic speaker; 5-in black metal housing; chrome-plated mounting bracket; 6-ft cord and speaker jack......\$12.95

# GC

#### 1B-000 Power Base Mike

#### 1B-010 Power Hand Mike

5

Designed especially for CB transceivers; 1977 E0ITION

power amplified; output level adjust with slide volume control; solid-state circuitry to withstand temperature extremes; sensitivity -42 dB; frequency response 300-5000 Hz; output imp. 600 ohms; amp. voltage gain 0-12 dB (adjustable); comes with 6-ft shielded coiled cord (1 shield & 3 cond.) ..... \$27.30

# 18-034 Noise-Cancelling Mike

# 18-565 Remote CB Speaker

Designed for use inside car or at base stations; any-angle mount; black A.B.S. resin case; 8-ohms; prewired with 8-ft cord/miniature plug; adapter included for standard <sup>1</sup>/<sub>4</sub>-in phone jack; plugs into external speaker or headphone jack ....... \$11.40

# 1B-560 CB/PA Speaker

Weatherproof speaker; designed for mounting in grille; PA or monitoring of CB transceiver; any-angle mount; 8ohms; 5-W power capacity ...... \$12.10

# JFD

#### **CB27** Power Mike

Variable-gain power microphone- dynamic cartridge; transistor amplifier; includes 5-ft coiled cord ............ \$26.60

#### **CB25 Microphone**

Standard mike uses dynamic element lowimpedance cartridge; includes option of relay or electronic switching; 5-ft coiled cord ......\$15.15

#### KRIKET

# 3085 "KAMEL" Hump-Mount Speaker

# **3055 Base-Station Speaker**

# 3035 Mobile Speaker

Can be mounted in most positions with



360-degree rotation of speaker and/or bracket;  $3\frac{1}{2}$ " weatherproof-cone speaker; power handling 5 W rms; response 150-10,000 Hz; imp. 8 ohms; 6-ft cord with mini-plug  $4\frac{1}{2}$ " H × 5 $\frac{1}{4}$ " W ×  $4\frac{1}{4}$ " D.....

#### 3045 External PA Speaker

Waterproof external or PA speaker;  $3^{1/2''}$ water-resistant cone; 5 W rms; frequency response 150-10,000 Hz; 8 ohms; miniature phone jack; Duralex Copolymer construction; 7" H × 5<sup>1/16</sup>" W × 4<sup>3/4</sup>" D... \$21.95

#### 3065 Flush-Mount Speaker

Impervious to water damage (as might occur with flush-mount speakers placed in vehicle doors);  $3^{1}/_{2}$ " weather resistant cone; 5 W rms; frequency response 150-10,000 Hz; 8 ohms; miniature phone jack  $5^{1}/_{2}$ " H  $\times 5^{7}/_{8}$ " W  $\times 3^{1}/_{4}$ " D . . . . . . . . \$16.95

# 1020 Hump-Mount Console

# KRIS

# 416-400 Base Preamp Microphone

Dynamic, omnidirectional base-station mike with 0-24 dB gain transistorized preamp; frequency response 300-5000 Hz; output level 44 dB max.; output imp. 800 ohms; red LED indicator for transmit mode; PTT button; lock button; will operate with both relay and electronic switching transmitters......\$39.95

# 416-404 Maxi Mike

Preamplified hand-held microphone; PTT button; omnidirectional dynamic element; output level -42 dB; preamp gain 0-26 dB; output imp. 900 ohms; frequency response 400-5000 Hz; requires 7-V battery (not supplied); supplied with coiled cord and factory-wired connector; works on relay and electronic switching ... \$29.95

#### 416-401 Base-Station Microphone

Dynamic, omnidirectional type; output level 68 dB; output imp. 600 ohms; frequency response 30-5000 Hz; PTT button; lock button; standard 4-pin plug; will operate with both relay and electronic switching transmitters ...... \$29.95

#### 417-500 Extension Speaker

# LAFAYETTE

#### **Range Boost Preamplified Desk Mike**

# Noise-Cancelling Amplified Mike

#### Power Gain Mike

#### **Dynamic Mike**

For solid-state transceivers with low-impedance input; 3-conductor (one shielded) coiled cable and four-prong miniature plug included; PTT button; wired for relay switching for Lafayette transceivers; 99-46807 ...... \$12.95

# MAGITRAN

#### CB123 Power Supply/Speaker

Converts mobile CB to base-station use; regulated 13.8 V d.c. output; line & load regulation; 3 A continuous output, 6 A peak; dual output voltage: 13.8 V d.c. or 15 V d.c.; built-in 5¼-in speaker; powerboost circuit; short-circuit & overload protection; voltage mode indicator... \$64.95

#### CB10-69 Clip-On Voice-Com Speaker

Clips to vehicle sun visor or window; frequency range 200-3000 Hz; improves voice clarity in high-noise mobile environment; weatherproof design; PA capability; 10 W rms; 12-ft audio cable with miniplug; 9" W  $\times$  5" H  $\times$  1½" D ..... \$17.95

# **CB10-4** Speaker

# MURA

# PRM Series CB Microphones

All models feature peak-redistribution modulation (PRM); 9-V battery power source; relay or electronic switching; 5-wire, color-coded, shielded cord.

PRX-100. Hand-held; maximum sensitivity -50 dB; 0-2500 ohms impedance; maximum gain 16 dB with variable gain setting controlled by slide switch .... \$39.95 PRX-200. Hand-held; impact-resistant case; -50 dB, -52 dB, -54 dB sensitivity levels; 12 dB, 14 dB, 16-dB gain levels; 2000 ohms nominal impedance ... \$29.95 PRX-300. Base-station mike; -50 dB maximum sensitivity; 16 dB maximum gain; push-to-talk button; lock switch; slide-type gain control; sensitive dynamic cartridge; transistor amplifier .... \$59.95

# **DX-116 Variable Gain Mike**

# **DX-119 Noise-Cancelling Mike**

Hand-held CB mike features noise-cancelling circuitry for clear transmissions in high-level background noise situations; PTT button; high-impact resistant case; -65 dB sensitivity; 500 ohms nominal impedance; electronic or relay switching; 5-wire, color-coded, shielded cord \$12.95

# **DX 120 Three-Level Gain Mike**

#### DX-2000 Variable Gain Base-Station Mike

#### CBX-111 Boom Mike Headset

Combines noise-cancelling mike on adjustable mike boom with single earcup headset; control unit houses PTT switch and headset volume control; imp. 8 ohms; mike imp. 500 ohms; 5-ft cord with "Mike Mate"; electronic or relay switching ..... \$29.95

# RCA

# Model 14T817 Desk Microphone

Built-in preamplifier; flexible neck; PTT

plus talk-lock switches; adjustable level control; 10-ft four-wire cord with connector; requires 9-V battery (not supplied) .... \$36.95

#### Model 14T172 External Speaker

3<sup>1</sup>/<sub>2</sub>-in speaker; frequency response 200-9000 Hz; 8-ohm imp.; max. input 6 W; swivel base for mounting flexibility ...... \$7.20

#### Model 14T173 PA Speaker

# RMS

# CBH-550 CB/PA Reflex Horn

Aluminum construction, enameled gold finish; heavy gauge steel mounting bracket; 5<sup>1</sup>/<sub>2</sub>-in reflex horn; 8 W at 8 ohms ...... \$12.90 **CBH-650.** Similar to 550 except weatherproof plastic housing; white enamel finish ......\$11.85

#### **CBS-325 CB Extension Speaker**

# ROYCE

#### 2-075 Microphone

Dynamic microphone; 600-ohm imp.; for electronic or relay switching; 5-ft coiled cord ......\$10.95

#### 2-077 Microphone

## 2-078 Power Microphone

Built-in transistorized power amplifier; slide-type gain control; 600-ohm imp.; for electronic or relay switching; 5-ft coiled cord; requires 7-V battery ...... \$24.95

# 2-079 Telephone-Style Handset

Telephone-style handset has 8-ohm imp. speaker element and 600-ohm imp. microphone element; two-wire audio input .... \$29.95

# 2-080 Base Station Microphone

Built-in transistorized power amplifier; rotary gain control; PTT with locking lever; for electronic or relay switching; 60-in four-conductor coiled cord; requires 9-V battery \$49.95

### 2-060 Paging Speaker

Weatherproof paging speaker; bell diameter 5 in; horn length  $5\frac{1}{2}$  in; power rating 8 W; frequency response 400-7000 Hz; permanent magnet driver; 3<sup>1</sup>/<sub>4</sub>-in air column; 180 degrees swing-swivel bracket; 96-in two-conductor lead ...... \$10.95

### 2-062 Remote Speaker

Indoor remote speaker; 3 in × 5 in speaker; 8-oz magnet; supplied with mobile mounting bracket, 8-ft cable, and connector .... \$10.95

# SHURE

# Super Punch Model 526T

CB base-station microphone features dynamic 9-V d.c. battery-powered transis-



tor preamplifier; 200 to 6000 Hz frequency response; 5000 ohms output impedance; 1000 ohms minimum load impedance; 0.63 to 14 mV adjustable output level; electronic or relay switching; single-bar, locking or non-locking, push-to-talk switch; Normal/VOX, single-pole, doublethrow slide switch; constructed of high-impact plastic; comes with non-detachable, 7-ft three-conductor, plastic-jacketed cable  $10^{3}/_{6}$ " H ×  $4^{1}/_{4}$ " D; weight .... \$47.00

# 450 Microphone

#### **Dispatcher 520 Series Mikes**

Features grip-to-talk, slide-to-lock switch & desk stand; switch bar activates both relay and microphone muting circuits; mike portion of switch is normally shorted and relay portion normally open; frequency range 100-9000 Hz.

# 524C Hand-Held Microphone

# CB41 Long Ranger

CB base-station microphone; controlledmagnetic cartridge; dual impedance; adjustable height; momentary or locking press-to-talk transmit/receive switch; selector switch for grounded or isolated transceiver switching; 200-6000 Hz frequency response; load imp. range; lo-Z 200-1000 ohms, hi-Z 15-100 kilohms; 6-ft extended four-conductor cable ... \$39.00

#### **Mike Accessories**

A15A. Attenuator inserts 15 dB loss ..... \$18.00

# CB10-2 SVX Mike/Headphone

Designed to be used with any mobile CB radio; mike automatically "keys" radio with sound of operator's voice; noisecancelling mike; complete hands-free operation; instantaneous communication response; earphone equipped with AGC circuit to prevent blasting ..... \$100.00 CB10-2VX. Mobile unit with voiceactivated mike mounted on headband; remote-control switch ..... \$85.00 M-606VX. Base-station version; flexible gooseneck construction; operates on 110 V a.c. or 12 V d.c.; comes complete with "Vox-Box" ..... \$110.00 610VX. Voice-activated control station (as supplied with M606VX) which can be used with most dynamic mikes . . \$60.00

### **CB-MEP Power-Mike Headset**

Single headphone with boom-mounted power mike & safety switch; condenser mike has FET preamp and transistor amp with gain control; powered by single "AA" cell; PTT switch mounts on turn signal or gear-shift lever; can be wired to most electronic or relay switching CB units; earphone has anti-blast circuitry; ... \$60.00

# Mobile Safety Mikes

CB-SMC. Electret mike with FET preamp

CB10-2 SMD. Safety mike with	single
phone	\$45.00
CB10-2 MD. Safety mike on headbar	nd with
safety switch	\$30.00
CB-900. Motorcycle safety mike;	helmet
speaker; safety switch	\$45.00

\$55 AA

# **CB Handsets**

# Base-Station Mikes

#### **PV-1 CB Power Mike**

Hand-hugging shape; electret/condenser type element; built-in FET preamp; adj. amplifier gain; powered by single "AA" cell; no-solder 4-pin CB connector; output level -45 dB re 1 V; 6-ft retractable cord ......\$34.95

# **CB** Headphones

#### M-508 Replacement Mike

#### VS-19 Visor Speaker

Compact  $(5\frac{1}{2}'' \times 3\frac{1}{4}'' \times 1\frac{1}{4}'')$  housing with two speakers; installs on sun visor with self-contained mounting clips; comes with cable and standard mini-plug .....



#### SDX-200 Base Station "Power + Mike"

Base-station model; provides up to 4-dB amplification without clipping; push-totalk & lock switches; max. gain 16 dB; sensitivity -50 dB; imp. 0-2500 ohms; for relay or electronic switching; shielded fivewire color-coded cord; standard PP-50 plug; 9-V battery-operated (included)....

\$69.95

# SPM-70 Power Microphone

Provides up to 20 dB audio voltage gain; transistorized preamp; variable gain control; 0-2500 ohm imp.; relay or electronic switching: max. gain 16 dB; max. sensitivity -42 dB; comes with 9-V battery, coiled cord; PP-50 plug ......... \$29.95

# SSM-50C Mobile Microphone

TELEX

# **CB-88 Lightweight Headset**

Single-side magnetic earphone element; includes adaptor for use with eyeglasses without headband; noise-cancelling power mike with IC amplifier; variable gain control; pivoting boom; PTT switch; 8-ft cord (no plugs); weight less than 3 oz. \$69.95

### **CB-1200 Headset/Mike**

Designed for hands-free transmit/receive of CB communications for all types of mobile operation; headset combines dynamic receiver with ceramic boom mike; talk-switch, and FET battery-powered amplifier (separate long-life battery); adjustable mike boom rotates 310 degrees to move out of way when not transmitting; talk switch; unterminated headset cord so jacks can be installed to match rig. ...... \$59.95

#### CB-73 "Double-Header" Mike

Dynamic, noise-cancelling power mike; has noise-cancelling defeat control, battery operated IC amplifier with adj. output; fits front or back on mounting bracket; aviation-type acoustic housing; high-flex coiled cord.

# HTC-2 "Twinset"

Lightweight twin receiver for monitoring CB at home; dual magnetic drivers 3.2-20 ohms; sensitivity 120 dB SPL ±3 dB; response 100-3000 Hz ...... \$19.95

# C-610 Base Headphone

Circumaural ear cushions to seal out ambient noise; adjustable headband; selfaligning earcups; equipped with 5-ft cord terminated in 0.250" dia. phone plug; dual receiver magnetic drivers; 3.2-20 ohms; sensitivity 103 dB SPL ±5 dB; response 40-15,000 Hz ......\$9.95

# TURNER

# **EX-500 Base-Station Mike**

Pre-amplified base-station mike; separate volume & tone controls; built-in meter for

# NOTICE TO READERS

We consider it a valuable service to our readers to continue, as we have in previous editions of Citizens Band Handbook, to print the price set by the manufacturer or distributor for each item described as available at presstime. However, almost all manufacturers and distributors provide that prices are subject to change without notice.

We would like to call our readers' attention to the fact that during recent years the Federal Trade Commission of the U.S. Government has conducted investigations of the practices of certain industries, in fixing and advertising list prices. It is the position of the Federal Trade Commission that it is deceptive to the public, and against the law, for list prices of any product to be specified or advertised in a trade area, if the majority of sales of that produce in that trade area are made at less than the list prices.

It is obvious that our publication cannot quote the sales price applicable to each trading area in the United States. Accordingly, prices are listed as furnished to us by the manufacturer or distributor. It may be possible to purchase some items in your trading area at a price that differs from the price that is reported in this edition. The Publisher reading audio input & battery condition; 6-wire cable to make unit compatible with all transceivers; volume slide control can be used with level meter to optimize radio input; compression preamp prevents overmodulation; tone slide control adjusts bass-treble balance; uses 9-V battery for preamp and meter functions ..... \$70.00

# Model M + 3 Mobile Mike

Transistorized mobile version of Model +3B; provides up to 15 dB gain; slideaction volume control; compression amplifer circuit to prevent overmodulation; ceramic design; 300-3500 Hz tailored for voice transmission; push-to-talk switch; 7-volt replaceable mercury battery; designed for relay switching: (Model JM + 3 for electronic switching) ...... \$42.00 **M** + 3 Special. Same as M + 3 except with six-conductor cable ....... \$42.00

#### Model + 3B Base-Station Mike

#### Model M + 2 Base-Station Mike

Has temperature and humidity-resistant ceramic cartridge; two-stage silicon transistor preamp with volume control; up to 35 dB more gain than conventional ceramic units; adaptable to both relay & electronic switching with slide-mount switch in base; lock-down lever to hold down PTT bar; die-cast case; light blue finish; polished chrome grille ring ..... \$45.00 M + 2/U. Mobile version with up to 15 dB more gain; built-in two-stage amp powered by 9-V mercury battery; will modulate any transceiver; Cycolac case; coiled cord; wired for relay switching ..... \$38.00 JM + 2/U. Same except wired for electronic switching ..... \$38.00

# **Road King CB Mikes**

Designed for truck applications.

**RK56.** Noise-cancelling dynamic types response 100-9000 Hz; impedance 2000 ohms (for use with all transistorized equip; ment with 600-5000 ohm input imp.); output level -60 dB (0 dB = 1 mW/10  $\mu$  bar); wired for relay switching; six-conductor coiled cord.......\$24.00 **RK66.** Features high-output compression amplifier; response 300-3500 Hz; imp. 1000 ohms; adjustable output level -42 dB; wired for relay switching; six-conductor coiled cord.......................\$40.00

#### 360DM-6 Mobile Mike

Dynamic replacement mike for transistorized equipment with 2000-ohm imp.; full-length switch lever; 2000 ohms output imp.; response 100-8000 Hz; output level --75 dB (0 dB = 1 V/ $\mu$  bar); wired for relay switching; coiled cord .......... \$19.00



# Test Meters & Miscellaneous

# ALPHA

# Vomax SBP-3 Speech Processor

# ANTENNA POWER

#### "No-Ears" Antenna Coupler

#### ASTRO

#### "Astro-Loop" CB Antenna Booster

To be used with any type mobile antenna, balances signals warped by improper ground plane, reduces overmodulation at close range, capacitively relates CB antenna to relative environment ... \$3.95

### "Super Squeich"

Designed to limit reception of longdistance interference such as skip; reduce excess noise from long-distance transmissions; will not interfere with SWR readings; must be used only at standard transmitter power; connects between CB transceiver and antenna .......... \$12.95

# **AUTOMATIC RADIO**

#### CAM-1100 Portable SWR Meter

1:1 to 1:3 SWR range; accuracy  $\pm$ 5%; 2<sup>1</sup>/<sub>2</sub>" H × 2<sup>1</sup>/<sub>2</sub>" W × 2" D ..... \$16.95

#### **HPS-2000 Power Supply**

Regulated power supply; pilot light; on/off switch; 12-V d.c. output; "quick connect" terminals;  $2^{7}$ /s" H ×  $4^{3}$ /s" W × 6" D... \$26.95

# AVANTI

# **TVI Filters**

Low-pass filter designed to be installed at the CB transceiver to eliminate harmonics 1977 EDITION radiated into TV channels (especially Ch. 2 & 5). CB signal rejection filter designed to be installed on the TV set's lead-in if interference is present after installation of low-pass filter.

 AV-800. Low-pass filter
 \$24.95

 AV-820. A.c. line filter
 \$19.95

 AV-811. 27 MHz rejection filter
 \$14.95

#### BIRD

**10043 "Thruline" Wattmeter/VSWR Bridge** Measures forward RF power up to 10 W, reflected RF power to 2.5 W, direct reading of SWR of antenna system; may be left in-line for continuous monitoring or used as portable test instrument; accuracy  $\pm$ 5% of full-scale; directivity  $\pm$ 1 division VSWR resolution or  $\pm$ 0.2 of actual reading; imp. 50 ohms nominal; accepts PL-259 connector;  $37_{8}$ " H  $\times$   $53_{4}$ " W  $\times$   $34_{4}$ " D .... \$88.00

# BOMAN

#### Micro-Mini Converters

All converters are used with ordinary car radios, have pushbutton band selectors and lighted dial scales.

#### **PB-40 High Power Booster**

Boosts audio output power of any car stereo or radio to approx. 40 W peak power; includes by-pass ........ \$39.95

#### CBC-300-B CB Converter

#### **PS-400 CB Power Supply**

#### **ATC-2C CB Antenna Converter**

Converts car radio antenna to CB antenna; built-in SWR tuning screw ...... \$16.95

# COBRA

# CA-20 Power Supply

Regulated power supply; input voltage

117-V a.c.; output voltage 13.8-V d.c.; built-in speaker; fused for overload protection;  $6^{1}/_{4}'' \times 8^{3}/_{4}''$  ...... \$44.95

# CONVOY

#### **Base Maker | Power Supplies**

Regulated power supply; input voltage 103-127-V a.c., 47-420 Hz; output voltage 13.75-V d.c.; line regulation 0.5% or 50 mV (whichever is greater) for input change of 103 to 127 V a.c.; ripple 10 mV RMS, 30 mV p-p; polarity is reversible; short circuit protection at 2 A.

PS-107B. 10 A									\$ 6109.95
PS-107A. 5 A .									\$59.95
PS-107. 21/2 A									\$34.95

# CPI

# **RP-1A Range Plus**

#### **TP-1 Talk Power**

# **FL-1 TVI Filter**

Absorptive TVI filter; harmonic attenuation -100 dB; input/output tuning allows VSWR matching and reduction of insertion loss to 0.3 dB; takes standard SO-239 connectors;  $2^{1}/_{2}$ " H  $\times 2^{1}/_{2}$ " W  $\times 12^{1}/_{2}$ " D ... \$49.95

#### PH-12 Power Handler

Control center provides branch circuits for three pieces of equipment; single master on/off switch; one 30-A input, two 5-A outputs, one 20-A output; all circuits individually fused; d.c. voltmeter; d.c. power line filtering; supplied with leads and connector lugs; 12-V d.c. operation ... \$39.95

# FC-70 Frequency Counter

30 kHz to 40-50 MHz direct operation frequency counter; accuracy ±0.0003%; reads to 10 Hz; switchable kHz/MHz seven-digit LED display; through-line sen-

109

sitivity 1 W at 50 ohms; 12-V d.c. or 115-V a.c. operation (quick-disconnect cables supplied for both); 1.93" H × 5.558" W × 8.625" D ...... \$169.95

# FA-70 Frequency Converter Adapter

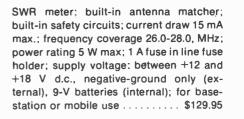
# CUSHCRAFT

#### **Coaxial Lightning Arrester**

# CUSTOM ELECTRONICS

#### 77 Digital SWR Meter

Digital readout (liquid crystal display)



# 211 Antenna Co-Phaser

# 490 Antenna Matcher

Designed to correct impedance mismatch throughout all 40 channels; varies electrical characteristics of antenna to present 50-ohm transceiver load.. \$10.95

# 507 TVI Filter

Three-stage TVI filter; designed to be attached to TV set; tuning control for best TV reception with lowest level of interference......\$9.95

#### **102 CB Antenna Switch**

Permits connection of either of two antennas to single transceiver or two transceivers to single antenna; low insertion loss; power rated at 150 W; frequency range to 50 MHz; SWR less than 1.2:1; for base or mobile applications ...... \$9.95

## DRAKE

# **TV-3300-LP Low Pass Filter**

Attaches to transceiver; reduces TV IF interference and front-end problems; attenuation better than 80 dB above 41 MHz ...... \$26.60

#### **TV-42-LP Low Pass Filter**

Attaches to transceiver; reduces TV interference; 43.2 MHz; extremely high attenuation in all TV channels ..... \$14.60

# E & G RESEARCH

#### **138A3 Power Supply**

Regulated d.c. power supply; input voltage 115-V a.c.; output voltage 13.8-V d.c.; output current 3.5 A; regulation +0.05 V from no load to full load; fused short circuit protection above 1.5-2 A; power-on indicator lamp; front-panel output jacks; heavy vinyl-aluminum cover \_..... \$49.88

# EICO

# 700 CB Frequency Counter

In-line mobile frequency counter operates automatically on transmit; 40-channel capability; 10 Hz to 30 MHz frequency range; has kHz/MHz switch, five 0.5-in LED readouts with decimal point; comes with SO-239 connectors and mounting brackets;  $1\frac{9}{4}$ " H × 5" W × 6" D . . . . \$89.95

# NATIONAL REGISTRATIONS WILL RECEIVE:

STATE REGISTRATIONS WILL RECEIVE:

All of the privileges of the State registration PLUS-

your unique handle in the "Phone Book" of C. B. Handles.

I. National registration of your unique handle. (in our registery)

1. Registration of your unique handle in your state. (in our registery)

2. An Official National Registry of "C. B. HANDLES" I. D. Card.

2. An attractive B" x 10" certificate proclaiming your national handle registration.

3. Your handle and preferred channel will be included in the C. B. "Phone Book".\*

4. An attractive decal to identify you as having an officially registered handlel

**REGISTER YOUR C. B. HANDLE TODAY!** 

If you are like most C.B.'ers your handle is your trademark, your unique identification to the

C. B. fraternity. The OFFICIAL NATIONAL REGISTERY OF "C. B. HANDLES" will register

3. A handsome patch to identify you as having officially registered your handle.

BONUS: The OFFICIAL NATIONAL REGISTRY OF "C. B. HANDLES" will register your radio by make and serial number to give you proof of ownership and aid in its recovery should it be stolen. One radio registration is free with each handle registered.

\* Publication listing handles and preferred channels will be available soon.

Once your handle has been registered, that handle will be officially yours for 4 years. Of course, your handle may be renewed.

Periodically a listing of all registered handles will be published with your handle included. All registrants will be given the opportunity to purchase this "Phone Book" of C. B. handles at a Special Discount Price.

The OFFICIAL NATIONAL REGISTRY OF "C. B. HANDLES" guarantees to register your handle or your money back!

	1st Choice		2nd Choice
0			PATCH (STATE REGISTRANTS)\$2.00 ea. ADDITIONAL PATCHES\$2.00 ea. ADDITIONAL DECALS\$1.50 ea. ADDITIONAL RADIO REGISTRATIONS\$1.00 ea.
	REGISTRATION	\$2.00	ADDITIONAL CERTIFICATES \$3.00 H.
	NAL REGISTRATION		8 x 10 CERTIFICATE (STATE REGISTRANTS) \$3.00 m.

1st Choice		2nd Choice				
NAME						
ADDRESS						
CITY	STATE	ZIP				
	PREFERRED	PREFERRED				
SERIAL NUMBER	CHANNEL	SIDE BAND				

PAYMENT ENCLOSED: ( ) CASH ( ) CHECK ( ) MONEY ORDER

MAIL TO: OFFICIAL NATIONAL REGISTRY OF C. B. HANDLES P. O. BOX 35536, CLEVELAND, OHIO 44135 FOR DIRECTORY USE WHEN PUBLISHED ( ) LIST NAME & HANDLE ( ) HANDLE ONLY CIRCLE NO. 14 ON FREE INFORMATION CARD

HANDL

# 715 Transceiver Tester

Portable, four-function transceiver tester with SWR meter/calibrator (1-30); tworange power meter; mod. meter (0-100%); field-strength meter (1-10); built-in 50ohm dummy load; headphone jack. \$69.95

# ASA-310 Electronic Siren Auto Alarm

#### 1045 6-Amp Regulated Power Supply

IC-regulated, continuous duty low-ripple 13.6-V d.c. supply; has automatic foldback current-limiting protection circuit. \$49.95 **1043.** Same except 2.5 amps .... \$24.95

# 725 SWR/Power Meter

Dual-meters; front-panel switching measures SWR (1:3 max.) and true RF power output in three ranges; may be left in-line for constant monitoring; freq. 3-144 MHz. \$39.95

# CBC-2 "Roadmate" Converter

Monitors all 40 channels through car radio; no special antenna needed; for 12-V d.c. negative-ground vehicles .... \$24.95

#### CM-2 "Channel Monitor"

Automatically silences car radio when CB call comes through; operates on both audio and RF; works with any transceiver having squelch circuit and external speaker jack and car radio with external speaker; for 12-V d.c. negative-ground.. \$29.95

# LR-3 "Long Ranger" Receive Preamp

#### **1040 Filtered Power Supply**

12-V d.c. power supply to permit home operation of mobile CB transceiver; provides trickle charge capability for car battery; overload protection; handles up to 4 A continuous, 6 A surge ...... \$19.95

#### 745 Field-Strength/SWR Meter

Measures comparative field strength, SWR, and relative forward and reflected power; measures SWR of 1:3.... \$19.95

# CBR-5 "Big Ears"

# **SLM-14 CB Mounting Bracket**

Permits transceiver to slide in or out easily without disconnecting wires or antenna; built-in key lock prevents CB theft . . \$9.95

#### **ELECTRONIC SPECIALISTS**

# **Power Line Filter**

2

For use with stereo and hi-fi gear; e'imi-1977 EDITION 

# Phono-Input Interference Filter

Reduces or eliminates CB interference from stereo or hi-fi systems; plugs directly into amplifier input jacks; comes in pairs .......\$7.95

# ELENCO

# **CB-23** Converter

Designed to be used with any AM radio; built-in noise blanker; no special antenna required; no-tools installation; power consumption less than  $V_2$  W ...... \$14.95

# EMI-LINE

#### **Mobile Transceiver Filters**

# **Base-Station Filters**

# EMPIRE

#### **E4PS Security System**

#### FALCON

#### **CB** Caddy

Mounts on transmission hump, floor, or

#### **CB** Saver

# GC

# 18-151 Power/SWR Meter

Includes dual-range wattmeter with frontpanel selection of 0-10 W or 0-100 W; reads true RF power output; SWR meter designed to be left in-line as constant monitor; range 1:1 (0-10) and 1:3 (0-100 W); response 3-55 MHz; imp. 52 ohms;  $4" H \times 5^{1}/_{4}" W \times 4" D \dots $49.95$ 

# 18-153 CB Multi-Meter

# 18-157 CB Omni-Meter

Multi-purpose meter which measures power/SWR and field strength; power ranges 0-10 W and 0-100 W; SWR ranges 1:1, 1:3; response 1.5-220 MHz; imp. 52 ohms; 21/4" H × 41/4" W × 21/4" D... \$27.29

# 18-155 SWR/FS Meter

Measures SWR for peak system performance; may be used for measuring field strength; may be permanently installed as constant monitor; power range up to 1 kW; frequency response 1.5-144 MHz; imp. 52 ohms; 6" H (inc. connectors) ×  $2\frac{9}{16}$ " W ×  $2\frac{1}{4}$ " D ...... \$20.40

#### 18-260 Noise-Suppression Kit

#### 18-730 CB/AM Coupler

# **GOLD LINE**

#### GLC-1043 "Signal Hunter"

Direction-finding antenna; tracks any signal without triangulation; mounts on any car in seconds; simple, foolproof operation; designed for club-sponsored selfpolicing and education committees to track down rule-breakers and trace interference from leaking power-pole insulators; hidden transmitter hunts.... \$21.95

# GLC-1077 Low-Pass TVI Filter

# **GLC-1093 TVI Filter**

Designed to be installed on TV set; attaches to twin-lead; reduces interference to 1/25th its strength; filters interfering transmissions up to 50 MHz ...... \$8.95

# **GLC-1056 Inline Wattmeter**

Reads true output power in watts; negligible insertion loss; 5 W continuous; frequency range 8-30 MHz..... \$16.95

# **GLC-1106 Noise Filtering Hookup Harness**

# GLC-1114 "Zing Ring"

Designed to improve mobile antenna performance by providing 360-degree launching pad for signal; for gutter, mirror, or bumper-mounted antennas which are not centered; offers 360-degree primary ground plane and centering effect to enhance omni radiation pattern; reduces antenna vibration and whiplashing ... \$4.25

#### GLC-1089 Low-Pass TVI Filter

Eliminates TV interference; harmonic rejection: -50 dB (Ch. 2), -70 dB (Ch. 6); for use with any 50-ohm transmitter operating on any frequency to 30 MHz . \$19.69

# GLC-1057 Dummy Load

Lights up to indicate output power; 52ohm load VSWR<sup>+</sup> 1.1:1; provides quick modulation check; stops illegal output when servicing rig; for up to 5 W... \$3.59

#### GLC-1113 "Big 40" Antenna Matcher

# HEATH

### HD-1426 Field-Strength Meter

Measures relative field strength of signals from 1 to 1000 W transmitters, covering 1.8 MHz to 250 MHz; can be used to check transmitter operation and make transmitter and antenna adjustments; has built-in PC antenna & whip antenna; can be used as either mobile or fixed-station device; (kit, mail-order) ..... \$10.95

# HICKOK

#### **380 Series Counters**

Available in four configurations, all units in series are autoranging with autodecimal for "hands-off" operation; have bright 0.3" LED numerals in a 7-digit display; fast update with 1.1 second update in "Auto" mode below 10 MHz and 5 per second update in "Speed Read" mode or above 10 MHz.

Model 380. Basic unit with 80-MHz range; full frequency display with 1 Hz resolution to 10 MHz; above 10 MHz decimal point shifts automatically and display changes to Hz resolution; provision for external time-base input on rear panel ... \$269.00 Model 380X. Same features as Model 380 plus high-stability temperature-compensated crystal oscillator time base with 1 ppm stability; time-base output at rear panel to drive up to four counters without crystal oscillator feature . \$419.00 Model 385. Measures frequencies to 512 MHz; built-in UHF prescaler; time-base Model 385X. Same as Model 385 but with 1 ppm time base ..... \$699.00

# 388 In-Line CB Tester

Provides digital readout of SWR; power, % modulation, and frequency; crystaloscillator time base; frequency 10 MHz; stability (with line) 0.1 ppm for ±10% line variation (with temperature) 10 ppm from 0 to 50 degrees C; power 105-125 V a.c./ 210-250 V a.c. 50-400 Hz 14 watts; provision for 12-14 V d.c. operation; display: frequency 7 digits, power 3 digits, SWR 4 digits, % modulation 3 digits; resolution: frequency 10 Hz, power 0.1 W, SWR 0.01 ratio point, % mod. 1%; AM output for scope display of modulation; single function switch; front-panel BNC for 10 Hz-55 MHz frequency at 1 meg. impedance;  $4'' H \times 8^{1/2''} W \times 6'' D$  (plus stand/handle)... .....\$397.00 388X. Same except with temperaturecompensated crystal oscillator (TCXO) timebase frequency reference ... \$525.00

# **38 In-Line Digital CB Monitor**

Monitors frequency, power, and SWR; designed to be installed in-line between antenna and transceiver; can be operated from 105-125 V a.c. or 12-V car battery; 6-digit frequency readout, 3-digit power output, 4-digit SWR readings; in normal operation with either AM or SSB transceivers will provide continuous digital readout of frequency output of transmitter, power output of final stages, and functional condition of antenna and transmission cable;  $2^{1}/_{4}$ " H × 6" W × 7" D...... \$279.00 **39.** Same as Model 38 with 10-1000-W measurement; 25-30 MHz ...... \$279.00

# 256 40-CH CB/RF Generator

Five-band frequency tuning covers channels 1 through 40 on expanded tuning range for precise channel selection; frequencies of 100 kHz through 16 MHz are covered on other four bands for IF requirements: 455 kHz, 10.7 MHz, and any other, current or future; calibrated/attenuated output control provides RF signal output of 100,000  $\mu$ V down to less than 1  $\mu$ V for receiver sensitivity checks; attenuated output variable in 20-dB steps and by 20-dB continuously variable control calibrated in  $\mu$ V...... \$225.00

#### 244 "Mobil/Com" Power Supply

# HUFCO

#### **TWS-6000 Mark II Frequency Counter**

Six digits	through	500 MH	z; rea	adout to
±10 Hz at	500 MH;	z; gating	at 1	ms and
1 sec			(kit)	\$169.95
Assembled	1			\$199.95

#### **TWS-600 Mark II Frequency Counter**

Six-digit readout to 250 MHz; input sensitivity 300 mV (in MHz position), 50 mV (in kHz position); imp. 6000 ohms on low range; range: 250 MHz (in MHz position), 30 MHz (in kHz position); readout kHz or MHz, decimal shifts to show range; timebase: crystal frequency 1 MHz; frequency trimming  $\pm 2$ -3 digits; stability 2 ppm; sample rate  $\frac{1}{2}$  to 1 sec; gating time 10 ms;  $6\frac{1}{2}$ " H  $\times 5\frac{1}{2}$ " W  $\times 3\frac{1}{2}$ " D .... (kit) \$129.95 Assembled ...... \$149.95

# **TWS-6 Mark II Frequency Counter**

# Voice-Operated Transmit

VOX for hands-free transmission; wo	rks
with any microphone; 9 V battery ope	
tion (kit) \$29	.95
Assembled	.95

# **CB** Timer

LED indicator lights when 5-minute trans-					
mission time is up; 9 V battery operation					
(kit) \$19.95					
Assembled					

# Power Mike Adapter

Increases	power/transmitting	distance;
9 V battery	operation (k	it) \$14.95
Assembled		\$24.95

# HUNT

# "Phantom Damper"

Vehicle noise suppressor;  $1\frac{1}{2}$ -inch square black box is installed in vehicle between alternator and CB unit; selfadhesive backing to facilitate attachment direct to CB or any convenient location within 12-in of set; power cable runs through firewall and connects to battery; shielded coax between Damper and CB unit; red LED glows when all connections are tight and unit is correctly grounded. Mail order only ...... \$39.95 + \$2.00

## JFD

# CB35-DS Noise Suppression Kit

Kit of eight spark plug suppressors and one distributor suppressor reduces or eliminates noise in radios ...... \$7.85

#### **CB35-AG Noise Suppression Kit**

Reduces noise in CB, AM and FM radios caused by alternator or generator; pretuned to attenuate all frequencies.. \$5.25

#### **CB35-PS Noise Suppressor**

Power supply noise suppressor reduces or eliminates CB radio interference on 12-V hot-wire ......\$4.90

#### **CB33 Lightning Arrester**

Helps prevent CB radio damage by bleeding-off static charges; installs in-line to antenna or base unit; fits PL-259... \$5.25

# КММ

# Antenna-Lok

Lock protects CB antennas from theft; designed for trunk-lip mount base-load antennas; transparent polycarbon resin construction; no-tools installation. \$7.95

# KRIS

# 417-238 Mobile "Matchmaker"

Designed to eliminate mismatches and power losses in mobile installations; pretuned to 50 ohms; tunes out reactance in coax feedline for better match.... \$16.95 **418-238.** Same except base model. \$19.95

#### 423-126 VSWR Meter

#### 423-136 VSWR 8ridge

423-500 VSWR Bridge/Wattmeter VSWR bridge can be used to adjust an-1977 EDITION tenna system for peak efficiency, shorted or open coax, poor ground connection, or improper coax; read power output in watts; max. freq. 30 MHz; SWR 1:1 to 1:3; accuracy  $\pm 5\%$ ; imp. 50 ohms; meter senstivity 200  $\mu$ A; 4"  $\times 2$ "  $\times 2$ "  $\ldots$  \$19.95

# 418-502 Coaxial Switch

For those using multiple antennas or multiple transceivers; three switch positions plus 10-W dummy load in fourth position; checks transceiver performance and SWR bridge calibration; freq. range to 50 MHz;  $4'' \times 31/4'' \times 31/2''$ ...... \$12.95

# 417-127 Mobile S/RF Meter

#### 418-111 "Antenna Fire II"

Increases receive gain by as much as 20 dB; connects between antenna and CB transceiver; automatic SSB delay; automatic relay switching; reverse polarity protection; LED mode indicators; two JFET amplifiers; 12-14 V d.c. ..... \$36.95 417-111. Same except mobile unit . \$34.95

# LAFAYETTE

#### Antenna Impedance Meter

Measures antenna impedance from 10 to 500 ohms, allowing precise adjustment of antenna for optimum impedance match; comes with separate 27-MHz plug-in oscillator; 99-33094 ...... \$69.95

# SWR/Power/Modulation/FS Meter

Four-function instrument measures VSWR from 1:1 to 20:1; also serves as an RF wattmeter for monitoring RF output; indicates modulation levels from 0 to 100%; functions as a relative field strength meter for antenna tests; 99-26387 ...... \$32.95

#### SWR/Power Meter

In-line instrument monitors VSWR with meter calibrated from 1:1 to 3:1; also functions as a dual-range wattmeter for monitoring RF output of CB transceiver; 99-26395 ..... \$24.95

# LEADER

# LHM-950 CB Harmonic Meter

CB harmonic meter measures levels of 2nd and 3rd harmonics; 20-120 dB level range;  $\pm 3$  dB accuracy; input attenuation 10 dB × 2 and 20 dB × 3; 75-ohm open terminal voltage indication ..... \$279.95

# LAC-895 Antenna Coupler

Covers 80 to 10-meter bands plus CB; input impedance 50 ohms; load impedance 50 or 70 ohm coax, 10-250 ohm singlewire antenna; power handling 100 W continuous, 200 W 50% duty (CW keying), SSB, voice 500 W p-p transmitter input; in-line wattmeter range 20- and 250-W full scale; accuracy  $\pm$ 10% full scale; insertion loss 0.5 dB at tuned condition... \$159.95

#### LPM-880 RF Power Meter

Measures RF output from 0.5 to 120 W; frequency range 1.8 to 500 MHz; pushbutton range selection; measures power losses in low-pass filters and coaxial cables; load impedance 50 ohms; accuracy  $\pm 10\%$  full scale ...... \$149.95

# MAGITRAN

# **CB10-39 CB Antenna Matcher**

Built-in matcher with tuning-eye VSWR indicator; knob-adj. of tuning-eye readout sets optimum antenna performance; RF bridge measures antenna imp. for min. VSWR adj.; provides continuous monitoring of antenna condition; operates on all 23 or 40 CB channels; coax connection between transceiver and antenna; for mobile or base-station use; 17/6" H × 49/16"W × 23/6" D...... \$24.95 CB10-97. Broadband-tunes any CB antenna for max. power (min. VSWR); low-



CIRCLE NO. 19 ON FREE INFORMATION CARD

loss adj. capacitive network trims antenna length electrically; fits any antenna; screws into antenna base; converts 23channel ant. to 40 channels; one-knob tuning......\$9.95

# **CB10-10 Signal Booster/Attenuator**

Provides front-end RF amplification to boost received signals by 35 dB or more; removes unwanted spurious signals for improved S/N; attenuator eliminates "convoy overloading", variable adj. up to 65 dB attenuation; operates over 40channel CB band; automatic transmit pass-through; for all AM, SSB mobile, or base-station rigs; 10-15 V d.c. negativeground operation; 1%" H × 4%<sub>16</sub>" W × 2%" D. \$34.95

# **CB10-B Power Regulator/Booster**

Boosts car battery voltage (11-16 V d.c. input) to regulated 15-V d.c. output; output current 2.5 A max. continuous, 4 A peak; ripple less than 7 mV rms; efficiency 60%; convection cooling; interconnects between battery and CB unit ...... \$39.95

#### **CB10-43 Radio Check Monitor**

Self-contained receiver picks up "off-theair" transmission for monitoring on earphone provided; indicates whether signal is being transmitted and modulated properly; meter reading of relative transceiver power output and percent modulation; operates over all 40 channels; no tuning required; no installations or connections needed; operates on 9-V battery;  $1\frac{5}{8}$ " H  $\times 6\frac{1}{8}$ " W  $\times 3\frac{5}{8}$ " D ...... \$39.95

# CB10-33 Anti-Theft Alarm

Sensitive to gloved or fingertip touch; no connection to auto electrical system required: self-contained built-in alarm; 9-V battery operation; 100 dB alarm operates over 3 hours; built-in sensitivity control; alarm sensor can be extended to cover other equipment; supplied with sensor tape & interconnecting wire but without battery ..... \$29.95 CB10-14. Similar to CB10-33 except uses horn or existing burglar-alarm system; built-in battery design; 1%" H × 4%16" W × CB10-57. Similar to CB10-14 except operates from car battery; not recommended for use with center- or top-loaded ungrounded antenna systems; 23/8" H × 29/16"  $W \times 1^{\gamma}_{8}$  D..... \$25.95

# J. W. MILLER

# C-505-R Audio Interference Filters

# C-50B-L Power Line Filter 3A

Three-section LC filter eliminates or reduces interference to radios & CB receivers; designed to be installed at appliance causing interference; 3 A max. rating ..... \$13.89 C-509-L 5A. Same except 5-section filter, 5 A max. rating .......\$24.00

# C-511-T Transmitter Low-Pass Filter

Eliminates CB interference in TV sets; input/output imp. 50 ohms; cut-off frequency 30 MHz; 80 dB attenuation at 54 MHz; 25 W max. AM, 50 W max. PEP SSB; SO-239 connectors both ends; connect between antenna and transmitter ... \$29.95

# C-512-T High-Pass Filter

Eliminates or reduces interference picked up by IF amp section of TV sets; rejects interference from CB transmitters, ham stations, x-ray and diathermy equipment, electrical appliances; designed to attenuate all signals below 50 MHz, 300-ohm line ......\$9.00

#### C-510-T TV Set Antenna Filter

Prevents CB from interfering with TV; reduces interference from appliances, plane and car ignition; connects to TV set at antenna terminals ......\$2.80

# MOUNTIE

#### Locking Mounts

Heavy-gauge steel, universal-type mount; six-tumbler key-operated lock; interlock design of slides resists lift-out even if sides are sprung; accepts CB units from 6" to 9" wide; can be fastened to car floor or hump; available with plug-in connector with 8 gold-plated contacts; comes with complete mounting hardware.

629C. Hump mount	\$29.95
F629C. Flat mount	\$29.95
B6SC. Hump-mount base only	\$21.85
FB65C. Flat-mount base only	\$21.85

# MURA

# **CBM-40** Full-Function **CB** Meter

Measures SWR and field strength; RF power output from transceiver; modulation level; comes with  $9\frac{1}{2}$ -in antenna; SWR scale 1:1-20:1; power scales 0-10, 0-100 W ±10%; mod. scale 0-100%; frequency range 3.5-150 MHz; imp. 52 ohms;  $2\frac{1}{4}$  ×  $6\frac{3}{4}$  ×  $4\frac{1}{2}$  ...... \$46.95

#### CBM-30 Twin-Scale CB Meter

Separate RF output power and SWR scales for simultaneous monitoring; precision-built d'Arsonval meter movement; 1:1-10:1 VSWR  $\pm$ 5% SWR scale; 0-100 watts  $\pm$ 20% power scale; 3.5-150 MHz frequency range; 52 ohms impedance; can be permanently installed in coax line; 3" H × 6" W × 2" D ...... \$35.95

# **CBM-20** Three-Function Meter

Measures RF output power, SWR, and relative field strength; comes with telescopic antenna, switchable imp. setting; SWR scale 1:1-3:1 VSWR; power scales 0-10, 1-100 W FS scale 1-10; frequency range 1:5-144 MHz; imp. 52, 75 ohms;  $6'' \times 2^{1}2'' \times 2^{1}2'' \dots$ \$29.95

# **CBM-10 Dual-Function CB Meter**

# CBT-35 Meter/Antenna Matcher

Separate scales for simultaneous measurement of SWR and RF power; twin meters; imp. matching range 25-140 ohms; SWR scale 1:1-3:1 VSWR; power scale 0-10, 0-100 W;  $6^{1}/_{4}^{"} \times 2^{1}/_{6}^{"} \times 2^{3}/_{4}^{"}$ ... \$49.95

# CBT-25 SWR/Pwr./Ant. Matcher

# NPC

# **103R Regulated Power Supply**

Solid-state: 115 V a.c. to 13.6 V d.c. ±200 mV; handles 2.5 A continuous, 4 A max.; line/load regulation 20 mV; ripple/noise 2 mV rms; transient response 20 µs; dual overload protection; can also be used to trickle-charge 12-V car batteries; 3" H × 4¾₄″ W × 5¾₄″ D . . . . . . . . . . . . . . \$39.95 104R. Same as 103R except 4 A continuous, 6 A max;  $3\frac{1}{2}$ " H ×  $5\frac{1}{2}$ " W ×  $6\frac{1}{2}$ " D . . 107. Similar to 104R except full load ripple 0.5 V rms; uses 10,000 µF filtering capacitor; thermal breaker; 3" H × 4¾" W × 102. Similar to 107 except handles 2.5 A continuous, 4 A max.; full load ripple 0.6 V rms; uses 5000 µF filtering capacitor; thermal breaker ..... \$24.95

#### 12CB4 Regulated Power Supply

Solid-state; 115-V a.c. to 13.5-V d.c.; handles 1.5 A continuous, 2.5 A regulation; ripple/noise 5 mV rms ...... \$29.95 13CB4. Same except with built-in loudspeaker ...... \$41.95

# **12V4 Power Supply**

Handles 1.75 A continuous, 4 A max.; fullload ripple 0.4 V rms; uses  $5000 \mu$ F filtering capacitor; thermal breaker ... \$19.95

# NYE VIKING

# 250-20 Low-Pass Filter

Consists of four full sections; cut-off frequency 45 MHz with "M" derived end sections adjustable to provide max. attenuation of 57 MHz (center of TV Ch. 2); attenuation of harmonic & spurious frequencies above 54 MHz 75 dB; insertion loss 0.5 dB; characteristic impedance 52 ohms; standard SO-239 coax connectors for input & output terminals; comes factory assembled and pre-tuned; all mounting hardware ......\$19.95

# PALOMAR

# **DC-30 Power Supply**

# 500 In-Line Wattmeter

Peak-reading wattmeter/SWR bridge; three scales: 0-10, 0-100, 0-1000 W; specially calibrated for 26-28 MHz; frontmounted earphone jack; anodized aluminum chassis; 4%<sup>8</sup> H × 8" W × 5%<sup>4</sup>" D .... \$56.50

# PARA DYNAMICS

# PDC2812 Frequency Counter

Frequency range d.c. to 40 MHz (min.); accuracy 0.001%/°C and 1 ppm/°C; sensitivity 100 mV; 1 kW power output; resolution 1 Hz on kHz range, 1 kHz on MHz range; five-digit readout; operates from 10-15 V d.c. or 117-V a.c.; BNC and through-line inputs; 4-MHz crystal oscillator ... \$150.00

# **PDC700 Power Scanner**

#### PDC248 RF Power Analyzer

# **PDC162 Regulated Power Supply**

Converts 117-V a.c. to 13.8-V d.c.; comes with car cigarette-lighter-type jack; fuse protection; heavy-duty case; PC board design; high-voltage protection circuitry;

1977 EDITION

ripple less than 60 μV peak-to-peak; provides 3 A continuous power, 4 A for 15 min ......\$34.00

### PDC132 Low-Pass Filter

Reduces CB harmonics by 10 dB; eliminates TVI; will handle 150 W ..... \$22.50

# RCA

# Model 14T174 Power Supply

Regulated output 2.2 A at 13.8-V d.c.; 5-W speaker; illuminated on/off power switch; overload protected; requires 117-V a.c... \$49.95

#### Model 14T170 Mounting Bracket

# REPCO

#### **CB-1 Anten-A-Verter**

Converter permits use of automotive antennas as a combination CB/AM/FM antenna; designed for use with vertical automotive antennas with a mounting height of 30- to 60-in with a cable length of 48- to 54-in (can also be used with in-windshield antennas); effective range is proportional to antenna height; 40-channel operation; 1.5:1 SWR; 0.3 dB attenuation .... \$19.95 **CK-1.** Conversion kit for rear deckmounted antennas ...... \$6.95

# RMS

#### **CBWM-50 Window Antenna Mount**

#### "Hide-It" Trunk Mount

Accepts most CB antennas; no need to unscrew antenna from mount; easily attached in secure operating position; includes self-adhering cushioned strip to protect car finish; secures cable in place; self-grounding; for all cars except Nova, Monte Carlo, Chrysler, Dodge, Plymouth, and Toyota (specify CBTM-30); CBTM-20 ......\$11.95

#### **CB Interference Filters**

Designed for 75-ohm TV systems; combines CB interference filter and 75-300 ohm matching transformer; miniaturized printed circuitry; shielded network and housing; heavy-duty twisted and tinned twin-lead; blocks CB, ham, ignition interference/noise; 2600F ..... \$3.15 CB-300F. Same except for 300-ohm systems; connects to VHF antenna terminals on rear of TV set ..... \$7.75

#### ROGERS

# The Killer





THE KILLER automatically "kills" your AM-FM radio whenever you receive a CB call or press your CB mike button. The music is restored after your CB traffic is completed. It's easy to use...easy to install...and fully automatic.

- No more missed CB calls
- No more reaching over to turn down the radio volume every time you want to use your CB
- Improves CB readability by using the larger speaker of your AM-FM radio. If you have stereo speakers your CB will be heard through both speakers
- Works with AM-FM radios, either monaural or stereo. Can also be used with stereo tape players, etc.
- Guaranteed unconditionally for one year

Do things the easy way! Enjoy hands-free listening...with **THE KILLER!** Order yours today at the new low price of only \$29.95. Send cash, check, M.O., or credit card info (Master Charge or Bank Americard); or phone for immediate shipment by UPS, COD or on credit card. We pay all shipping charges! Indiana residents add 4% sales tax.

ROGERS ELECTRO-MATICS, Inc. Box 186 • Syracuse, Indiana 46567 (219) 457-2305

# ROYCE

# 2-050A Power Supply

Regulated power supply; input voltage 110-120-V a.c.; output voltage 12-V d.c.; output current 3 A ..... \$44.95

# 2-097 CB Test Meter

Complete CB test meter measures field strength, modulation percentage (0-100%), SWR, and RF output (0-10 and 0-100 W); rear-panel connectors ....... \$44.95

# 2-09B Power/SWR Monitor

Measures SWR and RF output (0-10 and 0-100 W); SWR meter is calibrated and set with separate % reflected power scale; 2¼-in meters......\$59.95

# 2-100 FS/SWR Meter

Measures relative RF signal strength and SWR; 6" H  $\times$  2" W  $\times$  2<sup>3</sup>/<sub>4</sub>" D ...... \$19.95

# SENCORE

# **CB42 Automatic CB Analyzer**

For all troubleshooting and performance testing of CB units; receiver tests include: automatic EIA sensitivity test, direct digital readout of audio output power, all frequency stages, any internal frequency; checks front-end alignment, IF alignment of any single- or dual-conversion receiver, AGC, adjacent-channel rejection, any audio stage, speaker, receiver noise, SSB alignment, ANL circuits (with optional NL204 noise limiter accessory); transmitter tests include: direct digital readout of transmitter frequency, percent of transmitter frequency error, AM power, SSB PEP, AM modulation (%), SSB modulation using EIA standard two-tone test, all frequency synthesis stages; checks mike using dynamic mike tester, crystal operation out-of-unit, all audio driver or modulation stages; and, using any general service scope, checks instantaneous modulation peaks, residual transmitter carrier noise; comes equipped with 45-channel capability; will operate from any 12 V battery or up to 4 hours off the PS43 Porta-Pak ..... \$975.00

#### FC45 230-MHz Frequency Counter

Eight-digit readout for 1-Hz resolution with automatic ranging, decimal, Hz, MHz indicators; range 30 Hz audio through 230 MHz VHF; accuracy 0.0001%; 25 mV average sensitivity throughout range for circuit testing through 1-megohm input; 50ohm imput with 12-W dummy load for direct connection to CB transmitter output; push-button operation; includes built-in crystal check; 117-V a.c. or 12-V battery operated with auto lighter plug included . \$395.00

PL207. Pick-up loop for testing in-circuit \$9.95

#### **CB41 Automatic CB Tester**

For checking CB performance; measures SWR, RF power, % modulation for any mobile or base rig; no calibrating, zeroing, or switching of leads; 41/2-in color-coded meter; portable battery operation for all mobile work; checks all 23 or 40 channels by rotating channel selector; antenna tuning with built-in sensor unit that connects to CB through optional EX203 12-ft extension cable; switch on sensor selects 25-W dummy load for testing CB power and modulation output accurately; operates from standard 9 V transistor battery or from optional PA202 power adapter for PA202. Power adapter for 3-way battery, rechargeable, a.c. line operation ... \$9.95 EX303. 12-ft extension cable ..... \$9.95

#### **PS43 Porta-Pak**

Portable power supply/battery eliminator; two adjustable supplies 0-14.4 V d.c. in 0.6 V steps for powering mobile equipment, 200 mA continuous output current when operated from a.c. line with extended 5 A peak for high current requirements; fixed 12-V output for servicing mobile equipment; fixed 6-V output; operates from standard 1.2 AH Ni-Cad batteries for standard use or heavy-duty 4 AH Ni-Cad batteries for extended portable use, 117-V a.c.; heavy-duty vinyl-clad steel case for portable use. (less batteries) .... \$125.00

#### SHAKESPEARE

#### **TS-1 The Defender**

Test console connected to CB transceiver monitors RF power output, standing wave ratio and percentage of modulation; 3:1 SWR; 5 W power output; up to 120% modulation; antenna match and impedance from 4-1 matched to 1.5:1 or less ...... \$99.95

#### SILTRONIX

## FS-9DX SWR/RF/Mod. Meter

#### SWR-2 SWR/RF Meter

Dual in-line meter measures VSWR and RF output power in watts ...... \$21.95

#### SWR-11 Mini-Meter

SWR bridge designed for mobile applica-

tions; reads relative forward or reflected power as well as SWR;  $4V_4" \times 2V_2" \times 2V_6"$ ; weight 7 oz ...... \$11.95

# **CX-3 Antenna Switch**

Coaxial switch allows selection of one of three antenna systems; insertion mismatch causes VSWR of only 1.2:1 max.; power rated at 150 W;  $3\frac{y_2"}{2} \times 2\frac{y_2"}{2} \times 3\frac{y_4"}{2}$ .....\$9.95

#### **CBM-4 Antenna Matcher**

In-line matching network converts antenna impedances from 35 to 150 ohms to 50 ohms for optimum impedance match; 1:1 SWR for max. radiated power; also aids harmonic suppression ...... \$8.95 **LP-7.** Low-Pass Filter for suppressing harmonics; attenuation is -32 dB at 50 MHz, -40 dB at 60 MHz;  $41/4" \times 15/8" \times 21/4"$ ... \$7.95

# SOLITRON

#### **SRPS-3 Power Supply**

# SRPS 2.5 Power Supply

# **SRPS-3B Power Supply**

Regulated power supply; input voltage 115-120-V a.c., 60 Hz; output voltage 13.8-V d.c.; output current 3 A; output power 40 W continuous; regulation 1%; ripple less than 25 mV RMS at full output; circuit breaker short circuit protection; 3" H  $\times 4y_2$ " W  $\times 5y_4$ " D ..... \$24.95

#### SCBB CB Booster

### Z Mate Antenna Matcher

# **CITIZENS BAND HANDBOOK**

# SPRAGUE

# QX1-6 Mobile Feed-Thru Filter

Can be used on any type of vehicle; suppresses RF noise; filters radio noise at power lines, ignition coils, voltage regulators, air conditioners, turn-signal flashers, and windshield wipers; 20 A max. current; 0.1 µF, 400 V d.c.; suppression 35 dB at 10-50 MHz; 1/16" dia. × 113/16" long . . \$7.75

# **Mobile Alternator/Generator Feed-Thrus**

Suppresses unwanted interference from alternators and generators; hermetically sealed in cylindrical metal cases. QX1-18. 0.5 µF, 50 V d.c.; 40 A max.; 30 dB suppression at 4-30 MHz; 1" dia. × 113/16" long ..... \$10.10 QX1-100. Same, except 60 A max. current ..... \$14.65 QX1-500. 0.5 µF, 600 V d.c.; 100 A max., 30 dB at 4-30 MHz suppression; comes with 7-in accessory cable; 11/8" dia.  $\times$ 31/s" long ..... \$19.95 QX1-600. Same, except 200 A max. cur-

# **STACO**

#### **CB** Power Supplies

All models feature automatic dual overload & short-circuit protection; crowbar protection; solid-state circuitry; IC regulation controls; full 13.8-V-d.c. output irrespective of load; come with power cord, switch, pilot light, operating instructions. RPS-4. 120-V, 60-Hz input; 13.8-V d.c. output; 4.0 A continuous, 5.5 A surge; ripple 4 mV, load regulation 0.5%; 3<sup>1</sup>/<sub>2</sub>" H × 5" W RPS-6. Same as RPS-4 except 6.0 A continuous, 7.5 A surge, 10 mV ripple; 31/2" H × 5" W × 8" D ..... \$39.95 PS-4. 4-A filtered output continuous, 5.5 A surge; 280 mV ripple (nom.); 10% load regulation;  $3\frac{1}{2}$ " H × 5" W × 7 $\frac{1}{2}$ " D . . . . . 

SUPER SLIDE

#### Speaker/Mounts

Both models include company's "Super Slide"; black plastic construction; full coaxial antenna connectors; pin-and-socket connectors for power, ground, and extension speaker; contacts protected against damage, corrosion, short-circuiting; molded connector bodies to insure permanent alignment; phone plug to extension speaker jack; PL-259 connector to antenna input; power and ground connections at screw terminals; bevel slides.

"Ten Two." Matte finish housing; detachable mike mount inverts when unit is roof mounted; without antenna connector ... "Ten Two." Same, except with antenna connector ..... \$29.95 "Good Buddy." Simulated wood-grain vinyl over 3/8" particle board; black cloth

# SOUND MOUNT

The world's classiest hump mount now has the best slide mount. Super Slide.





SOUND MOUNT: Great sound and superb styling.

Mount it on your transmission hump or your truck or van roof. The quality communications speaker directs sound at you - not the floor. Controls and mike are easily visible from normal driving position. Every Sound Mount also has a Super Slide, a major advance in slide mount technology which eliminates the SWR loss and final stage burnout problems associated with conventional mounts. Want great sound and good looks? Get a Sound Mount.

(715) 344-3482

#### SUPER SLIDE: Protect your CB without affecting its performance.

With a Super Slide, your radio is easily removed-that's the only real protection against theft. And with Super Slide's BNC antenna connectors, you won't suffer SWR loss. Or final stage burnouts, because no power reaches the radio until all other contacts are made. An independent test report called the Super Slide "superior to competitive models tested." Standard on all Sound Mounts and available separately. Want great performance and theft protection? Get a Super Slide.

Ask your local dealer about Sound Mounts and Super Slides today. There's nothing better.

Gamber-Johnson, Inc. 801 Francis Street, Stevens Point, Wisconsin 54481

Patents Applied For

**1977 EDITION** 

speaker grille; provision for installing mike hanger on left side of speaker grille;  $5\frac{1}{4}$ " H ×  $7\frac{3}{4}$ " W × 10" D; without antenna connector ..... \$24.95 "Good Buddy." Same, except with antenna connector ..... \$29.95

# SYT

#### **10-5 ATP Automatic Phone Patch**

Designed for use with CB & ham radio systems; after land-line party is contacted through base station, operator pushes "Patch" button; unit automatically switches between phone & radio system; automatic audio compression; monitor speaker; manual override control; built-in voice coupler; comes with 6-ft cables for receive, transmit, keying, phone line, "hold" and a.c.; desert beige; 43/4" H × 

# TEKNIK

#### **Frequency Counters**

Six-digit readout; frequency range 100 Hz-32 MHz; accuracy 0.001%; 2" H × 6" W × 4" D.

FC-106BB. Combination a.c./d.c. battery operated frequency counter with 12- or 24-hour digital clock; high/low sensitivity inputs for either proximity or in-line hookups; built-in battery charger/battery charge indicator light; uses eight 1.25 V

# CITIZENS BAND HANDBOOK 1977

# **ADVERTISERS INDEX** READER SERVICE NO

		No ventroen	1101101	
3 34 21 8	Anixter Mark Antenna Inc	er Sound		97
1 31		unications, Inc lebee Co		
<b>4</b> 22	C. B. Radio R Cleveland Ins	lepair Course, Inc titute of	****	77
25 15	Cobra, Produ Cushcraft	ct of Dynascan	*****	8 94
23 35 5	Gamber-Johr	nics Ison tric		117
30	International	Crystal Mfg. Co., Inc .	******	53
33	Johnson Co.,	E. F	FOURTH COV	'ER
10 16- 11	Monitor Crys	) tal Service	***********	94
14 27	National CB	Handle Registry		10
7	OK Machine	and Tool Corporation .		65
17 12 29	President Ele	onics		2
18	Rogers Elect	romatics		15
24		Inc		
19 37 20 26 13	Telex Commu Tones, Inc Tram	inications, Inc		<b>49</b> 94 11

"AA" NiCads ..... \$219.98 FC-106B. Portable unit with memory feature but without clock; otherwise same as FC-106BB ..... \$179.98 FC-106BA. Counter with 12- or 24-hour clock; 4- or 6-digit display; 110-V a.c., 12-V d.c. operation . . . . . . . . . . \$189.98 FC-106C. Similar to FC-106B; 110 V a.c., 

# **TELCO**

# CS-50 "Comm-Sol"

Communications console designed for CB'ers and hams; provides self-contained area; modular construction; easy to assemble without tools; front tilt panel slides down to conceal all equipment; passthrough holes for all cables; walnut veneer finished on sides, top, bottom sliding doors and tilt panel; 44" H × 45" W × 20" D 

# "Count-40" Frequency Counter

Seven-digit frequency counter; 1/2-in LED display with polarizing lens; 1 mV sensitivity; crystal controlled; for base or mobile use; 12-V d.c. or 117-V a.c. (117-V adapter included);  $4\frac{1}{2}$ " H × 7 $\frac{1}{2}$ " W × 5" D 

#### "Bench Volt" Series

Regulated power supplies; easy-to-read voltmeter; 5-way terminal posts; foldback circuits for protection from overloads and shorts; 7" H × 9" W × 10" D.

SRAP-15. Supplies 9-18 V d.c. at up to 15 A ..... \$89.00

#### tenna-loc

# **Anti-Theft CB Antenna Locks**

The company offers four models to accommodate most mobile CB antennas. All feature notched, locking U-bolts; 5tumbler, chrome-plated key locks; all metal components not of stainless-steel, chrome-plated to automotive specifications; fast installation.

Model H. For all Hustler or similar type base-loaded trunk-mount car antennas (large diameter base) ..... \$11.95 Model S. For all SignalKicker-type trunkmount antennas; has lock-in stud; chromeplated bracket with 1/way screws, protective nuts and washers ..... \$11.95 Model FX. For most fiberglass-type, hexagon barrel antennas; turn-proof locking plate ..... \$11.95 Model M. For most trunk-mount antennas: heavy-duty replacement mounting cup with no-mar rubber grommet; lock-in stud 

# THETA LABS

# **Car Burglar Alarm**

Automatic electronic burglar alarm; no key, switches, or controls needed for normal operation; alarm sounds car's horn in

series of short blasts; alarm module has several electronic timers which connect to car's horn, ignition switch, door light switch, power, and ground; radio guard to protect CB, tape deck, or ham radio; sensor wires connect to case of device to be protected.

BA-1A, BA-1AF (for late model Fords). 

# ULTRATEC

#### E70-037 SWR/FS Meter

Compact instrument for in-line SWR, antenna field-strength measurements; frequency range 3.5-150 MHz; field-strength antenna included ..... \$24.75

#### E70-038 Power/SWR/FS Meter

Measures both SWR and power output; supplied with charts for power measurements in all assigned ham and CB bands between 3.5-150 MHz: for continuous inline use in base or mobile installations; 100  $\mu$ A meter movement; connects with standard PL-259 coax plugs ..... \$41.10

# E70-039 Power/SWR/FS Meter

Permits direct reading for checking antenna installation, field-strength, and modulation; 10 and 100 W scales . . \$57.00

# UTAC

#### Mobile Prevox

Voice-activated control and microphone preamp; VOX sensitivity 75 dB at 1 kHz; microphone preamp gain 15 dB; audio frequency response -6 dB at 50-15,000 Hz; relay contact response 250 ms at 75 dB; 0.5-1 second delay; electronic or relay switching; controls: preamp sensitivity, VOX anti-trip, VOX manual, AMP-off, CBoff; 11- to 16-V d.c. positive or negative ground, max. current drain 65 mA; 11/2" H  $\times 4^{1/4}$ " W  $\times 5^{1/4}$ " D.

K-100. 4-wire operation ..... \$59.95 K-200. 6-wire operation ..... \$59.95

# WAWASEE

# 1001-SFC/M Multipurpose Meter

Combines scope, counter, wattmeter and SWR bridge; oscilloscope displays modulation patterns and measures RF output to antenna; 6-digit LED 50-MHz counter; wattmeter displays power to 2 kW; and SWR bridge shows ratios of 1.5, 2 and 3 

# WILSON

#### WR 1000 Rotor

Handles antenna arrays up to 25 sq ft; stainless-steel construction ring gear design, provides 4000 inch lbs of turning torque; solonized wedge-type braking system; weight 60 lbs ..... \$429.00



# CLEARLY THE PROFESSIONALS CHOICE: JOHNSON CE

# A 66% lead over the next brand. That's how independent truckers rate Johnson CB.

IN SA SON

Independent truckers. The curvs who own their own rigs and equip them the way they like because that's "bome" as they roll more than 100,000 miles every year.

Performance and rel ability mean a lot to these professionals.

And for 1977, we've got a whole new lire of 40-channel CBs for truckers, for you and for everybody who's sericus about quality. CBs with more teatures and more value per dollar than ever before.

CARREL SELECTOR

Exclusive features like our X300D single chip PLL frequency synthesis arcuitry for greateaccuracy and reliability. And our exclusive Tapered Automatic Noise Limiter that adjusts itself to changing noise conditions. Or the brightest idea in S/RF meters yet—Johnson's PowerBar LED meter that can be read accurately at a glance from any angle.

Johnson's electronic speech compression gives maximum transmit range and Johnson's voice-tailored audio circuitry delivers quieter, better reception.

Of course, you still get Johnson's solid, made-in-America quality and reliability. Plus the best warranty/service protection in CB—one year on parts and labor with more than 1,000 Authorized Johnson CB Service Centers nationwide.

Johnson CB. Clearly the professional's choice. "Independent Trucker Survey results available upon request.



PERSONAL COMMUNICATIONS DIVISION E F JOHNSON COMPANY CLEAR LAKE. IOWA 50428 In Canada A C Simmonds & Sons Ltd CRCLE NO. 33 ON FREE INFORMATION CARO