

MAGAZINE FOR RADIO_AMATEURS

Antennas Galore!

The 20-W Fun-Amp

Surviving the Unthinkable

Outpost at Kingman Reef



COMHE

Two Great Systems to Meet Your HF Needs






ICOM



IC-720A 9 Band Xovr w/General Coverage Rovr



IC-720A. ICOM's Top of the Line HF System.

IC-720A. ICOM's full featured HF Xcvr...with

- top of the line features:

 9 band Tx/Rx fall new WARC bands included) 166 - 10 meters broadbanded.
 - General coverage receiver...0.1 to 30MHz continuous tuning
 - Passban i tuning built-in standard.
 - Digital display of mode/VFO and frequency.
 - 200 wat PEP input...all solidstate.

- Automatically bandswitches IC-2KL/AH1.
 2 VFO's built-in standard.

IC-2KL. Broadband solidstate linear automatically bandswitched by the IC-720A, IC-730 (v/optional LDA unit), or IC-701...1000 watt PEP ir put...compact, no tuning required.

ICOM Phone Patch. Works directly with IC-701, IC-720A or IC-730...FCC certified.

IC-730. ICOM's Portable/Affordable System.

IC-730. ICOM's Affordable Portable HF Xcvr. Ideal for mobile/portable use with features found in no other unit in such a compact size:

- E bancs Tx/Rx 80 10 meters broadbanded.
 IF shift standard/passband tuning optional.
- 200 watt PEP input..al solidstate.
- 2 VFO's built-in standard.

- Memories...one frequency per band.
 Compact size...only 3.7 in(H] x 9.5 in(W) x
- 10.8 in(D)

IC-AH1. 5 band automatic bandswitching mobile antenna for use with IC-720A, IC-701, or IC-730 (w/optional LDA unit).



IC-SP3 - External Speaker









K-730 - 8 Band Mobile Base XXV



2112-116th Avenue NE, Bellevue WA 98004 / 3331 Towerwood Dr., Suite 307, Dallas, TX 75234

5-STORE BUYING POWER in action!

KLM/TRI-EX

D - duet No	Description	Regular	Special	Product No.	Description	Regular	Special
Product No.	4 el. Tri-band	\$389.95	\$319.00		2M, 13 el. long boom	\$ 89.95	\$ 77.95
KT-34XA	6 el. Tri-band	\$569.95	\$469.00	432-16LB	432MHz, 16 el. long	\$ 74.95	\$ 60.70
7.2-1	40M rotatable dipole	\$199.95	\$159.00	144-150-16C	2M, 16 el. Cir. pol.	\$116.95	\$ 93.55
7.2-2	40M 2 el. beam	\$349.95	\$299.00	420-450-18C	435 MHz, 18 el. Cir. pol.	\$ 69.95	\$ 58.70
7.2-3 7.0-7.3-4A	40M 3 el. beam 40M 4 el. beam	\$529.95 \$749.95	\$449.00 \$629.00	TRI-EX W51	51 foot tower.	\$999.95	\$829.95

PRICES ARE FOB CALIFORNIA. FREIGHT IS EXTRA.

COMBO DEALS

W51 tower w/KT-34A antenna \$1099

W51 tower w/KT-34XA antenna \$1239

FREIGHT EXTRA

WE'LL MATCH OR BEAT ANY LEGITIMATE KLM/TRI-EX PRICE!

ALL ABOVE IN STOCK... NO WAIT! Call for prices on all KLM/TRI-EX items

MIRAGE B1016



160W OUTPUT SSB, FM, CW

Freq. range: 44-148MHz • RF out: 160W nom (10W in) ◆ RF power in. 5-15W • DC operating pwr: 13.8VDC @ 20-25A ● Intermittent duty cycle . Built-in receiver pre-amp. Automatic internal or external relay keying.

> REGULAR \$279.95

\$249.95

COLLINS/ROCKWELL

lower than dealer wholesale



Limited quantity priced

KWM-

380

Beat the price increase

PHONE TODAY. SAVE!



All ALPHA amplifiers are in stock for fast delivery CALL FOR SPECIAL PRICES

NEW! YAESU FT-ONE TRANSCEIVER



CALL FOR YOUR SPECIAL PRICE ON THIS GREAT NEW SET

SERVING HAMS BETTER.

Bob Ferrero, W6RJ/K6AH

North...south...east...

Jim Rafferty, No. other well known hams give you courteous,

Cash in on our 5-store buying power. Most items in stock and at lower prices. CALL NOW!





TS-830S

FREE PHONE 854-6046

9:30AM to 5:30PM PACIFIC TIME. OVER-THE-COUNTER, 10AM to 5:30PM. MONDAY THROUGH SATURDAY

CALIFORNIA CUSTOMERS PLEASE PHONE OR VISIT LISTED STORES.

(U.P.S. Brown) FREE SHIPMENT

ANAHEIM, CA 92801 2620 W. La Palma,

(714) 761-3033 (213) 860-2040 Between Disneyland & Knott's Berry Farm

BURLINGAME, CA 94010 999 Howard Ave., (415) 342-5757 5 miles south on 101 from S.F. Airport.

OAKLAND, CA 94609

2811 Telegraph Ave., (415) 451-5757 Hwy 24 Downtown. Left 27th off-ramp.

SAN DIEGO, CA 92123

5375 Kearny VIIIa Road (714) 560-4900 Hwy 163 & Clairemont Mesa Blvd.

VAN NUYS, CA 91401 6265 Sepulveda Blvd., (213) 988-2212 San Diego Fwy at Victory Blvd.

· DENTRON · DRAKE · DX ENGINEERING · EIMAC · HUSTLER HY-GAIN - ICOM - J W MILLER - KENWOOD - KLM - LARSEN - LUNAR - METZ - MFJ - MICRO - LOG - MINI - PRODUCTS

· MIRAGE · NYE · PALOMAR · ROBOT · ROHN · SHURE · SWAN * TELEX * TELREX * TEMPO * TEN-TEC * TRISTAO * YASSU and many more *



Prices, specifications, descriptions subject to change without notice. Calif. residents please add sales tax

INFO

Manuscripts

Contributions in the form of manuscripts with drawings and/or photographs are welcome and will be considered for possible publication. We can assume no responsibility for loss or damage to any material. Please encluse a stamped, self-addressed envelope with each submission. Payment for the use of any unsolicited material will be made upon accep-tance. All contributions should be directed to the 73 editorial offices.
"How to Write for 73" guidelines are available upon request.

Editorial Offices:

Pine Street Peterborough NH 03458 Phone: 603-924-9471

Advertising Offices:

Elm Street Peterborough NH 03458 Phone: 603-924-7138

Circulation Offices:

Elm Street Peterborough NH 03458 Phone: 603-924-9471

Subscription Rates

the United States and Possessions: One Year (12 issues) \$25.00 Two Years (24 issues) \$38.00 Three Years (36 issues) \$53.00

Elsewhere:

Canada-\$27.97/1 year only, U.S. funds. Foreign surface mail—\$44.97/1 year only, U.S. funds drawn on U.S. bank. Foreign air mail—please inquire.

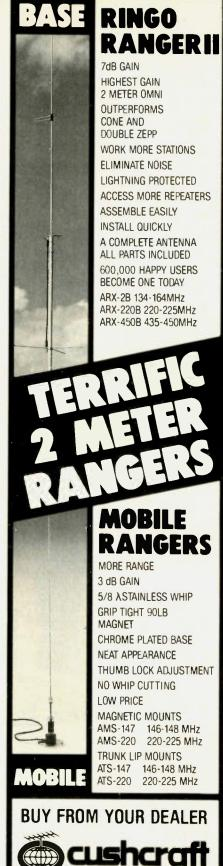
To subscribe. renew or change an address:

Write to 73 Magazine, Subscription Department, PO Box 931, Farming-dale NY 11737. For renewals and changes of address, include the address label from your most recent issue of 73. For gift subscriptions, in clude your name and address as well as those of gift recipients. Postmaster: Send form #3579 to 73 Magazine, Subscription Services, P.O. Box 931, Farmingdale, NY 11737.

Subscription problem or auestion:

Write to 73 Magazine, Subscription Department, PO Box 931, Farmingdale NY 11737. Please include an address

73 Magazine (ISSN 0098-9010) is published monthly by 73, Inc., a subsidiary of Wayne Green, Inc., 80 Pine Street, Peterborough NH 03458. Second class postage paid at Peterborough NH postage paid at Peterbrough my 03458 and at additional mailing offices. Entire contents copyright 1982, Wayne Green, Inc. All rights reserved. No part of this publication may be reprinted or otherwise reproduced without written permission from the publisher. Microfilm Edition-University Microfilm, Ann Arbor MI 48106.





THE ANTENNA COMPANY

48 Perimeter Road, P.O. Box 4680 Manchester, NH 03108 Telex - 953050 106

Preamplifiers



The famous Palomar Engineers preamplifier has been updated and packaged in an attractive new cabinet

For the SWL there is the P-305 (9-v DC powered) and the P-308 (115-v AC powered) featuring full shortwave coverage, selection of two antennas, 20 db attenuator, 15 db gain control and on-off-bypass switch.



For transceivers, the P-310X (115-v AC powered) and the P-312X (12-v DC powered) feature automatic bypass on transmit, adjustable delay for return to receive, and 350 watt transmit capability

All models have these features:

- Up to 20 db gain.
- Covers 1.8 to 54 MHz in four bands.
- Low noise figure.
- Reduces image and spurious response.
- 8" x 5" x 3". Brushed aluminum control panel. Black vinyl COVER
- SO-239 connectors.
- LED pilot.

Order direct or from your favorite dealer, Model P-305 Receiver Preamplifier for 9-v DC \$99.95. Model P-308 for 115-v AC \$109.95. Transceiver Preamplifier Model P-310X \$129.95. Model P-312X \$129.95. Add \$3 shipping/handling. Calif. residents add sales tax





Don't wait any longer to pull out weak, rare DX.


Palomar ngineers

1924-F West Mission Rd. Escondido, CA 92025 Phone: (714) 747-3343

	may	82
Top-Notch for Top Band —super antennas for 160	N3BEK	26
Pacific Odyssey —the Kingman/Palmyra adventure	. KB7NW	12

Vol. XXII No. 8

'Lite Receiver IV ☐ —part I: building it is a breeze	48
TVRO Sound Decoders ☐ — Satellite Central, part VIGibson	58
Omni-Gain: A Collinear for 70 and 23 Cm —coax comes aliveWA6SVT	64







The Fun-Amp —20 Watts outWAØRBR	32	Fighting Air Pollution —why you need a tunerW2AET	68
The CCD Antenna Revisited —does it measure up on 40m?W4ANL	40	Americanizing the German Quad —the world's best antenna?WA3GWY	76
account in the second s		Zepp and Sons — an end-fed, ½-wave antennaW1GV/4	96
Antenna-Raising: The Good-Neighbor Policy —sidestepping civil warAK5Q/4	42	Surviving the Unthinkable —part I: the ham's roleAKØQ	110

Never Say Die-6, Satellites-88, Social Events-88, Awards-114, Letters-119, Ham Help-121, 145, New Products-122, RTTY Loop-125, Reader Service-130, Contests-132, Review-136, Fun!-141, FCC-143, Corrections-145, Dealer Directory-178, Propagation-178

Cover: Photo by J. D. Binder KB7NW.

W2NSD/1 NEVER SAY DIE

editorial by Wayne Green



ENERGIZER...OR NICAD?

If you are anything like me, you keep buying these new electronic toys which are coming on the market. Since most of them require batteries to run, you probably are also buying up a storm of AA batteries. My flash units use 'em. My portable stereo recorders use 'em. My Sony Walkman uses 'em. My Sony Typecorder uses 'em.

The next question is this: What type of battery should you get? It is positively bewildering to go into my friendly radio store and see a wide assortment of batteries facing me. There are heavy-duty batteries, long-life batteries, energy cells, and so on. I'm sure that you, too, have faced this problem and wondered what to do. Unfortunately, the tendency is to sucker in and go for the most expensive battery, figuring you usually do better if you go first class. . .after all, it's only a few cents extra to go first class.

Salvation is here, so pay attention. The answer to the problem may not be what you think. The fact is that once I made a study of the situation I was amazed to find that I had been blowing a good deal of money on the wrong batteries.

The best bargains of all, probably not surprising to you, are the nicads. These are the most expensive, but if you keep 'em charged your cost per hour of use will eventually be the lowest. If you are going to buy anything except a nicad for regular use you will do best to buy the cheapest battery you can. Sure, some of the high-priced batterles will last almost twice as long...but they will also cost four times as much. That's no bargain.

A WORD FOR DX OPS

The ham who is living in a third-world country has a special responsibility both to amateur radio and to the country. In the long run, amateur radio will grow as a result of the development of local amateurs rather than having to depend entirely on visitors.

In many of the countries I have visited, the hams have taken this seriously but have been frustrated at almost every turn...particularly in Africa. When you start out with most of the population having a very low level of education together with extreme poverty, your possibilities are immediately limited to a handful of the wealthier people. In most of the countries, the kids have to be sent outside the country if they are going to get much of a high school education. . .the age when amateur radio is most likely to take hold...so you really can't do a lot within the country.

What is the motive for a teenager in a small African country to go to the trouble to learn about electricity, radio, and electronics so he can talk with middle- and older-aged white hams around the world? Only a tiny percentage could ever hope to own a station...and for what? His peers would put him down and there would rarely be enough interest for a club to get started.

Some of the kids have school available, but the conditions are not exactly encouraging. There are few, if any, books, and teachers are poorly trained and paid. The classes are crowded, so little interest or enthusiasm is developed for continuing the experience.

But what about the governments, you ask? Why aren't they spending more money on schools? It's obvious to us that the way out of many of the problems they have in these thirdworld countries requires education...and that, even with a good education available, it is going to take several generations before things are able to change significantly.

You have to understand that in a country where there are very few educated people, you have a special political problem. The head of the country, whether he is a king, president, or dictator, stays in power by virtue of his taking care of those who are supporting him. He, and they, are primarily involved in two pursuits...staying in power and getting all that they can from the situation. Thus there is little interest or money available for long-range projects such as education.

When do-good organizations or countries can be talked into sending money for projects, the money goes almost entirely to the politicians, not to the people. These governments laugh at the countries which are suckered into sending money...all the while asking for more and

Countries such as Jordan, where the king takes a real interest in his people and invests money and time in their education, are few. The instability of the other countries makes it impractical for their leaders to invest in anything but their own short-term enrichment.

Thus it is going to be almost impossible to get much in the way of official encouragement when it comes to developing amateur radio in most of the third-world countries. The visiting amateur can keep an eye out for those few children of the elite who might benefit from exposure to the hobby and try to get them started. They at least will have the possibility of getting enough education to be able to grasp the basics. And they have the opportunity to go abroad and further their education. The more you can get to some of these kids, the better shape amateur radio will be in in that country. This will eventually be reflected at conferences in Geneva.

Remember, too, that these kids may grow up to be the leaders of the country in ten years or

WARC-BAND BEACON

The 10-, 18-, and 24-MHz bands, allocated to amateur radio by the 1979 World Administrative Radio Conference (WARC), are not yet available to US amateurs for general use. However, experimental station KK2JXM, licensed to W4MB, transmits on these bands every Friday, Saturday, and Sunday. Since most newer transceivers are equipped to receive the new bands, many amateurs have the capability to monitor the KK2JXM beacon and learn about propagation at these fre-

KK2JXM begins its transmissions at 0000 UTC every Friday, continuing through 2400 UTC Sunday. During the last two weekends in April and the first two weekends in May, all transmissions will be made on whichever of the three bands provides the best propagation to Europe. The last two weekends of May and the first two of June will find the emphasis on South America. Again, the band selected will be the one offering the best signal into the target area.

The frequencies used for these experiments are 10.140. 18.108, and 24.930 MHz, with an effective radiated power (erp) of 30 Watts. The frequencies may change without notice. To QSL or to obtain further information, contact R. P. Haviland W4MB, 2100 S. Nova Road, Box 45, Daytona Beach FL 32019.



... pacesetter in amateur radio

TR-8400

\$30.00 OFF

TR-7730 \$30.00 OFF WITH OR WITHOUT MC-46



TS-530S \$15.00 OFF

R-1000 \$30.00 OFF



S-130SE or TS-130S \$15.00 OFF

Participating Trio-Kenwood Authorized Dealers:

FLORIDA Amateur Electronic Long's Electronics Supply Orlando, FL 32803 (305) 894-3238 Birmingham, AL 35233 (205) 252-7589

Power Communications

Phoenix, AZ 85015 (602) 241 9288

Ham Radio Outlet

Ham Radio Outlet

Ham Radio Outlet

Van Nuys, CA 91401 (213) 988 2212

Ham Radio Outlet*

Oakland, CA 94609 (415) 451-5757

Ham Radio Outlet

Anaheim, CA 92801 (714) 761 3033

Anaheim, CA 92801 (714) 772-9200

COLORADO

Denver CO 802 (303) 832-1111

Henry Radio & Electronics

CW Electronic Sales Co

Henry Radio, Inc os Angeles, CA 90025 213) 820-1234

CALIFORNIA

Amateur Radio Center Reliable Electronics Anchorage, AK 99503 (907) 279-5100 Miami, FL 33137 (305) 573-8383 ARIZONA

Honolulu Electronics Honolulu, HI 96814 (808) 949-5564

Ross Distributing Co. Preston, ID 8326 (208) 852-0830 ILL INOIS

Erickson Communications Chicago, IL 60630 (312) 631-5181

INDIANA

Graham Electronics Indianapolis, IN 46204 (317) 635-5453

Hoosier Electronics Terre Haute, IN 47 (812) 238-1456

Kryder Electronics Fort Wayne, IN 46815 (219) 485-6434

HI, Incorporated Council Bluffs, IA 51502 (712) 323-0142

Associated Radio Comm Overland Park, KS 66204 (913) 381-5901

MARYLAND

Electronic Int'l Service Wheaton MD 2090 (301) 946 1088

The Comm. Center Laurel, MD 20810 (301) 792-0600

MICHIGAN Radio Supply & Engineering Detroit MI 48201 (313) 435-5660

MINNESOTA Midwest Amateur Radio Supply, Inc. Minneapolis MN 55142 Minneapolis MI (612) 521 4662

MISSOURI

Ham Radio Center St. Louis, MO 63132 (314) 993-6060

Henry Radio Company Butler, MO 64730 (816) 679-3127

MidCom Electronics St Louis MO 63144 (314) 961 9990

Missouri Radio Center Kan Gir, MO 64150 (816) 7 1 8118

MONTANA

Conley Radio Supply Billings, MT 59101 (406) 259-9554

Communications Center (402) 476-7331

Amateur Electronic

Las Vegas, NV 89106 (702) 647-3114 **NEW HAMPSHIRE**

Tutt's Radio & Elect. Supply Hudson, NH 03051 (603) 883-5005

NEW MEXICO **Electronic Module** Hobbs, NM 88240 (505) 397-3022

VEW YORK

Adirondack Radio Supply Amsterdam, NY 12010 (518) 842-8350

(518) 842 6655 Harrison Radio Corp. Long Island, NY (516) 293-7990

Radio World Onskany, NY 13424 (315) 736-0184

OHIO

Amateur Electronic Supply Wickliffe, OH 44092 (216) 585-7388

Srepco Electronics Dayton, OH 45404 (513) 224-0871

Universal Amateur Radio, Inc. Reynoldsburg, OH 43068 (614) 866-4267

OKLAHOMA Derrick Electronics Broken Arrow, OK (918) 251-9923

Radio, Inc. Tulsa, OK 74119 (918) 587-9123 OREGON

Portland Radio Supply Port and OR 97205 (503) 228 8647 PENNSYI VANIA

Hamtronics/Trevose

Trevose, PA 19047 (215) 357-1400 J.R.S. Distributors

York PA 17404 (717) 854-8624 SOUTH CAROLINA

Communications Rockhill, SC 29730 (803) 366-7157

SOUTH DAKOTA **Burghardt Amateur**

Watertown, SD 57201 (605) 866-7314 TENNESSEE

Amateur Radio Supply of Nashville Madison TN 37115 (615) 868-4956

Memphis Amateur Electronics Memphis, TN 38108 Memphis, TN 38 (901) 683-9125

Douglas Electronics Corpus Christi, TX 78404 (512) 883-5103

Electronics Center Dallas TX 75201 (214) 526-2023

Hardin Electronics Ft. Worth, TX 76112 (817) 429-9761

Madison Electronics Houston, TX 77010 (713) 658 0268

Kennedy Associates San Antonio, TX (512) 333-6110 WASHINGTON

A-B-C Communications Seattle WA 98155 (206) 364-8300

Amateur Radio Supply Co. Seattle, WA 98108 (206) 767-3222

C-COMM* Seattle, WA 98107 (206) 784-7337 WISCONSIN

Amateur Electronic Supply Milwaukee, WI 53216 (414) 442-4200

This KENWOOD BONUS BUCKS coupon, when presented to any factory authorized dealer This KENWOOD BONUS BUCKS coupon, when presented to any factory authorized dealer in TRIO-KENWOOD COMMUNICATIONS products, may be used as partial payment in the amount of \$30.00 toward the purchase of any new KENWOOD model R-1000, TR-8400, or TR-7730 with MC-46 or basic UP/DOWN microphone, or may be used as partial payment in the amount of \$15.00 toward the purchase of any new KENWOOD model TS-130S, TS-130SE, or TS-530S amateur radio product. The purchase must be made during the period March 1, through June 15, 1982. The customer must present a separate coupon (one only) for each of the listed models being purchased Additional coupons are available from our authorized dealers. TRIO-KENWOOD assumes no responsibility for the inability of any of Its dealers of itself to deliver any specific product within the period specified. from our authorized dealers. Into ARNWOOD assumes to responsibility of the inability of any of its dealers or of itself to deliver any specific product within the period specified in the foregoing. Offer valid only in the U.S.A. Void where taxed or prohibited by law. Rese lers are not eligible to participate in this program. This coupon is a part of TRIO-KENWOOD COMMUNICATIONS "BONUS BUCKS" sales program. It has no value unless submitted in compliance with the rules of that program prior to June 15, 1982.

/1982 Date Purchased Model Purchased Dealer Name: _



1111 West Walnut, Compton, California 90220

Good Mar. 1 through Jun. 15, 1982

PUBLISHER/EDITOR Wayne Green W2NSD/1 EXECUTIVE VICE PRESIDENT

ASSISTANT PUBLISHER/EDITOR Jeff DeTray WB8BTH

ASSOCIATE PUBLISHER/DIRECTOR OF PUBLICATIONS Edward Ferman WA1UFY

MANAGING EDITOR

ASST. MANAGING EDITOR

EDITORIAL ASSISTANTS Nancy Noyd Richard Phenix Steve Jewett

CONTRIBUTING EDITORS John Ackermann AG9V Tim Daniel NBRK Larry Kahaner WB2NEL

ASSISTANT fatthew Smith KA1IEI

ADMINISTRATIVE ASSISTANT Pat Grat

ASSOCIATES Robert Baker WB2GFE Bill Gosney KE7C Sanger Green Dr. Marc Leavey WA3AJR Bill Pasternak WA6ITF Peter Stark K2OAW

PRODUCTION MANAGER/

ASST. PRODUCTION MANAGER/PUBLICATIONS Michael Murphy

ADVERTISING GRAPHICS MANAGERS

Steve Baldwin Bruce Hedin Jane Preston

Betty Butler Fiona Davies Linda Drew Sandra Dukette Denzel Dyer Matthew Hale

Dianne Ritson Patricla Mackowsky/Allen Theresa Ostebo Scott Philbrick Deborah Stone Judi Wimberly David Wozmal

PHOTOGRAPHY

Bryan Hastings John R. Schweigert Robert M. Villeneuve Thomas Villeneuve TYPESETTING

Debble Davidson Beverly Jackson Elizabeth Lockhart Anne Rocchio Kelly Smith Karen Stewart Michele DesRochers Lisa Stein

CONTROLLER

EXECUTIVE ASSISTANT

ACCOUNTING MANAGER

CIRCULATION MANAGER CIRCULATION

Doris Day 603-924-9471 BULK SALES MANAGER

ADVERTISING Jim Gray W1XU, Mgr Mancy Ciampa, Asst. Mg Ross Kenyon KA1GAV Cornelia Taylor so. Perhaps in another generation it will be possible to do more with amateur radio. There are some hints at better and cheaper educational systems which could eventually benefit these small, poor countries. making it possible for kids to surmount the terrible conditions under which they are living. With amateur-radio-oriented leaders, who knows?

BLITZ CODE LEARNING

Letters from readers indicate that it has been a while since I've written about Morse code. I guess I should have thought about that, because when I talk at hamfests I find that most of those present are not really aware of what is involved with learning the code. Some myths have developed which need explaining.


The historical system for teaching the code is to start people off with the individual characters, teaching them the dot and dash equivalents of each letter, number, and punctuation mark. Then the code is sent very slowly and people try to remember the appropriate character to go with the dot and dash combination.

This process is speeded up gradually until one reaches a plateau, where the increase in copying speed suddenly stops ... often for a long and discouraging period of time. This is when we lose an estimated 90% of our prospective hams. At around ten words per minute, one finds that the brain no longer will work fast enough to hear the sound, translate it into dots and dashes, look the combination up in a table in the mind, and write it down.

This plateau holds fast until the person develops a completely new way of translating the code. With some people, this is not difficult. With others, it is virtually impossible. The system which permits the breaking of the plateau has to do with hearing the code groups as sound patterns and having them translated into writing or typing on the subconscious level. If you have to think, you can't really copy code.

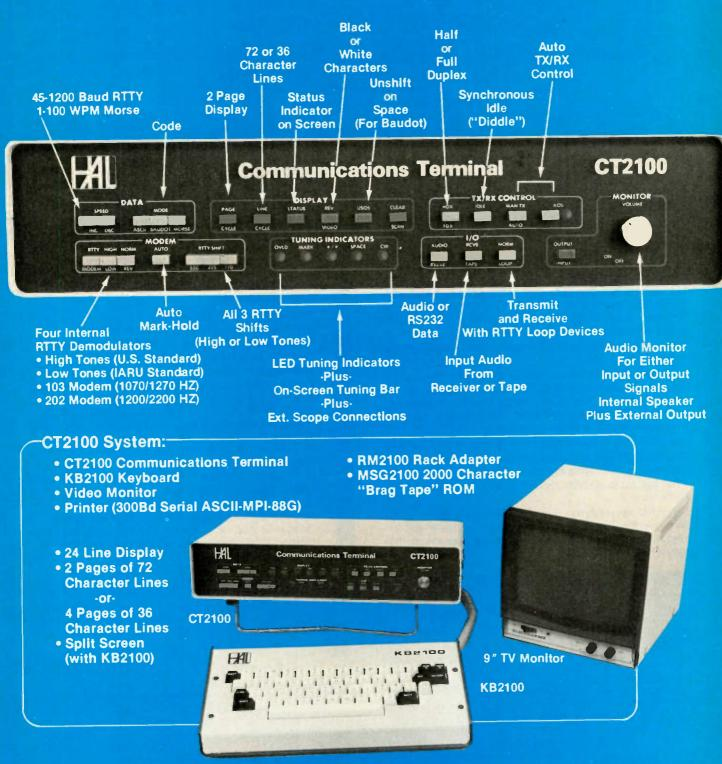
Modern brain research shows us that the plateau results from the limitations on brain speed in shifting information from the left to the right part of the brain...and back. We get up

Continued on page 117



"You have scored higher in the contest than anyone else in history! President Reagan wants you to be a White House guest for two weeks!"

CT2100 HAL Puts MORE Behind The Buttons





HAL COMMUNICATIONS CORP. Box 365 Urbana, Illinois 61801 217-367-7373

The ultimate team...the new Drake Twins





The TR7A and R7A offer performance and versatility for those who demand the ultimate!

TR7A Transceiver

- CONTINUOUS FREQUENCY COVERAGE 1.5 to 30 MHz full receive coverage. The optional AUX7 provides 0 to 1.5 MHz receive plus transmit coverage of 1.8 to 30 MHz, for future Amateur bands, MARS, Embassy, Government or Commercial frequencies (proper authorization required).
- Full Passband Tuning (PBT) enhances use of high rejection 8-pole crystal filters.

New! Both 2.3 kHz ssb and 500 Hz cw crystal filters, and 9 kHz a-m selectivity are standard, plus provisions for two additional filters. These 8-pole crystal filters in conjunction with careful mechanical/electrical design result in realizable ultimate rejection in excess of 100 dB.

New! The very effective NB7 Noise Blanker is now standard. New! Built in lightning protection avoids damage to solid-state components from lightning induced transients.

New! Mic audio available on rear panel to facilitate phone patch connection.

 State-of-the-art design combining solid-state PA. up-conversion, high-level double balanced 1st mixer and frequency synthesis provided a no tune-up, broadband, high dynamic range transceiver.

R7A Receiver

- CONTINUOUS NO COMPROMISE 0 to 30 MHz frequency coverage.
- · Full passband tuning (PBT).

New! NB7A Noise Blanker supplied as standard.

· State-of-the-Art features of the TR7A, plus added flexibility with a low noise 10 dB rf amplifier.

New! Standard ultimate selectivity choices include the supplied 2.3 kHz ssb and 500 Hz cw crystal filters, and 9 kHz a-m selectivity. Capability for three accessory crystal filters plus the two supplied, including 300 Hz, 1.8 kHz, 4 kHz, and 6 kHz. The 4 kHz filter, when used with the R7A's Synchro-Phase a-m detector, provides a-m reception with greater frequency response within a narrower bandwidth than conventional a-m detection, and sideband selection to minimize interference potential.

 Front panel pushbutton control of rf preamp, a-m/ssb detector, speaker ON/OFF switch, i-f notch filter. reference-derived calibrator signal, three agc release times (plus AGC OFF), integral 150 MHz frequency counter/digital readout for external use, and Receiver Incremental Tuning (RIT).

The "Twins" System

• FREQUENCY FLEXIBILITY. The TR7A / R7A combination offers the operator, particularly the DX'er or Contester, frequency control agility not available in any other system. The Twins" offer the only system capable of no-compromise DSR (Dual Simultaneous Receive). Most transceivers allow some external receiver control, but the "Twins" provide instant transfer of transmit frequency control to the R7A VFO. The operator can listen to either or both receiver's audio, and instantly determine his transmitting frequency by

appropriate use of the TR7A's RCT control (Receiver Controlled Transmit). DSR is implemented by mixing the two audio signals in the R7A

 ALTERNATE ANTENNA CAPABILITY. The R7A's Antenna Power Splitter enhances the DSR feature by allowing the use of an additional antenna (ALTERNATE) besides the MAIN antenna connected to the TR7A (the transmitting antenna). All possible splits between the two antennas and the two system receivers are possible.

Specifications, availability and prices subject to change without notice or obligation.



COMING SOON: New RV75 Synthesized VFO Compatible with TR5 and 7-Line Xcvrs/Rcvrs

- Frequency Synthesized for crystal-controlled stability • VRTO (Variable Rate Tuning Oscillator') adjusts tuning rate as function of tuning speed.
- Resolution to 10 Hz Three programmable fixed frequencies for MARS, etc. Spilt or Transceive operation with main transceiver PTO or RV75

New Drake TR5 Transceiver



far above average!

COMING SOON: RV75 Synthesized VFO featuring the Drake "VRTO"

• Frequency Synthesized for crystal-controlled stability • VRTO (Variable Rate Tuning Oscillator') adjusts tuning rate as function of tuning speed.
• Resolution to 10 Hz • Three programmable fixed frequencies for MARS, etc. • Spilt or Transceive operation with main transceiver PTO or RV75

· Patent pending

With the new TR5 versatility and value are spelled D-R-A-K-E

YNAMIC RANGE The dynamic range of the TR5 is unexcelled by any transceiver in its class. The TR5's greater than 0 dBm third order intercept point (85 dB two-tone dynamic range) at 20 kHz spacing can be achieved only by the use of a passive diode-ring double balanced mixer. Drake was the first to bring this technology to the Amateur market with a high-level mixer in the TR7.

ELIABLE

When you purchase a TR5, or any Drake product, you acquire a product of the latest production techniques, which provide reliable performance.

Yet with a product as sophisticated as one of today's transceivers, after-sales service is a must. Ask any Drake owner. Our Customer Service Department has a reputation second to none.

CCESSORIES

Drake is the only Amateur Radio manufacturer who offers a full complement of accessories to satisfy almost every desire the HF Amateur may have. This wide selection allows any operator to assemble a station which meets his needs, and assures compatible interfacing and styling instead of a desk full of equipment with a variety of styling and poor operation as a system.

ILOWATT AMPLIFIER

Everyone wants to be heard! The accessory L75 and its 3-500Z (1200 watts PEP input) and a decent antenna will do the trick. This rugged self-contained amplifier/ power supply will put the TR5 on an even footing with the best of them.

NGINEERING

The TR5 and all Drake Transceivers, are backed by the best in engineering. The TR5 is the result of an extensive engineering effort, combining proven past techniques and ideas with new state of the art concepts.

As a result, the TR5 will not be superceded by a new model every six months. It represents a true radio communications value that will provide many years of operating enjoyment.

Features, availability and prices subject to change without notice or obligation

See your Drake dealer or write for additional information.



Pacific Odyssey

- the Kingman/Palmyra adventure

ingman; Palmyra. For most hams, these are names which simply mean two new countries, new callsigns, necessary on the road to the DXCC Honor Roll. But to me, Kingman/Palmyra means the most physically demanding and mentally trying of all the DXpeditions I've ever

taken part in. Located nearly one thousand miles south of the Hawaiian Islands, these uninhabited coral islets are among the most remote and difficult places to get to in the world.

Born out of a rag-chew session between Harry Mead VK2BIL and myself while my ship, the sailing

yacht Banyandah, was en route to Japan early in 1980, Kingman/Palmyra (K/P) was to be just one of many DX locations planned in a grand transpacific DXpedition spree for 1981. Originally, Harry (of Mellish VK9ZR and Spratly 1S1DX fame) was to organize operators, licenses, and financial backing for a series of DXpeditions through the Pacific. Locations would include Kingman/Palmyra. Samoa, Tokelau, Kermadec, and a grand finale back where it all began, Mellish Reef.

During numerous ragchew sessions spanning most of 1980, our plans



The ultimate Field Day site? AD0S/KH5/K.

solidified; Banyandah was to sail to Hawaii early in 1981, outfit herself with complete base-camp equipment, and be ready for the first group of operators by spring. Unfortunately, Harry's time to organize such a massive undertaking diminished as his electronic repair business in Sydney grew, and by late 1980 it became obvious that he would not be able to help on the first leg of this epic adventure.

At that time, the thirtyeight foot Banyandah was in the mid-north Pacific, battling heavy seas and gale-force winds on an early-winter crossing from Japan to Hawaii. It appeared that K/P would be an all-American operation, so I turned to my good friend, Karl Jensen KJ7B, in Seattle for help. With his usual efficiency, Karl put the word out through all the DX clubs and bulletins while spreading it across the airwaves. The initial response for the three operators needed was terrific; within a week he had a twopage list of potential candidates. But these glad tidings were short-lived; after the full requirements were explained to each candidate, all but two dropped out. To some, the three-thousanddollar financial commitment was too steep (although as full-scale DXpeditions go, it was cheap). But to all, the real problem lay in the enormous time reguired to complete the two operations and make the 2,300-mile voyage. Not many people can afford thirty-five to forty days away from family or employer.


Upon our arrival in Honolulu in early December, we still had only two operators willing to challenge K/P. One, the eventual DX King of Kingman, was a quiet, family man from Minnesota. George Carleton ADØS had a burning desire to try his hand at bigtime DXing. In our chats, enthusiasm seemed to ooze from his every rf wave. He was a social worker at one of the state hospitals back in Bremer, Minnesota. A plodder, a converted CB operator, he took to the challenge of DXing like a big gun from W6-land. George and his friends outgrew the local radio club when they met resistance for more DX activities. They formed their own club, the Paul Bunvan Wireless Association, immediately entered every club contest around, and offered night courses for future hams.

George and I were so diametrically opposite in backgrounds that we immediately formed a fast friendship. While I've always been a globe-traveling gypsy, working and living in almost every part of the world, George had never left his native mid-America. He married his childhood sweetheart, stuck with his original employment, and carved a homestead out of thirty acres of rural forested

The other operator, the third corner of the triangle, was a fine and proven contest operator from California. Kingman was his dream and an allband operation his goal. More about him later

As the New Year rolled in, Banyandah lay under the highrises at Waikiki and we still had four months of preparations before us. A daily planning session was set up on 15m, with Karl KJ7B acting as the group's central coordinator. Tasks were assigned, with one operator to solicit equipment from manufacturers, the other to solicit financial aid and sponsors. My wife, Judith, and I started the laborious chore of purchasing the numerous supplies and modifying our ship to hold them

For the base camp, we purchased two large Coleman tents, three folding



From left to right: George ADØS, Judith Binder, the author, and Bill W6HTH, aboard the S.Y. Banyandah before departing for Kingman.

tables and chairs, a propane cooker, pots and pans, dishes, water containers, sleeping bags and air mattresses, flashlights and internal lighting, all with spares and backups. In other words, our list included everything necessary to exist on a bare pile of shells in the middle of the ocean. On the critical power plant side, we chose the best: two Onan 2.5-kW portable gasoline generators modified especially with automatic oil feeders. They were expensive, but they came with built-in fuel pump, oil pressure pump, and a robust cast-iron engine. A selection of spares also was taken so that any breakdown could be remedied, including a broken crank rod. Hundreds of other items also were loaded aboard for the base camp: large-capacity plastic fuel drums, funnels, fuel transfer pumps, separate power leads for each station, and home-made twenty-seven foot push-up towers with four-foot long stainless steel anchoring stakes.

And let's not forget the food. Case after case came aboard as Judith returned from her forays into Hono-Julu's markets. Can you imagine the quantity and variety necessary to feed five adults plus our two children for five weeks without a supermarket in sight for a thousand miles?

On the electronics side, matters were not progressing as smoothly. Manufacturers' budgets were getting tighter and tighter. In the past, outright donations



Go to Hawaii and take a left—Kingman is the first atoll on your right.

could have been expected-or at least the loan of equipment—but this year all the major equipment producers were willing only to sell their goods at dealer cost. We were still short the third operator, and hence money was tight. George suggested that he buy one Wilson tribander, the System 33 with 40m add-on on the condition that the next group, the ZM7 group, purchase a similar beam; then both groups could share them. For a third antenna, one for low-band operation, George would bring his DenTron doublet. By March, all equipment except the transceivers was either on board or en route.

As one equipment manufacturer after another refused our requests for the loan of equipment, George offered to break down his home station and send it along with borrowed equipment from his newlyformed club. A generous offer; after all, anything can happen to sensitive gear carted halfway around the world by airplane, sailing yacht, and dingy. Not to mention the hazards of operating it in an exposed salt-laden environment under the rigors of portable power. But equipment was needed, or we wouldn't be going anywhere.

One night George started thinking about how this ex-

pedition was shaping up to be an all-American DXpedition. We had Onan generators, Coleman tents, Wilson antennas, and American operators - and Kingman/Palmyra is American. The light must have blinked on in his brain, for early the next morning he contacted the Ten-Tec Corporation in Tennessee and put forth his request. At last we had found a manufacturer eager to help, for they offered the outright loan of three complete stations with power supplies and outboard vfos in their Omni-C range. Like a runner clearing the final hurdle, we all let out a collective sigh of relief. A departure date was set, air travel tickets were purchased, and Banvandah loaded aboard the last supplies: gasoline, diesel fuel, and engine oil.

We were now a going concern. Permissions had been granted and every bit of gear had been arranged. but we still had only two financial members, neither of whom could afford a red cent more. As a last ditch effort, an alternate financial arrangement was offered: Banyandah would chip in the remaining third share on the proviso that the boat be paid back first from any forthcoming contributions. This was applauded as an excellent solution and was readily ac-



Bill W6HTH/KH6 and the author's sons, Jason and Jerome, relax in the Pacific sunshine.

cepted by the other two members.

I must admit that I was not as enthusiastic about it as the others since our past DXpeditions had always been straight-out charters. But my wife and I are avid adventurers who get personal satisfaction in overcoming obstacles - and we're a little DX-mad to boot. We had a sincere desire to see the K/P duo reactivated. Besides, we firmly believed that the amateurs of the world would support our expedition-a mistaken belief which proved costly.

All went well for several weeks; George chopped extra wood to warm his house in his absence, the other operator cleared his desk, and we took a much needed rest with our two young sons—for we had been on the go since our grueling, forty-five-day crossing of the north Pacific.

When the disaster struck, it fell like a meteorite from the heavens. Our California operator dropped out when there were only two weeks to go before departure. Great! Thousands of dollars and hundreds of hours of labor and planning down the drain since two men cannot set up DX stations at a place as dangerous and physically difficult as Kingman, nor can they

operate and survive with one man ashore and the other minding the boat.

We definitely had a serious problem! George's reaction was as I expected: "We'll do it alone!" His faith was like an injection of adrenaline into my waning spirit. But in the end it was a Honolulu amateur who came to our rescue. Bill Boykin W6HTH/KH6 already had stood by us during the hectic preparations in Honolulu. He had helped coordinate and track down equipment; he had run errands and loaned us his car for the months that it all took.

Bill, a retired old salt from the Navy, is an exelectronics technician who had been stationed in many a foreign port. He was not the typical DX hound since his true love was six meters. But as each new item was stored aboard, I could see the dream germinate and grow in his eyes: a long sea voyage across the balmy trade winds to a wild and rarely visited patch of land. the excitement of setting up the beams and stations. and, the topper, his sixmeter beam proudly atop the tallest tower! Time wasn't his problem, but money was. He could not offer any financial support. so instead he readily volunteered his time, muscles,

"all other gear gave us trouble... the TEN-TECs just kept working great."



Trans Pacific DX Expedition used TEN-TEC OMNI-C transceivers.

KINGMAN REEF, PALMYRA, TOKELAU -33,000 contacts without a miss.

As George Carleton (ADØS ex KH5K) said in a letter to TEN-TEC... "12,100 QSO's from Kingman, 8100 for me. 3100 in the first sitting with the rig on a continuous 33 hours except for 2 minute gas breaks... all other gear gave us trouble due to salt spray - the TEN-TECs just kept working great.

"This is the most QSO's ever from Kingman and all were barefoot. A few times generators ran out of gas during rainstorms with rigs operating on TX... no problem with voltage drop, and no damage. No tuners were used... only your rigs and (antennas). The wind blew continuously from 20 knots to 50-60 knots and we literally had to open the tent to let the rain out, salt water and spray everywhere, watches quit, keyers and linear (other brands) quit after the first QSO - arcing due to salt spray, but the TEN-TECs never even got warm when the tent was around 100°F.

"... American gear is best."

The TEN-TEC OMNI-Cs went on to serve on Palmyra and Tokelau with equally impressive results and we thank the group for their letters—we couldn't have said it better.


See your TEN-TEC dealer for the great All-American transceiver — TEN-TEC OMNI-C.



The spectacular performance of the TEN-TEC OMNI-C results from these fine features:

• 9 hf bands • Total solid state-from the pioneer • Broadbandfrom the pioneer • 3-mode, 2-range offset tuning—receiver, transmitter or transcelver • Optimized receiver sensitivity • Greater dynamic range • Optimized bandwidth—seven response curves—up to 16 poles of filtering . Notch filter . Noise blanker . "Hang" agc for smoother operation • Full or semi break-in (QSK) • WWV reception on 10 MHz band • Digital readout • Separate receive antenna input Automatically switched S/SWR meter
 200 watts input all bands VOX and PTT • Phone patch jacks • Zero-beat switch • Adjustable volume and pitch sidetone • Adjustable threshold ALC • Front panel band switch also controls linear or antenna • Automatic sideband selection • Super audio quality—less than 2% THD • Impeccable signal—exceeds FCC requirements • High stability—less than 15 cycles change per degree F temp. change • High articulation keying—set to 3 msec. rise and decay time • Compression loaded speaker • Plug-in circuit boards • Operates on 12-14 V dc mobile, 115/230 V ac with external supply . Made in U.S.A. by pioneers in solid state amateur radio-TEN-TEC.





The "country" of Kingman is about seventy-five yards long and towers five feet above sea level in calm weather.



Accommodations on Kingman Reef were anything but luxurious, but George and Bill didn't seem to mind.

and skills, and replaced our California operator.

With that I faced another difficult decision: Banyandah lay at the dockside fully equipped and ready to go; our dollars and hours of labor had already been expended, but financially we were in a mess. What should I do? Our nowdropped-out operator was to have arranged sponsors, and now there was no time. I had had no experience with the returns from OSL cards but believed (like so many) that a green stamp per envelope was the minimum to be expected. Well. if that was the case, we'd just have to work that many more stations.

The night of April 7th was cool and clear; the twin volcanic peaks of Mauna Loa and Mauna Kea stood behind us, finely etched by the intense curtain of starlight. At their base, where the sea greets these giants, lay the tiny pleasureboat harbor of Honakahou, carved out of a solid river of lava. Banyandah lay at dockside like a fine race horse waiting in the gates. A child-like atmosphere of excitement and anticipation prevailed as the last baskets of papayas, pineapples, and stalks of bananas were lashed into place. A final tug on the ropes securing the drums of gasoline, and everything was secure. The

ship's diesel engine was started, roaring into life and shattering the quiet loneliness of the basin. George and Bill dropped the mooring lines and, amid the shouts of "Bon Voyage!", "Safe journey!", and "Good DXing!", Banyandah glided smoothly away.

Sweet, cool air was the first hint of the trade winds. Each gust was a bit stronger, and when Banyandah's lee rail dipped, the engine was secured. Finally, it was time to relax. The boat's automatic windsteering device was holding a true course south while the lights of Hawaii's Kona Coast diminished astern. At last we were under way, severed from civilization. The memory of the months of toil and frustration seemed to melt with the miles passing under our keel.

The smooth, fast movement of the boat, the black sky bright with stars, and the sea glowing with amazing bits of bioluminescence created a mood so perfect. a mood which lasted the entire voyage, that success could be tasted in the air We chatted the night away, George and Bill both refusing sleep for fear of losing the magic of the moment. Judith, the more practical one, helped our children (Jason and Jerome) get to

bed and then brewed a fresh pot of coffee for the night watch before turning in. Our normal routine was to split the long night hours into two watches, dusk to midnight and midnight to dawn. During the daylight hours, watches were more relaxed as the world's commercial shipping has a better chance of seeing our tiny craft.

At daybreak, Ka Lae, the most southern point of the United States, could just be seen through the haze, while the ship's log held steady at six and a half knots. By 1000 hours, we had our last sight of land and we were completely alone, a white dot at the center of a disk of blue.

Days merged into nights and back into day, each the same and yet somehow quite different. We had time to study each cloud. each wind swell; we had time to talk or to be alone with our private thoughts. We caught fish on our constantly trailing lure mostly small bonito. But sometimes a powerful dolphin fish, a mahimahi, would strike and the battle would be on. This finetasting fish with its firm white flesh would battle with all its immense strength until at last it could be hauled aboard flapping and jumping, changing its body color

from yellow through green to an electric blue until death took it and it turned to silver.

Each noon, after my celestial sight, I would plot our position on the chart. Each day, the tiny dot marking our position would inch its way closer to the cross marked Kingman Reef as jumps of 136 miles, 138 miles, and, once, 144 miles were plotted. After seven full days of sailing, we were only fifty miles away from our goal. The week had been perfect: fifteen-knot northeast winds, sunny days, and starry nights. No ships, airplanes, or other man-made objects had been sighted

Originally, we had set sail for, first, the palm-clad islands of Palmyra, and then Kingman, since finding that five-foot-high speck after a one-thousand-mile ocean voyage would require perfect conditions and the utmost skill. But Kingman was the real challenge. And by the halfway point, George had convinced me that it required a fresh and eager group to do it justice and should come first. I altered our course to make the attempt. But on that last evening, alone on watch, as the sky darkened with the approach of rain clouds, I began to doubt the wisdom of my choice.


Ocean currents are

strange forces. For thousands of miles they will remain constant, flowing in one direction at a reliable rate, but upon an approach to land, with the sea bottom suddenly rising, they become unpredictable. To make matters worse, somewhere in this area we would leave one current and enter the world's strangest current, the equatorial countercurrent. This narrow band of water defies all sense by moving directly opposite to the normal trade winds. Its northern limit shifts back and forth across the region at a whim of some unseen force, causing distress among all ship captains who sail this area. Normally, a very wide berth would be given to Kingman, but it was my job to find it safely.

Soon the wind freshened and swung ominously to the southeast. Rain began to fall. It increased until my vision was down to a scant fifty feet. But Banyandah heedlessly sailed on, blindly cutting through the water while closing the distance between us and one of this ocean's worst navigational hazards. As the miles ticked off, I held my breath and prayed that my instruments and sights were correct and that our luck would hold. Every few minutes I poked my head above the spray dodger and peered into the rain and gloom, expecting to see that flash of white signalling breakers and destruction.

By 0400 hours, I had had enough and dropped the headsail and mizzen. Quietly, the ship came into the wind, gently rocking in the swell. I woke Judith and crawled into the bunk. "Wake me if the stars show," I said, and immediately fell asleep.

Just before 0600, I was up again. The storm had passed and the first tinges of pink lit the eastern horizon. Quickly Judith and



George ADØS, making one of the 12,176 KH5/K QSOs.

I measured the angle between horizon and our favorite navigational stars, jotting down the exact time of each sight. My voice calling out "Mark!" at each sight must have woken George and Bill; sleep was still in their eyes when they crawled out of the stern cabin. George scanned the blank horizon and said with a grin, "No trees in sight yet." And we all laughed since this was the Minnesotan's usual way of greeting a new day at sea.

The star sights didn't take long to work out and showed that we were still thirty miles from that danger which had seemed so near in the rain and the dark. The current had worked its magic and had pushed us away instead of closer. The wind had gone with the passing rain, leaving a calm sea and a bright

hot day. Now under power, we continued on a new heading. A scum line was passed—a convergence of currents trapping bits of floating plastic and discarded light bulbs, all alive with small crabs and tiny fish. All morning I tracked the sun with my sextant, and my chart became a mess of intersecting position lines, each a bit closer. By the time the sun reached its azimuth we were very close, and conditions were perfect for a landing.

At 1300 hours I climbed our forty-five-foot mast and scanned the horizon. The sea was flat and calm, the horizon sharp but empty. At 1400, with (supposedly) only six miles to go, I climbed again. There! Just near the edge of the world a vague splash of white showed for a moment and I couldn't believe my luck.

The breakers of Kingman Reef were in sight! At deck level, the rest of the crew jumped up and ran to the rail, but nothing could be seen. For the next hour they strained for their first glimpse. Finally, with only two miles to go, George let out a whoop of delight. The rest happened fast. One moment a flat sea, the next a long line of small breakers off our beam and the sea changed from deep blue to aguamarine. Coral heads seemed to rush up to meet us. As we crossed the sunken reef, they were plainly visible even though the depth meter recorded seventy-five feet.

Portable KH5/K first appeared as a heap of brilliant vellow-white sand, sterile and completely devoid of vegetation. The ridge of fine coral rubble and upturned coral boulders was the result of thousands, maybe millions, of years of the sea crashing against the outer barrier reef and washing the broken bits of coral and dead shells into a pile. Excitement ran high as we toured the area in the lee of the cay, taking soundings for anchoring.

It was then that we met the first evidence of Kingman's wildness. Although the depth recorder showed a steady bottom, it was over two hundred feet down! And it was all the same, right up to the perpendicular cliff of reef. At a quarter mile off, I said a silent prayer and lowered the anchor down into the blue, paying out every inch of warp, shaking my head as it slithered over the bow rollers and disappeared from sight.

The cay seemed to grow smaller instead of bigger as we approached in our tenfoot aluminum dingy. Soon it could be seen that its side was steep and not the long gentle slope we had first seen. Kingman was not smooth sand but an im-



Land ho! The good ship Banyandah makes for a landfall on Palmyra.

mense pile of six-inch-wide and oranges of twilight are clam shells bleached white short-lived. Soon it became by the intense tropical sun. impossible, even danger-By crawling on all fours we ous, to carry on in the halfreached the summit, and light, and reluctantly we my heart sank even further returned to Banvandah. when I realized that this for-Once "home." Judith saken pile of shells went prepared a celebration landfall and birthday dinhardly six feet across at the top before tumbling down ner, for we just happened to again into the sea. land on her birthday, April 15th. A special dining table We walked the full was set up in the cockpit and all our "at anchor" crockery was laid out. That

euphoria. At dawn the next morning, the boat came alive as we began the back-breaking job of hauling equipment ashore. Each item was unloaded into one of three piles: power, tent, or antenna. By mid-morning the bulk of it was there, and Bill and George started assembling the beams while I lugged generator supplies to the top of the ridge and established the power plant. For a while, Jason and Jerome ran little errands, but boredom set in and they disappeared down the cay, running from one George's only comment was pile of flotsam to another. that he didn't mind getting beachcombing the most unhis feet wet as long as he touched beach in the world. stayed on the air. And so

They returned dragging a large pink fishing float and a long barnacle-encrusted length of bamboo. Thirty minutes later Old Glory was raised, fluttering proudly from its bamboo

night we rode a wave of



The base of operations on Palmyra was the green building at the center of this idyllic scene.

staff supported at the surf line by a pile of dead coral boulders. Little did we know that storms were to snap that staff like a match stick three times before we

Noon was approaching, and the day was becoming alarmingly hot and airless. Worst of all, our ankles started to swell and turn black and blue from numerous painful jabs from the saucer-shaped shells. We cautioned each other about heat exhaustion, but DX fever was growing inside of us. The tribander with the 40m add-on was put right out in the low-tide area of the reef. The other tower held both a tribander and the six-meter beam. Raising it was a hellish job, and several moments of neardisaster passed before the guys were finally secured. The rest went much like any Field Day back home. The two stations were set up, coax and power connections were made, and the beams were checked for swr. Everthing looked fine; Kingman was ready.

At 0057Z April 17. George made the first contact using the callsign ADØS/KH5/K. A huge grin spread across his face as he spoke on 15 meters with his life-long friend Mike AFØT, back in Bremer, Minnesota. Mike surely deserved that first contact. He was an unseen member of our team whose cheerful encouragement and traffic patches eased the loneliness of the thousands of miles.

After Mike it was first come, first served. Immediately the pileup swelled into a gigantic opening day beast, and George's eyes bulged with the onslaught of decibels. The last Kingman group had not lasted long, and no one was going to miss this chance. George lit a fresh cigarette, let out a deep sigh, and called, "QRZ, Kingman Reef calling."

We had never planned our on-shore operation. In the first place, plans and schedules seldom work out when you are at a really rare and hard-to-get place. All we knew was that George was to be the king DXer. It was obvious; Bill had never beat his way through a pileup before and had come along to help set up. And although 1 had been on several really big DXpeditions, I had always been too busy running supplies, maintaining equipment, and minding the boat to do much operating.

Undoubtedly George was a novice, the new boy, the country operator, but he had a desire so indominable that I knew nothing would stop himand nothing did. After those first few moments of hesita-

length of the cay-all seventy-five yards of it. Decomposed bits of wire and the remains of a vertical's base marked the spot of the last DXpedition. probably Kingman's last human visitors. On the northwest end, nature had scalloped out a hollow with a flat area about ten feet square, backed by a nearvertical wall of shells and large coral rock. It looked tailor-made for the smaller of our two tents. Its only threat was the water, which lay only two feet away. Was this high or low tide? A quick look at the debris line indicated that it was nearly high. I mentioned that the hollow might be swept by swells if the sea got nasty.

Tropical night comes quickly, and the fiery reds 18 73 Magazine • May, 1982

the smaller tent was set up

there—a move which later

proved to be a key to our

success.

Hustler Tribander 3-TBA

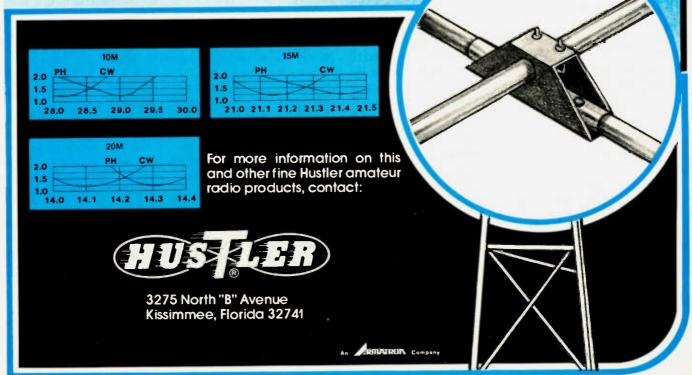
The Rugged, Reliable 10, 15, and 20-Meter Yagi You've Been Waiting for Is Now Available.

his exciting new tribander sets the pace for dependable performance with its two in one trap design — and the solid construction you've come to expect from Hustler. In fact, its durable design is partially based on concepts used in the time-tested and world-renowned Hustler 4-Band Trap Vertical.

The 3-TBA is the smallest full-featured tribander available today. It offers excellent front to back ratio and SWR at resonance. Plus, it is engineered to provide the widest possible bandwidths with superior power handling capacity.

A special heavy-duty saddle prevents mechanical distortion. Although light enough to ship UPS, and enable use of smaller, less expensive rotors, the 3-TBA can manage windloads up to 100 MPH! Its turning radius is only 14 feet.

All in all, you can't surpass the Hustler 3-TBA for top triband quality: Hustler still the standard of performance.





Amid Palmyra's lush tropical vegetation, a tribander takes shape.



The operating position at AD05/KH5 with George and Bill hard at it.

tion, he sat in his chair making contact after contact nonstop, giving a new country to over three thousand stations before finally collapsing on the floor of the tent, ending forty-eight grueling hours without sleep. He awoke three hours later when I came ashore with fresh coffee, a hot meal, and a new supply of gasoline. A couple of hoarse comments passed between us, and after a sip of coffee and a new smoke, it was "CQ hello CQ," and he was back on the air, his breakfast untouched and growing cold beside the rig.

Yes, Kingman was a tough one. Tougher than Mellish or Spratly, and much harder than Palmyra or Tokelau. Not only was our foothold precarious, but the weather was always unpredictable, changing from sunshine and twentymph trade winds to storms which hit quickly after building for thousands of miles of open ocean.

The most frightening of these storms struck our first night ashore. The day had been quiet, but as the sun set, a breeze sprang up from the clear night sky. At first it was a cooling relief, but soon it began to build in jumps with gusts of thirty-five knots. As it increased, so did the tide until just at high water the horizon darkened with the advance of

brooding black thunderheads and the real storm began. The wind howled past gale force and the sea went crazy. Huge waves crashed over the barrier reef and pounded against our puny coral rock barricade. Salt-laden spume flew against the tent sides and was driven through by the torrent of rain. The inside of the tent was a horror scene. Gear was drenched and pools of water formed at our feet. At the storm's fullest fury, we were forced to bodily support the tent. and the harsh lighting showed our strain and fright as each man expected to be catapulted into the nearby lagoon by the next blast or breaker. Fortunately, the storm passed at dawn, and I hurriedly brought the larger tent ashore. Guy lines were doubled or tripled. Coral boulders were placed inside along the tent's periphery with an equal number around the outside to hold the tent in place.

Band conditions were fantastic with the big three always open to somewhere. The Ten-Tec Omni-C transceivers performed well, with such powerful barefoot signals that they controlled the pileups with ease. But that is not to say that we didn't have equipment problems. Bill had forgotten his earphones, and mine were so uncom-

fortable and tinny that we were forced to go without. George's Autek filter shorted out during the first night's storm, as did his new DenTron linear. He straightened out the Autek by changing a couple of the ICs, but the DenTron never even got looked at.

The biggest problem was the wash-over between the two stations. At first we thought it was insufficient grounding and ran extra wires into the sea. Then we blamed the broadness of the tribanders, but in the end we accepted it as a shortcoming in the transceivers. Most of the time it wasn't a problem, since George had priority with his skill at pulling callsigns out. At the worst times, it was terribly frustrating for Bill and me as we'd wait and then yell, "Go now! He's not transmitting!"

Considering that this was Kingman and one of the most difficult DX locations in the world, everything went amazingly well. All bands were covered except 160 meters, which was absolutely dead. Once again it was proven to me that the time used to search out the twenty-seven 80-meter and the ten 6-meter contacts would have been far better used to give many other stations the new country on the higher bands. More time was lost with inconsiderate operators who grabbed two, three, and even four contacts on the same band and mode, stealing the contact from hundreds of others. Why can't all DX operators learn that expedition time is precious? Asking for QSL information and forced chit-chat during a pileup only breaks the stride of the operator. They could have listened a while for QSL and band-change information.

We also had the usual number of weirdos fanning their egos by whistling, mooing, and breathing heavily into the mike. Plus we had one particular crazy who obscenely attacked Bill and then George. It saddened and embarrassed us to hear such crude talk, and, as it happened, both my wife and children were listening, too!

On the brighter side, US operators proved the easiest to work as long as we worked each district fairly. JAs and European operators were frantic and sometimes unruly, while the South Americans politely got their share. And lastly, my cobbers from down under were still the same: callsign, name, signal report, and 73, all at a two-a-minute rate.

A total of 12,176 QSOs were logged. The last one went into the book at 1457Z April 22, five days and four-

Generals Get HF SSTV

The FCC has amended its rules to alamended its

Robot celebrates FCC ruling on use of SSTV on General Class Phone Bands

\$100 CASH REBATE

ON ROBOT 400 SSTV SCAN CONVERTER

\$100 CASH REBATE

ON ROBOT 800 SUPER TERMINAL

\$250 CASH REBATE

WHEN THE 400 AND 800 ARE PURCHASED TOGETHER.

With the new FCC ruling approving SSTV on the General Class Phone Bands, and with our \$100 rebate, now is the perfect time to add slow scan TV to your station. Purchase a Robot 400 or 800 from your Robot dealer and receive a check from the Robot factory for \$100.

If you buy both the 400 and 800 together, you get an extra \$50, or a total rebate of \$250. This offer is good through May 31, 1982.



Simple to operate, easy to add to your station. All connections to your transceiver are

List price \$795 connect.
Less rebate 100 No modi required

transceiver are with ready made connecting cables. No modifications required.

See your Robot dealer for complete information on this money saving offer and for a free demonstration.



ROBOT RESEARCH, INC.

7591 Convoy Court San Diego, CA 92111 (714) 279-9430



ROBOT MODEL 800 SUPER TERMINAL

For Baudot/ASCII, Morse and SSTV graphics: The Robot 800's built-in demodulator

List price \$895 Less rebate 100

-54

equals or exceeds
the performance of
those found only in
expensive stand-alone
terminal units.

*Model 400 required to receive SSTV.

teen hours after we began. Not surprisingly, it was between George and Mike AFØT, with a "job well done" message from Minnesota. It had been a job well done, for George had logged 66% of the total contacts. His beam heading had never moved, and a whopping 80% of his contacts were with North Americans. The total breakdown per area was: North America — 74%, JA — 15%, VK/ZL-4%, and the rest of the world - 7%

We shut down in the wee hours of Wednesday morning, extremely happy and proud of our combined efforts. We sat at the door of the tent and watched the dawn break over the stark beauty of Kingman-we felt an immense bond of comradeship. We planned to spend one day breaking camp and repacking the boat, and sail the following day for Palmyra. That would allow us enough time to be established at Palmyra for the weekend.

And that's just what we did. After the last box came aboard at midday, George and Bill collapsed. They woke briefly for dinner and then hit the sack once more to sleep the night through. Early pre-dawn Thursday morning, the hundreds of pounds of anchor and chain slowly rose from the ocean's depths, needing three hours of coaxing by the ship's anchor winch. By first light we were under sail and heading for Palmyra, forty-five miles away.

That sail was terrible, and seas knocked us about, but by twilight we were in. We located the airstrip and the crashed plane from a previous ill-fated expedition. We moored right alongside the sea-plane ramp and stepped directly on shore. It was a great DX spot and we would have really appreciated it had it been our first or only stop. But it wasn't, and we were simply DXed



The S.Y. Banyandah in search of new adventures.

out, spent, and a little homesick, with a two-week voyage separating us from family and friends. Furthermore, we didn't expect much of a demand since the previous visitor had logged big thousands of contacts. For us, there was simply no challenge at Palmyra; it appeared nothing more than a deserted holiday camp—quite a comedown after the herculean task of activating Kingman.

Setting up camp the next morning was a breeze. We merely walked along the ramp with our gear, boat to shack—the old bunk house for flying boat service personnel. We ran our power supply straight into the building's fused junction box and had lighting at the flick of a switch. An old refrigerator also came to life and soon we even had cold beer. Ah! What a life! A gorgeous view out onto a peaceful lagoon ringed by islands alive with swaying palm trees and a DX station ready to tackle any pileup. Unfortunately, our mood, the mosquitos, and the rats which infested our shack all combined to sour the dream.

George and Bill were on the air by 2116Z that same morning—after a mere four hours to set up. The pileups were there, all right, but not the kind that shoot adrenaline into your veins as you fight to keep them under control. They died out so quickly that we even shut down for dinner.

During the Palmyra mornings, we all relaxed, fished, or explored the islands. In the afternoons and evenings, George and Bill worked DX while Judith and I prepared the boat for the fourteen-hundred-mile voyage to Pago Pago.

Propagation worsened while the longing for home grew stronger; finally, we closed the station after making the last contact at 0341Z April 29. The total number of contacts logged was 5,320. The breakdown per area was almost identical to that for Kingman.

The rest of the adventure was sort of mundane; a celebration dinner that night, a slow and careful packing up of the boat the next day followed by a refreshing final shower from one of the numerous rainwater storage tanks, and then a long sail halfway across the Pacific to American Samoa. For eleven days, the horizon remained empty. No ships, no aircraft, nothing but a fifteen-milediameter visible circle of sea. Finally, at 0930 hours on the twelfth day, from Palmyra and the thirtyfourth since leaving Hawaii, the 2,141-foot peak of Matafao on American Samoa pierced the skyline and the great adventure began its last act.

We rounded the island's eastern tip just after lunch and sailed along its southern shore, feasting our eyes on the greens and yellows while savoring the aroma of land. It was a quiet, easy sailing day and George stood in the companionway describing the lush jungle, quaint villages, and dilapidated buses to Gwen, his wife, who was on the patch.

We entered Pago Pago harbor marveling at the beauty of the gorge and holding our noses from the smell of the fish factory. The anchor went down, the authorities were notified, and the vessel was cleared. That night the final rites for this unique experience were held at a nearby restaurant where we stuffed ourselves on steak and salads. Two days later, George and Bill were gone, and the 1981 Kingman/Palmyra DXpedition became a memory.

The expedition cost \$10,000 not including airfares, hotel bills, and miscellaneous shore expenses. Of that, \$4,740 is still owed to the boat. Most of that will probably have to be written off since our efforts at obtaining postoperation sponsorship died in a flurry of kind words. To date, with nine thousand cards received, little will be left after postage. In fact, we had great plans for a beautiful and dramatic fullcolor QSL card, a fitting tribute to the achievement, but even this had to be replaced with a two-color card as there just wasn't any money for it.

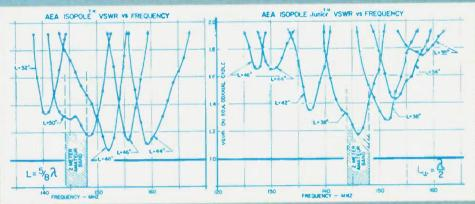
Nevertheless, it was a true chunk of adventure; it is a memory of achievement, comradeship, and beauty to hold the rest of our lives. And as George recently said, "I don't know when or how, but I'm going to do Kingman again!"

Written on board the S.Y. Banyandah, Wallis Island, South Pacific, 1981. ■

MORE PERFORMANCE FOR YOUR DOLLAR! COMPETITORS KNOW ABOUT THE

The IsoPole antenna is building a strong reputation for quality in design and superior performance. Innovative IsoPole conical sleeve decouplers (pat. pend.) offer many new design advantages.

All IsoPole antennas yield the maximum gain attainable for their respective lengths and a zero degree angle of radiation. Exceptional decoupling results in simple tuning and a significant reduction in TVI potential. Cones offer greater efficiency over obsolete radials which radiate in the horizontal plane and present an unsightly bird's roost with an inevitable "fallout zone" below. The IsoPoles have the broadest frequency coverage of any comparable VHF base station antenna. This means no loss of power output from one end of the band to the other when used with SWR protected solid state transceivers.



Outstanding mechanical design makes the IsoPole the only logical choice for a VHF base station antenna. A standard Amphenol 50 Ohm SO-239 connector is recessed within the base sleeve (fully weather protected) With the IsoPole, you will not experience aggravating deviation in SWR with changes in weather. The impedance matching network is weather sealed and designed for maximum legal power. All IsoPole antennas are D.C. grounded. The insulating material offers superb strength and dielectric properties, plus excellent long-term ultra-violet resistance. All mounting hardware is stainless steel. The decoupling cones and radiating elements are made of corrosion resistant aluminum alloys. The aerodynamic cones are the only appreciable wind load and are attached directly to the support (a standard TV mast which is not supplied)

IsoPole antennas have also become the new standard for repeater applications. They all offer low angle of radiation, low maintenance, easy installation, and low cost with gain comparable to units costing several times as much. Some repeater installations have even eliminated the expense of a duplexer by using two IsoPole antennas separated vertically by about twenty feet. This is possible because of the superior decoupling offered by the IsoPole antennas.

The IsoPole antenna is now available in a 440 MHz version which is fully assembled and tuned.

Our competitors have reacted to the IsoPole, maybe you should too! Order your IsoPole or IsoPole Jr. today from your favorite Amateur Radio Distributor.

Brings you the Breakthrough!

PRICES AND SPECIFICATIONS SUBJECT TO CHANGE WITHOUT NOTICE OR OBLIGATION.



ISOPOLE 440

ISOPOLE 14417 ISOPOLE 220JR MAST NOT SUPPLIED

73 Magazine • May, 1982 23

ISOPOLE 144

ISOPOLE 220

MAST NOT

SUPPLIED

ICOM Presents the Minicom IC-25A

Imagine..25 watts/5 memories/2 scanner systems in a 2"H x 5½"W x 7"D 2 meter transceiver!

A very small package with a 25 watt punch, the IC-25A is a full featured FM transceiver for the space conscientious operator. Nearly the same size as an automotive AM radio, the IC-25A will fit in places usually considered impossible for a one piece 2 meter transceiver. The IC-25A is no lightweight when it comes to features:

• 5 memories. Store your favorite frequencies.

• Priority channel. Monitor your most important frequency.

• 25 watts high/1 watt battery saving low power.

• Touchtone™ mic standard..no extra cost...to work your favorite autopatch repeater.

• Full band scan/programmable scan (set your own limits)/memory scan...all with automatic resume after preset delay or carrier drop.

2 VFO's with data transfer standard.

• 2 tuning rates 5KHz (A VFO) or 15 KHz (B VFO).

• Nor/Rev switch for instant monitoring of repeater inputs.

• Memory back up power supply option holds memory when attached.

(Clip this actual photo out and try it in your car.)

5½ inches wide

S-1-3-5-9-20 608

FULL-S SIMP NOR

PROG-S DUP REV

1 / VOL SOL

S/S

144MHE (MIL-E5A

2112-116th Avenue NE, Bellevue, WA 98004

All stated specificatins are approximate and subject to change without notice or obligation. All ICOM rad os significantly exceed FOC regulations, limiting spurious, em

3331 Towerwood Drive, Suite 307, Dallas, TX 75234

Hut, 2,3,4...





Top-Notch for Top Band

- super antennas for 160

he 160-meter band. which is in the process of being rediscovered as manufacturers have added the top band to transceivers, poses a special challenge with respect to antenna performance. One of the fascinations of 160 is that it remains the band for which readily-available commercial antennas are not the answer. The situation is further complicated by the fact that an effective 160-meter transmitting antenna is not always a good receiving antenna. Hence, it is often desirable to use a separate receiving antenna. This article describes a specific 160-meter antenna installation with emphasis on the system aspects, as opposed to antenna and circuit design and construction details.

Transmitting Antenna and Ground

The general objective was to provide an antenna installation for all HF bands with good performance on 160 meters, preferably without a tower, which for a number of reasons is not well suited to my property and house configuration. The property available for the installation provides a straight shot of about 120 feet down a narrow open area surrounded by trees about 50 feet high. Ground conductivity is good in the general area and in the specific location.

Because of its flexibility for allband, all-frequency operation (with a transmatch), and because of its suitability to the property configuration, a quarterwave (at 160 meters), end-fed, inverted-L was chosen as the primary antenna. The shack end is supported by a guying halyard on a 15-foot steel TV-type antenna mast secured to a vent pipe on the roof of the house. Stainless-steel hose clamps are used to secure the mast to the vent pipe. See Fig. 1. The halyard is tied to a TV antenna mount that happened to be conveniently in line with the vent pipe.

The center of the flat-top is supported by a line stretched across the top of two trees on either side of the antenna run. The far end is supported at a height of about 55 feet with a line over a third tree. The lines are supported high in the trees and their ends are tied around the trunks of the trees at a convenient height

a few feet above the ground. No pulleys, weights, or springs are used. The tree limbs themselves act as the flexible elements that give in the wind

The antenna wire is connected to a transmatch about two feet from a ground-floor window, passes through an antenna insulating panel, rises nearly vertical for about 40 feet, and runs out about 95 feet with the flat-top at an average height of about 50 feet.

A note about antenna halyards: Nylon line is excellent but expensive; polypropylene line is much less expensive but deteriorates quickly in the sunlight; with limited experience of only several months, parachute cord (available at surplus

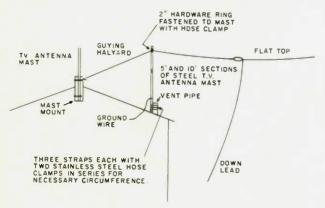


Fig. 1. House-end antenna support. Tension is taken by a halyard tied to a TV antenna mast mount rather than by the bending strength of the inverted-L support mast. Side guys would be a desirable improvement.

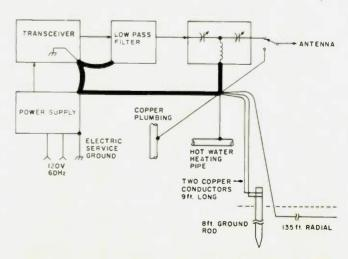


Fig. 2. System ground arrangement.

stores) appears to provide a good, inexpensive solution.

Ground

A quarter-wave antenna requires a low-resistance ground to be an efficient radiator. The station equipment must be properly grounded to keep rf off the equipment chassis and to prevent rf feedback. The grounding arrangement that met these requirements is shown in Fig. 2. The heavy straps shown are all 3/8" braid.

It is common practice to increase radiating efficiency (reduce ground losses) of electrically short antennas by laving quarter-wave conductors out in all directions from the base of the antenna either on or below the ground-the more radials the better. Since in this installation the base of the endfed inverted-L is terminated at the house and because of the narrow width of the lot, even a small number of radials cannot be accommodated. I settled for one 135-foot radial connected to the common ground point inside the window, dropping directly from the window to the ground below and running approximately under and approximately parallel to the horizontal portion of the antenna. The single radial is buried a few inches under the ground to get it out of harm's way.

It did not take long to determine that this antenna and ground combination was a good radiator. However, it left much to be desired as a receiving antenna. Consistently, I was being copied by stations that I could not pull out of the noise. Consistently, the other stations were copying stations that I could not copy. My station was "receiving limited."

Receiving Antenna and Preamplifier

In searching for a better

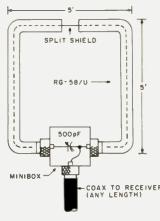


Fig. 3. Loop receiving antenna.

receiving antenna, I came across the 5-foot, singleturn, shielded loop in The ARRL Antenna Handbook (see Fig. 3). Much to my surprise and delight, this little loop mounted two feet above the ground and working into a preamplifier proved to be a simple, convenient antenna with superior performance. The loop was made of RG-58/U coax mounted on a 61/2-foot wooden dowel mast with light wood cross pieces. The mast was mounted on a TV antenna rotor which was in turn mounted on a 2-footsquare plywood base. RG-58/U was also used for the feedline. With the recent reopening of 160, it would be better to construct the loop and feed using lowercapacitance RG-59/U foam cable. This would provide increased performance across the band.

The signal level produced by the loop antenna is quite low but easily can be boosted to an acceptable level with a simple transistor preamplifier. Because the preamp I used was home-built and because there are some associated system ramifications, a description of the circuit is included here (Fig. 4).

This simple preamp was not designed, but rather built from the simplest FET circuit I could find out of

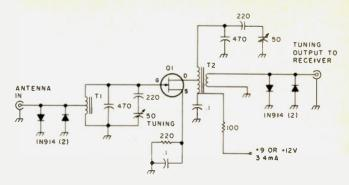


Fig. 4. 160-meter preamplifier. Q1—FET, Radio Shack 276-2036; T1—Amidon T50-2 toroid core, approximately 50 turns (core full), tapped at 6 turns; T2 is the same as T1 except that it is tapped at the center and has a 6-turn link over the ground end.

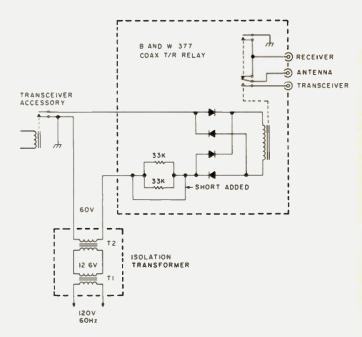


Fig. 5. T-R relay details. T1—Radio Shack 273-1505, 120:12.6 V, 1.2 A; T2—Radio Shack 273-1386, 120:25.2 V, 0.3 A.

available parts. The input and output tuned circuits were arranged to cover 1800 to 1850 kHz. It could undoubtedly be improved. possibly by broad-banding. to eliminate the need for tuning. It provides a gain approaching 20 dB, but in my "brassboard" model is uncomfortably close to oscillation. It performed well enough on the first try that no effort was put into improving it. It would have to be modified to cover more than the 1800-to-1850-kHz portion of the band.

Since this article was first written, the 160-meter band has been opened to 1900

kHz and the loop performance has been improved by replacing the preamp in Fig. 4 with an untuned broadband preamp at the base of and connected directly to the loop:

Note the protective diodes in both the input and output of the preamp. The input is wide open on transmit and there is a danger of transmitting into the output, hence the diode protection on both ends. With 100 Watts into the inverted-L and with the loop antenna about 10 feet from the downlead, a peak audio-frequency signal of 6 volts is developed across the

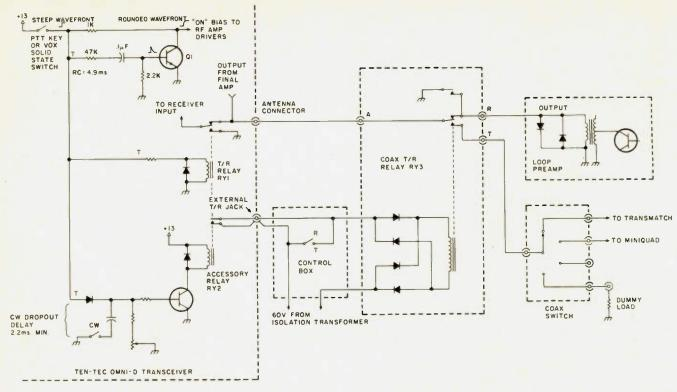


Fig. 6. System functional schematic.

220-Ohm source resistor. This results in a peak current of about 27 mA, equivalent to a peak transistor dissipation of approximately 230 mW. Although not a rigorous analysis, the FET dissipation appears to be well below the 300-mW rating. At a distance of 150 feet, the voltage across the resistor is only a fraction of a volt. In the system arrangement described in a later section, the T-R switching transient into the preamp output causes a 2-volt peak about 8 ms long across the source resistor.

Tuning the loop is simplified because it can be adjusted at ground level. Tuning was accomplished with the length of feedline to be used in operation and with the loop and preamp connected to the receiver. Subsequent experimentation indicated that the loop tuning was affected somewhat by the length of the feedline. A grid-dip meter was used as a signal source. Receiver S-meter readings were observed for incremental adjustments of the loop tuning capacitor until a maximum meter reading was obtained. A 430-pF capacitor was required to tune the 5-foot square of RG-58/U to 1815 kHz.

T-R Relay and Isolation **Transformer**

Since some surprises were encountered in obtaining satisfactory performance of the T-R relay and associated isolation transformer, these components will be described in some detail. See Fig. 5

The B & W coaxial T-R relay is rated at 50 to 120 V. 60 kHz. It turned out to be a 28-volt dc relay with series dropping resistors and fullwave rectifying diodes as shown. Since in the system being described the relay was expected to be energized for long periods during operation on other than the 160-meter band, it was considered desirable to operate the relay at the low end of its current rating. The relay would not pull in on 50 volts until the dropping resistors were shorted. With the resistors shorted, the relay operated satisfactorily on 60 volts.

Isolation of the electric service ground is required because one of the transceiver T-R relay contacts is grounded to the chassis. Using two heater transformers back-to-back was less expensive than the purchase of an available, standardsize isolation transformer and provided a convenient means of reducing the voltage to half the line voltage. The original transformer used for T1 was a 300-mA size: it ran far too hot. It was determined that although rated for 15-Watt output, it was drawing 7.2 VA at no load (disconnected from T2). In operation with the relay-coil load on continuously, T2 runs cool and T1 runs at about 110° F (40°. above ambient); surprising, but not unacceptable.

System Integration

A functional schematic diagram of the overall antenna system is shown in Fig. 6. The relays are shown in the "R", or "receive," position. The control box located conveniently on the operating desk contains a miniature switch allowing the coax T-R relay to be actuated with the transceiver in receive. In this way, the receiver can be instantaneously switched back and forth between the two antennas for comparison. On other than the 160-meter band, the T-R switch is kept in the "T", or transmit, position and the "transmitting" antenna is used for both transmit and receive.

When the transmitter is keyed, or the PTT or VOX switch is actuated, a 13-volt transmit control voltage (T-voltage) actuates RY1 and RY2. RY1 grounds the receiver input and leaves the final amplifier output connected to the antenna connector. RY2 actuates RY3, which in turn grounds the output of the loop preamp and connects the transceiver to the transmatch. Note that the coil circuit of RY3 is grounded only at the external T-R iack.

At the same time the T voltage is applied to RY1 and RY2, it is applied to the transmitter rf amplifier bias bus through a solid-state delay switch, Q1. The resis-

HEATH AND HAMS...

"PERFECT **PARTNERS**"



Who builds the pest Amateur Radio gear around? You dc! Thousands cf Hams attest to the reliable performance, specifications and longterm dependability of Heathkit Amateur equipment. Not to mention the thrill of airing a rig that you've built with your own hancs. The more than 200 Hams at Heath invite you to join the fun.

For over three decades, our unique "We won't let you fail" philosophy has created a strong partnership between Hams and Heath, the world's leading electronic kit manufacturer. Heath is committed to designing equipment and accessories of the highest quality that will withstand the test of performance - QSO after QSO.

Amateur Radio is an exciting, worthwhile hobby. Starting and pursuing it with Heathkit equipment is the best way to go. Our complete line can provide everything you need, from a basic Code Practice Oscillator and self-study License Courses all the way to a sophisticated station of operation with remote capability. Pacesetter Amateur Radio enthusiasts are even using Heath/Zenith computers to design antennas, plot beam headings, track OSCAR and transmit RTTY. Heath and Hams, once again, are "perfect partners" in a new adventure.

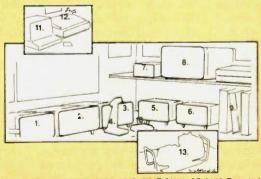
See the complete Amateur Radio line in our latest catalog or visit your nearby Heathkit Electronic Center

Where Heathkit products are displayed, sold and serviced. See your telephone directory white pages for the store near you.

'Heath Company and Veritechnology Electionics Corporation are wholly-owned subsidiaries of Zenith Radio Corporation. The Heathkit Electronic Centers are operated by Veritechnology Electronics Corporation.

Heathkit

There's more for the Ham at Heath



A HEATHKIT :TOP-OF-THE-LINE: STATION: 1. SB-644A Remote VFO 2. SB-104A HF Transceiver 3. SB-604/PS-1144 SSB Speaker and Power Supply 3. HDP-242 VOX/PTT Cardiold Desk Mike 5. SB-634 Five-Function Station Console 5. SB-614 CRT Station Monitor 7. HM-2140 Dual HF Wattmeter 8. SB-221 2kW Linear Amplifier 9 Guaranteed Self-study Courses for Novice. General and Advanced Class Licensing 10. SA-5010 //Matic Memory Keyer 11. H-89 All-In-One Computer Terminal 12. H-25 High-Speed Dot Matrix Line Printer 13. Gu-1820 emergency/remote Portable Power System

tor and capacitor in series with the base of Q1 applies a decaying pulse to the base until the capacitor is charged, after which the base voltage returns to zero.

When the positive pulse is applied to the base, Q1 conducts and shorts out the T-voltage on the bias bus. As the pulse decays, the base returns to zero voltage, thus applying the turnon bias to the final amplifier drivers. This decay softens the keying on CW.

One set of contacts on RY3 grounds the output of the loop preamp on transmit. Since RY3 is in series with RY2, the transmit delay pulse will be completed and the transmitter will be turned on before the amplifier can be grounded. An oscilloscope across the preamp FET source resistor shows a rounded-front switching transient with a fast fall time. This transient is following the transmitter soft keying characteristic followed by a sharp cut-off as the RY3 contacts ground the preamp output. As explained previously, the back-to-back diodes are shunted across the preamp output to suppress this switching transient to a level that will not damage the FET

CW operation requires further consideration of system functions. RY1 and RY2 are fast-acting relays that can follow high-speed keying. RY2, however, has an adjustable drop-out delay feature to allow proper relay sequencing of external equipment being controlled. The drop-out can be adjusted to keep RY3 actuated during CW keying. In this mode, RY3 will have no effect on keying. The transceiver also can be operated QSK in which mode RY3 can be kept actuated (by the switch in the control box) to use the same antenna for receiving and transmitting. QSK operation

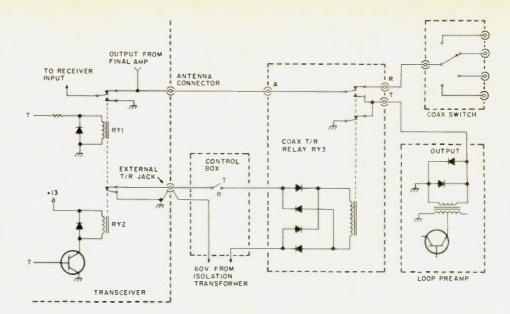


Fig. 7. Fail-safe control circuit.

with a separate receiving antenna will be limited in keying speed.

RY3 is not intended as a high-speed keying relay. The 8-ms system keying delay, the 2.2-ms minimum RY2 drop-out delay, and the drop-out time of RY3 will limit keying speed to less than 13 wpm (estimated). This feature has not been tested. The system can, of course, accommodate high-speed semi-break-in operation.

The control circuit shown in Fig. 6 has the weakness of not being failsafe. That is, if the voltage to RY3 fails, the transceiver will transmit directly into the output of the loop preamp. To make the circuit fail-safe would require transceiver T-R contacts to be normally-closed. A failsafe control circuit is shown in Fig. 7. The switch in the control box is connected in series with RY3. The grounding contacts in RY3 should be connected to the T contacts instead of the R contacts as they are in Fig. 6. The relay terminals marked R and T on the relay case are interchanged from the circuit in Fig. 6.

Performance

I have had the opportunity to compare a full-length


160-meter sloping dipole (by extending about 2/3 of it into an adjacent unused property) to the inverted-L and the loop/preamp. The loop was tried in several locations around the yard with the bottom of the square always two feet above the base, including a ground-level, reinforcedconcrete slab and a reinforced-concrete slab porch ten feet above the ground. No difference in performance could be detected at any of the locations except possibly some interaction from the inverted-L when the loop was a few feet from the downlead.

At any given time, different signals would be stronger from any one of the three antennas. The dipole seemed to favor signals from closer stations out to about 250 miles. More distant stations, particularly around 800 miles out, were favored by the inverted-L. The loop preamp. however, delivered stronger signals from more stations more of the time at all distances. Numerous weaker stations were increased to a solid-copy level when smothered in noise on the other two antennas.

The station location is in the high field of broadcast stations about one mile away on 1500 and 1540 kHz resulting in a host of spurious heterodyne and splatter signals. The loop appears to be less susceptible to this interference than either of the other two antennas. In some cases, the loop brought a signal right out of a heterodyne or splatter on either of the other two antennas.

The loop, however is particularly susceptible to TV receiver horizontal-sweep harmonics, a real disadvantage. In one respect, the loop did not perform as expected. It did not exhibit deep nulls in the plane of the loop. Also, nulls on all ground-wave signals and noise were always in the same direction, possibly because of distortion due to the close inverted-L and two houses.

The end result is a station with convenient operation of a separate receiving antenna and a 160-meter antenna system that is better balanced between transmit and receive performance. More stations are at a comfortable copy level, and more stations can be pulled out of the noise and made readable. The improvement is not worth-shaking, but a 6- to 10-db improvement in receiving capability has been achieved.



Future Technology Today





CW is both communication and art. Sharpen your "fist" with Daiwa precision!

DK210—L.E.D. Speedmeter: Reads speed to 50 WPM • lambic operation with squeeze key • Automatic, semi automatic, or tune modes • Dot-dash memory • Solid state keying • Welght Control: Adjusts dol-dash space ratio • Dimensions: 150W x 62H x 150D m/m • Rugged, all metal cabinet

DK200—Same as DK210 without L.E.D. speed-meter

CNA2002 Automatic Antenna Tuner



State-of-the-art automatic antenna matching in under 45 seconds.

CNA2002—Frequency range: Amateur bands 3.5 - 30MHz. including new WARC bands ● Power Rating: SSB-2.5 kW PEP, CW-1 kW (50% duty), AM-500 watts, SSTV, RTTY-500 watts (10 minutes) ● Dummy Load: 50 watts continuous (100 watts/1 minute) installed ● Two antenna outputs for unbalanced lines ● DImensions: 225W x 90H x 275D m/m

AF606K/AF406K All Mode Active Filters



Luxurious selectivity at an affordable price!

AF606K—Innovative PLL Tone Decoder circuitry locks onto the CW signal and reproduces it with incredible clarity ● Variable Notch Frequency: 300-3000Hz ● CW Pass Band: 140Hz., 110Hz., & 80Hz ● Lowpass and Highpass filtering for excellent SSB reception ● Built-in speaker ● Dimensions: 150W x 62H x 150D m/m

AK406K—Same as AF606K without PLL Tone Decoder ● CW Pass Band: 170Hz., 140Hz., 110Hz., 80Hz

CNW518/CNW418 Manual Antenna Tuners



Maximize station performance with high quality Daiwa tuners.

CNW518—Frequency range: Amateur bands 3.5 - 30 MHz. Including new WARC bands ● Power Rating: SSB-2.5 kW PEP, CW-1 kW (50% duty) ● Two antenna outputs for unbalanced lines ● Dimensions: 225W x 90H x 275D m/m

CNW418 (not shown)—Same specifications as CNW518 except: Power Rating: SSB-500 watts PEP, CW-200 watts ● Dimensions: 225W x 90H x 245D m/m

COMMUNICATIONS 858 E. Congress Park Dr., Centerville, Ohio 45449, Phone: 1-513-434-0031 Exclusive U.S. Agents for these DAIWA products. Dealer inquiry invited.

WRITE OR CALL FOR MORE INFORMATION AND THE LOCATION OF YOUR NEAREST AUTHORIZED DEALER

LA2030 2 Meter Power Amplifier



Be Heard! Give your hand-held the boost it needs!

LA2030—Selectable power output: Low (15 watts) or High (30 watts) (all models) ● Power Input: 150mW - 300 mW (LA2030A), 300mW - 600mW (LA2030B), 1.5 - 2.5 watts (LA2030C), Choose the model that's right for you ● Fast acting protection circuitry ● RF level indicator ● BNC input, SO-239 output ● Compact size: 90W x 42H x 121D m/m

CN520/CN540/CN550 Cross Needle Meters



Daiwa cross-needle convenience in a compact case! Get SWR and Power readings in a single glance.

CN520—Frequency: 1.8 - 60 MHz • Power rating; 2 kW max. • Sensitivity: 40 watts minimum • Accuracy: ±10% at full scale • Dimensions: 72W x 72H x 95D m/m

CN540—Frequency: 50 - 150 MHz. • Power rating: 200 watts max. • Sensitivity: 4 watts minimum • Accuracy: Same as CN520 • Dimensions: Same as CN520

CN550—Frequency: 144 - 250 MHz • Powerratings: 200 watts max. • Sensitivity: 4 watts minimum • Accuracy: Same as CN520 • Dimensions: Same as CN520



The Fun-Amp

-20 Watts out

he Fun-Mitter transmitter, described in 73 Magazine (February, 1981), has provided an easy. affordable, and fun way to explore home brew and QRP. Some amateurs have expressed an interest in an amplifier that would boost the output of the 5-Watt Fun-Mitter The Fun-Amp described in this article will do just that. The Fun-Amp is a CW amplifier that will provide about 20 Watts of output power. It also is based on the same criteria as for the other Fun gear, to make for a simple, inexpensive way to quadruple the Fun-Mitter power

The Fun-Mitter, Funceiver. Fun-Oscillator, and now the Fun-Amp have all been designed with the casual home brewer in mind.

The objective for this entire series has been to provide designs for gear that can be duplicated easily by all amateurs. All parts are available at Radio Shack outlets and each piece of gear is designed for a "notuning-adjustment" approach.

The Fun-Amp fits in quite nicely with this approach. In fact, it is probably the simplest and easiest to build of all of the items described so far. Total parts count in the Fun-Amp is under twenty, which includes the bypass capacitors.

The objectives for the Fun-Amp are basically the same as for the other Fun

 Approximately Watts output.

- No modifications to the Fun-Mitter
- Same size PC board; same size case as for the other Fun projects.
- No tuning adjustments.
- All parts available from Radio Shack
- Cost less than \$25.

The objectives not only were met, but as the design evolved into its final form, the Fun-Amp became the best example of the philosophy behind this series


Circuit

One of the exciting parts of this project is the use of the latest state-of-the-art technology. The active devices Q1-Q3 are VMOS FETs (Vertical Metal Oxide Semiconductor Field Effect Transistors). These devices

have been available for several years but are just recently being used in amateur gear. I found it exciting to design and experiment with these devices and to discover that they truly do live up to their textbook billing. They also are very rugged, something that is a definite asset for home construction.

The advantages of VMOS FETS are numerous. Of utmost importance to this design is the lack of thermal runaway and the freedom from "mismatch" burnout. Thermal runaway is the condition that exists in regular transistors when the collector current increases the heat of the transistor, which causes more current flow, which causes





more heat, which causes more current. Eventually, the transistor can self-destruct. VMOS FETS have just the opposite effect more heat tends to decrease current flow.

Mismatch burnout occurs in regular transistors when an impedance mismatch occurs between the load (antenna) and the output network. This is seen when a high swr existssuch as with an open line or non-resonant antenna. This condition can destroy most transistors quickly, but the VMOS FET comes through with flying colors.

Additional benefits of the VMOS FET are the ease of parallel use and ease of matching input and output. In order to reach the 20-Watt output level with Radio Shack parts, it was necessary to parallel three VN67AF VMOS FETs. No current hogging exists with VMOS, so no "ballasting" resistors were needed.

One problem of the

VN67AF VMOS is the builtin static protection zener diode. This diode limits the maximum gate-to-source voltage which in turn limits the output power. Unfortunately, Radio Shack sells only the VN67AF. VMOS devices are manufactured without the zener diode. but in order to meet the objective of Radio Shack part usage, they were not used.

Fig. 1 shows the simple schematic of the Fun-Amp. I decided to use as simple a design as possible and thus eliminated an input network and an intricate output transformer. A good design goal for home-built equipment is "make it as simple as possible." The amplifier, however, does not suffer in performance due to the simplicity.

The input from the Fun-Mitter is applied to a "pitype" attenuator (R1, R2, R3). This reduces the input power to the VMOS FETs to the needed level. The Fun-Amp can be driven with onFUNAH

ly 2 Watts, if desired, to reach the 20-Watt output level. This will be described in detail later. Three VN67AF VMOS FETs are used in parallel to generate the 20 Watts of rf power. Each FET supplies about 1/3 of the total power.

Because of the VMOS's built-in zener diode. CR1 has been added to the circuit. It clips the input sine-wave signal so that it does not go negative. If CR1 was not in the circuit. the FET would quickly be destroyed.

There is no forward bias used on the FETs and thus the amplifier operates in Class C. This is significant for two reasons. One, the amplifier can be used only for CW operation. SSB operation will result in severe distortion. Secondly, Class C operation results in high efficiency (power

in/power out), which is a definite plus.

The output network consists of L2, L3, and C3. This network is commonly referred to as a T-network and its function is to match the output impedance of O1-O3(16 Ω) to the 50 Ω antenna load. It also offers some harmonic attenuation. L2 and L3 are constructed from Radio Shack 10-μH rf chokes -- a technique familiar to builders of the earlier gear.

The amplifier is operated from +24 V, same as the Fun-Mitter. Current needed for the amplifier is around one Amp. The power supply described in the Fun-Mitter article should work fine, provided the regulator is mounted on a good heat sink, such as part number 276-1361. Total demand from the supply if both the Fun-Mitter and Fun-Amp

	Parts List	
C1	570 pF (470 and 100 in parallel)	272-125
		272-123
C2,C5	0.1 uF	272-135
C3	80m: 1000 pF	272-126
	40m: 470 pF	272-125
C4	.01 uF	272-131
C6	10 uF, 35 V dc	272-1013
CR1	1N914 small signal silicon	276-1122
CR2	1-Amp, 50-V dlode	276-110
J1,J2	SO-239	278-201
J3,J4	Phono jack	274-346
K1	DPDT relay	275-206
L1	10-uH rf choke	273-101
L2	Modified 10-uH rf choke	273-101
	For 80 meters remove 14 turns	
	For 40 meters remove 19 turns	
L3	Modified 10-uH rf choke	
	For 80 meters remove 10 turns	
	For 40 meters remove 15 turns	
Q1-Q3	VN67AF VMOS power FET	276-207
R1,R3	For 5-Watt Fun-Mitter use 150Ω,1/2 W	271-013
R2	For 5-Watt Fun-Mitter Use 33Ω,1/2 W	271-007
R4	47Ω, 1/2 Watt	271-009
R5	47k Ω,1/4 Watt	271-134
R6	155 Ω (three 470 Ω , 1/2 W in parallel)	271-019
S1	SPDT switch	275-612
Misc.	TO-220 heat sink (3)	276-136
	Heat sink grease	276-137
	Case	270-251
	Hardware	64-3012
		64-3019
	Wire	278-130

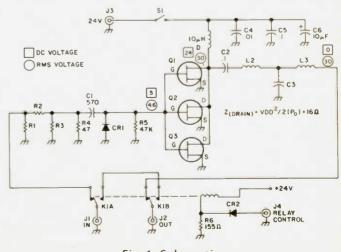


Fig. 1. Schematic.

are used will be less than 1.5 Amps, which is within the LM317 ratings. Because of CW operation, the actual average current will be around 3/4 Amp (50% duty cycle). Also, four lantern batteries can be used in series to provide + 24 volts. Battery life will be reduced, however, due to the higher current levels of the Fun-Amp. Transmit/receive switching is accomplished by K1. This DPDT relay switches the Fun-Amp from receive to transmit when needed.

Construction

The Fun-Amp is built on the same size PC board as all earlier projects (2-1/4" by 3"). The PC layout is given in Fig. 2. Constructing the Fun-Amp should be very easy. However, as has been discovered by some hams building the earlier goofproof projects, there is always a possibility for error, Basically, any problems that hams have encountered have been in one of three areas:

- Poor soldering (good solder practices are a must!).
- Faulty Radio Shack components.
- Non-use of PC boards.

In building the Fun-Amp, use a low-wattage soldering iron and rosin-core solder. Heat each PC pad and then apply the solder. A good connection will have a shiny appearance.

PC board use is recommended, particularly for first-time builders. Use the pattern given in Fig. 2. This will help avoid wiring errors. PC boards are available from me for \$7 for those who are not inclined to build their own.

Because of the increase

ed to dissipate the heat produced in O1-O3. Radio Shack heat sinks designed for a TO-220 transistor case are used for this purpose. O1-O3 are TO-202 devices. so a slight modification is needed. A new hole (approximately 1/8") needs to be drilled through the heat sink below the existing one. Use one of the FETs for a pattern, ensuring that the tab is flat on the heat-sink body. A #6 screw and nut can be used to mate the FET to the heat sink. Use a small amount of heat-sink grease (part number 276-1372) between the FET tab and the heat sink. These heat sinks work quite nicely even though they will become quite warm during CW operation. To construct C1, connect

in power, a method is need-

one 470-pF and one 100-pF capacitor in parallel. Piggyback the two caps and solder the leads. Insert only one wire per leg into the PCboard hole.

To construct L2 and L3, use the same method as was used in all of the earlier projects. Remove the exact number of turns specified in the parts list, depending on whether your Fun-Amp is for 80 or 40 meters. These coils are less than optimum as inductors at the higher power level, but they work quite well and are particularly easy to reproduce.

Coax should be used for

all rf connections to and from the relay and the PC board. Number 18 gauge (or similar) hookup wire can be used for the supply lead to and from 13 and S1

The amplifier should be mounted in an enclosure. This provides rf shielding as well as protecting the PC board and relay from accidental shorting from outside devices. The Radio Shack cabinet mentioned in the parts lists is easy to work with and fits the PC board nicely

As mentioned earlier, a relay-control voltage is needed to operate K1 which switches the amplifier in and out of the circuit. This voltage comes from the Fun-Mitter and is tapped off the +24 T-R voltage. If the Fun-Mitter was modified for use with the Fun-Ceiver, then merely run another wire from the jack to J4 of the Fun-Amp. If the Fun-Mitter has not yet been modified, it should be modified as shown in Fig. 3.

The key to goof-proof construction is to have all parts available at construction time and then to load and solder all parts carefully. This approach should yield a product that will work "first-time," a truly exciting moment in home brewing. The Fun-Amp construction, as mentioned earlier, should be completely goof-proof from loading to using!

Operation

Turning on the Fun-Amp should be even easier than building. No tune-up adjustments are needed. Merely apply 24 V. a relay-control voltage, and an input signal-and an output signal should appear!

Before applying +24 V. however, it might be wise to check for shorts. Visually inspect the PC board for solder or etching shorts. If an ohmmeter is available, a reading of greater than about 100 to 200Ω should

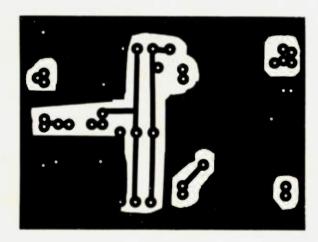


Fig. 2(a). PC board.

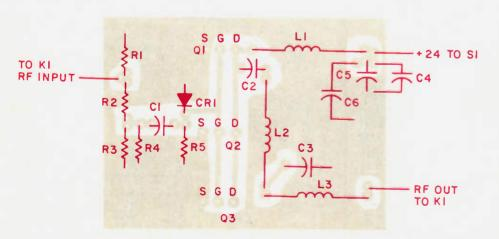



Fig. 2(b). Component layout (foil side view).



DEALERS! Flesher Corporation is seeking qualified dealers for the US and international markets. For complete dealer information, call or write TODAY!

- 300 baud communications rate
- · autostart motor control with AC outlet
- remote operation
- crystal AFSK with downshift CW ID (optional)
- high quality commercial construction
- modular design with steel case for RF shielding
- Indicator type push-button switches
- separate send and receive "reverse shift" controls
- bar graph tuning and LED function indicators
- mark-hold and selective fading compensation
- 3 shifts (170Hz standard other shifts extra)
- oscilloscope tuning outputs
- · easy to tune multipole active filters
- TTL and RS 232-C compatible 1:0's
- optional 20 and 60ma optically isolated loop supply
- simple kit construction no instruments needed for alignment with AFSK installed

For more information about the TU-300, contact:

Flesher Corporation

507 Jackson · PO Box 976 · Topeka Kansas 66601 913-234-O198 · Telex 437125

-23

occur between ground and the drains of Q1-Q3 (with S1 off). This reading will vary depending on the model of ohmmeter you have and the polarity of the leads. However, if it is near zero Ohms, re-inspect the board and components for a short. If you don't have an ohmmeter available. feel at ease to merely visually inspect the board as that will reveal nearly all potential shorts.

If an ammeter is available, connect it in series in the ± 24 V line going to J3. With no drive applied to the Fun-Amp (and \$1 on), there should be a small amount of current flowing (about 50 mA). This current is due to the relay current. Always use a 50Ω dummy load at J2 during tune-up.

Next, apply drive by keying the Fun-Mitter. (Don't forget to connect the relay control voltage to J4.) A reading of around one Amp should exist on the ammeter and about 20 Watts of rf should appear at J2 as seen on a wattmeter.

If desired, the Fun-Amp can be driven with less than the 5 Watts available from the Fun-Mitter. The attenuator circuit dissipates power, which creates an inefficient circuit. If the Fun-Mitter is run off only 18 V instead of 24 V, then there is less wasted power. About 2 Watts of power output will occur from the Fun-Mitter at 18 V. With two Watts of power input to the Fun-Amp, the values of R1. R2, and R3 should be changed to 330Ω , 15Ω , and 330 Ω , respectively. This change will necessitate a change in dc supply voltage to the Fun-Mitter, however. which may be more of an inconvenience than the small amount of wasted power. It is mentioned for two reasons. First, if battery operation is used, going from 24 V to 18 V (for the Fun-Mitter) is very simple

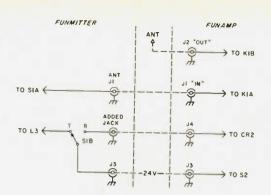


Fig. 3. Connections between Fun-Mitter and Fun-Amp.

and the reduction in current helps prolong battery life. Second, this illustration should help those with other types of transmitters to envision ways to drive the Fun-Amp.

Conclusion

The Fun-Amp should help increase the signal strength of the Fun-Mitter when conditions warrant. It should also be an enjoyable way to construct a useful piece of home-brew gear.

I would be very interested in hearing from hams

who have constructed any of the Fun gear, for your suggestions and to learn of you experiences.

Acknowledgements

I would like to thank the many hams who have responded to earlier articles in this series for their suggestions and for their

Special thanks go to Sam Babb for his design suggestions on the Fun-Amp.

Also, I would like to thank my wife, Dottie, for her enthusiastic encouragement and excellent typing skills. She makes writing these articles possible.

PRODUCTS FROM HAL-TRONIX

2304 MHz DOWNCONVERTERS

riequency kange 2000-2500 MHz	
2304 Model 1: Basic three-stage, less case	
and connectors	\$49.95
2304 Model 2: Three-stage, includes pread	mp. with die-cast
case and connectors	\$59.95
2304 Model 3: With high-gain preamp, die	e-cast case and
connectors	\$69.95
The above models complete with high-qual	ity drilled PC boards.
all electronic components, etc., with 15-pa	ige manual.
Note: Any of the above, factory wired, \$50	O additional
POWER SUPPLIES FOR THE DOWNCONVERT	
Power supply kit #1, less case and connec	tors\$19.95

324.95
Power supply—already built, complete\$34.95
PARTS FOR THE NTSC RF MODULATOR FOR CHANNELS 3, 4, or 5.
This is not a complete klt. The hard-to-get parts include
the LM-1889, the .08 microhenry tank coil, the 7-14 micro-
henry adjustable coil, the 10 microhenry RF coil, with sche-
matic (no PC board) as used in Bob Cooper's satellite TV
receiver. Real buy at\$5.95

SHIPPING INFORMATION

ORDERS OVER \$20.00 WILL BE SHIPPED POSTPAID EXCEPT ON ITEMS WHERE ADDITIONAL CHARGES ARE REQUESTED (N ORDERS LESS THAN \$20.00 PLEASE INCLUDE ADDITIONAL \$1.50 FOR HANDLING AND MAILING CHARGES SEND SASE FOR FREE FLYER

"HAL" HAROLD NOWLAND W8ZXH

TOUCHTONE DECODER KITS

HAL 567-12: single line in, 12 lines out, complete with 2-sided plated-through G-10 board and all components. Uses seven 567's and three

7402's.....\$39.95 HAL 567-16: single line in, 16 lines out, complete with 2-sided plated-through G-10 board and all components; includes 22-pin edge connector. Uses eight 567's and four 7402's. (See construction article In April 1981 Radio & Electronics for complete writeup.)......\$69.95

TOUCHTONE ENCODER KITS

HAL ECD-12: 3 x 4 twelve-character encoder utilizing the ICM 7206 Intersil chip. Kit comes complete with both LED and audio-coupled outputs (speaker included). With aluminum anodized Case \$29.95

HAL ECD-16: 4 x 4 sixteen-character encoder utilizing the ICM 7206 Intersil chip. Kit comes complete with LED and audio-coupled outputs (speaker included). With aluminum anodized case.....\$39.95



-31 HAL-TRONIX

P. O. BOX 1101 SOUTHGATE, MICH. 48195 PHONE (313) 285-1782



Stuck with a problem?

Our TE-12P Encoder might be just the solution to pull you out of a sticky situation. Need a different CTCSS tone for each channel in a multi-channel Public Safety System? How about customer access to multiple repeater sites on the same channel? Or use it to generate any of the twelve tones for EMS use. Also, it can be used to access Amateur repeaters or just as a piece of versatile test equipment. Any of the CTCSS tones may be accessed with the TE-12PA, any of the audible frequencies with the TE-12PB. Just set a dip switch, no test equipment is required. As usual, we're a stickler for 1day delivery with a full 1 year warranty.

- Output level flat to within 1.5db over entire range selected.
- Immune to RF.
- Powered by 6-30vdc, unregulated at 8 ma.
- Low impedance, low distortion, adjustable sinewave output, 5v peak-to-peak.

• Instant start-up.



TE-12PA

67.0 XZ 71.9 XA 74.4 WA 77.0 XB 79.7 SP	85.4 YA 88.5 YB 91.5 ZZ 94.8 ZA 97.4 ZB	103.5 1A 107.2 1B 110.9 2Z 114.8 2A 118.8 2B	127.3 3A 131.8 3B 136.5 4Z 141.3 4A 146.2 4B	156.7 5A 162.2 5B 167.9 6Z 173.8 6A 179.9 6B	192.8 7A 203.5 M1
82.5 YZ	100.0 1Z	123.0 3Z	151.4 5Z	18 6 .2 7Z	

- Frequency accuracy, ±.1 Hz maximum 40°C to +85°C
- Frequencies to 250 Hz available on special order.
- Continuous tone

TE-12PB

						_
TEST-TONES:	TOUCH	-TONES:	Е	BURST	TONES	3:
600	697	1209	16 00	1850	2150	2400
1000	770	1336	1650	1900	2200	2450
1500	852	1477	1700	1950	2250	2500
2175	941	1633	1750	2000	2300	2550
2805			1800	2100	2350	

- Frequency accuracy, ±1 Hz maximum -40°C to +85°C
- Tone length approximately 300 ms. May be lengthened, shortened or eliminated by changing value of resistor

\$89.95



426 West Taft Avenue, Orange, California 92667 (800) 854-0547/California: (714) 998-3021





ome Reople Want A Super Loads Spectrum now makes 2 lines of Repeaters—the world famous Super Deluxe' SCR1000/4000, and our new Low Cost line of SCR?7 Repeaters. 图 The New SCR77 15 Wt. Repeaters maintain the quality of design, components and construction which have made Spectrum gear famous throughout the world for years. However, all of the "bells & whistles" which you may not need or want have been eliminated—at a large cost savings to you! The SCR77 is a real "workhorse" basic machine designed for those who want excellent, super-reliable performance year atter year-but no tril's! rPL', 12 Pole IF Fitter, Front End Preselector, and a 30 Wt. Transmitter are the only built-in options available; out Autopatch, Ramote Control, and other equipment can be connected via the rear panel jack.) Of course, if you do want a full featured/Super Deluxe Repeater, with higher power (30-75 Wts.), and a full list of 'built-in' options, then you want our SCR1000 or 4000-The Ultimate in Repeaters: Available with Full Autopatch/Reverse Patch/Land-Line Control; Touch Tone Control of various repeater functions; 'PL' "Emergency Pwr. ID'; various Tone & Timer Units, e.c. Shown in Optional Cabinet Call or write today for data sheets & prices! Sold Factory Direct or through Export Sales Reps only. Get your order in A.S.A.P.! Commercial Business Radio Dealer/Rep Inquirles Invited

i St habla Espanol!



Export Orders - Contact our International Dept

1055 W. GERMANTOWN PK., DEPT S5

OM FM Repeaters, Remote Bases,

Join the fun with the growing activity on 10M FM! Extended 'superior' groundwave contacts; local Repeaters: Remote/Local Bases and Mobile for Nationwide or Foreign DX. All with the ease of 2M FM! Or, tie a 10M Remote Base into your existing VHF/UHF Repeater!

Our Repeaters and Remote Bases are basically made up of 2-SCR-



RX & TX Boards Now Available!

1000 Mainframes, complete with a VHF/UHF Link "built-in." The 10M FM Receiver is "Super Hot" and "Super Sharp." The transmitter is a 35 Wt. unit with beautiful audio quality.

A Complete Data Package is now available on both complete systems and boards - all commercial quality. Call or write for more information today.

SPEC COMM REPEATER BOARDS & SUB-ASSEMBLIES

se are Professional "Commercial Grade" Units—Designed for Extreme Environments (- 30 to +60° C). All equipment assembled & tested. For 2M, 220 MHz & 450 MHz!

SCR200 & SCR 450 BOARD

10M ALSO AVAILABLE



SCR200 VHF Receiver Board

- Totally New Advanced Designi
- •8 Pole Front End Fitr. + wide dynamic range-reduces overload, spurious Resp. & IMs!
- Sens. 0.3 uV/12dB SINAD typ.
- Sel. -6dB @ ± 6.5 KHz. -130dB @ ±30KHz. (8 Pole Crystal + 4 Pole Ceramic Fitrs.
- e'S Meter' Discriminator & Deviation Mtr. Out-
- Exc. audio quality! Fast squelch! w/0.0005% Crystal. ("Super Sharp" IF Fitr also avail.)

SCR200 Receiver Assembly

- e SCR200 mounted in shielded housing
- SO239 conn.

 ◆ As used in the SC 1000 Recoy to drop into your system! High Recommended!

SCR450 UHF Receiver Bd. or Assy.

Similar to SCR200, except 420-470MHz



SCAP Autopatch Board

- Provides all basic autopatch functions
- Secure 3 Digit Access; 1 Aux On-Off function, Audio AGC; Built-in timers; etc. Beautiful Audio!
- e 0/1 inhibit bd. also available
- e Write/call for details and a data sheet

RPCM Board

- Used w/SCAP board to provide "Reverse Patch" and Land Line Control of Repeater
- Includes land line answering circuitry

ID250 CW ID & Audio Mixer Board

- · Adjustable ID tone, speed, level, timing cycle
- e 4 Input AF Mixer & Local Mic amp COR input & xmtr. hold circuits
- e CMOS logic, PROM memory-250 bits/channel
- e Up to 4 different ID channels!

- FL-6 Rcvr. Front-End Preselector 6 Hi Q Resonators with Lo-Noise Transistor Amp (2M or 220 MHz).
- Provides tremendous rejection of "out-of-band" signals wout the usual loss! Can often be used instead of large expensive cavity filters
- Extremely helpful at sites with many nearby VHF transmit ers to "filter out these out of band" signals

- CTC100 Rptr. COR Timer/Control Bd.

 Complete solid state control for rptr. COR, "Hang"
 Timer, "Time-Out" Timer, TX Shutdown/Reset, etc.
- Includes inputs & Outputs for panel controls & lamps

Repeater Tone & Control Bds. - For SCR1000/4000 & CTC100/ID250 only

TRA-1 "Courtesy Tone Beeper" Board

- Puts out a tone beep apx 1 sec after RX sig drops-thus allowing time for breakers
- Resets T.O. Timer after "beep"

TMR-1 "Kerchunker Killer" or "Time Out Warning Tone" Bd.

- For One of above 2 functions
- "Kerchunker Killer" provides adj delay (0-10 sec.) for initial rptr access. Auto-Reset at end of
- T.O. Warning Tone provides alerting "warble tone" apx. 10 sec. before "time out

PSM-1 Repeater Power Supply Mod Kit

- For SCR-1000 or SCR-4000
- Pepiaces Darlington Pass Tr.—for improved reliability
- Includes new overvoltage "Crowbar" shut-
- Complete kit, w/assembled PC board \$19.50 \$3.50 shipping/handling

PRM200 Power Supply Filter Cap/Regulator/Metering Board

- · As used in the SCR1000 as main part of 13.8VDC/8A Pwr. Splv.
- Includes 14,000 µF Filter Cap, Reg. IC and Driver Trans., V/I Meter shunts and cal pots.
- · Requires Xfmr., Br. Rect., Pass Tr./Heat Sink, (Optional Meter), for complete supply



10M ALSO AVAILABLE See Aug. 73 Ad.

SCT410 XMTR. ASSY.

SCT110 VHF Xmtr/Exciter Board

- 7 or 10 Wts. Output, 100% Duty Cycle! Infinite VSWR proof
- True FM for exc audio quality
- Designed specifically for continuous rptr ser vice. Very low in "white noise
- Spurious 70 dB Harmonics -60 dB
- With .0005% xtal.
- BA-10 30 Wt. Amp board & Heat Sink, 3 sec. L.P. Filter & rel. pwr. sensor. BA75 75 Wt. unit also available.

SCT110 Transmitter Assembly

- SCT110 mounted in shielded housing
- Same as used on SCR1000.
- · Completely assmbld. w/F.T. caps, SO239 conn.
- 7, 10, 30, or 75 Wt. unit.

SCT410 UHF Transmitter Bd. or Assy.

- · Similar to SCT110, 10 Wts. nom
- Avail. w/ or w/o OS-18 Super High Stability Crystal Osc./Oven.
- BA-40 40W, UHF AMP, BD, & HEAT SINK.

PCB-1 Xmtr. Power Control Board

- For SCT110 or SCT410 Exciters
- Varies B+ to control Pwr. Out
- Switchable Hi, Low, or Med. Pwr. out, locally or remotely. Adj. levels.



TTC100 Touchtone

Control Board

Interface to

any Radio or AF system!

- 3 digit ON, 3 digit OFF control of a single repeater function Or (optional) 2 functions (2 digits ON/OFF each).
- · Can be used to pull in a relay, trigger logic, etc.
- Typically used for Rptr ON/OFF HI/LO Pwr PL ON/OFF Patch Inhibit/Reset, etc.
- Stable anti-falsing design 5s Limit on access
- For Add'l Function(s)—Add a "Pertial TTC" Board

Call. or **68** Send for Data Sheets!

inquira about 'surplus' 220 TX Boards. 1/2 Price!

Norristown, PA 19401 • (215) 631-1710

The CCD Antenna Revisited

-does it measure up on 40m?

The articles which appeared in 73 Magazine^{1,2} describing the concept of the CCD antenna really hit a high spot with me. After all these years of experimenting with and building dipoles and beams, the CCD antenna certainly presented a fresh and exciting project. W4ATE and W4FD deserve a pat on the back for exploring the applications of this concept for amateur use.

My objective in building this antenna was to see if the concept put forth by W4FD, W4ATE, and others who had built this antenna really measured up to the specifications. This antenna per-

forms better than any single wire antenna I have ever built in the past.

I decided on using center feed for this antenna simply because it suited my real-estate layout. The feedline was a good grade of 300-Ohm TV line. Prior to installing the feedline, I applied a heavy coating of floor wax over the entire length of the line. This paid off, especially during wet weather; the impedance of the antenna system remained quite stable. I also tried a 4:1 balun fed with 50-Ohm coaxial cable. At the resonant frequency of

the antenna, the swr was 1.6:1, and at the extreme high frequency end of 40 meters, the swr was 2.5:1.

I cannot quote specific figures of gain, radiation patterns, or angles of radiation for this antenna because I do not have the necessary test equipment nor an antenna range to perform such tasks. However, I can state that I am hearing more stations and have had many more solid QSOs than I've ever had with my inverted V antenna. One thing in particular that I have noticed is that this antenna is much quieter than any other antenna I have used. It's much easier to hear and work weak stations. Don't let the length of the 40-meter antenna deter you from trying it; the amazing thing is that you can zigzag this antenna in just about any plane, including through trees. Another thing that I've noticed is that when I contact another station that is using a CCD antenna, there seems to be much less QSB on the

signals. I have used this antenna on 15 and 20 meters with excellent results. I have no interest in 10 meters, but I'm certain that it will perform well on that band. The other night I had to get on 75 meters to meet a sked, and for the fun of it I tuned up using the antenna matching network. I was able to put out a respectable signal for local work.

It didn't take me long to gather up the parts for this antenna. I had to make the insulators, and for the wire I used the secondary of an old power transformer, which was number 22 wire. It was easy to handle and didn't cost a cent

Basically, I wanted to build this antenna in such a manner that I could experiment with it and make changes if needed. This approach resulted in the following mechanical configuration. I used 140 feet of thin nylon cord with a tensile strength of 350 pounds. This cord was used as a messenger from which the an-

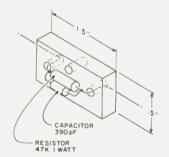


Fig. 1. Insulator with mounted resistor and capacitor.

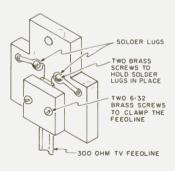


Fig. 2. Feedpoint insulator with feeder clamp in place.

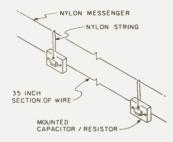


Fig. 3. Nylon messenger and 1 section of antenna.

tenna was suspended. Initially, I hung the messenger $3\frac{1}{2}$ feet above the ground.

Next, I made a jig on a piece of wood which had two nails separated exactly 35 inches. Then I bent 48 pieces of wire around the nails, leaving a 2-inch tail at each end. The tails are used to tie in the resistor/condenser combination. When you've finished cutting and bending the 48 pieces of wire, put them aside in a neat arrangement so they won't snarl.

I used 46 one-Watt resistors, with a value of 47k, and 46 Mallory SXM 339 capacitors, 390 pF, at 160 volts dc. Prior to installing these capacitors, I found that 2 were defective, and 1 was not within tolerance. The testing of the capacitors prior to installation can save you a lot of problems and work later on.

The next job was to make 48 insulators and the feedpoint insulator. I used some 1/8-inch Lucite that I had in the junk box. Figs. 1 and 2 give the details. The next step involved mounting and soldering a capacitor and resistor to each section of wire. Remember, you have 48 sections of wire and only 46 capacitor/resistor combinations. Start at the feedpoint insulator and connect the first section of wire (the end without the insulator) to the feedpoint insulator solder lug and solder it.

The other end of the wire will have the capacitor/resistor mounted on an insulator. Refer to Fig. 1 and note the hole at the top middle of the insulator. I used a 7-inch piece of nylon string

and suspended the insulator about 3 inches below the messenger. I continued this process until all the sections were installed and soldered. Using this method of suspending the wire sections allows the antenna to ride free, with no mechanical strain on it whatsoever. So far the antenna has withstood 45-mph winds, rain, and hot sun without any problems. Fig. 3 shows a section of the completed antenna.

The mechanical work is

now completed, and we're ready to begin the preliminary antenna tests. I used the authors' design criteria1 for a 40-meter antenna with a low frequency cutoff of 7050 kHz. I connected a 3-turn loop at the feedpoint insulator and, using a griddip meter, resonance occurred at 7002 kHz. Next, the 300-Ohm TV feedline was connected to the feedpoint. About 80 feet of line was needed to reach the shack. I prefer the use of an antenna tuner rather than a 4:1 step-up transformer, because a tuner permits you to tune out any residual reactance in the overall antenna system. Next, I tuned up the transceiver on 7200 kHz and adjusted the antenna tuner for minimum swr between the exciter and the input of the antenna tuner. Using a Bird wattmeter. I set the output of the exciter to 1 Watt. Any swr meter will serve the same purpose; the main consideration here is that only a minimum of power is required to excite the antenna. The rf indicator which I used to check each section of the antenna consisted of a 50 µA meter, using a couple of 1N34s as rectifiers. A 6-inch piece of wire was used as the rf probe. Next, I walked the entire length of the antenna, holding the rf probe at a uniform distance from the antenna, and checked each section. At the ends of each section, I recorded 12 µA, and near the middle of each section, the



rf probe indicated 29 μA. These same approximate readings occurred at each section, right down to each end. In other words, I had a uniform radiating surface over the entire length of the antenna. Remember, this antenna is only 3½ feet above ground. It didn't take me long to get back into the shack and fire up on 40 meters.

The first thing that I noticed was that the receiver was very quiet. Signals were right up there in strength. I made three contacts (about 200 miles) and my reports were Q5 and S9 plus. This was with 100 W dc input. I left the antenna at 3½ feet for about a month and did a lot of listening and QSOing. The results have been more than gratifying.

My next task was to raise the antenna to 50 feet. This was a snap with the nylon messenger. All I had to do was coil the antenna up, take it to the mast, stretch it out, attach the feedpoint insulator to the halyard, and pull it up. Next the ends of each messenger were snaked through and among the trees and secured wherever convenient. I find it difficult to describe the physical configuration of the antenna, but the feedpoint is up about 50 feet and the rest of the antenna is hidden among the trees. I have 86 trees on the property and an XYL who loves trees: 'nuff said.

All in all, I'm very happy with the results of this antenna and I'm thankful to W4FD and W4ATE for providing me with a very interesting and rewarding project.

References

- 1. Harry A. Mills, Gene Brizendine, "Antenna Design: Something New," 73 Magazine, October, 1978.
- 2. Harry A. Mills, Gene Brizendine, "The CCD Antenna—Another Look," 73 Magazine, July 1981.

Antenna-Raising: The Good-Neighbor Policy

- sidestepping civil war

hile working as a public relations representative for one of the top five U.S. oil companies. I have learned, among other things, that the truth isn't nearly as important as what the public perceives the truth to be. I knew the instant I put up my very first beam ever, over my new suburban Houston home, that my neighbors were not going to know what it was and what they perceived it to be could cause me a lot of trouble.

My concern for ensuring good relations with my

neighbors might have been prompted by paranoia from continuously explaining oilcompany profits and prices, but more than likely it was the fact that my house sat only ten feet away from my neighbors on each side. I lived right in the middle of my subdivision, where the standard lot size was 50' X 100'. Wherever the concern came from, it caused me to plan a little public relations into the installation of my beam. If you're planning to install a beam and/or tower for the first time, you might want to include some public relations, too, especially

if you live close to your neighbors.

In the oil industry, our public relations efforts are often in reaction to something, like bad publicity. You know—high gasoline prices, shortages, excess profits, and the like. We're learning that the more we educate the public about our business, the better understanding and acceptance there is of what is taking place. That makes our jobs in PR a lot easier.

I didn't want to confront problems with my neighbors after I put up my beam, so I set out to educate them about what was going to be on top of my house. Not that I thought that fact alone would persuade them to let me live in peace on 20-meter CW, but I felt sure that if these folks saw an antenna on top of my house without knowing exactly what it was, they were sure to think that I was a CBer running 5000 Watts into stereos, televisions, telephones, and intercoms. Thus, they would try to have my antenna taken down the minute they saw it.

My first action was to make sure that my installation was going to be legal.

Like many high-density subdivisions in metropolitan areas, my subdivision had a homeowners association with a list of strict deed restrictions. Living ten feet apart we needed them! Antennae were covered in paragraph 17: "Maximum Height of Antennae: No radio or television aerial wires or antennae shall be maintained on any portion of any residential lot forward of the front building line of said lot; nor shall any free-standing antennae of any style be permitted to extend more than ten feet above the roof of the main residential structure of said lot."

This wasn't news to me. It was the first thing I checked before buying the house. (For some reason my XYL kept looking at wallpaper.) I already had planned my installation to include a 4" ×4" post anchored to my attic floor, going through the roof at its point, and extending three feet above the roofline. I would attach a nine-foot piece of 21/4" galvanized pipe to the $4'' \times$ 4", with the bottom of the pipe flush with the roof.

With the rotor and beam on top of the pipe, the in-



View of my house with antenna on top as seen from across the street. This also shows my next-door neighbor washing his Corvette. He never said a word about the antenna, but he did want to know about ham radio.

WE BACK EVERYTHING WE SELL WITH OUR PERSONAL GUARANTEE

PRICES F.O.B HOUSTON

PRICES SUBJECT TO CHANGE WITHOUT NOTICE

ITEMS SUBJECT TO PRIOR SALE

Electronics Supply



HANDIE **HEAVEN**





IC2 AT 269.95

Madison's **Price** 249.00

NEW **IC3AT** 220 mHz **IC4AT** 440 mHz \$299.00 W/Pad

Madison's

Price

269.00



PS 15	-149.00)
(Fits 72	0 or 730)	
BP4	— 12.50)
BP5	- 49.50)
BC30	— 69.00)
FL30	- 59.50)
FL44	— 144.0 0)
		_



LIST \$1498 w/AC Madison's **Price** \$1298 w/AC

IC-720A

() ICOM

ICOM's top of the line - 9 band HF transceiver, general coverage receiver -0.1 MHz to 30MHz, 12 VDC operation (compatible with PS15 power supply). 2 VFO's builtin.

DONS CORNER?

Service Department has a Time to answer some mail . . complement of technical abilities. Al, WB5AYF, is a 20 year man at NASA and one of the best digital men in the country. Steve, W5EGP, knows tube sets from Kenwood and Yaesu to National. Bill, W5SG, is our Collins expert. He used to work for Rockwell, Kirby, K7WOC, our resident airline pilot, is strong in trouble shooting, and Rod, K5BGB, is our "clean-up" man. He can solve problems that sometimes even the factory has trouble with. Try us first, or last. But, try us!

Discounts - Even on hard to find items, we discount below list to build volume.

Refunds - If it's clean, we won't argue if it is returned within 2 weeks.

Questions - The mountain of questions we get by mail is impossible to handle. If you have a question, call! Ask an intelligent question, get an intelligent answer. Ask a stupid question, we'll still try to give an intelligent answer.

Out of Stock — I don't hesitate to refer you to dealers that carry an item I am out of or don't handle. We want your good will.

Go to the Top — If a problem isn't being handled, call and ask for me, DON, K5AAD. The buck stops here

FREEBEE! Buy any HF Transceiver, and pick any one upgrade book from BASH, AMECO or ARRL. Extras can have that, or any book up to \$10.00 in value.

'til next time. Don

NEW NIGHT LINE TOLL FREE

1-800-231-3057

MON, WED, FRI 7 PM-10 PM CT

IF IT'S NOT LISTED, CALL ME!!



IC-730



829.00 LIST 699.00 Madison Price

- Great Filter Options
- 9 Band Coverage
- 200 Watts PEP Input
- Electronic Lock
- One Memory Per Band
- Dual VFO's



Madison's IC-25A Price **LIST \$349** \$309

ICOM's small size (only 51/2" wide) 2 meter FM transceiver. Featuring 25 W. out, Priority channel, scanning, 5 memories. Touchtone" mic standard at no extra cost.



IC-290A LIST \$549.00

2 meter multimode mobile, 12 VDC, 10 W. out, FM, SSB, CW, Priority channel, scanning, CW sidetone, squelch on SSB.

Price

\$489

ACCESSORIES

DC 15	-149.00
PS 15	- 149.00
(Fits 72	0 or 730)
BP4	— 12.50
BP5	49.50
BC30	— 69.00
FL30	 59.50
FL44	— 144.00
FL45	— 59.50






\$299 LIST

Madison's Price \$269

2 meter, FM, 10W, 800 channel, synthesized. Frequency selection remotable with EX199 adapter. Compact, easy to use, affordable.

BELDENO



Belden Mini RG-8 (9258)-19¢/ft.

stallation would be exactly ten feet above the roof. I had a two-story house with the point of the roof 25 feet above ground level, so the beam would rest nicely at 35 feet. Cushcraft recommended a minimum of 33 feet, a half-wave at 20 meters, for their ATB-34 triband beam.

My next action was to inform the chairman and members of the subdivision's architectural control committee of my plans. Though my installation was going to be legal, if my neighbors started calling these guys, it really could stir up a mess. I wanted to get to them first with facts instead of speculation. Instead of a personal visit to a committee meeting, I decided to write a letter. Here's what I said:

"I am writing to let you know about an antenna I am erecting on top of my house, and to assure you that it complies with the deed restrictions of our community.

'The antenna is an amateur radio beam antenna used for directing radio signals to a predetermined geographical area. Unlike a Citizens Band (CB) radio operator who is limited to 40 channels in one frequency band and five Watts input power, an amateur radio operator, or ham, is licensed to operate on a multitude of frequencies in several different frequency bands using 1000 Watts input power. Thus, it is as common for amateur radio operators to talk with hams in foreign countries as it is to hams in their own hometowns.

"I have been a ham for seven years and have talked with other hams in Europe, Africa, and Asia, including the Soviet Union. The antenna I am erecting will allow me to direct my signals using frequencies in three amateur bands. This antenna will also allow me to conduct emergency communications in our neighborhood should the need ever exist.

"Like most homeowners, I am concerned about the aesthetics of our community and adherence to the community's deed restrictions. In accordance with our deed restrictions, my antenna will not be ten feet higher than the highest point of my roof and it will not have any part forward of the front of my house. For your review, I have enclosed a drawing of how my installation will look. Would you please inform me about your acceptance of these plans. Respectfully, . . . "

I accomplished several objectives with this letter. I let the architectural control committee know that I was not a CBer, that I had expertise in my hobby, that I was concerned about making sure my installation adhered to our deed restrictions, and that I cared about neighborhood aesthetics. Plus, I asked that the board respond about acceptance of my planned installation.

About two weeks after I mailed the letter, I received a reply from the committee: "Your planned installation of an amateur radio station antenna is in accordance with the deed restrictions of our community and we plan no action regarding it at this time." There it was in black and white: "... is in accordance with the deed restrictions..." Believe me, that was a valuable document.

Now to get ready for the installation. I had the 4" × 4" post, 9' piece of pipe for the mast, rotor, and beam. I began working to place the post through the roof and run the coax and rotor cable. A few days away from installation, I wrote another letter, one I planned to give each of my neighbors who would be able to see my antenna from their homes.

I walked up and down the street in front of my house with an eye on my roof. I did the same from

the street in front of my neighbors' houses behind mine. I figured there were 26 homes from which my neighbors would be able to see my beam from their vards. My plan was to give each of these neighbors a letter about the beam the day I put it up. Here's what it said: "You have probably seen an antenna on top of my house at 7703 Hollow Glen Lane. I want to explain why it is there and assure you that it complies with the deed restrictions of our community.'

I then duplicated the second, third, and fourth paragraphs of the letter I sent to the committee. The letter ended this way: "The chairman and members of the architectural control committee are aware of the installation of this antenna and have said that it is in compliance with the deed restrictions of our community. There are hundreds of thousands of amateur radio operators around the world, and communicating with them is truly an exciting hobby. If you, your friends, or children are ever interested in amateur radio, please let me know. I would be pleased for you to visit my shack for a demonstration. Respectfully, . . .

Finally, everything was ready. I took a day off from work to put up the beam since I didn't want to do it on a Saturday or Sunday with the neighbors staring at me. A friend came over to help me and up it went without a hitch. Inside the shack, on the second floor directly beneath the antenna, I tuned up, checked the swr, which was nearly one to one, and immediately began working 20-meter DX. It was early afternoon and I stopped long enough to deliver the letters. It is illegal to place such a letter inside someone's mailbox, so I attached the letters to the doors of the houses

Then it was back to the shack. The efforts I made to

put up the beam were justified, as I worked several new countries in a matter of an hour. My HW-101 was producing 599 signals from Europe, and as I began to turn the beam, my thoughts turned to the neighbors. I didn't know what to expect from them when they got in from work that afternoon and saw the addition to the neighborhood. Whatever happened, I felt good knowing that I had done a little PR in advance of their discovery.

I was kind of scared to go outside for a few days, but the weekend came and along with it yard work. I eased outside and started my Saturday-morning ritual of mowing and edging, along with several of the neighbors. Occasionally, I would look skyward to the beam and think, "My gosh, that's big!" Though there were quite a few folks in their yards who could have grouped to descend on me lynch-mob style, I received nothing more than the usual friendly waves. The weekend passed with twelve new countries on CW and no threats from the neighbors.

A week passed, a month. then several months. Nothing. Not a word. Had I done a good PR job or was there apathy in the community? It's the same question often asked in public relations when we plan for a potential problem but nothing happens. The fact is, I'll never know what might have happened, but I do know what did happen. I operated with my beam for two years before being transferred, working DXCC-CW with about 100 Watts output. I never got any flak over the antenna, but I did get lots of questions about ham radio. I just wonder how many of my neighbors' thoughts changed from aesthetics to my signals around the world as they looked skyward to my

beam.

KDK MAKES 2 METER FM SIMPLE AND EASY!



KBK INTRODUCES A NEW GENERATION OF 2 METER FM RADIOS.

The sparkling 2025A MKII is loaded with new features! East of operation is the design concept at KDK.



SPECIAL! WINTER SALE!

\$299

Includes:
Touch Tone® Mike (Ready to Use)
ORDER NOW DIRECT



- Features such as ten channel memory in two banks of five each, a solid 25 watts of power, full MARS and CAP coverage from 143,000 Mhz to 148,995 Mhz, plus built in memory retention for up to one year . . . and much, much more makes this the radio of the year. If you have been waiting to move up to a new model, or have wished for a radio with "everything" . . . KDK has it!
- The ten channel memory is easily addressable and you have two banks of five channels each. You can even use both banks at once for odd splits.
- Standard 600 hz shift up or down. Bend scan or memory scan. Memory scan is easy. There is also band scan with upper and lower limits you can choose yourself!
- Built in niceds for the memory retention which has drain in nano-amps, not milli-amps. The internal battery will hold the memory for up to one year! No other radio offers you this feature.
- Fast and eary dialing. Full solid state dialing and you can choose from the front panel either a fast or slow dial rate.
- No relays are used, orly solid state switching This eliminates a trouble spot many radios encounter.
- KDK has a so eliminated another trouble soot by completely hand wiring each racio. No internal plugs to become intermittant and no wire wraps either, just good solid wiring.

ORDER NOW DIRECT CALL TOLL FREE 800-251-4141

This number for DROERS ONLY!

Mail Order - COD - Bank Cards





HOURS — 9:00 - 5:00 CST Monday - Saturday Phone (615) 865-7949 Telex 80-8327

- KD < gives you one of the hottest receivers you can find. By using UHF (not VHF) dual gate MOS-FETs with electronic auto tuning for the RF amplifier and the first mixer, you have a combination of ultra sensitivity and maximum quietness.
- The audio output stage in the 2025A Mk II uses an integrated circuit which has internal protection against over-voltage and shorted Itput conditions. Plus it is a high audio output chip just what you need in a noisy mobile situation.
- The transmitter uses direct VCO varicap modulation for true FM Your transmitted audio sounds as it should; crisp, clear and natural.
- The power output stage of the 2025A Mk II will not break down even with an infinite VSWR load, and uses heavy duty solid state antenna switching with a four stage low pass filter. All this gives you an exceptionally clean, spur free output.
- ●K ⊃K has included an adjustable sub audible tone circuit which can also be used for CTCSS or tone burst on transmit. Again, more features!
- Size is 2 7/10" high 7 1/8" wide 9 1/2" deep.
- You can switch from 25 watts to 3 watts low power.
- And, of course, the DC cable is included along with the micrcphone and mebile mounting bracket.

Write for brochure - Dealer inquiries invited!

Warranty information available at your dealer

Company reserves the right to change specifications without notice.

Exclusive US Distributor — Dealers Welcome!

ORDER DIRECT

OR AT YOUR DEALER!

Distributed by:



KDK DISTRIBUTING CO., INC.

617 SOUTH GALLATIN ROAD — MADISON, TN 37115 Phone (615) 865-7949

1966 HEIL LTD has built for groups such as the WHO STONES DOLLY PARTON and recording the amateur radio field

\$4995 add \$3.00

shipping

- ·High quality speech audio
- Increase talk power, 10dB!
- Equalize any microphone
- Be proud of your signal
- •Installs easily in mic lead •Brighten up MC-50 mics
- Put good lows in D-104



HEIL, LTD. Marissa, IL 62257 618-295-3000

J 127

MICROPHONE EQUALIZER




MODEL EQ 200

Most signals contain excessive lows very few highs that cause them to be muddy sounding. hard to copy, lacking an liculation and prescence of sibilance (§ & I sounds). These an noying conditions are NOT solved by audio processing. The answer is EQUALIZATION. Just as broadcasters and recording. studios EQ their mic lines, the EQ 200 allows you to reduce distortion add clearity, prescence and sibilance

The card also has a Two Tone Generator circuit. By installing a components, you can properly tune your SSB transmitter Two Tone parts Kit \$7.00

VoCom Power Amplifiers

Drive Level	Output Power	Model Number
150-200 mw	25W	2C025-200 mW
1.5 W	20-25W	2C025-2W
1.5W	45-50W	2C050-2W
1.5W	80-90W	2C100-2/25
2W-5W	>30W	2C025-2W
2W-5W	>50W	2C050-2W
2W-5W	>100W	2C100-2/25
10W	100W	2C100-10/25
25W	100W	2C100-2/25
25W	100W	2C100-10/25



with range-extending products from VoCom

25, 50, or 100 Watts Power - Whatever your present output level — from 200 mW hand-held on "battery saver" mode to 25W mo-bile or base — you can use that to drive a compact, 12V power amp from VoCom for much more talk-out power (see chart). Each model has a front panel switch to let you go "barefoot" for short hauls, plus an L.E.D. indicator to show the mode you're in. Full 10 MHz bandwidth gives you virtually unchanged power across the entire 2-meter band. High efficiency design holds down generated heat, low input VSWR saves battery drain by your radio's final amp. Use the chart to see which VoCom Power Amplifier gives you the power out you'd like from the power that you now have.

Power Pocket™ Mobile Amplifier/Charger - Simply plug in your Icom IC-2A(T) and you have a 25W synthesized mobile rig take it out again, all charged and ready, when you want hand-held operation. Accepts any IC-2A version. Delivers 25W RF output, 21/2W audio with 4" speaker to overcome road noise. Charge pocket accepts all lcom battery packs, has independent charging switch, indicator. Mic preamp makes Power Pocket compatible with any mobile microphone and with, Icom speaker/mic.

5/8 HT Gain Antenna boosts reception while giving your hand-held full quieting out of spots you're nearly dead in with a rubber duck; provides excellent improvement. Only 8" telescoped, 47" extended. Better than 1.5:1 VSWR. BNC connector.

Spring-loaded 1/4 wave antenna and 4" stubby duck also available. See your favorite amateur radio dealer.

PRODUCTS CORPORATION

65 East Palatine Road Prospect Heights, IL 60070

(312) 459-3680

Icom and IC-2A are trademarks of Jcom-America Inc Power Pocket and VoCom are trademarks of VoCom Products Corp. 9 1982 by VoCom Products Corp.

WORLD TIME WATCH

the first microprocessor watch made especially for hams



24 hr. timer microprocessor

water resistant

solar assist

New Low Price -\$59.95

The HAM-1 functions include local time. world time, (G.M.T. too) count-up and count down chronometer, day, month, date, alarm and hourly chime. It's ideal for log-keeping, DX time conversion and 10 minute I.D. timing. The HAM-1 features a high contrast Seiko display and solar cell battery assist. Battery life is better than 4 years. The HAM-1 is water resistant to 20 meters, the case is 100% solid stainless steel and the crystal is scratch resistant mineral glass. The HAM-1 is rugged and durable and has a 1 year warranty

2 METER AMPLIFIER \$39.95



• 2 Watts In, 10 Watts Out • V.S.W.R. Protected Can be Used for F.M. & S.S. B. • Led Status Indicators • Low Loss SO-239 Connectors • Current Drain Less Than 2.5A at 13.6 V.D.C. • Massive Heatsink Built In T/R Switch

TEMPO S-1 UPGRADE KITS \$39.95

Upgrade your early Tempo S-1 to current Production Specifications, kits include: • 450 M.A.H. Battery Pack • New Case Assembly • All New Escutcheons • Spkr./Mic. Jack w/Dust Cap • New Earphone & Jack • P.C.B. and Parts for Easy Installation . Detailed Instruction Manual . For Radios With & Without T.T Pad

Other Accessories Available:

Spkr/Mic. Designed for S-1's. . . \$24.95 Heavy Duty Belt Clip. 7.50 Flex Antenna 6.00

To Order Call or Write to:

ADVANCED COMMUNICATIONS INTERNATIONAL 2411 Lincoln Avenue Belmont, CA. 94002 U.S.A. (415) 595-3949 V 448

Add \$3.00 per order for shipping & handling. California residents add 6% sales tax. Visa, Master Charge accepted.

SMP 2300 MHz MICROWAVE

UCC-1 DOWNCONVERTER KIT

Includes quality PC board, NE02137 xstrs, molded coils, all PC board parts, .141 semi-rigid coax, and 12 page instruction book. 22 db gain; 5.5 db NF.

UCC-2 DOWNCONVERTER KIT

\$42.00

The UCC-1 with NE64535 high gain RF transistor.

\$43.00

DELUXE DOWNCONVERTER KIT The UCC-1 kit with extras. Includes thermal drift stabilization, low-temp solder, F-61 and F-59 connectors, TV matching xfmr, plans for many types of antennas, and very detailed 26 page instruction manual. Recommended for the first time builder.

DELUXE DOWNCONVERTER KIT

The SMC-1 with NE64535 high gain RF transistor.

DELUXE POWER SUPPLY KIT Quality case and smooth tuning MIL spec. pot. Complete with 2 ft. cable & matching xfmr. Other power supply kits from \$27.95.

RFA-1 2-STAGE SELECTIVE PREAMP

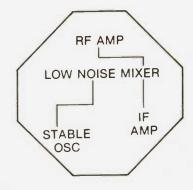
"Stopsign" shape mates with downconverter board. Selective filter reduces image noise. 16 db net gain.

ANT-4 DISK YAGI ANTENNA KIT

\$30.00

32 element disk yagi with 12 inch weatherproof housing. Now includes adjustable mounting bracket! (Threaded rod not included).

COMPARE PERFORMANCE WITH "BARGAIN" KITS!



WE PAY ALL SHIPPING CHARGES! **DISCOUNTS ON ORDERS OVER \$100.00** SEND SASE FOR COMPLETE LINE OF KITS

SMP

Superior Microwave Products, Inc.

P.O. Box 1241 Vienna, Virginia 22180

VISA

× 376

Information & VA/DC Area

Orders Only

703-255-2918

800-368-3028

THE RTTY ANSWER



700 TAYLOR RD DLUMBUS, OHIO 43230 (614) 864-2464

VISA OR MASTER CHARGE ACCEPTED IMMEDIATE DELIVERY

THINKING OF RTTY?? **DEDICATED SYSTEM? SOFTWARE?** APPLE ... TRS ... HEATH INTERFACE? PERFORMANCE? PRICE? We know you have questions ... check our answers. Call today for information on our terminal units!

J. Richard Christian WA4CVP Route 1, Box 209-W Creola AL 36525

'Lite Receiver IV

- part I: building it is a breeze

his is the first installment of a two-part article on a complete, simple, home-brew satellite TV receiver. If you have been following our satellite TV articles in 73, you know that it is possible to build a

home-brew LNA. And, with our simple downconverter, you have all of the hard parts of your home satellite TV system complete!

The LNA was described in the February, 1982, issue of 73, and the downconverter was described in the March, 1982, issue. With these two additional articles, you can easily build

a complete, reasonablypriced satellite TV receiver capable of outperforming commercial units costing several times as much.

And, with the LNA and downconverter complete, you are down to a reasonable frequency with which to work, the 70-MHz intermediate frequency. If you are tired of dealing with

gigahertz, then the remainder of the receiver will be a breeze!

Refer to the block diagram, Fig. 1. As we previously mentioned, the LNA and downconverter were covered in previous articles. In this installment of the receiver article, we will describe the bandpass filter/ i-f amplifier board and the "heart" of the receiver, the video demodulator board. Part II of the 'Lite Receiver IV article will describe the dual audio board and the afc/meter board. The block diagram also shows the interconnections between the various component parts of the system. The power supply board was described in the February LNA article.

Circuit Development

We started on our homebrew system well over a year ago. It took us about seven months to actually get a picture from the bird(s), and we have spent the last six months optimizing our design, simplifying it so that we feel that any

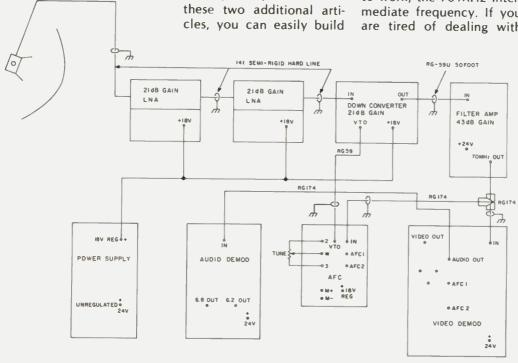



Fig. 1. Block diagram showing interconnections.



One stage of the low noise amplifier (LNA) described in "Job's Own LNA," 73 Magazine, February, 1982.

average technician can easily duplicate our system. You don't have to be a microwave engineer to make it work.

To develop the complete satellite TV receiving system, we used 15 square feet of printed circuit board, 18 pounds of ammonium persulfate etchant for the board, 5 pieces of 10" × 20" photo reversing film making negatives for boards, 48 pounds of coffee, and 32 cartons of cigarettes. We designed, built, and debugged approximately 40 individual printed circuit boards trying various circuits.


We will describe as we go some of the things we tried that either didn't work or didn't meet our expectations. During our development, we were extremely fortunate to have a professional video technician, Alex Guarino WA4OCG, to critique our received signal video and offer suggestions on improving it. Alex now favorably compares our received video with the commercial cable TV installations with which he is familiar.

We had never seen a satellite TV installation before we got our homebrew system working and, during the development of our system, we did not have

access to any test equipment that functions on the satellite TV frequencies. The only test equipment used to debug the system was an old Heathkit Tunnel Dipper (grid-dip meter), a sweep generator, a marker generator, and a 5-MHz Heathkit oscilloscope. So. if we can make a receiver work with our very limited test equipment, we feel that any average technician, using our proven PC board designs, can easily duplicate our system.

The "IV" in the 'Lite Receiver IV* signifies that it is the fourth generation receiver that we have built. The last two were built from the exact PC boards which are in these articles,

*'Lite Receiver IV is a trademark of Martcomm, Inc.



Complete LNA with bias power supplies.

and they worked the first time power was applied!

70-MHz Bandpass Filter and I-f Amplifier

Just like your ham band receiver, the signal from the mixer contains many signals and noise. Therefore, the first step after the mixer is to clean up the signal and eliminate all frequencies we don't need. The output of the mixer is a low-level signal of approximately —50 dBm. Refer to Fig. 2, the filter/amplifier schematic. This low-level signal is applied to IC A-1, a Motorola MWA-120 broadband amplifier with 14 dB of gain.

70-MHz Bandpass Filter/i-f Amplifier Parts List

- 1 2-1/4" × 4" × 2-1/2" minibox, Bud CU-3003A
- 1 PC board, double-sided (Martcomm, Inc., Box 74, Mobile AL 36601)
- 3 MWA-120 ICs
- 1 7815 voltage regulator
- 2 1-uF tantalum capacitors, 35 volts
- 3 470-Ohm, 1/2-Watt resistors
- 2 2200-Ohm, 1/4-Watt resistors
- 1 470-Ohm, 1/4-Watt resistor
- 1 51-Ohm or 47-Ohm 1/4-Watt resistor
- 2 .01-uF disc ceramic capacitors
- 2 J. W. Miller coils, L1 and L4, 49A678MPC, .60-.074 uH
- 1 J. W. Miller coil, L5, 49A347MPC, .250-.415 uH
- 2 J. W. Miller coils, L2 and L3, 49A537MPC, .393-.657 uH

Total cost is approximately \$60.00.

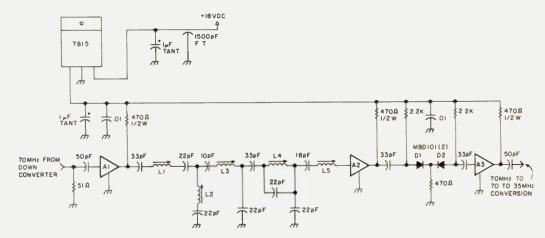



Fig. 2. 70-MHz filter/amplifier schematic.



Power supply for the entire receiver. It was described with "Job's Own LNA," 73 Magazine, February, 1982.

The output of IC A1 is fed to the 70-MHz bandpass filter consisting of coils L1 to L5 and their associated capacitors. The bandpass filter has a center frequency of 70 MHz and a 30-MHz bandwidth at the -3 dB points. The output of the filter is applied to IC A2, another MWA-120, for additional gain, and then through hot-carrier diodes

D1 and D2 for some limiting. The output of the diodes feeds another MWA-120, A3, for another 14 dB of gain. The total gain of the 70-MHz stages, less the filter insertion loss, is approximately 43 dB.

A PC board for the filter/amplifier and a parts overlay are shown in Fig. 3 and Fig. 4, respectively.

A phase-locked loop

(PLL) was chosen for the video detector since it can demodulate very low signal levels. But the PLL is prone to overload, so one stage of limiting using hot-carrier diodes was needed to smooth the signal level. Limiting is necessary because signal levels vary from transponder to transponder.

Printed Circuit Board

The PC board was designed to accept readilyavailable components. We found that the J. W. Miller pre-wound PC coils, although relatively expensive, are simple to work with and the filter can be duplicated more easily with known inductance values. The entire assembly fits in a $4''x 2-1/4'' \times 2-1/2''$ minibox with the input and output coax connectors being either BNC or type F. The +18 volts dc required for the MWA-120s is brought into the minibox through a 1500-pF feedthrough capacitor which is bolted to the

minibox. The 1500-pF value is not critical, and you can substitute any reasonably close value. A word of caution about the Motorola MWA-120s. Buy them only from prime sources. We have had bad luck with the 120s, with about one out of three being bad. So, buy a couple of extras, just in case.

Construction

Construction is very simple if you use the doublesided printed circuit board layout shown in Fig. 3. A parts overlay is shown in Fig. 4.

First, mount the MWA-120s on the component side of the PC board. Be sure that they lie against the copper backplane and that the pins are in the correct holes. Solder the IC tab to the backplane. Then solder and clip the excess leads on the bottom of the board. Install the 3 feedthrough jumper wires very close to the ground pin of the MWA-120s. You can use a piece of resistor lead for the feedthrough jumper wires. Be sure to solder the jumper wires on both the bottom and top of the board.

Now install and solder the remaining components on the board. Some of the components are a tight fit due to the very compact size of the assembly. After the PC board assembly is complete, check to be sure that all components are in their proper place and that there are no solder bridges.

Next, drill the 3 holes in the minibox for the coax connectors and the feedthrough capacitor. Also drill the 4 holes for the PC board standoffs, which can be either regular standoffs or long 6-32 screws. Since the Bud minibox is 2-1/4" high and this height is not needed, we cut ours down to 1-1/2" high. When the box has been prepared, install the 1" standoff spacers. Use cutoff resistor

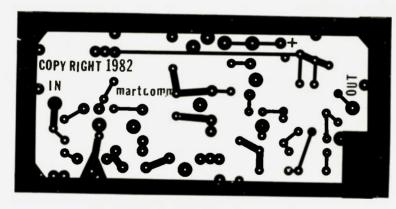


Fig. 3. PC board for the filter/amplifier.

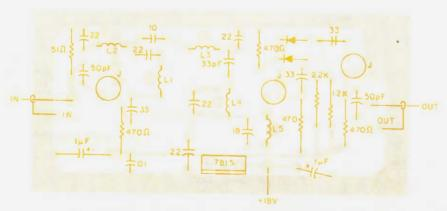



Fig. 4. Component layout for the filter/amplifier board.



Electronics 4558 Auburn Blvd , Sacramento, CA 95840 (916) 452-0193



Top view of the video demodulator board.

leads or small pieces of bare wire to connect the center conductor of the coax connectors to the PC board. Use the same technique to connect the +18 volts dc from the feedthrough capacitor to the board. Note that the board is installed in the minibox with the trace side toward the top of the box. There are holes in the PC board to allow access to the filter coils from the bottom of the board. This completes the construction of the board. Now comes the fun part, aligning the filter.

Tune-Up

The filter alignment is not nearly as difficult as everyone would have you believe. You can tune it in one of two ways: 1) with a sweepmarker generator and oscilloscope with a demodulator probe, or 2) with the receiver tuning meter (which is incorporated on the afc/meter board). We don't recommend using the

tuning meter approach; the result was as good as using the sweep generator, but you have to have a lot of patience to do it that way.

To align the filter using the sweep generator and marker generator, connect the output of the sweep generator to the input of the filter (marked "IN" on the PC board). Connect the scope's demodulator probe to the output (marked "OUT" on the PC board). See Fig. 5. Preset all coil slugs to mid-position in the coil forms. Apply power (+18 to +23 volts dc) and with a voltmeter, check the output of the voltage regulator. It should be +15 volts. Next check the voltage from ground to each MWA-120/470-Ohm, 1/2-Watt resistor junction. The voltage should be approximately +5 volts at each of the three points. If your wiring is OK and the voltage is wrong, then you probably have a bad MWA-120. If this is the case, replace it.

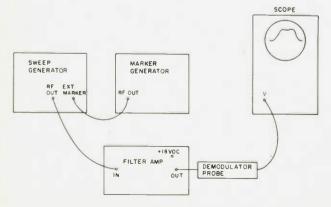



Fig. 5. Alignment setup for the filter/amplifier.



Bottom view of the video demodulator board.

Start with as low an rf level from the sweep generator as can be seen on the oscilloscope. Reduce the rf level as alignment proceeds. See Fig. 6 for the desired bandpass shape. If the sweep is set too wide on the sweep generator, a spike will appear on the left side of the scope trace at approximately 110 MHz. Don't worry; the spike is the second harmonic of the 55-MHz coil resonance. Patience and persistence will reward you with a properly aligned filter. Just remember to make small changes in inductance. For the record, it took us about a day to align the first filter we built from Radio Shack's 100 for \$2.95 coil-form special. The filter built with the Miller coils took only 15 minutes to align!

Video Demodulator

Our first attempt at demodulation used the NE564. It worked for about 5 minutes before the IC got

hot and quit working. We experimented extensively with the 564, ultimately arriving at a configuration which, although very simple, permits adjustment of the critical operating voltages. Our final configuration allows you to optimize for your particular NE564. But, being the experimenters that we are, we wanted to try more traditional ways of demodulating an FM signal.

We tried a bridge discriminator and the "classic" Travis discriminator. They worked, but believe us, aligning a traditional-type discriminator for a 30-MHz-wide signal is a real chore. The traditional types also require a much stronger signal, so extra stages of i-f amplification and limiting were needed. The result offered only marginally better performance over our final 564 design.

We also tried a 70-MHzto-35-MHz divider so that the 564 would operate com-

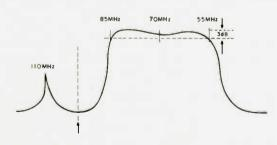


Fig. 6. Typical scope display. A spike will show up on the display at 110 MHz if the sweep generator is set to sweep too wide. This will not cause a problem. It is the second harmonic of the 55-MHz coil resonance.

Introducing the **Universal Communication's DL-2000** Satellite TV Receiver The LATEST in state-of-the-art TVRO Equipment **FEATURES:**

- · Built in modulator
- Built in Scan to aid in satellite tracking
- Built in metering
- True wide-band threshold extension
- Video polarity shift
- Variable sound tuning

Accessories

LNAs: \$595 and up **Power Supplies** Feedhorns and Antennas

NIVERSAL OMMUNICATIONS

P.O. Box \$39 Arlington, TX 76004-0339

- Active clamping circuit, true clamp not diode
- Switchable LNA power down coax
- Atmospheric tested down to 50°F
- Local oscillator leakage minimized by special mixer design
- Add-on remote control only \$38.50 extra

Price \$749.95 each \$699.95 in lots of 10 or more

OUR PRODUCT MAY BE COPIED. BUT THE PERFORMANCE IS NEVER EQUAL! FD

(817) 860-1641



pletely within its specifications. Only slightly better performance was obtained. primarily reduced smearing of bright colors. The divider approach required extra i-f amplification, too. So back to the Signetics NE564 and its simplicity.

NE564 Specifications

The NE564 maximum specifications which concern us are as follows: pin

1-12 volts dc, pin 10-6 volts dc, for a 75-MHz lock frequency at 0 degrees Centigrade. We reduced the pin 1 supply voltage to 8 volts dc and made the pin 10 voltage-controlled-oscillator (vco) supply voltage adjustable through a 1k pot. To try to keep the 564 as cool as possible, a small IC-type heat sink is glued to its top. Otherwise, the circuit is the "typical" FM de-

modulator circuit from the Signetics application notes. The circuit is very simple and gives excellent results. Although the PLL is being pushed a little beyond its specifications, we have found only one 564 out of half a dozen that gave marginal performance. The marginal performer only lasted an hour; it probably was defective to start with. Again. as with

MWA-120s, you should buy your 564 from a reputable supplier and avoid the surplus outlets. You might want to buy an extra just in case yours doesn't want to hack it at 70 MHz.

Circuit Description

Refer to the video demodulator schematic, Fig. 7. The output of the 564 is dc-coupled to the base of a 2N2222 transistor. The

Video Demodulator **Parts List**

- 1 NE564 IC
- 1 NE592 IC
- 3 2N2222 transistors
- 1 7808 voltage regulator
- 1 7815 voltage regulator
- 1 1k-Ohm pot, PC board mount
- 1 10k-Ohm pot, PC board mount
- 1 2-8-pF variable capacitor, Erie type 538-006A-2-8, or Erie type 518-000A-2.5-9
- 1 100-uH choke
- 12.7-uH choke
- 1 4.7-uH choke
- 1 47-Ohm resistor
- 1 100-Ohm resistor
- 4 150-Ohm resistors
- 1 270-Ohm resistor
- 3 470-Ohm resistors
- 1 510-Ohm resistor
- 1 560-Ohm resistor 2 1k-Ohm resistors

- 1 2.2k-Ohm resistor
- 1 4.7k-Ohm resistor
- 4 10k-Ohm resistors
- 1 12k-Ohm resistor
- 1 22k- to 47k-Ohm resistor, see * on schematic
- 6 .01-uF disc ceramic capacitors
- 3 1-uF, 35-volt tantalum capacitors
- 1 22-uF, 16-volt capacitor
- 1 470-uF, 16-volt capacitor
- 1 6.2-volt zener diode
- 1 MDB-101 hot-carrier diode (1N914 will probably work)
- 2 3-pF silver mica capacitors
- 1 91-pF or 100-pF silver mica capacitor
- 1 300-pF silver mica capacitor
- 1 330-pF silver mica capacitor
- 2 2200-pF silver mica capacitors, or any combination equaling total capacitance of 4400 pF

Note: All resistors 1/4-Watt, carbon composition.

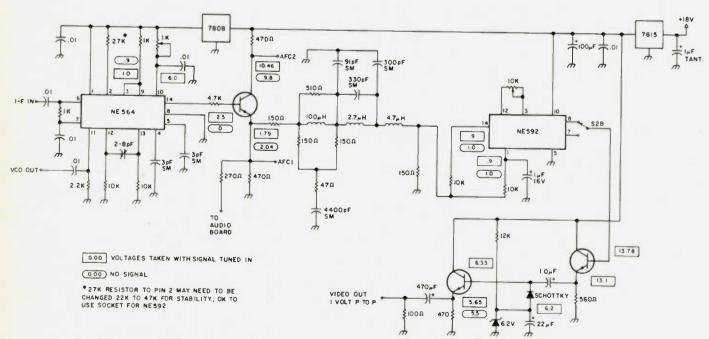


Fig. 7. Video demodulator schematic. The vco capacitor is an Erie type 538-006A-2-8 or 518-000A-2.5-9. All transistors are 2N2222 or 2N706. Set the 1k pot on the NE564 pin 10 for 5 volts. Set the vco to 70 MHz. After the picture is tuned in, adjust the 1k pot for best picture. The pin 10 voltage should be between 4.7 V and 6.0 V. *The 27k resistor to pin 2 may need to be changed (22k to 47k) for stability. It is OK to use a socket for the NE592.

audio and AFC-1 pickoff points are at the emitter of this transistor. The AFC-2 junction point is on the collector of this transistor. The de-emphasis filter also connects to the 2N2222 emitter, and then goes through an audio trap to the NE592 video amplifier.

The NE592 has complementary outputs, which makes it simple to provide video reversal (not all transponders use the same video polarity). The output of the 592 feeds the base of another 2N2222. The emitter of the second 2N2222 is ac-coupled to the base of a third 2N2222 whose base is clamped with a zener diode and a hot-carrier diode to keep the 30-Hz energy dispersal waveform from appearing at the video output. The 30-Hz component, if not removed, will wreck your vertical sync. The 1-volt video output is accoupled and terminated with a 100-Ohm resistor.

Construction

To make construction really simple, a PC board layout and parts overlay is provided. See Fig. 8. The PC board is double-sided G-10. The parts overlay is shown in Fig. 9.

For easiest assembly, install all resistors first and then the capacitors and chokes. Transistors are installed next, being sure that they are properly inserted. Power up the board and check the ouput of the voltage regulators for correct voltage before inserting the ICs. Save the ICs for last. You can use a socket for the NE592, but do not use a socket for the NE564.

Tune-Up

The joy of using the NE564 becomes evident when you get to the alignment procedure. Set the 1k pot and 10k pot at midposition. Apply power. Adjust the 1k pot for 5 volts dc on pin 10 of the 564. Connect a frequency counter or

grid-dip meter to the "VCO out" point on the board and adjust the variable capacitor for a 70-MHz vco frequency. Assuming that you have the rest of your system working, connect the output of the 70-MHz filter i-f

amplifier board to the video demodulator board. With a video monitor attached to the video output. you should have satellite TV! Congratulations!

The final adjustment is made while watching video on your TV. Adjust the 10k pot for 1-volt video out or at least good contrast on your monitor. Now is the time to adjust the 1k pot on pin 10 of the 564. Monitor the pin 10 voltage while adjusting the pot. Changing



Fig. 8. Video demodulator PC board.

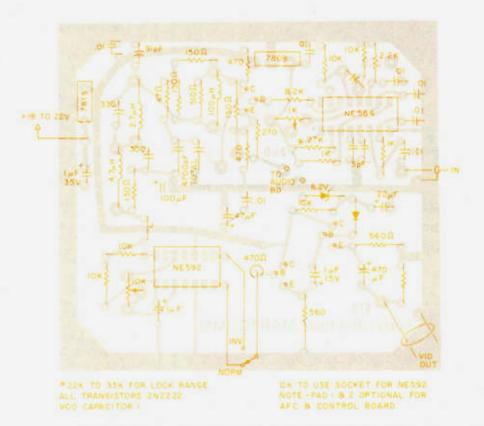



Fig. 9. Component layout for video demodulator board.




The 70-MHz bandpass filter and i-f amplifier before installation in its case.

the voltage on pin 10 also changes the frequency of the vco, so readjust the vco capacitor for 70 MHz after every voltage change. Do not, however, exceed 6

volts on pin 10. Adjust the two pots alternately for best picture and minimum color smear.

If you don't have video. check the voltages as



Side view of the filter/i-f unit after its installation in the case.

shown on the schematic. The values in a rectangular box are with a signal tuned in, and the voltages in the oval boxes are with no signal.

Please, if you write us concerning any of the articles and want an answer. send a self-addressed, stamped envelope for our reply.

Printed circuit boards are available from Martcomm.

Inc., PO Box 74, Mobile AL 36601. The 70-MHz bandpass filter i-f amplifier board is \$12.50 plus \$1.75 for first-class postage and handling. The video demodulator board is \$25.00 plus \$1.75 for first-class postage and handling. Boards for other parts of a satellite TV receiver are available from Martcomm, Inc. Send an SASE for a flyer on availablility and prices.



SATELLITE **TELEVISION** SYSTEMS

WE WILL NOT BE UNDERSOLD!!

Complete Systems, Antennas, Receivers, LNA's & Accessories CALL US TODAY!

812-238-1456

hoosiei

"Nation's Largest Total Communications Distributor" P.O. BOX 3300 • TERRE HAUTE, INDIANA 47803

Interested In DX?

Dick Bash says you need THE COMPLETE IDIOT'S GUIDE TO DX (by Stu Gregg, NF4Z) it:

- you think IRC means International Red Cross you're still working on your DXCC
- you think WAC means a female army person you're not a BIG GUN (yet)
- you think the 'BUREAU' is where you put your socks



PRICE REDUCTION (SEE NEW PRICE BELOW)

The Idiot's Guide pulls no punches and doesn't 'snow' you with nonessentials, but it does unlock some DXers' secrets; for example: How to QSL. What to say, Where to place your antenna, How much power to use, Whose awards can you get, Why and When to use SSB or CW, and much more...things that you need to know, and information that Honor Roll members had to learn the hard way


Dozens of DXers have been interviewed and their suggestions have been included here. Take a tip from the "Big Guns" and use their secrets and tricks

THE COMPLETE IDIOT'S GUIDE TO DX is available at dealers nationwide for only \$9.95, but if you can't stand to wait, rush Dick \$12.45 (which will cover First Class postage). If you live in California, please include 65¢ for Sales Tax. Telephone orders accepted 10 AM#6 PM California time.

BASH EDUCATIONAL SERVICES, INC.

P.O. Box 2115 San Leandro, California 94577 (415)352-5420

V 26



(714) 888-7525

Dealer and Distributor Inquiries Welcome

SHEET METAL WORKERS **PURPOSE** SHEAR PRESS BRAKE SLIP ROLL ALL FUNCTIONS **OPERATE** SIMULTANEOUSLY THE COMPLETE R&D SHOP 24" wide ● 257 lbs. 20" ga. capacity mild steel or .050/.060" ½ hard aluminum

- punches, specia dies, stand available as accessories

SHEAR-NOTCHER



NO DISTORTION . NO BURRS

- continuous shearing
- corner notching
- \$5850
- tab notching nibbling
- plus \$4.00 shipping

Send for your FREE literature and SHEET METALWORKER BULLETIN PACIFIC ONE CORPORATION

410 W. Pacific Coast Hwy. Sulte K 205 Newport Beach, CA 92663 (714) 645-5962

NEW FOR

- 3 Meter (Cassagrain) Feed
- 24 Petals (Aluminum)
- Offset Polar Mount
- Chapparral Super Feed
- One Man Installation possible
- Maximum Gain
- 350 Lbs. Shipping Weight
- Hastings Model 10C

Sug. Retail: \$159500

ALSO FROM HASTINGS

- **Chaparral Feeds**
- **Automation Techniques Receivers**
- Gillaspie & Associates Receivers
- Avantek Cal. Ampl. LNAS
- **Systems**
- Petals Only, Both 10 Ft. and 12 Ft., For the Hobby Minded
- Power Drives For 10 Ft. and 12 Ft. Hastings Antennas



HASTINGS ANTENNA CO.

847 W 1st

Hastings, Nebr. 68901

402-463-3598

TVRO Sound Decoders

- Satellite Central, part VI

There is more than just video up there! Besides the Lucy reruns, you can find special news and entertainment goodies, most of which are carried on separate subcarriers or in the TV vertical interval.

For the moment, let's




Fig. 1. FM subcarriers are located above the video. 6.8 MHz is the most-used frequency for TV sound. An additional eight more 15-kHz audio channels are possible without significant intermod.

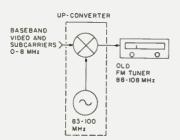


Fig. 2. Use a good mixer and upconvert the video and subcarrier baseband to the commercial FM band for detection on your stereo. Shielding from local interference is very important.

cover just the subcarrier services. While 6.2 MHz and 6.8 MHz are the usual frequencies used for satellite TV audio, other frequencies can be found with such things as background or stereo music, not to mention data and clandestine transmissions. But a typical TVRO receiver may have only two fixed-frequency audio detectors, leaving you wanting more!

How Does It Work

Most satellite audio services are carried on FM subcarriers, but sideband audio does appear in several places. At the uplink site, the subcarrier is applied with the video to the main FM video carrier. Once the main carrier is detected in the receiver, the combined video and audio are split. The video must be de-em-

phasized and the dispersion waveform clamped out (see "Satellite Central," 73, December, 1981, p. 54). But the audio subcarrier still must be demodulated. It is fed through a high-pass filter to a tuned FM detector.

The usual transmission format is wideband FM deviating the subcarrier ± 75 kHz or so. Seventy-five usec pre-emphasis is used. If this sounds strangely like commercial FM, you're right! But the wider bandwidth possible from the video demands that the FM sound subcarrier be placed higher up in frequency than typical TV sound (4.5 MHz). You may find carriers anywhere from 5.4 MHz to nearly 8 MHz, as seen in Fig. 1

You can try several ways to detect satellite subcarriers. Surplus decoder units found at swap meets such as the tube-type Collins SC100C subcarrier demodulator work fine. Just connect a power supply and retune for whatever frequency you want. The coils on the Collins units are easy to tweak. While you can tune by ear, a signal generator always helps.

Another clever way is to mix the subcarrier with a local oscillator and shift it up in frequency to feed a conventional FM tuner. The configuration in Fig. 2 works very well if your tuner is well shielded from local FM interference. Bargain-basement transistor radios don't work too well in this capacity, but some of the old tubetype (low sensitivity) tuners gathering dust in the junk box seem to be perfect. The main advantage to this technique is the ease with which you can tune and the feeling

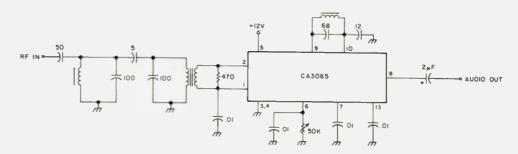


Fig. 3. A typical FM subcarrier decoder. The tuned circuits are adjusted to resonate at the desired frequency. Additional prefiltering may be necessary for best quality. Pin 6 can be grounded for maximum output.

of infinite cleverness or wisdom you may enjoy when you recycle useless iunk!

The Universal Circuit

Or you can build a fixedfrequency detector. The most popular circuit in use today is one using a single IC. Known by such names as the LM3065, CA3065, or MC1358, this simple chip is nothing more than a quadrature detector which forms the guts for most TVset sound circuits. See Fig. 3. The subcarrier feeds a bandpass filter tuned to the appropriate frequency which in turn feeds the chip for detection and de-emphasis.

Deep in its heart of darkness, the chip amplifies the signal into limiting before it is detected. In addition, the chip also contains an electronic attenuator and an output driver amp. A variable resistor from pin 6 to ground controls the electronic attenuator. Minimum resistance gives maximum volume. The distortion specs on the amp are not too sweet so it is best ignored. Besides, you can get nearly 0 dBm out of the bare detector, anyway more than enough to ionize the plastic transistors in any amplifier.

You can build one of these detectors in an evening, but there is a better way. Buy it already built! As I've mentioned before, regular TV sound detectors are just about the same thing, circuitwise, except that they are tuned to 4.5 MHz. They differ from satellite audio ever so slightly in frequency, de-emphasis, and bandwidth. Interestingly enough, the entire sound section for an RCA XL-100 TV contains just such a circuit on the small PC card seen in Fig. 4.

Build It Quick and Dirty

The XL-100 sound modules are available at most TV distributors. They cost about 15 dollars and are a bargain when you consider what your time is worth these days to build one from scratch. Order an RCA part number MAA001A.

The units come tuned to 4.5 MHz for TV sound. Just a few mods will make them tunable from 5 MHz to nearly 8 MHz. Change the value of C290 to 50 pF. Also change C295 to 25 pF. This will shift the unit from 4.5 MHz to about 6.5 MHz. Then solder a .01-uF capacitor from pin 13 on the chip to a ground trace. This sets the de-emphasis to 75 μ sec.

Build a well-regulated supply the easy way by using a molded plug-in dc charger/power supply connected to a large-value capacitor and a 3-terminal regulator as seen in Fig. 5. Just be sure to include the capacitor on the output of the regulator or it will quickly lose its cool in the worst way.

Everything should fit into a small 2×5 box even if you use a soldering gun rather than a pencil iron. See Fig. 6 for an idea on layout. Use whatever connectors you have in your junk box. Nothing is critical except for the mandatory use of coax from the receiver to the unit. The tap-off in the receiver is simply the same place the other sound detectors connect, usually right after video detection.

Tune-up is easy. Use your ear and twist T299 and L299 until you hear sound. A bet-



Fig. 4. Known by TV servicemen as the PM200, this small card holds nearly an entire TV-set sound section. It's a natural for cheap satellite audio recovery.

ter way is to feed your signal generator into the unit while looking at pin 9 on the chip with a scope. Once you see rf, back down the generator below limiting (done by the chip) and peak T299 and L299 for the frequency you want. If you can frequency-modulate the generator, by all means do so and set it for ±75-kHz deviation. Then look at the demodulated audio and adjust L299 for the best waveform. A THD analyzer can be used to improve the distortion specs with a variable resistor in parallel with C295 and L299 to lower the Q.

Next, align the bandpassfilter coils simply by peaking. You may not need the coils at all depending on the prefiltering done in the receiver. The ideal coil adjustment method is to first peak everything including L299. Then short the second coil with a 10-Ohm resistor (you'll need more umph from the rf generator) and peak again. Remove the resistor, back down the generator, and re-peak the second coil.

Bells, Whistles, and Distortion

If the subcarrier decoder is intended as a TV sound detector, you'd better leave the 50k volume-control pot in the circuit so that you can adjust audio drive to a subsequent rf remodulator. If you are feeding another amp, you could just as well forget the pot by grounding pin 10 on the board (pin 6 on the chip). This will set the output at maximum, about 0 dBm across 600 Ohms using a 12- to 16-volt supply.

You can save in the amplifier department, too. The amplifier for an RCA XL-100 is also available. Order MAN002A and use the circuit in Fig. 7 for intercon-

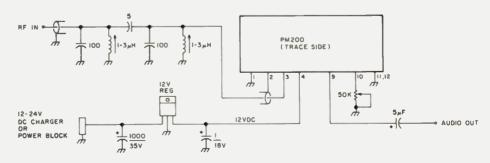


Fig. 5. The PM200 becomes an FM subcarrier decoder with three mods and a few external parts. Use your ear or an rf signal generator to tweak it into operation. Forget the input bandpass network if the receiver already has a high-pass filter for subcarriers.




Fig. 6. Everything but the charger/dc supply should fit in a small box. The PC board already has a hole in it for 6/32 hardware. Mount it on a fiber or plastic standoff.

nection. You'll need a nominal 24 to 26 V dc supply at slightly more than an Amp. Don't expect very hi-fi sound at all.

Subcarrier hunting can be fun. I've discovered some really weird stuff as I dial up and down the band. The list of sources in Table 1 is a good start. So is this project when it comes to jumping into your first home-brew TVRO gadget. Because so many subcarrier frequencies are used, you almost always can use another decoder. We've just scratched the surface of what soon will become that "big database in the sky."

The time is right for you to join in the fun of receiving TV from space. If you have a question regarding the topics we cover here, feel free to drop me a line (letters only, no calls please). Sorry, I can only answer mail that is accompanied by a SASE.

JUST A FEW OF THE MANY SUBCARRIERS ON SATCOMS 1 AND 3R

Transponder	Subcarrier	Program
3 WGN	5.58/5.76 L & R stereo	SMN Pop Music Network
	5.94/6.12 L & R stereo	SMN Country Music Network
	6.30/6.48 L & R stereo	WFMT fine music
	7.695 mono	Seeburg lifestyle music
6 WTBS	6.2 slow scan	UPI Newstime pic and audio
	7.4 slow scan	Woman's Channel pic and audio
	7.4	JISAL easy-listening music
8 CBN	5.58/5.76 L & R stereo	Adult contemporary music EST
	5.94/6.12 L & R stereo	Adult contemporary music CST
	6.30/6.48 L & R stereo	Adult contemporary music PST
	7.56	News
11 MTV	5.80/6.62 L – R & L + R stereo	Music Television Pop Rock

Or listen to what Bob Cooper calls "Good Morning Siberia" on the Russian polar orbit Molniya birds. Look for a signal near 3895 MHz (transponder 10). Then tune your subcarrier detector to 7.5 MHz for an earful!

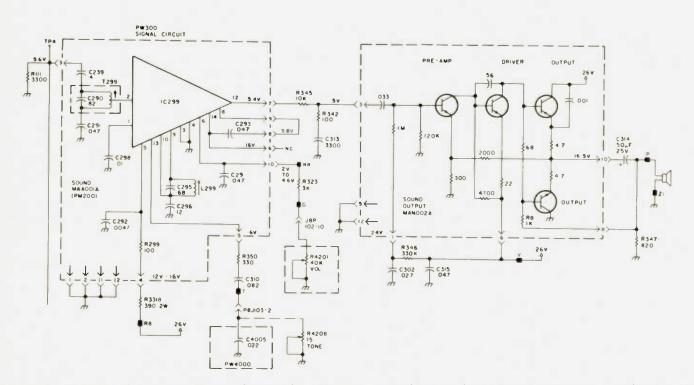


Fig. 7. The PM200 with its companion audio amp form the entire sound section for an RCA XL-100 TV . . . and a cheapo satellite receiver! Don't expect anything but soup-can quality. Your best bet is to skip the XL-100 power amp and simply feed pin 8 on the PM200 through a blocking capacitor to a good amplifier.

MICROWAVE TELEVISION SUBSCRIPTION TELEVISION

EDUCATION MANUAL

\$16.25

Our updated manual includes microwave concepts, antennas, and downconverters. Includes detailed schematics and P.C. board layouts.

UBSCRIPTION TELEVISION EDUCATION MANUAL \$14.95

Two scrambling & decoding systems are explored in depth Signal capture and modifica techniques are presented for educational analysis

AMATEUR MICROWAVE RECEIVER SYSTEM

\$169.95

Continuing in the high quality and performance that you've come to know in the HMRII. This receiver has a new design and increased gain.

INFORMATION PACKAGE ON ALL VIDEO PRODUCTS AND KITS \$2.00 ORDER INFORMATION:

Please add 5% shipping and handling. CA residents ad 6% or 6.5% sales tax. VISA and MASTERCARD at

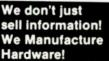
P O Box 26601 -G San Francisco, CA 94126-6601

J 114

Satellite T

Sick of Network TV?

Our receiver lets you get over 75 channels of tele-vision directly from earthorbiting cable TV satel-lites!: HBO, Showtime, super stations, sports and movies worldwide.





From offshore oil rigs, data links to hotels and backyard installations, we wrote the book. Constantly up-

technical information book and catalog gives you all the facts. Inexpensive dishes, feeds, telemetry software, kits and more. Recommended reading by NASA, The Office of Consumer Affairs and quality companies like Rockwell/Collins. Send \$7.95 today! CALL

24-hrs. C.O.D. Hotline (305) 339-7600

SPACECOAST

O. Box 442-D, Altamonte Spgs, FL 32701

SATELLITE TVRO

RECEIVER COOKBOOK

- Build a good, solid understanding of satellite receiver technology.
- Step by step guide of each stage
- Complete theory, schematics, and construction details.

TVRO RECEIVER KIT

- Pre-assembled, tested RF section.
- No complex alignment or special test gear required
- Ultra-low cost/high performance.
- Designed from cookbook circuits.

\$9.95 Cookbook \$159.95 Cookbook plus Kit

Send to:

NORTH COAST MICROWAVE

PO Box 5663, Cleve., Ohio 44101 107

UPDATE YOUR =

- *Beautifully styled
- *Sturdily constructed
- *Angled rear shelf
- *Completely sanded & drilled assembles with a screwdriver
- *Tuning controls at your fingertips
- for ease of operation great for contests
- *Adds a professional touch to hamshack

VISA and Mastercard welcome write for brochure

(In Ohio, add 51/2 % sales tax)

HAMSHACK

P.O. BOX 1578 STOW, OHIO W-F PRODUCTS PHONE: (216) 678-9203

VIDEO STABILIZER KIT .



elched PC Brd

ÞΕL	TMVS-1	KIT			 	55.00Assembled	70 0
JSF	between	two	VCR	5			

MODEL TMVS-1RF KIT..........79.00 Assembled (Built in RF Modulator for direct connection from VCR to TV)

Complire high quality home satellite systems available now from \$3895. All systems include heavy duty polar mount. Send \$1.00 for information packet & pricing refundable on any order.

If not satisfied return within 30 days

TERMS: COD. MONEY ORDERS, BANK CARDS

AMATEUR KITS

\$35.00

2300 MHZ CONVERTER KIT...

Includes PC board, part. Hi instruction manual
SELECTIVE PREAMP
VARIABLE POWER SUPPLY
DELUXE 2300 MHZ CONVERTER KIT

For use with Deli	axi Converter \$24.95
KD-44 DISH KI	T
KD-22 DISH KI	T



P.O. BOX 14116 **ARLINGTON, TEXAS 76013** 817-860-5440 V 328

Star View



STAR VIEW MODEL 12K

- Complete System
- Easy to Install
- Reasonably Priced
- UPS Shippable Weight 125 Pounds
- More than 100 Channels Accessible

THE STAR VIEW 12K SYSTEM KIT CONTAINS:

- 12 Foot Antenna
- Azimuth Elevation Mount
- 24 Channel Receiver
- 120 ° Low Noise Amplifier
- Feed Horn
- Cables & Connectors
- No Modular Included

(May be ordered separately for \$79.95)

Available through your local Craig Star View dealer • Call or write for information • Dealership inquiries welcome • Price subject to change without notice.

H&R COMMUNICATIONS, INC. Subsidiary of Craig Corp. Route 3, Box 103G

Pocahontas, Arkansas 72455

Call 800-643-0102 or 501-647-2291

Your own satellite TV system for \$2,586.00

10 FT. PARABOLIC

What the system will do:

You can receive up to 60 channels of T.V. direct from satellites to your home receiver, Movies, sporting events. religious programs, other T.V. stations, and much more.

What the system includes:

- 1. 10 ft. fiberglass dish made of reflective metal bond with fiberglass. Weather-resistant and virtually maintenance-free. Dish comes in 4 sections
- 2. Single pedestal heavy duty polar mount for extra strength and installation simplicity; easy satellite to satellite adjustment.
- 3. Four pole rotator mount for more stability, square tube legs and rotator included.
- 4. All aluminum LNA mount and horn holder for accurate aiming of LNA. All aluminum, weather-proof LNA
- 5. Drake ESR-24 Receiver or Auto-Tech Receiver. Your choice. Down converter located at the dish.
 - 6. Amplica or Avantek LNA 120°
 - 7. Chapparel Feed Horn for unsurpassed quality.
- 8. All accessories included.

ALSO 13 FT. PARABOLIC DISHES

Complete Systems, Receivers. Antennas, LNA's & Accessories

CALL US TODAY! 901-795-4504

TENNESSEE ELECTRONICS - 109 P.O. BOX 181108 MEMPHIS, TENNESSEE 38118

APPLIED INVENTION O

GaAs FETS by MITSUBISHI

(0 25dB NF at 144 MHz MGF-1200 (0.25dB NF at 1.144 MHz!)
MGF-1400 (25X6Z73) MGF-1402 (75X0GM
1412 (25X6Z75) TESTEO and GENERAKTHROUGH
1403 (F. GAAS FOR NEW LOW, LOW Nose amp

MITSUBISHI X BAND Hybrid Integrated Circuits with Dielectric Resonator (0 12MHz/°C) GaAs FET Oscillators FO-1010X = 10 4 GHz, 15mw out, UER100 Flange \$37 FO-1210Y - 11 5 or 12 0 GHz, UER120 Flange FO-UP11KF Heterodyne receiver, 10 468 GHz LO. \$34.25

Shottky mixer, high or low injection \$34-25
All modules tuneable ± 150 MHz, oscillators can be optically FM'd with IR (suggest LD271 below)
X Band Horn antenna (15dB UER100/WR190 Flange) \$16-00

Components

NEW! RETICON R5620 digitally programmed Universal Active Filter. Switched capacitor type NO external components, 16pin DIP \$12.00

 VITRAMON 7800 Microwave Rated caps for bypass/coupling

 7802P7G02 0 7-1 4GHz
 7800P7G04 1 3 · 2 6GHz

 7800P7G01 2 6 · 4 2GHz
 5 for \$5 00

VOLTRONICS ultra-miniature shuttle caps and HI Q piston caps
Shuttle CP2 0 1-2 5pf CP10 0 5-9 0pf \$3 19
Piston ET9Q 0 6-9pf, Q = 5000 @ 100 MHz \$3 41

SOLDER-IN DISK CAPACITORS for VHF-UHF bypassing RMC JF series 100, 220, 470, 680pt 10 for \$2.50

OPTOFLECTRONICS from MITSURISHLand SIEMENS MITSUBISHI ML3001 LASER DIODES 3mW at 830 nm CW 30mA threshold, built in monitor \$200 ea SIEMENS: LD271 high efficiency IR LED, 15 mW \$0.75 BPW 34 fast large area PIN detector \$3 00

THERMOELECTRIC HEAT PUMPS for temperature control MELCOR FRIGICHIPS \$21 · \$38 Call for data

MINIMUM ORDER \$5.00, ADD POSTAGE & HANDLING N Y STATE RESIDENTS ADD 6% SALES TAX SEND S A S E FOR CATALOG

R.D.2 ROUTE 21 HILLSDALE, NY 12529 518-325-3911 71

000000000000

Take it from Mainerd . . .

You'll have the best matched pair in town!"

Matching your antenna and transmitter requires the accuracy of our 1000-A RF Wattmeter for serious DXing. Trimming your antenna for the frequency you're working ensures you'll get maximum power out and minimum reflected power back. Get more reach with the best matched pair in town.

You can depend on Dielectric, THE MAINE SOURCE™for 2-year-warranted RF products quality meters, couplers

●1981 Dielectric Communications

17 س

Call us for more information and the name of your nearest dealer.



We're a Courage Center HANDI-HAM supporter.

New England integrity and craftsmanship ... as traditional as Maine Lobster.

DIELECTRIC COMMUNICATIONS

A UNIT OF GENERAL SIGNAL

Raymond, Maine 04071 USA / 207-655-4555 / 800-341-9678 / TWX 710-229-6890

SATELLITE TELEVISION FEED HORN



MADE FROM .0508 BRASS

Used with a PARABOLIC DISH having a focal length to diameter ratio [f/0] .3 to .45

Frequency range 3.30 GHz to 4.90 GHz

Fits a standard CPR 229 flange on the LNA

Introductory offer: \$30.00 Postnaid USA

Mastercard - Money order - Cashier Check

For an additional charge we will adapt this feed

horn to your INA.

FRIEDSAM TV HARDWARE P.O. BOX 311 112 WEST MAIN STREET MARSHALLVILLE, GEORGIA 31057 ✓ 116 912-967-2828

Enjoy Satellite TV Now



Better than Cable TV-Over 200 TV and radio services. Why waste money? Learn the whole story and build a video system the family can enjoy. No commercials. FREE movies, sports and Vegas shows-worldwide, crystal clear reception connects to any TV set. Big (8 x 11 in.) book loaded with details, photos, plans, kits-TELLS EVERYTHING! Satisfaction Guaranteed. Send \$7.95 TOOAY! Add \$2 00 for 1st class (air mail) or call our 24 hour C O D rush order line (305) 862-5068. GLOBAL ELECTRONICS.

COMMUNICATIONS, INC.

P.O. Box 219-H, Maitland, Florida 32751

PRESENTS SCEPTOR'S MODEL 300

Satellite receiver with downconverter and new

SAT-TRAC meter circuit

- *Fully tunable
- *Tune—scan
- *Inverted video
- *Tunable audio
- *Power supplies *Remote control

Complete Systems Available! **DEALERS and DISTRIBUTORS**

Rock Rapids, Iowa 51246 (712) 472-2213

NEEDED! P.O. Box 425 808 1st Avenue

RF POWER

ONE BILLION WATTS IN STOCK

Your One Stop Source for RF Powers Tubes and Transistors

FATHER'S DAY SPECIALS

3-400Z	\$100.00	5894B	\$ 55.00
3-500Z	95.00	6146B	7.95
3-1000Z	350.00	6146W	14.00
4CX250B	59.00	8643	85.00
6LF6	6.00	8873	215.00
6MJ6	6.33	8874	215.00
12BY7	2.55	8875	215.00
572B	39.50	8908	12.50
811A	11.00	8950	9.95

RF TRANSISTORS

2-30 Mhz RF23, RF13 (RFG) 50W 12.5V 14.00 (Premium Replacement for MRF450 & MRF450A) RF43, RF33 (RFG) 70W 12.5V 16.00 (Premium Replacements for MRF455 & MRF455A) CD2545 (CTC) 50W 12.5V Flange 24.00 SD1451 (SSM) 12.5V Flange 15.00 60W SD1076 (SSM) 80W 12.5V Flange 19.88 12.5V Flange 18.50 **RF85** (RFG) 80 W MRF458 (MOTO) 80W 12.5V Flange 19.88

VHF 150-175 Mbz

B40 12 (CTCI 40W 12.5V Stud 16.00 2N5591 (SSM) 25W 12.5V Stud 10.50 12.5V Stud 2N6063 (SSMI 25W 9.95 2N6097 (SSM) 40WPNP 12.5V Flange 15.95 MRF247 (MOTO) 75W 12.5V Flange 33.00 12.5V Flange 31.00 (SSM) SD1416 70 W RF13.RF23 also replaces 2N6084-MRF224 14.00

UHF 450-512M11Z

2N5946 (SSM1 10W 12.5V Stud 12.95 MHW710-2 (MOTO) 13W 12.5V Module 19 59.00 db Gain

CM60-12A (CTC) 60W 12.5V Flange 42.95

MINIMUM ORDER \$30.00

CALL TOLL-FREE 800-645-2322 (N.Y. State 516-536-8868)

Include \$3.00 for U.P.S. Charges

R F Gain, Ltd.

100 Merrick Road Rockville Centre. New York 11570 -42 TWX 510-225-7508

Dual Stage Microwave Preamplifier

Install the Ampire 2001 in your microwave receiving system to improve the noise figure and system gain.

- . 2.0 to 2.6 GHz band
- 3.5 dB noise figure
- 22 dB gain
- 12 to 18 vdc
- 30 ma current
- · Zener regulated
- Diode protected
- · Interface cables included
- 90 day warranty · Fully assembled, NOT a kit!

.129°5 Ampire 2001 \$149° Ampire 2001N ... Shipping: USA ... \$200 Foreign ... \$1000



TEM Microwave Corp

22518 - 97th Avenue No Corcoran, MN 55374

612-498-8014

-135

MICROWAVE ANTENNAS & KITS

- MICROWAVE DOWNCONVERTERS
- PARABOLIC ANTENNAS
- MICROWAVE PRE-AMPS
- · HEAVY DUTY TRIPODS
- MICROWAVE PARTS & COMPONENTS

Your source of supplies for the fastest growing field of communications. Here is a low cost entry into the fascinating area of microwave technology. We offer a complete line of antennas, receivers, pre-amps, power supplies, etc Call or write for details.



DATA SERVICE CO.

3110 Evelyn Street Roseville, MN 55113 612-636-9469

\$55 Off! **ALLIANCE** Dual-Speed ROTOR for HAMS

ALLIANCE HD-73 Dual-Speed rotor for Medium sized Ham antennas. Strong aluminum construction with hardened-heavy pitch steel gears & 100 ball bearings. Rated for up to 10.7 ft2 wind load area & 1000 lb vertical load. 450 in/lbs starting torque. Mounts intower, on tower or mast; accepts 1%"-21/2" O.D. mast. Rotates at (1) RPM for moving over a large arc or slow for peaking signals. Automatic brake system, large 316 meter, calibrated S-W-N-E-S in 10° increments. Black case, brushed aluminum front panel & bezel. 17 lbs. Regular \$15495 - Sale Price \$9995

Order direct from this ad. Send Check or Money Order. For prompt shipment, Call TOLL FREE and use your MASTERCARD or VISA; COD orders accepted. Allow \$7 for UPS shipping charges in the 48 States.





AMATEUR ELECTRONIC SUPPLY®

4828 W. Fond du Lac Avenue Milwaukee, Wisconsin 53216 Phone: (414) 442-4200

Wisconsin WATS: 1-800-242-5195 Nationwide WATS: 1-800-558-0411

AES Branch Stores in: Clearwater, FL . Orlando, FL • Wickliffe, OH • Las Vegas, NV

SATELLITE TV SYSTEMS

ALUMINUM HORNS

"COMPARE OUR QUALITY, PRICES AND SERVICE!"

WE MANUFACTURE

PARABOLIC DISHES MOTORIZATION SYSTEMS POLAR MOUNTS LNA HOLDERS

DEMO TRAILERS WESTOCK

WASHBURN KLM

AVANTEK **CABLE & CONNECTORS** GARDINER SWITCHES & HARDWARE

CALL, WRITE OR / FOR OUR LATEST BROCHURE AND PRICES.

LEWIS CONSTRUCTION CO. 452 AUSTIN C. LEWIS K4GGC P.O. BOX 100 901-784-2191 HUMBOLDT TN. 38343

"IN BUSINESS AT THIS LOCATION SINCE 1964"



■ NO WARP, CHIP, OR DELAMINATION MOUNT

ALL-STEEL, ONE-PIECE

■ ACCURATELY MACHINED

■ 8'41/2 " OVERALL DIAMETER WITH MOUNTING RING

Write for quantity discount

DAKOTA MICROWAVE

P.O. BOX 27002 **GOLDEN VALLEY, MN 55411**



AT MINNEAPOLIS MN.

Omni-Gain: A Collinear for 70 and 23 Cm

coax comes alive

Mike Collis WA6SVT 7808 Danvers Street Downey CA 90240

his antenna is a coaxial collinear with 9 dB gain over a dipole. The pattern is omnidirectional and works well for both ATV and FM service. While building the Mount Wilson ATV repeater, I explored an antenna system that would give omnidirectional coverage and have as much gain as was practicably available. Another consideration was en-

JACKET SOLDER

Fig. 1. Coax connection.

vironmental problems such as extremes of temperature and icing.

Commercially-manufactured antennas are available for the 432-MHz band even though their price tags are high. There are no commercially-manufactured gain vertical antennas for the 1241-MHz band. I needed antennas for both the repeater input of 434 MHz and the output of 1241 MHz; since I did not want to spend a bundle on the 432-MHz antenna. I decided to home-brew it.

The antenna is in the collinear family with its elements made of RG-213 coax stacked one on top of the


other. The main elements are 1/2 wavelength and can be calculated from the formula 5904 divided by the frequency in megahertz (equals element length in inches). The next step is to find the velocity factor of the coax that will be used. I chose RG-213 as it has a good tight shield and a constant velocity throughout its length. RG-8A/U can also be used as long as it has a solid dielectric and tightknit shield

The last step is to multiply the element length by the velocity factor (.66 for RG-213) to yield the actual length; in this case, 8.9 inches for 434 MHz. This

formula can be used for any frequency and coax.

Elements are transposeconnected at the end of the half-wave elements so that the phase of the signal is 180 degrees out of phase from the other end of the element. See Fig. 1. As the signal travels up the elements. less signal reaches the top because of radiation, so more elements are used to get the same gain, as with stacked dipoles but without the complicated phasing harness. A quarter-wave element is used at the top and bottom of the array to match the 52-Ohm feedline at the bottom and the whip at the top of the antenna.

If 6 dB is desired, 8 elements can be used, and 16 are used for 9 dB. A slight downtilt of the pattern can be obtained by cutting the elements three percent shorter. (Downtilt is desirable if the antenna is to be installed on a mountaintop.) Any small amount of vswr can be minimized by the quarter-wave stub and trimmer capacitor in



		*1	
	Calculated Length		
	434 MHz	1250 MHz	
¼λ whip	63/4"	21/3''	
¼λ element	41/2"	1 1/2	
½λ element	8-7/8''	3''	

Fig. 2. Coax preparation.

the matching decoupling section.

Construction

Add one half inch to the calculated length to allow for exposing the center conductor so it can be connected to the other element. See Fig. 2. Cut the jacket, shield, and dielectric with one cut. A sharp knife or X-acto® miter saw should be used to make the cut. After all the elements are cut to length, then cut the jacket back threeeighths of an inch and tin both the center conductor and shield using a 25-Watt iron-too much heat will melt the dielectric.

Now that all parts are tinned, solder the parts together with a maximum of one-eighth-inch separation between elements. After completion, check for shorts by visual inspection as the antenna is at dc ground. Excess flux should be scraped off, but do not use any chemical flux remover as it can contaminate the dielectric. The whip on the top is connected to both the center and shield. The matching section is a quarter-wave coax stub shorted at both ends and a piston trimmer capacitor. See Fig. 3.

Tune-Up

Adjust the trimmer for minimum vswr. If the minimum is at one end of the trimmer, then adjust the spacing of the stub to feedline distance. Oneeighth inch is normal for the spacing.

Housing

The antenna is housed in PVC pipe. The heavy wall is the one to use and it is also known as schedule 40 PVC. One-inch diameter can be used for either the 1241-MHz model or the 434 model, but if the antenna is to be mounted as a free-standing antenna, the 434-MHz housing should be tapered. This can be done with 34-

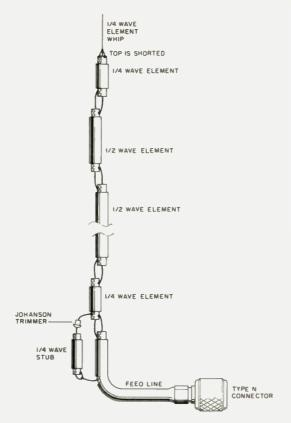


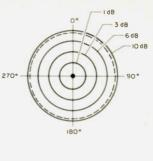
Fig. 3. 8 elements = 6 dB. 16 elements = 9 dB.

inch, 1-inch, and 114-inch pipe. The pipe may need to be heated to make a better fit. Pipe caps are used to keep the rain out of the housing and the bottom should be open so it can breathe. The antenna can be mounted one half wavelength from a mast for a cardioid pattern and the gain will increase 2 dB over that of an omnidirectional pattern. See Fig. 4 for the patterns.

Conclusions

Construction time is one to two evenings. Take your time and you will have a better working antenna. The 434-MHz version has been in use for one year now on Mount Wilson and has survived all four seasons from 100 degrees heat to snow and ice. Many of these particular antennas in Los Angeles and San Diego have been built and used with the same results as I have obtained. Recently, a second 1241-MHz version was installed on Mount Wilson for the aural transmitter on the ATV repeater. It is

identical to the one used for the visual transmitter



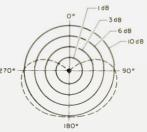


Fig. 4. (a) Omnidirectional pattern. (b) Cardioid pattern.

and the results have been good.

Acknowledgements

I would like to thank Jay N6BDT for his help in testing the antenna, and also all others who helped me in this endeavor.



Introducing A Whole New World Of Capability For Your Repeater . . .

- ☐ FLEXIBILITY, SECURITY-Remote configurability with non-volatile storage of command codes, ID and tail messages, tone characteristics. timing, and more
- ☐ QUICK, EASY, SECURE AUTOPATCH-Store/forward patch plus two autodialers
- ☐ FLEXIBLE LINKING · Supports synthesized remote bases
- □ VOICE RESPONSE TELEMETRY Meter readback with natural sounding synthesized speech lets you monitor your site, gives users diagnostic information about their signals
- ☐ SOUNDS GREAT!-Audio processing with delay line to mute squelch tail and tones
- ☐ GROWTH POTENTIAL-Expandable. upgradable to preserve your investment
- ☐ LOW POWER ... EASY TO INTERFACE ... AND MUCH. MUCH MORE!



The RC-850

Repeater

Controller!

10816 Northridge Square Cupertino, CA 95014 (408) 253-8085

J 124

Call or write for detailed specifications on the RC-850 Repeater Controller.



WE'RE ROLIN ~418 IN CRYSTALS!

2 Meter Crystals — \$3.95 each (10 or More — \$3.50 each) **Quick Delivery**

We Stock Crystals For:

Drake lcom Cleaa Kenwood Midland Regency Wilson Yaesu Standard VHF Ena Lafayette Tempo


Rolin Distributors

P.O. Box 436 Department 7 Dunellen, N.J. 08812

201-469-1219

(Custom Crystal Orders Accepted.) Precision Cut Land Mobiles Available

The First, The Best, and Quality that Lasts



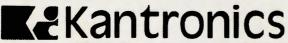
Mini-Terminaltm suggested price \$299.95

All in one package—CW, RTTY, ASCII send/receive and hard copy capability for under \$300. Unbelievable, but true! Again, Kantronics puts all the features you want in a single unit: The Kantronics Mini-Terminal.tm

You send CW with your key or keyboard, and the Mini-Terminaltm converts to RTTY or ASCII. Mini-Terminaltm also reads all incoming CW, RTTY, and ASCII messages and reads out on a bright green 10-digit display. For hard copy simply attach any Centronix compatable printer, such as the Epson MX-80 or the Paper Tiger, and watch the Mini-Terminal do the rest.

A complete code reader and RTTY terminal, with printer compatability all in one package only 21/2"x5"x51/4". Get all you can for your dollar; get the Kantronics Mini-Terminal.tm

See your local Kantronics dealer, or contact



(913) 842-7745 1202 E. 23rd Lawrence, Kansas 66044

QUALITY parts PRICES! DISCOUNT

CHANNEL 8 TRACK HOME UNIT



BRAND NEW UNITS ASSEMBLY INCLUDES; TAPE HEAD, MOTOR BELT 110VAC MOTOR, PRE-AMP LIGHTS, SWITCHES, SOLENOID AND OTHER USEFUL PARTS.... AN EXCEPTIONAL BUY!

4PDT RELAY

\$1.70 EACH

MINI SIZE **BUZZERS**

1/2 to 3 volts 75¢ ea WITH WIRE LEADS 11/2 to 3 voits 75¢ ea WITH PIN TERMINAL

3 to 7 volts WITH PIN TERMINALS 75¢ each

MITSUMI MODEL UES-ASS

RACTOR UHF TUNER

ANTENNA INPUT \$25.00 each

10 for \$220.00

BLACK PLASTIC

CASE AC-TEC Pro sino

BLACK PLASTIC ENCLOSURE ADJUSTABLE HEIGHT FROM 1.63" TO 2.93"; WIDTH 6.85"; DEPTH 8", BUILT-IN STAND OFFS FOR P.C. BOARDS..FRONT AND BACK PANELS NOT INCLUDED..

\$5.25 PER CASE JOYSTICK

RECISION.



\$4.75 each

FLAT LEVER MINI-TOGGLE S.P.D.T. (ON-ON)

C & K 7101 \$1.00 EACH 10 for \$8.50 10D for \$75.00

SEND FOR NEW 1982 2: 40 PAGE CATALOG Free Free! 40 PAGE

COMPUTER GRADE CAPACITOR

700 mfd. 150 VDC \$2.00 2 1/2" DIA X 4 3/4" HIGH 3,600 mfd.

\$1.00 40VDC 6.400 mfd. \$2.50 60 VDC

12,000 mfd. 40 VDC \$3.00 18,000 mfd. 75 VDC \$4.00 20,000 mfd. 25 VDC

2 1 DIA. X 25 HIGH 2 2,000 mfd. 15 VDC 2" DIA X 2 1/2"HIGH \$2.00

2" DIA. X 6" HIGH \$3.00 25,000 mfd.75 VDC \$4.50

45.000 mfd. 25 VDC 72,000 mfd. 15 VDC

CLAMPS TO FIT CAPACITORS SOL SUPER SMALL

PHOTO-FLASH 170 MFD 330 V

750 MFD 330 V PHOTO FLASH 10 FOR \$11.00

10 FOR \$7.00

500K LINEAR SLIDE POT 2 7/8" LENGTH 1 3/4" TRAVEL 75¢ EACH

2" ALLIGATOR CLIPS

L.E. D.'s STANDARD JUMBO DIFFUSED

RED 10 FOR \$1.50 GREEN 10 FOR \$2.00 YELLOW 10 FOR \$2.00

FLASHER LED / VOLT OPERATION
JUMBO SIZE

BI POLAR LED

SUB MINI LED

.079" X .098 20mA at 1.75v 10 FOR \$1.00 200 FOR \$18.00 MANTITY PRICES AVAILABLE

CANNON XLRA-3-13 CONNECTOR

PRONG HASSIS MOUNT CONNECTOR (0) \$2.00 EACH 10 for \$19.00

BLACK LIGHT (ULTRAVIOLET)

4 FbT5BL \$2.50 each

TRANSFORMERS 120 volt

primaries

6 VOLTS at 150 mA \$1. 12 V.C.T. at 500 mA \$2. 16.5 V. at 3 AMPS 18 VOLTS at 350 MA

18 VOLTS at 1 AMP \$4.50 25.2 VCT at 2.8 AMP \$5.50 SPECIAL MRF 901

ALL ELECTRONICS CORP

905 S. Vermont Ave. P.O. BOX 20406 Los Angeles, Calif. 90006 (213) 380-8000

Mon. - Fri. Saturday 9 AM - 5 PM 10 AM - 3 PM TERMS

Quantities Limited Min Order \$10 00 Add \$ 2 50 Shipping USA Calif Res Add 6°

DFESSIONAL AUDIO/VIDEO DIVISION

Harvey is a real Ham



If you're really into Ham, you probably already know about Harvey. You know that Harvey's Ham Radio Division offers the broadest selection of equipment and accessories such as Icom and Yaesu, all backed by Factory Authorized Service, and over 54 years of experience.

We're conveniently located in the heart of mid-town Manhattan. But, no matter where you live in the United States or for export throughout the world, when you're thinking Ham, think Harvey.

ICOM IC-2AT





Complete Ham Equipment and Accessories

Icom Yaesu KDK R.L. Drake Astatic Pipo Telex/Hygain Cushcraft Mirage Bencher Nye-Viking Mackay Dymek Centurion Santec Daiwa Hustler Barker & Williamson Unadilla ARRL Handbooks Ameco Gilter

Larsen Radio Amateur Callbook

Ask for Joe Chin, Sal Martinez or Jim Gillespie.

ICOM IC-3AT



25 W. 45th St., NEW YORK, N.Y. 10036 (212) 921-5920

Fighting Air Pollution

-why you need a tuner

Bob Rooney W2AET PO Box 5 Fulton NY 13069

ou have broadband dipoles for 80 and 40 meters and a versatile tribander for 10, 15, and 20. All show a nice 1:1 swr at your transmitter's output. No need for one of those bulky outboard rf matching units. right? Don't answer yet. You may change your mind after reading this review of the family of rf matching devices known by a variety of names including transmatches, couplers, and antenna tuners.

The primary purpose of an rf matching unit is to ensure that the output of the transmitter (transceiver, amplifier, receiver) looks into its design output impedance, usually 50 Ohms in today's equipment. The matching units available today can transform complex impedances as high as several hundred and often as low as ten or twenty Ohms into the 50-Ohm resistive load that the radio was designed for. But there are other reasons for using an rf matching unit. These additional benefits will improve your station's operation

even if your rig is already working into a perfect match.

Rf matching units often provide increased attenuation of harmonics and spurious signals due to additional circuit Q and the filtering action of many types of matching networks. The degree of this benefit depends on the type of matching network employed, so let's quickly review the popular types available from manufac-

turers and described in handbooks.

Network Types

The L-network (Fig. 1) makes up the simplest type of matching unit, consisting of a variable capacitor and a tapped coil. It may be used in combination with a pinetwork to form a most effective pi-L matching network. The L-network alone is frequently employed in the simplest and least expensive matching units. The range of



Fig. 1. The L-network.

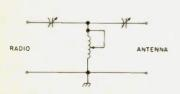


Fig. 3. The T-network.



Fig. 2. The pi-network.

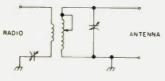


Fig. 4. Inductive-coupling network.

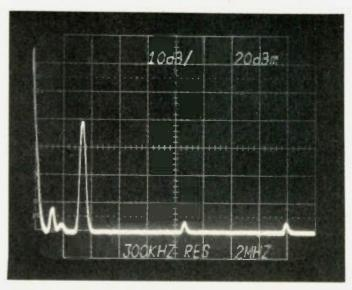
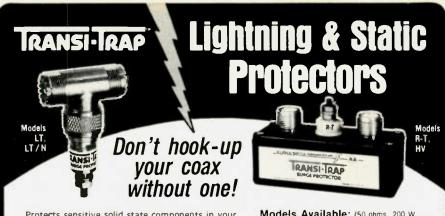


Photo A. Two-Watt QRP solid-state rig on 3.5 MHz without rf matching unit.



Protects sensitive solid state components in your equipment from high-surge voltages produced by nearby lightning strikes, high wind, and static build-up. Even distant storm fronts are known to cause damaging surges without warning or time for grounding.

The replaceable Arc-PlugTM cartridge, which can fire thousands of times, utilizes a special ceramic gas-filled tube with precisely tailored firing speed and level, safely by-passing surges to ground. Standard air-gap devices are ineffective due to their erratic performance.

Transi-Trap Protectors are the first devices in the industry designed with "Isolated ground." This keeps damaging arc-energy off the chassis and routes it directly to ground.

Models Available: (50 ohms. 200 W models are most sensitive, best for RCVRS and XCVR's. 2 kW models designed for amps All models include Arc-Plug cartridge.)

with UHF Connectors

Model LT Protector, UHF-type "T" connector handles 200 W output thru 2 meters \$19.95 Model R-T Protector, handles 200 W output thru 500 MHz \$29.95

with N Connectors

Model LT / N Protector, N-type "T" connector, handles 200 W output thru 1 GHz \$39.95

Reptacement Arc-Plug Cartridges for Models LT \$9.95, LT / N \$19.95, R-T \$9.95, HV \$12.95

Ohio residents add Sales Tax. MasterCard, Visa, checks accepted. Order by phone or mail.

AlphaDeta Transi-Trap Protection Systems are designed to reduce the hazards of lightning-induced surges. These devices, however, will not prevent fire or damage caused by a direct stroke to antenna or other structure.

ALPHA DELTA COMMUNICATIONS

P.O. Box 571, Centerville, Ohio 45459

(513) 435-4772



HIGH STRENGTH FIBERGLASS

AVAILABLE IN A COMPLETE RANGE OF KITS

Special Instruction Manual on Kirk's "Super Quads" \$2.75



• 2 3 4 ELEMENT TRI BAND 10 15 20 METER AMATEUR NET FROM \$308.00

2 3 4 ELEMENT DUAL BAND
 10 15 OR 10 6 METER AMATEUR NET FROM \$180.50

- 2 ELEMENT 40 METER AMATEUR NET \$628.20
- VHF 4 ELEMENT 2 OR 6 METER AMATEUR NET FROM \$116.10

2-3-4 ELEMENTS OR MORE

WRITE FOR FULL INFORMATION. PRICES DO NOT INCLUDE POSTAGE.

PRICES ARE SUBJECT TO CHANGE.



KIRK ELECTRONICS DIVISION

73 Ferry Rd., Chester, CT 06412

●Telephone: (203) 526-5324

MFJ SHORTWAVE ACCESSORIES

NEW <u>Indoor Tuned Active</u>
<u>Antenna.</u> Rivals, can even
exceed reception of outside long wire.

Rivals long wires

\$7995



mFJ-1020 NEW INDOOR ACTIVE ANTENNA sits on your desk ready to listen to the world. Rivals, can often exceed, reception of outside long wire. Unique Tuned Active Antenna minimizes intermod, provides RF selectivity, reduces noise outside tuned band. Also use as preselector for external antenna. Covers 300 KHz to 30 MHz in five bands. Adjustable telescoping antenna. Controls: Tune, Band Selector, Gain, On-Off/Bypass. LED. FET, bipolar circuitry. Phono jack for external ant. 6x2x6 inches. 9-12 VDC or 9 V battery for portable use 110 VAC with optional AC adapter, \$9.95.

9,49,0

\$9995

MFJ-1040 RECEIVER PRESELECTOR. Improves weak signal reception, rejects out-of-band signals, reduces image response, 1.8 to 54 MHz. Up to 20 db gain. Low noise MOSFET. Gain control. Bandswitch. Can use 2 ant., 2 rcvrs. ON-OFF/Bypass. 20 db attenuator. LED. Coax, phono jacks. 8x2x6 in. Also for XCVRS to 350 watts input. Auto bypass. Delay control. PTT jack. MFJ-1045, \$69.95. Same as MFJ-1040, less attenuator, xcvr auto bypass, delay control. PTT. Use 1 ant., 1 rcvr. 5x2x6 in. 9V bat. Both requires 9-18 VDC or 110 VAC with optional AC adapter, \$9.95.

\$8995

MOBILE SWL CONVERTERS to hear the shortwave world while you drive. MFJ-304 (\$69.95) covers 19, 25, 31, 49 meter bands. MFJ-308 (\$89.95) adds 13, 16, 41, 60 meters. Two dual-gate MOSFETS give excellent sensitivity, selectivity with car receiver. Push button band selector. Tune with car radio. Plugs between antenna and radio. 12 VDC. 304 is 51/4x11/4x4". Free catalog.

MFJ-10, 3 foot coax with connectors, \$4.95.

Order from MFJ and try it. If not delighted, return within 30 days for refund (less shipping). One year unconditional quarantee.

Order yours today. Call toll free 800-647-1800. Charge VISA, MC. Or mail check, money order. Add \$4.00 each for shipping and handling.

CALL TOLL FREE ... 800-647-1800

Call 601-323-5869 for technical information, order/repair status. Also call 601-323-5869 outside continental USA and in Mississippi.

47

MFJ ENTERPRISES, INCORPORATED Box 494, Mississippi State, MS 39762

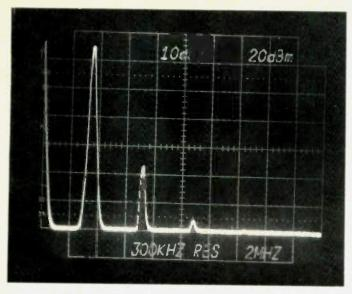


Photo B. Tube-type kilowatt at 3.5 MHz without rf matching unit.

impedances it can match is limited.

The pi-network (Fig. 2) is the same network used at the output of many modern transmitters' final amplifier stages. Such a network external to the transmitter can be added to provide increased matching capability. The common pi-network will include two variable capacitors working against ground and a tapped, series coil. This type of arrangement has the network acting as a low-pass filter that serves to reduce harmonic output. An example of a matching unit using the pinetwork in this way is the

Drake MN-2700.

The T-network (Fig. 3) usually will consist of a combination of two variable capacitors on each side of a large tapped coil. This network can match a very wide range of impedances but may not provide significant harmonic attenuation under some circumstances. Examples of the T-network include the famous "Ultimate Transmatch" and many commercial models available from a host of manufacturers, including the Dentron MT-3000.

Inductive coupling (Fig. 4), consisting of two coils air-coupled together and

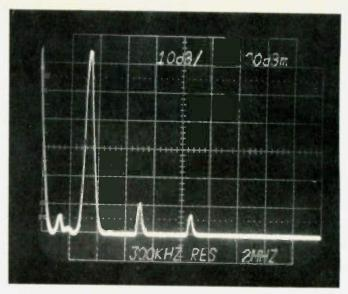


Photo C. Solid-state exciter driving kilowatt amplifier at 3.5 MHz without rf matching unit.

associated capacitors for tuning, allows a matching unit to function as a bandpass-type filter showing modest attenuation of frequencies above and below the operating band. A classic example of this type of unit is the Johnson Matchbox.

Test Results

Now let's take a look at some of these matching units in action in situations where a 1:1 match already exists between antenna and transmitter.

Photo A is the display on a spectrum analyzer showing a modern-design, solid-

state QRP transmitter delivering two Watts at 3.5 MHz to a dummy load. Starting at the left (the high vertical peak along the border is the analyzer reference signal and is to be disregarded), each horizontal scale division is set for two megahertz and each vertical division is 10 dB. A third harmonic can be seen down about 35 dB just past center scale at 10.5 MHz. Up further, what appears to be the fifth harmonic is attenuated just a bit more. Below the fundamental are spurious signals appearing in the broadcast band (-31 dB) and in the

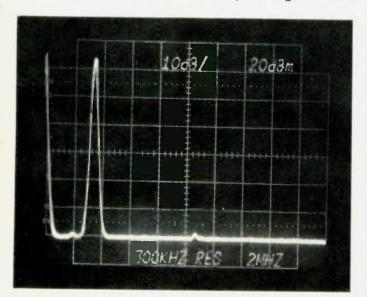


Photo D. Same equipment as in Photo C but with the addition of antenna matching unit.

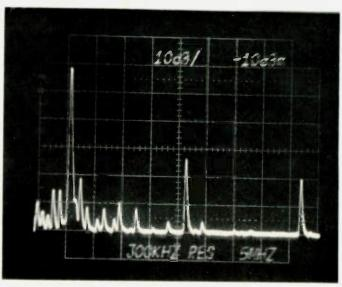


Photo E. Solid-state transmitter at 21.1 MHz without antenna matching unit.



Organize your shack with a **CLUTTERFREE MODULAR CONSOLE \$203.35**

- Large, 42" H x 57" W x 29"D
- · Strong groove-construction
- · Mar-resistant wood grain finish
- · Options, drawers & face plate
- · For ham or home computer
- · Visa and Master Charge

CLUTTERFREE MODULAR CONSOLES

P.O. Box 5103 Tacoma, WA 98405 (206) 759-1611 89

If you need

-one or hundreds-

YOU NEED JAN

- high stability
 - prompt service
 - cost savings
 - General Communication Industry
 - Marine VHF
 - Scanners
 - **Amateur Bands**
 - **CR Standard**
 - **CB** Special
 - Microprocessor

Call or Write JAN CRYSTALS

P.O. Box 06017 Ft. Myers, Ft. 33906-6017 All Phones (613) 936-2397

look here

call toll free:nights 1-800-231-3057

(TEX. RES. Call Collect 7-10 PM CT. M.W.F. 1-713-721-7920)

days 1-713-658-0268

YAESU	FT1	2395.00
	FT1 FT902DM	1249.00
	FT101ZD/Mark 3	
	FT208R 708R 2	
ICOM	IC3AT IC4AT 2	
	IC25A	
	IC730	Call
	IC2AT	. 249.00
	IC22U 800A (+ Rebate)	. 269.00
ROBOT	800A (+ Rebate)	749.00
	400A (+ Rebate)	675.00
KLM	KT34XA	. 469 00
	144-14816C	
DRAKE	TR5	. 995.00
	TR7A	
NET	R7A	
AEA	CKI	. 115.00
	CKZ	89.00
	MBA-RO	
	MBA-RC	2705.00
	KWM380	2795.00
COLLINS	HIS N. Mods	
KENIMOOD	Accessories 10	
	Complete Line	
SAXTON	Silverplate PL25 450 OLM Oper	
SAXION	Ladderline .	
BELDEN	9405, 8214, 92	
BELDEN	9251 RG & A	
HAL	CWR685A	0 430 11
HAL	* Keyboard	875.00
	CTZ100	
	KB2100	
World Radio	TV Handbook	
***************************************	16.50	
HYGAIN	TH7DX	
10% Off	Curtis, Sherwoo	d, Palomar
BUTTERNUT	HF6V Vertical	
TONNA	F9FT, 9 EL 2 Me	
KANTRONIC	: Minireader	. 249.00
	McroRTTY	249.00
ANTIQUE	Rare Tubes .	Call
MOSLEY	Antennas	Call
	-45	

-45

MASTERCARD VISA

All prices fob Houston except where indicated Prices subject to change without notice, all items guaranteed Some items subject prior sale. Texas residents add 6%

Electronics Supply

1508 McKinney Houston, Texas 77010

MFJ KEYERS

Uses Curtis 8044 IC. lambic operation, dot-dash memories, weight control, solid state keying. RF proof.



The MFJ-408 Deluxe Electronic Keyer sends iambic, automatic, semi-automatic, manual. Use squeeze, single lever or straight key.

Speedmeter lets you read speed to 100 WPM. Socket for external Curtis memory, random code generator, keyboard. Optional cable, \$4.95.

lambic operation with squeeze key. Dot-dash insertion. Semi-automatic "bug" operation provides automatic dots and manual dashes.

Dot-dash memory, self-completing dots and dashes, jam-proof spacing, instant start. RF proof. Solid-state keying: grid block, solid state xmtrs. Front panel controls: linear speed, weight, tone, volume, function switch. 8 to 50 WPM.

Weight control adjusts dot-dash space ratio; makes your signal distinctive to penetrate ORM. Tone control. Speaker. Ideal for classroom.

Function switch selects off, on, semi-automatic/ manual, tune. Tune keys transmitter for tuning. Uses 4 C-cells. 2.5 mm jack for power (6-9 VDC). Optional AC adapter MFJ-1305, \$9.95. Eggshell white, walnut sides. 8x2x6 inches. MFJ-406, \$69.95, like 408 less speedmeter.



New MFJ-401 Econo Keyer II gives you a reliable, full feature economy keyer for squeeze, single level or straight key.

Has sidetone, speaker, volume, speed, internal weight and tone controls. Sends iambic, automatic, semi-automatic, manual. Tune function. Dot-dash memories, 8 50 WPM, "On" LED, Use 9V battery, 6-9 VDC, or 110 VAC with optional AC adapter, MFJ 1305, \$9.95. 4x2x31/2

Reliable solid state keying. Keys virtually all solid state or tube type transmitters.



MFJ-405 Econo Keyer II. Same as MFJ-401 but has built-in single paddle with adjustable travel. Also jack for external paddle. 4x2x31/2"

Optional: Bencher lambic Paddle. \$42.95; 110VAC adapter, MFJ-1305, \$9.95. Free catalog.

Order from MFJ and try it. If not delighted. return within 30 days for refund (less shipping).

One year unconditional guarantee. Order yours today. Call toll free 800-647-1800. Charge VISA, MC, Or mail check, money order. Add \$4.00 each for shipping and handling.

CALL TOLL FREE ... 800-647-1800

Call 601-323-5869 for technical information, or der/repair status. Also call 601-323-5869 outside continental USA and in Mississippi. 47

ENTERPRISES. INCORPORATED

Box 494, Mississippi State, MS 39762

CRYSTALS

J 39

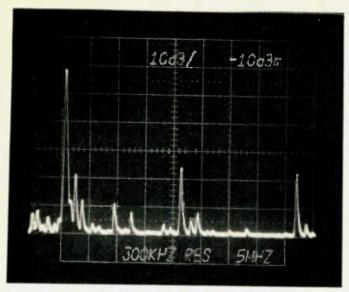


Photo F. Rf matching unit with T-network added to the equipment used in Photo E.

160-meter band (-38 dB). No rf matching unit is in the circuit. If it were not for the low power level of this transmitter, it wouldn't meet today's FCC rules for attenuation of spurious and harmonic emissions.

Photo B shows a twenty-year-old tube-type transceiver operating at the same frequency and driving a similar vintage kilowatt amplifier for 600 Watts output. Notice the second harmonic near 7 MHz down about 40 dB, and the third harmonic down almost 60 dB. Of course, the fundamental is about 25 dB stronger than the same sig-

nal generated by the QRP rig. Again, no external rf matching unit is used.

Photo C shows the spectrum produced by one of today's higher-priced solidstate rigs driving a modern kilowatt amplifier to 600 Watts output on the same frequency. Note that the harmonics have been further reduced but spurious signals, generated by the solid-state transceiver, are present below the fundamental. Although these spurious signals are down about 60 dB, there may still be the potential here for BCI in neighborhood radios.

Photo D shows the result

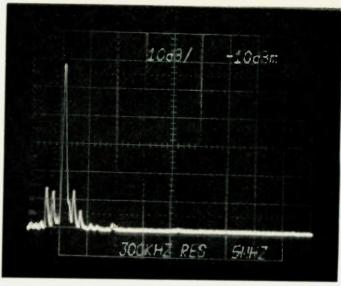


Photo G. Rf matching unit employing pi-network instead of T-network, with the Photo E equipment.

of adding an antenna tuner to the transmitter/amplifier combination in Photo C. An already clean signal has been made "sparkling clean" by still further reduction of harmonics and spurious signals. The result is less spurious signal being radiated by the kilowatt station (with antenna matching unit) than by the QRP station (without antenna matching unit). All equipment was connected to a 50-Ohm dummy load so that in all cases the swr was 1:1, with or without the matching unit.

In Photo E we see a partial spectral display of a

QRP solid-state transceiver operating into a dummy load on 21.1 MHz. The horizontal divisions on the analyzer are now 5 megahertz each with the vertical scale remaining at 10 dB per division. Around 42 MHz is a second harmonic down about 30 dB, with a third harmonic down 38 dB and a large assortment of more significant spurious signals between 15 and 40 MHz. down 38 to 45 dB. There is no matching unit at the output of the transceiver.

Photo F shows the result of adding a popular antenna tuner incorporating a T-matching network. A dif-

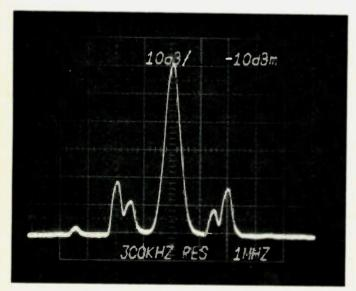


Photo H. Solid-state QRP transceiver operating at 29 MHz without rf matching unit.

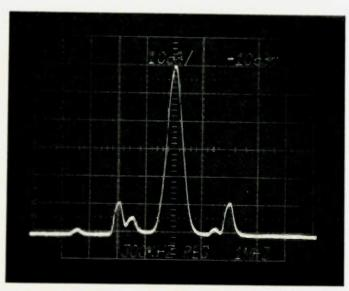


Photo I. Pi-network of matching unit added to output of the transmitter used in Photo H.

BARKER & WILLIAMSON

VERTICAL Antennas

MODEL 370-31

Slim Line Vertical designed for 10, 15, 20 and 40 meters. All traps pretuned. Overall height 21 feet. Can be used with or without ground radials. Model 370-33 — 75 meter add on kit. 75 and 80 meter operation optional with model 370-33 add on kit. Power rating 1 KW-2 KW P.E.P.

MODEL 370-30

Economy model vertical for 10, 15, 20 and 40 meter operation. High Q factory tuned traps. Overall height 21 feet. Can be used with or without ground radials. Model 370-32 — 75 meter add on kit. 75 and 80 meter operation optional with model 370-32 add on kit. Power rating 1 KW-2 KW P.E.P.

MODEL 370-34

Radial Kit. Radial Kit for Models 370-30 and 370-31 Vertical antennas. All necessary wire and hardware for two ground plane radials. Write for more details and other antenna products.



Barker & Williamson, Inc. 10 Canal St., Bristol, Pa. 19007 215-788-5581

-11

SAVE \$830 on TEN-TEC Package Deal 14020 546C OMNI-D Series C 9-band Digital Transceiver 243 Remote VF0 Power supply/speaker 234/214 Processor/mic. 645 lambic keyer

444 HERCULES 1.2 kw solid-state Linear

WH

Package Components	Regular
546C OMNI-D Series C	\$1289.00
255 Power supply/speaker	
243 Remote VFO	
234/214 Processor/microphone.	178.00
217 500 Hz CW filter	
218 1.8 kHz SSB filter	55.00
645 lambic keyer	85.00
444 HERCULES linear amplifier	. 1575.00
Total Regular Price -	\$3625.00

Package Price - \$2795 You Save - \$830.00

Prices do not including shipping charges.





AMATEUR ELECTRONIC SUPPLY

4828 W. Fond du Lac Avenue Milwaukee, Wisconsin 53216 Phone: (414) 442-4200

Wisconsin WATS: 1-800-242-5195 Nationwide WATS: 1-800-558-0411

AES Branch Stores in: Clearwater, FL ◆ Orlando, FL ◆ Wickliffe, OH ◆ Las Vegas, NV

MFJ SWR/ WATTMETERS

MFJ <u>HF</u> SWR/Wattmeter reads SWR, forward, reflected power from 1.8-30 MHz.



\$49⁹⁵

New low cost in-line HF SWR/Wattmeter. MFJ-814 lets you monitor SWR, forward, reflected average power in 2 ranges from 1.8 to 30 MHz. Read 200/2000 watts forward, 20/200 watts reflected power. SWR, 1:1-6:1.

Easy push-button switch operation: has power/ SWR, high/low range, forward/reflected pushbutton switches. SWR sensitivity control.

Lighted meter (requires 12V). Rugged aluminum eggshell white, black cabinet. 61/xx31/xx41/4". S0-239 coax connectors, 2 color meter scale.

MFJ VHF SWR/Wattmeter/ Field Strength Meters

\$29⁹⁵



New low cost VHF operating aids.
MFJ-812, \$29.95: Read SWR from 14 to
170 MHz to monitor antenna and feedlines.

Read forward and reflected power at 2 meters (144-148 MHZ). 2 scales (30 and 300 watts). Read relative field strength from 1 to 170 MHz. Binding post for field strength antenna. Easy push-button operation: has forward/re-

flected and SWR/field strength push-buttons.

Aluminum eggshell white, black cabinet.

41/4x21/4x23/4". S0-239. 2 color meter scale.

MFJ-810, S24.95: similar to MFJ-812 less

MFJ "Dry" 300 W and 1 KW Dummy Loads.

\$64⁹⁵

field strength function.



\$26⁹⁵

Air cooled, non-inductive 50 ohm resistor in perforated metal housing with SO 239 connectors. Full load for 30 seconds, de-rating curves to 5 minutes. MFJ-260 (300 W). SWR: 1.1:1 to 30 MHz, 1.5:1 for 30-160 MHz. 2½x2½x2½x7″. MFJ-262 (1KW). SWR 1.5:1-30 MHz. 3x3x13″.

MFJ-10, 3 foot coax with connectors, \$4.95.

Order from MFJ and try it. If not delighted, return within 30 days for refund (less shipping). One year unconditional guarantee.

Order yours today. Call toll free 800-647-1800. Charge VISA, MC. Or mail check, money order. Add \$4.00 each for shipping and handling.

CALL TOLL FREE ... 800-647-1800

Call 601 323 5869 for technical information, or der/repair status. Also call 601-323-5869 outside continental USA and in Mississippi. 47

MFJ ENTERPRISES, INCORPORATED Box 494, Mississippi State, MS 39762



ferent distribution of spurious signals results, but no significant improvement.

In Photo G, we see the results of substituting an antenna tuner with a pi-network. Notice how this unit functions as a low-pass filter, greatly attenuating spurious signals above about 24 MHz.

Photo H shows a close-in view of a 29-MHz signal peaked at the center of the display with each horizontal division equaling 1 megahertz. Spurious signals are shown at 27 MHz (-42 dB) and at 27.5, 30.5, and 31 MHz.

In Photo I, the addition of a pi-network matching unit shows about an 8-dB average reduction in the close-in spurious signals. (The higher harmonics such as 58 MHz and above have been practically eliminated but are not shown in this picture.) Without the matching unit's effect, this 8-dB reduction in the

913-381-5900

strength of the spurs would have been achieved only by the reduction of the main transmitting power from, say, 100 Watts to about 16 Watts.

There are, of course, tuner trade-offs for the additional benefits provided by the matching units. Some power is lost in the matching unit, but if large-size, good-quality components are used in a unit's construction, these losses can be held at a few percent or a fraction of a dB. For portable operation, the additional bulk of another unit is a consideration, and with solid-state rigs the need to do some tuning is another factor.

The result is always a cleaner signal, however. When the amateur station is running a kilowatt, even a spur attenuated 40 dB can cause problems. In all cases, a matching unit is a good tool to control air pollution in the radio spectrum.

ASSOCIATED RADIO

8012 CONSER BOX 4327 OVERLAND PARK, KANSAS 66204

BUY-SELL-TRADE







SPECIAL - MAY - JUNE DOUBLE KENWOOD COUPONS



SAVE—SAVE—SAVE

V/SA*

NOTE: SEND \$1.00 FOR OUR CURRENT CATALOG OF NEW AND RECONDITIONED EQUIPMENT SEND \$1.00 FOR OUR WHOLESALE LIST OF UNSERVICED & OVERSTOCK ITEMS. SEND \$2.00 FOR BOTH. THEY WILL BE MAILED SEPARATELY.

ÉSOTRON ANTENNAS

THE BEST THINGS come in little packages...



ISOTRON 80 54 INHIGH

ISOTRON 40 31 IN. HIGH

ISOTRON 20 17 IN. HIGH

BIG ON PERFORMANCE

SMALL ON SPACE 10 VIEA BILAL COMPANY (

(303) 687-3219 STAR ROUTE

FLORISSANT CO 80816

MFJ RF NOISE BRIDGE

Lets you adjust your antenna quickly for maximum performance. Measure resonant frequency. radiation resistance and reactance. Exclusive range extender and expanded capacitance range gives you much extended measuring range.



 Exclusive range extender capacitance range Series Bridge

This MFJ-202 RF Noise Bridge lets you quickly adjust your single or multiband dipole, inverted Vee, beam, vertical, mobile whip or random system for maximum performance.

Tells resonant frequency and whether to shorten or lengthen your antenna for minimum SWR over any portion of a band.

MFJ's exclusive range extender, expanded capacitance range (± 150 pf) gives unparalleled impedance measurements, 1 to 100 MHz. Simple to use. Comprehensive computer proven manual.

Works with any receiver or transceiver. SO 239 connectors, 2 x 3 x 4 inches, 9 volt battery.

Other uses: tune transmatch; adjust tuned circuits; measure inductance, RF impedance of amplifiers, baluns, transformers; electrical length, velocity factor, impedance of coax; synthesize RF impedances with transmatch and dummy load.

Order from MFJ and try it - no obligation. If not delighted, return it within 30 days for a refund (less shipping). This bridge is unconditionally guaranteed for one year.

To order, simply call us toll free 800-647-1800 and charge it on your VISA or MasterCharge or mail us a check or money order for \$59.95 plus \$4.00 for shipping and handling for MFJ-202.

Put this MFJ Noise Bridge to work improving your antenna. Order from MFJ or see dealer.

CALL TOLL FREE ... 800-647-1800

Call 601-323-5869 for technical information, order/repair status. Also call 601-323-5869 outside continental USA and in Mississippi.

ENTERPRISES INCORPORATED

Box 494, Mississippi State, MS 39762

Your Ham Tube Headquarters

TUBES BOUGHT, SOLD AND TRADED SAVE \$\$\$ - HIGH \$\$\$ FOR YOUR TUBES

MONTHLY SPECIALS

3-4002	68838 6./5
3-500Z 85.00	7360 9.15
4-400A 80.00	7735A 29.50
4CX250B 50.00	8122 79.50
572B 38.50	8156
811A 12.00	8873 175.00
813 45.00	8874 175.00
8148B 8.50	8877(3CX1500A) 450.00
6360 4.95	8908 10.50

E.F. JOHNSON Sockets For 3-500Z & 4-400A @ \$9.95 LARGEST EIMAC DISTRIBUTOR—CALL **BRAND NEW **** FACTORY GUARANTEED** TOP BRAND Popular Receiving Tube Types FACTORY BOXED 75/80% OFF LIST

FREE LIST Available Includes full line of RF Power Transistors. Minimum Order \$25.

Allow \$3.00 Minimum for UPS Charges 40 watt RF power transistor 2N6084-\$13.50 Linear RF transistors in stock. Write or phone for free catalog TUBES—BOUGHT.SOLD AND TRADED

Premium Prices Paid for EIMAC TUBES

Use toll free no. 800-221-0860

COMMUNICATIONS, Inc. 2115 Avenue X Brooklyn, NY 11235 Phone (212) 646-6300 SERVING THE INDUSTRY SINCE 1922



How to locate & cure

RADIO FREQUENCY INTERFERENCE

TVI — stereo — radio power line - telephone CATV — computer

"Covers RFI from A to Z - a tremendous help"

- Senator Barry Goldwater, K7ŪGA

This timely handbook covers every type of RFI problem and gives you the solutions based on practical experience. Covers interference to TV. hi-fi, radio, telephone, amateur, commercial and CB equipment. Power line interference explained in detail: how to locate and cure it, safety precautions, etc. Gives home, business, industrial RFI sources; mobile RFI; AC/RF grounds; radials; CATV and computer RFI; filters.

Written by an RFI expert with 33 years' experience, this well illustrated book is packed with practical solutions. Sold by the best dealers world-wide. Get your copy! On orders to publisher, please add \$1 postage/ handling. Write for free literature.

Save Time, Trouble, Money with W6SAI's Antenna Books:

Low-cost Wire Antennas - tested, all types, 2-160 m Dimensions, including 3 new bands! "Invisible" antennas, traps, tuners, feedlines, grounds 192 p., \$6.95

Antenna Handbook - beams to baluns tuners to towers. Multiband verticals, horizontals, slopers, beam height, location, gain, radials 190 p. \$6 95

Cubical Quads - Quad designs, 6-80 m Dimensions, gain data, feed & matching systems, construction 112 p. \$5.95

Beam Antennas - dimensions, beams 6-40 meters, Yagi vs Quad, compact & triband beams, matching 200 p. \$5.95

VHF Handbook - VHF antenna design. construction FM theory, operation, equipment Satellites, EME 336 p. \$6.95

RADIO PUBLICATIONS, INC. Box 149, Wilton, CT. 06897 USA

Americanizing the German Quad

- the world's best antenna?

One beautiful day in June over three years ago, Joe W3LDV came over to my house, as he often does, only this time he had a special purpose.

"Hey, you love antennas! Have you read about this one in the latest issue of 73?"

Having a 100-foot tower with a tribander and phased two-meter arrays, plus inverted vees and various slopers (not to mention a Mor-Gain folded dipole), I did not need any new antennas on my farm!

Such being the case, my response was "What kind is it? Have you tried it? Have I got enough room? Let's try it anyway!"

He produced the June.

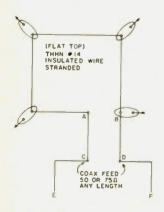


Fig. 1. Basic construction of horizontal quad.

1978, issue of 73 Magazine and we got down to a serious discussion over cups of coffee.

This article was written Christof lanker WD4CPK/DF3TJ of West Germany. He described a big quad that was mounted parallel to the earth and which was usable on all bands. The results he showed were almost phenomenal. His quad rivaled, yes, excelled, a two-element yagi beam. Joe, an active ham for many years and certainly longer than I have been, explained that by the appearance of this design there was much promise to its operational characteristics. We set about to get halyards into appropriately spaced trees.

Double-checking with the formula, L(feet) = 1005/F(MHz), Joe and I erected a 69-foot-per-leg fairly square quad as described in Mr. Janker's article, using THHN insulated 7-stranded, 14-gauge wire, and fed it with a random length of 75-Ohm coax. We used plastic insulators on the four corners, tied our halyards to each of these, and pulled the antenna up (see Fig. 1). It was fairly square, but we found out that this is not critical. For horizontal

polarization, we selected the feedpoint off one corner, according to its earth parallel elevation. The math said that this antenna would have its center resonant frequency at 3.6 MHz, and it did, with no further ado! At this happy point, we decided to do some listening and comparing to my other antennas. All comparisons were done against the following:

- 1) Inverted vees (80 and 40), apex at 90 feet, fed from common coax.
- 2) Mor-Gain folded dipole at 60 feet.
- 3) A 40-meter sloper, highest end at 90 feet.
- 4) An endfed Hertz (130 feet long) with coupler at 40 feet.
- 5) An 80-meter dipole at 30 feet.
- 6) A Mosley Classic 33 on top of my tower at 100 feet.

It took Joe and me about five minutes to determine that this thing showed superior receive quality to all of the above except the beam! Swr was perfect for 80 CW and 40 phone just the way it stood. Contrary to Mr. Janker's statement, all other bands presented a very high swr without the use of a coupler except for one. The unique feature was that the noise level was

dramatically less on the quad than on any of the other test antennas. My shack is plagued with night-time noise levels of an uninteresting degree due to local residents involved in welding, grinding, and other "anti-receiver" hobbies. When we switched on the quad, signals dramatically quiet were unintelligible on the other wires.

Transmitting tests showed a constant three S-units better report on the quad on 80 and 40 than on any of the other antennas (not counting the beam, of course). As Mr. Janker pointed out in his article, there appeared to be no directivity exhibited on either band, even though the antenna is two full wavelengths long on 40 meters.

We then shortened the German quad to center resonate at 3.9 MHz in order to try 75 phone, and all results were identical to the above. with one sad note: This length made all the remaining bands useless without a tuner. But the use of one provided the same happiness as before-excellent reports all the way around the spectrum, beating everything except the Mosley. The beam had about six S-units on the quad on 10,

Lacue Likes You... and you'll like Lacue

WIRE AND CABLE		
RG-213		974161
RG-8/U foam, 95% shield		23 Se/ft
RG-8X foam, 95% shield		
RG-58C/U mil spec		
RG-59 mil spec		
RG-11.		
450 ohm ladder line 100 ft rol		
8 Conductor Rotor Cable.		
14 Ga Stranded Copper (50 ft m		
12 Ga Solid Copperweld (50 ft i	multiples)	5- 6
14 Ga Solid Copperweld (50 ft :		
8 Ga Solid Aluminum (50 ft mul	tiples)	
ANTENNA ACCESSOR	UES	
Ceramics Insulators.		65c ea
Amphenol PL 259		75e ea
Van Gordon	Balun.	\$8.50
	Control local	05 E()
W2AU Balun 41 or 11		\$13.25
B&W Traps 40 thru 10		. \$25.65 per pair
B&W Traps 80 thru 10		\$25.65 per pair
B&W 375 or 376 coax switch.		\$19.25
B&W 593 coax switch.		\$17.95
B&W 595 coax switch		*22 50
ROTORS		
CDE TAILTWISTER		922H 25
CDE HAM 4		
CDE CD 45.		\$ 92.55
CDE AR 22		\$ 51 45
1982 CALLBOOKS		
U.S. version		A14 0F
DX version		\$14.05
ANTENNAS		
Mini Products Mini Quad		\$127.95
Mini Products C4 Vertical		\$ 55.00
Butternut HP6V		\$ 99.50
Butternut 2MCV		\$ 27.50
Hustler & Hy Gain		
		big discount price

LACUE COMMUNICATIONS ELECTRONICS 102 Village Street Johnstown, PA 15902

Prices subject to change without notice Hours: Mon.-Sat. 10 AM-6 PM: Tues. & Fri. 'til 9 PM Telephone: (814) 536-5500

TRS-80* I, III OWNERS:

Send and receive CW with MFJ's new CW transceive program and interface. Just plug-in interface, load program and operate. Gives you Tri-Split screen, 3295 character buffer, 10 memories, "Fist Fixer."

All you need to send and receive CW.



\$995 TRS 80 is a registered trade

TRS-80 Models I and III CW Transceive program and interface lets you send and receive CW. No modifications to rig or computer.

Tri-Split screen for receive, transmit, message index. On screen transmit/receive "LEDs", transmit speed indicator, "Fist Fixer."

TRANSMIT: 3295 character (or more) buffer. Preload buffer while receiving. Transmit when ready. Ten 199 character memories. Repeat/link memories. Erase character, buffer, screen. 12-55 WPM. Store 2200 characters for group practice.

RECEIVE: Adjustable "Fist Fixer" helps to copy poorly sent CW. Self-adjusting to 100 WPM. Returns to receive when transmit buffer is empty. Store up to 5 screens of received CW.

HARDWARE INTERFACE: Plugs between rig and computer. Noise limiter, 4 pole active bandpass filter, post detection filter, tracking comparator. Keys tube or solid state rigs. Tuning, transmit, ON LEDs. 6x13/4x3 inches. Aluminum cabinet.

RF shielded. 9-18 VDC or 110 VAC with optional MFJ-1312 AC adapter, \$9.95.

Requires TRS-80 Model I or III with at least 16K. Program supplied on cassette tape.

Order from MFJ — no obligation. If not delighted, return within 30 days for refund (less shipping). One year unconditional hardware guarantee.

Order today. Call toll free 800-647-1800. Charge VISA, MC or mail check, money order for \$99.95 plus \$4.00 shipping and handling. Order MFJ-1210 for TRS-80 Model I or MFJ-1212 for Model III.

Enjoy CW. See dealer or call MFJ today.

CALL TOLL FREE ... 800-647-1800

Call 601-323-5869 for technical information, order/repair status. Also call 601-323-5869 outside continental USA and in Mississippi. ~47

MFJ ENTERPRISES, INCORPORATED

Box 494, Mississippi State, MS 39762

EARTH STATION OWNERS & DEALERS:

You've got terrestrial interference... We've got filters!



The concrete under your new earth station isn't hard yet, but you've got trouble already—unwanted microwave signals are destroying your picture. Your customer is throwing tantrums, and you have two choices: Tear it down and eat the installation costs, or filter it.

We can help. Call us and we'll send you MTV/82, which tells how to eliminate terrestrial interference on earth stations and lists a complete line of filters designed and tested for this purpose. Created for effective use by novice and experienced earth station operators alike, MTV/82 explains each type of interference, describes the symptoms and recommends specific filters to solve your specific problems.

- microwave & IF bandpass filters
- IF traps

Products include:

- waveguide adapters
- power dividers
- coax adapters
- specials!

Call or write today and we'll also send you FG/82, "Earth Stations & Terrestrial Interference: A Filtering Guide for the Installing Dealer."

MICROWAVE FILTER COMPANY, inc. ν136

6743 Kinne St., East Syracuse, NY 13057
Toll Free 1-800-448-1666 —— TWX 710-541-0493
NY/HI/AK/Canada (Collect) 315-437-3953

Program listing.

```
10 CLS:CLEAR 2000
35 POKE 16422,141:POKE 16423,5
 37 REM
40 REM
48
                                                            PROGRAM BY DR.RICHARD L.SCHATZ WA3GWY
BOX 31A RD#1 PARADISE ACRES
       REM
 43 45 46
                                                            SUGARLOAF, PA 18249
WRITTEN AUGUST 1978
REVISED & UPDATED FEBRUARY 1981
       REM
       REM
       REM
                                                            QUAD RESEARCH & CONSTRUCTION HELP BY
JOSEPH BLIHAR W3LDV, TAMAQUA PA
 50
        REM
 52
        REM
54 REM
70 PRINT:PRINT:INPUT"WHAT IS YOUR NAME";N$
90 PRINT:PRINT"AMATEUR CALL":INPUTAC$
110 INPUT"WHAT LENGTH (IN FEET) IS AVAILABLE ON YOUR PROPERTY";L
130 INPUT"WHAT WIDTH (IN FEET) IS AVAILABLE";W
140 PRINT:PRINT"OUTPUT TO PRINTER (Y/N)":INPUT OPS:IF OPS="N"THE
N POKE 16422,88:POKE 16423,4
145 IF OPS="Y"THEN IF PEEK(14312)>128 THENCLS:PRINT"PRINTER NOT
READY!ICHECK AND REDO!!":GOTO 140

150 CLS:C=0:Bl=0

190 LPRINTTAB(10) "AMERICAN QUAD CONFIGURATIONS BY DR.R.L.SCHATZ,
WA3GWY AND JOSEPH BLIHAR, W3LDV"

210 LPRINTTAB(20) STRING$(51,"*")

230 LPRINT"
250 LPRINTTAB(10) "**** DESIGNED ESPECIALLY FOR ";N$;", ";AC$;"
******:LPRINT"
270 LPRINT"AVAILABLE LENGTH ";L;" AVAILABLE WIDTH ";W:LPRINT"
298 IF(LANDW)>58AND(L>68)OR(W>68)PRINT"YOU HAVE ENOUGH ROOM FOR A FULL-SIZED 88 - METER GERMAN QUAD ANTENNA!":ELSE 378
310 PRINT"(1) FOR 168-48 TRIBAND":PRINT"<2> FOR ALL BANDS"
312 LPRINT"
315 INPUT AB:IF AB=1LPRINT"168-48 TRIBAND ANTENNA"ELSELPRINT"ALL
-BAND ANTENNA"
-BAND ANTENNA"
320 PQ=3.55:FL=1005/3.9:TW=1005/3.55:Q=FL/4
325 IF L=WTHEN J=LELSEIF L>WTHEN J=L:ELSE J=W:LE=1
330 IF AB=2THEN 510ELSE GOSUB 2050:GOTO 510
370 LPRINT" "LPRINT "YOU WILL HAVE TO CONSTRUCT A QU
AD WITH THE LOWEST CENTER FREQUENCY IN THE 40-METER BAND"
380 LPRINT" "
390 IF(L>30)AND(W>30)THEN MQ=1
410 INPUT "WHAT IS LOWEST CENTER FREQUENCY(IN MHZ)THAT YOU WISH"
;FQ 428 LPRINT*LOWEST DESIRED CENTER FREQUENCY (MHz) ...*;FQ:LPRINT*
430 FL=1005/7.2:TW=1005/FQ:Q=FL/4
470 IF FD < 0 THEN FD = 0
490 IF(L<30)OR(W<30)THEN 770
510 IF(NF=1)OR(MQ=0)OR(CQ=1)THENBQ=1
510 IF(NF=1)OR(MQ=0)OR(CQ=1)THENBQ=1
550 IF(AB=2)OR(MQ=1)THEN FD=(TM-FL)/2:FD=(FD*.6)+FD:SL=FD*.4
570 IF FD>28 THEN PRINT*AREA OF THE QUAD IS NOT LARGE ENOUGH; DE
SIGN WILL HAVE TO BE CONFIGURED*:GOTO 770
590 IF BQ=1THENGOSUB 3000:GOSUB 2170
610 LPRINT*
630 IF MQ=1GOTO710
650 IF J>60 THEN GOTO 930
670 LPRINT*

840 IF B1=8 THEN 770
690 IF B1=0 THEN 770
          LPRINTTAB(20) "MINIATURE AMERICAN QUAD":LPRINT"
 739 GOSUB 3000:GOSUB 2170:GOTO 930
750 PRINT:PRINT:PRINT:PRINT
770 LPRINT"CONFIGURED (ALL-AVAILABLE SPACE) QUAD ANTENNA":LPRINT
 790 PRINT: PRINT: PRINT: CQ=1:
/yw PKINT:PKINT:PRINT:CQ=1:C=1
810 S1 = (Q-L)*2:S2 = (Q-W)*2
830 EL = (S1+S2)/2
850 IF EL<0 THEN J=J+EL:L=J
870 IF(EL>16) THEN CLS:PRINT*DESIGN CANNOT BE CONFIGURED WITH TH
ESE DIMENSIONS*:GOTO 110
890 FL=2*W+2*L:TW=FL+2*EL
910 LPRINT** ":GOSUB 3000:GOSUB 2170
":GOSUB 3000:GOSUB 2170
930 INPUT"TO EXAMINE THE BAND CHARACTERISTICS OF THE ANTENNA, PR
950 LPRINT";AB$
950 LPRINT" ":LPRINT" "
970 CLS:GOSUB 1740
990 FOR Z = 1 TO 11
1010 ON ERROR GOTO 2010
1030 READA A:IF TW=1THEN IF A<14.0 GOTO 1030
1032 IF CQ=1THEN IF A<7.0 GOTO 1030
1035 IF HL$<'\"THEN IF A>30 GOTO 2020
1050 QW = 1005/FQ
1070 QD = 1005/FQ
1070 QD = 1005/FQ
1090 QX = QD/QW
1110 IF QX<.7THENLPRINT1/QX,A ELSE LPRINTQX,A
1130 IF(QX=>.402)AND(QX=<.480)LPRINTTAB(30); "SWR IS 1.5 :1 OR LE
SS"
 1150 IF(QX=>.489) AND(QX =<.503) LPRINTTAB(30): "SWR IS 1.2:1 OR LE
 SS
  1170 IF(QX =>.504) AND(QX =<.509) LPRINTTAB(30); "SWR IS 1.6:1 OR L
 1190 IF(QX =>.510)AND(QX =<.531)LPRINTTAB(30); "SWR IS 2.5:1 OR L
 1195 IF(QX<.585)AND(QX>.550)LPRINTTAB(30)"1.8:1 OR LESS"
1210 IF(QX=>.532)AND(QX=<.536)LPRINTTAB(30); "SWR IS 2.6:1 OR LES
 1230 IF(QX=>.537) AND(QX =<.552) LPRINTTAB(30); "SWR IS 2.8:1 OR LE
 1250 IF (QX => .993) AND (QX =< 1) LPRINT TAB(30); "SWR IS 1.4:1 OR LESS"
 1270 IF(QX =>.979) AND(QX =<.986) LPRINTTAB(30); "SWR 2.6:1 - 2:1"
1286 IF(QX>1.8) AND(QX<2) LPRINTTAB(30) "1.8:1 OR LESS) "
1296 IF(QX =<.978) AND(QX =>.970) LPRINTTAB(30); "SWR 2.7:1 PLUS"
1306 IF(QX<.337) AND(QX>.333) LPRINTTAB(30) "2:1 OR MORE"
1316 IF(QX =>.337) AND(QX =<.345) LPRINTTAB(30) "5WR 2:1 OR LESS"
1315 IF(QX<.245) AND(QX>.242) LPRINTTAB(30) "1.7:1-2.0:1"
1326 IF(QX<.242) AND(QX>.240) LPRINTTAB(30) "0VER 3.0:1"
1336 IF(QX =>.245) AND(QX =<.245) LPRINTTAB(30); "SWR 1.6:1 OR LESS"
1356 IF(QX=>.2482) AND(QX=<.245) LPRINTTAB(30); "SWR 1.4:1 OR LESS"
```

```
1370 IF(QX=>.2519) AND(QX =<.2542) LPRINTTAB(30); "SWR 2.2-1.8:1 " 1390 IF(QX =>.2543) AND(QX=<.256) LPRINTTAB(30); "SWR 2.7-2.2:1" 1410 IF (QX=> .257) AND (QX =< .259) LPRINT TAB(30); "SWR IS 3:1 OR MORE"
 ON MORE"
1436 IF(QX =>.35)AND(QX=<.38)LPRINTTAB(38); "SWR 2:1 OR MORE"
1435 IF(QX).161)AND(QX:.1625)LPRINTTAB(38)"2.1:1-2.5:1"
1445 IF(QX<.167)AND(QX>.164)LPRINTTAB(38)"1.7:1-2.1:1"
1450 IF(QX=>.167)AND(QX =<.174)LPRINTTAB(38); "SWR 1.6 OR LESS"
 1470 IF (QX=> .1258) AND (QX=< .128) LPRINT TAB(30); "SWR MIN. 2.
  1490 IF (QX => .124) AND (QX =< .125) LPRINT TAB(30); "SWR 2.2-1.
 011
1495 IP(QX<.122)AND(QX>.120)LPRINTTAB(30)*1.5:1 OR LESS*
1510 IP (QX=> .122) AND (QX =< .1237) LPRINT TAB(30); SWR 1.5:1
OR LESS*
   1530 IF (OX=> .900) AND (OX=< .947) LPRINT TAB(30): "SWR 2.5-2.2:
 1548 IF(QX=>.047) AND(QX=<.048) LPRINTTAB(30) "SWR 1.6:1 OR LESS"
1545 IF(QX=>.0481) AND(QX=<.051) THENLPRINTTAB(30) "SWR 1.6-2.0"
1550 IF(QX>.0239) AND(QX<.0243) THEN LPRINT TAB(30); "SWR 1.5:1 OR
 LESS"
1570 NEXT
1575 IF(A=148)AND(CQ=0)THEN2020ELSE IF(A=148)AND(CQ=1)THEN2010
1580 IFHL%<>""AND A=29.3 THEN 2020
1590 CLS:GOSUB 1740
 1668 GOTO 998
1638 DATA 3.5,3.55,3.6,3.65,3.7,3.75,3.8,3.85,3.9,3.95,4.0
1658 DATA 7.0,7.025,7.050,7.1,7.125,7.150,7.2,7.225,7.250,7.275,
  1670 DATA 14.0.14.05.14.1.14.15.14.2.14.225.14.250.14.275.14.3.1
 4.325,14.35
1690 DATA 21.0,21.1,21.2,21.250,21.3,21.325,21.35,21.375,21.4,21
    425.21.450
  1710 DATA 28.3,28.4,28.5,28.6,28.7,28.8,28.9,29.0,29.1,29.2,29.3
 1730 DATA 146.146.2.146.4.146.6.146.8.147.147.2.147.4.147.6.147.
1730 DATA 170,
8,148
1740 LPRINTSTRINGS(40,45)
1750 LPRINT "8 OF WAVES",
1790 LPRINTSTRINGS(40,45)
1795 IF C>0THEN 1830
                                                                              , "FREQUENCY", "SWR"
 1810 IF AB>0 LPRINTTAB(42) "SWR ON 160 METERS 1.8:1 OR LESS":LPRI
1810 IF AB>0 LPRINTTAD(42) """ 80 METERS """ 1830 C=C+1:IF C=1 LPRINT TAB(42) """ 80 METERS """ 1840 IF(C=6) AND (HL$<'") THENRETURN 1850 IF C=2 LPRINT TAB(42) """ 20 METERS """ 1870 IF C=3 LPRINT TAB(42) """ 15 METERS """ 1890 IF C=4 LPRINT TAB(42) """ 15 METERS """ 1910 IF C=5 LPRINT TAB(42) """ 10 METERS """ 1930 IF C=6 LPRINT TAB(42) """ 20 METERS """ 1930 IF C=6 LPRINT TAB(42) """ 20 METERS """ 20 ME
 1930 IF C=6 LPRINT TAB(42) ***** 2 METERS ******
1950 LPRINT"

1970 IF(C=3) AND(AB=1) THEN 1990 ELSE RETURN
1990 LPRINT SWR FROM 14.1 TO 21.5 IS OVER 2.5:1":LPRINT SWR FROM
28.8 TO 29.5 IS 2.2:1 OR LESS":LPRINT SWR ON 2 METERS IS 1.5:1
OR LESS"
2010 LPRINT"

":LPRINT"*** END OF COMP
UTATIONS : END
2020 PRINT:PRINT DO YOU WANT TO ALTER THE DETUNING STUBS FOR 20-
10 METERS (Y/N)":INPUTDS$:IF DS$="N"THEN2040
2022 CLS:CT=CT+1:IF CT:CTHEN OF=FQ
2025 TM=1:C=2:RESTORE:INPUT"RESONATE 100 KHZ HIGHER OR LOWER (H/L)";HL$:IF CT>1THENFQ=OF
2026 IF HL$="L"THENFQ=FQ-.10:IFFQ<3.45THENCLS:PRINT"STUBS WILL B
2026 IF HL$="L"THENFQ=FQ-.10:IFFQ<3.45THENCLS:PRINT"STUBS WILL B
2020 TO LONG":GOTO 2020:ELSELPRINTTAB(42)"=========== REFIGURE
FOR 100 KHZ LOWER ===========":GOTO 930
2027 IF HL$="H"THEN FQ=FQ+.10:IPRINTTAB(42)"=========

REFIG
URE FOR 100 KHZ HIGHER ==========:GOTO 930
2040 CLS:LPRINT"CALCULATIONS NOW COMPLETE":END
2050 REM NO FEEDERS 160-40 ONLY
2055 NF=1
                                                                                                                               ":I.PRINT" *** END OF COMP
  2010 LPRINT'
 2055 NF=1
2070 Q = (1005/FQ)/4
2090 PD = ((Q-J)*4)/2
2110 IF FD < 0 THEN FD = 0
2130 RETURN
  215@ END
  2170 LPRINT"FLATTOP", "TOTAL LN", "PER SD", "FEEDR LN (MAX) "
2190 LPRINTSTRING$(63,45)
  2210 LPRINT FL,TW,:IF(BQ=1)OR(MQ=1)LPRINTQ,FD
2215 IF LE=1LPRINT*PULL SLIGHT OVERLENGTH THROUGH TO CREATE FEED
  2215 IF LE=
POINT":LE=0
 POINT LESS 2230 IF CQ=1LPRINT,EL 2250 LPRINT ":IF MQ=1THENGOSUB4000:RETURN 2270 LPRINT"STUB LN", "2 SD", "2 SD"
  2290 LPRINTSTRING$ (40,45)
 2310 IF CQ=1LPRINT,L,W:GOSUB4000:RETURN
2330 IFBQ=1LPRINT SL:GOSUB4000:RETURN
2340 LPRINT*FEEDPOINT SPACING = 2 - 4 INCHES*
 2999 END:REM QUAD SCHEMATIC
3000 LPRINT"+ + + + + + + +
3010 LPRINT"+
  3020 LPRINT"+
                                                                                (FLAT TOP)
  3030 LPRINT"+
3040 LPRINT"+
3050 LPRINT"+
                                                           ALL WIRE INCL FEEDERS
THHN # 14
   3868 LPRINT"+
                                                                   INSULATED STRANDED
  3110 LPRINT"
3120 LPRINT"
3130 LPRINT"
                                               50 OR 75 OHM COAX
  3130 LPRINT" AND STUBS + +"
3132 IF(MQ=1)OR(CQ=1)THENLPRINT" FEEDPOINTS ------
                                                                                                                                                                                                  C
 ":RETURN
                 LPRINT"
                                                        POINTS C
                                                                                                                --->
 3155 LPRINT"
3180 LPRINT"
3185 LPRINT"
3190 LPRINT"
                                                                                                                            ALL STARS
ARE DETUNING
                                                                                                                                      STUBS
   3200 LPRINT"
                                                                                                    ":RETURN
  4000 LPRINT"
                                                                                                    ":LPRINT" *** ALL VALUES ARE GIVEN
     IN FEET": RETURN
```



Because you and the leading radio manufacturers want the best-performing, the best looking antenna; Centurion has grown to be the Duck leader. We've developed many smaller antennas to make the handheld radio perform better, and now the newest duck...the Tuf Duck "mini". It's shorter (about 3") yet it's a full 1/4 wave radiator on VHF.



Actual Size

SEE US AT THE DAYTON HAMVENTION



CENTURION

Phone 402/467-4491 Telex 48-4377 CENTURION LCN P.O. Box 82846 Lincoln, NE 68501 2846

102

NEW MFJ-102 SOLID STATE

24 HOUR DIGITA

Switchable to 24 hour GMT or 12 hour format. ID timer. Seconds readout. Bright BLUE .6" digits. Alarm, snooze, lock functions. Power out, alarm on indicators. Assembled.

Switch to 24 hour GMT or 12 hour format! ID timer. Seconds readout. Bright BLUE .6 inch digits.

Now you can switch to either 24 hour GMT time or 12 hour format! Double usefulness.

Switchable "Seconds" readout for accuracy. ID timer. Alerts every 9 minutes after you tap the button. Also use as snooze alarm.

"Observed" timer. Just start clock from zero and note end time of event up to 24 hours.

Alarm. For skeds reminder or wake-up use. Synchronizable with WWV.

Fast/Slow set buttons for easy setting.

Big, bright, blue digits (vacuum fluorescent) are 0.6" for easy-on-the-eyes, across-the-room viewing. Lock function prevents missetting.

Operates on 110 VAC, 60 Hz (50 Hz with simple modification). UL approved.

Handsome styling with rugged black plastic case with brushed aluminum top and front.

Sloping front for easy viewing. 6x2x3'

Order from MFJ and try It - no obligation. If not delighted, return it within 30 days for refund (less shipping). One year limited warranty by MFJ.

Order today. Call toll free 800-647-1800. Charge VISA, MC or mail check, money order for \$32.95 plus \$4.00 shipping/handling for MFJ-102.

Put this new improved MFJ digital clock to work in your shack. Order today.

CALL TOLL FREE ... 800-647-1800

Call 601-323-5869 for technical information, order/repair status. Also call 601-323-5869 outside continental USA and in Mississippi.

ENTERPRISES. INCORPORATED

Box 494, Mississippi State, MS 39762



31155 Plymouth Road, Livonia MI 48150 313-522-4232

Full-Wave 80-Meter	
e Length/Side	Feeder Length (Max) Each 20.30
	al re Length/Side

	Full-Wave 4	0-Meter (Miniature	Quad)
Flat-top	Total Wire	Length/Side	Feeder Length (Max) Each
138.62	141.55	34.65	1.5

Table 1. Full-size quad dimensions for 80 and 40.

15, and 20. (It better have, with the total cost of the beam, tower, thrust bearing, rotor, and accessories needed to use it including 190 feet of half-inch hardline tipping the 2000-dollar figure compared to about 15 dollars worth of wire and coax!)

Now came the clincher. Joe mused, "It's too bad the thing will not operate satisfactorily on all or most bands without a tuner. With all the buttons and switches at your shack, Rich, a tuner would drive you nuts."

His observation was sadly true. I have spent a great deal of time building all my "junque" behind wood panels, and my brand of operation would be greatly hampered by such an accessory. This situation was basically also true for Joe. Seems that neither of us was satisfied to just stand our equipment on desks where troubleshooting and disconnecting would be easy!

We finished that long Saturday, satisfied that this German fellow was terrific for 80 CW and 40 phone with the length cut for 3.6 MHz.

Joe called me a day or so later and in sorrow explained to me that he could not make the full-sized quad fit his property, nor could he fit one cut for 40 as the lowest band. He asked if I could program my computer for some possible compromise, feeding it the swr and length measurements we had gathered and recorded (thanks to Joe's insistence). It took about two

weeks with usable spare time to get the TRS-80 to spit out a configured compromise for loe's application—a quad $24' \times 32'$, with 40-meter phone as the lowest usable subband. This quad had two "stubs" draping down 13 feet each. meeting the RG-59/U coax. Further possible complications were that we could raise this only 15 feet high on one end, 8 feet high on the other, and one leg ran parallel and nearly against his rain gutter! Guess what? With minimum stub trimming, the thing not only took off at 1.2:1 on 7250 and was under 2:1 on 10 and 15 as well, but it was just a bit of a problem on 20.

In the next few weeks, we both piled up reports and pleas to send the specs of the monster to numerous hams who indicated their wishes to own a copy of this performer. Joe's "little cutie" was super on 40, intriguing on 15, and devilish on 10. He had wonderful reports from far-away places that he could hardly copy on his dipoles. While my family and I were vacationing last summer in New England, I had daily contacts to home with five of my local friends, including Joe. On 40, he constantly had the superior signal to the other four on our rig in Dad's motor home. My folks and my wife, all hams as well, noted this. Dad made an appointment to have a quad erected at his place when we got home!

One day, near the end of the summer, Joe again nailed me with a challenge which turned out to be a personal vendetta: "Do you think we could allband this thing? You don't need it with your beam, but it would be a blessing to a lot of hams who are short on real estate and whose pocketbooks cannot justify a tuner."

The antenna was so good that I could not resist trying. It is clearly the best that I have ever had the pleasure of using.

I decided that maybe one could feed the square, or "flat-top," of the antenna with different lengths of socalled stub wire much the same as several invertedvees are fed with the same coax, assuming the rf would travel the least-resistance pathway. This is not only untrue with the guad configuration, but it also fouled up everything about the antenna, complete with lowered receive capability. I was giving it up as a bad job when Joe saved the day. He made some tests that concluded that the stub principle of my computer's origin could be the key, that coupling to these stubs in a capacitive way might yield compromise pathways to rf. and that its being a voltagefed antenna just might allow this effect to work. I altered the computer program to make theoretical tests on the possibility. It projected swr's indicating that we might have some-

The bottom line turns out to be the following: Erect the quad with 3.9-MHz math in the flat-top. The total amount of wire should be figured for 3.55 and the difference between these two plus 60% of this difference shall drape down like tuned feeders, being spaced with a 2-3-inch constant. Altering this constant spacing does definitely affect the necessary feeder length-we chose this particular constant.

Table 1 presents con-

struction data to those who want to stop reading right now and go to work!

As depicted in Table 1, the full-sized antenna will perform superbly from 160 through 40 meters, on 10 meters, and is flat on 2! The trick (for me, at least) was what we did next. Joe and I installed a pair of auxiliary wires from the coaxial feedpoint, and free-hanging on their other ends. With a little care in pruning these, 20 and 15 meters finally came into use for my touchy solid-state finals, showing about 1.6:1 swr or better on the phone subbands. This is alterable to suit your desires. These "free stubs" are about 40% of the length of the tuned feeders for starters, or about 8.2 feet. I must add that this is only valid on the 80-meter quad; the lengths for these free stubs would be too short for capacitive value on the miniature or configured versions.

So, now over three years later, we have ended up with four distinct design versions:

1) A tribander for 160 through 40 meters (being a half wave on 160; it radiates well).

2) An allbander, including 2 meters, with appropriate stubs.

3) A mini-quad, full wave on 40 meters, fine on 15 and 10, and still flat on 2.

4) A configured version, rectangular in shape, showing some directivity, good on 40, 20, 10, and 2. The configured version, I believe, will be of interest to many because of the relatively small amount of real estate necessary for its use. For a compromised setup, it seems to operate without compromise!

The general methodology for the configured, smaller-than-formula antenna, is: L=1005/F, where the length of antenna in feet is equal to 1005 divided by the frequency in MHz

Introducing incredible tuning accuracy at an incredibly affordable price: The Command Series RF-3100

31-band AM/FM/SW receiver.* No other shortwave receiver brings in PLL quartz synthesizec tuning and all-band digital readout for as low a price.* The tuner tracks and "locks" onto your signal, and the 5-digit display shows exactly what frequency you're on.

There are other ways the RF-3100 commands the airways: It can travel the full length of the shortwave band

(that's 1.5 to 30 MHz). It eliminates interference when stations overlap by narrowing the broadcast band. It improves reception in strong signal areas with RF Gain Control. And the RF-3100 catches Morse

communications accurately with BFO Pitch Control.

"Want to bring in your favorite programs without lifting

a finger? Then cons der the Panasonic RF-6300 8-band AM/FM/SW receiver (1.6 to 30 MHz) has microcomputerized preset pushbutton tuning, for orgramming 12 different broadcasts, or the same broadcast 12 days in a row. Automatically, it even has a quartz alarm clock that turns the radio on and off to play your lavorite broadcasts.

The Command Series RF-3-00 and RF-6300. Two more ways to roam the

globe at the speed of sound. Only from Panason c.

*Shortwave reception will vary with antenna, weather conditions, operators gaographic location and other factors. An outside antenna may be required for meximum shortwave reception.

*Based on a comparison of suggested retail prices.



RF-6300 8-band AM FM SW



With PLL Quartz Synthesized Tuning and Digital Frequency Readout.

(this, of course, is the standard formula for the total length of any quad). FL = 2W + 2L; in this, the flat-top is equal to twice the available width plus twice the available length. ST = (L - FL)/2; each stub is equal to the total formula length minus the available flat-top length, the difference divided by two.

The configured quad should have the minimum parameter that either two parallel legs should be no shorter than 50% the length of the longer two. We also found that any measurements of available space should be at least 50% the formula length for any one side of the lowest band chosen, no matter which version is used. I must point out here that all of the above are solidly flat across the whole of that dreaded 11-meter band!

There is no negativity intended to those wonderfulwhen-needed boxes, the

tuners, but all the above findings were recorded without their use. We did hook my tuner to the wire, just to make sure one could be used, and had no trouble at all. One note: The miniature guad (a full wave on 40 meters) should be calculated the same way as the big one; use 7.1 (twice the 3.55 constant) in the loop formula. Then redo with 7.25. and subtract the two. The difference cut in half makes each feeder to be spaced 2-3 inches and fed with coax.

Computer Program

My program is in the hands of many hams who have asked loe and me to please send to them the specs on the quad. Almost every query was as a result of response to these hams having been on the receiving end of our "Americanized quad." I must admit that I delight in having a ham's visit to my shack topped off with a printout for him of his choice of quad versions.

It is for this reason that I included the program with this article. It could be shortened for simplicity. but then only the programmer could enjoy or even use it. With this, one can run off the math for various frequencies and note the resonance changes on the other bands. I have allowed for the computer to demonstrate how the swr should change if one should alter the detuning stub length for 20-15-10 operational changes.

In case there is no printer available, the program could be typed over, changing all LPRINT commands to PRINT; however, line 140 contains POKEs to select either mode almost as comfortably. Line 35 ensures the normal condition. The math in various lines calculates values for each antenna version, as outlined pre-

viously. The decimal comparisons in lines 1110 through 1550 were made from proportions calculated from our swr findings: lines 1630 through 1730 contain eleven frequencies from each band tested for swr prediction. Lines 1810 through 1990 allow heading printing; lines 2170 through 2330 print findings under correct categories depending on user selection of antenna type; and 3000 through 3200 print out the schematic of each possible design.

Neither Joe nor I profess to be any sort of expert on antenna theory. We have, however, built many antennas, and to date, we feel that this is the best and probably least-expensive antenna one can use. It has performed well on the DX bands and superlatively on the rest. Has anyone got the real estate and equipment to stick up a full-wave on top band?■



NEW ... \$139.95

NEW MORSEMATIC™ MM-2 KEYER

THE MORSEMATIC KEYER BY **AEA HAS BEEN PROCLAIMED BEST OF ALL PADDLE KEYERS** ON THE MARKET

Now you can get all the features of the world's first and still best microcomputerized keyer at a 30% reduction in price. The new model MM-2 has all the outstanding features of the MM-1 predecessor such as dual microcomputers with copywritten software, 500 character soft-partitioned™ memory with editing, exclusive beacon mode, exclusive automatic speed increase trainer mode, and exclusive automatic serial number generator. In addition, the MM-2 comes complete with CMOS memory and provisions for internal memory keep alive battery. The MM-2 operates from external 12 VDC at approximately 350 Ma.

ACCESSORIES:

Model AC-1 600 Ma 12 VDC Wall Adaptor . . Model ME-2 Memory Expansion (2000 Total Morse Characters) \$39.95

If you have hesitated buying the best because of price, you need to wait no longer, the best is now available in an improved form at a price you can afford.

PRICES AND SPECIFICATIONS SUBJECT TO CHANGE WITHOUT NOTICE

call or visit:

Brings you the Breakthrough!

Radios Unlimited

1760 Easton Avenue Somerset, N.J. 08873 (201) 469-4599

س 105 105 س



BEEPER III

The Professional Touch Comes To Amateur Radio

See our review in the Aug-81 Issue of 73 Magazine. Add "The Beep" to your transceiver!

BP-3A Complete with case, cable,

Standard 4-pin connectors 39.95 pp BP-3B As above except without connectors. Add your own. 36.95 pp

BP-3C Circuit-board version for

29.95 pp custom installation.

AD-3

Real-World Apple Interface Card



A/D, D/A Conversions, 16 IO Ports, 2 Programmable Timers. With Diskette, Ribbon Cables, Manual.

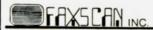
\$199 pp

Equipment **Fans**



Factory Fresh From \$22.30! Write for a list!

Dealer Inquiries Invited. All Items Postpaid in U.S. Ohio Residents add 6% Sales Tax. Apple is a TM of Apple Computer, Inc.



× 85


WATTS 800-327-3364

THE LEADER IN COMMUNICATIONS



DISTRIBUTING

7201 N.W. 12th ST. MIAMI, FLORIDA 33126 1-305-592-9685 • 1-305-763-8170 **WE ALSO CARRY MANY MARINE & AIRCRAFT RADIOS**



ASTRO 150 \$975.00 MATCHING POWER SUPPLY 179.95 MATCHING ANTENNA TUNER 189.95

General Frequency Range 160 Meter Band – 1.8-2.4 MHz† 80 Meter Band – 3.0-4.5 MHz

40 Meter Band - 6.0-8.3 MHz

20 Meter Band – 13.8-16.0 MHz 15 Meter Band – 20.8-23.0 MHz

10 Meter Band - 28.0-30.0 MHz††

†† Model 150 only

† Model 151 only

HF/SSB PORTABLE **RADIO STATION 100 WATT** 115/230V 50/60 Hz AC OR 12V DC

IS AVAILABLE

CUBIC



DIPLOMAT 150



BATTERY PACK CHARGER

BIRD WATT METERS & ACCESSORIES LARGEST SELECTION IN THE EAST

G.S.C. REGULATED **Power Supplies**

Model	List	Sale
IV	24.00	18.00
6-R	71.00	55.00
10-R	92.00	67.00
20-R	116.00	87.00
35·R	227.00	161.00
	_	

U.S. DISTRIBUTOR FOR F9FT **TONNA ANTENNAS** CALL US

Prices Or Specifications Are Subject To Change Without Notice



HAL Communications Corp



MIRAGE AMPLIFIERS



FREEDOM PHONE BEARCAT SCANNERS



THE DRAKE LINE



1/4 WAVE MAG LIST 24.95 **N&G PRICE 15.00**



BIRD 43 152.00 All Bird Prod. in Stock

SOME BASIC MATH



FROM MICROLOG

START WITH THE FANTASTIC ATR-6800 SYSTEM FOR RTTY/CW



"BASIC" COMPUTER LANGUAGE



COMMUNITY MAILBOX



CONTEST DUPE SHEET



MESSAGE EDITOR



24K BATTERY-BACKED MEMORY

- Write and load programs in easy to use "BASIC".
- Enter, store, replay, delete etc. individual messages remotely.
- Did you work him or not? When? etc. or use for personal station log.
- Create perfect message quality text with editing capabilities.
- Never lose your MAILBOX, station LOG, DUPE sheet or program. 24K = 24576 characters.

The most complete communications system available today (or for years to come!)

With the addition of this one internal multi-function board and basic module to your ATR-6800, ALL of the above features are available, as well as the superior RTTY/CW performance in one attractive RFI PROOF package.

Factory installed for \$599, contact us for scheduling at 18713 Mooney Dr., Gaithersburg, Md. 20879. Tel. 301-258-8400. ATR-6800 with 9" video \$2,495.

MICROLOG

INNOVATORS IN DIGITAL COMMUNICATIONS

Community Mailbox (For RTTY and CW)

Our new expanded mailbox program stores all messages in a NON-VOLATILE battery-backed memory. Which means that you don't lose-it-all if the power is shut off! A total memory of 24576

characters is available for messages. Here are some of the remote commands for the ATR-6800 mailbox.

- Open MAILBOX for messages
- Close MAILBOX
- Recall specific messages
- Delete specific message
- Send message directory
- De-activate MAILBOX system
- Send operating instructions
- Request 1 of 10 billboard messages
- · Change operating speed
- Beacon mode
- User assigned key words

Contest Dupe Sheet & Personal Station Log

Also utilizes the 24k character battery-backed memory for permanent storage. Variable format allows for short "CONTEST" type entries with auto-assigned consecutive number & time with worked/not worked and automatic "CALL & LOG"

features. Or, use a longer format for some personal info on each new QSO. You'll have instant recall of his name, QTH, & rig as well as the date & time of the last QSO.

Message Editor

Now you can generate professional quality messages with our Message Editor program.

- Full cursor control
- Screen scroll
- · Readout of remaining buffer area

Insert blocks of text and make spot corrections. Here's a list of some of its features:

- HELP file display
- Local print
- Tape dump

24K Internal Memory

24576 BYTES or characters of storage for you to run your BASIC programs, keep the station log or implement the MAILBOX. The internal battery will maintain ALL this memory as well as the normal ATR-6800 "HERE-IS" & parameter storage for up to a week. And, there's no need to keep the ATR on for one night to charge the battery. We've provided a jack for you to plug in an external low current 6 to 15 volt DC source for charging. (We have a small wall transformer power supply available.)

"BASIC" Language

Commands	Stat	ements	Functions	Line Number	rs may be from 000	
LIST LLIST RUN NEW ATR	REM DIM DATA READ RESTORE LET*	END GOTO* ONGOTO* ONGOSUB* IFTHEN* INPUT	ABS INT RND SGN CHR USER	Variables S	imple Variables	Single alphabetic or Single alphabetic and a single digit Single alphabetic
	FOR NEXT STOP	PRINT* LPRINT* PATCH	TAB	Dealessas	Arrays:	One or two dimensions
Flags state	GOSUB	RETURN may be used	in the direct	Backspace Line delete Panic Buttor	Backspace Delete Should bring	back to the

*Flags statements that may be used in the direct mode (No statement numbers)

Math Operators

- Unary negation
- * Multiplication / Division
- + Addition
- Subtraction

Relational Operators

- = Equal
- <> NOT equal
- < Less than
- Cess thanGreater than
- <= Less than or Equal
- >= Greater than or Equal

NOTE: With the addition of this total package all of the programs contained in applications module one are internal to the ATR-6800 except SSTV. In other words, you do not need an external module in the communications mode. "Basic" and Message Editor programs are, however, provided in a new applications module. (A separate SSTV module is available for \$49.95 if ordered with this package.)


is doing.

READY mode regardless of

what the BASIC user program



2 METER 90 WATT OUTPUT **AMPLIFIER WITH 18 DB GAIN PREAMP**



POWER MEASUREMENT AT 13.8V DC 80 70 60 OUTPUT 50 40 90 VER 30 20

1 2 3 4 5 6 7 8 9 10

POWER INPUT IN WATTS

POWER CHART

Model 90PL FOR ONLY FACTORY DIRECT

PLUS SHIPPING

- FREQUENCY range 144 148 MHz
- OPERATION FM or SSB (completely linear) Class AB1
- RF ORIVE 1 to 30 watts
- KEYING RF activated with high quality relays
- SSB operation built in delay
- POWER REQUIREMENTS typical 10 watts drive, 13 amps at 13.8 VDC
- IDLE current 20 mills
- **MOBILE** or FIXED operation
- PREAMP 18DB gain minimu
- NOISE FIGURE less than 1.5 DB
- PREAMP KEYING independent separately RF activated relays CONSTRUCTION wrap around aluminum heat sink 2 pieces
- 360 degrees cooling
- SIZE 7"(w) x 6"(d) x 3"(h) WEIGHT 3 lbs. 9 ozs
- . IMMEDIATE SHIPMENT

SPECIAL OFFER

Matching Power Supply

15 AMP SUPPLY wt. 13 lbs. size 8"(w) x 5"(h) x 6"(d) IMMEDIATE: SHIPMENT ALL PARTS AND LABOR WARRANTED ONE FULL YEAR

VJ90PL Amplifier \$139,95 plus \$3.00 shipping VJ15 POWER Supply \$99.95 plus \$7.00 shipping

VISA, MASTER CHARGE, M.O. or C.O.D. • PHONE (713) 477-0134

V-J PRODUCTS, INC. 505 East Shaw, Pasadena, Texas 77506

SERVING THE ELECTRONICS INDUSTRY SINCE 1965

GEM-QUAD FIBRE-GLASS ANTENNA FOR 10, 15, and 20 METERS



Price is

INCLUDES U.S. **Customs Duty**

KIT COMPLETE WITH

- SPIDER
- ARMS
- WIRE
- **BALUN KIT**
- **BOOM WHERE** NEEDED

2 element 2-meter Quad N/C on request, introductory offer with purchase of quad.

WINNER OF MANITOBA DESIGN **INSTITUTE AWARD** OF EXCELLENCE

Buy two elements now — a third and fourth may be added later with little effort.

Get a maximum structural strength with low weight, using our "Tridetic" arms.

GEM QUAD PRODUCTS

Transcona, Manitoba, Canada R2C 2Z5 Telephone (204) 866-3338

The Sweet Sounding Repeater

MARK 3CR



A Stradivarius is more than a body, neck, and strings. The name alone says it is an instrument of outstanding quality and beautiful sound.

In repeaters the name for optimum performance and clean, natural sound is Mark 3CR. And Mark 3CR also means:

- Receiver sensitivity <0.25 uV.
- Schmitt trigger squelch to capture fading signals
- 13 Morse messages

- Spurious rejection > 65 dB.
- Autopatch and reverse autopatch
- 15 Function controlled outputs
- Die cast aluminum receiver and transmitter enclosures

For the Finest in

Repeaters • Controllers • Power Amplifiers • Link Transceivers

MICRO CONTROL SPECIALTIES

23 Elm Park, Groveland, MA 01834 (617) 372-3442

ISOTTIP for soldering control and convenience



temperature control

50W iron maintains any temperature between 400-750°F with ±2% accuracy to solder delicate components without damage. Allen key for temperature adjustment included. Heats in 45 seconds, indicated by thermostatically controlled lamp. Production 50 - No. 7200



cordless convenience

High capacity nickel cadmium battery power lets you take low-voltage soldering anywhere! Complete recharge in 3-41/2 hours. Partial recharge in less time. Isolated tip design with a wide range of "snap-in" tips available. Quick Charge - No. 7700

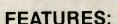
Available at most electronic parts distributors.

WAHL CLIPPER CORPORATION ORIGINATORS OF PRACTICAL CORDLESS SOLDERING

Sterling, Illinois 61081 • (815) 625-6525
"Manufacturing Excellence Since 1919"

THE LAST WORD READERS

THE NEW MBA-RO



- 32 CHARACTERS FOR EASY HIGH SPEED COPY OF MORSE
- ASCII and BAUDOT RTTY
- NO RECEIVER MODIFICATION NECESSARY
- INSTANT SPEED TRACKING FOR MORSE CODE OVER WIDE SPEED RANGE FROM 2 TO 99 WPM
- OPERATES FROM 12 V.D.C.


For AEA Readers or other AEA Products, call or visit:

Brings you the **Breakthrough!**

Britt's 2-Way Radio Sales & Service

2508 Atlanta Street Smyrna, Ga. 30080 (404) 432-8006

When it comes to **AMATEUR** RADIO QSL's.



ONLY BOOK! US or Foreign Listings

Here they are! The latest editions. Worldfamous Radio Amateur Callbooks, the most respected and complete listing of radio amateurs. Lists calls, license classes, address information. Loaded with special features such as call changes, prefixes of the world, standard time charts, worldwide QSL bureaus, and more. The U.S. Edition features over 400,000 listings, with over 70,000 changes from last year. The Foreign Edition has over 370,000 listings, over 60,000 changes. Place your order for the new 1982 Radio Amateur Calibooks, available now.

	Each	Shipping	Total
US Callbook	\$18.95	\$3.05	\$22.00
Foreign Callbook	\$17.95	\$3.05	\$21.00

Order both books at the same time for \$39.95 including shipping.

Order from your dealer or directly from the publisher. All direct orders add shipping charge. Foreign residents add \$4.55 for shipping. Illinois residents add 5% sales tax.



SPECIAL LIMITED OFFER! **Amateur Radio Emblem Patch** only \$2.50 postpaid

Pegasus on blue field, red lettering. 3" wide x 3" high. Great on Jackets and caps.

ORDER TODAY!

RADIO AMATEUR II BOOK INC.



Oept. B 925 Sherwood Drive Lake Bluff, IL 60044, USA

SATELLITES

PHASE IIIB PROGRESSES

The long-awaited launch of the Phase IIIB amateur satellite is now set for July 6, 1982. It has been nearly two years since the original Phase III satellite was destroyed when its Ariane launch vehicle exploded shortly after liftoff from the European Space Agency (ESA) launch facility in French Guiana. Supporters of the amateur space program are hoping fervently for a more successful outcome this time.

The first four launches of Ariane were test flights, and the AMSAT Phase IIIA bird had the misfortune of riding aboard the iII-fated second test launch. Since then, Ariance has flown successfully twice, and is now considered to be an operational launch vehicle. The Phase IIIB satellite will be a passenger on Ariane's second operational flight.

The Phase IIIB satellite is quite similar to Phase IIIA, but there are some differences. The on-board rocket motor, which is used to boost the satellite from its initial low orbit into a high elliptical orbit, is now a liquid-fuel device, as opposed to the solid-fuel design on IIIA. An additional communications transponder is included as well, a so-called "Mode X" transponder, with an uplink in the 23-cm band and a downlink at 70 cm. Phase IIIB will also carry a Mode B transponder, with its 70-cm uplink and 2-meter downlink.

The high orbit of Phase IIIB has several benefits. For much of the world, the satellite will be above the horizon, and available for communication, for hours at a time, rather than for 20-25 minutes as in the case of previous amateur birds. Tracking will also be simplified, since the satellite will appear to move quite slowly across the sky. The major disadvantage of the high orbit is that reliable communications through Phase IIIB will require a higher effective radiated power (erp) than the low-orbit satellites required. Estimates range from 500-1,000 Watts for Mode B to 1,000-2,000 Watts erp for Mode X. These levels can be achieved with reasonable amounts of power and high gain antennas.

AMSAT Satellite Report (ASR), a biweekly publication, is now running a "Phase III Countdown" article series to keep those interested in amateur satellites apprised of the events leading up to the Phase IIIB launch. Subscriptions to ASR are \$18 a year. Write to Satellite Report, 221 Long Swamp Road, Wolcott CT 06716.

THE RADIO SPUTNIKS

The communications transponder aboard RS-5 has been active, at least part of the time, since early February. RS-5 shares its communications passband with RS-6, and it appears that the RS-5 transponder is turned on only when there is no possibility of interference with RS-6.

Satellite watchers should pay special attention to RS-3 and RS-4 on May 1. This is May Day, a time the Soviets often select for unusu-

al events of all sorts. It is thought that this might be the occasion for a burst of activity from these previously quiet satellites.

QRM ON 10

The launching of the six RS satellites, and the resulting increase in Mode A activity, has focused attention on the problem of interference in the upper reaches of the 10-meter band. The downlink passbands of the RS transponders, beacons, and robots, as well as the Mode A downlink of OSCAR 8, all lie in the region between 29.3 and 29.5 MHz. This area is also populated with other amateur signals, and everything from FM to CW can be heard on the high end of 10 when the band is open.

For satellite users, the problem lies in the fact that satellite communications often occur at very low signal levels. The presence of a strong terrestrial signal in the wrong place can wreak havoc with satellite work. It is quite likely that the non-satellite users of this spectrum do not even realize that there is a problem. Fortunately, 10 meters is a large band; a few polite words of explanation can often result in a station moving out of the area of the band used by the satellites.

It should be remembered that no group of users has exclusive rights to any part of the amateur bands. On the high end of 10, a little mutual cooperation will go a long way.

RADIO MOSCOW

For an unusual source of RS information, try tuning your short-wave receiver to Radio Moscow's DX program. This five-minute show airs several times a week, but was recently heard on Sunday from 1925-1930 UTC. A typical program includes listener reports of interesting shortwave broadcasts heard, technical information on antennas and receivers, and sometimes a special feature, such as news of the RS satellites.

Radio Moscow broadcasts to North America on many frequencies, as any 40-meter op will attest. The 31-meter transmissions on 9710 and 9685 kHz seem particularly strong during the afternoon.

Thanks to AMSAT Satellite Report for portions of the above. — WB8BTH.

Orbit #	Date	Time				nformation	tor oune
	Dece	(GNT)	Eq. Crossing (Degrees West)	Orbit #	Date	Time	Eq. Crossing
21170	1	0032:12	78.6	21603		(GMT)	(Degrees West)
21184	2	0036:43	79.8	21617	1 2	0109:04	08.8
21198	3	8841:14	61.0	21631	3	0113:35	90.0
21212	4	##45:45	02.1	21645	4	9118:#6	91.1
21226	5	0050:16	83.3	21659	5	0122:37	92.3
21248	6	0054:47	84.4	21673	6	0127:00	93.4
21254	7	0059:18	85.6	21687	7	0131:39	94.6
21268	8	#103:50	86.8	21701	8	0136:10	95.0
21202	9	0108:21	87.9	21714	9	0140:41	96.9
21296	10	0112:52	89.1	21728	10	0002:01	72.3
21310	11	#117:23	90.2	21742	11	0006:32	73.5
21324	12	#121:54	91.4	21756	12	8011:04	74.6
21338	13	#126:25	92.6	21778	13	0015:35	75.8
21352	14	0130:56	93.7	21784	14	0020:06	76.9
21366	15	#135:27	94.9	21798	15	0024:37	78.1
21386	16	0139:58	96.0	21812		0029:00	79.3
21393	17	0001:18	71.4	21826	16	0033:39	80.4
21407	16	0005:49	72.6	21848	10	0038:10	01.6
21421	19	0010:20	73.7	21854		0042:41	82.7
21435	20	0014:51	74.9	21868	19	0047:12	83.9
21449	21	0019:22	76.0	21882	21	0051:43	85.1
21463	22	0023:53	77.2	21896		0056:14	86.2
21477	23	0028:21	78.4	21916	22	0100:45	87.4
21491	24	0032:55	79.5	21924	23 24	0105:16	88.5
21505	25	0037:27	80.7	21938		0109:47	89.7
21519	26	0041:58	81.8	21952	25	0114:18	90.9
21533	27	##46:29	83.0	21966	26 27	0118:49	92.0
21547	28	0051:00	84.2	21988		0123:20	93.2
21561	29	0055:31	85.3	21994	20	0127:51	94.3
21575	30	0100:02	86.5	22008	29 30	0132:22	95.5
21589	31	0104:33	87.6	44440	39	#136:53	96.7

SOCIAL EVENTS

NEENAH WI MAY 1

The 3F Amateur Radio Club Swapfest will be held on Saturday, May 1, 1982, from 8:00 am to 3:00 pm, at the Labor Temple, Neenah WI. Admission is \$1.50 in advance and \$2.00 at the door. Tables are \$1.50 in advance and \$2.00 at the door. There will be prizes, food and beverages, an auction, and a semi-formal banquet on Saturday evening. The banquet cost is \$8.00 per person to advance ticket holders and no banquet tickets will be available

at the swapfest. Talk-in on 146.16/146.76 and 146.52. For tickets contact Mark Michel W9OP, 339 Naymut Street, Menasha WI 54952, or phone (414)-722-4034.

OWEGO NY MAY 1

The Southern Tier Amateur Radio Clubs will hold their 23rd annual hamfest on Saturday, May 1, 1982, from 9:00 am until 5:00 pm at the Owego Treadway, Owego NY. Take NY Rte. 17 to exit 65. Outside flea market spaces will be available. Features will include dealer displays, technical and non-technical talks, door prizes, and refreshments. Talk-in on 146.22/.82 and 146.16/.76. For additional information, contact Craig England KF2X, RD 1, Box 144, Vestal NY 13850.

MEADVILLE PA MAY 1

The eighth annual Northwestern Pennsylvania Hamfest will

LARSEN GETS LEFT OUT IN THE COLD.



The Canadian Arctic presents some of the world's most difficult communications conditions. And when you're keeping track of expensive equipment recording crucial information, you can't afford to lose it in a snow drift. The need for a reliable antenna is a cold hard fact. It's a long way back to the shop for a replacement whip or coil.

That's why Larsen LM series Kūlrod antennas are used to keep track of scientific monitoring equipment on the polar ice. Because when communication hangs by a slender metal rod, you have to be sure it won't fail you.

That applies whether you're communicating in the Arctic or in a downtown traffic jam. It takes a reliable top performance antenna to do the Job right. And Larsen Antennas do, time after time. Larsen's exclusive Külrod plating assures that maximum power goes into communication—not heat. So you can talk further. It's a finish that won't buckle under, even to icy exposure.

And the precision tapered stainless steel whilp provides flexibility and minimizes radiation pattern distortion to give you a clear consistent signal all the way.

That consistent performance goes for our product integrity too. With a no non-sense warranty that won't leave you in the cold.

So whether you're tracking the back country or talking across town, you'll hear Larsen's performance loud and clear. Ask your favorite Amateur dealer to demonstrate how you can hear the difference with Larsen Antennas.





IN USA: Larsen Electronics, Inc. P.O. Box 1799 11611 N.E. 50th Avenue Vancouver, WA 98668 Phone 206-573-2722

IN CANADA: Canadian Larsen Electronics, Ltd. 283 E. 11th Avenue, Unit 101 Vancouver, B.C., V5T 2C4 Phone 604-872-8517

Write for our helpful Amateur Catalog and the name of the dealer nearest you.

Külrod® is a registered trademark of Larsen Electronics, Inc., U.S.A. and Canadian Larsen Electronics, Ltd., Canada.



be held on May 1, 1982, beginning at 8:00 am at Crawford County Fairgrounds, Meadville PA. Admission is \$3.00 and children under 12 will be admitted free. Inside display area is \$5.00 (bring your own tables) and outside car space is \$2.00. There will be refreshments, and commercial displays are welcome. Talk-in on .04/.64, .81/.21, and .63/.03. For more details, write CARS, Attn: Hamfest Committee, PO Box 653, Meadville PA 16335.

LYNNFIELD MA MAY 1

The Quannapowitt Radio Association (QRA) will hold an indoor/outdoor hamfest on Saturday, May 1, 1982, from 9:00 am to 4:00 pm at South Hall Fire Station, corner of Salem and Summer Streets, Lynnfield MA. Admission is \$1.00 at the door. Reserved tables are \$5.00; at the hamfest, \$7.00. Food will be available. Talk-in on 146.19/.79 or .52. For additional details, write Dave Meldrum KA1M1, 28 Cedar Lane, North Andover MA 01845.

GREENVILLE SC MAY 1-2

The Blue Ridge Amateur Radio Society will hold the Greenville Hamfest on May 1-2, 1982, at the American Legion Fairgrounds, White Horse Road, ½ mile north of I-85, Greenville SC. Admission will be \$3.00 at the gate (no advance sales). Talk-in on 146.01/.61 and 223.46/224.06. For further information, write Gary D. Whidy, Hamfest Chairman, Rte. 6, Box 268, Travelers Rest SC 29690.

GRAY TN MAY 1-2

The Bristol Amateur Radio Club, the Johnson City Amateur Radio Association, and the Kingsport Amateur Radio Club will hold their second annual Tri-Cities Hamfest on May 1-2, 1982, from 9:00 am to 5:00 pm on Saturday and from 8:00 am to 4:00 pm on Sunday at the Appalachian Fairgrounds, north of Johnson City (off Highway 137), Gray TN. The dealer space charge is \$25.00 in advance and \$30.00 at the door for the weekend for a 10'x12' space. The dealer charge also includes security and admission for five employees. There are approximately 40 RV spaces with complete hookups renting for \$5.00 per night inside the fairgrounds. Motels are available nearby. Dealers can set up anytime after Friday noon or after 6:00 am Saturday and Sunday. Further information can be obtained by writing Mary S. Biggs, Secretary-Treasurer, Tri-Cities Hamfest, PO Box 3682 CRS, Johnson City TN 37601, or phoning (615)-928-1818 after 5:30 pm and on weekends.

YAKIMA WA MAY 1-2

The Yakima Amateur Radio Club, W7AQ, will hold its annual hamfest on May 1-2, 1982, at the Ahtanum Youth Activities Park, Yakima WA. There will be overnight camping Friday and Saturday night at the site, ham equipment dealers, a raffle, and a free swap and shop. Doors open at 9:00 am on Saturday with lunch available on both days. Breakfast begins at 6:00 am on Sunday. No admission will be charged. Talk-in on 147.84/.24 and 146.52. For more information, contact David Pankey N7BRB, 512 South 7th Street, Yakima WA 98901.

STIRLING NJ MAY 2

The Tri-County Radio Association will hold its annual hamfest/flea market on Sunday, May 2, 1982, from 9:00 am to 4:00 pm, at the Passaic Township Youth Center, Valley Road, Stirling NJ. Donations are \$2.50 each and tables are \$6.00. Hot food and refreshments will be available and door prizes will include an Icom IC-2AT. Talk-in on 147.855/.255 or 146.52. For additional information, write Jack Sammarco, 2062 Emerson Avenue, Union NJ 07083, or call Herb Klawunn W2CHA at (201)-647-3461.

CENTRALIA IL MAY 2

The Centralia Wireless Association, Inc., will hold its annual hamfest on Sunday, May 2, 1982, at the Kaskaskia College gymnasium, 3 miles northwest of Centralia IL. Admission is free and there will be no charge for flea market and exhibit space. Doors will open at 7:00 am for setups and a limited number of tables will be provided on a first come, first serve basis. Food, refreshments, and plenty of free parking will be available. Various prizes will be

given away throughout the day; the main prizes will be awarded at 2:00 pm. Prize tickets are \$1.00 each or 6 for \$5.00. They may be purchased in advance by sending an SASE to Centralia Wireless Association, Inc., Hamfest Tickets, PO Box 1166, Centralia IL 62801. Talk-in on 147.27/.87 and 146.52. For further information, contact Bud King WB9QEG at (618)-532-6606, Lou Hodges W9IL at (618)-533-4724, or write to CWA, Inc., at the above address.

DORCHESTER MA MAY 2

The New England Amateur TV (NEAT) Group, Inc., will sponsor a general amateur radio outdoor flea market on May 2, 1982, rain or shine, at Freeport Hall, Dorchester MA, just off the SE Expressway. Admission is \$1.00. There will be 300 selling spaces in a secured area and sellers' admission is \$7.00 at the gate. Plenty of parking will be available. Talk-in on 145.29 and .52.

ROSEVILLE CA MAY 2

The North Hills Radio Club of Sacramento will hold its 10th annual ham swap on Sunday, May 2, 1982, from 9:00 am to 3:00 pm, at the Placer County Fairgrounds, Highway 65, north of Roseville CA. Admission and door prize tickets are free. There will be dealer displays, a large flea market area, and a grand prize of a Kenwood TR-7850 2-meter synthesized 40-Watt transceiver. Features will include club auctions, food and refreshments, and raffles. Talkin on 144.59/145.19 and 223.18/224.78 (K6IS).

EAST HARTFORD CT MAY 2

The Pioneer Valley Radio Association will hold the fifth annual PVRA Flea Market on Sunday, May 2, 1982, at the George Penny High School, East Hartford CT (exit 91 off I-86) from 10:00 am to 4:00 pm. The admission donation is \$1.00 and tables are \$8.50. For an advance table reservation or further information, contact Arnie DePascale K1NFE, PO Drawer M, Plainville CT 06062.

FEEDING HILLS MA MAY 7

The Hampden County Radio Association will hold its annual

flea market on May 7, 1982, at 8:00 pm at the Feeding Hills Congregational Church, junction of Rtes. 57 and 187, Feeding Hills MA. Talk-in on 146.34/.94. For more information, contact Larry Langevin K1GXU at (413)-583-8236.

BREWSTER NY MAY 8

The Putnam Emergency Amateur Repeater League (PEARL) will hold its first annual indoor hamfest on Saturday, May 8, 1982, from 9:00 am to 4:00 pm at the JFK Elementary School, Foggintown Road (off Farm-to-Market Road from Rte. 312), Brewster NY. General admission is \$.50 and exhibitors' admission is \$2.00. Talk-in on 145.135/144.535 and .52. For advance table registration and information, contact Frank Konecnik WB2PTP, RD1-224C, Carmel NY 10512.

CEDARBURG WI MAY 8

The Ozaukee Radio Club will sponsor its 4th annual swapfest on Saturday, May 8, 1982, at the Circle B Recreation Center, located on Highway 60, Cedarburg WI (20 miles north of Milwaukee) from 8:00 to 1:00 pm. Admission is \$2.00 in advance, \$3.00 at the door. All 8-foot tables are \$3.00. Door prizes, food, and refreshments will be featured. Sellers will be admitted at 7:00 am for table setup. For further information or tickets, send an SASE to Ozaukee Radio Club, PO Box 13, Port Washington WI. 53074.

DULUTH MN MAY 8

The Arrowhead Radio Amateur Club will hold its annual swapfest on Saturday, May 8, 1982, at the First United Methodist Church, 230 East Skyline Parkway, Duluth MN. Admission is \$2.00 in advance or \$2.50 at the door. Door prizes will include an Icom 2AT. A raffle will also be held and prizes will include a Regency D100 programmable scanner and a portable B/W TV. Raffle ticket donations are \$1.00 or six for \$5.00. Reserved 4-foot tables are \$3.00 in advance and \$3.50 at the door. Doors will be open from 10:00 am to 3:00 pm. There will be plenty of food, free parking, and hourly prize drawings. Talk-in on

Continued on page 104



TEN-TEC SALE

ORDER TOLL FREE

MAY SPECIALS

1-800-336-4799



2% Bonus for Prepaid Orders (Cashier's Check or Money Order)

SEE YOU IN DAYTON!

ORDER HOURS: 11 am - 8 pm (Eastern Time) M-F 9 am - 4 pm (Eastern Time) Saturday

Closed Tuesdays

ANTENNA/ROTOR SPECIALS

IEN-IEC SAL		ANTENN	IA/ KUTUK SPECIALS
OMNI/HERCULES PACKAGE	2749.95	MOSELEY - THE N	
Includes - Omni C, Hercules Amplifier			0-15-20 Meter Beam CALL
225 Power Supply, 234/214	Processor/Mic,	CL 33 3-element 1	0-15-20 Meter Beam CALL
243 Remote VFO, 217 500 Hz filter,		CL 36 6-element 1	0-15-20 Meter Beam CALL
218 1.8KHz filter, 645 keyer		CUSHCRAFT	
OMNI-C 160-10M Transceiver			element Beam
		A4 10 15 20m 4	element Beam
255 Deluxe Power Supply/Speaker			stellient bearing
229 2KW Antenna Tuner		HY-GAIN	M. O. alama Baama autotainteen haduur. 194 95
243 Remote VFO for Omni-C		TH3MK3 10-15-20	M 3-elem. Beam w/stainless hdwr 194.95
DELTA 160-10m Transceiver		TH7DX New Broad	Band 7-element Beam
280 Power Supply		KLM KT34A 10-15	-20m 4-element Beam
283 Remote VFO for Delta		KT34XA 10-1	5-20m 6-element Beam 459.95
ARGOSY 80-10m Transceiver	439.95	HUSTLER 3TBA 10)-15-20m 3-element Beam188.95
225 Power Supply		ROTORS - Package	prices when purchased
			1 of the antennas above.
COMPLETE LINE OF FILTERS AND ACCE	SSORIES IN STOCK		
— CALL FOR QUOTES -		CDE/HY-GAIN Ha	m IV
			oping not included in prices —
— Shipping not included in p			
MFJ PRODUCTS (Call for other MFJ items)	TELEX HEADSETS-HE	ADPHONES	BUTTERNUT HF6V 10-80m vertical 99.95
989 New 3KW Tuner			BENCHER PADDLES Black
962 1.5KW Tuner mtr/switch 189.95		dual Imp. MIC 77.50	
949 B 300 watt deluxe tuner	PROCOM 300 It/wt He	adset	AEA Keyers, Code Readers
941 C 300 watt tuner switch/mtr 76.95	KLM ANTENNAS (other		HY-GAIN ANTENNAS
940 300 watt tuner switch/mtr 67.95 484 Grandmaster mem. keyer 12 msg 119.95		elem. w/balun 77.95	
482 4 msq memory keyer 84.95	144-148 16C 2m 16-el		14 AVQ/WB 10-40m vertical CALL
422 Pacesetter Keyer w/Bencher BY1 87.15	for oscar	93.55	
408 Deluxe Keyer with speed mtr 67.95	420-450 14 420-450 M	ИHz	TH3JR 10-15-20m beam CALL
496 Keyboard II	14-element beam	37.54	(Most antennas now with stainless hardware)
752B Dual tunable filter	420-450 18C420-450	MHz	CUSHCRAFT (Call for other Cushcraft items)
102 24-hour clock 29.95			AV3 10-15-20m vertical 41.50
ASTRON POWER SUPPLIES (13.8 VDC)	432 16LB 16 element		AV5 10-80m vertical
RS7A 5 amps continuous, 7 amp ICS 48.60		/balun 60.70	
R\$12A 9 amps cont., 12 amps ICS 66.35		m Vertical 92.50 m Vertical 73.95	
RS20A 16 amps cont., 20 amps ICS 87.20 RS20M same as RS20A + meters 105.50			
RS35A 25 amps cont., 35 amp ICS 131.95	10 and 15 meter	7.95 12.50	
RS35M same as RS35A + meters151.95	20 meters	10.95 14.95	
VS35M 25 amp cont. adjustable 171.00	40 meters	12.50 17.30	A147-207 20-element
124.00	/5 meters	13.50 27.95	2m CCD/EM hoom 54 QE
MINIQUAD HQ-1124.00	AVANTI AP 151.3G 2m	on glass ant 27.95	AMS 147 2m Magnet Mount 24.95
VoCOM ANTENNAS/2m Amps	_	PECIALS *	CABLE BY SAXTON
5/8 wave 2m hand held Ant 15.95	AZDEN PCS 300 Handl		RG 213 Mil Spec
2 watts in, 25 watts out 2m Amp 69.95		XCVR 284.00	110 0/11 55% 311610 108111
200 mw in, 25 watts out 2m Amp 82.95	SANTEC 144up 2m Ha		
2 watts in, 50 watts out 2m Amp 105.95		andheld	
2 watts in, 100 watts out, 2m Amp 159.95		andheld 259.95	
Power Pack for I-Com 2A/2AT 185.95 MIRAGE AMPS & WATT METERS		tt 2m XCVR 269.95	0-Wile Holdi 2 # 10, 0 # 22
MPI /MP2 HF or VHF Watt Meters 99.95			173B 24-hour clock
B23 2 in-30 out, All Mode 2m Amp CALL	BIG DIS	COUNTS	173 DM dual desk clock 54.95
B108 10 in -80 out, All Mode 2m Amp CALL	KENWOOD, I	COM, YAESU,	DAIWA/MCM
B1016 10 in-160 out, All Mode 2m Amp CALL		K, DENTRON	CN 520/CN540 watt meters 59.95/69.95
B3016 30 in-160 out, All Mode 2m Amp CALL	— Call for o	our quote —	CNW418/CNW 518
D1010N UHF Amp, All Mode CALL	BOOKS — ARRL and B	SASH Books in Stock	Antenna Tuners 169.95/279.95
C106 220 MHz Amp			CNA 2002 Auto 2.5W Tuner 399.95

ORDER INFORMATION

Information and Virginia orders:

Orders:

M-W-F: 12 noon-8 pm Store Hours: Thursday: 10 am-4 pm

Saturday: 9 am-3 pm

1-800-336-4799 Mailing Address: 2410 Drexel St.

Woodbridge, VA 22191

- DEALER INQUIRIES INVITED -

-CALL FOR QUOTES -

Partial product listing — send stamp for a flyer Woodbridge, VA 22192 or call for quotes. Terms: Prices do not include shipping. VISA and Master Charge accepted. (703) 643-1063 Store Location: 14415 Jefferson Davis Hwy. 2% discount for prepaid orders (cashier's check or money order). COD fee \$2.00 per order. Prices subject to change without notice or obligation. No personal checks accepted.

61 Lowell Rd., Hudson, N.H. 03051 9-6 Daily 12-5 Sunday (603) 883-5005

....TOWERS....ROTORS....ANTENNAS....COAX....HF XCVRS.... Over 1000 different amateur radio items are listed on these two pages, and most of them are in stock ! Open SEVEN DAYS every week and NO SALES TAX in New Hampshire. You'll find that our DISCOUNT PRICES are hard to beat and our FRIENDLY SERVICE is second to none. We're only 30 mins from Rte 128 in BOSTON via Rte 3, and only 45 Mins from LOGAN International Airport in Boston. If you cannot visit us then try our FAST mail order service. Most mail and PHONE orders are shipped in one day. Send \$1 for our ENLARGED CATALOG, free with orders.

OG-EXPORTS-PACKAGES

0-73 DUAL SPEED ANATEUR ROTOR METERED 1-100 TV HOTOR (AZ/EL ROTOR FOR OSCAR)	REGULAR 139.95 52.95	SALE 107.56 43.56
ALPHA AMPS	REGULAR	SALE
7/AA THO 8874 TUBES 1.5KVA HEAVY DUTY XFMR YAPPA THREE 8874 TUBES 1.5KVA HEAVY DUTY XFMR YACA THREE 8874 TUBES X TRA HD XFM DYAC Z KM 7AA CHASSIS MO HANDS TUBING PA THREE 8874 TUBES THO NO HANDS TUBING 77/DX CHE 8877 TUBE 3808 PEP IMPUT AND TIME LIMIT	1985.00 2395.00 2495.00 2595.00 3495.00 5450.00	1699-36 2049-36 2299-36 2199-36 2993-36 4499-36
ACA THREE BETA TUBES XTRA ND XFMP	2495.00	2299.50
THREE BEZA TUBER AND HO HANDS TURING	3495.00	2995.50
770X ONE 8877 TUBE 3000 PEP IMPUT NO TIME LIMIT	5450.00	4499.50
AMPHENOL CONNECTORS	REGULAR	BALL
33-175-10 10 PCS ADAPTER FOR PL-259 FOR R6-580		4.56 3.56 3.56
30-176-10 TO POR ADAPTER FOR PL-250 FOR REBILE	PU	3.50
13-877 PL-259 TO PL-259 (DOUBLE MALE)		7.56 3.56 3.56
13-1F (US363) BD239 TO SC239 BULKHEAD MOUNT 13-18P (US646) BLBOW SC-239 TO SL-298		3.50
3-17 (M358) TEE PL-259 10 TMO 80-239		3.50
13-18/3 5 PCS SC-239 PANEL RECEPTABLES		5.50 6.50 7.50
1-2/5 5 PCS (UGSB) BNC PLUG FOR RG-58U		9.30
1-1275 5 PCS (URZSO) BNC PLUS FOR RG-59U		9.50 10.50 3.50
1-236/5 5 PCS (US6258) BNC SINGLE HOLE RECPT		6.50
2-6) (UB218) N MALE FOR ROBU 12-63 (UB238) N CEMALE FOR ROBU		6.50 4.50 3.30
(2-24 EUGSB) N FEMALE PANEL RECEPTACLE		5.50
2-65 (USZYA) N DOUBLE FEMALE		5,50
2-64 (UB270) N ELDON MALE TO FEMALE		3.50 5.50 7.30 9.50
7 102 (US178) N TEE ONE MALE TO THO FEMALE		13.30
1-219 (UG914B) BNC DOUBLE FEMALE		3.50
L B (UB274) BNC TEE ONE MALE TO FEMALE		13.30 4.30 3.30 3.50 7.30
900 BNC PLUG TO N PLUG ADAPTER		
900 (UG233) SNC MALE TO SD-239		6.50 4.30 5.50
1-216 (UEZO1) BNC PEMALE TO N MALE ADAPTER		5.50
1-28 BMC FEMALE TO PL-259 ADAPTER 400 (UB)46) N MALE TO BD-239 ADAPTED		3.50 7.50
4000 (USS3) N FEMALE TO PL-259		7.50 8.50 2.50
**************************************		2.50
T-1 ALL BAND MOBILE ANTENNA BO-10 PETERS	REGULAR 139.95	SALE 122.50
STRON CORP		122.50
S-4A 4AM LZVDC REGULATED SUPPLY	REGULAN	SALE 45.50 59.30 82.50
5-7A 7 AMP LOVOC REGULATED POMER SUPPLY	45, 95 64, 95 89, 95	59.30
5-7A 7 APP 12/DC REGULATED POMER SUPPLY 5-12A 12 APP 12/DC REGULATED POMER SUPPLY 5-12A 20 APP 12/DC REGULATED POMER SUPPLY 5-2OH 20 APP 12/DC RES POMER SUPPLY METERED	89.95	82.50
5-20H 20 AMP 124DC REB POMER SUMPLY METERED	137.95	99.30 124.50
8-35A 35 AMP 12VDC REGULATED POWER SUPPLY	174.95	149.50
8-35M 35 AMP REGULATED 12VDC SUPPLY METERED	115.95 137.95 174.95 194.95 233.95 162.95	149.50 174.50 229.50
20 AMP BUPPLY WITH DUAL METERS 8-30M 35 AMP SUPPLY WITH DUAL METERS 2-115 BOLID STATE INVERTER 12/DC TO 117AC 2006	162.95	147.30 199.30 64.30
	222.95 73,95	64.50
LUADE AND WATTHETERS		SALE
SAR DUPRY LORD WATTHETER TO SOOMAZ LOOKWATTE	255.00	SALE 213.50 182.50 109.50 99.30
DUPMY LOAD MATTHETER TO SOORA! 250MATTS	109.95	109.50
74 DURBY LOAD MATTHETER TO 300942 1500MATTS 548 DURBY LOAD MATTHETER TO 300942 1000MATTS 55 DURBY LOAD MATTHETER TO 300942 2500MATS 64 CURBY LOAD 10300 MATTS 71-1 SW ANTEMBLATOR LOB STEPS TO 6108 2500MATS 61-6 ELECTRONIC 17/8 SWITCH 115VAC	REBLLAR 2.55.00 195.00 109.95 99.30 67.50 97.30	99.30 67.50 99.50
LIN COOK BULLTONES		vv. 50
75 BIE POBITION AUTO-GROUND UNUSED POS 10 S POBITION BIETH POS GROUNDS ALL POS 71 TIO VAC AND COMMENCES RELLAY 71 TIO VAC AND COMMENCES RELLAY FOR AUTO-GROUND UNISED POS 72 S POS NUT AUTO-GROUND UNISED POS 74 2 POBLE 2 POBITION 5 POS MITH AUTO-GROUND ALL LAWISED POS 5 POS MITH AUTO-GROUND ALL LAWISED POS	REGULAR 27, 30	SALE 22.50
6 5 POSITION BIXTH POS BADLINDS ALL POS	22, 30 22, 30 25, 00 22, 75 22, 75 19, 95	22.50 22.50 25.50 22.50
O 3 POSITION NON GROUNDING	25.00	25.50
OB S POS AUTO-GROUND UNUSED POS	22.75	22.50 19.50
4 2 POLE 2 POSITION	22.00	19.50
	22.00 24.90	22.50
EARCAT	REGULAR	BALE
-300 7 BAND SO CHANNEL INCLUDES SIRCRAFT	549, 95	379.50
- 550 7 BAND 30 CHANNEL INCLUDES AIRCRAFT - 530 7 BAND 30 CHANNEL INCLUDES AIRCRAFT - 7210X 6 BAND 18 CHANNEL MISSARCH L NULD - 100 MANDHELD 8 BAND 16 CHANNELSYNTHESIZED	349.95 449.00	BALE 399.30 375.50 229.30 329.30
ENCHER		
- L TAMBIC PADDLE HEAVY BLACK BASE	REGULAR 42.95 52.95	39.30
-2 DELUXE FAMBLE KEY HEAVY CHROME SAGE	52.95	49.30
-1 IAMBIC PADDLE HEAVY BLACK BASE -2 DELUXE FAMBIC KEY HEAVY CHROME SASE -1A BALLIN 14-30 PHZ WITH HOM FOR 2" BOOM -2 AUDID CW FILTER -1 ACCESSORY POWER BUPPLY 17VDC	69.90	59LE 39.80 49.50 17.50 21.50 64.30 9.50
		9.50
IRD ELECTRONICS	REGULAR	SALE 149.30 249.30 37.30 46.30
3 MATTMETER SPECIFY SO-239 OR TYPE N 31 MATTMETER M/VARIABLE RF TAP	151.00 259.00 38.00 47.00	249.50
TO MHZ ELEMENTS SPECIFY POWER AND FRES	58.00	57.30
3 MATT METER SPECIFY SD-229 OR TYPE N 31 MATTHETER MYWATHARLE RF TAP 70 MH2 ELEMENTS GPECIFY POMER AND FREQ 1-1000MH2 ELEMENTS SPECIFY POMER AND FREQUENCY 1- CARRYING CAGE FOR 433 60 2-30 MH4 2NN MATTHETTER 2 VMF AMSTELL MATTHETTER 2	47.00 29.00	28.50
AC 7-30 MMZ 2KN MATTHETTED	29.00 99.00 99.00	28.50 94.50 89.50



	Frequency Bands (MHz)					
Range	10	25- 60	100 250	200 500	1000	
Swatts		5.4	50	5D	51	
10 watts		10 A	100	100	1136	
25 watts		25 A	254	25D	256	
SILMATES	SOH	50A	5(X	50D	SOF	
100 wates	HOH	10014	1008	1000	100€	
250 watts	250H	250A	25(X	250D	250€	
500 watts	SCHIH	500A	5000	soob	SOOE	
1000 watts	1000H	1(3.8)-4	HIDDE	10000	10000€	
2500 watts	250DH					
5000 watts	SCHARM					

Cushcra	ff
CUBHICRAFT 50/220/430 ANTE	ENNAE
2209 220-223 A4Z 17 ELEMENT IKAN	REBLAN
617-68 6 ELEMENT 1.7 MAVELENGTH BEAM 6 METERS	99. 93
A220-7 20-225 NHZ 7 ELEMENT IK AM	239. 95

CUBRICRAFT 50/220/430 AF		
	REBULAN	SALE
220B 220-223 MHZ 17 ELEMENT SEAM	99.95	74.50
617-68 & ELEMENT 1.7 WAVELENGTH BEAM & METER	16 239, 95	182.50
A220-7 200-227 MF. 7 ELEMENT HAM A220-1 200-227 MF. 7 ELEMENT HAM A440-11 200-220-240 MF. 1 ELEMENT HAM A440-11 407 MF. 1 ELEMENT HAM A440-1200 200-220-30 MF. 1 HAMO HAMAEL A440-1200 200-220-30 MF. 1 HAMO HAMAEL A440-220 MF. 1 ELEMENT HAMAEL A440	36.95	32.50
MAZO-II 220-225 PRIZ II ELEMENT BERM	46.95	39.50
OAAH-11 AAH MAT IN ELEMENT BEAM	32.95	28.50
VELL SOUR SOURCE SET STREET BEING	44.95	37.50
ARX-4508 450-470 MIZ RINGO BANGER	49, 95	41.50
6632-207 432 MM 20 ELEMENT THESE MEAN	77.75	50.50
AND 3 NO MILE & ELEMENT BEING	50 05	50.50
ASO-S SO MHZ S ELEMENT BEAM	79.95	66.30
A30-6 30 MHZ & ELEMENT BEAM	109.95	92.50
A430-11 432 MHZ 11 ELEMENT BEAM	44,95	37.50
DX-220 220 MHZ 20 ELEMENT COLINERS	69.95	58.50
DX-420 432 MHZ 20 ELEMENT COLINEAR	59.95	50.50
AR-6 50-54 MHZ RINGO VERTICAL	49.95	41.50
AR-10 29. a MHZ RINGO VERTICAL	49.93	41.50
ASO-10 TO ELEMENT SIX HTR BEAM	109.95	92.50
A21-SK STK KIT KFOR 2 449-6 OR 449-11		24.50
		24.50
#535-BK STK KIT FOR 2 #30-3 OR #50-5 #551-BK STK KIT FOR 2 #50-6 OR #50-10		24.50
441-8K STK KIT FOR 2 A430-11	29.95	24.50
	139.95	113.50
AZZO-VPK BYK KIT VERTICAL FOR Z AZZO-LI	134.40	34.30
ASSY-UPK STR KIT WESTICAL EDG 7 GAAG-6 DD -1	13	34.50
A449-UPK STK KIT VERTICAL FOR 2 8449-6 OR -1 AMS-220 220 MHZ MAGNETIC MOBILE ANT	19.95	34.50
ARX-220 220 MHI RINGO RANGER	44, 95	39.50
		27.50
ATS-220 TRUN LIP MOUNT 220 MOBILE ANT A14T-MB THIST MOUNTING BOOM AND BRACKET	39.95	29.30
ALAT-ME THEST MOUNTING SOON AND BRACKET		29.50
AR-220 220 MHZ R1NG0		29.50
ARB-220K COMVERTS AR-220 TO ARX-220B ARB-450K COMVERTS AR-450 TO ARX-450B	71.95	14.50
ARR-450K CONVERTS AR-450 TO ARX-450B	21.95	14.50
		26.50
PD-224 AS ABOVE FOR 4 2208 DXK~480 BT> K T FOR 4 DX-420	109.95	36.50
DXK-440 BTK KIT FOR 2 DX-420	164.42	89.30
CLUBIC CRAFT HF ANTENNAME 3. SELEPHEN 19-1		Sau F
AT T ELEMENT TRI-DOM DESM 40 (E. S. DO	DOM: DE	186.30
84 4 FLEMENT TRI-BOND REAM 10 15 4 20	299.95	220.50
ATRIX STAINLESS STEEL HORDWOOF FOR AT	42.95	35.30
A49K STAINLESS STEEL HARDWARE FOR A4	49.95	41.50
A743 7 & 10 MHZ ABD ON KIT FOR A3	79.95	66.50
A744 7 & 10 MHZ ADD ON KIT FOR A4	74.95	66.50
AVS 14 21 2009HZ TRAP VERTICAL ANTENNA	59.95	50.30
AV4 7 14 21 TEMME TRAP VERTICAL ANTENNA	119.95	100.50
AVS 3 BANDE TRAP VERTICAL ANTENNA	129.95	108.50
R3 14 21 28 MHZ RINGO VERTICAL	299.95	199.50
20-4CD 20 METERS & ELEMENT BEAM	339.95	242.30
20 3CD 20 METERS 3 ELEMENT SEAH	239.95	182.50
13-4CD 13 METERS 4 ELEMEN! BEAM	139, 95	113.50
13"3CD 13 TETERS 3 ELEMENT SEAR	117.95	108.50
10-100 IO METERS & ELEMENT BEAM	119.95	83,50
		03.30
CUSHCRAFT 2 METER ANTER	REGILAR	SALE
32-19 144-146 MHZ 19 ELEMENT	109.95	92.30
214B 144-146 MHZ 14 ELEMENT	89.95	75.30
214FB 144.5-148 PMZ 14 ELEMENT BEAM	89.95	75.50

CUSHCRAFT 2 METER ANTENNA		
	REGULAR	BALE
32-19 144-146 MHZ 19 ELEMENT 214B 144-146 MHZ 16 ELEMENT 214FB 144-3-148 MHZ 16 ELEMENT BEAM 278FB 2 214B MITH HARDWARE OAD HARNESS	109,95	92,30
214B 144-146 MHZ 14 ELEMENT	84.95	75.30
214FB 144.5-14B PMZ 14 ELEMENT BEAM	89.95	75.50
228FB 2 214B WITH HARDWARE AND HARNESS	269, 95	198.50
#187-4 4 ELEMENT END MOUNT BEAM	32.95	28.50
A147-20T 20 ELEMENT 10 VERT 10 HOR2 FOR 144/147	79,95	66.50
RET-2B RINGO RANGER 136-164 MHZ 6144-101 144MHZ 10 ELEMENT THIST ANTENNA	49.95	41.50
#144-207 145 MHZ 20 CLEMENT THIST ANTH-MAN #144-30 710 1 FOR 2 THIST ANTH-MAN #144-31 144-42 T LLEMENT SEM #144-32 T LLEMENT SEM #14	89.95	75.30
A14T-MB MTG K11 FOR 2 TWIST ANTENNAS		29.50
A144-7 144MHZ 7 ELEMENT SEAM	36.95	32.50
A144-L1 144 MHZ L1 ELEMENT BEAM	49.95	30.50
DI-120 144MHZ 20 ELEMENT COLINEAR	79.95	66.50
DX-IBN 1 TO 1 BALUN FOR DX-120		20.50
DIK-190 STK KIT FOR 4 DX-120	349.95	225.50
DXK-140 STK KIT FOR 2 DX-120	199,95	151.50
PD-2 POWER DIVIDER 2 BODMERS		29.30
PD-4 POMER DIVIDER 4 BOOMERS		36.50
A14-9K STK KIT FOR 2 L47-4		24.30
A14-VPK AS ABOVE VERTICAL		34.50
A147.SK STK KIT FOR 2 147-11		24.30
A147-VPK AS ABOVE VERTICAL		34.50
All-Sk STK KIT FOP 2 144-11		24.50
A17-SK STK K1T FOR 2 144-7		24,50
PD-2 POMER DIVIGES 2 BODRESS PD-4 POMER DIVIGES 4 BODRESS A14-Mg	179.95	136.30
DAIWA		
**************************************	REGULAR	
CNA 2002 AUTOMATIC ANT TUNER BO-10 MTRS 2KM PEP	499.48	410.50

	HANDAL VERSION OF CMA-2002	499.48	410.3
			294.5
DN-520	SWR/PWR HETER CROSS NEEDLE 160-6 HTRS		69.3
	SWR/PWR METER CROSS NEEDLES 642 MIRS		79.5
CN-550	SWR/PWR MIR CROSS MEEDLE 144-250 PMZ		89.5
AF-306	AUDIO ACTIVE FILTER		59.5
	PHOTO COUPLER MIC COMPRESSOR		79.5
RM-940	REHOTE HOBILE HIC		79.
	160-2 MTR SWR/MAT! METER DUAL NEEDLE	155, 75	124.5
	140-450 MHZ BMR/WATT METER DUML MEEDLE	183.75	147.3
	CN-520B W/LARGE METER BOTH SO TO 2 KM	218.75	175.5
CS-201	2 PDS COAX SMITCH 2KM SCOMM2	20, 88	23.5
ES-401	4 PDS CDAX SWITCH SO Do ISOLATION	89.25	71.5
BF-440	RF SPEECH PROC METERED GAIN AND OUT CHIL	176.50	142.5
CORN	ELL - BUBLLIER PRIORS		

ID-45 8.5 80 FT WIND LORD IN TOWER INSTALL	113.70	1021.5
MAM-IV IS SO FT WIND LOAD BREA INTOMER INSTALL	276.25	183.5
23 30 SD FT MIND LOAD AREA IN TOMER INSTALL	318.75	243.5
31472-10 LOWER MAST SUPPORT (CD45)		B. 5
1467-10 LOWER MAST SUPPORT (MAM-19/721)		32.3
CORRA CH		
A. C. A. A. C.	REBULAR	SALE
907L DIBITAL LEO CHANNEL DIBPLAY	89.95	74.5
MOTE DIGITAL/RF GAIN/NOISE SLANKER	129.95	113.2
PRIL DIGITAL/DYNAMIKE/DELTA TUNE/DELLIKE	174.95	140.5
4681L AM/SSB/RF GAIN/ VOICE LOCK	209.93	173.5
486TL AM/SSB/DYNAMIKE/ANL/NOISE BLANKER	249.95	208.5
428TL AM/58B BASE/DYNAMIKE/VOICE LOCK	240 95	216.2
1000GTL AM/EBB BASE W/FREDMINEY COUNTER	540 05	441.5
TALR IN DASH CB/AH/FH/FH STERED FUSH BUTTON		185.5
MILE IN DASH CB/AD/FM/STERED &CASSETTE	329.95	249.3
OGTL REMOTE HIDE-AMAY CD RADIO	209. 95	173.5
PASOS & FOOT EXT CABLE FOR AMETL		29.5
X6319 IB FOOT EXT CABLE FOR 66GTL		34.5
C CABLE REPLACEMENT DC CABLE FOR CORPA MODILES		2.5
WAND MIC DEST OCCUPANT MONTH MIC A PER S PIN		10.0

COAX CAULES	
	SA
515 15 Ft 9G-58U M/P1-259 BOTH ENDS	3
520 20 FT RG-58U M/PL-259 BOTH ENDS	5
330 30 FT RG-58U WITH PL/259 80TH ENDS	
575 75 FT RG-581 W/PL-259 ROTH ENDS	12
\$100 :00 FT R9-580 M/PC-25V NOTH ENDS	21
803 3 FT 86-80 M/P1 -259 BOTH ENDS	3
825 25 FT RG-BU M/PL-259 BOTH ENDS	12
875 75 FT RG-BL W/FL-25% BOTH ERDS. 8100 100 FT RG-BU W/FL-25% BOTH ERDS. 8C-100 100 FT B COM ROTOR CABLE ISPECIFY LENGTH) 8C-1004 100 FT B COM ROTOR CABLE ISPECIFY LENGTH) 8C-1004 100 FT RG-BU RWAIL 100 IT AND UP: 8C-1004 100 FT RG-500 COPPER BWAID.	29
BION 100 ET BG-BH W/DI -758 BOTH ENDS	39
90-100 TOO ET B COM BOTOS CARRY TERROTAL TRACTUL	76
SC-100 100 FT B COWN BOTTON CABLE LINEGET LENGTH	475
ST-100 100 ET NG-81 16001 100 12 OND 180	67
9714-100 DELPEN DELA HILOLOLUTY BO-DE	50
59U-100 :00 FT RG-59U CUPPER BHAID	18
RG-BU-100 100 FT BU / DAM COPPER MEATD GOLD QUALITY	44
RG-213-100 SO DHM COAT LOD ET LENGTH HI QUALITY	46
450-100 450 OH ZHISSION LINE KV 100 FT OR UP	1.0

DRAKE

· CALLANS		
RL DRAKE	REGULAR	
TRYA DIBITAL HE XEVR 160-10 M/GEN COVG REVR	1699.00	
N/A 0-30 MHZ DIGITAL SYNN REVR	1698.95	1449.5
SP 75 SPEECH PROCESSOR	159.95	157.5
CM-75 ELECTRONIC KEYER		79.5
P-75 FHONE PATCH		79.5
N9-7 HOISE BLANKER FOR TR-7		90.5
9L 300 300 HZ CW FILTER		39.5
BL 500 500 HZ CM FILTER		59.5
SL 1800 1900 HZ RITY FILTER		59.5
BL-4000 4KHZ AM FILTER		59.5
SL-6000 6000 HZ AM FILTER		59.8
AUX-7 AUX RANDE PROGRAM BOARD FOR TR-7		45.5
MARC 7 WARE BAND KIT FOR TR-7		24.5
FA 7 FAN FOR 1R-7/PB-7/DL-1000		29.5
RV-7 REMOTE VFD FOR TR-7	195.95	
MS-7 SPEAKER FOR 7-LINE MMP-7 MOBILE MOUNT FOR TR-7		49.5
7073 DYNAMIC MOBILE NIC FOR 18-7		49.5
7077 DYNAMIC DESK MIC FOR TR-7		29.5
7037 TR-7/R-7 SERVICE KIT		44.3
7804 SERVICE MANUAL FOR TR-7		50.5
7905 SERVICE MANUAL FOR R-2		35.5
R-7/TR-7 CABLE INTERFACE KIT		35.9
MIII-70 NOISE BLANKER FOR R-7		29.5
RP-700 RCVR FRONT END PROTECTOR		90.5
MN-75 200M 180-10 METER TUNER	254.95	240.5
PM-2700 2KM 160-10 METER TUNER	349.00	
3-1000 4/1 BALLIN FOR TUNERS	244.00	29.3
CS-7 REMOTE CONTROL ANT SNITCH	169.75	
MI-7 2000 KW HE WATTHETER	129.95	
DL-300 300 MATT DUPRY LOAD	121110	26.3
DL-1000 1000 WATT DIRMY LOAD		53.5
PS-7 POMER SUPPLY FOR TR-7 110/220V	299.00	
PS-75 POMER SUPPLY FOR TR-7 110/220V	199.00	190.5
L-7 160 15 2KH AMP L PS	1019.00	
L-75 160-15 1.2KM AMP 1 PS	699.95	650.3
3-5001 TUBE (2 MEEDED FOR L-7) (1 FOR L-75)		120.5
7000E KEYBOARD COMPLINICATIONS TERMINAL	1095.00	899.5
THIS TRANSCEIVER 160-10 HTRS BOLID STATE	1099.00	992.5
NB 5 NOISE BLANKER FOR TR-5		90.5
TR-930 9" BLRCK AND WHITE VIDEO MONITOR		195.5
1549 SURGE SHUNT FOR ANT LINE ON RCVRSLXCVRS		24.5
DHH AUTO RANGING LCD 3 1/2 DIGIT HULTIMETER	95.95	69.5
DRAKE TVI FILTERS		
1 F - 2 THE PETE OF 1 THE PLAN PROPERTY C. MARKETON	REGULAR	
LF-2 THE RECP AC LINE FLTR/TRANSIENT SUPPRESSOR LF-6 AB 080VE BIX RECEPTICALS		39.9
TV-42 1000 LDW PASS FILTER FOR TRANSMITTERS		59.5
TV 3300 1000M LOW MASS FILTER FOR TRANSMITTERS		29.5
TV-300 300 DHM HIGH PASS FILTER FOR TV SETS		29.5
TV-75 75 OHM HIGH PAGS FILTER FOR TV SETS		14.5
		14.5
RL DRAKE IVRD	REGULAR	SALE
ESR-24 EARTH STATION RECEIVER	745.00	643.3
SC/FER BINGLE CONVERSION DOWN CONVERTED FOR ESD		275 6

TV-300 300 DHM HIGH PASS FILTER FOR TRANSMITTERS TV-300 300 DHM HIGH PASS FILTER FOR TV SETS		14.50
TV-75 75 0HM NIGH PASS FILTER FOR TV SETS RL. DRAKE I VRD		14.50
	745.00	
SPH-24 SPLASH PROOF HOUSING FOR DOWN CONVERTER		60.50
KANTRONICE		
FIELD DAY II CODE/RITY/ABCII READER	REGULAR	
FIELD DAY SM. SMIELDED VERBLON FOR SM.	449.95	399.50
MINI READER COMPACT NINI/READER FOR CH/RITY/ASCII	474.95	426.30
BIBENFOR SIDNAL ENFORCER DUAL AUDIO FILTER	289.95	241.50
VARIFILT VARIFILTER HIGH DUALITY AUDIO FILTER	169.95	154.30
INTERFACE RTTY/ASCII/CH TRANSCIEVER TO COMPUTER	119.75	109.50
HICRO-RTTY RCV RITYLGENDS RITY W/ANY CM KEYER	189.95	165.30
CLOC> 24 HOUR LARGE 12" FACE 110VAC	299,95	264.30
HAMBLY T APPLE SOFTMARE FOR DW/RTTY/ASCII XCV		
INTERFACE HARDMARE FOR HAMSOFT PROGRAM	189.95	29.50
THE PARTY CONTRACT FOR MANAGER PRODUCTION	184.42	174.30

KANTRONICE	
	REGULA
FIELD DAY II CODE/RTTY/ASCII READER	449.9
FIELD DAY SML SHIELDED VERSION FOR NML	474.9
MINI READER COMPACT NINI/READER FOR CH/RITY/ABCII	289.9
BIGENFOR SIGNAL ENFORCER DUAL AUDIO FILTER	169.95
VARIFILT VARIFILTER HIGH DUALITY AUDIO FILTER	119.7
INTERFACE RTTY/ASCII/CH TRANSCIEVER TO COMPUTER	189.95
HICRO-RTTY RCV RITYLSENDS RTTY W/ANY CM KEYER	299. 9
ELEC: 24 HOUR LARGE 12" FACE 110VAC	
HAMSDIT APPLE SQFIMARS FOR CW/RTTY/ASCII XCV	
INTERFACE HARDMARE FOR HAMSOFT PROGRAM	T00 0

WIIS TIER

HUSTLER	REBULAR	SALE
3 TRA THREE ELEMENT IRI-HAND BEEAM 10-15-20	319 95	213.50
4-BTV 4 BAND THAP VERTICAL 10-40 METERS	119.95	99.50
3 BIV 3 BAND TRAP VERTICAL 10-80 HETERS		129,50
BBLT-144A 5/8 MAVE Z MTR TRUNK LIP PNTENNA	44, 95	35.50
CS-144 2 HTR COLINEAR ANT 3/8 24 STUD CST-144 2 HTR COLINEAR WITH IRVAK LIP HOURT	54.95	41.30
CGT 720 220MHZ COLINEAR WITH TRUNK LIP MOUNT	52. 95	41.50
56 1449 ADB GAIR BASE STATION COLINERS 2 MIRS	109.95	83.50
G7 144B 7 DB BASE COLINEAR ANT FOR 2 MINS	159.95	117.50
GCM-1 MODILE GUITER MOUNT 3/8 x 24 IHREAD		11.30
MM 1 MOBILE COME MOUNT 378 x 24 THREAD		10.50
MO 1 54" MAST FOR FEMDER MOUNT HE INTENNA		
MO 2 34" MAST FOR BUMPER MOUNT HE ANTENNA	27.95	
RM 10 10 ME1ER RESONATOR		12.30
RM-11 11 METER RESONATOR		12.30
RM-13 IS METER RESONATOR		12-50
RH-20 20 METER RESONATOR		16.30
RM 41 40 METER RESONATOR		19.50
RM-405 40 METER HIGH POMER RESONATOR	44.95	
RM-75 75 HETER RESONATOR		21.50
RM-75S 75 METER HI POMER RESONATOR	44,95	
RM-BO BO HETER RESONATOR		21.50
RM BOS BO METER HE POWER RESONATOR	44,95	
SSM-1 COMMERCIAL STAINLESS BYEEL BALL & SPRING		
98M-2 COMMERCIAL STAINLESS STEEL BALL MOUNT		
SSM-3 COMMERCIAL STAINLESS STEEL SPRING	19,70	17.50



	REFRA DE
98A-5 2 METER LOW NOTSE AUTO/(BM)TDH FOR XCVRS	
OSA-6 SIX METER VERSION OF AMOVE	
PH-1 2 NTR PREAMP HODULE 208 MAX NOTEE FIG.	
30PB 10 METER PREAMP 2DB MAX NOTRE FIREME	
SO PB SIX MTR PREAMP AS ABOVE	
144PB 2 HTR PREAMP AS ASSOVE	
220PB 220 MHZ VERSION PREAMP AS ABOVE	
432PK 432 VERSION PREAMP AG ABOVE	
432PL I DO MAX MOISE FIG 432 MHZ ORDER BY FRED	
JW MILLER FILTERS	

* ***	REGILL AR
-5141 2KN PEP LOW PASS 7508 ABOVE 41MHZ	46.30
SOBL 3 BECTION LC POMER LINE FILTER SAMP HAS	19.00
-509L 3 SECTION AS ABOVE 3 APP MAX	34, 63
-515-LL S BECTION IS AMP AS ABOVE	76.00
-516-L2 AS ABOVE 220 VAC	96.00
-513-T1 75/300 CHM HIGH PASS FILTER FOR TV	18,50
-513-T2 AS ABOVE 75/75 DIVES	16.30
-513-T3 AS ABOVE 300/300 CHPS	18,50

ØKENWOOD

The state of the s	REGULAR	BALE
TS-8308 140-10 NETER RID NOTCH VET IF SHIFT HARC		
13-9309 180-10 HE IEM NID NOTEN ON IN SHIFT HARC	949.95	839.50
	799.95	599.50
16-5306 180-10 METER RIB DIG DISPLAY IF SHIFT VFO-230 REMOTE DIGITAL VFD MITH HEMORIES VFO-240 REMOTE AMALOG VFD	309.95	280.50
	169.95	142.50
		71.50
SP-230 EXTERNAL SPEAKER MITH SELECTABLE FILTERS AT-230 ANTENNA TUNER SHR/RF POMER METER ANT/BM	194.95	
		187.30
TS-130S 80-10 MOBILE YOUR WARD SPEECH PROCESSOR	719.95	452.50
VFD-120 RENOTE VFD FOR 18-130		158 50
DEC 230 DIBITAL FREQ CONTROLLER W/MEN FOR TS-130	299.95	
		239.50
SP-120 EXTERNAL SPEAKER		41.50
AT-130 ANTENNA TUNER FOR TS-130	144.95	138.50
MB 100 MCBILE BRACKET FOR TS-130		
The second product Fig. 150		29.30
PS 10 BASE SUPPLY FOR 18-130 13.8V 20AMPS R 1000 COMM RCVR DIGITAL DISPLAY 200KHZ-30MHZ	144,75	138,50
R 1000 COMM RCVR DIGITAL DISPLAY 2000047-308647	499 95	469.30
SP 100 EXTERNAL SPAKER FOR R-1000		-07100
TOO EXTENSE OF MALE PER H-1000		47.50
TL-922A 160-15 METER LINEAR AMP 2 KW PEP	1229.95	1092.50
SM 220 STATION HONITOR 10HHZ BCDPE	359.95	325.30
YG-453C 500 HZ CM FILTER FOR 19-830 (455 (F)		
10 -50c 500 FG C# F1E1ER FGR 19-830 1455 [F1		85.30
YG-455CN 250 HZ FILTER +		113.50
TK-88C 300H/ CM FILTER TS-830/530/130(8,83 IF) TK-88CN 270 H2 CM FILTER		42.50
WY-ROCK TWO HT PM FILLIER		62,50
		67.50
MC-306 500 DHR HAND MIC		29.50
MC-356 SOK OHM HAND MIC		27.50
		27.30
MC-60 HI-LD IMPEADENCE DESK HIC 4 PIN PLUG		69.50
PC-1 PHONE PATCH		62.50
DM-RL GRID DIP HETER		
DH-81 DRID DEP METER HC-10 DIBITAL COMPUTER: ZED WORLD CLOCK		103.30
LI ME TO DISTINC COMPOSENSISED MONCO CEGOS		103.50
HS-S DELUXE HEADSET		41.30
HB-6 LIGHT MEIGHT HEADPHONES	29.95	29.50
TO TO THE TOTAL PROPERTY OF THE PARTY OF THE	24.95	29.30
RD-20 50 DHM RF DUPMY LOAD 500 MHZ 50 MATTS	19.95	19.50
18-660 15/10/6 MTR KOVR DIRITAL BOLID STATE 10M	669.95	434.30
VOX-4 VOX/SPEECH PROCESSOR	34.95	54.50
YF-88A AM FILTER & KHZ	34.45	34.30
TY TOOK MY FILTER & KMZ		49.30
R-600 GENERAL COVERAGE ROVR	399.95	369.50
TS-130SE TS-130S NITHOUT FAN	699, 95	634.50
FA-A FAN FOR TS-130SE		19.50
FA-A FAN FOR TS-130SE		19.50
FA-A FAN FOR TS-130SE		19.50
#C-60-6 HI-LO IMPERDENCE DESK MIC APIN UP/DWN		19.50 74.50 25 50
FA-4 FAN FOR TS-130SE MC-60-6 HI-LO IMPEADENCE DESK HIC AFIN UP/DWN \$6.40 KENWOODD VHF		19.50 74.50 25.50
FA-4 FAN FOR TS-130SE MC-60-6 HI-LO IMPEADENCE DESK HIC AFIN UP/DWN \$6.40 KENWOODD VHF	REGULAR	19.50
FA-4 FAN FOR TS-130SE MC-60-6 HI-LD IMPEADENCE DESK HIC APIN UP/DNN SP 40 KENWOODD VIIF	REGLIL AR	19.50 74.30 95 \$0 8ALE
FA-A FAN FOR TS-130SE RC-60-6 HI-LD IMPEADENCE DESK HIC AFIN UP/DMN CF 40 REFINADOD VHF TR 7850 2HTR FN 40 NOTTS 15 NEH PRIDRITY	REGULAR 449, 95	19.50 74.30 95.50 SALE 369.30
FA-A FAN FOR TS-130SE RC-60-6 HI-LD IMPEADENCE DESK HIC AFIN UP/DMN CF 40 REFINADOD VHF TR 7850 2HTR FN 40 NOTTS 15 NEH PRIDRITY	REGULAR 449, 95	19.50 74.30 25.50 5ALE 369.30 83.30
### FAM FAM FOR TS-150SE MC-00-6 H-0.0 IMPEDENCE DESK HIC AFIN UP/DWN \$\int \(\text{C} \) \(\text{U} \) \$\int \(\text{U} \) ### T8 7850 ZHTR PH 40 WITTS 15 NEH PRIDRITY MPS-7 AC SUPPLY FOR TR-7800 IR-8400 IZVIC 7 AMP ### FS-12 AC SUPPLY FOR TR-7800 IR-8400 IZVIC 7 AMP ### FS-12 AC SUPPLY FOR TR-7800 IR-8400 IZVIC 7 AMP	REGULAR 449.95 83.95	19.50 74.30 95.50 5ALE 369.30 83.50
### FAM FAM FOR TS-150SE MC-00-6 H-0.0 IMPEDENCE DESK HIC AFIN UP/DWN \$\int \(\text{C} \) \(\text{U} \) \$\int \(\text{U} \) ### T8 7850 ZHTR PH 40 WITTS 15 NEH PRIDRITY MPS-7 AC SUPPLY FOR TR-7800 IR-8400 IZVIC 7 AMP ### FS-12 AC SUPPLY FOR TR-7800 IR-8400 IZVIC 7 AMP ### FS-12 AC SUPPLY FOR TR-7800 IR-8400 IZVIC 7 AMP	REGULAR 449.95 83.95	19.50 74.30 25.50 5ALE 369.30 83.50
#A- FAN FOR TS-150SE #C-90- #I-0. IPPERBENCE DESK MIC AFIN UP/DWN \$\int \(\text{C} \) \(\text{U} \) #E NAUGOD	REGULAR 449.95 83.95 94.95	19.50 74.30 95.50 5ALE 369.30 83.30 94.30
FA-1 FAM FOR TS-130SE TC-60-6 HIVE IMPRIBATED DISK HID AFIN UP/DWN SE TO THE IMPRIBATED DISK HID AFIN UP/DWN SE TO THE IMPRISE OF THE IMPRIS	REGULAR 449.95 83.95 94.95 549.95 77.95	19.50 74.30 95.50 5ALE 369.30 83.30 94.30 498.30 77.50
### FAM FOR 15-130E ####################################	REGULAR 449.95 83.95 94.95 549.95 77.95 41.00	19.30 74.30 95 \$0 5ALE 369.30 83.30 94.50 498.30 77.50 41.30
FALL FIRE TOTAL TOTAL TOTAL AT THE ATTEMPT OF THE A	REGULAR 449.95 83.95 94.95 549.95 77.95 41.00	19.30 74.30 95 \$0 5ALE 369.30 83.30 94.50 498.30 77.50 41.30
FALL FIRE TOTAL TOTAL TOTAL AT THE ATTEMPT OF THE A	REGULAR 449.95 93.95 94.95 549.95 77.95 41.00 42.95	19.30 74.30 25.50 5ALE 369.30 83.30 94.50 498.30 77.50 41.30 42.30
FALL FIRE TOTAL TOTAL TOTAL AT THE ATTEMPT OF THE A	REGULAR 449.95 83.95 94.95 27.95 41.00 42.95	19.30 74.30 95.50 5ALE 369.30 83.30 94.30 47.30 41.30 42.30 430.30
And The FOR THE TOTAL OF THE AT 19 OF THE AT	REGULAR 449.95 83.95 94.95 549.95 41.00 42.95 499.95	19.30 74.30 95.5 504.5 35.30 94.30 498.30 77.30 41.30 42.30 437.30
EAST ONE FOR THE TS-1300E **Code = H-C. OPENSORED COUR. NIC #15 UP/Debt **Code = H-C. OPENSORED COUR. NIC #15 UP/Debt	REGULAR 449.95 83.95 94.95 549.95 77.95 41.00 42.95 499.95 349.95	19.30 74.30 95.5 504.5 35.30 94.30 498.30 77.30 41.30 42.30 437.30
EAST ONE FOR THE TS-1300E **Code = H-C. OPENSORED COUR. NIC #15 UP/Debt **Code = H-C. OPENSORED COUR. NIC #15 UP/Debt	REGULAR 449.95 83.95 94.95 549.95 77.95 41.00 42.95 499.95 349.95	19.30 74.30 95.52 5ALE 369.30 83.30 94.30 498.30 77.30 41.30 42.30 439.30 310.50
FALS TOR FOR TS-13000 FALS TOR FOR TS-13000 FALS TOR THE TS-13000 FALS TS-1300	REGULAR 449.95 83.95 94.95 549.95 41.00 42.95 49.95 349.95 49.95	19.30 74.30 95.50 564.5 564.30 83.30 94.30 498.30 77.30 41.30 42.30 30.30 310.30 30.30
FALS TOM FOR 175-13000 PROFILE OF THE WITH UP/Dee CONTROL OF THE UP/DEE C	REGULAR 449.95 83.95 94.95 27.95 41.95 42.95 499.95 349.95 349.95 329.95	19.30 74.30 75.52 5ALE 369.30 83.30 94.30 47.50 41.30 42.30 437.30 30.30 299.50 84.30
EAST ONE FOR THE TS-1300E FOR 100 BH 1-01 DEPENDENCE SIZE, RIC AFTS OF POPULATION SERVING BH 1-01 SAFTS 15 THE PRIDARITY SPET AC SUPPLY FOR THE 7-000 TH-04000 TH-0400 TH-0	REGULAR 449.95 93.95 94.95 549.95 41.00 42.95 49.95 349.95 329.95 89.95	19.30 74.30 74.30 83.30 83.30 94.30 47.30 42.30 42.30 310.30 30.30 99.30 84.30 42.30
FALS TOM FOR 175-13000 PROFILE OF THE WITH UP/Dee CONTROL OF THE UP/DEE C	REGULAR 449.95 93.95 94.95 549.95 41.00 42.95 49.95 349.95 329.95 89.95	19.30 74.30 74.30 83.30 83.30 94.30 47.30 42.30 42.30 310.30 30.30 99.30 84.30 42.30
FALS TOR FOR TS-1000E FOR SHOULD HAVE TO SHOULD SEE THE PERSONNEL FOR SHOULD HAVE TO SHOULD HAV	REGULAR 449.95 83.95 94.95 549.95 41.00 42.95 49.95 49.95 49.95 329.95 62.95 34,95	19.30 74.30 95.50 544.5 369.30 83.30 94.30 498.30 77.30 42.30 439.30 316.50 30.30 599.50 84.30 43.30
FALS TOR FOR THE TS-12000 PARENTS ON THE WITH UP/Dee COUNTY OF THE COUNT	REGULAR 449.95 94.95 549.95 41.00 42.95 349.95 349.95 329.95 82.95 34.95	19.30 74.30 95.50 564.8 369.30 83.30 94.30 477.50 41.30 42.30 316.30 30.30 299.30 84.30 34.30 34.30
EAST TOP 179-13000 FOR THE TOP 179-13000 FO	REGULAR 449.95 83.95 94.95 549.95 41.00 42.95 49.95 49.95 49.95 329.95 62.95 34,95	19.30 74.30 95.50 84.£ 369.30 94.30 498.30 477.30 41.30 437.30 30.30 30.30 62.30 34.30 34.30 34.30 37.30
EAST TOP 179-13000 FOR THE TOP 179-13000 FO	REGULAR 449.95 94.95 549.95 41.00 42.95 349.95 349.95 329.95 82.95 34.95	19.30 74.30 95.50 84.£ 369.30 94.30 498.30 477.30 41.30 437.30 30.30 30.30 62.30 34.30 34.30 34.30 37.30
FALS ON FOR TS-1300E AND SHOULD HAVE DESCRIPTION OF THE WIP OF THE WORLD HAVE DESCRIPTION OF THE WIP OF THE WORLD HAVE DESCRIPTION OF THE WORLD HAVE DESCRI	REGULAR 449.95 94.95 549.95 41.00 42.95 349.95 349.95 329.95 82.95 34.95	19, 30 74, 30 95 50 564.5 364.30 83,30 47,30 41,30 42,30 316,50 30,30 42,30 42,30 42,30 43,30 43,30 43,30 43,30
FALS TOR FOR THE TS-12000 FALS TOR FOR TS-12000 REPLANDED ON THE PRODUCTS SERVING THE WITH UP/Deep REPLANDED ON THE TS-12000 REPLANDED ON THE TS-12000 IS ONE I MARKET FALSE TORS THE TS-12000 IS ONE I MARKET FALSE TS-	REGULAR 449.95 94.95 549.95 41.00 42.95 349.95 349.95 329.95 82.95 34.95	19, 30 74, 30 74, 30 83, 30 94, 30 83, 30 94, 30 477, 50 41, 30 42, 30 43, 30 316, 50 94, 30 42, 30 34, 30 37, 30 4, 30 37, 30 4, 30 5, 30
FALS ON FOR TS-1300E AND SHOULD HAVE DESCRIPTION OF THE WIP OF THE WORLD HAVE DESCRIPTION OF THE WIP OF THE WORLD HAVE DESCRIPTION OF THE WORLD HAVE DESCRI	REGULAR 449.95 94.95 549.95 41.00 42.95 349.95 349.95 329.95 82.95 34.95	19, 30 74, 30 95 50 564.5 364.30 83,30 47,30 41,30 42,30 316,50 30,30 42,30 42,30 42,30 43,30 43,30 43,30 43,30
FALS TOR FOR TS-1300E FALS TOR FOR TS-130E ARE NUMBERS OF THE STATE	REGULAR 449.95 94.95 549.95 41.00 42.95 349.95 349.95 329.95 82.95 34.95	19, 30 74, 30 74, 30 83, 30 94, 30 83, 30 94, 30 477, 50 41, 30 42, 30 43, 30 316, 50 94, 30 42, 30 34, 30 37, 30 4, 30 37, 30 4, 30 5, 30
FALS TOR FOR TS-1300E FALS TOR FOR TS-130E ARE NUMBERS OF THE STATE	REGULAR 449.95 94.95 549.95 41.00 42.95 349.95 349.95 329.95 82.95 34.95	19, 30 74, 30 74, 30 83, 30 94, 30 83, 30 94, 30 477, 50 41, 30 42, 30 43, 30 316, 50 94, 30 42, 30 34, 30 37, 30 4, 30 37, 30 4, 30 5, 30
FALL TOR FOR THE TS-12000 FALL TORS FOR THE TS-12000 REPORT OF THE CONTROL TO THE PERIODITY OFFIT AS SERVEY OF THE DOS THE PERIODITY OFFIT AS SERVEY OF THE PERIODITY OF THE PERIODITY OFFIT AS SERVEY OF THE PERIODITY OF THE PERIODITY OFFIT AS SERVEY OF THE PERIODITY OF THE PERIODITY OFFIT AS SERVEY OF THE P	REGULARI 447. 95 83. 95 74. 95 549. 93 71.00 42. 95 41. 00 42. 95 349. 95 349. 95 349. 95 32. 93 34. 95 34. 95 34. 95 34. 95	19, 30 74, 30 95, 50 504, 50 83, 30 83, 30 84, 30 42, 30 44, 30 42, 30 43, 30 37, 30 42, 30 43, 30 42, 30 43, 30 43, 30 46, 30 47, 30 47, 30 47, 30 47, 30 47, 30 47, 30 48, 3
FALS TOWN TO TS-13000 FALS TOWN TOWN TOWN TOWN TOWN TOWN TOWN TOWN	REGULARI 449.95 93.90 94.95 549.90 27.95 41.00 42.95 349.95 329.95 80.95 93.4.95 34.95 34.95 34.95	19.50 74.30 95.52 85.65.30 83.50 94.50 77.50 498.50 77.50 413.30 413.30 299.50 84.30 34.30 34.30 37.30 4.30 37.30 4.30 8.30 8.30 8.30 8.30 8.30 8.30 8.30 8
FALS ON FOR THE TS-1000E FOR THE TS-100E ATTENDED TO THE OWNERS OF THE PRIDELY THE TS- ATTENDED THE OWNERS OF THE PRIDELY THE TS- OPEN THE SEPREY FOR THE TS- THE TS- OPEN THE OWNERS OF THE TS- T	REGULAR 449.95 85.95 94.95 549.95 77.95 41.00 42.95 42.95 49.95 349.95 329.95 42.95 34.95 34.95 34.95	19.50 74.30 95.52 664.6 369.30 83.30 94.30 41.30 42.30 30.30 299.30 34.30 42.30 42.30 42.30 34.30 34.30 34.30 34.30 34.30 34.30 34.30 34.30 34.30 34.30 34.30
FALS ON FOR THE TS-1000E FOR THE TS-100E ATTENDED TO THE OWNERS OF THE PRIDELY THE TS- ATTENDED THE OWNERS OF THE PRIDELY THE TS- OPEN THE SEPREY FOR THE TS- THE TS- OPEN THE OWNERS OF THE TS- T	REGULAR 449.75 85.95 94.95 549.95 27.76 41.00 42.95 349.95 329.95 49.95 34.95 34.95 37.75	19.50 74.30 95.52 564.8 369.30 83.30 49.30 41.30 42.30 42.30 439.30 316.30 32.30 2.30 4.00 4.00 4.00 4.00 4.00 4.00 4.00 4.00 4.00 4.00 4.
FALL TOR FOR THE TS-12000 FALL TOR FOR TS-12000 REPORT OF THE SECRET SEE FRIGHTY OF THE SECRET SEE FRIGHT SEE	REGULAR 449.75 85.95 94.95 549.95 27.76 41.00 42.95 349.95 329.95 49.95 34.95 34.95 37.75	19.50 74.30 95.52 564.8 369.30 83.30 49.30 41.30 42.30 42.30 439.30 316.30 32.30 2.30 4.00 4.00 4.00 4.00 4.00 4.00 4.00 4.00 4.00 4.00 4.
FALS TOR FOR TO TS-10000 FALS TOR FOR TS-10000 REPOINTED THE OWNERS TO THE PRIGHTY OF THE PROPERTY OF THE OWNERS TO THE PRIGHTY OWNERS TO THE THE THE TS-10000 OF TS-100	REGULAR 449.95 85.95 94.95 549.95 77.95 41.00 42.95 349.95 329.95 229.35 REGULAR 99.95 229.95 229.95	19.30 74.30 95.52 564.6 369.30 94.30 41.30 42.30 42.30 42.30 30.30 39.30 34.30 35.30 36.30 3
And I Can Fig. 15-13000 And I Can Fig. 15-130	REGULAR 449.75 85.95 74.95 549.95 277.95 41.00 42.95 349.95 329.95 49.95 34.95 34.95 37.75 99.95 299.95 279.95	19.50 74.30 95.50 564.8 369.30 83.30 49.30 41.30 42.30 43.30 30.30 29.30 42.30 42.30 43.30 34.30 35.30 36.30 37.30 36.30 36.30 37.30 37.30 36.30 37.30 3
And I Can Fig. 15-13000 And I Can Fig. 15-130	REGULAR 449.75 85.95 74.95 549.95 277.95 41.00 42.95 349.95 329.95 49.95 34.95 34.95 37.75 99.95 299.95 279.95	19.50 74.30 95.50 564.8 369.30 83.30 49.30 41.30 42.30 43.30 30.30 29.30 42.30 42.30 43.30 34.30 35.30 36.30 37.30 36.30 36.30 37.30 37.30 36.30 37.30 3
FALL TOR FOR TS-1300E FALL TOR FOR TS-1300E REPORT AND THE OWNERS TO THE PETIDISTY OFF-T AS SEPTLY FOR THE TSO THE REQUEST YEAR OFF-T AS SEPTLY FOR THE TSO THE REQUEST YEAR OFF-T AS SEPTLY FOR THE TSO THE REQUEST YEAR THE TSO THE SEPTLY FOR THE TSO THE REQUEST YEAR THE TSO THE SEPTLY FOR THE TSO THE TS	REGULAR 449.95 83.95 94.95 549.95 27.99 42.95 449.95 349.95 329.95 82.95 34.95	19.50 74.30 96.50 85.86.30 85.30 84.30 87.30 74.30 74.30 74.30 74.30 30.30 30.30 30.30 34.30 34.30 34.30 34.30 34.30 34.30 34.30 34.30 34.30 34.30 34.30 34.30 34.30 34.30
FALS TOR FOR THE TS-12000 FALS TOR FOR TS-12000 REPORT OF THE OWNERS TO THE METHOD TO THE TS-12000 REPORT OF THE OWNERS TO THE PERIOD TO THE TS-12000 FALS TO THE TS-12000 FALS TO THE TS-12000 FALS TS-12000 FAL	REGULARI 441.95 83.79.75 74.95 59.79.75 41.00 42.95 49.95 329.95 329.95 34.95 34.95 34.95 37.75	19. 50 24. 30 25. 50 50. 50 50. 50 50. 50 60. 50
FALS TOR FOR THE TS-12000 FALS TOR FOR TS-12000 REPORT OF THE OWNERS TO THE METHOD TO THE TS-12000 REPORT OF THE OWNERS TO THE PERIOD TO THE TS-12000 FALS TO THE TS-12000 FALS TO THE TS-12000 FALS TS-12000 FAL	REGULAR 449.95 83.95 94.95 549.95 27.99 41.00 349.95 49.95 49.95 329.95 34.95 35 35 36 36 36 36 36 36 36 36 36 36 36 36 36	19. 50 74. 30 26. 50 564. 50 85. 80 85. 80 87. 30 87. 30 47. 30 47. 30 47. 30 30. 30 30. 30 42. 30 42. 30 42. 30 42. 30 43. 30 34. 30 34. 30 34. 30 34. 30 34. 30 34. 30 34. 30 37. 30 88. 30 29. 30 20. 3
AND TOM TOP 15-13000 AND TOM TOWN THE WAY TO A STATE TO THE STATE TO THE TOWN TOWN TOWN TOWN TOWN TOWN TOWN TOWN	REGULAR 449.95 83.95 94.95 549.95 27.99 41.00 349.95 49.95 49.95 329.95 34.95 35 35 36 36 36 36 36 36 36 36 36 36 36 36 36	19. 50 74. 30 26. 50 564. 50 85. 80 85. 80 87. 30 87. 30 47. 30 47. 30 47. 30 30. 30 30. 30 42. 30 42. 30 42. 30 42. 30 43. 30 34. 30 34. 30 34. 30 34. 30 34. 30 34. 30 34. 30 37. 30 88. 30 29. 30 20. 3
AND TOM TOP 15-13000 AND TOM TOWN THE WAY TO A STATE TO THE STATE TO THE TOWN TOWN TOWN TOWN TOWN TOWN TOWN TOWN	REGULARI 441.95 83.95 55,95 41.00 42.95 41.00 42.95 49.95 329.95 329.95 33.95 34.95	19. 50 74. 30 95 50 564. 30 83.80, 30 83.80, 30 498. 30 41. 30 42. 30 439. 30 30. 30 299. 30 34. 30 36. 30 37. 30 4. 30 30. 30 299. 30 200. 30 200
AND TOM TOP 15-13000 AND TOM TOWN THE WAY TO A STATE TO THE STATE TO THE TOWN TOWN TOWN TOWN TOWN TOWN TOWN TOWN	REGULARI 449, 95 849, 95 77, 95 41, 90 42, 95 44, 95 349, 95 349, 95 349, 95 349, 95 34, 95 34, 95 34, 95 34, 95 37, 95 299, 95 129, 95 299, 95 199, 95 299, 9	19, 50 74, 30 95 50 154.8 564.30 81, 30 42, 30 42, 30 41, 30 41, 30 42, 30 41, 30 316, 50 32, 30 34, 30 34, 30 34, 30 34, 30 34, 30 34, 30 42,
FALS TOR TOR 175-13000 FALS TOR TOR 175-13000 REPOINTED TO PRODUCE SOM THE WITH WIPSDAY REPOINTED TO WASTEST SOM THE PRODUCT OF WASTEST SOM THE PRODUCT O	REGULARI 449, 93 83, 90 94, 95 349, 97 77, 95 41, 00 42, 99 349, 95 329, 95 34, 95 337, 70 REGULAR 90, 93 229, 95 229, 95 229, 95 219, 95 229, 95 219, 95 229, 95 219, 95 229	19. 30 74. 39 25. 50 7. 30 804. 30 44. 30 44. 30 47. 30 41. 30 310. 30 30. 30 299. 30 4. 30 34. 30 36. 30 36. 30 37. 30 37. 30 38. 30 38. 30 39. 30 39. 30 30. 30 20. 30
### CAME FOR 179-13000	REGULARI 449, 95 93, 97 94, 95 549, 93 27, 90 442, 95 349, 95 349, 95 349, 95 34, 95 3	19, 50 74, 30 95 50 154.8 564.30 81, 30 42, 30 42, 30 41, 30 41, 30 42, 30 41, 30 316, 50 32, 30 34, 30 34, 30 34, 30 34, 30 34, 30 34, 30 42,
FALS TOR TOR 175-13000 FALS TOR TOR 175-13000 REPOINTED TO PRODUCE SOM THE WITH WIPSDAY REPOINTED TO WASTEST SOM THE PRODUCT OF WASTEST SOM THE PRODUCT O	REGULARI 449, 93 83, 90 94, 95 349, 97 77, 95 41, 00 42, 99 349, 95 329, 95 34, 95 37, 70 REGULAR 90, 93 229, 95 229, 95 229, 95 219, 95 229, 95 219, 95 229, 95 219, 95 229,	19. 30 74. 39 25. 50 7. 30 804. 30 44. 30 44. 30 47. 30 41. 30 310. 30 30. 30 299. 30 4. 30 34. 30 36. 30 36. 30 37. 30 37. 30 38. 30 38. 30 39. 30 39. 30 30. 30 20. 30

D ICOM

1 COM		
	REGULAR	
IC-2KL 15-160 HTR SOLID STATE LINEAR 2KM	1795.00	
IC-2518 2MTR ACLIZVEC FM BSB CW LOWATT XCVP	AB9.00	
IC-451A UHF XCVR AC \$ 12VDC SPEC FRED	899.00	799.50
IC-551 6 MTR 10M SYN AC & 12VDC	479.00	399.50
10-5510 a HTR 60 WATTS 12V W/EX-107 & EX-108	699.00	599.50
IC-5510/PS-20 5510 AND SC SUPPLY	928.00	779.50
10-7200 9 SAND XCVR DEN COVS RECV 12VDC	1349.00	1199.30
1C-720A/PS-15 720A AND AC SUPPLY	1499,00	1299.50
IC-730 10-80 HTR 100 MATT HE 1CVR 12VDC HIE	829,00	699.50
IC-22U 2MTR FM ION BOOCH BYN 12VDC	299.00	282.50
IC-25A 2MTR FM 25 WATT BYN TTN HIC 12VDC	349.00	319.50
IC-2906 2 MTR HORILE BOR FM CH MEN TTN MIC	549.00	479.50
IC-SAO ARTE MERTEMODE MORILE ICVR	489.00	435.50
IC-20 2 MTR MALKIE M/HICE BATT LCHGR	239.50	224.30
1C-2AT 1C2A MITH TOUCH TONE	269.50	239.30
IC-7025 7 MYR SSR PORTAIN F	279,00	239.50
IC-25a 24TR FR 23 WATT SYN TH NIC I SVGC C-2760 2 FIT MOBILE BUS FILE ME TH A IT C-2760 2 FIT MOBILE BUS FILE ME TH A IT C-2760 2 FIT MOBILE BUS FILE C-2761 1 Co. MITH NICOLY TOOL C-2761	389.00	
ICABO2 A MIR ISB PORTON E	239.00	199.50
DC 18 AC CURPLY FOR TOOK	149 95	143.30
PC-70 of CUPPLY ETP TTIE	229.00	
# -1 ID WATT I DECOR FOR IT-76		89.50
BC-30 BASE RAPID CHARGER FOR IC-2A		49.30
BP-2 425MA AT 7, 2V NICD		39.50
IF-3 250MA NICD		27.90
MP-4 ALKALIME CASE FOR IC-2A		12.50
SP-5 425 MA 10.8V NICD FOR IC-ZA		49.90
SP-3 BSE STATION SPEAKER PHONE PATCH PHONE PATCH FOR HE SPECIFY OF L CODI.INC. PAN	1 777 - 66	130.50
OF I COOLING PAN	137. 43	45.50
DC 1 DC OP PACK FOR 1C-2A		17.30
FL32 ON FILTER FOR 720A		59.30
HT-9 SPEAKER TIC FOR IC-28		54.36
		39.30
NM-10 SCANNING MIC		34.9
LEATHER CASE LEATHER CASE * ON 15-2A		34.3
SM-2 DESK MIC 4 PIN		39.5
SM-5 8 PIN BASE MIC	299.95	
IC-3AT 220MHZ VERSION DF IC-2AT		
IC-4AT 440MHZ WERBION OF ICZAT	244, 62	
AN-1 BO-10 MTR AUTO MANDSWITCH MOBILE ANT OF	720A 289.00	257.5
CP-1 CIB LIGHT CORD FOR 1C2AT DR DC-1		
CP-1 CIR LIGHT CORD FOR ICENT OR DC-1 IC-3PG AC SUPPLY FOR PORTABLES 202/402/502 EX-106 FH OPTION FOR 551 OR 5510		94.5
Ex-106 FM DPT10N FOR 551 DR 5510	125.00	
EX-107 VOX OPTION FOR [C-33]		54.3
EX-108 PASS BAND TUNING OPTION FOR SSI	105.00	107.5
FL-30 PABS BAND TUNE X1AL FILTER FOR 730		59.5
FL-34 AM FILTER FOR 720A		49.3
FL-44 455KHZ 1.8KHZ 558 FILTER FOR 730	154.00	148.3
FL-45 500CY CM FILTER FOR 730		59.5
EK-202 CH AUDIO FILTER FOR 730 150H2 ADB		39.5
AT-100 LOOMATT AUTOMATIC TUNER	349.00	
AT-500 500 MATT AUTOMATIC ANTENNIUMER	449.00	422.1
FLUKE DMM'S		

T-500 500 MATT AUTOMATIC ANTENNIUMER	449.00	422.90
LUKE DMM'S		
	RESULAR	
-BOO BIX FUNCTIONS .5% LCD HANDHELD METER	125.00	119.50
-802 ,1% ACCURACY AND CONDUCTANCE LL/R)		
-804 ABOVE PLUS LOGIC/TEMP/PEAK HOLD/AUDIBLE		
-810 BENCH/PORTABLE LCD 7 FUNC 31 PANCES . IR		
-BIT ABOVE WITH NICAD PATT PACK INSTALLED	304.00	261.30
81-115 BATTERY CHARGER /ELIMINATOR FOR 800'S		20.30
90 SOFT CARRY CASE FOR 800°S		10.50
01-600 DLAMP ON CURRENT PROBE 2 AMP TO 600 AMP		95.50
OK-40 HIGH VOLTAGE PROBE 40K VAC AT 60HZ		
LRF RF PROBE 100 KHZ TO 100 HHZ		45.50
OJ-10 LO AMP (20 AMP MOMENTARY) DURRENT SHUNT		
OT-150C TEMP PROBE 150 CENT		120.50
01-150F TEMP PROME 302 FAM		120.50
8203 SOFT CARRY CARE FOR D810/D811		35.50

					- make and	REGLA NO	SALE.
FF2548	48	F001	Z96	FOLDOVER.	TOMER	945,00	749.30
×2558	50	FOOT	25G	FOLDOVER	TOWER	1050.00	849.50
FK2568	648	FDDT	250	FOLDOVER.	TOWER	1155.00	899.50

hy-gain

DISARS 3 ELDENT FRI-BAND 750WATT PEP 192-25 HT-0000 2 ELPENT DUAD TRI-BANDER 192-25 HT-0000 2 ELPENT BLOODER 197-25 3 CHEWIT BLOODER 197-25 3 CHEWIT BLOODER 197-25 3 CHEWITS BLOODER	REGUL AR	SOLE
THISIRS 3 ELEMENT TRI-MAND 750MA11 PEP	224.95	168-50
M9-25 HY-DUAD 2 ELEMENT DUAD TAI-MANDER	149.95	247 50
THISDES IS ELEMENT TRI-BONDER	319.95	237.30
THPW 35 3 ELEMENT TRI-BANDLE	289.95	210.50
THYDE SUPER THUNDERBIRD 6 ELEMENTS TRI-BAND	499,95	352.50
THZMK38 2 ELEMENTS TRI-BANDER	189.95	142.50
HADWASE 2 ELEMENTS 191-BANDER DBIO/1206 3 ELEMENT 10-15 METERS BEAN 2010AS 3 ELEMENT 10 METER BEAN 1038AG 3 ELEMENT 10 METER BEAN 1038AG 3 ELEMENT 10 PELEN BEAN 1038AG 3 ELEMENT 10 PELEN BEAN 1038AG 3 ELEMENT 10 METER BEAN	218,95	164.50
203BAS 3 ELEMENT TO METER BEAM	169.95	127.50
1538AS 3 ELEMENT IS METER BEAM	99, 95	82.50
LOSBAG 3 ELEMENT II) METER BEAM	79.95	66.30
TOSHAS S ELEMENT LONG JOHN TO METER HEAM	169.95	127.30
1838AS S ELEMENT LONG JOHN 15 HETER SEAM	239.95	179.30
203BAS 4 ELEMENT 30 HTR BEAM 903BAS 2 ELEMENT 30 HTR BEAM 903BAS 2 ELEMENT 40 METER BEAM 18TD PROTEINS AND DESCRIPTIONS	LOSBAS	239.50
204BAS 4 ELEMENT 20 MTR BEAM	309.95	225.50
402BAG Z ELEMENT 40 METER BEAM	269.95	196.50
INTO PORTABLE TAPE DIPOLE 10 THRU BO METERS	99.95	B9.50
2000 TRAP DOUBLET 40 AND 80 METERS	59.95	36.50
SEEM THUS DOUBLET TO THRU BO HETERS	124.95	109.30
AUSMAIL 2 ELEMENT 400 METER BEAM HIDD PORTABLE TAME DIPCLE 10 THATU BO METERS 2000 TRAP DOUBLET 40 AND 30 METERS 3000 TRAP DOUBLET 40 AND 30 METER VERTICAL, LANGE TO THAT THAT 10 METER VERTICAL, LANGE TO THAT THAT 10 METER VERTICAL LANGE TO THAT THAT 10 METERS TO THAT 12AND THAT VERTICAL TO THAT 40 METERS 1AND/VIMES THAT VERTICAL SO THAT 40 METERS 1AND/VIMES THAT VERTICAL SO THAT 10 METERS 1AND/VIMES THAT	474.75	335.50
THIRD RUCH HIS KIT FOR VERTICALS	37.95	34.50
LIZHVUS THAP VIERTICAL TO THRU 20 METERS	35. 95	53.50
THAT VERTICAL TO THE 40 METERS	73.95	49.30
IBAVI/WBS TRAP VERTICAL BO THRU TO METERS	129.95	99.30
THE/THY LIPDATE KIT FOR THEDEX TO THYDE	149,95	149.50
HY-BAIN CRANK-UP TOWERS		
HG-3256 52 FT SELF SUPPORT 9 S0 F1 50 MPH	FIE GLIL AM	SALE
PRI-3256 52 FT SELF SUPPORT 9 SQ FT 50 MPH	990.00	819.50

IY-GAIN CRANK-UP TOWERS		
G-5259 52 FT SOLF SUPPORT 9 S0 FT 50 FMH G-50412 50 FT SIDE SUPPORT 9 S0 FT 50 FMH G-50412 50 FT SIDE SUPPORT 9 S 50 FT 50 FMH G-52412 53 FT SIDE SUPPORT 9 S 50 FT 50 FMH G-52412 51 FT SOLF SUPPORT 9 S0 FT 50 FMH G-52440 54 FT SOLF SUPPORT 16 S0 FT 10 FMH G-7040 70 FT SOLF SUPPORT 16 S0 FT 50 FT 50 FMH G-7040 70 FT SOLF SUPPORT 16 S0 FT 50 FT 50 FMH	REGUL AN 990.00 825.00 800.00 706.00 1850.00 2850.00 750.00	\$19.50 679.50 679.50 499.50 579.50 (549.50 2289.50 619.50
ENRY POWER AMPS		

IND-5 1200 MATTS BO-15 MTRS USES 3-500; TUBE 2KD-5 2KM BO-15 MTR AMP USES THE 3-5007 2K FLASSIE HEAVY DUTY 2NM AMP BO-15 METERS



ME | ENTERPRISES

INCORPORATED			
MEJ			
	REGULAR	SALE	
YSY HEVR PREAMP AND PRESELECTOR 1.6-30 MHZ	89.95	83.30	
TOWN PRESELECTOR 1.8-54MHZ MOSFET PREAMP	99.75	93,50	
A20 HEAR MAI LOWER 1'9-20MHS DOWN LANGLE	59.75	55.50	
3238 MF SPEECH PWOCESSUR VO METER	119.45	111.50	
524 PHONE PATCH WITH OU PETEN	59 95	55.50	
371 BATELLITE CONVERTER W/PREAMP	79. 75	93.50	
312 POLICE/PIRE/WEATHERBAND COMMERTER	57.95	33.30	
30B SHORTMAVE COMMERTER & BAND TO AM RADIO	79.95	74.50	
262 50 ONN LOAD INW AIR COOLED	49,95	46.00	
260 AS ABOVE 300 NATTS	26.75	26.50	
250 DIL FILLED 2KW DUMMY LOAD	29.95	27.50	
BL2 BMR/MATT METER 14-170 MHZ	29.95	29.50	
U14 HF WATTMETER 2KW READS SWR DIRECTLY	49.95	46.30	
102 24 HOUR DISTIAL CLOCK	32.95	32.50	
2009X CRYSTAL CALIBRATOR	29.95	29.50	
CPO-555 CODE PRATICE OSCILLATOR	19.95	19.50	
202 RF NDISE BRIDGE	54.95	51.50	
ACT AG HTR DRP TRANSMITTED	20 05	28 50	
40V COMPANION VED FOR ADT	79 95	28 30	
1107 R SDECKT RET ET TEREN POWER RIBLE	70 HW	74 30	
1106 12 SOCKETH ONE FILTER FOR ALL	50 95	77.00	
THE JO SECTION OF PRESENCE AND PRESENCE TO A THE	31114	33.30	
MEJ FILIERS	DETER OF	44 F	
7528 DIGI TIBADE E SERVICIO OCTIVO EN TER	DC CO	83, 30	
721 BIPER PM/CCO E IL TER 2 MALT AND	80.00	83.30	
720 BELLIEF GURER THE ELLTER	10.75	55.50 37.50	
THE J FILL FERB. DIAL TURNEL SEB/CM ROTINE FILTER THE SUPER CM/SSS FILTER 2 MATT AMP TO DELLEE SUPER CM FILTER.	34.43	37.30	
##F-J KEEYERSS ### AND ASSETT OF AND DASH MEMORY ### COURTS BEFORE PLUS CODE CHARATUR ### COURTS BEFORE PLUS CODE CHARATUR ### COURTS BEFORE PLUS CODE CHARATUR ### COURTS BEFORE AND ASSETT OF ASSETT OF AND ASSETT OF ASSETT	REGIL OF	SAL II	
406 DELUXE KEYER DO! AND DAGH MEMORY	69.88	49.30	
110 CURTIS KEYER PLUS CODE GLIMERATER	129 95	121 50	
IST OF CHARGETER MEMORITY VEYER 7 NA PH MICH	127.75	07.50	
IRA AR ABOUT IP TO 12 MIGG ID TO 100 TH MIGHT	170 90	170.50	
19A SUPER REVENORD 11/25A CH SUCCED A MEM	770 05	130.30	
33 AFSK PLUG IN MODULE FOR 496	334,43	39.50	
54 LOOP KEYING PLUG IN MODULE		29.30	
CLOCK MODULE FOR 496		29.50	
200 CW COMPUTER INTERFACE	69.95	66.30	
Ca Controller Interence	04.42	86.30	
MFJ ANTENNA TUNERS 89 3AN/ROLLER INDUCTOR/300M LDAD/HT/ABLUN 899 3OM TUNER/SER MATTHIR/CORD/ART SH/SELIN 899 300M TUNER/SER MATTHIR/CORD/ART SH/SELIN 899 300M TUNER/SER SHITCH SHITCH 890 344 300M TUNER/SHITCH SHITCH			
100 Terribbi de sen campana	HE BULLIAR	SALE	
TOT SAMPHALLER INDUCTOR/300W LDAD/MTR/BALUN	319,95	263.50	
THE SOUR TURNSHIP WAS THE RELEASE SWITCH SWINGS OF	139.95	126.50	
741L SOOM TUNER/SHR MATTHTR/ANT SH/BALUN 744 300M TUNER/ANTENNA SWITCH		89.50	
TO VERBA TUNER/COAX/ROM NIRES/BALANCE LINES			
TOT VEHSA TUNENTUNINT MIRESTEALANCE LINES		54.50	
HENJAMIN MICHAEL			
	REGULAR 69.95	SALE	
23DM 24 HOUR DUAL CLOCKS LCD WALNUT CASE	89,95 34,95	67.50	
739 LCD 24 HOUR CLOCK	34.95	32.30	
TICROLOG CORP			
TR 5000 SYSTEM TOMON CARLES APPLICATION MODULES	REGULAR	BALE	
MCT-1 KEYBOARD RITY/CN/ASCII MEMORY SPLT SCREEN	4992.00	2132.30	
	995.00		

DISCOUNT CATALOG

MOPGAIN HALF-SIZE FULL PERFORMANCE Mulli-Band MF Communications Antennas STATIS WM. M. NYE COMPANY PEUR-CAS IN 10 3, 16 6 4 10 10 16 5 17 12 J. W. Miller BELL INDUSTRIES ROBOT

ŧ	UNITED STREES CALLEGON 1982 DVEN 4000000 LISTINGS
ŧ	FOREIGN CALLEGO: 1982 OVER 360000 D1 LIBTINGS
1	MADID AMATEUMS HANDSCON 1983 BY ANNE
1	MCPLD RADIO/EV HANDROOK 1982 NCPLDWIDE BIRECTOR:
ì	PAGID HANDROOD 1982 BY BILL DISK
ı	ALL ABOUT DUBICAL GUADS BY BILL DAM
1	BEAN ANTENNA HANDSON BY BILL DRIN
1	SETTER BROKTHANE RECEPTION BY BILL ORR
1	YOF HANDBOOK FOR RADID ARRESTS BY SILL UND
ı	CAPE AND PERDING OF POMER OF ID TUBER BY SILL OWN
1	THE RADIO AMATEUR ANTENNA HANDBOX BY BILL UND
1	SITURE LOW COST WITH ANTENNAS FOR AACID AMATEURS
1	INTERFERENCE HANDROOM BY BILL ORR
1	ARRIGA ARTESIANA BUCCIN
1	ANNL BILID STATE BASICS
3	ARRE, LINDERSTANDING AMATEUR RADIO
1	ARRE PH AND REPEATERS
Л	ARRY CIPERAT FRIE PARKURY
1	APPL BREIC BOOK OF HAR RADIO
ų	ARRA. ELECTRONICS DATA SOOP
I	APPEL SINGLE STORMAND
В	APPL HINTS AND KIRKS FOR THE RADIO APPATEUR
н	ARRE A COURSE IN MACID FUNDAMENTALS
н	ARRIL ANTERNIA ANTHELOW
н	APPL LICENSE PAREIAL
н	APPA RADIO FREDUENCY INTERFERENCE
н	ARRIL LAS CALL APPLA PROP
п	ANNE MEELEND PROJECTS
н	MINE ADVINCED/E1TRA GLA BOOK
н	ARRE. BOLID STATE DESIGN. ARRE. TURE IN THE MORED WITH HARR RADIO
н	MARL TECHNICIAN/GENERAL GAA BOOK
н	NEW MOVIET PAR SOON
н	ARRA CODE ATT (CARRETTE)
н	AND HOPE THE
п	FINAL ELAN EITRA CLASS BY DICK DAS-
п	FIRM EVAN ADVANCED CLASS BY DICK SAME
н	FINAL BIAN UNNERSE, CLASS BY DICK BASH
в	FIRM BIRM ROVICE CLASS
	MICCO COMMERCES, AND ID OPERATOR THEORY COLUMN
	APECD APATEUR RADIO THEORY COLORES
	BAND ALDS REPERENCE DATE FOR AMATEUR OPERATORS
	MAYNE GREEN S MERCH PER PERMITE CODE TRPE
1	MAYNE SREEN & MORDS PER RINGITE CODE TAPE
	THE PERSON IS NAMED OF BRIDE TO PERSON TAKEN

3-TBA Tri-Band Beam 10 - 15 - 20 METER Fixed Station Antenna

Engineering airtimency a 114 Mar-	or project or and
ut tan ting quality air un the mi-	3 7BA 11.
tians ty am Fir 10 15 20 minute	
Imp ve to profestor year el-	
whigh and an que to also a le bag-	
frep in bulk with the limit and living	
at it about a light to it a	. /
with banks the	
. Sign only brough a back must be the	/
Dec strang hitter tons	
and tale scale if the rest	HUSTLER)
C I Bridge Styl rate	
to the above attack	
71 11 2 2 2 1	
to profess of the	
the state of	
	×
/	
. I WE TOWN SITE ASSESS	1
· Important of the form	H
· Ba dwilling of the same	
E C R RQ 11 1 45 1 4 12 15	D
at 1 (10 × M2 == (10)	- RV
· Hill space	10
Photo frame to how a risk-	IQ.
· Maximump are easilist	88
. Langest moment 3.1 feet	88 س
. Blum Longth 14 fevt 8 hours	M 00
· Turn grid tys 13 feet	
• We and 40 lb	

SAVE ELECTRONICS IMITED SUPPLY FREIGHT EXTRA

868.8 130.80 170.80 287.80 311.80 3.80 8.80 3.90

WARREST BELLEVILLE AND SEE	
HE BLA AN	0.01 A
MP 472 45 ABOVE FOR TOWARD BOTH DECLUS CABLES 529,00	499,50
NYE VIKING	
Mark Mark Mark Mark Mark Mark Mark Mark	SPLE
MARTER HEY CM HEY MY HEAVY DAME MINY VINCE AND GAR. S	14.50
310-003 ETANDARD CH (ET M) THE TON	12,59
312 co3 sheep PLATED DM niv m/ SMITCH	13.90
370-003 NICHEL PLATED HEAVY BUTT CHI SE WITH	14,00
321-003 CHROPE PLATED HEAVY BUTY KEY #/\$00	77,30
\$22-003 BMASS VERSION DF 320-001	85.50
ATTA-002 CODE PRATRICE MAT MAKEY	27,50
MMK-1 BLISL PADDLE NGLEEZE FET WITH BINGS	79.30
SSA-LCP CHRORE-PLATED 800-1	30.50
DAG GOS HY BRIB PHONE PATCH WITH GPEANIN	67.30
SON-IN TAMBLE HENER MASGLEZE PRODUCE SERVICE AND TOP OF	
SMALL COL UNITAM STAMP STRUCTURE TOO MAN COLUMN TOO MAN COLUMN TO THE STAMP TO THE	
020-021 FOR LARA LIFTED 5 - 401 SAM 14/20	32.90
NYE VEKING TUNERS	
PO 11 OI Sew boy use push/MATT METER ROTOR (ROLETER \$25.00	101 00
40 11 -02 AS ASSAU MITHOUT BOLUM 105.00	
MD 11 -03 BRANE > [!	32.90
PALOMAR ENG	50.5
BY 100 MOIN BRIDG CKS MISSISTANCE & SEACTONICS	27.10
VLF-0 VLF CONVERTING TO SEE TO BE METERS	79.50
MLP-II OL SEDINE BUT TO MA. APPLY MAND	19,90
LAIR LOW HOLDS LOSS BOYS ANT BOTATES	77.50
LOSPE SPECIFY 1400-2000 NH/ 980-1400KH/ \$-1994/	89.90
TOROTO + IT FOR MF USE	10,90

ROBOT RESEARCH	95.00 A. AP	DAL.
180 B. Ox SCID TV CONVENTER	799.00	499
800 CHATTY MEVBOARD SPLIT BUREEN PERCEY STE	875.00	790.
MAN YO MP AZOP P INCH BOW MORITOR	240.00	100.
VC-16001 PAR TELEVISION CAPERA	293.00	249.
ACTION. Des Identition out.		
MOHN TOWER		0.04
AGE	REBLAN.	62.
250 10 FT TOMER BECTION	83.30	62.
25A6-3 TOP BECTION W/BUPPORT TUBE 2 1/4" DD	63,90	62,
2549-4 TOP SECTION # SLANING PLATE TOP SB-258 SHORT BASE TO HOLAT IN CONCRETE	23.95	
IIII-258 BHORT BINSE TO POUNT IN CONCRETE	49.50	
NAME AND RESIDENCE AND A CONCRETE	99.30	
SPC-250 CONCRETE BASE PLATE	83.90	
SPH-250 MINUED CONCRETE SHEE PLATE	83.30	4.
1/2:12'07 DAME BOLT FOR HINNED BOOK PLATE		4.
1/2/12/85 BVSE BOT'L LOS HIMBED BARE L'ULE	47,00	
PH-256 FLAT ROOF ROLET I'm 256 PERK ROOF ROLET	19.00	
SP-7% BOTOM POST	34.00	7.
on the accessory selly sector PLATES		13.
SA-250 SEY BRACKET WITH TORQUE ANYS	27,30	
UP-200 MLY MODERN, T	17,00	13.
HEL UNIVERSAL HOUSE SPACEST 8" TO SO"	23.93	20.
TO TO BURNING FOR PROBLEM BY TO SO	43. 43	3.
	67.00	58.
or 700 HOR PLATFORM	34.00	29.
EF-2545 ERECTION FIRTURE	193,00	
NOA BLY LINE INDIA ATCH	1 131 00	3.
M200 10 FT STEEL MAST 2 NECH CD	27, 99	
HOOM 10 FF STEEL MAST HEAVY MALL 7 IN DO	49, 30	41.
174 to following FOR BUY WIRE		0.
1116 COP 3/10 CABLE CLAPPS FOR BLY CABLE		0.
3/8 TO BME TURNSLICKLE EVE AND EVE		10.
378 18 ESZ TURNBUCKU, E 17E AND JAM		10.
3/16 EHS SUN WIRE 3/16" STEEL PER 100 #1		19,
206-50FT SO FT TOMER PROPAGE WITH HOLDER BRACKET	410.29	299.
258-5079/8 SO FT TOME? PACKAGE GLIVED	660.05	400.
TRY-30 3 FT STEEL TRIPOD		12.
TRI-60 3 PODT TRIPGO STEEL		12.
TRY 112 10 FORT FRIPGO STEEL		29.
BAB-258-2 BIDE APP BRACKET	39,99	
UNF -258 SIDE NOW BOYT FOR SMALL ART 12 MEEDED)		4,
BAC-253 5 FT CONCRETE BUY ANCHORS AND EQUALITIES	22.99	19.
a TOMESHS ANY LONG OF a THR PLOS SAVE 20%	0	0.
HSO SO FT TELESCOPING STEEL PAGE	32,95	
88584 3/8" 4 FOOT BHOUND ROD		4.
BR386 378" 6 FDDT GROUND ROD		0.

分SHURE

WHERE MICROPHONES	REDLAME.	0.01.0
MAND DURL IMPEADENCE DEWN MIC MYCRUL CETTERS	62,00	
	87.00	
1201 SmartC AMPLIFE DESK MIC		
HOME CONTRIBUED MINIMATE HAND MIC DOIL CORD	4a,00	42.90
HUNY SHORTHAVE		
	PERSONAL PROPERTY.	BALE.
ICF-2001 SEN COVE ROVE/DISITAL TUN/LED/SCANIPER	349. 93	299.50
CF-addon 3: BAND/DIBITAL BISPLAY/US N COVB RCVR	644,45	544,90
CF-TAGO 7 BMD COMPRICT BUTANTEN HIGH GURLITY REV	@ 137.93	140.9
CF-9M HIGH GLALITY AR BROADCAST RECEIVER W/FH	07.95	72.34
CT - 1750 AM/FM/MATHER/1V BOLDO PORTAGLE SEVE	79, 93	20.2
CRF-1 BONYS FINEST PORTAGES PLE SYNC COMMITTEE	1775.00	1395.3
TOP WHOSE AND PRIVEN LCD STRPLAY ACKSE ALL SANDS	144.42	179.5
BONY WALKMANE		
	REBUGAR	SALE
HALL PORT BIRDED CARRETTE MALIERT MET HEADRET	00, 45	97.5
MR-2 14 The WHILL OF SHOWS PLUS SO HE PLAYERCY	179,93	157.5
TES TID PORT STEREGILOT MET HORET RECORD & PLAT		
B-1000 HICHO CAMETTS STEAMED RECORD & PLAY HOSET	199.93	
	87.73	84.3

OPEN DAILY 9 - 6 SUNDAYS 12 - 5

TELEX

THE COMPLETE WAS AN ADDRESS OF THE PERSONS AS ASSESSED.	HE OLE AR
THE-COMP 200 DURL THEF BEEN MIC HEADERS HIVED IM	
	77.73
S-1 FOOT SWITCH I'M PROCORD HEADSETS	
46 S. HANDSHITCH TOP PROCEPRY HE ADSETS	
T 1017 6 200 (HPN) HEADS4 1	
INS. A SU 2000 CHIP HE ROSE !	
1010 Date PLAT HEADER? 5-20 Dieta.	29.70
1370 Dute Part HEADER ! 1-70 CHES	44. 93
in 7 Duty Nort and their Harrie T	49.00
	49,00
TO 2 LENTINGT PAGESTIC BRIVER HOST 3:20 DHR	

TEN-TEC

	PERAME	BALE
WHICHMALT DW ICUR BOBY CH SO 10 PETERS	444.00	377.3
PRICEY SEE/CH SO-10 HETEMS	349,00	479.3
DIRECTAL TAO-10 METERS (CVR	1,209,00	1079.3
MLTA BBB/CH 160-10 ICVA	869,00	749.3
227 AMTERNA TUNER		79.3
220 net fundin/ man majom		73.3
228 BLPPLV 10/230VAC FOR ARBUILV	127.12	129.9
299 DELUKE BUPPLY 110/230VAC FEB 1EVAN	199,00	180.5
HERCULES I MM LIMEAU SLS STATESMAPLY	1575.00	1279.9
PSA SPEECH PROCESSOR	139.99	130.5
214 BLECTRET HIC FOR 234		39.1
215P RIC FOR ICVRS		29.1
243 REPORT W/O POR CPON)	100.73	1.77.1
283 REPOTE VFD FOR DELT	107.77	104.5
209 500 MATT DUPBY LOAD		20.5
645 LE FRONTIC BURE PADDLE NEVER		80.5
APO SINGLE PRODUCT KEYER		39.5
208A ROTCH DIS FILTER FOR ARROHAUT		39.5
DPRIC/HERCIASS SPECIAL PACKAGE	3623.00	
229 2 KM ANTENNA TURKER MUTANE BELLINE MAKEN	249.00	

TE-464 CM PROCESSOR AND CROS KEYER DELIKE	119,98	100.9
TRIONYS IND		54.6
79-1000 18H1 TO 400H11 .09 PPR 7 31617 COUNTER	129,98	147.9
VAN GORDEN ENG		
	REGIA, NO	31.9
9-80 80 METER DIPOLE 130 FT 9-80 40/19 METER DIPOLE 40 FT		20.00
9-40 40/18 PETER DIPOLE 66 PT		27.9
D-20 20 METER DIPOLE 33 PT		24.9
D-19 19 PBTBR BIPGLE 22 FT		22.9
D-10 10 METER SIPOLE 16 FT ED-80 GS METER TRAP DIPOLS 90 FT		15.9
PD-8010 86 THREE TRAP DIPOLE 45 PT		33.9
PD-6010 60 THREE TO HETERS FOLDED DIPOLE 66 FT		37.9
PD-8040 S0/40/18 PETER FOLSED DIPOLE 130 FT		39.50
PD-4020 40/20/15 RETERS FOLDED DIPOLE 130 FT		33.3
NI-0 BUTTH HI-0 BUTTH AT AN AUTHOR AT ALL AND ALL AND A ALL AND A STATE AND A		12.30
DF-1 BEWES CON DIMAN FOUR 1=> 12 SECCOMBS		19.5
INDIA.81088 6"11" END OR COIL FORMS PAIRS		4.3
CENTER INDIANTORS TO SO-239 KLPOR SIPOLES ETC		0.9
PORCELAIN DOS BONE INSLATORS PAIR		1.3
Charleston and arms commentations cutta		0.13
VIBROPLEX		
V1840-CEX	45 But. 48	00x E
TAMBLE DELUTE CHROME PLATED TAMBLE DURL PADOLE	45 50	27.30
LAMBLE BING LAMBLE BEARDONE DUR. PAGE 4	54, 95	97.5
IAMBIC ETAD IAMBIC STANDARD DUAL PADDLE VISMO-KEYER DELVAS CHANNE PLATED PADDLE VISMO-KEYER STANDARD SINGLE PADDLE PHESSYSTATION SUPER DELVAS	45, 93	29.34
VIRRO-METER STANDARD STAND & PACOL S	30.95	
PWESENTATION SUPER DELUSE	\$6.95	07.30
OP 18 1884 DELLIKE KEY	09.93	62.50
ORIGINAL STANDARD KEY	34.93	92.9
LIBHTING BUD DELUTE	84.92	62.5
LIBHTING BUB STANDARD KET	34.93	22.3
CHAMPION BUTTOMFIC HEV	56. 93 63. 93	54.8
VIC-20 COMPUTERS		
VIC-20 COMPUTERS	REGULAR.	BALE
VIE-20 HOME COMPLITER 44 WHAPHICE/COLOR BASIC		294.3
VIC-1530 DATABETYE TPE RECORDEN FOR VIC 30		75.5
AIC-1212 AIC BROMATE AMINISM BO COF 20 ChB		193.30
VIC-1330 DATABETTS THE RECONDER FOR VIC-20 VIC-1313 VIC BREFRIC PRINTER BD CDL SO CPB VIC-1310 DATABETS EXPANDER CARTRIDGE VIC-1310 DATABETS EXPANDER CARTRIDGE		39.34
WILLIAM OF PERSON ASSESSED LANGUAGE CONTROL OF THE PERSON		
VICTORIA REFERENCE LATERIAGE VICTORIA RESTRICTORIA DEL CARTERIAGE		49,50
		-0,9
VO COMM PRODUCTS	SERA SE	94.5
29 MINI-DAR 2 PETER MINI DAR ANTERNA DIC	14.93	31.3
2 MTR MINI DUR. 2 METER MINI-DUR ANTENNA SALA THAN	Q 90m 8	12.
20029 2 WIR POMER BOOKTER 2 TO 29 WATTE	04.12	79.9
20000 2 HTR POMER BOORTER 2 TO 50 MATTS	124,99	112.50
POMER POCKET CONVENTS 10-261 TO 25 WATT HORILE	229,93	103.3
THE WHITE COLLAMPIES AND THE PROPERTY OF THE THE THREE THE THE THREE THE THREE	12.90	7.9
UNADILLA/REYCO		
***************************************	PERMAN	Bels.
WIRL BALUE 1-1 29W 3-60 PHZ BRLUE		
WZAL BRLUN 4 5 AS ABOVE FOR FOLDED DIPOLES		12
W26L BALUR 4: MS ANVE FOR FOLDED DIPOLES W26L BELLER 4: MS ANVE FOR FOLDED DIPOLES W26LV4QV6 ANT 8 BAND ANTENNA +[1] FEET LEAST	Pi	54

-111 - -111 - -111 -

WZAUWZVS * 5 BANO
10/30 METER ANTENNA KIT
by UMAOLIL ARTEVO
GIVES YOU OPERATION ON
10 16 > 20 < 40 SO METER
10 25 GAPO AS OMETER
10 25 GAPO AS OMETERS
10

FOTTA BE

ELECTRONICS

61 Lowell Rd. Hudson, N.H.



YAKED ELECTRONICS	PILOLE API	MALE
FT 9020H 160-10 RETER ICVP W/REPERRY AND ELVER	1945.00	1249.90
FT TOZON 360-10 META ICVP S/MERICHY AND ELVER FV-901DM SYNN WED FC-902 ANTENNA TUMER BY-901P BYEASER PHOSE PAICH BY-901P BYEASER PHOSE PAICH	199,00	186,50
SP-TOIP SPEAKER PHONE PATCH		76.50
FT9-901 NEWOTE SPLANER FT9-901R TRANSVERTER M/ZRIA NODLE	389.00	33 50
APTR POBLE PODLE FOR FTV 9018 FOCH POBLE MODULE FOR FTV 9018	.95.00 315.00 730.00	116.90
FOCH MODULE MODULE FOR FTV 9018	.95.00	131-50
TO-TO IP MONITOR BODY & PANADAPTER TR-TO: CW RTTV READER IVIDED MONITOR EITHAL TV TOL ACCIL REVENDAD	730.00	
THE POL ACCULATED TO THE VENT AND THE VENT	175,00	
FT-107H 180/10 HTH/BLD ST/DIGITAL/MEMORY/AC BC	145,00	133,30
FP-107 1NTLFMML BC SLPPL + FCP +1-107	139,00	131,50
FC-107 ANTERNA TURER	190,00	140,90
PV 901 AC_[1] #FFBCHD PD	130.00	65.50
P-107 PRIMER PHONE PATCH BP-107 ENDMAN, SPEAKER PATCH FTV-107 TRANSMIRTER #/2 FTA PODULE FT-101/D 100/IC WIN 1500 DIBLIA, APP MARK FT-101/D 100/IC WIN 1500 DIBLIA, APP MARK		
FTW 1078 TRANSVERTER #/2 RTA PODULE	784.00	230.50 799.30
FV 1012 EFTERMIN, VFD	175.00	162.50
BE-10110 DC COMMENTER		a0.50
BC-1017 DC COMMENTER AM 1012 AN UNIT FOR FIGURE FM-1012 FM UNIT FOR FIGURE FT-707 BO-10 RTH COMMACT ICVM FOR ROBILE/MME.		
FT-70F BO-10 RTR COPPACT ICVR FOR RODILE/BASE	810.00 279.10 182.00	677.30
FW-POTER REPERT/SCAN UFO	107.00	243,30 152,80
FE-FOT ARTERNA TURER		139,30
NWO 2 HODILE BRACKET		20.89 45.89
IFB, WICH JOS HE CO FILTER FOR HE STOR		90.30
IFB. TH AN FILTEN FOR HE RISS		45.30
PN-POTEN RESIDENT ACAD VE 19-707 OF CHOMEP SUPPLY 4C-107 ARTSHAR TURIN FREE PROCESSO NE FLITTE FOR HE RIGHT FREE ACAD HE FLITTE FOR HE RIGHT FREE ACAD HE RIGHT FOR HE RIGHT FREE ACAD HE RIGHT FOR HE RIGHT FREE ACAD FLITTE FREE FLITTE FOR HE RIGHT FREE ACAD FLITTE FREE FLITTE FREE FREE FREE FREE FREE FREE FREE F		49.80
		79,90
TS-2000 2000M SMR MATTHETER GOOD TO ACRES	1.00 40	V5,50
YE 200 2000 SMP: WATTINGTER BUIDS TO 15099/ TE-2000 2000M SMM MATTHETER BUIDS TO AUS6/J YE-180/J DURSY: LOND MATTHETER YE-1000L LUBBING DATA PROCESSION	133.43	1371.80
		22,90
FMS 7700 DISITIES STON VLJ TO SORNJ REVR RU 7700 HEHERY UNIT	144,45	141.90
FRT-7700 ANTERNA TUBER		59.00
FF B VLF LOW PARK FILTER		8-59
80-7700 BC ADMPTER (11 PRV-7700 118-150 MHZ CONVERTER	144.00	140,55
YE-74 HAND MIC FILE(ID		17,30
DE-TROO DE ADMETIE 11 COMPETE AND COMPETE		12.30
79 36 SCAN RIC 107/707		20.96
VR-Sa MAND MIC 167/707		241, 90
VM-37 HARD RIC 107/707		39,
PT-ONE ALL BANG ICUR CPU BEN DVB REVR REIER ETC	2048.00	FAGU, NO
IFE, 9KC BOOM? 6 POLE FILTER FOR FT CHE		49.50
IPE. WA & FAIL E POLE AN FILTER FOR FT-ONE		49. 91
AFID. PAG BOS HE & POLE SHO IF FILTER FOR FT-CHE		14.00
HY ONE CLRYIS BOAR KEYER LINET FOR FT-ONE		40,50
DC-CABLE BC CABLE FOR FF-CHE		14,50
RAM LIET INTONY BACK-LOP BOARD FOR FF-ONE WW-ORE CLIRTTE BOAK KEVER LIET FOR FF-ONE DC-CARLE BC CARLE FOR FF-ONE FW-101DM INTON SCANNING PRIPORTY VFO FOR FF-101ZP FF-100 NF BOLIO SF-1E 178, CONTAGLIES ICVN	P42'	14,50 310.90 189.80
VAKEU VIE /UHF	MERIA AR	94.1
#1-2000 2 WIR SYNN MALFIE LCD REMORTES TTP SCAN	390.05	319,80
#1-200R 2 WTR STWO MALFIE LCD REMORTES TTP SCAR FRM-2 BATT PACK OF #1-240A FR-240 SPEAKER MIC		29.90
M-300 BERNER MIC		59.90
DE 7 SAIS CHARGER NC-D NAPTO SAIS CHARGER PA-3 ROBILE ADAPTER CHARGER		99,50
		39.50
#T-2908 ALL MODE 2 MATT 28TR PORT/MOBILE IEVR	399,00	159.90
81-200 RL MODE 2 WATT 2NTR PORL/MOBILE (EVR NC-118 WALL DWARREN LDC-MO CARRY CARE alto NICAO E CELLE		4,50 38.50 5.50
AIED NIEAD E CELLE		5,30
FT-TZODON 28h 2HTR FH HOBILS SCAN RERORY	429,00	275.50 465.50
	529,30 479,00	422,50
FT-47784 2 NO FM 6484 WENDEY BEARINGS		
#TF-920040 280 29TH FM MOBILS SCAN MEMORY FF-4800 2 HTM EVEN MALTI-MODE (CVM FF-)27MA 220 FM SVMH MEMORY BEAMSIME FT-127 12 CHAMMEL 720 FM (CVM	200.	744,50
	200.	450.50
PT 127 12 CHANNES, 320 FM (CVM) PT 1800	200, 5, , 10 783, 00	#58,50 841,50 244,50
PT:127 12 CHRREEL 320 PR *CVR PT:800 BYNN RAL PLODE A TR *EVR PT:700F 430-440 RHZ S*RH RAL E *ROS PT-720RU 440 430 FR BYNG (CVR MEMOR SCANNINS PP-80 MRYCHING SUPPLY 480-2807/80	200.	*58,50 841,50 249,50 93,50
PT:127 12 CHRREEL 320 PR *CVR PT:800 BYNN RAL PLODE A TR *EVR PT:700F 430-440 RHZ S*RH RAL E *ROS PT-720RU 440 430 FR BYNG (CVR MEMOR SCANNINS PP-80 MRYCHING SUPPLY 480-2807/80	200, 5, , 10 783, 00	*58,50 841,50 244,50 93,50 144,50
PT:127 12 CHRREEL 320 PR *CVR PT:800 BYNN RAL PLODE A TR *EVR PT:700F 430-440 RHZ S*RH RAL E *ROS PT-720RU 440 430 FR BYNG (CVR MEMOR SCANNINS PP-80 MRYCHING SUPPLY 480-2807/80	200, 5, , 10 783, 00	958,50 91,50 99,50 199,50 21,50 135,50
PT:127 12 CHRREEL 320 PR *CVR PT:800 BYNN RAL PLODE A TR *EVR PT:700F 430-440 RHZ S*RH RAL E *ROS PT-720RU 440 430 FR BYNG (CVR MEMOR SCANNINS PP-80 MRYCHING SUPPLY 480-2807/80	200, 5, , 10 783, 00	*58, 50 641, 50 249, 50 49, 50 149, 50 21, 50 135, 50 26, 50
PT:127 12 CHRREEL 320 PR *CVR PT:800 BYNN RAL PLODE A TR *EVR PT:700F 430-440 RHZ S*RH RAL E *ROS PT-720RU 440 430 FR BYNG (CVR MEMOR SCANNINS PP-80 MRYCHING SUPPLY 480-2807/80	200, 5, 20 785,00 444,00	938,30 891,30 299,30 199,30 21,30 135,50 26,50
PT:127 12 CHRREEL 320 PR *CVR PT:800 BYNN RAL PLODE A TR *EVR PT:700F 430-440 RHZ S*RH RAL E *ROS PT-720RU 440 430 FR BYNG (CVR MEMOR SCANNINS PP-80 MRYCHING SUPPLY 480-2807/80	200, 5, , 10 783, 00	938,30 891,30 299,30 199,30 21,30 135,50 26,50
PT 13 Controlled TO FI COUNTY TT TODE SECTION THE STREET HEALTH THE TODE TT TODE SECTION THE STREET HEALTH THE TODE TT TODE SECTION THE STREET HEALTH THE TODE TT TODE SECTION THE SECTION THE STREET HEALTH THE TODE TODE STREET HEALTH THE SECTION T	200, 5, 20 785,00 444,00	938,30 891,30 299,30 199,30 21,30 135,50 26,50
PT 13 Controlled TO FI COUNTY TT TODE SECTION THE STREET HEALTH THE TODE TT TODE SECTION THE STREET HEALTH THE TODE TT TODE SECTION THE STREET HEALTH THE TODE TT TODE SECTION THE SECTION THE STREET HEALTH THE TODE TODE STREET HEALTH THE SECTION T	200, 5, 20 785,00 444,00	#58,50 #1,50 19,50 19,50 135,50 135,50 21,50 208,50 227,50 #5,50 #5,50 #5,50
1	200, 5, 30 785,08 844,00 229,00 282,00	638, 30 841, 30 949, 30 149, 30 121, 30 133, 30 84, 50 208, 90 227, 50 8, 90 30, 90 40, 80
PT:127 12 CHRREEL 320 PR *CVR PT:800 BYNN RAL PLODE A TR *EVR PT:700F 430-440 RHZ S*RH RAL E *ROS PT-720RU 440 430 PR BYNE (CVR MEMOR SCANNINS PP-80 MRYCHING SUPPLY 480-2807/80	200, 5, 30 785,08 844,00 229,00 282,00	+58,50 891,50 799,50 199,50 135,50 135,50 208,50 208,50 80,50 8

MMI 20 PENCIL THIN SLDER IRON 700 DEG 12 MATT	10.40	14.5
MAG CORT OLIPLE INDEX TIPE FOR ADDITION OF	27.47	23.1
MTCPN TIPP CONTROLLED BIG TIPS ACCURAGE DEBS	70.20	80.
MP-157 MINIATURE CONTROL USD BEATICH ACC-800 DBS	20 55	63.
\$200 KIT INCLUS BLOWT IPS/BOLDER BRUNGH/TOOL/SLOS		E9.
and all there are a resident and a resident	0.1.3	9 - 1
HORLITE TOOLS		
THE PERSON NAMED IN COLUMN NAM	RESIL OF	86.1
	ALCOHOL: NO.	
SOCS Esten THIN LONG MEEDLE MODE CUBMID SHIP		117
FFCS VERY FIRE MEDIE HOSE CUSMICS UNIP		9.1
FACE MIDWET SIDRE-FLUSH CUTTER CUSHION SINCE		11.
POCO NERS FLUOR CUTTING DIAGONAL CUBNICE DOSP		0.1
PPRH 23PC KIT CUTTERS PLIERS SCREW/RUTORIVERS		23.
PYSPM AS ASOVE WITH STRIPPERS AND SCRUEN IRON		94.
SPI 33 SCHEMONIVER SET 2 PHILLIPS 4 SLOTTED		14.
TRI-11 12 PC 417 PLISSE CUTTERS ORIVERS CARE		41.
THE COMMISSION WITH JOINT PLEASE ST		4.
LOSCE WISE CUTTER STRIPPER ALL STORE DELVIS		
		h.
150 LEATHER FOOL HOLSTER		17.
TO POORT BREIFCAGE TOOL FIT 10 TOOLS 27 DRIVERS		
TC-1508T RB ABV 24 TOOL 24 DRIVERS BOLDER EIPT		241.

WELLER

MODEL	DESCRIPTION	QTY	UNIT PRICE	PRICE
NAME (SEI	ND \$1 FOR OUR ENLAR	1	S)	3.50
		LES TAX IN NH	-	
CITY	STATE	ZIP	TOTAL	
CARD NR	MASTI	RCARD		VISA

SIGNATURE



61 LOWELL RD., HUDSON, N.H. 03051 TEL: (603) 883-5005

(PRICES SUBJECT TO CHANGE WITHOUT NOTICE)

* AZDEN **NEW!** AZDEN * **AZDEN** * AZDEN

REVOLUTIONIZES THE STATE OF THE ART

AWE AND AZDEN. INTRODUCE THE BRILLIANT NEW PCS-2800

MICROCOMPUTER CONTROLLED

SUPERIOR COMMERCIAL GRADE

FM TRANSCEIVER





COMPARE THESE FEATURES WITH ANY UNIT AT ANY PRICE

- FREQUENCY RANGE: Receive and transmit: 28,000 to 29,995
- MHz, 10KHz steps with built-in 100 KHz repeater offset,
 ALL SOLID STATE-CMOS PL DIGITAL SYNTHESIZED,
 SIZE: UNBELIEVABLE! ONLY 8 3/4" x 2 3/8" x 9 3/4".COMPARE!
 MICROCOMPUTER CONTROLLED: All scanning and frequency-
- control functions are performed by microcomputer.

 DETACHABLE HEAD: The control head may be separated from the radio for use in limited spaces and for security purposes.
- SIX-CHANNEL MEMORY: Each memory is re-programmable.
- Memory is retained even when the unit is turned off.

 MEMORY SCAN: The six channels may be scanned in either the "busy" or "vacant" modes for quick, easy location of an occupied or unoccupied frequency. AUTO RESUME. COMPARE!

 FULL-BAND SCAN: All channels may be scanned in either "busy"
- or "vacant" mode. This is especially useful for locating repeater frequencies in an unfamiliar area. AUTO RESUME. COMPARE! INSTANT MEMORY-1 RECALL: By pressing a button on the
- microphone or front panel, memory channel 1 may be recalled for immediate use
- MIC-CONTROLLED VOLUME AND SQUELCH: Volume and squelch can be adjusted from the microphone for convenience in mobile operation.
- DIRECT FREQUENCY READOUT: LED display shows operating frequency, NOT channel number. COMPARE! TEN (10) WATTS OUTPUT: Also 1 watt low power for shorter

- distance communications. LED readout displays power selection
- when transmitting.

 DIGITAL S/RF METER: LEDs indicate signal strength and power output. No more mechanical meter movements to fall apart!

 LARGE ½-INCH LED DISPLAY: Easy-to-read frequency display
- minimizes "eyes-off-the-road" time.
 PUSHBUTTON FREQUENCY CONTROL FROM MIC OR FRONT PANEL: Any frequency may be selected by pressing a microphone or front-panel switch.
- SUPERIOR RECEIVER SENSITIVITY: 0.28 uV for 20-dB quieting. The squeich sensitivity is superb, requiring less than 0.1 uV to open. The receiver audio circuits are designed and built to exacting specifications, resulting in unsurpassed received-signal intelligibility.
- TRUE FM, NOT PHASE MODULATION: Transmitted audio quality TRUE FM, NOT PHASE MODULATION: Transmitted acono quanty is optimized by the same high standard of design and construction as is found in the receiver. The microphone amplifier and compression circuits offer intelligibility second to none.

 OTHER FEATURES: Dynamic Microphone, built in speaker, mobile mounting bracket, external remote speaker jack (head and another much more All cords plugs fixes microphone.
- radio) and much, much more. All cords, plugs, fuses, microphone
- hanger, etc. Included. Weight 8 lbs.

 ACCESSORIES: 15' REMOTE CABLE....\$29.95. FMPS-4R A/C
 POWER SUPPLY....\$39.95. TOUCHTONE MIC. KIT....\$39.95. EXTERNAL SPEAKER....\$18.00.

ORDER NOW TOLL FREE

8817 S.W. 129th Terrace, Miami, Florida 33176 Telephone (305) 233-3631 ● Telex: 80-3356

U.S. DISTRIBUTOR DEALER **INQUIRIES INVITED**

CREDIT CARD HOLDERS MAY USE OUR TOLL FREE ORDERING NUMBER.

GOTHAM ANTENNAS

(305) 294-2033

VISA



\$59.95 SL-8010 80.40.20 SL-160 60 \$36.95 80 63 40 15 33 \$34.95 St -40 FULL SIZE PARALLEL DIPOLES

FPD-8010 80.40.20 130 C49 95 FPD-4010 40,20,15.10 63 \$44.95

NEW! PORTABLE VERTICAL! IDEAL FOR APARTMENTS, CAMPING TRAILERS!

Folds to 5' Package No Radials. Required Fully Assembled Full Legal Limit 11 VSWF BANDS 80-10 HGHT 13 PRICE

PROVEN DESIGN GOTHAM ALL BAND **VERTICALS**

160,80,40,20, 23 15,10,6 80,40,20 23 V 160 \$39.95 V-80 15.10.E 40.20.15.10.6 23 \$35.95

FAMOUS GOTHAM QUADS 2 Elements — 3 Bands Complete \$119.95 **CHAMPIONSHIP GOTHAM BEAMS**

Full Size Complete from \$79.95 DEALER INQUIRIES INVITED

CALL OR SEND LARGE SASE FOR CATA CALL OR SEND LANGE SASE FOR C LOG. Shipping. Dipoles & Verticals \$2.50 USA:\$7.00 Canada: \$5.00 FPO. APO Beams & Quads Shipped UPS or Freight Collect. Fla. add 4% Sales Tax

1415 First St. • Key West, FL 33040



808 N. Main . Evansville, IN 47711

TEN-TEC Solid State at Afforda	ble Prices
546 Omni-C Xcvr	\$975
580 Delta	679
525 Argosy	439
AEA Morsematic MM-2 Keyer	125
AEA MBA Reader	269
AEA Isopole 144 MHz	35
ALLIANCE HD73	99
ASTRON RS12A	69
AZDEN PCS-3000/300	289
BENCHER BY-1	36
BUTTERNUT HF6V Vertical	99
CUBIC Astro 103	1150
DAIWA CNA2002 2.5 KW Auto	
HALCT2100	695
HY-GAIN TH7 DX	695
HY-GAIN HAM IV Rotator	169
ICOM 720A/PS15	1275
ICOM 251A	585
ICOM 2AT	235
KLM KT34XA	465
KLM KT34A	315
KANTRONICS Interface	169
MFJ 496 Keyboard	289
MIRAGE B1016	239
SANTEC 144/µP 2m Hand-Hele	d 295

812-422-0231 MON-FRI 9AM-6PM . SAT 9AM-3PM Write for our new and used equipment list

INTRODUCING >

MDS - AMATEUR - ETV **32 ELEMENT YAGI ANTENNA**



• 381/2" LENGTH 23 dB AVERAGE GAIN

 DIE CAST WATERPROOF HOUSING FOR ELECTRONIC CIRCUITRY

COMMERCIAL GRADE

INCLUDES MOUNTING HARDWARE

MODEL NO MAE-1

\$19.95

ACCESSORIES

SIMPLE SIMON VIDEO STABILIZER



Model **VS-125**

Simple Simon Video Stabilizer, Model VS-125. eliminates the vertical roll and jitter from "copy guard" video tapes when playing through large screen projectors or on another VTR. Simple to use, just adjust the lock control for a stable picture. Once the control is set, the tape will play all the way through without further adjustments. Includes 12V power supply.

VS-125 Video Stabilizer wired \$54.95

SIMPLE SIMON VIDEO SWITCHING BOX



The **Affordable** Video **Control Center!**

Excellent in isolation and no loss routing system. Simple Simons VSB-300 Video Switching Box enables you to bring a variety of video components together for easy viewing/dubbing. Also you gain the ability to record one channel while viewing another. Unit includes two F-type quick connector ended cables

VSB-300 Video Switching Box wired . . . \$19.95

SIMPLE SIMON ELECTRONIC KITS, Inc.

7 + 11 SWD PARTS KITS

MITSUMI VARACTOR **UHF TUNER**

Model UES-A56F \$34.95

Freq. Range UHF470 - 889MHz Antenna Innut 75 ohms Channels 14-83 Output Channel 3



U	Millietz 14	- 03 Output Chainer 3	
KIT ND	PART	DESCRIPTION	PRICE
1	VT1-SW	Varactor UHF Tuner, Model UES-A56F	\$34.95
2	CB1-SW	Printed Circuit Board, Pre-Drilled	18.95
3	TP7-SW	P.C.B. Potentiometers, 1-20K, 1-1K, and	
		5-10K ohms, 7-pieces	5.95
4	FR35-SW	Resistor Kit, % Watt, 5% Carbon Film, 32-pieces	4.95
5	PT1-SW	Power Transformer, PRI-117VAC, SEC-24VAC.	
		250ma	6.95
6	PP2-SW	Panel Mount Potentiometers and Knobs, 1-1KBT	
		and 1-5KAT w Switch	5.95
7	SS14-SW	IC's 7-pcs. Diodes 4-pcs, Regulators 2-pcs	
		Heat Sink 1-piece	29.95
8	CE9-SW	Electrolytic Capacitor Kit, 9-pieces	. 5.95
9	CC33-SW	Ceramic Disk Capacitor Kit, 50 W V., 33-pieces	7.95
10	CT-SW	Varible Ceramic Timmer Capacitor Kit,	
		5-65pfd, 6-pieces	5.95
11	L4-SW	Coil Kit. 18mhs 2-pieces. 22µhs 1-piece (prewou inductors) and 1 T37-12 Fernte Torroid	nd
		Core with 3 ft of #26 wire	5.00
12	ICS-SW	I.C. Sockets, Tin inlay, 8-pin 5-pieces	
		and 14-pin 2-pieces	1.95
13	SR-SW	Speaker, 4x6" Oval and Prepunched	
		Wood Enclosure	14.95
14	MISC-SW	Misc Parts Kit Includes Hardware, (6 32, 8/32 Nuts, & Bolts), Hookup Wire, Ant Terms, DPDT	
		Ant Switch Fuse, Fuseholder, etc	9.95
WI	en Orderin	ng All Items, (1 thru 14), Total Price	139.95

UHF ANTENNAS and ACCESSORIES



ZYZZX VHF-UHF WIDEBAND ANTENNA AMPLIFIER

MODEL ALL-1 50 MHz — 900 MHz 12 dB GAIN ± D.5dB

A Revolutionary New One Stage HYBRID **IC Broadband Amplifier**

serves many purposes and is available in Kit or Assembled form Ideal for outdoor or indoor use. Input-output impedance is 75 ohms. Amplifier includes separate co-ax feed power supply. Easily assembled in 25 minutes. No coils, capacitors

This unit is not available anywhere else in the world. One unit

ALL-1	Complete Kit with power supply	\$24.95
ALL-1	Wired and Tested with power supply	\$34.95

Our New STVA 14.5 dB GAIN, 14 ELEMENT CORNER REFLECTOR



RG-59/U	75 ohm Low Loss Coax Cable
F-59	Coaxial Connectors, ea
MT-1	Special UHF 75-300 ohm Matching Transformer, ea 1.45
ALL-1	HYBRID IC Wideband VHF-UHF-FM Antenna Amplifier Kit 24.95
ALL-1	HYBRID IC Wideband VHF-UHF-FM Ant, Amp. Assembled 34.95

Available by Mail Order Only - Send Check or Money Order To:

SIMPLE SIMON ELECTRONIC KITS, Inc. Minimum Order: \$16.95. Add 10% Shipping

3871 S. Valley View, Suite 12 Las Vegas, Nevada 89103

Tel: (702) 322-5273

11850 S. Hawthome, Blvd. Hawthome, Calif. 90250 Tel: (213) 675-3347

and Handling on orders under \$40.00. For orders over \$40.00, add 5%. Minimum Shipping and Handling \$2.00. Catalog \$1.00. VISA and Mastercard Acceptable

Zepp and Sons

- an end-fed, 1/2-wave antenna

Stan Gibilisco W1GV/4 PO Box 561652 Miami FL 33156

You probably have some idea of what a Zepp antenna is. It's endfed with open-wire line and has to be tuned using a transmatch, right? Well, Zepp is a nickname applicable to many kinds of

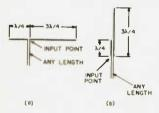


Fig. 1. At (a), a full-wave current-fed antenna. The apex angle is 180 degrees. If this antenna is folded over on itself (b), we have the classical Zepp antenna. To be a true Zepp, it should be fed directly at the input point.

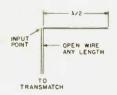


Fig. 2. The version of the Zepp most commonly used among hams. It operates at the fundamental and all harmonics.

antennas. Generally, any end-fed, half-wave antenna is a variation of the Zepp.

How did they ever come up with a name like Zepp? How does the Zepp antenna work? Can you use a Zepp, or variation, to advantage at your station?

The True Zepp

The Zepp originated from the demand for an end-fed antenna that did not require a substantial ground to work against. At first thought, this might seem like an unrealistic idea. But it can be done.

Fig. 1 shows the evolution

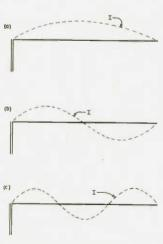


Fig. 3. Harmonic operation of the half-wave Zepp. At (a), operation on the fundamental (1/2-wave); at (b), second-harmonic operation (full-wave); at (c), third-harmonic operation (3/2-wave).

of the Zepp, so named because it was first used as an antenna dangled from a zeppelin! A full-wave antenna has a low resistive impedance when fed at a current maximum (a). Current feed of a full-wave antenna mandates that one side be 1/4 wavelength and the other side be 3/4 wavelength. The apex angle at (a) is 180 degrees, but smaller angles will work. The antenna will work even if the apex angle is zero degrees (b). When the apex angle is zero degrees. we in fact have a half-wave piece of wire fed at the end by a quarter-wave section of parallel-wire line.

At the input point of the transmission line in Fig. 1(b), the impedance is a pure resistance of a very low value. The quarter-wave piece of line, formed from the folding over of the original full-wave antenna, acts like an impedance transformer, bringing a high impedance down to a low one.

How the Zepp Works

The radiating part of the Zepp is, of course, the half-wave part extending past the parallel-wire line. One end of the line is just left hanging. How can this work?

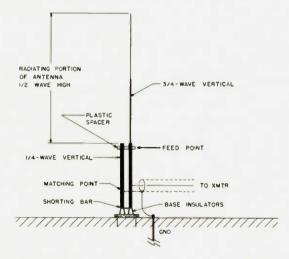


Fig. 4. The J-pole. The bottom end is shorted and the matching point adjusted for minimum swr at resonance. The height of the matching section in feet is 2.80/f, where f is given in MHz. The overall height of the structure is 700/f. This is a monoband antenna.

The voltage at the end of the half-wave radiator is applied across a theoretically infinite impedance, which causes rf current to flow along the wire. It's kind of like shaking the end of a loose clothesline to make waves up and down the rope; although we never actually pull on the rope, the waves nevertheless occur along its length.

In theory, the Zepp is a balanced antenna because the impedance is infinite both at the free end of the line and at the terminated end. In practice, however, there is no such thing as an infinite impedance. The impedance at the free end of the line is extremely high, that at the terminated end is very high. They're a little different, and this unbalances the currents in the feedline. Consequently, the line radiates to some extent. This radiation can be minimized by ensuring that the impedance at the feedpoint is a pure resistance and is as high as practicable. This requires that the radiating part of the Zepp be exactly a half wavelength long,1 and also that the antenna be placed as much in the clear as possible, to maximize the impedance at the ends of the radiating length of wire.2

Yet, even if we dangle this contraption from a zeppelin at 40,000 feet, it won't be perfectly balanced. The feedline will invariably radiate a little energy. A properly operating Zepp is not too bad about this-it's almost as good as a center-fed antenna.

The Usual Zepp

Most hams who use a Zepp have an installation something like that shown in Fig. 2. With this kind of system, a transmatch is necessary since we don't know what the impedance will be like at the station. This kind of Zepp will work at the fundamental frequency (the band where it's 1/2 wavelength) and all harmonic frequencies. At any harmonic, the Zepp has a current node at the feedpoint. Harmonic operation of the Zepp is shown in Fig. 3.

The Zepp is somewhat temperamental about departures from its resonant frequency. Even a tiny change in frequency will move the current node away from the feedpoint-either out onto the radiating part of the antenna (frequency

too high) or down into the transmission line (frequency too low). But the node at the loose end of the line cannot move. The result: line radiation! The Zepp is a narrowband antenna.

What if you have no transmatch and do not exactly feel like running out to your local ham shop and plunking down a hundred dollars or so to buy one of those fancy things they're selling nowadays? Can you still use a Zepp? Definitely. Fig. 4 shows one way to get a good match to 52- or 75-Ohm coaxial cable. Fig. 5 illustrates a second method. When the correct matching point is found, the swr is 1 at resonance.

Vertical Sans Radials

Of course, we can orient a Zepp in any direction we want. Figs. 4 and 5 show two vertical Zepp antennas. The antenna in Fig. 4 is often called a J-pole and is fairly common at VHF. But it is practical down to about 20 meters, and if you're ambitious, you might want to try building one for 40. In Fig. 5 is a method of feeding a half-wave radiator. This is definitely practical down to 40 meters. Both of these schemes constitute Zepp feed. Both of these antennas are monobanders, though, because of the matching technique used.

These antennas do not need any radial system. In both instances, the base impedance is very high and thus ground loss is kept to a minimum. Adding radials to the antenna in Fig. 5 will improve its performance, because of the gain resulting from the image signal. (This will provide the equivalent of a 2-element collinear.)

Other Zepps

A half-wave sloper may be fed at the end instead of in the center. The performance of the antenna will be the same in either case. This is shown in Fig. 6(a).

Zepp feed, because of its convenience, allows an exotic method of getting the antenna up in the air. This is shown in Fig. 6(b). The feedline should be TV-type twinlead, in order to minimize the weight, and the kite may have to be pretty big. But this idea has been used successfully on 160-meter endeavors when the wind is strong enough! One word of caution: Make sure the system is not flown

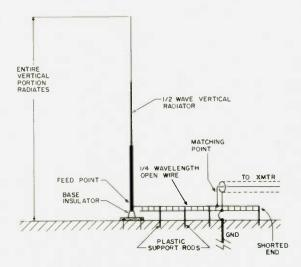


Fig. 5. Zepp feed for a half-wave vertical. The length of the open-wire matching section in feet is 275/f. (Don't use TV twinlead!) Adjustment of the matching point is required; a good starting point is 1/6 of the way from the shorted end to the antenna end of the matching section for this antenna and for the I-pole.

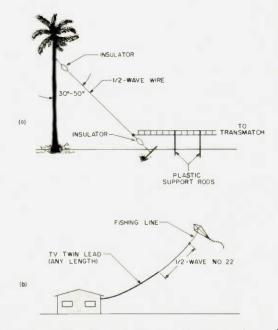


Fig. 6. At (a), end feed for a half-wave sloper. At (b), well, end feed for a half-wave sloper! These antennas will work at the fundamental and all harmonics.

PLESSEY- AVANTEK

PLESSEY INTEGRATED CIRCUITS

SL1610 RF Amplifier
SL1611 RF Amplifier
SL1612 AF Amplifier
SL1612 AF Amplifier
SL1613 Limiting Amp
SL1621 AGC Gen
4.08 SL1624 AV SL1624 Multimode Det
SL1621 AGC Gen
4.08 SL1625 AM Det/AGC Amp
4.07 SL1630 Xtal Marint Ckt 5.45
SL1621 AGC Gen
4.07 SL1630 AF Amp
4.07 SL6650 FM Rcvr W/Amp 4.41
SL1622 AF AmpVOG
3.72 SL1631 AF Amp
4.07 SL6650 FM Rcvr W/Amp 4.41

AVANTEK GPD SERIES AMPLIFIERS

(GPD 401.402,403) \$25.00 EA.

12 14 dB Gain 5 500 MHZ. CIRCUIT BOARDS FOR GPD 400 SERIES AMPS 52.00 ea.


AMATEUR MICROWAVE DOWNCONVERTER

COMPLETE ASSEMBLED READY TO INSTALL NOT A KIT

SPECIAL \$179.95

INCLUDING SHIPPING (U.P.S.)

VISA AND MASTERCARD ACCEPTED



50+ dB SYSTEM GAIN TUNES 2.1 Chz. to 2.4 Ghz. PREANPLIFIER 20- dB GAIN 02.5 dB NF OUTPUT TUNES TV CHANNELS 2 TO 6

OUTPUT IMPEDANCE 75 OR 300 OHMS FULL YEAR WARRANTY YOUR MONEY REFUNDED

CALL (804) 489-2156 ELECTRONIC HOBBY INNOVATIONS

7510 GRANBY STREET SUITE 207 NORFOLK, VIRGINIA 23505

above utility lines. Also, some guy back in the 1700s already proved that thunderstorms contain electrical energy. There is no need for you to prove it again.

Conclusion

The Zepp is versatile because end feed is physically convenient. This results in some line radiation, but if the antenna is located wisely and cut to the proper length, this problem is not serious.

The Zepp may be operated at any harmonic, although the bandwidth tends to be narrow. As a rule, consider the useful bandwidth of a Zepp to be 50 kHz either side of resonance, whether it is operated on the fundamental or a harmonic. Example: A Zepp that is a half wavelength at 7050 kHz may be used between about 7000 and 7100, 14050 and 14150, 21100 and 21200, and 28150 and 28250 kHz. (Outside these ranges, the antenna will work, but there will be significant radiation from the feedline.)

Now dig out those old porcelain insulators (you did save them, didn't you?) and that 300-foot roll of stranded no. 14 copper wire you bought last year at Dayton for \$1.50 and thought you could never use. Hang a Zepp someplace!

Notes

1 For wire antennas, use the formula: length (feet) = 468/f, where f is given in MHz, for the length of a half wave. This is only approximate and may have to be pruned, but it represents the best average value.

² After the antenna has been cut according to the formula, you can find its resonant frequency by using a field-strength meter placed a few feet from the feedline near the transmitter. The resonant frequency is the frequency where the field strength is minimum, indicating minimum line radiation. Then, the antenna may be pruned until its resonant frequency is as desired.



CALL NUMBER ONE!

CARLOAD INVENTORIES • ROCK BOTTOM PRICES SUPER-FAST SERVICE

LINES: AEA **AVANTI ASTRON** **ALPHA** BEARCAT BIRO BENCHER CUSHCRAFT COLLINS CDE

DENTRON HY GAIN HUSTLER

1

KANTRONICS KLM KENW000 MICROLOG

MINI-PRODUCTS MOR GAIN MIRAGE

NYF PALOMAR ENG REGENCY

-

TEN TEC UNIVERSAL **UNARCO-ROHN VIBROPLEX**

IN MISSOURI CALL TOLL FREE 1-800-325-3609 314-961-9990 MID-COM ELECTRONICS . 8516 MANCHESTER ROAD . BRENTWOOD, MO 63144



7/

DAYTON HAMVENTION CELEBRATION SALE

You Can Bank on Us for More Than Just Low Prices.



SAVE \$186.00 on FT902 DM



HF TRANSCEIVERS

\$2695.00
\$1034.00
\$799.00
. \$323.00
\$1349.00
\$469.00
. \$373.00
\$729.00
\$145.00
\$116.00
\$138.00
\$99.00
. \$229.00

VHF-UHF TRANSCEIVERS

FT-680R	6M SSB/FM/CW/AM xcvr	\$468.00
FT-480R	2M SSB/FM/CW xcvr	\$476.00
ET 780B	70CM All Mode your	\$699.00

VHF-UHF HAND-HELDS

FT-208R	2.5W 2M FM HT w/TTP	\$323.00
FT-708B	1W 440 FM HT w/TTP	\$323.00

VHF PORTABLES

FT-690R 6N	FM/SSB	xCVr.	\$339.00
ET 200B 2N			\$359.00

FULL LINE AVAILABLE ON SALE

All accessories 10% off w/ Radio Purchase

(I) ICOM



HF TRANSCEIVERS

IC-720A Digital HF xcvr, General Cov	erage Rovr.
All 9 HF Bands, 2VFOs	
IC-730 Solid State, Digital xcvr. 8 Bar	
1 Memory per band	\$729.00
PS-15 Power Supply	\$135.00
PS-20 Power Supply	\$199.00
Phone Patch Specify 730 or 720A	\$125.00
AT-100 100W auto antenna tuner	\$314.00
AT-500 500W auto antenna tuner	\$399.00

VHF-UHF TRANSCEIVERS

IC-290A All Mode 2M xcvr, 2 VFOs 5 Memories,
1/10 Watts. scan \$489.00
IC-25A Compact, 2M xcvr, 2 VFOs, 5 Memories,
Scan, 1/25W \$314.00
IC-251A 2M All Mode SUPER SPECIAL \$599.00
IC-451A UHF All Mode Base Station\$799.00
IC-551 6M All Mode Base Station \$429.00

HAND-HELD	w/o TTP	w/TTP
IC 2A/2AT 2M, Hand held	\$216.00	\$242.00
IC 3A/3AT 220, Hand held IC 4A/4AT 440, Hand held	\$242.00 \$242.00	\$269.00 \$269.00

FULL LINE AVAILABLE ON SALE

All accessories 10% off w/ Radio Purchase



THIS MONTH'S SPECIAL TEMPO S4 Hand Held

SALE \$199.00 Reg. \$349

Limited to EEB stock. Warranty handled by Henry Radio.

ORDERS ONLY

·Shipping charges not included

· Prices subject to change without notice ·Some items limited to stock only

·Limited quantities

SAVE \$70.00 on FRG-7700

Y YAESU



SWL DX HEADQUARTERS

Yaesu FRG7700 150 KHz-30 MHz Digital	Bi rcvr \$479.00
Yaesu MU7700 12 Ch. Memory Unit .	\$135.00
Yaesu FRG-7 .5-29.9 MHz rcvr	\$289.00
Kenwood R-1000 .15-30 MHz	\$449.00
Kenwood R-600 .15-30 MHz	\$359.00
Panasonic RF-3100 .1-30 MHz & FM .	\$289.00
Panasonic RF-2200 MB-SW-FM	\$159.00
Sony ICF-2001 Digital, Compact	\$299.00
Sony ICF-6500 (New) Digital	
Palomar Loop Amp./Ant.	
Info-Tech M200F RTTY-CW/Video out	
McKay Dymek DA-100D Active Ant.	\$129.00
Kantronic Mini-Reader	
World Radio TV Handbook 1982.	

Call or write Today for all your Test Equipment Needs.

TEST EQUIPMENT SPECIALISTS FOR OVER 10 YEARS.

Scopes, Counters, DMM, Generators. Power Supply

HITACHI SCOPES N.A. SOAR LEADER FLUKE BECKMAN

BIRD ELECTRONIC B&K DYNASCAN AMPHENOL ASTRON



Electronic Equipment Bank

Just 10 miles west of Wash., D.C.

516 Mill Street, N.E. Vienna, Virginia 22180

(703) 938-3350

Plan a visit next time you're in Washington, D.C.

HY-GAIN

TH3JRS Jr. Thunderbird, 750W PEP	\$150.00
HQ-2S Hy-Quad, 2 Element	
TH5DXS Thunderbird, 5 Element	\$215.00
TH3MK3S Thunderbird, 3 Element	\$195.00
TH2MK3S Thunderbird, 2 Element	\$128.00
TH7DX Thunderbird, 7 Element	\$336.00
392S TH6DXX Conversion Kit to TH7DX	\$135.00
105BAS 5 Element 10m "Long-John"	\$114.00
155BAS 5 Element 15m "Long-John"	\$161.00
205BAS 5 Element 20m "Long-John"	\$269.00
14AVQ/WBS 10-40m Vertical	. \$49.95
18AVT/WBS 10-80m Vertical	. \$87.50
V-2S Colinear Gain Vertical 138-174 MHz	. \$33.75
BN-86 Ferrite Balun, 10-80 meters	. \$13.00
HDR-300 Deluxe Rotor, Digital Readout	\$378.00

SUPER HY-GAIN PACKAGE SAVE \$355.15 Plus FREE DELIVERY SALE \$1,306.70

HG53SS 52 ft. Self-Supporting Crank-up \$990.00 Value HG-COA 3 each Coax arm for Tower Legs \$39.00 Value TH5DXS Thunderbird, 5 Element Triband . \$319.95 Value \$237.95 Value HAM IV Rotor. HG-10 10 ft. mast 2" O.D. 120 Wall\$56.00 Value Steel . . \$18.95 Value BN-86 Ferrite Balun .

Free delivery offered for shipping points within 48 States. ADDED BONUS: Include M.O. or Certified Ck. with order and receive a Van Gordon PD-8040 Dipole FREE NO SUBSTITUTIONS PLEASE. SALE ENDS 4/30/82

CUSHCRAFT

A3 3 Element Triband Beam	. \$167.00
A4 4 Element Triband Beam	. \$204.00
A743 7 & 10 MHz Add On for A3	\$55.00
A744 7 & 10 MHz Add On for A4	\$55.00
AV3 3 Band Vertical 10-20m	\$41.00
AV4 4 Band Vertical 10-40m	\$82.00
AV5 5 Band Vertical 10-80m	\$88.00
R3 14,21,28 MHz Ringo	. \$204.00
32-19 Boomer 19 Element 2m	\$75.00
214B Jr. Boomer 14 Element 2m	\$61.00
A147-11 2m 11 Element Antenna	\$34.00
A147-4 2M 4 Element Antenna	\$23.00
ARX-2B 134-164 MHz Ringo Ranger II	\$34.00
A144-10T 145 MHz 10 Element	\$41.00
A432-20T 432 MHz 20 Element	\$41.00
A14T-MB Twist Mounting Boom & Brack	ket. \$21.00

Full Line Available on Sale Call

HQ-1 Mini-Quad 6/10/15/20m Antenna	
B-24 2 Element HF Mini-Beam 6/10/15/20m	\$99.00
RK-3 3rd Element Add-on for B-24.	
Improves 10-20m	\$67.00
C-4 Mini-Vertical 6/10/15/20m	

MINI-PRODUCTS

ROTORS & CABLES

CDE HAM IV Rotor \$17	75.00
CDE T2X Rotor \$2	44.00
CDE 45 Rotor St	92.00
Alliance HD-73 Rotor	92.00
Alliance U100 Rotor\$	42.00
RG-8/U Foam Coax 95% Shield	4¢/11.
RG-213 Coax, Mil. Spec	8¢/ft.
Mini-8 Coax 95% Shield1	
Rotor Wire 8 Conductor1	
4 Conductor	

The Antenna Bank (703) 569-1200 6460H General Green Way

Alexandria, VA 22312

HUSTLER

4BTV 40-10 Mtr. Vertical		\$74.00
5BTV 80:10 Mtr. Vertical		\$93.00
M01/M02 HF Mobile Ma	st	\$18.00
HF Mobile Resonators.	Std. 400W	. SUPER 2KW
10 or 15m	\$8.00	\$13.00
20m	\$11.00	\$15.00
40m	\$13.00	\$18.00
75 or 80m	\$14.00	\$28.00
BM-1 Bumper mt. with 5	S.S. Strap .	\$13.00
SSM-2 Commercial S.S.		
SF-2 5/8 Wave, 2 Meter	Antenna	\$9.00
HOT Hustloff Mt. with S	Swivel ball.	\$14.00
G6-144B 2M Colinear, fit	ked Station	, 6db \$68.00
G7-144 2M Colinear, fixe	d Station.	7db \$99.00

Full Line Available on Sale Call

ROHN

	_
20G 10 ft. Stacking Section	\$32.00
25G 10 ft. Stacking Section	\$39.50
45G 10 ft. Stacking Section	
25AG 2,3 or 4 Top Section	
HDBX 48 48 ft. Free Standing Tower	. \$320.00
HBX56 56 ft. Free Standing Tower	\$340.00
FK2548 48 ft. 25G Foldover Tower	\$725.00°
TB3 Thrust Bearing	\$48.00
SB25G Short Base for 25G	\$16.50
BPH25G Hinged Base Plate	\$59.75
AS25G Accessory Shelf	
HB25AG 14" House Bracket	\$14.50
BPC25G Cement Base Plate	\$32.00
BAS25G Short top section w/acc. shelf	\$36.00
M200 16 gauge, 10 ft, 2" °.D. Mast	\$19.50
M200H 1/8" wall, 10 ft. 2" O.D. Mast	\$36.00

Freight prepaid on Fold-over towers. Prices 10% higher west of Rocky Mts.

Philly Stran Guy Cable in stock - for price and delivery call (703) 569-1200

Announcing

Effective: March 1, 1982 to June 15, 1982

AES participation in the **KENWOOD** "BONUS BUCKS" Promotion

Save 2 ways on.

R-1000, TS-130S/SE, TS-530S, TR-8400 & TR-7730 with Low AES Prices & Extra Savings from KENWOOD

For details - see the **KENWOOD "BONUS BUCKS"** display ad in this magazine. Note: On Telephone Orders we can fill out the coupon for you.

Call Toll Free: 1-800-558-0411

In Wisconsin (outside Milwaukee Metro Area) 1-800-242-5195

4828 W. Fond du Lac Avenue; Milwaukee, WI 53216 - Phone (414) 442-4200

ASSOCIATE STORE

WICKLIFFE, Ohio 44092 28940 Euclid Avenue Phone (216) 585-7388 Ohio Wats 1-800-362-0290 Outside Ohio 1-800-321-3594

ORLANDO Florida 32803 621 Commonwealth Ave. Phone (305) 894-3238 Fla. Wats 1-800-432-9424 Outside Fla. 1-800-327-1917

J 318

AES BRANCH STORES

LAS VEGAS, Nevada 89106 1072 N. Rancho Drive Phone (702) 647-3114 Pete WA8PZA & Squeak AD7K Outside Nev. 1-800-634-6227

ERICKSON COMMUNICATIONS CHICAGO, Illinois 60630 5456 N. Milwaukee Avenue Phone (312) 631-5181 Outside ILL. 1-800-621-5802

DOLLAR SAVER/SPACE SAVER WELZ SP-300 SWR & POWER METER 1.8 to 500 MHZ/1 W to 1 KW



Exclusive cross over frequency range 3 Transmitter/3 Antenna Connectors. One SWR/Power for the serious amateur who operates all bands, HF to 450 MHz

Serious Dealers Listing Available



1275 N. Grove St. Anaheim, Cal. 92806 (714) 630-4541

NOTE: Price. Specifications subject to change without notice and obligation.







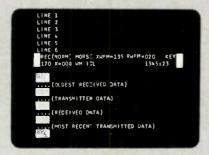


ORBIT is the Official Journal for the Radio Amateur Satellite Corporation (AMSAT), P.O. Box 27, Washington, DC 20047. Please write for application.

For a FREE SAMPLE COPY please send \$1 to cover First Class Postage and handling to: Orbit, 221 Long Swamp Road, Wolcott, CT 06716.



NORMAL DISPLAY



TERMINALL now available for APPLE II! TERMINALL T2 is a hardware and software system which converts your Apple II computer into a state of the art communications term nal. Simply insert the interface card into any available card slot (1-7) in your APP_E, then plug the attached cables into your radio.

Simplicity

TERMINALL was designed from the outset to be easy to connect to your radio and easy to use. Plug into your receiver headphone jack and copy Morse Code or radioteletype (RTTY). Plug into your CW key jack and send Morse Code. Attach a microphone connector and send Baudot or ASCII RTTY using audio tones (AFSK). That's all there is to hooking it up.

The software is loaded into your computer from disk. Enter your callsign and the time and you will start receiving immediately. No settings or acjustments are necessary to receive Morse 2ode, it's fully automatic -and it works! You may type your message while receiving or transmitting

You will be on the air, receiving and transmitting in any mode, in minutes. As we said, TERMINALL is simple.

More for your money.

- TERMINALL has the RTTY terminal unit - demod and A=SK - built in. This results in a lower total cost.
- Fantastic Morse reception. Six stage active filter demodulator copies the weak ones. Futo adaptive Morse algorithm copies the sloppy ones. Received code speed displayed on status line

- Outstanding documentation. Professionally written, 90 page user manual contains step-by-step instructions.
- Built in, separate, multi-stage, active filter RTTY and CW demodulators. No phase lock loops. RTTY demodulator has 170 and either 425 or 850 Hz shiftkeyboard selectable - and uses either the panel meter or scope outputs for easy tuning. Copy the weak ones. Copy the noisy ones. Copy the fading ones
- Built in crystal controlled AFSK. Rock stable for even the most demanding VHF or HF applications. A must on many VHF RTTY repeaters.
- Built in 110 or 220 volt AC power sup-
- Built in parallel printer driver software. Simply attach a parallel ASCII printer (e.g. the EPSON MX-80) to your printer port to obtain hardcopy in all
- Multi level displays allows examining and editing of historical text
- Word wrapping, word mode editing, diddle, ignore carriage returns, user pro-

grammable end of line sequence, adjustable carriage width, multiple userdefined WRU, transmit delay (fixed, none or auto acaptive), break mode and more!

■ The all-in-ore TERMINALL design makes in great for use on HF or VHF, Ham, Commercial, SWL or MARSI SWL's: TERMINALL may be jumpered for either 425 or 850 Hz reception to copy news and weather services.

FEVIEW WINDOW





Apple II or APPLE II Plus, 48K, Disk required.

Complete with software on DOS 3.2 diskette (Muffin to 3.31, assembled and tested hardware, and extensive instruction manual TERMINALL T2 \$499.

TO ORDER (209) 634-8888 667-2888



LACROTRONICS, inc. ®

1125 N. Golden State Blvd Turlock, California 95380

Dep . 73



* Apple is a Registered Trademark of Apple Computer Inc.

The communications terminal that does it all!

FT101 TS520 TS820 FILTER CASCADING

Probably the most popular units ever produced, these solidly built transceivers were built to LAST. If you can live without gadgetry. why replace your reliable time-tested rig with a costly new model? Especially since you can easily make your receiver equal in selectivity and ultimate rejection to any now on the market with an inexpensive

Fox-Tango Filter-Cascading Kit! CONSIDER THESE FEATURES

- Easy installation 30 minute average.
- No drilling, switching, alignment.
- · Results of 16 poles of filtering: Filter Shape Factor as high as 1.19. Ultimate Rejection better than 100dB Works wonders on SSB; improves CW.
- Compensates for Filter insertion loss
- Complete instructions, clear diagrams,
- No RX audio impairment, TX unaffected.
- · Fits all models of Series any letter.

 10% off if any four are ordered at once. TS520 Series: Order Kit No. 520K \$70 TS820 Series: Order Kit No. 820K ... \$70 FT101 Series (not ZD): Order Kit No. 4K ... \$75 FT101ZD Series: Order Kit No. 4K-ZD. .. \$75 Prices include shipping to U.S. & Canada; Overseas Air \$5. Florida Sales Tax: 4% All kits include a genuine 8-pole top-quality FT Filter, improved cascading/mini-amp circuit board, all needed parts, cables, and detailed instructions.

In addition to the above, Fox-Tango features cascading kits for the FT-901/2 (\$65), FR-101 (\$55), Heathkit SB104A (\$60). Also a wide line of SSB, CW, AM, and special filters for Yaesu, Kenwood, Drake R4C and 7-Line, Heathkit, and Collins 75S-3B/C

NEW! TS830S and R820 KITS

A Matched Pair of 2.1KHz Fox-Tango Filters replacing the existing 2.7KHz first and second 2.7KHz SSb IF filters produces receiver improvements which users have characterized as "...Spectacular SSBRX!", "...makes the VBT work as I dreamed it should results are almost unbelievable completely eliminates need for CW filter. (Names on request.)

Fox-Tango filter characteristics are notably superior to stock items, especially those of the modest ceramic 2nd IF; our substitute is a high-quality 455KHz 8-pole discrete-crystal filter. Resulting bandwidth is about 1.9Hz, Shape Factor 1.2, Ultimate Rejection at least 110dB!

Regular prices: \$55 + \$125 = \$180 + shipping Introductory Price: \$150 for Complete Kit Includes Matched Pair of FT 8-pole filters.

All needed cables and parts. Complete instructions.

CW Filter not needed - Quantity discount applies!


All Fox-Tango crystal filters are guaranteed for ONE YEAR. Beware of cheap imitations; they are no bargain! Don't be fooled. GO FOX-TANGO - TO BE SURE!

ORDER by Mail or Telephone. Pay by Visa, MC, M.O., Check-(US\$), Cash, or C.O.D.

AUTHORIZED EUROPEAN AGENTS Scandinavia: MICROTEC, Makedien 26, 3200, Sandefjord, NORWAY Other: INGOIMPEX, Postfach 24 49. D-8070, Ingolstadt, W. GERMANY

FOX TANGO CORPORATION

Box 15944S, W. Palm Beach, FL 33406 (305) 683-9587



eaturı

1200 BAUD OPERATION. Not limited to 110 baud because of timing loops. 60, 66, 75 & 100 W.P.M. Plus 110, 150, 300, 600 & 1200 baud operations possible.

FLEXIBILITY OF OPERATION. Instantly change: Baud Rates; Program Mode (ASCII/Baudot); Program Status.

SPLIT SCREEN VIDEO. Transmit & receive data

displayed separately.

REAL TIME. Automatic CW/ID without user intervention. Automatically updates at end of month

CROWN **MicroProducts** Other features include:

- Two Serial Ports
- **Fourteen Buffers**
- **Automatic CW/ID**
- Transmit Control
- Selective Call Feature
- Error Correction & Editing Word Wraping
- Easy to Interface 30 Day Unconditional Guarantee
- Hardware Requirements: TRS-80 Model For III 16K EXTERNAL TERMINAL UNIT REQUIRED

606 State Street, P.O. Box 892-R • Marysville, WA 98270 • (206) 659-4279



NEW ... \$89.95

or year.

Does not include DC-2 External Battery Pack

BUGGED BY MORSE CODE?

TURN THE MORSE CODE HASSLE INTO THE FUN IT SHOULD BE WITH THE NEW KEYER-TRAINER MODEL KT-2 BY AEA.

The new model KT-2 KEYER-TRAINER uses an AEA microcomputer with copywritten software, featuring exclusive automatic speed increase that literally pulls you through psychological speed barriers. Users of the model KT-1 predecessor report Morse code success never before achieved by all other methods tried. The exclusive AEA training method is increasing one's Morse speed copying ability in the shortest time, for all who want to learn.

In addition to the powerful trainer features, the KT-2 is also a full feature keyer which will interface with all the popular iambic or single lever paddles on the market. Best of all, the new KT-1 price represents a 30 percent reduction from the KT-1 predecessor.

ACCESSORIES:

Model AC-2 350 Ma 12 VDC Wall Adaptor. Model DC-2 8 Hour Rechargeable Battery Pack and Charger Unit \$39.95

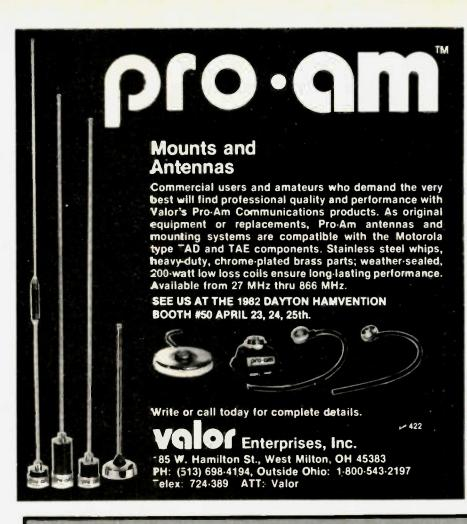
PRICES AND SPECIFICATIONS SUBJECT TO CHANGE WITHOUT NOTICE

call or visit

Brings you the Breakthrough! TOLL FREE 1-800-331-3688

Derrick **Electronics. Inc.**

714 W. Kenosha Broken Arrow, Okla. 74012





These filters protect any sensitive electronic equipment from power line transient damage and radio frequency interference. Both models offer common mode and differential mode surge suppression for power line "spikes". Rf interference is suppressed using both inductive and capacitive components. Ideal for computers, test equipment or TV.

LF2 a duplex outlet, 120V, 8 amps max ... \$39.95
LF6 three separately filtered duplex outlets.
120 V, total fused capacity 15 amps,
power switch and indicator lamp ... \$59.95

Add \$2.50 shipping and handling per order.

Send check with order and provide street address for UPS shipment. Ohio residents add Sales Tax. Charge card buyers may call toll free:

1.800.543.5612



In Ohio, or for information call: 1-513-866-2421

Model

R. L. DRAKE COMPANY

540 Richard Street Miamisburg, Ohio 45342

INSTITUTIONAL AND DEALER INQUIRIES INVITED



FOR THE PROFESSIONAL AMATEUR



SPECIAL LIMITED OFFER

SSB-CW MODE PORTABLE RADIOS

-123

IC-502-A 6 METER
LIST 239.00 N&G PRICE 185.00
IC-202-S 2 METER
LIST 279.00 N&G PRICE 215.00



IC 730 H.F. LIST \$829.00



IC-720A H.F. LIST \$1349.00



IC-25-A LIST \$349.00



DISTRIB JTING 7201 N.W 12 ST. MIAMI, FLA. 33126 (305) 592-9685 (305) 763-8170 WATTS 80C-327-3364

IC-451A U.H.F. LIST \$899.00



IC-2AT IC-3AT IC-4AT Accessories Stocked

SOCIAL EVENTS

from page 90

.34/.94. For more info, advanced reservations, or raffle tickets, send an SASE to Jerry Frederick NØBNG, 1127-104th Avenue West, Duluth MN 55808.

LUFKIN TX MAY 14-16

The Region Four Air Force MARS will hold their annual convention on May 14-16, 1982, at the Ramada Inn, Lufkin TX. Friday night there will be an administrative meeting of all head-quarters personnel and all Region Four officials, and Saturday there will be a series of programs. A banquet will be held on Saturday night. For further details, please contact Ed Langston AFA4KH, Convention Chairman, 1123 Sayers Street, Lufkin TX 75901.

CADILLAC MI MAY 15

The 22nd annual Swap Shop & Eyeball QSO will be held on Saturday, May 15, 1982, from 8:00 am to 4:00 pm at the Wexford Civic Arena, US 131 North, Cadillac MI. Tickets are \$2.50 and 8-foot tables are \$4.00. There will be prizes, plenty of parking, and lunches available. Talk-in on 146.371.97. For further information, contact Wexaukee Amateur Radio Association, PO Box 163, Cadillac MI 49601-0163.

DURHAM NC MAY 15

The Durham FM Association will hold the annual Durhamfest on May 15, 1982, at the South Square Mall, US 15-501 south, Durham NC. Admission is \$3.50 with no additional charge for tailgating or dealers' spaces. Features will include prizes and a flea market. Motels, a restaurant, facilities, tables, and power will be available. Talk-in on 147.825/.225. For more information, write Durhamfest, Box 777, Hillsborough NC 27278.

ROGERS AR MAY 15

The Northwest Arkansas Amateur Radio Club, Inc., will hold its 2nd annual hamfest/swapmeet on Saturday, May 15, 1982,

from 8:00 am to 4:00 pm at the Community Building (Old Armory), US Hwy 71, Rogers AR. Commercial exhibitors' and flea market tables and spaces are free. Doors will open at 6:00 am for setup. Main prize tickets are 3 for \$5.00 or \$2.00 each and prizes include a complete Kenwood station consisting of TS-130S, ac power supply, and MC-50 mike. There will also be door prizes, free parking, and programs, including MARS, DX, and Skywarn. Talk-in on 146.16/.76 or 146.52. For more information, write Mary Webb KA5HEV, PO Box 338, Prairie Grove AR 72753, or call (501)-846-2847.

BATON ROUGE LA MAY 15-16

The Baton Rouge Amateur Radio Club will hold its annual hamfest on Saturday and Sunday, May 15-16, 1982, at Catholic High School, 855 Hearthstone Drive, Baton Rouge LA. There will be swap tables, dealers' exhibits, technical forums, and activities for the non-ham wives and children. Talk-in on .19/.79 and .52 simplex. For further information, write BRARC, PO Box 4004, Baton Rouge LA 70821.

ATHENS OH MAY 16

The Athens County ARA annual hamfest will be held on Sunday, May 16, 1982, from 8:00 am to 4:00 pm at the Athens City Recreation Center, East State Street, Athens OH. There will be a free flea market for electronics-related items on a large paved area and some indoor space available on a first come. first served basis. Setup is at 7:00 am. Food, free parking, and several nearby restaurants will be available. Tickets are \$1.00 in advance and \$2.00 at the gate. Talk-in on .34/.94. For further information, send an SASE to ACARA, PO Box 72, Athens OH 45701, or phone Joe Follrod WB8DOD at (614)-797-4874.

MARSHALL MO MAY 16

The Indian Foothills Amateur Radio Club will hold its 7th an-

nual hamfest on May 16, 1982, at the Saline County Fairgrounds building, Marshall MO. Tickets are \$2.00 each or 3 for \$5.00 at the door, or 5 for \$5.00 in advance. There is no charge for tables but reservations are requested. Registration will be at 8:00 am and coffee and breakfast rolls will be available from 8:00 am to 10:00 am. Lunch (all you can eat) will be at 11:30 am. The drawing will be held at 2:30 pm with a first prize of a KDK 2025 Mark II. Talk-in on .52, .28/.88, and 147.84/.24. For additional information and advance tickets, contact Jim Little KBODA, 405 E. Rosehill, Marshall MO 65340, or call (816)-886-8583 after 5:00 pm, or KOBVB at (816)-886-2837.

EASTON MD MAY 16

The eighth annual Easton Amateur Radio Society Hamfest will be held on May 16, 1982, rain or shine, from 8:00 am to 4:00 pm at the Easton Senior High School cafetorium, Rte. 50, just south of Easton at mile marker 66. The donation is \$2.00 with an additional \$2.00 for tables or tailgaters. Talk-in on .52 and 146.445/147.045. For more details, write Van Herridge WB3HGQ, Box J, St. Michaels MD 21663 or Easton Amateur Radio Society, Inc., Box 781. Easton MD 21601.

WEBSTER MA MAY 16

The Eastern Connecticut Amateur Radio Association will hold its 8th annual flea market and auction on Sunday, May 16, 1982, starting at 9:00 am, rain or shine, at the Point Breeze Restaurant, Webster Lake, Webster MA. Admission is \$1.00 and table reservations are \$5.00 in advance or \$7.00 at the door. Food and drinks will be available as well as free parking. The auction will be held at 1:00 pm. Talk-in on 147.885/.285 K1MUJ and 146.52. For reservations and additional information, contact Dick Spahl K1SYI, Lake Parkway, Webster 01570, phone OΓ (617)-843-4420 after 7:00 pm.

WABASH IN MAY 16

The Wabash County Amateur Radio Club will hold its annual hamfest on Sunday, May 16, 1982, from 5:00 am until 4:00 pm at the Wabash County 4-H Fairgrounds, Wabash IN. Admission will be \$3.00 at the gate or \$2.50 in advance. There will be plenty of food and parking available, as well as free overnight camping on Saturday. Talk-in on 147.63/.03 or 146.52. For tickets or more info, send an SASE to Dave Spangler N9ADO, 45 Grant Street, Wabash IN 46992.

EVANSVILLE IN MAY 16

The Tristate Amateur Radio Society (TARS) will hold its annual hamfest on Sunday, May 16, 1982, beginning at 6:00 am CDT at the Vanderburgh County 4-H Center, Evansville IN. Admission is \$2.00. Tables will be available in the air-conditioned indoors. An outdoor flea market will also be featured. Talk-in on 147.75/.15 and 146.19/.79. For additional information and table reservations, contact Hal Wilson WB9FNN, RR 8, Box 427B, Evansville IN 47711.

WRIGHTSTOWN PA MAY 16

The Warminster Amateur Radio Club will hold its annual hamfest on Sunday, May 16, 1982, from 7:00 am to 3:00 pm at the Middletown Grange Fairgrounds, Wrightstown PA, near Philadelphia. Admission is \$3.00 at the gate with an additional \$2.00 for each 8-foot seller's space. Children and spouses will be admitted free. If pre-registered by May 1, 1982, the admission fee will be \$1.00 less. Door prizes will be awarded every half hour beginning at 9:00 am. Talk-in on 147,690/.090 and 146.520. For more information, write PO Box 113, Warminster PA 18974, or call Bill Scott KA3CHB at (215)-249-0568 after

FRESNO CA MAY 21-23

The Fresno Amateur Radio Club, Inc., will hold its 40th annual hamfest on May 21-23, 1982, at the Hacienda Inn, Clinton and Highway 99, Fresno CA. The full advance registration cost is \$20.00. On Friday, activities will include registration, a golf tournament, and wine tasting; on Saturday, swap tables, commercial exhibits, a luncheon program, a CW contest, MARS meetings, a transmitter hunt, a No Host Cocktail Hour. and a banquet with speaker, Dr. Henry Richter; on Sunday, a

WPSS Breakfast. Talk-in on 146.34/.94. For advance registration or more information, contact the Fresno Amateur Radio Club, Inc., PO Box 783, Fresno CA 93712.

GORHAM ME MAY 22

The Portland Amateur Wireless Association and the Southern Maine University Radio Club will hold their annual flea market on May 22, 1982, from 8:00 am to 4:00 pm (inside if it rains) at the Gorham ME campus. The cost is \$1.00. Food will be available. Talk-in on 146.73R and 146.52S. For additional information, write John Taylor N1SD, 44 Milton Street, Portland ME 04102, or call (207)-773-2651.

GREEN BAY WI

The Green Bay Mike and Key Club will be holding its seventh annual swapfest on Saturday, May 22, 1982, from 8:00 am to 3:00 pm at the Norwood School, Norwood and Ninth, Green Bay WI. Admission is \$1.50 in advance by May 1st, and \$2.00 at the door. Table space is \$2.00, and there will be one free admission for every 2 tables bought. Door prizes will be given away and food and beverages will be available. Talk-in on 147.72/.12 and 146.52. For more information, contact Bob Duescher KA9BXG, 1011 13th Avenue, Green Bay WI 54302 or phone (414)-497-7880.

WEYMOUTH MA MAY 22

The South Shore Repeater Association will hold its ham radio/electronic/computer flea market on Saturday, May 22, 1982, at Weymouth South High School Cafeteria, 300 Pleasant Street, Weymouth MA. Admission is \$1,00 for each buyer and tables are \$5.00 in advance or \$8.00 at the door. Doors open for sellers at 9:00 am and for buyers at 10:00 am. Food and refreshments will be available. For directions or table reservations, please contact SSRA, c/o David Newman, PO Box 447, Abington MA 02351.

KNOXVILLE TN MAY 22-23

The 1982 ARRL Delta Division Convention and the sixteenth annual Knoxville Hamfest will be held on Memorial Day Weekend, May 22-23, 1982, at Bearden High School, Knoxville TX. Forums will be on the future of amateur radio, DXCC, the CQ 5B-WAZ program, fast-scan TV, computers and amateur radio, and the ARRL. Other activities include programs for non-ham ladies, a shuttle bus to the World's Fair, an indoor and outdoor flea market, an exhibit area, and the verifying of QSL cards by Don Search W3AZD and Bob May K4SE. Both 4-land QSL bureaus will be in attendance and cash prizes will be offered in the Ron McKean Memorial CW competition. For more information, please write Delta Division Convention, clo Ray Adams N4BAQ, 5833 Clinton Highway, Suite 203, Knoxville TN 37921, or phone (615)-688-7771 (days) or (615)-687-5410 (nights).

HARTWELL GA MAY 22-23

The Anderson, Hartwell, and Toccoa Amateur Radio Clubs will hold the 4th annual Lake Hartwell Hamfest on May 22-23, 1982, at the Lake Hartwell Group Camp, located on Highway 29, 4 miles north of Hartwell GA. Features include free admissions, free camping, and free flea market space. Activities include a left-footed CW contest, horseshoes, bingo, and many other activities for the whole family. Fishing, swimming, and camping are available on the site. The campground will open at 6:00 pm Friday and the main prize drawing will be held at 2:00 pm Sunday. Talk-in on 146.19/.79, 147.93/.33, and 146.895/.295. For further information, contact Ray Pettit WB4ZLG, Rte. 1 Dooley Drive, Toccoa GA 30577.

BOULDER CO MAY 23

The Rocky Mountain VHF Society will hold the annual spring hamfest on Sunday, May 23, 1982, from 9:00 am to 3:00 pm, rain or shine, at the Boulder National Guard Armory, 4750 North Broadway, Boulder CO. The admission donation will be \$2.00 per family and there is no seller's charge. The gates will open for sellers at 8:00 am and they suggest you bring your own table. The door prizes will include a synthesized FM transceiver, and extra raffle tickets will be available. In addition to

THERE IS A DIFFERENCE IN QUARTZ CRYSTALS

International's leadership in crystal design and production is synonymous with quality quartz crystals from 70 KHz to 160 MHz. Accurately controlled calibration and a long list of tests are made on the finished crystal prior to shipment.

That is why we guarantee International crystals against defects, material and workmanship for an unlimited time when used in equipment for which they were specifically made.

Orders may be placed by Phone: 405/236-3741. TELEX: 747-147. CABLE: Incrystał · TWX: 910-831-3177 · Mail: International Crystal Mfg. Co., Inc., 10 North Lee, Oklahoma City, Oklahoma 73102.



the big ham swap, there will be technical demonstrations and seminars, covering topics such as fast-scan ham TV, microwaves, satellite communications, etc. Food and drink will be available. Talk-in on 146.16/.76 and 146.52. For more information, contact Richard Ferguson KA@DXM, 1150 Albion Road, Boulder CO 80303, or phone (303)-449-2871.

NATCHEZ MS MAY 23

The Old Natchez Amateur Radio Club (ONARC) will hold its hamfest on Sunday, May 23, 1982, at the Natchez Convention Center, Natchez MS. Doors will open at 8:00 am and there will be food available as well as free admission and free swap tables. Talk-in on 146.31/.91. For further information, contact S. W. Gates N5AXV, PO Box 203, Natchez MS 39120.

ISLIP LI NY MAY 23

The Long Island Mobile Amateur Radio Club will hold the ARRL Hamfair '82 on May 23, 1982, at the Islip Speedway LI

NY. General admission is \$2.00 and \$5.00 per car space will be charged for exhibitors. Food and refreshments will be available at the track. There will be door prizes and special prizes drawn all day from 9:00 am to 4:00 pm. Talk-in on 146.85 (a 4Z PL will extend your range into New York City). For more information, call Sid Wolin K2LJH at (516)-379-2861, or Hank Wener WB2ALW at (516)-484-4322 in the evening.

BURLINGTON KY MAY 23

The Northern Kentucky Amateur Radio Club will hold its annual Ham-a-rama on Sunday, May 23, 1982, at the Burlington Fairgrounds, Burlington KY (off 275, Burlington-Florence exit). Individual tickets are \$4.00, family tickets are \$6.00, and each ticket entitles you to the major prize drawing at 4:00 pm. First prize is a Kenwood low-band TS-130S or \$500, second prize is a Kenwood HC-10 station clock, and there will be a special raffle for an Icom 2AT. Features will

Continued on page 146

73 Magazine • May, 1982 105

HI-Q BALUN

- · For dipoles, yagis, inverted vees & doublets
- · Replaces center insulator
- · Puts power in antenna
- · Broadbanded 3-40 MHz
- · Small, lightweight and
- HI-Q Balun weatherproof
- 1.1 Impedance ratio
- · For full legal power and more
- Helps eliminate TVI
- With SO 239 connector

only \$12.95

HI-O ANTENNA CENTER INSULATOR



Small rugged lightweight weatherproof

Replaces center insulator Handles full legal power

and more \$6.95 With SO 239 connector

HI-Q ANTENNA **END INSULATORS**



Rugged, lightweight, injection molded of top quality material, with high dielectric qualities and excellent weatherability End insula-tors are constructed in a spiral unending fashion to permit winding of loading coils or partial winding for tuned traps

- May be used for Guy with strain insulators tin bor onto insulators for
- \$4.95 Construction of anti-nna leading coils or diultiband traps

DIPOLES

MODEL Dipoles	BANDS	LENGTH		BALUN	CENTER	
D-80	80	80.75		\$31.9	5 \$27.95	
D-40	40,15		66	28.9	5 24.95	
D-20	20		33	27.9	5 23.95	
D-15	15		22	26.9	5 22.95	
D-10	10		16	25.9	5 21.95	
Shortened	dipoles					
SD-80	80	.75	90	35.9	5 31.95	
SD-40	SD-40 40		45	32.9	5 28.95	
Parallel dip	oles					
PD-8010	80,40,2	0,10,15	130	43.9	39.95	
PD-4010	40,20	.10.15	66	37.9	33.95	
PD-8040	80,4	0.15	130	39.99	35.95	
PD-4020	40,2	0.15	66	33.99	29.95	
Dipole shorteners only, same as included in SD models						

80.75 S-40

All antennas are complete with a HI-Q Balun or HI-Q Antenna Center insulator, No. 14 antenna wire, ceramic insulators, 100 nylon antenna support rope (SD models only 50) rated for full legal power. Antennas may be used as an inverted V and may also be used by MARS or SWLs.

Antenna accessories - available with antenna orders Nylon guy rope 450# test 100 feet Ceramic (Dogbone Type) antenna insulators \$1.50 pr SO-239 coax connectors

All prices are postpaid USA 48 Available at your favorite dealer or order direct from

Oealer Inquiries Invited Van Gorden Engineering

BOX 21305 B, SOUTH EUCLID, OHIO 44121

SATELLITE SYSTEM HEADQUARTERS Don't wait. Get Your TVRO System TODAY!

- · Receivers featuring the DEXCEL and Automation Techniques units
- Modulators
- Complete System ready to install from \$2850
- Call today for more information



CHAPARRAL "Super Feed" feed horn \$85.00



DEXCEL 120 low noise amplifiers \$495.00



SATELLITE ANTENNAS

MDS POWER SUPPLIES \$35.00

1900 to 2500 MHz Microwave Downconverters Assembled.....\$48.50

ALSO AVAILABLE

Commercial M.D.S. System \$169.95 SLOTTED ARRAY ANTENNA \$28.50

PB RADIO **SERVICE**

1950 E. PARK ROW • ARLINGTON, TX 76010

CALL ORDER DEPT. TOLL FREE


(800) 433-5169 FOR INFORMATION CALL (817) 460-7071





Introducing MOBILE CONNECTION

YOUR OWN **AUTOPATCH FOR** SIMPLEX OPERATION



ONLY

Wired and Fully Tested \$219.95 • Shipping \$3.50 in U.S.A. . N.Y.S. Residents add appropriate

Hundreds already in operation • Call anyone—anywhere—anytime

NOVAX interfaces your standard 2 meter; 220; 450; etc. base station and DTMF (Touchtone) Telephone, using a high speed scan switching technique so that you can direct dial from your automobile or with the HT from the backyard or poolside automatically. Easy installation. Ringback (reverse autopatch) option available for \$29.95 kit-\$39.95 factory wired.

- SMALL SIZE—(5" x 6" x 2")
- STATE OF THE ART CIRCUITRY 12-16 V.D.C.
- ADJUSTABLE ACTIVITY TIMER
- · EASY INTERFACING with radio audio & squelch circuit
- SINGLE DIGIT CONTROL (connect and disconnect)
- (clears out if mobile is out of range) 3 MIN. CALL DURATION TIMER

TO ORDER—SEND Check—Money Order (MasterCard or Visa accepted) to: R.W.D. Inc., Oriskany, N.Y. 13424 or call (315)-829-2785 J 21



ICOM - Check the Big Savings at AES!



IC-720A Digital HF Transceiver, 160-10m, including 10, 18 & 24 MHz, 100w. 13.8vdc/15A. 4½"h×95%"w3 1219"d, Wt. 17 lbs. (Regular \$1349) ... NOW \$1149.00 FL-32 500Hz CW filter 59.50 49.50 F1-34 5 2 KHz AM filter

SAVE 5129



200w PEP. UP/DN tune w/optional HM-10 mid	. 914"w
×3¾"h×10%"d, 10 lbs. (Reg. \$829) NOW \$	699.95
FL-30 SSB filter (passband tuning)	
FL-44 455 KHz SSB filter (Reg. \$159) NOW	144.95
FL-45 500 Hz CW filter	
EX-195 Marker unit	
EX-202 LDA interface; 730/2KL/AH-1	. 27.50
EX-203 150 Hz CW audio filter	39.00
EX-205 Transverter switching unit	29.00
HM-10 Scanning mobile microphone	39.50
Accessories for 720A & 730	
PS-15 Power supply (Reg. \$149) NOW	\$134.95
PS-20 20A power supply (Reg. \$229) NOW	199.95
Adaptor cable for PS-20 to 720A or 730	10.00
CF-1 Cooling fan for PS-15* or PS-20	45.00
EX-144* Adaptor for CF-1 to PS-15	6.50
	19.50
Phone patch - specify radio (Reg. \$139) NOW	129.95
SP-3 Base station speaker	49.50
SM-5 Electret desk microphone	39.00
AH1 Mobile ant. & tuner (Reg. \$289) NOW	259.95
AT-100 100w auto. tuner (Reg. \$349) NOW	314.95
AT-500 500w auto. tuner (Reg. \$449) NOW	399.95

SAVE \$400



IC-2KL HF linear. 160-15m, including 10 & 18 MHz. Solid-state broadband tuning, 500w out. Automatic with 720A & 730 w/EX-202 (Reg. \$1795) .. NOW \$1395.00





SAVE \$\$ - VHF/UHF



IC-251A 2m All-mode Xcvr. 144.8-148.1999 MHz. 10w, digital, memories, scan, 2 VFOs 13.8vdc/117vac. 4%"h × 9¾"w × 10½"d, 11 lbs (Reg. \$749) NOW \$599.95 IC-451A UHF All Mode Transceiver for OSCAR mode B

or J & simplex. Models for 430-440 or 440-450 MHz. Similar to IC-251A (Regular \$899)... NOW \$769.95 IC-AG1 UHF Preamplifier (Reg. \$89) NOW \$79.95

IC-551 6m SSB/CW/(FM*) transceiver, 50-53.999 MHz. 10w, digital readout, memories, scan, two VFO's & noise blanker, 13.8vdc/117vac (Reg. \$479) ... NOW \$399.95 EX-106* FM adaptor (Reg. \$125) NOW 112.95 EX-107 VOX unit (Reg. \$55) . NOW 49.95 EX-108 PB tune/RF proc. (Reg. \$105)... NOW 94.95 IC-551D same as 551 but 80w. EX-107 & EX-108 builtin. 13.8vdc/18A - PS-20* (Reg. \$699)... NOW 599.95 PS-20* AC power supply (Reg. \$229).... NOW 199.95 CF-1 Cooling fan for PS-20.....

IC-560 6m SSB/CW/FM Mobile Xcvr. 10w, digital, three memories, mem. & band scan, two VFOs. 13.8vdc/3.5A. 21/2"h × 71/4"w × 9"d, 6 lbs. (Reg. \$489) ... NOW \$439.95



IC-25A Compact 2m FM Mobile Xcvr. 25w, 5 memories, scan, priority ch., 2 VFOs, T/T microphone. 2"h ×51/2"w × 7"d, 31/4 lbs. (Regular \$349) NOW \$309.95



2m All mode mobile transceiver. 143.8-148.199 Mhz. 1/10w. 5 memories, 2 VFOs, scan, T/T mic. Remote tuning w/opt. HM-10 mic. 614"w × 215"h * 85 "d (Regular \$549)..... Limited Special! \$439.95 IC-490A 432 MHz All Mode mobile transceiver. 430 439.995 MHz, 10 watts, scanning microphone TBA

IC-22U 800 ch. mobile. 144-147.995 MHz, 1 or 10 watts, thumbwheel frequency selection. 61/8"w = 21/8"w = 817"d, 334 lbs. (Reg. \$299).. Limited Special! \$239.95

IC-2AT Synthesized 2m FM Hand-held with T/T pad. 800 ch. in 5 KHz steps. 144-147.995, selected by thumb wheels & +5 KHz upshift switch; ± 600 KHz offsets. .15 or 1.5w output with supplied nicad pack. Optional packs for larger capacity or higher power. Supplied with 250 ma. nicad pack (BP-3), wall charger, flex antenna, belt clip, strap, earphone and plugs. 6.6"h × 2.6"w × 1.4"d, 1 lb.

Regular S	
IC-2AT HT w/TTP, nicad & chgr \$269.50	\$239.50
IC-2A 2m HT w/nicad & wall chgr \$239.50	214.50
ML-1 2.3/10w 2m mobile linear 89.00	79.95
IC-3AT 220 HT/TTP, nicad & chgr 299.95	269.95
IC-3A 220 HT/nicad & charger 269.95	244.95
IC-4AT 440 HT/TTP, nicad & chgr 299.95	269.95
IC-4A 440 HT/nicad & charger 269.95	244.95
HT Accessories:	Regular
BC-25U Extra wall charger	. \$12.50
BC-30 Drop-in charger for BP-2, 3 & 5	69.00
BP-2° 450 ma, 7.2v nicad pk, 1w output	39.50
BP-3 Extra 250 ma nicad pk, 1.5w output	29.50
BP-4 Alkaline battery case	12.50
BP-5° 450 ma, 10.8v nicad pk, 2.3w output	49.50
*RC-30 required to charge BP-2 & BP-5	
CP-1 Cig lighter plug & cord (BP-3)	9.50
DC-1 DC operation module	17.50
HM-9 Speaker/microphone	34.50
Leather case (specify radio)	34.95
FA-2 Flexible antenna for 2A, 2AT (BNC)	20.50
3A-TTN TT pad for 2A, 3A, 4A	20.05
Commspec SS-32M 32-tone encoder	29.95
VHF/UHF Portables:	
IC-202S 2m SSB Transceiver. 3w PEP output.	Uses U
cells, optional Nicad pack/charger or AC sup	ply/spkr.
With mic., ant. & strap (Regular \$279) NOW	\$249.93
IC-20L 2m, 10w ampl. (Reg \$98) NOW	89.90 Footburgs
IC-402 432 Mhz portable SSB Transceiver.	eatures
same as IC-202S above (Reg. \$389) NOW	04.05
IC-30L 10w, 432 amp. (Reg. \$105) NOW IC-502A 6m SSB port. (Reg. \$239) NOW	214.93
IC-502A 6m SSB port. (keg. \$239) NOW	214.93
IC-3PS ps/spkr; portables (Reg \$95) NOW	89.95
BC-15 Nicads & AC chgr for portables	57.50
BC-20 Nicads & DC-DC chgr for portables	57.50
SP4 Remote speaker for portables	24.95
Accessories:	

SM-5 8-pin electret desk mic.; 251A/451A...... 39.00 HOURS: Mon, Tue, Wed & Fri 9-5:30; Thurs* 9-8; Sat 9-3 *Las Vegas & Florida stores NOT open Thursday evenings

BU-1 Memory back-up; 25A/290A/490A......\$38.75 BC-10A Memory back-up; 551D/720A/730....

EX-2 Relay box w/marker; 720A/730/701.

IC-3PE 3A ps/speaker (Regular \$95) NOW HM-10 Scanning mic.; 25A/255A/290A/730

SM-2 4-pin electret desk microphone; 551/D

9.50

34.00

89.95

39.00 39.00

E-X-P-A-N-D-E-D WATS PHONE HOURS Our Milwaukee Headquarters will answer the Nationwide WATS line 1-800-558-0411 until 8 pm (Milwaukee time) Monday thru Thursday.

Please use WATS line for Placing Orders For other information, etc. please use Regular line

Free: 1-800-5

In Wisconsin (outside Milwaukee Metro Area) 1-800-242-5195

4828 W. Fond du Lac Avenue; Milwaukee, WI 53216 - Phone (414) 442-4200

- AES BRANCH STORES-

WICKLIFFE, Ohio 44092 28940 Euclid Avenue Phone (216) 585-7388 Ohio WATS 1-800-362-0290 Outside Ohio 1-800-321-3594

ORLANDO, Fla. 32803 621 Commonwealth Ave. Phone (305) 894-3238 Fla. WATS 1-800-432-9424 Outside Fla. 1-800-327-1917 CLEARWATER, Fla. 33515 1898 Drew Street Phone (813) 461-4267 No In-State WATS No Nationwide WATS

LAS VEGAS, Nev. 891.06 1072 N. Rancho Drive Phone (702) 647-3114 No In-State WATS Outside Nev. 1-800-634-6227 Associate Store

CHICAGO, Illinois 60630 **ERICKSON COMMUNICATIONS** 5456 N. Milwaukee Avenue Phone (312) 631-5181 Outside ILL. 1-800-621-5802



THRULINE WATTMETER

0.45-2300 MHz/0.1-10,000 watts The Standard of the Industry What more need we say...

Electronic Corporation

30303 Aurora Road, Cleveland (Solon) Oh 44139 Phone (216) 248-1200

DIRECTION FINDING?

- * Doppler Direction Finding
- No Receiver Mods
- Mobile or Fixed
- Kits or Assembled Units
- 135-165 MHz Standard Range



- * Circular LED Display
- Optional Digital Display
- Optional Serial Interface
- * 12 VDC Operation
- ★ 90 Day Warranty

New Technology (patent pending) converts any VHF FM receiver into an advanced Doppler Direction Finder. Simply plug into receiver's antenna and external speaker jacks. Use any four omnidirectional antennas. See June 1981 issue of 73 for technical description. Kits from \$270. Assembled units and antennas also available. Call or write for full details and prices.

DOPPLER SYSTEMS, Scottsdale, AZ 85254

5540 E. Charter Oak,

(602) 998-1151

v 425

STAND ALDNE VIDEO BOARD SCT-100



AMATEUR RADIO TELETYPE APPLICATIONS

For RITY applications, the SCT 100 permits the radio amateur to get on the air at minimum cost it is 50 ms. BAUDOT interface connects directly to most FSK terminal undits, and when not in use it may be switched to ASCII mode for use with a home computer. In SAUDOT mode the SCT 100 receives, and transmits a 5 bit code compatible with model 15 or similar Teletypes ITO.

COMPUTER TERMINAL APPLICATIONS

SCT 100 has been configured for direct use with any mini or micro-computer item having a serial ASCII interface. This includes stand alone operation with only external 12 6 VAC transformer, or direct insertion into any S100 compatible card.

T 100 VIDEO BOARO ASSEM/TEST 100 VICEO BOARD KIT

SKT 100 KEYBOARD TERMINAL ASSEM/TEST SKT 100 KEYBOARD TERMINAL KIT

189 00 449 00

ABM-200 UNIVERSAL CONVERTER ASCII - BAUDOT - MORSE

- APPLICATIONS

 TTY speed conve
- Interfaces BAUDOT Teletype : to ASCII compute Interfaces ASCII terminals to BAUDOT for ATTY
- Converts between TTV and Morse



\$23900

XITEK

P. O Box 2952 214-840-2072

AVAILABLE NOW **AZDEN PSC-300**

TWO-METER HANDHELD

PCS-300 HT \$290.00 PCS-3000 XCVR 285.00 Remote cable 37.00

28.50

KDK

\$265.00

Phase II ant. Other acc. Call

also: 2025A Mk II (W/TT mic.)

Free shipping in U.S.A. for all XCVR or HT orders

B. G. CARL ELECTRONICS

11128 Claire Ave. Northridge, Calif. 91326

-469

Call: (213) 363-1216-anytime

APARTMENT BLUES?

Get on the gir NOW!

with

HANDBOOK OF APARTMENT OPERATION

by Dan Fox, W2IQD.

Everything you need to know about operating from these tough spots. Over 150 fact-filled pages cover every aspect of apartment/condo operation.

MONEYBACK GUARANTEE

only \$8.95 +1.00 p&h Check, MC, VISA (card#-date) to Wessex Publishing Co. Dept. B9 POB 175 N. Chelmsford, MA.01863

AMATEUR ELECTRONICS VIDEO

HAMEB 20 MHz

Oscilloscopes

DUAL TRACE

to meet every need

- WITH PROBES: × 1 & × 10
 ONE YEAR FULL WARRANTY
- · SOLID STATE

ASSEMBLED & CALIBRATED Service Manual High 5Hz 8OMHz Trigger 8 ×

AMATEUR SPECIAL



DEALER INQUIRIES INVITED



@Assoc ivendell DERRY, N.H. 03038

RFD-5 WARNER HILL

CUSTOM PRINTED CIRCUIT DESIGN

CIRCUIT LAYOUTS

TAPE MASTERS

NEGATIVES

P.C. BOARDS

QUOTES ON REQUEST

CUSTOM CIRCUIT DESIGN

DAVE STOFT. WD6DXX

س 12n

11120 E 46TH AVE. SPOKANE. WA 99206 509-922-7852

MODEL HM-203

(603) 434-5371



HAZER

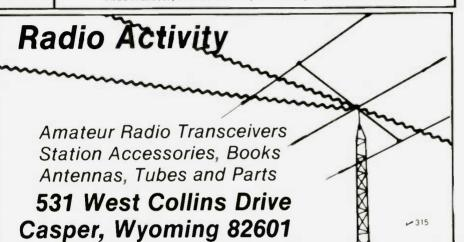
TOO OLD—TOO SCARED—TOO TIRED TO CLIMB?

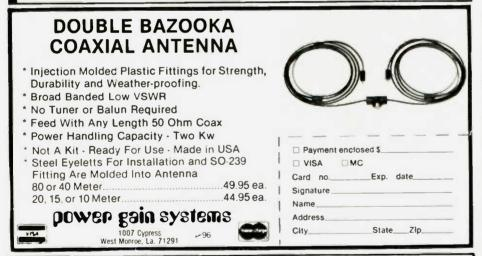
- RAISE OR LOWER ANTENNA TO GROUND LEVEL.
- SIMPLE AND EASY TO INSTALL AND USE
- MADE OF 6160 STRUCTURAL ALUMINUM
- FOR ROHN 25 TOWER
- COMPLETE WITH WINCH, CABLE, HARDWARE & INSTRUCTIONS

816-882-2734

MARTIN ENGINEERING P.O. BOX 253 BOONVILLE, MO 65233

*PLUS FREIGHT, & TAX, TOWER, ROTATOR, ANT-NOT INCLUDED 134









Digital Multimeter

The Drake DM2350 Digital Multimeter is a convenient, small handheld liquid crystal display meter Ideal for the serviceman or hobbyist. This 3½ digit meter is auto-ranging auto-zeroing, has polarity indication, and an over-range warning signal. Battery life is greater than 300 hours with a "low battery" indicator. A continuity test sounds a signal when circuit resistance is less than 20 ohms. Dc accuracy is a basic 0.8%.

Batteries, probes, 20 amp current shunt, spare fuse and soft carrying case all included at \$95.95 Add \$2.50 shipping and handling per order.

Send check with order and provide street address for UPS shipment. Ohlo residents add Sales Tax. Charge card buyers may call toll free:

1-800-543-5612



In Ohio, or for information call: 1-513-866-2421

R. L. DRAKE COMPANY

540 Richard Street, Miamisburg, Ohio 45342

INSTITUTIONAL AND DEALER INQUIRIES INVITED.

Grounding Problems ???

Flexible copper braid for bonding linear amps, transmitters, receivers, etc. Equivalent to a #6 AWG (26,500 CMA). Tinned to reduce corrosion. Available in 25' or 50' coils.



electric motion company, inc.

100 whiting street winsted, ct. 06098

Please send 25' at \$18.30 each 50' at \$34.00 each

Conn. residents add 7½% sales tax Add \$2.50 for postage and handling

Add 32.30 for po	siage and nanding
Amount Enclosed	\$
Name	
Address	
City	
State	_ Zip

Surviving the Unthinkable

- part I: the ham's role

Today they hauled out the last of the Civil-Defense supply cans from our office building. It wasn't

much of a loss, however, because long ago the familiar drab green cans with their black lettering had

been emptied of their contents. Once they had stored food, water, medical supplies, radiation-monitoring equipment, clothes, etc., enough material for several hundred people to survive for two weeks after a world-wide nuclear hologaust

But the food grew rancid and the other materials deteriorated. With several reorganizations of the building, the cans constantly were reshuffled into corners until, finally, there was no other place to put them but out with the trash. Tonight they most likely grace the garage of a member of the maintenance staff who saw them as too good to discard and recovered them to use for workshop trash, discarded cuttings from his table saw, or some such refuse.

The case here is common. The once-familiar sight of fallout shelter sup-

plies gracing the basements of public buildings has all but disappeared. Only a few of the once-common fallout shelter signs remain. Most likely, if you care to check a building displaying a shelter sign, you will find plenty of shelter and no usable supplies.

So, what would happen if our nation's 225 million people suffered an attack by a nation using nuclear warheads? Are we totally unprotected? Out of luck? Frankly, according to civildefense planners, people heading for those old-style shelters might be out of luck, anyway. The shelters are often located in downtown areas of large metropolitan areas. With a direct hit to one of these cities, it is very likely that the shelter would provide as much protection to its occupants as no shelter at all. Cities where this problem is expected to occur are shown



The fallout shelter sign is a symbol of protection which is now giving way to crisis relocation plans.



"BRAND NEW"

CHAMPION MESSAGE MEMORY KEYER

Model TE-292

Features:

- State of the Art-CMOS Circuitry
- · Choice of Message Storage
 - · A Six 50 character messages
 - R Twelve 25 character messages
 - · C. 27 combinations of message
 - C programming
- Records at any speed plays at any speed
- Memory operating LED
- Use for daily QSO or contests

PLUS:

- Self-completing dots and dashes
- · Both dot and dash memory
- lambic Keying with any squeeze paddle
- 5 50 w p m
- Speed, volume, tone, tune and weight controls
- Sidetone and speaker
- Low current drain CMOS battery operation—portable
- · Rear panel Jack for auxiliary power
- Deluxe quarter inch jacks for keying and output
- Keys grid block and solid rigs
 WIRED AND TESTED FULLY GUARANTEED—LESS
- BATTERY

\$89.95

Features:

Model TE-284

- · State-of-the-Art CMOS Circuitry
- Three choices of Message Storage
 - · A Two (50 character each)
 - message storage B Four (25 character each)
 - message storage One 50 character and two 25 character message
- storage · Records at any speed-plays at
- Memory operating LED
- Use for daily QSO or contests



PLUS:

- Self-completing dots and dashes
- Both dot and dash memory
- · lambic Keying with any squeeze paddle
- 5-50 w p m

\$75.95

- Speed, volume, tone, tune and weight controls
- Sidetone and speaker
- Low current drain CMOS battery operation—portable
- Deluxe quarter inch jacks for keying and output
- Keys grid block and solid rigs
- · WIRED AND TESTED FULLY GUARANTEED-LESS BATTERY



9999

MESSAGE MEMORY KEYER

PLUS:

- State of the art CMOS keyer
 Self completing dots and dashes
 Both dot and dash memory
 lambic keying with any squeeze

- Speed volume tone tune and weight controls
 Speed volume tone tune and weight controls
 Sidetone and speaker
 Low current drain CMOS battery operation—portable
 Defuse quarter inch jacks for key you and output
- ng and oulput
- MENS GIRD DIESTED FULLY
 GUARANTEED LESS BATTERY

- Features:

 Advanced CMOS message memory
 Two 150 char each message
- Two 150 chair each message storage
 Repeat function
 Records at any speed plays back at any speed
 Longer message capacity
 Example send CO CO D to de WB2YJM WB2YJM K then play second message on contact de second message on contact de WB2YJM OS. NY NY 579 579 Pau Paul K • Use for daily OSOs or contests

Model # TE144

Features: Deluxe CMOS **Electronic Keyer**

- · State-of-the art CMOS circuitry Self completing dots and dashes
- Both dot and dash memory
- IAMBIC keying with any squeeze paddle
 Keys grid block and solid state rigs
- Speed, weight, tone, volume tune controls & sidetone and speaker
- Semi-automatic "bug-operation & straight keying—rear panel switch
- ◆ Low current drain CMOS battery operation—portable Deluxe quarter inch jacks for keying and output
- - Wired and tested—fully guaranteed—less battery

MODEL TE133 - same as TE144 with wgt and tone control internal, less semi \$55.95 auto kevino

MODEL TE122 - same as TE133 less wgt, tune, solid state keying AT YOUR DEALER OR SEND CHECK OR MONEY ORDER. NY Res add tax

RAC

Plus \$2.00 S/H

ELECTRONICS, INC 1106 RAND BLDG. **BUFFALO NY 14203**

HT-Power!

TUNED DUCK™

MOTOROLA - TEMPO OWNERS

\$695

ICOM-KENWOOD YEASU OWNERS

\$1095

- · EACH DUCK TUNED ON HAND HELD RADIO
- SWR LESS THAN 1.2.1 ON YOUR HT
- . VINAL DIPPED & HEAT SHRUNK FOR MAXIMUM PERFORMANCE
- . AVAILABLE IN 5 CONNECTOR TYPES BNC TNC F MS PL 259

THE SHORTIE THAT OUTPERFORMS ALL FULL LENGTH RUBBER DUCKS

> FOR DEALER LOCATION OR TO ORDER CALL:

(714) 268-0720





TUNED ANTENNA CO.

9520 Chesapeake Dr., #606 V 57 San Diego, California 92123

FULL 1/4th WAVE - All Bands! Automatic Selection with proven Hi-Q Traps. 3 Models-ALL self supporting - Ground matic Selection with proven Hi-Q Traps.

3 Models-ALL self supporting - Ground or roof mount. HEAVY Double wall seamless Aluminum lower section - HI STRENGTH FIBERGLASS TUBING OVER -ALL. NO WOBBLY, LUMPY TRAPS - NO UNSIGHTLY CLAMPS needed - Same size all the way up - Traps hidden inside. You can use it in a 1 ft. sq. Backyard! Neighbors will never know this is a Hi-Power ALL Direction DX Antenna. FOR APART-MENTS, ROW HOUSES, MOBILE HOMES - CONDOS etc. where minrimum space and neat appearence is MANDATORY! Instant "Drive in" ground mount (included). Use with or without radials (included) (All angle roof mount - Extra) COMPLETELY PRETUNED - NO ADJUSTMENTS NEEDED EVER! NO TUNER NEEDED Over All Bands (except 80 meter - 400 KC) SWR 1-10 2-1 at Band edges, Stnd, SO239 connecter - 50 ohm for any length RG58U - RG8U feedline. Matches ALL MAKES TRANS CIEVERS. 2000 Watt PEP. Input power. Shipped - PREPAID IN input power. Shipped - PREPAID IN USA. Assembles in 10 mln. using only screwdriver. WEATHERPROOF!

No.-AVT80-10 5 Band 29'9" \$169.95 No.- AVT40-10 4 Band 19'3" \$119.95 No.- AVT20-10 3 Band 11'6" \$89.95

SEND FULL PRICE FOR PP DEL IN USA (Canada is \$5.00 extra for postage, clerical, Customs etc.) or order using VISA, MASTELLI MASTER CARD or AMER-EXPRESS. Give Number ICAN EXPRESS. Give Number and Ex. date. Ph 1-308-236-5333 9AM-6PM weekdays. We ship in 2-3 days. Prices will increase, so order NOW AND SAVE. All Antennas Guaranteed for 1 year -10 day money back trial. If returned in new condition. Free Inf.

WESTERN ELECTRONICS Dept. A7 -5 Kearney Ne, 68847



Fig. 1. The dots here represent possible high-risk areas which require crisis relocation plans.

in Fig. 1, which is a map of cities most likely to receive direct hits in an all-out nuclear war

The idea of these home cities being targets of some foreign nuclear power is not a pleasant thought. But in a world of increasing tensions, there no doubt will be an increased interest in our praying for peace, and also preparing for our own personal defense in the event our world leaders some day fail to keep the peace.

As an alternative to hiding in big-city shelters, planners suggest that it may be better to move people out of the crucial areas where devastation is most likely to occur. (Fig. 2 shows the sphere of effect for each 1-megaton device.) This plan is apparently patterned after a Russian plan discovered several years ago.

According to a recent publication of the Federal **Emergency Management** Agency, which now handles civil defense, the new plan is as much a negotiation plan as anything. They feel that in a game of superpower brinksmanship, where each side will see just how far the other will go before "pushing the button," the Russians would most likely evacuate their cities as a defense mechanism before launching an attack on us. Naturally, the planners feel our intelligence sources

would let us know of the evacuation. At that point, we would rely on our country's availability of rapid transit and family cars to completely evacuate before the Russians do. We would then declare that since we're safe and they're not, they should back off and forget about blowing us to oblivion.

There are some good points about the plan. It is true that the United States has great versatility due to our widespread use of private cars, while the Russians cannot afford to have a car in every garage and would need to rely on trains, buses, and "marching routes" to move their people 30 to 200 miles from major cities. An illustration of their plan is shown in Fig. 3. The weather, however, complicates survival, as shown in Fig. 4.

Calculating the cold hard facts and the alternatives of attack plans, civil-defense authorities in the US figure that if the Russians attacked before evacuating, they would lose about 100 million civilians. On the other hand, if they evacuate first, they would lose a mere 20 million.

A non-classified Federal Emergency Management Agency report issued in October, 1980, states five key points about a Soviet attack strategy.

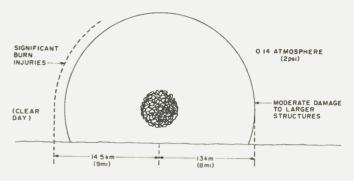


Fig. 2. Expected effects of 1-megaton air blast.

"1) The Soviets probably have sufficient blast-shelter space in hardened command posts for virtually all of the leadership elements at all levels (about 110,000 people).

2) With a few hours of warning or less, the Soviets would suffer over 100 million casualties, but a large percentage of the leadership elements probably would survive.

3) With 2 or 3 day of preparation, the Soviets would suffer less than 50 million casualties

4) With a week (or more), they would suffer casualties in the low tens of millions.

5) Therefore, the critical decision to be made by the Soviet leaders in terms of sparing the population would be whether to evacuate cities. Only by evacuating the bulk of the urban population could they hope to achieve a marked reduction in the number of urban casualties."

The same reasoning applies to the United States. The most horrifying part of the statistics is that at the very least we're talking about tens of millions of lost lives. And that doesn't count radiation sickness, burns, exposure, starvation, etc.

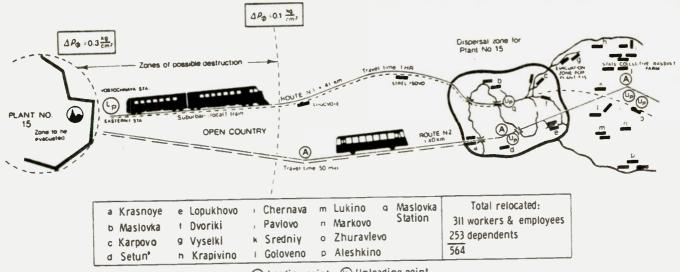
The United States system was scheduled to be in place for most all cities during 1981. Under the system, planners believe that 80% of our population would survive to rebuild. Again,

they do not estimate the aftereffects of such a disaster on the survivors of any nation.

Even after the plans are completed, there will be much additional work to be done: Shelters need to be constructed; managers need to be trained; tests of the system must be made, followed by evaluation of the tests and redirection based on the results of the tests.

Amateur radio is not mentioned in the FEMA publication sent to me regarding the crisis relocation plan. The response I received from an FEMA official states, "Those amateur radio operators who operate with Radio Amateur Civil Emergency Services (RACES) are still a very important part of civil preparedness. RACES licenses as such are no longer being issued by the FCC, but each RACES operator uses his own call letters. However, these persons must be recognized as part of the civilpreparedness organization in order to operate during emergencies under the auspices of RACES. Any RACES planning should be done with your own state of Iowa and the FCC."

Such planning is of little consolation to the residents of a state when they find out that nearly all of the state's (lowa) 4,000 hams cannot operate, and the few licensed to operate the state's RACES station left the state one day ahead of a nuclear attack.



(Loading point (Unloading point

Fig. 3. According to the Federal Emergency Management Agency, this diagram shows Soviet plans for a crisis relocation program. The plan calls for dispersal of the population and daily commuting of workers to their places of employment.

By comparison, the May, 1980, issue of 73 Magazine carried an article which described amateur activities when about 300,000 people came to Des Moines, Iowa, for an afternoon visit with Pope John Paul II. More than 150 local and statewide amateur radio operators provided excellent health and welfare services that day. The ratio of ham operators to population was about one amateur station for every 2,000 people. A substantially greater ratio was provided in areas where the sick and invalids were.

The situation in Des

Moines was perhaps the best possible test of a crisis relocation program anywhere in the world since planners considered the notion of relocating hundreds of thousands of people. It was a complex program which was not easily undertaken. But on the specific point of supply of amateur radio operators, if the same ratio of amateur radio stations to population were applied to a national crisisrelocation program, one out of every three amateur radio stations in this country would need to be on the air in some assigned duty all the way from two meters through 160 meters. CW,

FM, and SSB, in hundreds of orderly, planned, and tested networks, would be needed.

It is extremely unlikely that the present RACES system could come close to meeting the needs. As of December, 1979, there were only 610 officially licensed RACES stations on the FCC's books. We would need no less than 112,000 dedicated patriotic and very brave volunteers and their equipment.

The time is definitely here for amateurs to approach their local civil-defense authorities and the FCC to have this now-sophisticated service available on a widespread basis to every interested amateur radio operator in the event of a national emergency. Amateur radio is the only service which can provide a most-reliable communications system under severe circumstances when, for example, the entire telephone system would be rendered totally useless, merely because major switching locations would no longer exist!

Ham radio operators should be encouraged to improve their Morse-code capabilities, because under such strenuous situations, when even an amateur system may reach its peak in traffic-handling capabilities, every cycle of bandwidth of spectrum space is vital to the proper completion of the task. Currently, only CW operation can offer a bandwidth of just a few hundred cycles.

Right now, none of us, in our wildest dreams, can imagine how horrifying the world would be after a nuclear war. Our surviving population would need all the possible assistance that could be mustered, including medical supplies, food, and shelter, to name only a few. The existence of the top-notch amateur system like the one we now have could be the single most important item and could provide the key to our success.

In part II of this article, I will provide some details on just what can be done at each of our ham stations to lessen the danger to our communications systems. Some methods are simple, others incredibly expensive, but all of us can do something.

Acknowledgement

Figs. 1 through 3 are from US Crisis Relocation Planning, Federal Emergency Management Agency, 1980.



Fig. 4. This is one of many possible distributions of fallout from a nuclear attack on the United States. The actual distribution would, of course, depend on the location and number of actual strikes and weather conditions.

AWARDS

Bill Gosney KE7C Micro-80, Inc. 2665 North Busby Road Oak Harbor WA 98277

AWARD DIRECTORY

Countless letters and phone calls have been received regarding a proposed award directory, supposedly being sponsored by this magazine. To set the record straight and to avoid any further confusion, allow me to say that such a 73 publication just does not exist. That, of course, does not mean one will not be available in the distant future!

To attempt such an endeavor. the compiling of precise and upto-date information becomes paramount and obviously the most difficult task. Unfortunately, too often, the author of such a publication has to be at the mercy of the various amateur radio clubs and organizations to provide him with the necessary input to make such a volume a reality. However, due to the apparent lack of interest of so many to submit information about their respective awards programs, we have almost discounted the idea altogether. Those who are theory-oriented will understand that no input is directly proportional to negative

However, to preserve the well-known Wayne Green tradition, "never say die," another attempt will be made to remuster the readership for their help to fill this void in our award files. We could use data on any award program you or your local club may be sponsoring, as well as any information regarding other award programs you may be aware of.

When you forward the various rules for each award, be sure to include an original of each award certificate so that it may be published in its entirety. After all, this is free advertising, ladies and gents! Don't you realize the exposure you'll be getting? The fact is, you will not have to pay \$1500 per page as all advertisers have to just to get their message across to the readers. Take advantage of this unbelievable offer which only Wayne Green himself could ex-

tend to the readers of the most popular magazine in the hobby!

Send your award program rules and original award certificates directly to: Awards Directory, Attn: Bill Gosney KE7C, 2665 Busby Road, Oak Harbor WA 98277. Do not delay—send me your input today. Then, over the months ahead, perhaps we can put together the directory you've all been waiting for.

INTERNATIONAL AMATEUR RADIO SOCIETY

The International Amateur Radio Society (IARS) is an achievement, educational, public service, and amateur radio honor fraternity. It is the parent organization for the International Certificate Hunters Club (CHC), the International Shortwave Listeners Certificate Hunters Club (SWL-CHC), the International Amateur Radio Journalistic Society (IARJS), and the International Flying Hams Club (FHC), along with many affiliated subdivisions worldwide called either chapters or amateur radio associations.

The IARS publishes the International Amateur Radio Society Annual, which incorporates The Directory of Certificates and Awards, copyrighted internationally. The IARS also publishes the newsletter Dialog, through the IARJS, and the newsletter Xtra, the official house organ which reports news, special events, DX forecasts, and other items of interest to all members.

Through the CHC, the IARS sponsors many operating events, community services, achievement awards, and onthe-air nets. The IARS and its affiliates do not engage in partisan politics, but do take interest and action with regard to matters concerning the world's radio amateurs. It seeks to assist and cooperate with the many national amateur radio organizations (such as the ARRL, RSGB, JARL, etc.) in nations the world over. Although we may not always agree with what or how they do things, we acknowledge their efforts and lend them our support and participation.

The purposes of this organization are:

- to create and maintain an international communications system composed primarily of on-the-air amateur radio networks for all amateurs;
- to institute educational training programs and activities designed to advance the radio amateur's operating proficiency and technical knowledge, with emphasis on onthe-air gentlemanly conduct and compliance with the intent and interest of applicable national regulatory laws;
- to institute worldwide educational programs promoting improved human relations, international goodwill, and fellowship among men and women everywhere, without restriction or discrimination as to race, creed, color, national origin, political views, or religious belief:
- to promote the concept that shortwave listeners (SWLs) are fraternal kin to licensed amateurs and should be included in their programs and affairs;
- to promote the general welfare and survival of amateur radio as established under the International Communications Treaty;
- to publish educational books, magazines, newsletters, and literature in fields relating to international amateur radio; and
- to provide a comprehensive awards program, through the CHC, and to encourage and document the communication skills displayed by licensed radio amateurs and shortwave listeners.

The IARS, IARJS, CHC, SWL-CHC, and the FHC were created by Clif Evans K6BX in 1960 and have been protected as part of the copyrighted works of the Directory of Certificates and Awards. At the time of OM Clif Evans' death, the IARS, IARJS, CHC, SWL-CHC, and the FHC, along with 100 chartered, affiliated subdivisions called either chapters or associations, had over 22,000 members on the rolls, representing over 250 countries from all six continents.

They are making every effort possible to contact all of the members they have lost touch with since the death of Clif Evans and the closing of the old headquarters. Individual notifi-

cation has been sent to each member via the bureau, and new club literature has been sent (via air mail) to all previous officials and office holders along with many national organizations and radio clubs around the world.

They look forward to all of their members around the world returning to active status.

The International Amateur Radio Society Annual is a yearly publication containing operating information and technical data, schedules of coming events of interest to the amateur community, net listings, DX tips. and much more. Included in the IARS Annual is The Directory of Certificates and Awards, the most comprehensive digest and guide to award-hunting ever offered to the amateur. The IARS Annual is also the organization's yearbook, offering a retrospective view on the past year and a look into the coming year, complete with IARS information on rules, codes, membership listings, and other items of interest to both the membership and amateurs at large.

The IARS Annual is published, revised, and updated annually in November, and covers in depth those topics not found in other handbooks. No amateur radio library is complete without it!

IARS Divisions Defined

IARJS: an international organization that provides a free and uncensored outlet for ideas. opinions, and proposals on behalf of amateur radio, through articles submitted by its members. These articles appear in the IARJS newsletter, Dialog, which provides its contributors an opportunity to inform radio amateurs throughout the world of conditions and situations affecting amateur radio. Dialog is a forum in which journalists and editors from around the world can exchange thoughts, ideas, and opinions on all matters concerning the future of amateur

CHC: an international organization created to maintain an international communications system composed primarily of on-the-air amateur radio networks for all amateurs. The CHC also provides a comprehensive awards program and a vehicle for the procurement of awards from the many organizations around the world. Through its

system of networks, it provides the availability of contacts necessary for the achievement of these awards.

SWL-CHC: a mirror image of the CHC. SWL-CHCers seek the same achievement as radio amateurs except on a heard basis. All radio amateurs are also SWLs in half of all they do on the bands and are invited to participate in this division. The SWL-CHC also can provide the callsign necessary for QSLing through the bureau.

FHC: self-explanatory. Membership is available to any licensed radio amateur or SWL who holds, or has ever held, any nature of pilot's license or designation: aircraft, lighter-than-air vehicle, space, or glider.

Net Activity

CHC nets are 10, 15, 20, 40, and 75 meters as the demand dictates. Some of our nets are: CHC DX net, 0200 to 0500 UTC, 14.298 ± QRM, daily; CHC DX net, 1900 to 2200 UTC, 21.370 ± QRM, daily; and CHC Pacific family hour, 0000 to 0300 UTC, 21.370, daily.

Old CHC/New CHC

If you were familiar with the previous organization under Clif Evans K6BX, you will notice that they have instituted some drastic changes in both the way the club is handled and its value system. The new organization bears little resemblance in many areas to its predecessor, and they are sure you will find the changes to your liking. It is a blend of old and new and should be worthy of your review.

Membership is not a requirement for participation in either the awards program or any net activity. Membership is available with each division independently. Inquiries regarding membership are solicited. A bona fide interest in amateur radio is the only essential qualification (unless otherwise specified). When membership is attained, a membership number is issued which one holds forever regardless of change in name, call, QTH, class or license, or status of membership. Membership numbers and certificates are issued independently by each division. Membership in one division does not constitute membership in another.

Dues are payable during the first month of each year, January 1-31, following initial joining.

Failure to pay dues will result in the member status being changed to inactive. Inactive members do not receive the newsletters, special club services, or voting rights when applicable. Inactive members always retain their original number. A member can go inactive in one division and still stay current in another. Payment of only present year's dues (not past) will restore any member to active status.

Newsletters are included with each membership, but are only available to members on active status. Articles are solicited from the members. They welcome information on all subjects pertaining to amateur radio, including hints and kinks, your local club's activity, awards issued by other organizations, etc.

Certificates of membership are issued to each new member with the approval of their application. They are of the highest quality and are very worthy of display.

Fees/dues for the IARS, CHC, SWI-CHC, and FHC are as follows: joining each division—\$6.00 (overseas—\$7.00, no prorating); yearly dues, each division—\$4.00 (overseas—\$5.00), all due Jan. 1st.

For additional information about this complex organization, address all inquiries to: Scott Douglas KB7SB, PO Box 46032, Los Angeles CA 90046.

CENTER OF POPULATION AWARD

The geographical population center of the USA is close to St. Louis MO. To achieve this award, work one station in each state which borders Missouri.

Work one station in Arkansas, Illinois, Iowa, Kentucky, Kansas, Nebraska, Oklahoma, and Tennessee, plus one station in St. Louis MO. Send list showing calls and log data plus \$1 to Dean Cowden KKØV, 2317 Lee St., Poplar Bluff MO 63901.

USA AWARDS PROGRAM

There is no limit to the frequency this award is issued an applicant. An applicant can work any band or mode of operation. Endorsements are \$1.00 each. Application for this awards program should be made to Scott Douglas KB7SB, PO Box 46032, Los Angeles CA 90046.

The Worked All United States Award is issued in four classes. Class AA is for DX stations only and requires the applicant to work all 50 US states. Class A1 is for domestic stations and they, too, must work all 50 states for this class of award. Class A2 requires 40 states be worked while class A3 requires 30 states be worked and confirmed.

There is a Double Worked All States Award and the only requirement here is that you work two separate stations in the required number of states for the class of award you are attempting to pursue.

Likewise, there is a Triple Worked All States Award for which you must work a minimum of three separate stations in each of the required US states.

While you are at it, consider the Worked US States and State Capitals Award. Here, points are accumulated for each state and capital city worked. A single point is earned for each. To qual-

ify for class A (DX only), 100 points must be earned. Class B requires 80 points, while class D requires 60 points.

To add insult to injury, included in the USA Awards Program is the Worked All States, Capitals, and Counties Award. Here again, the award is based on a point system. Each state is worth one point, two points are earned for each state capital city worked, and a total of ten points is earned for working all counties in a single state. Should you accumulate 600 county points, a trophy will be awarded. The class AA award is given for 600 points, class A for 500 points, class B for 400 points, class C for 300 points, class D for 200 points, class E for 100 points, and class F for 75 points

ALL ALASKA COUNTIES

The Moose Horn Amateur Radio Club of Penai Peninsula, Alaska, announces the availability of their award for the State of Alaska. The award, in the form of a certificate, is available to licensed amateurs worldwide.

Certificates will be issued with endorsements for special modes or bands such as: class 1 (CW), class 2 (AM), class 3 (SSB), class 4 (RTTY), class 5 (mixed mode), and suffixes A (one band) and B (mixed bands). For example, certification or endorsement for an award on 20-meter SSB would be class 3A.

To qualify for this award, applicants must make four contacts in Alaska, one for each of the four judicial districts of Alaska. Of these, one contact must be made with a member of the Moose Horn Amateur Radio Club. All contacts must be made on or after August 15, 1961. It should be noted that the present system of judicial districts will be used in lieu of counties until such time that the State of Alaska adopts a system of actual counties.

To apply for the AACA, provide a list of confirmed contacts, certified by either two amateur operators, a local radio club official, or a notary public. Forward the verified list along with one US dollar or three (3) IRCs to cover air mail return of your award. All applications should be addressed to Ken Smith KL7JFY, PO Box 1682, Soldotna AK 99669.

By the way, here is a list of the

CHC

Award Number

This is to certify that the operator of Amaleur Radio Station

Award Class

The submitted satisfactory proof of two-way communications with the required number of Amaleur Radio Stations located near the Population Center of the United States.

Date

Award Manager

Award Manager

73 Magazine • May, 1982 115

members of the Moose Horn ARC: KL7EJM, EK, EKN, EKO. FG, GIC, GJY, GNP, HHF, HQK, IEL, IFX, IN, ISO, ISP, IQQ, IQP, IZH, JDR, JFY, JL, KJ, LB, LE, NH, AL7BU, WL7ACQ, AEG, AJF, WB9NES, and VE6NH/KL7.

USS LING

On May 8, 1982, the weekend before Armed Forces Day, so as to not conflict with the operations of the Armed Forces activities, the Meadowlands Amateur Radio Association will be on board the USS Ling (SS297), docked on the Hackensack River in Hackensack, New Jersey, and will be operating under club station call N2BMN. The operation will begin on Saturday, May 8, at 1500Z and end at 2100Z. The following frequencies will be operated throughout the day, alternative between CW, SSB, and FM:

MODE	FREQ.	BAND
CW	14.060	20m
SSB	14.310	20m
CW	7.115	40m
CW	7.060	40m
SSB	7.250	40m
CW	28.110	10m
CW	28.060	10m
SSB	28.650	10m
CW	144.100	2m
SSB	144.150	2m
FM	146.150	2m
FM	146.550	2m
_		

For confirmation of QSO, please send a large SASE (81/2 x 11") to Ralph Francavilla N2BMN, 154 Redneck Avenue, Little Ferry NJ 07643.

NETHERLANDS-AMERICAN BICENTENNIAL

The Holland (MI) Amateur Radio Club will operate K8DAA plus other participating stations for the Netherlands-American Bicentennial during Tulip Time. May 12 through May 16, 1982. Operations will be in all phone bands and possibly some CW. One contact with K8DAA (club station) or two participating stations qualifies for a certificate. QSL to: HARC, PO Box 92, Zeeland MI 49464.

ARMED FORCES DAY

This year's observance of Armed Forces Day will include the operation of an amateur radio station from the United States Air Force Museum at Wright-Patterson Air Force Base, near Dayton, Ohio. Operating under the callsign K8DMZ. the station will be on the air from

1400Z to 2200Z on Saturday, May 15th. Operators will work primarily in the General class phone segments of 75, 40, 15, and 10 meters with periodic CW excursions to the Novice subbands. FM and SSB operations on 2 meters also are planned. The specific frequencies to be used will depend upon existing band conditions. To commemorate the event, the Museum will issue a special certificate for each two-way contact. This will be the first time an amateur radio has operated from the Museum in conjunction with a special event

First established in 1923, the United States Air Force Museum is the oldest and largest military aviation museum in the world. It is located six miles northeast of Dayton at historic Wright-Patterson Air Force Base and is close to the Huffman Prairie site where the Wright Brothers conducted many experimental flights following their first successful powered flight at Kitty Hawk, North Carolina.

For further information, contact: Mr. Joe Ventolo, USAF Museum, Wright-Patterson AFB, Ohio 45433, (513)-255-3284, or the Museum's Public Affairs Officers, Dick Baughman or Linda

GATEWAY TO THE WEST ACHIEVEMENT AWARD

Work stations in states through which the Lewis and Clark expedition passed. Work one station in each of the following states: Idaho, Kansas, Montana, Nebraska, North Dakota. Oregon, South Dakota, and Washington, plus one station in St. Louis MO. Send list showing

calls and log data plus \$1 to Dean Cowden KKØV, 2317 Lee St., Poplar Bluff MO 63901

CAPE HATTERAS LIGHTHOUSE I

The weekend of May 15 and 16, the Rockingham County ARC will be operating from the Cape Hatteras Lighthouse on the outer banks of North Carolina. This lighthouse, which at 208 feet is the tallest brick lighthouse in the country, is designated as a national historic landmark and is seen by over a million visitors each year. But this beautiful sentinel is in danger of falling victim to the Atlantic's turbulent forces. Once 1500 feet from the shoreline, it now stands less than 70 feet from the water-despite various efforts to control the erosion.

The RCARC hopes its mini-expedition will help to draw national attention to this graceful and historic landmark. Operating frequencies will be 30 kHz up from the bottom of the General portion in each band, both phone and CW.

CAPE HATTERAS LIGHTHOUSE II

When the Cape Hatteras Lighthouse was completed in 1870, it was 1500 feet from the shoreline. Today, it is 70 feetand closing. The Cary Amateur Radio Club, Cary, North Carolina, will draw world attention to the peril of this keeper of the "graveyard of the Atlantic." On May 29-30, whether the lighthouse is still standing or not, Cary ARC members and friends will put two HF stations on the air from a site close to "the big candle." The targeted time for operation is 9:00 am (1300Z),

Saturday, May 29, to noon (1600Z), Sunday, May 30, 1982. Operation may start sooner and last longer, depending on conditions and people power.

Planned frequencies for operation are: CW-3552, 7052, 14052, 21052, and 28052 kHz; SSB-3988, 7288, 14288, 21388, and 28588 kHz. The callsign will be NB4L (New Blood for Lighthouse).

Every station making a contact with NB4L during the special event can receive a commemorative 8.5" x 11" certificate by sending an appropriate SASE (1 oz., folded or unfolded) with QSL card containing the correct log information to Chuck Davis NB4I, 304 Atchison St., Garner NC 27529.

There is a public effort to raise funds to save the Cape Hatteras Lighthouse from the onslaught of the Atlantic. While many of the Cary ARC members may favor that project, this speclal event is only meant to focus attention on the peril of the Lighthouse. There is no connection with any fund raising.

SECOND ANNUAL COMMEMORATION OF MT. ST. HELENS ERUPTION

W7AQ, the Yakima Amateur Radio Club, will operate a special event station in commemoration of the second anniversary of the eruption of Mt. St. Helens in Washington State.

On May 18, 1980, at approximately 8:32 am local time, Mount St. Helens, located in southwestern Washington State, erupted violently. The 9677-foot summit was reduced to 8364 feet. A crater 2100 feet in depth was produced. Over one cubic mile of matter was thrown into the atmosphere.

Yakima, Washington, is located 80 miles northeast of the volcano. W7AQ was starting its hamfest activities that morning. By 10:30 am, the sky became as black as midnight. The light of the sun would not be visible until the next day.

Over 600,000 tons of volcanic dust and ash, which covered the city of 50,000 up to one inch in depth, was removed by cleanup over the next several weeks.

Join us in commemoration from May 16 at 1800 to 0200 of May 17 UTC. Frequencies will be 25 kHz up from the bottom of the General phone edge, ± QRM and band conditions. CW will be up 25 kHz from the Novice band



edge, ± QRM and band conditions and at 14.050 ± QRM and band conditions. A QSL will be available for an SASE. Send QSLs to: W7AQ, Yakima ARC, PO Box 9211, Yakima WA 98909.

MEMPHIS TN

The Memphis (TN) Radio relay Club will operate on May 22 and 23, 1982, for a weekend of the sixth Memphis in May Festival. Frequencies: CW-7,125 kHz ± QRM and 14,180 kHz ± QRM; SSB-7,280 kHz, 14,305 kHz, 21,400 kHz, 28,650 kHz, and 146.52 MHz ± QRM. Operating hours: 1400-2000 UTC, May 22, and 1200-1800 UTC, May 23, 1982. Special certificates will be issued for confirmed contact and large 9" x 12" SASE sent to N4ERU or N4CWS, 2071 Victoria. Memphis TN 38116.

PORT JERVIS, NEW YORK

The Orange County ARC will operate WB2TSA to celebrate the tenth anniversary of the club and the diamond jubilee of the city of Port Jervis, New York, on May 29 from 1400-2200 UTC and May 30 from 1400-2000 UTC.

Frequencies 10 kHz up from lower general phone bands. QSL for SASE to OCARC, PO Box 434, Cornwall-on-Hudson, New York 12520.

DOGWOOD FESTIVAL

The annual Dogwood Festival celebrated in Fairfield, Connecticut, will also be observed on the air by members of the Greater Fairfield Amateur Radio Association with its Dogwood Festival QSO Party on Saturday, May 8th. Members of the club will operate on six amateur bands with the club call WB1CQO and explain the significance of the festival, which marks the blossoming of the 30,000 pink and white dogwood trees in the town of 55,000 persons. Fairfield's Dogwood Festival began in 1936, although the original trees were imported from Japan in 1895 and earlier. Thousands of visitors flock to see the pink and white blossoms in full bloom during May.

WB1CQO will be on the air May 8 from 1300-2200 UTC (9:00 am to 6:00 pm) EDST. A special commemorative QSL card will be available to confirm each QSO.

Dogwood Festival stations will operate on these SSB frequencies: 3.975, 7.235, 14.330, 21.420 and 28.710 MHz. FM operation: 146.55 simplex.

Special QSLs will be sent upon receipt of an SASE or IRCs to QSL manager Grace von Stein KA1JT, 248 Euclid Avenue, Fairfield CT 06432, USA.

BISHOP MULE DAYS

The Bishop (CA) Amateur Radio Club will operate KA6AMT from the mule capital of the world, Bishop, California, on May 31st in recognition of the annual Bishop Mule Days celebration.

Frequencies: Phone—3.905, 7.240, 14.295, and 146.34/94. Certificate for a large SASE sent to Bishop Amateur Radio Club, PO Box 1024, Bishop CA 93514.

TIMBUCTOO

A special event station will be operated by the Yuba-Sutter Amateur Radio Club from the historic gold rush town of Timbuctoo, located in the mother lode country of California's Sierra Nevadas. Listen for callsign N6DDP from 1700Z May 15, 1982, to 0100Z, May 16. For a commemorative QSL, send an SASE to Y-S ARC, PO Box 1169, Yuba City CA 95992. Frequencies: 28.620-.630, phone; 21.150-.160, CW; 14.310-.320, phone.

MOSCOW OLYMPICS

The Moscow, Tennessee summer "Olympics" will be held in Moscow on May 14, 15, and 16, 1982. Communications for this annual event will be provided by the Mid-South VHF Club of Memphis. A special events station, KU4K, will be operating SSB from the site on 28.8, 14.28, and 7.2 MHz. There will be an OSCAR station in operation as well. Amateurs contacting KU4K are invited to QSL via Box 88, Moscow TN 38057. The summer Olympics is a benefit educational fund for the children of the men who lost their lives in the aborted Iranian hostage rescue attempt. Last year over \$30,000 was raised for the benefit of approximately 17 children.

W2NSD/1 NEVER SAY DIE

editorial by Wayne Green

from page 8

against the speed of the brain and are stopped.

Once this limitation was understood, it made sense to stop trying to learn code with the old system. Articles were written about it and new code courses devised to get around that old slow method and the resulting plateau. I tried to get the ARRL to recognize the futility of their old system but got nowhere. Hams had always learned code that way and they were not going to change.

After giving up on the ARRL trying to help hams learn the code, I sat down and made up my own code tapes, using the new, much faster and easier, learning system. I brought these out on cassettes as the 73 Blitz

Code Course. I soon was getting letters from thousands of new hams thanking me for breaking the situation for them. Many had tried and tried the ARRL tapes and had thought they were never going to learn the code. Now they found that within a few hours they were on top of it.

My "Genesis" cassette starts off the beginner with the simplest of code characters, starting with E, I, S, and H. Then, instead of going on to the rest of the 26 letters, I immediately start sending simple words. These characters are each sent at 13 wpm speed, right from the start, thus reinforcing the sound of the character. The letters are spaced for five wpm copying.

The quick change to sending words gets the student used to success. Simple messages are

being copied within minutes of starting to learn the code. This is a tremendous psychological boost.

The first one-hour tape teaches all of the letters, numbers, and punctuation marks, complete with some cute messages to make the learning experience fun. Many people are thus able to master all of the needed characters within a couple of hours of work with this tape.

The next step is my "Stickler" tape. . . again with all characters sent at 13 wpm speed, but spaced for six wpm throughout. By standardizing on 13 wpm sound patterns, the groundwork is laid for passing the 13 wpm exam. The "Stickler" is all fivecharacter code groups and has been designed by me to be as frustrating as possible. By the time you are able to copy this code tape 100%, you should be able to breeze through any FCC exam for 5 wpm, half drunk and in your sleep. Many hams tell me that by the time they can handle this nasty tape they can copy 13 wpm of clear text with no prob-

I want to be sure that my students are overtrained. The test, particularly if it is in front of an FCC examiner, can throw even a normal person into panic. Well, there is nothing which calms the nerves as much as sitting down to do a code test and having the code sound like it is coming at two wpm. It's all in the psychology.

For the next test, I have the most miserable tape you've ever heard. The "Back Breaker," at 14 wpm, will drive you right up the wall. You won't believe what a bastard I am until you try my "Back Breaker" tape and suffer. Heh, heh. But again, when you sit down for 13 per in plain text you will not believe how slow it sounds. Many students start laughing when they hear it, losing all their tensions.

Every now and then someone writes in asking for a copy of the code groups on my cassettes. I flatly refuse to send them a copy. The reason is simple. . . I don't want them using the tapes to test code-copying speed. The system is to use the tapes, picking out the characters you recognize. You keep working at this until you automatically copy all of them. You'll know full well

73 Magazine • May, 1982 117

when you miss one, so you don't need a cheat sheet to check. I want you to practice without the pressure to perform. Such pressures take all the fun out of code. Learning the code should be and can be fun. The more you can do to make it fun, the faster you are going to learn it. The more pressure you put on yourself, the longer it is going to take and the more unpleasant it is going to be.

The fact is that a skill with the code is a lot of fun to have. I'm hoping that we can eliminate the pressures entirely by getting the code test out of the ham license requirements, replacing it with a technical exam which means something. Then I think we will have a lot more hams developing their code ability... and enjoying it.

For the Extra class license, I have a 21 wpm cassette. Once you can handle this one you will be able to copy plain language at almost 30 wpm.

From a practical point of view there is little difference in learning the code at 13 wpm, 20 wpm, or even 50 wpm. The process is about the same and the length of time it takes to master any of these speeds is about the same. We have had some interesting experiments with starting newcomers right out at 50 wpm... and succeeding!

The 73 code courses are available from us by mail order. They are also stocked by most ham stores. These stores are still selling the ARRL course...the one which I feel has lost us several hundred thousand hams. Many clubs are still taking hour after hour, struggling with the 1930s code system from the League. Modern ideas sure are difficult to get across.

FIGHTING BACK

Every now and then I get a stroke of inspiration. The other day, while I was sitting in the lounge of a restaurant waiting for my name to be called to get a table, a chap next to me started smoking a cigar. Being, as you may know, a non-smoker, I had immediate need of a gas mask. Cigarettes are annoying, but a cigar or pipe is just too much. I got up and went to another restaurant.

There must be some way to 118 73 Magazine • May, 1982

fight back. There really has to be a way. That was the train of thought that brought on one of my all too few strokes of semigenius. If these turkeys can stink up the air I have to breathe, what's wrong with me stinking right back at them? How about an aerosol can of stink?

The first thought was to see about getting some cans of methane. Then I could sort of spray it and pretend that I fired back with a built-in weapon. But, alas, that might get ignited by the cigar or pipe and blow both of us to smithereens. No, the stink should be as offensive, but not be explosive. Perhaps skunk juice or hydrogen sulphide (rotten eggs). Yes, that would do it.

Put out in small pocket-(purse-) sized cans, I think it would sell. We might call it FIGHT BACK. It would be the first way for non-smokers to even the score. At \$1 a can, it should sell well, Hmm, I'll have to look into this.

FOREIGN AID

One of the great benefits of amateur radio is that it allows us to sit and talk at length with hams in foreign countries. Unfortunately, few of us take the time to try to get to know amateurs in other countries, which is both our loss and theirs. Most of us are so swept up with contests and working countries that we say to hell with the chap at the other end.

I remember when I first moved to New Hampshire and went on the air. I found myself being called quite often by hams "needing New Hampshire." This quickly got to me. These chaps had no interest in me or in New Hampshire. All they were interested in was a QSL card. Now what is the possible value of a card from someone you didn't even bother to do more than casually bump into on the band? Hams needing New Hampshire seem to go out of their way not to get involved with any real conversation. They are almost always uninterested in paying any dues for the card in the way of an interesting contact. The OSL card is supposed to be the final courtesy. In this case, it is often the only courtesy involved.

Amateurs in all foreign countries run into this syndrome. In

the rare ones, they seldom run into much else. If they get fed up with non-contacts with hams in search of their pasteboards and start making contacts by calling some of the stronger stations... or hams they know. the hunters make their lives miserable with break-ins, tail-endings, and the like. If ignored, these QSL hunters can get vicious. This can diminish the fun of amateur radio substantially.

There probably isn't much that can be done about this whole lousy situation as long as the fascination continues for being high on the ARRL Honor Roll. Can I call it a dishonor roll?

At any rate, if you should want to fight the self-destructive urges to treat DX operators as mere QSL factories for your collection...providing you with an ever higher listing on an occasionally printed list in an obscure magazine and not much else to show for a lifetime of DX-ing...then perhaps you can join me in finding out that many DX hams are highly interesting people. I can tell you this: Once you start talking with them, you are sure to become addicted to it

You know that in a country where there are from one to ten hams you are not likely to be talking with a blue-collar worker. It is highly likely that you will be talking with a relatively important or wealthy person. He is also likely to be particularly interesting, if you can get him to talk.

One of the conversational openers which I've found to work has to do with asking about their country. From there, I just sit back and listen. You know, it wouldn't hurt you to invest in one of the almanacs and read up on some of the smaller third-world countries so that you'll have some questions to ask which show more than a casual interest.

One of the subjects which may interest you has to do with aid funds the country is probably getting from ours. This can bring about an interesting conversation in some cases. . . and embarrassed silence in others. I have the advantage of getting around to visit hams in many of the third-world countries, so I ask about foreign aid when I visit them. . . and find many open

to give vent to their feelings about this.

Since this is where I was heading when I started, it isn't exactly a digression. This business of foreign aid has been bugging me for a long time. The way the situation is set up right now, this money is wasted for the most part. It doesn't have to be.

As I wrote recently, the heads of a great many of the thirdworld nations are kept in position by virtue of the money they are able to grab for their supporters. Even the poorest of countries can be bled further by these pirates. But they are expert at working on the sympathies of the wealthier nations to get aid funds. The US is a particularly good sucker for this. Rarely does even 10% of this "aid" money accrue to the benefit of the poor people of the countries.

Presuming that Uncle Sap is going to continue to try to buy friendship (a commodity which seemingly can't be bought) with handouts, we could at least send aid which would be more difficult to turn into cash and at the same time provide some feedback of the money to US industries. My proposal is for future aid to take the form of goods, not cash, and that this should be goods from small business manufacturers rather than the big corporations. That would keep most of the lobbyists out of the pork barrel.

When we send cash, the most desired commodity, to these countries, most of it ends up in Switzerland without even coming near the people for whom it was intended.

Getting back to amateur radio, as you talk with the DX amateurs I think you'll find them enthusiastic for you to visit them. And I've found that a surprisingly high percentage of these amateurs manage to get to the US now and then. See if you can get them to include a day or two visiting you. Then you'll be able to find out a lot of things which they really couldn't talk about over the air.

Remember that 97.1e has to do with your ability to contribute to international goodwill. Pileups and tail-ending are not likely to do this. Presenting the friendly face of America to the world will. It's up to you whether we look like ugly Americans or not.

LETTERS

"CRACK THE WHIP"

First of all, I do enjoy your magazine and respect your right to an opinion on various topics (although sometimes I disagree), but on this business of a code-free license, I must make an objection.

I don't understand how Japan can have so many more amateurs than the US when the current Callbooks don't support this statement. But regardless, I will accept your word as you are in a better position than I am to know.

In my opinion, the reason why the US is declining in new engineers and high technology is because the youth of America is not made of the same fabric as that of our oriental brothers. At age 30, I am currently enrolled in an electronics program at a local community college and It is my impression that most of the "fresh-out-of-high-school" crowd are there merely because of parental pressure to get a degree. This school has one of the most thorough and modern electronics programs in the state and can compete equally with any big university on the educational level.

But the fact still remains that most of the younger students are "just going for a degree" and could really care less about the field they are pursuing. Possibly at one time they happened to open up a transistor radio, marveled at how it could do what it does, and decided this would be a less boring field than, let's say, social science or psychology.

The Japanese seem always to do things a little better, kind of a oneupsmanship, if you will, than their counterparts of the west. It is because they want to, Wayne ...not because someone is standing over them with a whip!

If there is a minute problem with lids in Japan, what with their code-free licensing, that doesn't necessarily mean the same will hold true here.

You have stated that our technology could be much improved by techniclans and engineers that were "sparked on" by being exposed to amateur radio during their youth. Well, if this is the

case, then why didn't this happen with the Citizens Band service of the past? You couldn't have an easier way to get a ticket and get on the air than just to send off to the FCC for an instant license. Granted, a lot of superior hams graduated from the CB ranks and a lot of them probably went on to become technicians and engineers, but you know as well as I that the overwhelming majority did not. And look what the CB service is now without the discipline! Notice the emphasis on the word discipline? Learning code is a matter of discipline, period! There is no other word for it; that is it, in black and white. The Japanese are disciplined. As a matter of fact, they are noted for it. Maybe that is why they can handle a code-free licensing program without any problems.

How would you compare American youth to Japanese youth? Is one better than the other? No, but one is more disciplined. In WWII, we destroyed Japan and rebuilt it and, as a consequence, they became more disciplined. Given that fact, who do you think would be more arrogant? We have enough arrogance on the bands already. Let's try to get more discipline on the bands and not open up the floodgates for more arrogance. I don't think your theory holds too much water, Wayne. I teach new Novices and they can learn the code and enjoy doing so. It's just a matter of presentation and a little discipline.

It's been a while since this country has led the industry and I'm afraid it will be a lot longer until we can change the attitude of the people, especially that of the youth. Besides, if the overwhelming majority of hams today don't prefer a code-free license, why fight it? This is supposed to be our service, isn't it? We should have some say about how we want it! There will always be enough people to keep us a viable commodity on the FCC "exchange." And those are the ones we want. Disciplined!

Dave Peckham KD9D Decatur IL

Dave, such a bunch of questions! Good ones, though, so let

me tackle them one at a time. First, regarding the Callbook. If they listed only the Extra class US hams, the US Callbook would be small, too. The Japanese Callbook is huge because they list all classes of licensees ... over half a million of them. Now, about American kids and technology...the magic happens in the teen years. In the past, about 75% of the new hams were teenagers, with the old ARRL polls showing 50% being either 14 or 15 years old. There is now and there always has been an enormous difference between the type of engineer we get from dedicated teenage hams and from people who decide to just go for a degree. That's the same now as it always was and the chap who goes for a degree is usually a grave disappointment by comparison. Boy, I've known a lot of

Now about CB. Dave, think about it. .. the mess is awful, with piles of interference, contacts which are even more boring than most ham contacts (yes, I know that's hard to believe), bodacious signals, and so on...how do you honestly expect anything good to come from such an incubator? The few CBers who managed to be salvaged by friendly hams are a blessing to us and to CB, but they are few, with most of those exposed to CB recoiling from the gore. No, there is a world of difference between an interference-hassled contact on one of the CB channels and a half-hour rag chew with someone in Germany or Australia, so please don't try to equate the two in your mind.

The Japanese aren't any better than we are. They just went the right way when we went the wrong with that foolish attempt to return to prewar Class A and B licensing in 1963. We now know how to fill our bands with crazies. . .use a code test and let Bash do away with the technical requirements with his books and blitz one-day memorization bashes. If you want garbage, you know how to get it. And Dave, remember that in 1969 the overwhelming percentage of the hams hated two-meter FM and didn't want to read about it or hear about it. Every now and then amateur radio needs someone to provide some leadership. I've found that in the long run people (even hams) will think things through and eventually

get away from slogan thinking and work for what is in the longrange interest of amateur radio. We really couldn't ask for more proof that the code is a total failure as far as keeping out the nitwits (my apologies to any nitwits reading this and taking offense...which is an unlikely prospect) out of the hobby. Now that we have a way to easily cheat on the technical test, all we need is a way to cheat on the code and you have what you asked for: open sesame. I want to throw out the proven loser, code, and substitute a meaningful technical entry exam. . . one that can't be bashed.

If we get our spirit up, we can beat the hell out of any country in the world. . .including Japan. We can out-invent them, out-produce them, and out-quality them ...if we decide that it is important to us. I want to get this started by getting kids infected with the ham bug when it is the easiest to pass along this infection: in high school. Dave, if we can get even half of the ham clubs to get some enthusiasm for selling amateur radio... classes...monitoring systems to keep our bands clean. . .emergency cadres so we will be ready to provide quick service for any kind of emergency. . .pressures on our high schools to start and support ham clubs...we'll be able to change the world in ten years. Or we can sulk and let amateur radio rot away the way it has for the last few years. Your choice. - Wayne.

CATCHING THE DREAM

Wayne, your editorials always ring my bell. You have the best interests of amateur radio at heart — we know that. I admire your business acumen; you are a true pioneer. I met you a couple of times at Dayton and enjoyed your magnetic and energetic personality.

Yet, agreement we don't have. You constantly compare American and Japanese amateurs to our disadvantage. Each has different goals and attitudes. The civilizations are vastly different. Japan may have no code requirement for entering amateur radio, but many Japanese amateurs are competent CW operators. I just don't believe our declining ranks results from the code requirement.

With that out of the way, what makes a prospective American

73 Magazine • May, 1982 119

radio amateur stick with it, become a ham, and advance in rank? It's not the presence or absence of a requirement. It's the degree of personal drive inherent in the individual as well as how he latches onto the opportunities that come his way. As I see it, Wayne, if he is interested, he will keep at it until he makes the grade.

If Johnnie is let off from learn-Ing how to read, Johnnie is going to be let off from mathematics and a lot of other school requirements. From what I have seen of the Japanese civilization, Hiko and Toshio are not passed for non-achievement in school. Japanese education is strict and no-nonsense.

I learned Morse code in the Boy Scouts; my high school supported an excellent radio club. While a senior, I was permitted an operating hour daily in the club station as long as my grades were up. True, I had advantages, but I made use of them and passed my exams fair and square fifty years ago. Passed my Extra class thirty years ago.

Continue to agitate against the code requirement, Wayne, but I don't think it will stop the young in heart who have really caught the dream.

Paul L. Schmidt W9HD Bloomfield IN

Paul, I agree with you. I don't think the code has much to do with our declining ranks. I think that if we can get the kids exposed to amateur radio rather than CB. . . or drugs. . . we'll get into clining ranks. The code is a loser as far as separating the wheat from the chaff. We need to get back to having this a technical hobby. If we insist on hams having an understanding of radio instead of merely having to pass a stupid code-skill test, a test which has flooded us with dregs from the pits. . .we might be able to look for some progress and have more pride in our hobby and hams. The cretins who are screwing up amateur radio are naturally repelled by 73, so I can write freely about them. You are right about education, too. . .there is much to be said for some of the no-nonsense Japanese approach as opposed to the Dr. Spock permissiveness which we have fallen into over the last twenty years. Every psychological survey shows that kids respond better to much stricter guidelines...and are

happier. But that would force the average parent to look up from the television set now and then. . . so forget it. No, if we're going to get kids out of the mess they're in, we're going to have to trap them with the fun of amateur radio. .. the fun of talking with the world...the fun of building...the fun of learning ... of experimenting... of doing things few others can do. I feel this is a tremendous resource and should be used to change our country and give it back some pride. - Wayne.

CALL FOR PAPERS

Papers are invited for the 1982 Annual VHF Conference to be sponsored on October 23, 1982, by the Electrical Engineering department, Western Michigan University. Principal emphasis will be placed on engineering developments applied to radio communication, design, and construction on the frequencies of 30 to 1200 MHz. Papers on a wide range of subjects are solicited including, but not necessarily limited to, these:

Antennas and transmission lines

Applications of microprocessors

Audio-frequency equipment used with VHF transmitters and receivers Emergency gear

Grounding and shielding Keying, break-in, and control circuits

Measurements and test equipment for VHF

Mobile and portable equipment Modulation and mixing

Narrowband voice modulation Noise reduction

Phase-locked loop uses

Picture transmission and reception

Power supplies including switchers

Production technology and model building

Propagation

Recent equipment/new apparatus

RTTY

Satellite and Moonbounce topics

State-of-the-art semiconductors, ICs, and filters with applications

Transceivers

One of the basic purposes of this Conference is to provide a maximum opportunity to present findings by those experimenting, designing, constructing, testing, and inquiring into problems and methods applicable to VHF radio. This is an opportunity for beginning or mature researchers to report their findings to their peers. We especially encourage the inexperienced inquirers to obtain some experience by presenting a paper at our VHF Conference.

Authors wishing to present papers should send a synopsis or abstract (typically one or two pages with diagrams) describing the paper to Dr. Glade Wilcox W9UHF, Chairman, VHF Conference, Department of Electrical Engineering, Western Michigan University, Kalamazoo MI 49008. Foreign authors are requested to have a US contact.

Deadline for submission of synopses Is June 30, 1982. Speakers will be notified of acceptance by July 4, 1982. Reproducible copy for the printed proceedings should be mailed to the Chairman two weeks prior to the day of the Conference.

Glade Wilcox W9UHF Kalamazoo MI

ELMER LIVES

After reading the November, 1981, issue, and noting the letters to the editor from Frank D. Windsor and Tom Taorimina, I felt that I could no longer be silent. I am an aspiring Novice who hopefully will have upgraded to General by the time you receive this.

I became interested in ham radio as a youngster, but did not have the time necessary to devote due to college, medical school, residency, and then early struggling years of practice. In November, 1981, I learned the code and began to study theory. I immediately ran into problems, and needed to discuss my problems with someone more knowledgeable than myself. One of my patients (N9ATB) overheard my predicament and offered his services. Within two weeks, he had guided me past all of the rough spots; frequently he allowed me to listen and observe at his home while he made QSOs. He administered my Novice examination for me in early January.

As I progressed and started to increase my code speed, several other hams became known to me. I also discovered that another physician in my community was a ham. KB9DD has spent many hours working with me

and has even made practice QSO tapes for me so that I could become more proficient at code and be really ready for the General exam. His assistance has been invaluable to me.

Through people like this I have come to truly appreciate the amateur radio spirit. I am no babe-in-the-woods: I have heard the foul language on 20 and am aware of the other problems that Frank and Tom illustrate. but I am certainly not convinced that things are as bad as they say. Elmer is sure alive and well here. All of the hams I know are courteous, helpful, and represent their hobby as true gentlemen. It is my privilege to join their ranks. I only hope that someday I can provide as much help and encouragement to a potential Ilcensee.

Gregory L. Darrow, M.D. Janesville WI

CHEAP-SCAN!

I read your article by Jeff De-Tray WB8BTH regarding memory scan for the TR-9000. I am the owner of one myself and, like Jeff, realized to top off a great rig surely Kenwood could have had a memory scan. Well, here's the bottom line: the TR-9000 does have a memory scan; they just haven't brought the function out to a control! I sympathize with Jeff. His memory scan cost him \$39.95; mine cost the price of one silicon diode, two pieces of wire, and some thinking.

The TR-9000 is microprocessor-controlled. (At this point, get your TR-9000 manual out.) Find the circuit diagram of board X53-11G0-11. (If you don't have a manual, rip the lid off your rig and remove the front control section by removing 4 screws, 2 on each side - allowing the front section to be moved to see and work on the board behind it.) Note Q15, the microprocessor; now all you have to do is connect pin 13 (PE-1) through a silicon diode to pin 38 (PB-1). Obviously, you won't want the scanner running continually, so a switch is needed. As some of the switches on the TR-9000 are DPDT and only used as SPST, I used the unused side of the NB switch

Trace PE-1 + PB-1 on the board 'til a suitable pick-off point is found. Then remove the front panel, remove the power/ volume control, and you will see

on the circuit board where one side of the NB switch is not used.

The result is that when NB is out, the scanner is in and can be controlled by scan and hold buttons manually. And when a signal is present, it will stop until it ceases, and then continue. If mike P/T is operated, the scanner will stop and has to be restarted manually by pushing SCAN on your rig.

A simple addition to a fine rig.

R. M. Somann-Crawford VK7RC

Tasmania, Australia

FAR SCHOLARSHIPS

The Foundation for Amateur Radio, Inc. (FAR), a nonprofit organization with headquarters in Washington DC, plans to award nine scholarships for the academic year 1982-1983. The Foundation, composed of fifty local area amateur radio clubs, fully funds two of these scholarships from the proceeds of the Gaithersburg (MD) Hamfest. It administers, without cost to the donors, two scholarships for the Quarter Century Wireless Association and one each for the Richard G. Chichester Memorial, the Radio Club of America, the Young Ladies' Radio League, the Edmund B. Redington Memorial, and the Amateur Radio News Service. The lastnamed award is new this year.

Radio amateurs holding at least an FCC General class license or equivalent may compete for one or more of these awards if they plan to pursue a full-time course of studies beyond high school and are enrolled or have been accepted for enrollment in an accredited university, college, or technical school. The scholarship awards range from \$300 to \$900, with preference given in some of them to residents of specific geographical areas or the pursuit of certain study programs.

Additional information and an application form can be requested by a letter or QSL/postcard postmarked prior to May 31, 1982, from me.

The Foundation is devoted exclusively to promoting the interests of amateur radio and to the scientific, literary, and educational pursuits that advance the purposes of the Amateur Radio Service.

Hugh A. Turnbull W3ABC 6903 Rhode Island Avenue College Park MD 20740

WOODPECKER REFORMED?

Over the past several months, the amateur bands have experienced to a varying degree deliberate interference that has acquired the label "The Woodpecker."

I have read of efforts to have this interference eliminated, by political and non-political bodies. However, all efforts in the past have not been effective. Based on the old-time adage of "if you can't lick them...", perhaps we could take advantage of this activity.

There are various propagation indicators and forecasts to aid amateurs in their efforts to communicate. Why cannot the Woodpecker be used in the same manner? It should certainly provide band-opening information, at least in some direction.

I wonder, if worldwide attention were given to this activity on a scheduled basis, perhaps the instigators of this noise might feel they are contributing too much to the welfare of others. When WWV and others give the solar-flux index, they could also give the "Woodpecker: forecast for various frequencies and times." I'm sure this information is being kept somewhere; let's put the Woodpecker to good use!

Glenn A. Churchill KA2IOI Hudson Falls NY

FCC SPELLING

This is in reference to the letter from Bill Crowley on page 121 of the February, 1982, issue of 73 Magazine.

There are no incorrectly spelled words in any of the Morse code tapes which the FCC uses to test amateur radio operators. The word "Springfield" is contained in some of the tapes, and it is spelled correctly, not with a "C" as Mr. Crowley alleges.

After the publication of Mr. Crowley's letter, the cassettes used by the Boston office were double-checked to see if the tapes had somehow been garbled or partially erased. It was found that these tapes are in good condition.

I regret that Mr. Crowley felt it necessary to encourage others to complain about a situation which does not exist. The Commission continues to make

every possible effort to ensure that the amateur radio examinations are unambiguous and straightforward.

Vernon P. Wilson Chief, Regional Services Division FCC

Washington DC

Now we have heard the FCC's side of the story. What has been your experience? — N8RK.

A MATTER OF CHOICE

Sorry, Wayne, but Jim Owens W5FQE's letter (January, 1982) hit the nail on the head. My wife renewed last year's subscription only because she got it mixed up with QST.

Mitch Armstrong W7CDM
Puyallup WA

This letter was forwarded to us by QST. — Ed.

ATLANTA SCHOLARSHIPS

The Atlanta Radio Club announces that three (3) cash \$500.00 scholarships will be awarded to graduating high-school seniors who enter an accredited college or university in the fall of 1982. Recipients must be duly licensed amateur radio operators at the time of application.

This is the fourth consecutive year in which the Atlanta Radio Club has been able to award scholarships to deserving amateurs. The three scholarships to be awarded in 1982 represent an increase of one additional scholarship over past years.

For additional information and application forms, write to Phil Latta W4GTS, Secretary, Atlanta Radio Club Scholarship Committee, 259 Weatherstone Parkway, Marietta GA 30067.

Completed applications, along with the required high-

school transcript, must be postmarked not later than July 1, 1982

> Morris Johnson KB4IT Atlanta GA

FATHER OF SSB?

Jeanne Hammond's excellent article, "The Father of FM," in the February, 1982, issue does not mention single sideband. I believe Major Armstrong was the first to use this type of radio communication, and I mentioned this in my book, Radio Stations Common? Not This Kind. If anyone does not agree with this record, would they please provide the source of the detail on who they believe was first with sideband? Major Armstrong had so many firsts that we now take for granted that Jeanne probably did not mention this one because she was concentrating on his accomplishments with FM.

> Spud Roscoe VE1BC Sambro Head NS Canada

EYEBALL TIME

July of this year marks the 25th reunion of the VHF radio amateurs who were members of the Oklahoma Central 6-Meter Club, later known as the Oklahoma Central VHF Club. All persons who were at any time members of this group are urged to write immediately to T. W. Stevens W5VCJ, PO Box 976, Edmond OK 73083. Give him your name, address, and present call and indicate whether you are interested in attending the reunion, which will be held at the same time as but not in conjunction with the Oklahoma City "Ham Holiday."

> Carl C. Drumeller W5JJ Warr Acres OK

HAM HELP

I need a schematic and manual for a Fluke 8120A digital multimeter. I will pay for copies or will copy and return originals. Thanks.

Geoff. Chadwick KA7MKN Box 361 Red Lodge MT 59068 I will pay any reasonable price for a manual and schematic for the Model 680-0 Itron frequency counter, or I will copy and return your original.


> James Dickinson W4LLF 1408 Monmouth Ct. W. Richmond VA 23233

NEW PRODUCTS

PROFESSIONAL-AMATEUR ANTENNA SERIES

Valor Enterprises has introduced the Pro-Am (Professional-Amateur) line of antennas, mounts, and accessories that are compatible with the Motorola TAD and TAE mounts, a system used extensively by the amateur and commercial communities.

Four mounts are offered. The model PAS (\$11.25) is a basic surface mount that installs in a



Valor Enterprises' Pro-Am antennas.


%" hole (lower left in photo). Valor's model PAS38 (\$11.25) basic surface mount installs in a %" hole (lower right), while the model PAT (\$14.85) is a no-hole trunk mount (upper right). The fourth mount, model PAM (\$22.00), is a low-profile magnetic base (upper left).

The Pro-Am antennas are available in four categories. Left to right in photo: models PAQ (\$5.95), of which there are twelve versions, act as 4-wave whips for frequencies between 136 and 866 MHz; model PUB (\$24.50), a 5-dB collinear series, available for 440-512 MHz; model PLB (\$26.35), a 1/4-wave, base-loaded antenna that can be selected to cover any frequency in the 27-to-54-MHz spectrum, and model PHB (\$23.25), a %-wave design that offers 3 dB of gain on the two-meter and 70-cm bands. (Another model PAQ is on the right.)

All models are engineered for demanding environments, featuring stainless-steel whips, nickle-chrome-brass parts, and "O"-ring seals. For more information, contact: Valor Enterprises, 185 West Hamilton St., West Milton OH 45383. Reader Service number 482.

KENWOOD'S TS-930S HF TRANSCEIVER

Trio-Kenwood has announced the development of a top-of-theline, all solid-state, high-frequency transceiver, the TS-930S. Designed to cover all



Valor Enterprises' Pro-Am antenna mounts.



Kenwood's TS-930S HF transceiver.

amateur bands from 160 to 10 meters, the TS-930S also incorporates a 150-kHz-to-30-MHz general-coverage receiver which offers excellent dynamic range. Among the more interesting features to be found on this model are an automatic antenna tuner, dual digital vfos, eight memory channels, dual-mode noise blanker, i-f notch filter, fluorescent tube display, rf speech processor, rf step attenuator, and 100-kHz marker.

Special circuitry allows the operator to adjust the i-f passband characteristics for rejection of interference and includes a tunable audio filter for CW reception. Power input is 250 W PEP SSB, 250 W dc on CW, 140 W dc on FSK, and 80 W dc on AM. The built-in power supply operates on 120, 220, or 240 V ac. Kenwood's newest HF transceiver will have a list price under \$2000. For more details, write to Trio-Kenwood Communications, PO Box 7065, Compton CA 90224.

220-MHZ ALL-MODE AMPLIFIER


Mirage Communications Equipment, Inc., has announced the release of a new 220-MHz amplifier. The C106 amplifier is a solid-state, "all-mode" amplifier designed to be used in the 220-to-225-MHz amateur band. It will amplify a 10-Watt radio to more than 60 Watts output, or a 2-Watt radio to 25 Watts out. Since the C106 is biased as a linear amplifier, it can be keyed with as little as 300 milliwatts.

Other features include remote operation with the optional RC-1 remote head, and external or internal keying circuitry. The C106 lists for \$199.95. For further information, contact Mirage Communications Equipment, Inc., PO Box 1393, Gilroy CA 95020. Reader Service number 490.

NO-RADIAL VERTICAL ANTENNA

Cushcraft has introduced the R3, a no-radial 10-, 15-, and 20-meter gain antenna. The R3 is perfect for limited-space applications like condominiums, apartments, mobile homes, and small urban lots. It is a ½-wavelength, endfed 22' radiator with remote tuning for broadband coverage.

Installation is very simple, with only one square foot of space needed. It also can be telescoped for easy carrying and storage. Because of its unique design, the R3 does not need a tower, rotator, large support mast, or tuner. For more in-



Cushcraft's R3 no-radial vertical antenna.



Henry Radio's all-channel marine portable.

formation, contact Cushcraft Corp., PO Box 4680, Manchester NH 03108. Reader Service number 476.

ALL-CHANNEL MARINE PORTABLE

Henry Radio is introducing a marine VHF-band portable, the Tempo M1. The M1 operates on every marine channel, both US and international, with all the necessary offsets built in. It also includes all weather channels and a channel 16 override function. Channel selection is made by a thumbwheel switch on the top panel.

Other features include a onehour, quick-charge-type battery, permanent memory, a highpower, 2½-Watt position, and a low-power, 1-Watt position. Accessories will include a charger, holster, amplifier, and high-capacity batteries.

The Tempo M1 is available through the Marine Division of Henry Radio. The suggested list price is \$495.00. For more details, contact Henry Radio, 2050 S. Bundy Dr., Los Angeles CA 90025; (215)-820-1234. Reader Service number 480.

TELEREADER TERMINAL

The Hal Communications CWR-670 is a compact electronic communications terminal designed for reception of Baudot and ASCII radioteleprinter signals as well as Morse code signals. The CWR-670 includes built-in RTTY and Morse demod-



The Hal CWR-670 Telereader terminal.

ulators and video-generation circuits. The very small size of the CWR-670 makes it ideal for applications where space is limited.

Since the terminal operates from 12 V dc, it may easily be used in locations where ac power is not readily available. The video-output screen of the CWR-670 is formatted in pages of 16 lines, 32 characters per line; a total of two page screens may be selected. The internal RTTY demodulator allows selection of three standard shifts. A parallel ASCII-printer output is also provided. The CWR-670 has a list price of \$495.00. For more information, contact Hal Communications, Box 365, Urbana IL 61801; (217)-367-7373. Reader Service number 483.

REPEATER CONTROLLER

Advanced Computer Controls has introduced its new microcomputer-based RC-850 repeater controller. The controller's characteristics are remotely configured by the repeater owner with highly-secure tone commands. No hardware or software changes are required to modify control operator and user codes, ID and tail messages, Morse code speed, pitch and level, and a host of other functions.


The RC-850 controller's autopatch is based on a store/forward technique where the user enters a phone number and the controller actually dials the phone using either touchtoneTM or dial pulses. Logic outputs allow remote control of equipment at the repeater site. A voice-telemetry option adds a natural-sounding speech synthesizer with analog-measurement capability.

The controller uses CMOS logic and low-power, analog circuitry to minimize current consumption. The RC-850 is priced from \$1850. For more information, contact Advanced Computer Controls, 10816 Northridge Square, Cupertino CA 95014; (408)-253-8085. Reader Service number 478.

RTTY PROGRAM

The Egbert RTTY program transmits and receives RTTY without the need for any expensive interface hardware. The Apple cassette ports connect directly to the transmitter/receiver. Program capabilities include 60-, 67-, 75-, and 100-wpm Baudot and 110-baud ASCII, typeahead buffer, canned messages, and automatic CW identification.

The program runs on the 48K Apple II and requires an Apple disk with DOS 3.2 or 3.3. The program and instruction manual cost \$42.45 and are available from W. H. Nail Co., 275 Lodgeview Dr., Oroville CA 95965. Reader Service number 487.



The RC-850 repeater controller.



Centurion International's flexible antenna.

FLEXIBLE ANTENNA


Centurion International has introduced a new flexible UHF gain antenna for use with handheld radios. The antenna features an endfed design and represents a ½-wave radiator with approximately 2.5 dB gain over a ¼-wave portable whip antenna

The antenna is factory-tuned to discrete frequencies from 406 to 512 MHz and has a usable bandwidth of 20 MHz. The base is fitted with a BNC connector. Designated Style G, the new antenna ranges in length from 7 to 13 inches and lists for \$17.50. For more information, write or call Centurion International, PO Box 82846, Lincoln NE 68501; (402)-467-4491. Reader Service number 484.

STANDBY POWER SYSTEM

The Portable Battery Division of Gould, Inc., has announced a Standby Power System (SPS) which provides 200 Watts of emergency power at 120 volts for 20 minutes, taking over the job of supplying power within one cycle of power failure.

As long as the power is constant into the SPS, the current passes through to the computer or other device being powered. However, if power drops below 102 volts, a sensing device immediately switches to an internal battery and turns on a red indicator light. If the power outage is brief, the device will automatically transfer back to line power and recharge the internal battery. Gould's standby power



The Gould standby power system.

system has a suggested price of \$489.00. For more details, contact Gould, Inc., Portable Battery Division, PO Box 43140, St. Paul MN 55164. Reader Service number 486.

MORSEMATIC KEYER UPDATE

Advanced Electronic Applications, Inc., has announced the latest generation of the Morse-Matic keyer, the MM-2. The MM-2 is a full-feature, paddle-input keyer that offers virtually all the features of the MM-1 predecessor plus CMOS memory and a new price. Like the MM-1, the MM-2 offers features that include an automatic serial-number generator, an automatic beacon mode, and an automatic speed-increasing Morse code trainer mode.

The MM-2 keyer comes in an rf-protecting metal package and is powered by 10 to 16 V dc. Independent + and - output keying allows connection to virtually any amateur transmitter. For

further information on AEA's new \$139.95 keyer, write Advanced Electronic Applications, Inc., PO Box 2160, Lynwood WA 98036, or call (206)-775-7373. Reader Service number 491.

COMPANDOR KIT

Advanced Analog Systems has announced a design evaluation kit for the Signetics NE572 dual-programmable compandor. The kit, designated AAS572, contains a printed circuit card. integrated circuits, and all components necessary to construct a complete audio compandor.

The system consists of two compressors and two expandors. Input to the compressor section consists of a high-performance, low-noise voltage follower. The system can be evaluated with either a single 2:1 compressor or by switching the ratio selector for 4:1 compression. There is also a choice between 1:2 and 1:4 expansion. Power requirements are plus and minus



Daiwa's booster amplifier.

15 V. The AAS572 costs \$65.00 in single quantities. For more details, contact Advanced Analog Systems, 790 Lucerne Dr., Sunnyvale CA 94086; (408)-730-9786. Reader Service number 488.

BOOSTER AMPLIFIER

Daiwa announces a compact, lightweight amplifier, the LA2030, intended for the owners of two-meter, hand-held transceivers. It is available in three versions, depending on the power output of your transceiver. All versions can deliver a maximum of 15 or 30 Watts from 144 to 148 MHz.

The Daiwa LA2030 includes rf power metering and protection circuitry. The unit comes equipped with a BNC input and SO-239 output. Three feet of coax and BNC connectors are included in the \$121.00 price. For more information, contact MCM Communications, 858 E. Congress Park Dr., Centerville OH 45459; (513)-434-0031. Reader Service number 481.

TWO-METER DDRR ANTENNA

High efficiency and small size are two key features of the Comrad Industries CR2A two-meter antenna. The CR2A is an adaptation of the Northrop Direction Discontinuity Ring Radiator (DDRR). Comrad's CR2A offers vertical polarization in a lowprofile package suitable for either base or mobile use. Priced at \$39.00, the CR2A is available from Comrad Industries, 1635



MorseMatic keyer update, the MM-2.



Comrad's two-meter DDRR antenna.



Heath's portable oscilloscope.

West River Parkway, Grand Island NY 14072. Reader Service number 477.

SATELLITE TELEVISION RECEIVER


Arunta Engineering Company has introduced the DD 3000 stereo satellite television receiver. The DD 3000 can process multiplex, matrix, and discrete modes of stereo transmission in either wide- or narrow-deviation format.

Other significant innovations include a simplified installation requiring only an RG-59 cable between the receiver and remote downconverter, which transmits i-f, LNA power, and

tuning voltage. With a suggested list price of \$2995, the DD 3000 is available from Arunta Engineering Co., PO Box 15082, Phoenix AZ 85060; (602)-956-7042. Reader Service number 479.

PORTABLE OSCILLOSCOPE

Heath Company is introducing its first portable oscilloscope. The IO-3220 20-MHz oscilloscope can be used for most electronic measurement and comparison needs. It offers dual-trace capability, X-Y inputs, and a special algebraic add function. The IO-3220's sensitivity allows it to measure vertical signals as low as two millivolts.



Low-power, wideband antenna.

The scope's accuracy is rated within ± three percent on both horizontal and vertical measurements.

The IO-3220 oscilloscope is sold in kit form for \$689.95. A factory-assembled version, the SO-3220, sells for \$995.00. For more information on this portable oscilloscope, contact Heath Company, Dept. 350-455, Benton Harbor MI 49022. Reader Service number 489.

LOW-POWER WIDEBAND ANTENNA

Grove Enterprises has announced that their scanner

beam antenna, the ANT-1, works for low-power transmitting as well as receiving. The beam works on 144-148 MHz, 220-225 MHz, and 420-450 MHz. The average vswr is 1.6:1. Because of its highly directional design, forward signal radiation is "targeted" towards distant repeaters or base stations, increasing the range of low-power transceivers

For more information about the ANT-1, priced at \$49.95, contact Grove Enterprises, Dept. C, Brasstown NC 28902; (800)-438-8155. Reader Service number 485

RTTY LOOP

Marc I. Leavey, M.D. WA3AJR 4006 Winlee Road Randallstown MD 21133

Last month I described what may be the ultimate in RTTY output devices: a synthesized voice. Using the new Votrax Type 'N Talk, a self-contained speech synthesizer, and a 6800 computer, this setup allows conventional RTTY to be presented to the operator not as text on a page or view screen, but as an easily understandable computerized voice, capable of pronouncing whatever is sent. This month, let's look at the programming.

The program is written for my 6800 system, which, in its current state of evolution, uses the GIMIX GMXBUG version 3.0 monitor, the GIMIX VDM, and a Smoke Signal disk system, run-

ning under DOS68 version 6.1. Along with the video board, assigned to port #4 in the GIMIX system, GMXBUG supports a printer or other output device on either port #3 (serial) or port #4 (parallel). Output vectors are provided to direct data to the VDM, printer, or both. By connecting the Type 'N Talk to port #3, as a serial device running at 1200 baud, we can take advantage of this capability in the demonstration program. Lacking this feature, as in a system using another monitor, separate video and speech output routines could be used with minimal rewriting.

The program itself follows the flowchart presented last month fairly closely. Beginning at \$0100, the first chores taken care of are housekeeping: clearing the screen, setting the

GIMIX-software-controlled bell to a high pitch and short duration, and initializing the PIA for input. The output vector is also set so that both the screen and voice are initially active.

The actual receiving loop is next down the line. The keyboard is checked for input first. If there is no data found (we will cover what happens when there is input in a little bit), the PIA is checked. The RTTY input is fed to the least significant bit of the "B" side (B0) of a PIA located in port #5. If a START pulse is not found, then a loop back to the keyboard check is executed. By the way, since we are interfacing via an RS-232-type line to the demodulator, recall that the START, which is sent as a "0" level (or space), is represented by a positive voltage. Thus, reading a "1" on the B0 line translates to a space; a "0" is mark, the resting condition.

Once a START pulse is found, a counter is set up and five data pulses are read in. The step-bystep process is covered in the remarks in the program source listing. After screening for case shifts, spaces (which initiate a downshift-on-space), and carriage returns, otherwise unremarkable letters are decoded in a simple indexed table lookup.

The ASCII character, once retrieved from the table, is output by way of the GIMIX OUTCHR routine. As stated above, this routine will vector to either the screen only, the printer (voice) only, or both. However, I only provide the facility within this program to select screen only or screen and voice.

Now, let's get back to keyboard input. I wanted to provide a way to give commands without worrying over accidentally hitting a key and messing something up. So, in the best tradition of secure devices, only one key is recognized while receiving: the ESCAPE key. Hitting any other key is ignored. Striking the ESC key results in two effects. A flag, called the Command Flag (CMDFLG) is set to "1". This indicates that an ESC has been hit, and that the next keyboard input should be examined as a command character. Then the local bell is rung, to verify receipt of the ESC.

Once the Command Flag has been set, several commands will be recognized by the system. A look at them reveals: V = voice on: S = silent-voice off: C = caps mode on; D = caps mode off

The voice on and off commands are handled by storing a \$01 or \$00 in the output vector, respectively. The CAPS mode of operation was touched on last month, but deserves another word now. In the conventional mode, CAPS off, words are pronounced as they are spelled. However, groups of letters which are unpronounceable are still attempted, no matter how mangled the effort. Thus, a typical RTTY sign off, such as "N3BRD DE WA3AJR BCNU KKKK," is pronounced...well you get the picture if you try it yourself. To get around this problem, a CAPS mode is available, in which groups of capital letters will be spelled out one by one. This is exactly what we need in a RTTY program, and the "C" and "D" commands allow you to turn this mode on or off as needed.

One other command is recognized, by the way. Sending a second ESC will terminate the program and return to DOS. Just provides a clean getaway, if you follow me. Sending any other character will clear the CMDFLG and send nothing out to the Type 'N Talk or VDM.

Granted, this demonstration program is just that, a demonstration. But I feel it shows the kernel of a system that would be useful to many hams - especially visually-handicapped

One feature of this column that many of you have ex-

pressed a particular fondness for is the range of material covered. I don't want to disappoint you, so let's go from high tech to basics. Bob Henry, a Boston MA reader, dropped me a line with two good questions. He begins by asking what a "cursor" is for. For the uninitiated, the cursor is the little box, blinking or solid, or sometimes an underline, that scoots along on a video screen just ahead of where you last typed. Why? Try to imagine a typewriter, Bob, where the whole page was somehow suspended in front of you. When you hit the keyboard the characters are placed on the page in order, but that little plastic thingy that normally sits dead center. and through a hole in the center of which the typebar hits the paper, is missing. How do you know where you are? Where to space? If a new line has started? With a typewriter all that information is provided by that guide

012A 7D 0044 B31 COMAND TST CHOFLE

and the position of the carriage. With a video screen, there ain't no such guide. That is what the cursor is for!

Bob's other question involves an item touched upon above: unshift-on-space. Recall that on RTTY, using five-level Murray code, two cases - letters and figures - are available. Now, if you miss a "LTRS" or "FIGS" code, the proper case will not be selected, and gibberish will result. On ham RTTY, numeral groups are rarely sent. The odds are that if a space is sent, what follows is in the letters case. Let me illustrate. If I send "DE WA3AJR IN MARYLAND," recall that the "3" is preceded by a FIGS and followed by a LTRS. If that LTRS is missed, what prints out is "DE WA3-'4 8, .-46)-,\$", all after the 3 being in figures case. With downshift on space, the first space forces letters case. and "DE WA3-'4 IN MARY-LAND" results. Less is missed.

Program listing.

			1:		MAM	SPEAK, TTY	
			21		OPT	NOG, NOG	
			4.			**********	*****
						ATION PROBRA	
			61			TO	1
				* OUTP			ON #
				8 1HE	VOTRA	X TYPE 'N TA	LK I
					MAY. 1	982 "RTTY LO	OP" :
			111	8 by	MARC I	. LEAVEY, M.	D. 8
			121		*****	*********	*****
					_		
0018			14:	8<>8 E	XTERNA	L REFERENCES	8<>8
BO14			16.	ESC PIA	EDIT	\$B014	
3F 11			171	OUTCHR	EQU	93F11	
3F16			10:	PCRLF	EBU	#3F16	
3F17				PFFEED			
3F26 3F27			20:	INKEY	EOU	93F26	
A036			22.	PRINT OUTPTR	E-011		
A037			23.	MULCHT	FOLI	8A037	
AO3E							
AO3F			25:	DURATH	EGU	\$AO3F	
A041			261	DURATN PERIOD	EQU	8A041	
D283			2/1	C HEW HOTES	EBU	*D293 A9C1I TABLE	
0000			301	8()8 H	ORG		16.78
0000				LTRTBL	FCB	87F	
0001	4B				ECC	VEGETA	
0004	00		331		FCB FCC FCB	0	
0005			34:		FCC	\JWAXFY88DZ	EVCP1GRL\
0017			35: 36:		FCB	O /P990-1/	
001B			371		FCB	\$20	
001C			381			101	
001D			391		FCB	0	
001E	54		401		FCC	\T\	
001F	00		911		FCB	0	
0020			421	FIGTEL	FCB	67F	
0021	00		441		FCB	\(17\	
0025			45:		FCC	1'2-/!61	
002B	07		461		FCB	7	
002C			47:		FCC	176"3110864) \
0037			48:		FCB	0	
002D 0028	200		49: 50:		FCC	\., # 9\	
003E			51:		FCC	\5\	
003F	00		52:		FCB	0	
			55:	# STOR	ABE AN	STRINGS	
0040			56:	TABLE RCVDLY	FDB	0	
0042 0044	OB	00	571	CHOFLS	FDB	6800	60 MPH (45.45 BAUD)
0044	w		40.	CHUPLS	FCW PDDG	RAM STARTS H	EDE 10
0100			61:		ORG		ing 74
	3F	17	47.	START	EDB	DEEEED	Clear video screen
0102	CE	2000	631		LDX	092000	Set GIMIX "bell" for short
0105	FF	17 2000 A03F 10	641		STX		duration and a
0108	B6	0041	651		LDM H	4410	high pitched
0100	84	A041 FF	671		LDA A		cone
010F	87	A03E	481				Set up for serial printer
0112	7F	A03E A037	691		CLR	MULCHT	Output no nulls
0115	86	01 A036	701		LDA A	8801	Set output for both
0117	B7	A036	711		BTA A	OUTPTR	Screen and "Printer" (Voice)
011A	4F	9014	721	PIAINT	CLR A	8010	Initialize input PIA
011B	A7	02	731 741		STA A		
0120	A7	03	75:		STA A		
0122	86	04	761		LDA A	884	
0124	A7	03	771		STA A		
			78:				
			79: BO:	8 RECE	VING F	ROUTINE	
0124	3F	26		RCVING	FDB	INKEY	
0128			821	NC V I I I		STBAUD	

0126			831	COMAND		CMDFLG
0120			841		BNE	ESCSNT
012F	81	18	851		CHP A	0EBC
0131	26	40	861		BNE	STBAUD
0133	70	0044	871		INC	CHDFLG
0136			88		LDA A	
0138			891		FDB	OUTCHR
			901			
013A	- 2				BRA	STBAUD
0130	: 7F		91:	ESCSNT		CHDFLG
013F			921		CHIP A	
0141			93:		BNE	NOTESC
0143	7E		941		JMP	ZWARMS
0146			95:			
0148	26	04	961		BNE	NOTAC
014A			97:		LDA A	
014C			981		BRA	0013
						PNTESC
014E		44	991	NOTAC	CMP A	
0150	26	04	100:		BNE	NOTAD
0152	84	16	1011		LDA A	
0154			1021		BRA	PNTEBC
0156	81	56	1031	NOTAD	CPIP A	0'V
0158	26	07	1041		BNE	NOTAV
015A	86	01	1051		LDA A	
0150	B7		1061		STA A	DUTPTR
015F	20		107:		BRA	STBAUD
0161			108:		DPUH	
				NOTAV	CHP A	
0163			109:		BME	STBAUD
0165			110:		CLR A	
0166	B7	A036	1111		STA A	OUTPTR
0169	20	OB	112:		BRA PSH A	STBAUD
016B	36		113:	PNTESC	PSH A	
014C	86	1.0	114:		LDA A	0EBC
016E	3F	27	1151		FDB	PRINT
0170			116:		PUL A	7 15 4 19 1
0171		27				
		8014	1171		FDB	PRINT
0173			110:	BTBAUD		OPIA
0176			1191		LDA A	2, X
0178			120:		TST A	
0179	27	AB	121:		BEQ	RCVING
017B	80	43	122:		BER	RMB10
017D		05	123:		LDA B	995
017F	4F		124:		CLR A	443
0180	48		125	CHLOOP	ASL A	
0181				CHLOUP		
			1241		BSR	RMS20
0183			127:		LDX	OPIA
0186	AA	02	120:		ORA A	2, X
0188			1291		DEC B	
0189			1301		TST B	
01BA	26	F4	131:		BNE	CHLOOP
018C	8D	2F	132:		BSR	RHS20
OIBE	81	1 D	1331		CMP A	091D
0190			1341		BNE	19F 196
0192			1351		FDB	PCRLF
0194						
			1361		BRA	RCVING
0196		04	137:	19F 10S	CMP A	8604
0198		OF	13B:		BED	F196
019A		00	1391		CHIP A	0000
019C	27	Q4	1401		BEG	LTRG
019E		04 1B	1411		CHP A	051B
01A0	26	OF	142:		BNE	BETCHR
01A2	CE	0000	1431	LTRB	LDX	OLTRIBL
01A5	DF	40	144:		STX	TABLE
01A7	20		1451			
0147				FIGS	BRA	GETCHR
			1461	r I URS	LDX	OF I GTBL
01AC	DF	40	1471		STX	TABLE
01AE	7E	0126	140:		JMP	RCVING
01B1	87	01B7		GETCHR	STA A	LOCATE+1
01B4	DE	40	150:		LDX	TABLE
0186	A6	00	1511	LOCATE	LDA A	X
01 BB	3F	11	1521		FDB	OUTCHR
01 BA	7E	0126	153:		JMP	RCVING
- 1 1044	, 2	~140			O.B.	UCA TIMO
01BD	80	01	154:			
0180		VI	1551 1561	RMS20	BBR	RMB10
OIBF	01		1561		NOP	
01C0	DE	42	1571	RMS10	LDX	RCVDLY
0102	09		158 ı	RMLOOP	DEX	
0103	26	FD	159ı		BNE	RMLOOP
01C5	39		160:		RTS	
			161:			
0100			1621		END	START
	NO	ERROR		TECTED		

Has an ESC been sent? Has an ESC been sent? Yes, try to process comes No, is this an ESC? No, forget it! Yes, set the Command Flag Ring the local bell to confire ESC receipt. ... and continue monitor: Clear the Command Flag Is input enother ESC? onitoring Yes, get out of here''
C = CAPS ON TNT Code for CAPS ON Send code to TNT D = CAPS OFF

TNT Code for CAPS OFF V = Voice ON

Vector to Screen and "Printer" S = Voice OFF (Bilent) Whoops' Forget it fellows...

Vector to Screen only

Send ESC seq to TNT - save A Load it with an ESCAPE Retrieve code to send ... and send that out Now check for TTY inpi Look for a START pulse

Not there yet, keep looping Found one, delay 1/2 pulse Set up five bit counter Clear the A accumulator Shift the A accumulator one left Mait one pulse length Pick up pulse in progress Stuff it into character in formal Decrement the counter Are we done? Stuff it into character in pormati Decrement the counter Are we done?

No... do it again

Ves, mait until last pulse is over ls this a CAR RET?

No, do next check Yes, output CR/LF pair ... and wait for next character ls this a FIBB?

Yes, go to FIBB routine Is this a LTRB?

Yes, go to LTRB routine ls this a BPACE?


No, process character normally Choose LTRS table Store it as active table Process character, if any Choose scharacter, if any Choose scharacter, if any Choose it so active table Store it as active table Store it as active table Choose FISS table
Store it as active table
Look for next cheracter
Store Murray code as offset
Pick up current table
Load A mith ASCII value
Put out through SIMIX routine
Loop for next cheracter

Two 10s = One 201

Pick up delay factor Decrement it Loop 'til done... ... then exit

RADIO BOKSHOP

FOR THE NOVICE



HARE

NEW, UPDATED **EDITIONS OF OUR FAMOUS NOVICE LICENSE** STUDY GUIDE AND **NOVICE STUDY TAPES**

- NOVICE STUDY GUIDE—by Timothy M. Daniel N8RK. Here is the most up to date novice guide available. It is complete with information about learning Morse Code, has the latest FCC amateur regulations and the current FCC application forms. This guide is not a question/answer memorization course but rather it emphasizes the practical side of getting a ham license and putting a station on the air. It reflects what the FCC expects a Novice to know without page after page of dull theory. The most current information still available at last year's price. SG7357 \$4.95.*
- NOVICE STUDY TAPES—If you are just getting started in ham radio, you'll find these tapes indispensable! This up-to-the-minute revision of the 73 Study Course is the perfect way to learn everything you need to breeze through the Novice written exam. Theory, FCC regulations, and operating skills are all covered, and you'll be amazed at how fast you learn using these tapes!

 Once the test is behind you, these tapes will go right on being useful, because they are packed with the latest information on setting up your own ham station, and getting on the air.

 Thousands of people have discovered how easy learning from cassette can be—order now and enter the fascinating world of ham radio! CT7300 Set of 3—\$15.95.*

Scientists have proven that you learn faster by listening than by reading because you can play a cassette tape over and over in your spare time—even while you're driving! You get more and more info each time you hear it. You can't progress without solid fundamentals. These three hour-long tapes give you all the basics you'll need to pass the Novice exam easily. You'll have an understanding of the basics which will be invaluable to you for the rest of your life! Can you afford to take your Novice exam without first listening to these tapes?

SPECIAL OFFER! Both Novice License Study Guide and Novice Study Tapes \$19.95. Order NP7300.

General License Study Guide -

new from wayne green books

GENERAL LICENSE STUDY GUIDE—by Timothy M. Daniel NBRK. This is the complete guide to the General License. Learning rather than memorizing is the secret. This is not a question-and-answer guide that will gather dust when the FCC issues a new test. Instead, this book will be a helpful reference, useful long after a ham upgrades to General. Includes up-to-date FCC rules and an application form. Order yours today FCC rules and an application form. and talk to the world. SG7358 \$6.95

• ADVANCED CLASS LICENSE STUDY GUIDE—Ready to upgrade your license? To prevent retaking the FCC theory exam, you need the 73 Advanced theory guide. SSB, antenna theory, transmitters, and electronics measuring techniques are covered in detail in this easy-to-follow study guide. Special modes and techniques, such as RTTY, are also treated. An engineering degree is not necessary to master the Advanced theory—try this book before visiting the examiner's office! (Published by TAB Books previous to recent changes in FCC examinaterial.) SG1081 \$6.95.

FOR YOUR HAMSHACK

- QSL CARDS—73 turns out a fantastic series of QSL cards at about half the cost of having them done elsewhere because they are run as a fill-in between printing books and other items in the 73 Print Shop. 250 Style W—QW0250—for \$8.95°; 500 Style W—QW0500—for \$13.95°; 250 Style X—QX0250—for \$8.95°; 500 Style X—QX0500; 250 Style X—QX0250—for \$8.95°; 500 Style Y—QY0250—for \$8.95°; 500 Style Y—QY0500—for \$13.95°. Allow 6-12 wks. for delivery.
- LIBRARY SHELF BOXES—These sturdy white, corrugated, dirt-resistant boxes each hold a full year of 73, Kilobaud Microcomputing or 80 Microcomputing. With your order, request self-sticking labels for any of the following: 73, Kilobaud Microcomputing, 80 Microcomputing, CQ, QST, Ham Radio. Personal Computing, Radio Electronics, Interface Age, and Byte. Order 1—BX1000—for \$2.00°; order 2-7—BX2002—for \$1.50 each*; order 8 or more—BX1002—for \$1.25 each*





Style X

• Preserve and protect your collection for a lifetime! Order these handsome red binders with gold lettering. \$7.50 for 1, 3 for \$21.75, 6 for \$42.00. (Postpaid within USA, please add \$2.50 per order outside USA). Check or money orders only, no phone or C.O.D. orders. 73 Binders, P.O. Box 5120, Philadelphia, PA 19141.

*NOTE-Above address for Binders only.

73 CODE TAPES ANY FOUR TAPES FOR \$15.95! **S4.95 EACH**

"GENESIS"

5 WPM — CT7305 — This is the beginning tape for people who do not know the code at all. It takes them through the 26 letters. 10 numbers and necessary punctuation, complete with practice every step of the way using the newest blitz teaching techniques. It is almost miracilous! In one hour many people—including kids of teamare able to master the code. The ease of learning gives confidence to beginners who might otherwise drop out.

6+ WPM—CT7306—This is the practice tape for the Novice and Technician licenses. It is made up of one solid hour of code, sent at the official FCC standard (no other tape we've heard uses these standards, so many people flunk the code when they are suddenly—under pressure—faced with characters sent at 13 wpm and spaced for 5 wpm). This tape is not memorizable, unlike the zany 5 wpm tape, since the code groups are entirely random characters sent in groups of five.

"RACK RREAKER"

13 + WPM — CT7313 — Code groups again, at a brisk 14 per so you will be at ease when you sit down in front of the steely-eyed government inspector and he starts sending you plain language at only 13 per. You need this extra margin to overcome the panic which is universal in the test situations. When you've spent your money and time to take the test, you'il thank heaven you had this backbreaking tape. breaking tape

"COURAGEOUS"

20 + WPM — CT320 — Code is what gets you when you go for the Extra class license. It is so embarrassing to panic out just because you didn't prepare yourself with this tape. Though this is only one word faster, the code groups are so difficult that you'll almost fall asleep copying the FCC stuff by comparison. Users report that they can't believe how easy 20 per really is with this fantastic one hour tape. one hour tape

"OUTRAGEOUS"

25 + WPM—CT7325—This is the tape for that small group of overachieving hams who wouldn't be content to group of overachieving nams who wouldn't be content to simply satisfy the code requirements of the Extra Class license. It's the toughest tape we've got and we keep a permanent file of hams who have mastered it. Let us know when you're up to speed and we'll inscribe your name in 73's CW "Hall of Fame."

-SSTV TAPE-

• SLOW SCAN TELEVISION TAPE—CT7350—Prize-winning programs from the 73 SSTV contest. Excellent for Demo! \$5.95."

 BACK ISSUES—Complete your collection, many are prime collectables now, classics in the field! A full col-lection is an invaluable compendium of radio and electronics knowledge!

73 BACK ISSUE-BEFORE JULY 1980 733006 73 BACK ISSUE JULY 1980 THRU OCT. 1981 73350

73 BACK ISSUE NOV. 1981 TO PRESENT 73350P

73 BACK ISSUE-5 YOUR CHOICE 73005 73 BACK ISSUE-10 YOUR CHOICE 73010

.\$16.00 73 BACK ISSUE-25 YOUR CHOICE 73 BACK ISSUE-25 OUR CHOICE

514 00 Shipping: Please add \$1.00 per magazine. Orders of ten magazines or twenty-five magazines add \$7.50 per order.

*Use the order card in this magazine or itemize your order on a separate piece of paper and mail to: 73 Radio Bookshop • Peterborough NH 03458. Be sure to include check or detailed credit card information. No C.O.D. orders accepted. All orders add \$1.50 handling first book, \$1.00 each additional book, \$10.00 per book foreign airmail. Please allow 4-6 weeks for delivery. Guestinons regarding your order? Please write to Customer Service at the above address. (Prices subject to change on books not published by 73 Magazine.)

73125

RADIO BOOKSHOP



THE 73 **TECHNICAL** LIBRARY

BEHIND THE DIAL—by Bob Grove. Get more fun out of shortwave listening with this Interesting guide to receivers, antennas, frequencies, and interference.

THE CHALLENGE OF 160—is the newest book in the 73 technical library, dedicated to 160-meter operating. Si Dunn provides all necessary information to get started on this unique band. The all-important antenna and ground systems are described in detail. The introduction contains interesting photons of Stew Perry's (the King of 160) shack. This reference is a must for new and experienced "Top Band" operators. BK7309 \$4.95.

.THE MISUNDERSTOOD MODE-by James B. SSB...THE MISUNDERSTOOD MODE—by James B. Wilson. Single Sideband Transmission... thousands of us use It every day, yet it remains one of the least understood facets of amateur radio. J. B. Wilson presents several methods of sideband generation, amply illustrated with charts and schematics, which will enable the ambitious reader to construct his own sideband generator. A must for the technically-serious ham. BK7351 \$5.50."

PROPAGATION WIZARD'S HANDBOOK— by J. H. Nelson. When sunspots riddled the worldwide communications networks of the 1940s, John Henry Nelson looked to the planets for an answer. The result was a theory of propagation forecasting based upon interplanetary alignment that made the author the most reliable forecaster in America today. The book provides an enlightened look at communications past, present, and future, as well as teaching the art of propagation forecasting. BK7302 \$6.95.* PROPAGATION WIZARD'S HANDBOOK-

TOOLS & TECHNIQUES FOR ELECTRONICS—by A. A. Wicks Is an easy-to-understand book written for the beginning kit-builder as well as the experienced hobbylst. It has numerous pictures and descriptions of the safe and correct ways to use basic and specialized tools for electronic projects, as well as specialized metal-working tools and the chemical aids which are used In repair shops. BK7348 \$4.95.*



THE CONTEST COOKBOOK—reveals the secrets of the contest winners (domestic, DX, and specialty contests), complete with photos and diagrams of equipment used by the top scorers. Find out how to make 150 contacts in one hour. BK7308 \$5.95.*



WORLD PRESS SERVICE FREQUENCIES—by Thomas HarrIngton Can't wait to hear the evening news, or are you wondering about the news that you aren't hearing? Receive by Radio Teletype (RTTY) all the world news and financial happenings from the world capitols on a 24 hour a day basis. This book gives you the frequencies and times of broadcast of such news services as AP, UPI, Reuters, TASS, VOA and London Press. Also included is an introduction to RTTY with information on equipment, antennas, abbreviations—everything you need to get started in RTTY. BK1202 \$7.95.

NEW

THE NEW WEATHER SATELLITE HANDBOOK—by Dr. Ralph E. Taggart WBBDOT. Here is the completely updated and revised edition containing all the information on the most sophisticated and effective spaceralt now in orbit. This book serves both the experienced amateur satellite enthusiast and the newcomer, it is an introduction to satellite watching, providing all the information required to construct a complete and highly effective ground station. Solid hardware designs and all the instructions necessary to operate the equipment are included. For experimenters who are operating stations, the book details all procedures necessary to modify equipment for the new series of spacecraft. Amateur weather satellite activity represents a unique blend of interests encompassing electronics, meteorology and astronautics. Join the privileged few in watching the spectacle of earth as seen from space on your own monitoring equipment. BK7383 \$8.95.

INTERFERENCE HANDBOOK—by William R. Nelson, WAGEOG—This timely handbook covers every type of RFI problem and gives you the solutions based on practical experience. Covers interference to TV, radio, hi-fi, telephone, radio amateur, commercial and CB equipment. Power line interference is covered in depth—how to locate It, cure it, work with the public, safety precautions, how to train RFI investigators. Written by an RFI expert with 33 years of experience, this profusely illustrated book is packed with practical easy-to-understand information. BK1230 \$8.95.*

IC OP-AMP COOKBOOK—by Walter G. Jung. Covers not only the basic theory of the IC op amp in great detail, but also includes over 250 practical circuit applications, liberally illustrated. 592 pages, $5 \frac{1}{2} \times 8 \frac{1}{2}$, softbound. BK1028 \$14.95.

OWNER REPAIR OF RADIO EQUIPMENT—by Frank Glass K6RQ. Here's a book that will teach you an approach to troubleshooting without a shack full of test equipment. Written in a narrative, non-mathematical style, it will encourage you to successfully fix your own rig problems 80 to 90% of the time. Even if you don't want to fix, you can learn a lot about how things work and fail. Add to your library and personal expertise. BK7310 \$7.95.*

HANDBOOKS FOR THE **HAMSHACK**

NEW

THE COMPLETE SHORTWAVE LISTENER'S HAND-BOOK, 2nd EDITION by Hank Bennett and Harry L. Helms. This comprehensive volume contains loads of new information from all over the world on the latest developments in SWL technology clubs, associations, practices and stations. A thorough guide to stations of the world by general continental area and frequency is included. BK1241 \$9.95

THE TEN METER FM HANDBOOK—by Bob Heil K9EID. This handbook has been published to help the ten meter enthusiast learn more about the many methods of conversions and tricks that are used to make existing units work better. Join the great "thekerers" of the world on ten FM and enjoy the fantastic amount of fun in communication with years. cating with amateur stations worldwide on ten meter FM. BK1190 \$4.95."

THE PRACTICAL HANDBOOK OF AMATEUR RADIO FM REPEATERS—by Bill Pasternak WA6ITF (author of 73 Magazines monthly column "Looking West") This is the book for the VHF/UHF FMer, compiled from material submitted by over a hundred individuals, clubs, organizations and equipment manufacturers. A "must have" for your ham shack shelf. BK1185 \$12.95."

The 73 **Test Equipment** Library



VOL. II AUDIO FREQUENCY TESTERS—Jam-packed with all kinds of audio frequency test equipment. If you're Into SSB, RTTY, SSTV, etc., this book is a must for you... a good book for hi-fi addicts and experimenters, too! LB7360 \$4.95.*

VOL. III RADIO FREQUENCY TESTERS-Radio frequency waves, the common denominator of amateur radio. Such items as SWR, antenna impedance, line impedance, RF output, and field strength; detailed instructions on testing these items includes sections on signal generators, crystal calibrators, grld dip oscillators, nolse generators, dummy loads, and much more. LB7361 \$4.95.*

VOL. IV IC TEST EQUIPMENT—Become a trouble-shooting wizard! In this fourth volume of the 73 TEST EQUIPMENT LIBRARY are 42 home construction projects for building test equipment to work with your ham station and in servicing digital equipment. Plus a cumulative index for all four volumes for the 73 TEST EQUIPMENT LIBRARY, LB7362 \$4.95.*

RF AND DIGITAL TEST EQUIPMENT YOU CAN BUILD—BK1044—Rf burst, function, square wave generators, variable length pulse generators—100 kHz marker, i-l and rf sweep generators, audio osc, affir signal injector, 146 MHz synthesizer, digital readouts for counters, several counters, prescaler, microwave meter, etc. 252 pages. BK1044 \$5.95.

*Use the order card in this magazine or itemize your order on a separate piece of paper and mail to: 73 Radio Bookshop • Peterborough NH 03458. Be sure to include check or detailed credit card information. No C.O.D orders accepted. All orders add \$1.50 handling first book, \$1.00 each additional book, \$10.00 per book foreign airmail. Please allow 4.6 weeks for delivery. Questions regarding your order? Please write to Customer Service at the above address. (Prices subject to change on books not published by 73 Magazine.)

RADIO BOOKSHOP

ANTENNA BOOKS

PRACTICAL ANTENNAS FOR THE RADIO AMATEUR —A manual describing how to equip a ham station with a sultable antenna. A wide range of antenna topics, systems, and accessories are presented giving the reader some food for thought and practical data for construction. Designed to aid the experienced ham and novice as well. Only BK1015 \$9.95.

VHF ANTENNA HANDBOOK—The new VHF Antenna ATTENDE MANDEQUE—The new VHF Antenna Handbook details the theory, design, and construction of hundreds of different VHF and UHF antennas...a practical book written for the average amateur who takes joy in building, not full of complex formulas for the design engineer. Packed with Jabulous antenna projects you can build. BK7368 \$5.95.*

73 DIPOLE AND LONG WIRE ANTENNAS— by Edward M. Noll W3FQJ. This is the first collection of virtually every type of wire antenna used by amateurs. Includes dimensions, configurations, and detailed construction data for 73 different antenna types. Appendices describe the construction of noise bridges, line tuners, and data on measuring resonant frequency, velocity factor, and swr. BK1016 \$5.50.

• ALL ABOUT CUBICAL QUAD ANTENNAS (2nd edition)—BK1196—The "Classic" on Ouad design, theory, construction, and operation. New 2nd edition contains new feed and matching systems and new

 BEAM ANTENNA HANDBOOK (New 5th edition)-BK1197—Yagi beam theory, construction and operation. Information on wire beams, SWR curves and matching systems. A "must" for serious DXers. \$5.95"

 VHF HANDBOOK FOR RADIO AMATEURS—BK1198 —Contains information on FM theory, operation and equipment, VHF antenna design and construction, satellite-EME, and the newest solid-state circuits. \$6.95°

THE RADIO AMATEUR ANTENNA HANDBOOK-BK1199—All about wire antennas, beams, tuners baluns, coax, radials, SWR and towers. Clear and complete information, \$6.95

SIMPLE, LOW-COST WIRE ANTENNAS FOR RADIO AMATEURS—BK 1200—All new data and everything you want to know about low-cost, multi-band antennas, inex-"invisible" antennas for hams in pensive beams, "invisi" "tough" locations \$6.95"



BEAM HANDBOOK

THE WELL **EQUIPPED** HAM SHACK

The Magic of Ham Radio Suid€ to Ham Radio

COOK BOOKS

TTL COOKBOOK—by Don Lancaster. Explains what TTL is, how it works, and how to use it. Discusses practical applications, such as a digital counter and display system, events counter, electronic stopwatch, digital voltmeter and a digital tachometer. BK1063 \$9.50.

CMOS COOKBOOK-by Don Lancaster. Details the application of CMOS, the low power logic family suitable for most applications presently dominated by TTL. Required reading for every serious digital experimenter! BK1011 \$10.50.*

TVT COOKBOOK—by Don Lancaster. Describes the use of a standard television receiver as a microprocessor CRT terminal. Explains and describes character generation, cursor control and interface information in typical, easy-to-understand Lancaster style. BK1064 \$9.95.

WORLD REPEATER ATLAS—Completely updated, over 230 pages of repeater listings are indexed by location and frequency. More than 50 maps pinpoint 2000 repeater locations throughout the USA. Foreign listings include Europe, the Middle East, South America, and Africa. \$4.95° BK7315

THE MAGIC OF HAM RADIO - by Jerrold Swank W8HXR begins with a brief history of amateur radio and of Jerry's involvement in it. Part 2 details many of ham radio's heroic moments. Hamdom's close ties with the continent of Antarctica are the subject of Part 3. In Part 4 the strange and humorous sides of ham life get their due. And what of the future? Part 5 peers into the crystal ball. \$4.95. BK7312

A GUIDE TO HAM RADIO—by Larry Kahaner WB2NEL. What's Amateur Radio all about? You can learn the basics of this fascinating hobby with this excellent basics of this fascinating hobby with this excellent beginner's guide. It answers the most frequently asked questions in an easy-going manner, and it shows the best way to go about getting an FCC license. A Guide to Ham Radio is an ideal introduction to a hobby enjoyed by people around the world. \$4.95.* BK7321

WORLD RADIO TV HANDBOOK 1982, 25TH EDITION This book is the bible of international broadcasters, providing the only authoritative source of exact information about broadcasting and TV stations world wide. This 1981 edition is completely revised, giving comprehensive coverage of short, medium and long wave, 560 pages of vital aspects of world listening. \$16.50. BK1184

SPECIAL OFFER

Chart of UNITED STATES AMATEUR

RADIO PRIVILEGES

by class of license, emission type, and frequency from 160 thru 2 meters, including provision for the new 30, 17, and 12 meter bands. This 22 x 28 in, twelve-color chart is the first of its kind to be both informative and decorative. \$3.00 value, only \$1.95 with the purchase of 1 or more books from the Radio Bookshop (Supplies limited order now.) shop. (Supplies limited, order now.) CH7300 \$1.95.

• HOW TO DEFEND YOURSELF AGAINST RADAR—BK1201—by Bruce F. Bogner and James R. Bodnar, a lawyer and radar expert. This book gives you the ammunition to challenge the radar "evidence" that usually leads to a speeding conviction. The major part of the book details the Inner workings of radar—you'll become more of an expert than most police officers and judges. The remainder of the book outlines how to defend yourself against speeding ticket—the observations, measures and testimony you must obtain to defend yourself without the help of a lawyer. The price is a lot less than a fine! \$6.95*

MICROCOMPUTER BOOKS FROM 73



◆ SOME OF THE BEST FROM KILOBAUD/MICROCOM-PUTING—BK7311—A collection of the best articles that have recently appeared in Kilobaud/ MICROCOMPUT-ING. Included is material on the TRS-80 and PET systems, CP/M, the 8080/8085/280 chips, the ASR-33 ter-minal. Data base management, word processing, text editors and file structures are covered too. Programming techniques and hardone hardware construction and techniques and hardcore hardware construction projects for modems, high speed cassette interfaces and TVTs are also included in this large format, 200 plus page edition. \$10.95.*

■ 40 COMPUTER GAMES—BK7381—Forty games in all in nine different categories. Games for large and small systems, and even a section on calculator games. Many versions of BASIC used and a wide variety of systems. represented. A must for the serious computer games-man. \$7.95'

●THE NEW HOBBY COMPUTERS—BK7340—This book takes it from where "HOBBY COMPUTERS ARE HERE!" leaves off, with chapters on Large Scale Integration, how to choose a microprocessor chip, an introduction to programming, low cost I/O for a computer, computer arithmetic, checking memory boards...and puter arithmetic, checking memory boards...and much much more! Don't miss this tremendous value! Only \$4.95.

· UNDERSTANDING AND PROGRAMMING MICRO-● UNDERSTANDING AND PROGRAMMING MICRO-COMPUTERS—BK7382—A valuable addition to your computing library. This two-part text includes the best articles that have appeared in 73 and Kilobaud Microcomputing magazines on the hardware and soft-ware aspects of microcomputing. Well-known authors and well-structured text helps the reader get involved. \$10.95*

HOW TO BUILD A MICROCOMPUTER—AND REALLY UNDERSTAND IT—by Sam Creason. The electronics hobbyist who wants to build his own microcomputer system now has a practical "How-To" guidebook. This book is a combination technical manual and programming guide that takes the hobbyist step-by-step through the design, construction, testing, and debugging of a complete microcomputer system. Must reading for anyone desiring a true understanding of small computer systems. \$9.95.* BK7352

HOBBY COMPUTERS ARE HERE!If you want to come up to speed on how computers work—hardware and software—this is an excellent book. It starts with fundamentals and explains the circuits and the basics of programming, along with a couple of TVT construction projects, ASCII, Baudot, etc. This book has the highest recommendations as a teaching aid. \$4.95.* BK7322

*Use the order card in this magazine or itemize your order on a separate piece of paper and mail to: 73 Radio Bookshop • Peterborough NH 03458. Be sure to include check or detailed credit card information. No C.O.D. orders accepted. All orders add \$1.50 handling first book, \$1.00 each additional book, \$10.00 per book foreign airmail. Please allow 4-6 weeks for delivery. Questions regarding your order? Please write to Customer Service at the above address. (Prices subject to change on books not published by 73 Magazine.)

FOR TOLL FREE ORDERING CALL 1-800-258-5473

LIST OF Advertisers Please contact these advertisers directly. To receive full information from our advertisers please complete the following postage-paid card.

please complete the following postage-paid card.

R.S	. No. P	age R.S	. No.	Page R.S	i. No.	Page R.S	. No. Page
2	AEA/Advanced Electronic Appli		Dakota Microwave	63 38	Jameco Electronics	177 61	Radio Amateur Callbook, Inc 87
	tions		Dielectric Comm		Jan Crystals		Radio Publications Inc
491	AEA/Advanced Electronic Appli-		Derrick Electronics, Inc			158 397	
	tions	124 •	Digital Research Parts		KB1T Radio Specialties.		
114	ABEX	61 425	Doppler Systems		KDK Distributing		
115	A5 ATV Magazine	157 •	R L. Drake Company	•	Kantronics.		
488	Advanced Analog Systems	124	10, 11, 103, 10	00 166 .	Kenwood Cov IV	00 130	Rivendell Associates 108, 154
124	Advanced Computer Controls		E G. E. Inc				Robot Research21
	Advanced Computer Controls.		80 Microcomputing		Kirk Electronics		Rolin Distributors66
	Advanced Communications Inte		Electric Motion.		Lacue Communications Elec		SMP47
	national				A		S-F Amateur Radio Service 133
20	All Electronics		Electronic Hobby Innovations				0-0p10- 00
	Alpha Delta Comm	69 400			Lewis Construction Co		73 Magazine
	Amateur Electronic Supply	22	angineting bandaning.		Luly Associates		Books
	63, 73, 100, 107, 135,		Fair Radio Sales			31	. 127-130, 148, 149, 150, 152, 153, 156
5	Amateur-Wholesale Electronics		Faxscan, Inc			124	Dealers Ad
97	AMP-Letter				MFJ Enterprises		Moving
			Fox-Tango Corp				Subscriptions 147, 156
71	Antenna Bank.	99 23	Flesher Corp		MHz Electronics		University Microfilms
	Applied Invention		Friedsam TV Hardware		MLM Associates	132	Simple Simon Electronics 95
4/9	Arunta Engineering		Gem Quad Products, Ltd		M-Squared Engineering	145 112	Sintec Co
	Associated Radio.		Global Electronics	62 44	Macrotronics, Inc		
•	Autek Research		Gotham Antenna	95 45	Madison Electronics Supply.	. 43, 71 309	,
	Auto Connect		Gould, Inc	. 123 134	Martin Engineering		Spectronics, Inc
469		108 132	Grand Systems	158	Microcomputing		Spectrum Communications. 38, 39
11	Barker & Williamson.	73 485	Grove Enterprises	. 125 49	Micro Control Specialties		
26	Bash Educational Services.	56 86	H & R Communications		Microwave Filters Co		
10	Bilal	75 345	Hal Communications		Microlog		Strux Corp
126	Bird Electronics	108 483	Hal Communications	123 50	Microcraft Corp		Surplus Electronics Corp 158
	Britt's Two-Way Radio		Hal-Tronix		Mid-Com Electronics		Tab Books
12		155	Ham Radio Center.		J. W. Miller Div./Bell Industrie	90 135	TEM_Microwave63
•	C & A Roberts		Ham Radio Outlet				Ten-Tec, Inc
92	Ceco Communications, Inc.	75 33	Hamtronics, NY.		M		
102	Centurion International.		Handi-Tek		Mirage	122 328	
484			Harvey	130 123	N & G Distributing		
321	Certified International	158 18			National Comm. Group		
89	Clutterfree Modular Consoles		Hastings Antenna		W H. Nail.		The Tuned Antenna Co 111
	Code Quick.		Heath Company		Nemal Electronics		Trac Electronics
477					North Coast Microwave		Trionyx Industries, Inc 149
28	Communications Center, NE.				Nuts & Volts 1		Tufts Electronics
	Communications Concepts, Inc.		Heil Sound, Ltd		Orbit Magazine		Universal Communications 53
00E			Henry Radio.		P C Electronics.		Universal Electronics156
462	Communications Electronics		higain Electronics	. 51 113	Pacific One Corporation		V-J Products86
702	Specialties	133	Hoosier Electronics.		Palomar Engineers		Van Gorden Engineering106
AQA	Communications Electronics	133	Hustler, Inc		Panasonic		Valor Enterprises103
		138 474	ICOM Cov II, 24, 2		P. B. Radio Service		Valor Enterprises122
15	Communications Specialists	130 4/4	IIX Equipment	107 421	Phillips Tech Electronics		Vanguard Labs158
13		*2*	IRL	. 47 96	Power Gain Systems		VoCom Products Corp46
444	Computer Plus		Independent Crystal Supply C		QRO Engineering.	154	WB7OUS41
444		137			Quest Electronics	170 120	W-F Products
100		102 445	Instant Software		RCA Service Co	154 302	W-S Engineering109
100	Cushcraft	4 445	Amateur Radio Programs	150 42	RF Gain Ltd	103	Wahl Clipper Corp87
476	Cushcraft	122 36	International Crystal		RSE Hamshack		Wessex Publishing Co108
120	Custom Circuit Design	108 27	Iscan Engineering	158 21	R. W. D., Inc.		Western Electronics111
	Data Service Co		JJT Distributing	157 216	Radio Activity		Xitek Corp108
200						109, 83	Yaesu Electronics CoCov III

13 MAGAZINE_

To order, complete the following postage-paid card, or itemize your order including detailed credit card information or check and mail to: 73 Magazine/Mail Order Dept./Peterborough NH 03458 73 Magazine/Mail Order Dept./Peterborough NH 03458.

Catalog	a# item	Price	Catalog#	Item	Price	Catalog		D-1			
			•		FIICE	Catalog	j# Item	Price	Catalog	# Item	Price
BK 1016	73 DIPOLE & LONG WIRE ANTE				\$ 4.95	BK7305	POWER SUPPLY HANDBOOK	\$ 9 95	CT7350	SSTV TAPE	\$ 5 95
		\$ 5 50		ETAPE-13+ WPM .	\$ 4.95	BK 1015	PRACTICAL ANTENNAS FOR T	HE RADIO	SG1081	STUDY GUIDE ADV CLASS	\$ 6.95
				ETAPE-20+ WPM			AMATEUR	\$ 9 95	SG1080	STUDY GUIDE - EXTRA CLASS	\$ 5.95
				E TAPE-25+ WPM	\$ 4.95	BK 1185	THE PRACTICAL HANDBOOK O)F FM	SG7357	STUDY GUIDE-NOVICE CLASS	\$ 4.95
73300	73 BACK ISSUE BEFORE JULY	1980		E TAPES (ANY FOUR ABOVE			REPEATERS	\$ 9 95	BK1190	THE TEN METER FM HANDBOOK	
		\$ 3.00		CONTEST COOKBOOK .	\$ 5.95	BK7302	PROPAGATION WIZARD'S HAN	IDBOOK	LB7359	TEST EQUIP LIB V1-COMPONE	NT
73350	73 BACK ISSUE JULY 1980 THRU	OCT 1981 \$ 3 50		OMPUTER GAMES .	\$ 7.95			\$ 6.95		TESTERS	\$ 4 95
73350P	73 BACK ISSUE NOV 1981 TO PE	IESENT		ERAL LICENSE STUDY GUID		OW0250	OSL CARDS-STYLE W-250	\$ 8 95	LB7360	TEST EQUIP LIB V2-AUDIO TES	TERS
73005	73 BACK ISSUE - 5 YOUR CHOIC	\$ 3 50 E		IT BOOK OF AMATEUR RAD ENNAS			QSL CARDS—STYLE W—500	\$13.95			\$ 4 95
		\$10.75		IDE TO HAM RADIO	\$12,95		QSL CARDS-STYLE X-250	\$ 8 95		TEST EQUIP LIB V3-RADIO EQU	
Add	\$1.00 per magazine for shipping				\$ 4.95	OX0500	QSL CARDS-STYLE X-500	\$13.95		TEST EQUIP LIB V4-IC TEST EO	\$ 4.15
73010	73 BACK ISSUE - 10 YOUR CHOI	CE		BY COMPUTERS ARE HERE TO BUILD A MICROCOMPU		OY0250	QSL CARDS-STYLE Y-250	\$ 8 95		TOOLS & TECHNIQUES	\$ 4 95
73025	73 BACK ISSUE - 25 YOUR CHOI	\$16.00		LY UNDERSTAND IT	\$ 9.95	0.000				TTL COOKBOOK	\$ 950
		\$27.00		TO DEFEND YOURSELF AG			OSL CARDS-STYLE Y-500	\$13.95		TVT COOKBOOK	\$ 9 95
73125	73 BACK ISSUE - 25 OUR CHOIC	E \$14.00	RAD		\$ 6.95		THE RADIO AMATEUR ANTENN			UNDERSTANDING & PROGRAMI	WING
Add	\$7.50 per order for shipping	314 00		PAMPCOOKBOOK	\$12.95		HANDBOOK .	\$ 6 95		MICROCOMPUTERS	\$10.95
1	ar so per order for simpping			REFERENCE HANDBOOK	\$ 8 95		RF & DIGITAL TEST EQUIPMENT			U.S. AMATEUR RADIO CHART	\$1.95
				IC OF HAM RADIO	\$ 495		RTL COOKBOOK	\$ 6 50	BK 1069	VERTICAL BEAM & TRIANGLE A	
				TER HANDBOOK OF HAM RA			SHELF BOX-1	\$ 2 00			\$ 5 50
BK1196	ALL ABOUT CUBICAL QUAD AN	C NAME OF	CUIT		\$ 8 95	BX1001 BX1002		\$1.50 each		VHF ANTENNA HANDBOOK	\$ 5 95
DK 1130	ALL ADOUT COBICAL OUAD AN	\$ 5.95		NEW HOBBY COMPUTERS	\$ 4.95			\$1 25 each	BK1198	VHF HANDBOOK FOR RADIO AN	
BK1197	BEAM ANTENNA HANDBOOK	\$ 5.95		NEW WEATHER SATELLITE			SIMPLE, LOW COST WIRE ANT FOR RADIO AMATEURS				\$ 6.95
BK7307	BEHIND THE DIAL	\$ 4.95		DBOOK	\$ 8 95		SOME OF THE BEST FROM KIL	. \$ 6 95		WEATHER SATELLITE HANDBOX	
BK7309	CHALLENGE OF 160	\$ 4.95		ICE THEORY TAPES	\$15.95	BK/311	SOME OF THE BEST PHOM KIL		BK1202	WORLD PRESS SERVICE FREOU	
BK 1011	CMOS COOKBOOK	\$10.50		ER REPAIR OF RADIO EOU		BK7311	SOME OF THE BEST	\$10.95			\$ 5 95
CT7305	CODE TAPE 5 WPM	\$ 4.95		THOO EOO	\$ 7.95		SSB THE MISUNDERSTOOD MC	\$ 7.95		WORLD RADIO TV HANDBOOK	\$16.50
						BV1331	336 THE MISURDERSTOOD MC	DE 2 2 20	BK7315	WORLD REPEATER ATLAS	\$ 4 95

READER SERVICE

Please help us to bring you a better magazine by answering these questions.

13 s technical articles are	F. How do you like 73's coverage of satellite TV?
	Cive highers for the
, J st ght	Some is or avii but you have gone too ha
3 Tools hiple	3 Half is something rise
	4 Don a e
Which statement best describes the number of	
construction articles in each issue of 737	G. If you could choose one mode of operating, what
L '00 ma +	t he?
2.O. the average is the ight amo	1 A Refer t M
3 h 1 enough	Phone
Which of the following best describes your feelings	4 R114 SS14 1A special modes
about a typical homebrew article in 737	
tiasi, o ui de siand and b	H. Which one of the following activities do you an
. Challenging but I could handle	most?
3 re tough would til.	Ray hexing
all don like constillion altilles	. Ope ating in contest
What are your hobbies and leisure activities? Check	3 Wo + ng u*
all that apply	4. Building a homebrew pr. 1. 1
' A ma' ending glooming	
2 Ast onomy	I How do you like published reviews of new amati
A dicivisua e tera me	OBBO
4. As aften	ead herr and indithe formation set
* Boat no	2 and them to tido it et them in ence in
6 Cas	buy G
7 C ec g	3 dont eat tem
B Community a 1 - ties	
9 Compute 5	and the second s
0 Cooring	3 If you were an editor of 73 you would (check all
C atts	* P is more general telestrations
. Cleative arts	, no de note month , oi m s
3 Electionic echnologilla activities	P mo e const uct on a 1 cles
14 Games	4 heet the magazine julifies 1 5 ftch
5 ua de 🖕	a ree, he hages he to res a rich
6 Mode B 1d ng	
Photog aphylc nemallog aphil	* What is your primary source of information abo
18 Spirits & outdoor act + ties 9 T air	amateur redio equipment? Check one only
10 O he	Magaz nes
-0 O AP	Boc+s
What types of advertising (besider ham red b equip	3 Hamfests
ment) would you like to see in 73? Dheck all the apply	4 Stores
Compile haidnale	6 Othe
Compute sorte e	6 Othe
3 Busines products	
4 Gons me p od 1	It you are not a subscriber please circle number
To art	
6 Hobbiled pmar	
Other	

Reader Service: Return this ca	ard to receive full information on the
products advertised in this issu	ue. Refer to the ad. You will find num-
bers near the logo of each ad	lvertiser. Each represents the adver-
numbers on the card on this paid, and drop in a mailbox. In 4	ce Number. Circle the corresponding page, include your name, address & 4-6 weeks you'll hear from the adver-
tiser directly.	This card is valid until June 30, 1982

6 7 8 9	11 12 13 14 15	16 18 19 20	21 22 23 24 25	128 129	132 133 134	137 138 139	142 143 144	147 148 149	252 253 254	257 258 259	262 263 264	267 268 269	272 273 274	376 377 378 379 380	381 382 383 384 395	387 388 389	392 393 394	396 397 398 399 400
31 32 33 34 35	36 37 38 39 40	4 4.* 4.3 4.4 4.5	46 41 48 49 50	152 153 154	157 158 159	162 163 164	167 168 169	172 173 174	277 278 279	282 283 284	286 287 288 289 290	292 293 294	296 297 298 299 300	402 403 404	407 408 409	412 413 414	417 418 419	422 423 424
56 51 58 59 60	61 62 63 64 65	66 63 63 70	71 72 *1 74 75	178 179	183 184	187 188 189	191 192 193 194 195	196 197 198 199 200	302 303 304	307 308 309	312 313 314	317 318 319	322 323 324	427 428 429	432 433 434	437 438 439	442 443 444	447 448 449
81 62 83 84 85	86 87 88 89 90	91 92 93 94 95	96 97 98 99 100	202 203 204	207 208 209	212 213 214	217 218 219	222 223 224	327 328 329	332 333 334	337 338 339	342 343 344	347 348 349	452 453 454	457 458 459	462 463 464	467 468 469	472 473 474
107 108 109 110	112 113 114	117	122 123 124	227 228 229	232 233 234	237 238 239	242 243 244	248 249	352 353 354	357 358 359	364	366 367 368 369 370	371 372 373 374 375	477 478 479	482 483 484	487 488 489	492 493 494	497 498 499
	7 8 9 9 10 31 32 33 34 35 56 5 5 58 59 60 8 106 107 108 109 109	7 12 8 13 9 14 10 15 31 36 32 37 33 38 34 39 35 40 56 61 5' 62 58 63 59 64 60 65 8' 86 84 89 85 90 106 111 107 112 108 113 109 1'4 110 115	7 12 1 8 13 14 19 10 15 20 31 36 4 32 37 4.* 33 38 43 34 39 44 35 40 45 56 61 66 57 62 61 58 63 66 59 64 63 60 65 7) 81 86 91 62 87 92 83 88 93 84 89 94 85 90 95	7 12 1 22 8 13 18 23 9 14 19 24 10 15 20 25 31 36 4 46 32 37 4,* 43 33 38 43 48 34 39 44 49 35 40 45 50 56 61 66 72 58 63 66 72 58 63 66 72 58 64 69 14 60 65 73 75 81 86 91 96 b2 87 92 97 83 88 93 98 84 89 91 99 85 90 95 100	7 12 1 22 127 8 13 18 23 128 9 14 19 24 129 10 15 20 25 130 31 36 4 46 151 32 37 4.4 4 152 33 38 43 48 153 34 39 44 49 154 35 40 45 50 155 56 61 65 71 75 180 81 86 91 96 201 52 83 88 93 98 203 84 89 94 99 204 85 90 95 100 205	7 12 1 22 128 133 9 144 19 24 129 134 10 15 29 25 130 135 136 4 46 151 156 33 38 43 48 153 158 34 39 44 49 154 159 155 160 157 62 67 72 177 182 58 63 65 17 178 183 59 64 69 14 179 184 60 65 73 75 180 185 181 86 91 96 20 20 20 83 84 89 91 99 204 209 85 90 95 100 205 210 106 111 115 121 226 231 107 112 117 122 127 232 108 113 113 123 123 128 233 109 114 119 125 125 230 235	7 12 1 22 127 132 137 8 13 138 13 138 9 14 19 24 129 134 139 10 15 29 25 130 135 140 15 15 29 25 130 135 140 15 15 29 25 130 135 140 15 15 29 25 130 135 140 15 15 29 25 130 135 140 15 15 15 15 15 15 15 15 15 15 15 15 15	7 12 1 22 121 132 137 142 8 13 143 143 144 140 15 29 25 130 135 140 145 140 145 140 15 29 25 130 135 140 145 1	7 12 1 22 127 132 137 142 147 8 13 14 148 23 128 133 138 143 148 19 14 19 24 129 134 139 144 149 10 15 29 25 130 135 140 145 150 15 29 25 130 135 140 145 150 15 29 25 130 135 140 145 150 15 29 25 130 135 140 145 150 15 15 15 15 15 15 15 15 15 15 15 15 15	7 12 1 22 127 132 137 142 147 252 8 13 13 138 143 148 253 9 14 19 24 129 134 139 144 149 254 10 15 20 25 130 135 140 145 150 255 130 135 140 145 150 255 130 135 140 145 150 255 130 135 140 145 150 255 130 135 140 145 150 255 132 137 142 147 149 154 159 164 166 171 276 157 152 157 162 167 172 278 158 163 168 173 278 158 163 168 173 278 158 163 168 173 278 158 163 168 173 278 158 163 168 173 278 158 163 168 173 278 158 163 168 173 278 158 163 168 173 278 158 163 168 173 278 158 169 174 175 175 175 175 175 175 175 175 175 175	7 12 1 22 127 132 137 142 147 252 257 8 13 13 6 23 158 133 138 143 148 253 258 159 10 15 29 25 130 135 140 145 150 255 260 251 130 135 140 145 150 255 260 251 130 135 140 145 150 255 260 251 130 135 140 145 150 255 260 251 251 251 251 251 251 251 251 251 251	7 12 1 22 127 32 137 142 147 252 257 262 8 13 13 148 143 148 253 258 263 9 14 19 24 129 134 139 144 149 254 259 264 10 15 29 25 130 135 140 145 150 255 260 26	7 12 1 22 127 132 137 142 147 252 257 262 267 8 13 13 136 143 148 253 258 263 268 9 14 19 24 129 134 139 144 149 254 259 264 269 10 15 20 25 130 135 140 145 150 255 260 265 270 261 270 270 270 270 270 270 270 270 270 270	7 12 1 22 1 22 127 132 137 142 147 252 257 262 267 272 8 13 13 148 143 148 148 149 24 129 134 139 144 149 254 259 264 269 274 100 15 29 25 130 135 140 145 150 255 260 265 270 275 261 275 275 275 275 275 275 275 275 275 275	7 12 1 22 1 27 132 137 142 147 252 257 262 267 272 377 8 13 13 16 23 128 133 138 143 148 253 258 263 268 273 378 9 14 19 24 129 134 139 144 149 254 259 264 269 274 379 10 15 20 25 130 135 140 145 150 255 260 265 270 275 380 31 36 4 46 151 156 161 166 171 277 282 287 292 297 402 33 38 43 48 153 158 163 168 173 278 283 288 293 298 403 34 39 44 49 154 159 164 169 174 279 284 289 294 299 403 36 40 45 50 155 160 165 170 175 280 285 290 295 300 405 257 62 66 7 72 177 182 187 192 197 302 307 312 317 322 427 285 266 265 70 275 180 185 196 195 200 305 310 315 320 325 430 88 9 3 98 203 208 213 218 223 328 333 38 343 344 345 454 89 99 4 99 90 4 209 214 219 224 329 334 349 344 349 154 159 164 169 174 279 284 289 294 299 403 404 405 50 155 160 165 170 175 280 285 290 295 300 405 426 427 427 427 427 427 427 427 427 427 427	7 12 1 22 1 22 127 132 137 142 147 252 257 262 267 272 377 382 8 13 18 23 128 133 138 143 148 253 258 263 268 273 378 383 190 14 149 24 129 134 139 144 149 254 259 264 269 274 380 395 395 395 203 27 4.° 4° 152 157 162 167 172 277 282 287 292 297 403 408 409 35 40 45 50 155 160 165 170 175 280 285 290 295 300 405 410 165 165 170 175 280 285 290 295 300 405 410 185 163 168 173 188 193 198 193 198 193 198 193 198 193 198 193 198 193 198 193 198 193 198 193 198 193 198 193 198 193 198 193 198 193 198 193 198 193 198 193 198 193 193 193 193 193 193 193 193 193 193	7 12 1 22 127 132 137 142 147 252 257 262 267 272 377 382 387 88 13 16 23 128 133 138 143 148 253 258 263 268 273 378 383 388 10 15 20 25 130 135 140 145 150 255 260 265 270 275 380 395 390 15 20 25 130 135 140 145 150 255 260 265 270 275 380 395 390 391 391 36 4 46 151 156 161 166 171 277 282 287 292 297 402 407 412 33 38 44 48 153 158 163 168 173 278 283 288 294 299 404 409 414 35 40 45 50 155 160 165 170 175 280 285 290 295 300 405 410 415 266 61 66 71 176 181 186 191 196 301 306 311 316 321 426 431 436 434 48 179 184 189 194 199 304 309 314 319 324 429 434 439 154 179 184 189 194 199 304 309 314 319 324 429 434 439 154 179 184 189 194 199 304 309 314 319 324 429 434 439 175 180 185 196 195 200 305 310 315 320 325 430 435 440 45 50 165 170 175 280 285 290 295 300 405 410 415 415 415 415 415 415 415 415 415 415	7 12 1 22 1 22 127 132 137 142 147 252 257 262 267 272 377 382 387 392 81 13 18 23 128 133 138 143 148 253 258 263 268 273 378 383 388 393 10 15 20 25 130 135 140 145 150 255 260 265 270 275 380 395 390 395

73 Magazine

● May 1982

BOOKS

73 Magazine, Pine Street, Peterborough, N.H. 03458

Please send me the following 73 products:

Qty.	Catalog#	Title	Unit Price	Total
_				

Please allow 4-6 weeks for delivery to C.O.D. orders accepted. Inclosed \$	Total
Card#	Exp. date
Signature	Interbank #
Name	
Address	
City	
State 7	in

Shipping and handling charges: 81.50 1st book, \$1.00 each additional book (GPS, use street address) \$10.00 each book overseas airmali

SUBSCRIPTION

State_

73 Magazine P.O. Box 931 Farmingdale, N.Y. 11737

73 subscribers save 30% off the newsstand price.

☐ New subscription	☐ Renewal 1 year \$19.97
Enclosed \$Bill: MC	Check M.O. Visa AE me
Card #	Exp. date
Signature	Interbank #
Name	
Address	
City	State Zip

Canadian—\$27.97 1 year U.S. funds only Foreign surface—\$44.97 1 year U.S. funds only Foreign airmail—please inquire

325B69

Address.

City_



BUSINESS REPLYCARD

FIRST CLASS

PERMIT NO 7

PETERBOROUGH NH 034

POSTAGE WILL BE PAID BY ADDRESSEE

Subscription Dept.
POB 931
Farmingdale NY 11737



NO POSTAGE
NECESSARY
IF MAILED
IN THE
UNITED STATES



BUSINESS REPLY CARD

FIRST CLASS DERMIT NO 73 DETERMODOUGH NIN 03450

POSTAGE WILL BE PAID BY ADDRESSE

MADAZINE

Att. Mail Order Peterborough NH 03458 NO POSTAGE
NECESSARY
IF MAILED
IN THE
UNITED STATES

BUSINESS REPLY MAIL FIRST CLASS. PERMIT #29 P O BOX 326 DALTON MA 01/226 POSTAGE WILL BE PAID BY ADDRESSEE P.O. Box 326 P.O. Box 326

Dalton, MA 01226-0326



NECESSARY
IF MAILED
IN THE





CONTESTS



Robert Baker WB2GFE 15 Windsor Dr. Atco NJ 08004

COUNTY HUNTERS SSB CONTEST Contest Periods: 0001 to 0800 GMT May 1 1200 GMT May 1 to 0800 May 2 1200 to 2400 GMT May 2

Please note the two 4-hour rest periods. Mobiles may be worked each time they change counties or bands. Mobiles that are worked again from the same country on a different band count for point credit only. Mobiles that are contacted on a county line count as one contact but 2 multipliers. Fixed stations may be worked by other fixed stations only once during the contest. Repeat QSOs between fixed stations on other bands are not permitted. Fixed stations may be worked by mo-

biles each time they change counties or bands. Repeat contacts between mobiles are permitted provided they are on a different band or county. Mixedmode contacts are permitted provided that one station is on SSB. Contacts made on net frequencies will not be allowed for scoring in this year's contest.

EXCHANGE:

Signal report, county, and state or country.

FREQUENCIES:

Suggested frequencies are as follows: 3920-3940, 7220-7240, 14275-14295, 21375-21395, 28625-28650. There will be a "mobile window" of 10 kHz on the following frequencies: 3925-3935, 7225-7235, 14280-14290. Mobiles will be in this 10-kHz segment and fixed stations are asked to refrain from calling "CQ contest" in the mobile window. After working mobiles in the "window," fixed stations are requested to QSY outside the "window" to work fixed stations in the contest. This will allow the mobiles running lower power a chance to be heard and worked in the contest. There will be a special effort to work DX on 28.636 by mobiles.

SCORING:

Contact with a fixed US or Canadian station = 1 point: contact with a DX station (KL7 and KH6 count as DX) = 5points: contact with a mobile station = 15 points. The multiplier is the total number of US counties plus Canadian stations worked. The final score is this multiplier times the total QSO points.

AWARDS:

MARAC plagues to the highest scoring fixed US or Canadian station, DX station, and top 2 scoring mobile stations. Certificates to the top 10 fixed and mobile stations in the US and Canada, and to the highest scoring station in each DX country.

ENTRIES:

Logs must show date and time, station worked, reports exchanged, county, state, band, claimed QSO points (1, 5, or 15), and each new multiplier must be numbered. Logs and summary sheets are free for a #10 SASE or SAE and appropriate IRCs. Write John Ferguson WOQWS, 3820 Stonewall Ct., Independence MO 64055. All entries must be received by June 15th to be eligible for awards. DX entries should use air mail. Winners will be announced at the 1982 Independent County Hunters Convention during July and in the MARAC newsletter.

SEVILLE. WORLDWIDE CONTEST Starts: 1600 UTC May 1 Ends: 2000 UTC May 2

This contest is sponsored by the Seville (Spain) City Council and organized by the Seville Radio Club. Only singleoperator entries are eligible. You may operate 24 hours of the 28-hour contest period, with 4 hours of rest taken in one or two periods. Contacts are allowed on SSB and CW, but a station may be worked only once per frequency band.

BANDS:

80 through 10 meters.

EXCHANGE:

RS(T) plus QSO number beginning with 001.

MULTIPLIER:

DXCC countries worked on each band.

POINTS:

Contacts between stations in

the same country count 2 points. Contacts between stations in different countries count 3 points. Exception: Contacts between EA, EA6, EA8 and EA9 count only 2 points.

SCORING:

Total QSO points times sum of multiplier points.

AWARDS:

Certificates will be awarded to the top-scoring station in each continent, each country, and each W/K, VE, JA, and EA call area. The Seville City Council will award an all-expense paid trip to Seville's April Fair Feast to the top-scoring EA and non-EA stations.

ENTRIES:

All times must be in UTC. Indicate multipliers in your log the first time they are worked on each band. Make a separate log and dupe sheet for each band. Include a summary sheet containing scoring information for each band, a station description, and a signed declaration that you have observed the contest rules and the regulations for amateur radio in your country. Please include your comments and photographs.

Entries must be postmarked no later than June 30th. Send entries to: Seville Worldwide Contest, Radio Club Sevilla, PO Box 555, Sevilla, Spain.

DISQUALIFICATION:

Violation of the contest rules, violation of amateur radio regulations, unsportsmanlike conduct, excessive duplicate contacts, or unverified QSOs will be deemed sufficient cause for disqualification. Decisions of the Contest Committee are final.

MICHIGAN QSO PARTY **Contest Periods:** 1800 GMT Saturday, May 15 to 0300 GMT Sunday, May 16 1100 GMT Sunday, May 16 to 0200 GMT Monday, May 17

This year's QSO party will be sponsored by the Oak Park ARC. Phone and CW are combined into one contest. Michigan stations can work Michigan counties for multipliers. A station may be contacted once on each band/mode. Portable mobiles may be counted as new contacts each time they change counties

EXCHANGE:

RS(T), QSO number, QTH as

CALENDAR

May 1-2	County Hunters SSB Contest
May 15-17	Michigan QSO Party
May 22-23	Mt. Saint Helens QSO Party
Jun 5	Jefferson Davis QSO Party
Jun 12-13	ARRL VHF QSO Party
Jun 12-13	Worldwide South America CW Contest
Jun 18-20	Summer SMIRK Party
Jun 20-21	A5 Magazine Worldwide SSTV DX Contest
Jun 26-27	ARRL Field Day
Jul 10-11	IARU Radiosport
Jul 17-18	International QRP Contest
Aug 7-8	ARRL UHF Contest
Aug 7-8	A5 Magazine F5TV UHF Contest
Aug 14-15	European DX Contest—CW
Sep 11-12	ARRL VHF QSO Party
Sep 11-12	European DX Contest—Phone
Oct 16-17	ARCI QRP CW QSO Party
Nov 6-7	ARRL Sweepstakes—CW
Nov 13-14	European DX Contest—RTTY
Nov 20-21	ARRL Sweepstakes—Phone
Dec 4-5	ARRL 160-Meter Contest
Dec 11-12	ARRL 10-Meter Contest



. . . at last . . . vour shack organized!

A beautiful piece of furniture - your XYL will love it!

\$184.50 S-F RADIO DESK

Deluxe - Ready to Assemble

Designed with angled rear shelf for your viewing comfort and ease of operation.

FINISHES: Walnut or Teak Stain. Floor Space: 39" Wide by 30" Deep

Additional Information on Request. Checks, Money Orders, BankAmericard and Master Charge Accepted

F.O.B. Culver City. (In Calif. Add 6% Sales Tax.)

DEALER INQUIRIES INVITED.

S-F Amaleur Radio Services 4384 KEYSTONE AVENUE . CULVER CITY, CALIF. 90230 - PHONE (213) 837-4870



Full Service Shop • Spectrum Analysis • Antennas New and Used Equipment • CW-SSB-FM, Etc. • Towers FCC Study Guides . Code Tapes . Books . Accessories

AMATEUR* RADIO

SHORTWAVE **SCANNERS**

Specialists in Amateur Radio, **Short-Wave Listening** And Contemporary Electronic Gear.

9:30-8:00 PM

THURS, FRI.

SAT .: 9:30-3:00 PM

(312)848-6777



SUNDAYS

HOLIDAYS

CLOSED

1009 GARFIELD ST.

HOURS MON. TUES. WED.

9:30-6:00 PM

OAK PARK, IL. 60304













Featuring Kenwood, Yaesu, Icom, Drake, Ten-Tec, Swan, Dentron, Alpha, Robot, MFJ, Tempo, Astron, KLM, Hy Grain, Mosley, Larsen, Cushcraft, Hustler, Mini Products, Bird, Mirage, Vibroplex, Bencher, Info-Tech, Universal Towers, Callbook, ARRL, Astatic, Shure, Collins, AEA. We service everything we sell! Write or call for quote. You Won't Be Disappointed. VISA

OUT OF STATE ORDER TOLL FREE 800-448-9338

We are just a few minutes off the NYS Thruway (I-90) Exit 32 ONEIDA COUNTY AIRPORT TERMINAL BUILDING **ORISKANY, NEW YORK 13424**

N Y. Res Call (315) 736-0184

Warren - K2IXN Bob - WA2MSH AL-WAZMSI

**** ****

- Ideal for Novices, SWL's and seasoned amateurs
- **Euilt-In code practice** oscillator & speaker
- 12 VDC Operation or 120 VAC with adapte provided
- ASCII output port

Ciptional serial/parallel



- Copies Morse, Baudot & ASCII codes
- Two optimized Morse ranges
- Digital & Analog filtering with 16 db AGC
- Automatic speed tracking 3 - 70 WPM

Optional ASCII Output Port Kit Wired

-50 Microcraft

Corporation P. O. Box 513G.

Telephone: (414) 241-8144 Thiensville, Wisconsin 53092

INTRODUCING THE The First Affordable **Private Phone Patch** As described in 73 Magazine, 6/81. Now, for the first time! Every amateur operator can enjoy the unparallelled freedom of a private phone patch in an economical package. The dramatic new CES 500SA Autopatch is all the equipment you need to patch an FM base stat on to your home or other telephone line, w thout expensive repeaters, cavities, or other ecuipment. Connections with any standard FM base station are rapid and simple Bypass the congestion and expense of shared repeaters — break through to greater privacy and convenience with the new CES 500SA COHERENCE IN COMMUNICATIONS TECHNOLOGY COMMUNICATIONS ELECTRONICS SPECIALTIES, Inc. P.O. Box 507 A62 Winter Park, Florida 32790 Telephone: (305) 645-0474 73 Magazine • May, 1982 133



QSL OF THE MONTH: KX6SS

The colorful flag of the Marshall Islands provides an attractive design for the QSL of Keith R. Merrick KX6SS. Keith also holds callsigns KG6SS and WA1GYS.

To enter our QSL of the Month Contest, put your card in an envelope and mail it, along with your choice of any book from 73's Radio Bookshop, to 73 Magazine, Pine Street, Peterborough NH 03458, Attention: QSL of the Month. Entries which are not sent in an envelope (the Postal Service does occasionally damage cards) and do not specify a book will not be considered.

state, country, or Michigan county.

FREQUENCIES:

Phone-1815, 3905, 7280, 14280, 21380, 28580.

CW-1810, 3540, 3725, 7035. 7125, 14035, 21035, 21125, 28035, 28125.

VHF-50.125, 145.025.

SCORING:

Multipliers are counted only once. Michigan stations score 1 point per phone QSO and multiply by the total number of states, countries, and Michigan counties. Each CW contact counts 2 points; KL7 and KH6 count as states; VE counts as a country. Maximum multiplier is 85

Others take QSO points times the total number of Michigan counties. QSO points are 1 point per phone QSO and 2 points per CW QSO. Maximum multiplier is

All stations score 5 points for each club station contact with W8MB.

VHF-only entries: same as above except multipliers per VHF band are added together for total multiplier. Score 5 points for each OSCAR QSO. No repeater contacts are allowed.

AWARDS:

Michigan trophies to high Michigan score, high Michigan (Upper Peninsula) score, high aggregate club score. Plaque to high VHF-only entry and high mobile. Certificates to high score in each county with a minimum of 30 QSOs. Out-ofstate high trophy and certificates for high score in each state and country. Added this year is a trophy for the highest scoring Michigan multi-operator

ENTRIES:

A summary sheet is requested showing the scoring and other pertinent information, name and address in block letters, and a signed declaration that all rules and regulations have been observed. Michigan stations include club name for combined club score. Party contacts do not count toward the Michigan Achievement Award unless one fact about Michigan is communicated. Members of the Michigan Week QSO Party Committee are not eligible for individual awards. Decisions of the Contest Committee are final. Results will be final on July 31st and will be mailed to all entries. Mailing deadline is June 30th to: Mark Shaw K8ED, 3810 Woodman, Troy MI 48084.

MICHIGAN ACHIEVEMENT AWARD

This will be the 24th year that hams have had their own program to publicize Michigan and its products. Just as for past years, the Governor will award Achievement Certificates to hams who take part in telling the world of Michigan's unlimited resources, opportunities, and advantages. Certificates are awarded on the following basis:

1. A Michigan ham submits

log information and names and addresses (if possible) of 15 or more contacts made to out-ofstate or DX hams with information regarding Michigan.

- 2. An out-of-state ham, including Canada, submits log information and names and addresses (if possible) of at least five Michigan hams who relate facts to him about Michigan.
- 3. A foreign ham, excluding any resident of Canada, submits the call letters and name and address plus log information for at least one Michigan ham who has told him about Michigan.

Only QSOs made during Michigan Week, May 15-22, will be considered valid. All applications for certificates must be postmarked by July 1st and mailed to Governor William Milliken, Lansing MI 48902.

MT. SAINT HELENS **QSO PARTY** Starts: 0001 GMT, May 22 Ends: 2359 GMT, May 23

The Clark County Amateur Radio Club, W7AIA, is pleased to announce the second annual QSO party marking the second anniversary of the cataclysmic explosion of nearby Mt. Saint Helens. This disastrous volcanic eruption took the life of Reid Blackburn KA7AMF, who was an active member of their club. Reid was monitoring a USGS observation station near the base of the mountain at the time of the eruption.

Any amateur station making one contact with W7AIA during the two days of the QSO party will be eligible to apply for the Mt. Saint Helens Award, a color certificate featuring a photograph of the awesome eruption of the voicano on May 18, 1980.

Look for W7AIA on the following frequencies (plus or minus QRM): SSB-3895, 7230, 14280, 21360, 28505; CW-3705, 7105, 21105, 28105; VHF-various Vancouver and Portland area repeaters.

To apply for the award, send log information or QSL card and \$2.00 (or 8 IRCs) to: Award Manager, W7AIA, PO Box 1424, Vancouver WA 98668, All proceeds from the award will go to the Reid Blackburn Scholarship Fund which has been established by the Columbian, a Vancouver newspaper. So far. 647 amateurs have applied for the award, which has provided for a \$1,000 contribution to the scholarship fund.

Kansas Amateur Radio

Public service in local and worldwide communications **NEWSLETTER OF THE MONTH**

Amateur radio publications don't have to be either strictly local or strictly national in scope. This month's winner, Kansas Amateur Radio, is a good example of a regional publication.

Editor (and owner) KCOGL publishes K.A.R. quarterly in a magazine format. The January issue is printed on glossy stock and is 24 pages long. The layout is neat and the graphics are good; it's a professional-appearing publication. Kansas Amateur Radio covers what its name implies; the whole range of ham radio activities in Kansas, including net and club news, information about Kansas hams, and occasional technical articles.

This unique magazine is funded by reader contributions and a small amount of advertising revenue. It's a strictly nonprofit operation that relies almost totally on reader support. both financial and editorial — as KCOGL puts it, "if you write it, we will print it!"

A lot of small clubs don't have enough going on to warrant a full newsletter each month. Support of a publication like Kansas Amateur Radio may be a more practical way for some clubs to get their news into print than undertaking the effort required to put out a good club newsletter. A group of clubs might even consider banding together to produce a cooperative newsletter. There's strength in numbers.

VoCOM AMPLIFIERS for 2m Hand-Helds

Amplifier features:

Up to 80% efficiency. 139-151 Mhz, 10 MHz b/w, tunable input & output, Bypass switch, LED indicator, relay switching, 11.5-15.5vdc. HV spike, rev. polarity & overdrive protection.



Model 2C025-2W 20-25w output when driven by a 115w hand-held; more than 30w with 2-5w drive. Model 2C025-200mW 25w output with 150-200mW drive. (HT in low-power mode). 2" × 3" × 414", 3-4 Amps.



Model 2C050-2W 50w or more output with 2-5w drive; 45-50w out with only 1 2w. 21/2" × 41/2" × 3", 7-9 Amps Model 2C100 100w output at rated input. Designed with plug-in drive modules. Match your rig! - select for 2, 10 or 25w. 21/2" × 41/2" × 6", 12-16 Amps.



POWER POCKET Mobile Amplifier/Charger. Just plug in your ICOM IC-2A(T) w/BP-3 battery pack and you have a 3/25 watt synthesized mobile rig - take in out again, all charged and ready, when you want hand-held operation. Built-in audio amplifier, speaker & mic. preamp. W/PTT mic. 13.8vdc/3.8 Amps. 2" × 3" × 41a

Model	Reg.	Now
2C025-2w 1.5-2w/20-30w amp \$	84.95	\$7495
2C025-200mw .152w/25w amp	99.95	8995
2C050-2w 1.5·5w/45·50w amp	124 95	10995
2C100-2/25w 2w mod, 1.5-5/80-100w	199 95	17995
2C100-2/25w 25w mod, 25/100w	199 95	17995
2C100-10/25w 10w mod, 10/100w	199 95	17995
2C100-10/25w 25w mod, 25/100w	199.95	17995
Extra module for 2C100-series each	9.95	

POWER POCKET Amp/Chgr - IC-2A(T) 229.95 199% The Famous VoCOM.

2m % telescoping HT whip w/BNC 24.95

MasterCard



AMATEUR ELECTRONIC SUPPLY

4828 W. Fond du Lac Avenue Milwaukee, Wisconsin 53216 Phone: (414) 442-4200

Wisconsin WATS: 1-800-242-5195 Nationwide WATS: 1-800-558-0411 AES Branch Stores in: Clearwater, FL .

Orlando, FL . Wickliffe, OH . Las Vegas, NV

UPDATE YOUR=

- *Beautifully styled
- HAMSHACK
- *Sturdily constructed
- *Angled rear shelf
- *Completely sanded & drilled assembles with a screwdriver
- *Tuning controls at your fingertips
- for ease of operation great for contests *Adds a professional touch to hamshack

VISA and Mastercard welcome write for brochure

radio equipment not included \$200.00 F.O.B. Stow, Ohio (In Ohio, add 5 ½ % sales tax)

W-F PRODUCTS P.O. BOX 1578 STOW, OHIO PHONE: (216) 678-9203

New Automatic Antenna Tuner Auto-Track AT 2500



Designed and Built by J. W. Miller Div.

Check these state-of-the-art specifications

- Power Capability: 2500 W PEP.
- Frequency Range: Continuous 3.0 to 30 MHz (including WARC Bands).
- Impedance Matching: 10 ohms to 300 ohms to 50 ohms resistive.
- Direct Reading SWR Meter: 1:1 to infinity.
- Direct Reading Power Meter: Two meter scales from 0 W to 250 W and 0 W to 250 W; front panel switch selects FWD or Reflected Power (illuminated panel meters).
- Power meter displays RMS with continuous carrier and automatically displays PEAK when driven with SSB signal.

- Average "Automatic" tune-up time: 15 seconds or less.
- Tune-up time not affected by power level; can be as low as 1 W (5-10 W preferred).
- Power requirements are 115/230 VAC 50-60 Hz, 10 W operating/5 W standby; or 13.5 VDC, 1 A operating/.5A standby.
- Antenna tuner packaged in cabinet 17"W x 5¾"H x 14"D (Front panel handles or rack mount optional at extra cost.)

Write for literature.

Specifications subject to change without notice.

Dealer Inquiries Invited

-308



J. W. Miller Division **BELL INDUSTRIES**

19070 REYES AVE. ■ P.O. BOX 5825 COMPTON, CALIFORNIA 90224

Phone (213) 537-5200

REVIEW

ICOM'S IC-720A TRANSCEIVER

Although the four buildings at 73 Magazine are each more than a mile apart, no telephone is needed when new equipment arrives for review. The 73 hams start forming lines the minute word gets around that equipment has arrived. Responding to that call, I was informed that the senior staff was so pleased with my previous reviews of dummy loads, power supplies, and BNC-to-garden-hose adaptors that they were going to give me a shot at a real radio.

Real radio is an understatement when it comes to Icom's newest all-mode, general-coverage transceiver, the 720A. This state-of-the-art solid-state rig should fill the bill for just about all devotees of the various modes of amateur communications available to us today on the HF bands. The first two days that the rig was available to me, it was put to use at W2NSD/1 where it was compared to several other transceivers in the station at the same time. In typical Icom fashion, the 720A's receiver outperformed all others - no mean feat when you consider that the Icom has a general-coverage receiver covering 100 kHz to 30 MHz.

The 720A arrived at my station the evening that the ARRL 10-meter contest started and I thought that I would attempt to put the rig through its paces during part of the contest. As it came from the box, 15 minutes prior to the start of the contest,

those familiar words "some assembly required" echoed in my mind. The separate power supply (IC-PS15) attached to the 720A with no problem. Two of the phono jacks, on the rear panel, serve dual functions. As it comes from the box, these jacks are set up to provide an input for a low-band antenna and transverter/scope output. If you wish to use a linear amplifier, you must change the position of an internal connector, converting the function of these jacks to provide ALC and relay outputs. The conversion of these jacks required a few minutes study of the manual and less time in effecting the change.

With a few minutes left before the start of the contest, I thought I would take a look at the general-coverage frequencies. At that time of night, reception was good on the lower bands. I was surprised at the fidelity of the AM reception with only the standard filter in place.

My first encounter was with a Colombian station on 5 MHz playing traditional music. Having lived in Colombia for several vears, it brought back memories and made me an instant SWL nut. Other treats in the first tour around the bands were an Austrian Christmas music special, a Spanish-language discussion of solar flux, a British Broadcasting Company London Times news program, a Portuguese discussion of the economic situation in the United States, and, of course, the old standby, Radio Moscow, with an editorial on

Icom's IC-720A transceiver alongside the PS-15 12-volt power supply.

the United States' deployment of the neutron bomb in Europe. No tour would have been complete without a stop on the low end of 8 MHz where the CW maritime traffic, with its near-perfect code, is a great place to increase or maintain your code speed.

An interesting feature of the 720A was noted during this tour. While listening to one of the AM broadcasts, I noted that our old friend, the Russian woodpecker, was as prominent here as he is on the ham bands. Out of curiosity, I turned on the noise blanker and watched the interfering signal fall from 20 dB over S9 to S3. I still knew the offending signal was there, but it was much less bothersome.

Looking up at the clock, I found that the contest was already four hours old (later diagnosed as SWLer's disease). I decided to get a good night's rest and tackle the pileups in the morning. At first light I was on the bands. My first contact was W2NSD/1, 5-9 New Hampshire. Not bad, but I decided to use my limited time to hunt for countries. In eight hours, I racked up 47 countries and got a feel for how the 720A performed.

Operator's Manuai

The first thing that impresses the new owner of a 720A is the clarity of the operator's manual. It begins with a concise walkthrough of all controls and external connections (more than 50). It next provides detailed explanations of the major controls. A description of the circuit operation follows, remarkably understandable for a rig of this complexity. The section on maintenance and adjustments, along with photographs, covers most problems that might be encountered. While the schematic is small, a large-scale parts layout, in four colors, will prove invaluable for repairs.

My concern for the understandability of the owner's manual is sparked by the fact that I am a rural ham, living more than seventy miles from the nearest ham store and doing most repairs at home. With the 720A's manual, I would have no qualms about undertaking most repairs in the shack.

Icom Pioneers Again

The radio itself is small, measuring $4" \times 9" \times 12"$ and engineered to maximize the use of space. It appears to be most

functional when placed at eye level. With the 720A, Icom introduces a pioneering method of function and mode selection. similar to the system used by many pocket calculators. Pushbuttons replace many of the knobs used by old-fashioned rigs. Several of the controls are dual-function. While first impressions yield the feeling that you will never understand all of the controls, a few hours of use will convince you of the functionality of this method as you quickly jump from band to band, change modes, and select filters with this new system.

The receiver, unquestionably the hottest I have ever used, utilizes low-noise FETs in the rf amplifier to aid sensitivity and double conversion, with high side injection and steep-skirted filters for maximum selectivity. The receiver covers 0.1 to 30 MHz in 1-MHz steps. A two-position button allows you to step through the covered frequencies, stopping at ham bands only or at any 1-MHz segment. The operating frequency is determined by a microprocessor-controlled PLL. One of the most interesting features of this radio is a low-passfilter unit which employs a motor-driven rotary relay-switching circuit that selects various filter components for each band. During receive, the low-pass unit offers a high degree of adjacent channel rejection; during transmit, it removes harmonic components. The relay also delivers different control voltages to a plug on the rear panel for each band, thus allowing automatic band change for a linear amplifier and automatic antenna selection with external relavs.

Operating Controls

The number of controls offered by the 720A provides maximum flexibility but makes description of the actual ease of operation difficult. In order that my written description does justice to the user-friendly 720A, the controls will be divided into four groups.

- Frequency selection. This group includes band-stepping switches, the switch to select one of the two vfo's available, main tuning knob, tuning-rate select buttons, and RIT button.
- Mode Selection. These include CW, SSB, AM, FM, RTTY, and a reverse-sideband select button.

- Ancillary controls. These include the transmit/receive switch, af and rf gain controls, microphone and power output controls, noise blanker, pass-band tuning, and attenuator.
- Display. These include operating frequency, mode, sideband (u or I) and LEDs to indicate that certain functions or filters have been selected.

Operation

SSB and CW operation is straightforward. The frequency selection is made easy by the use of three tuning rates. Major changes can be made with the tuning speed button at a 1-kHz rate. The two other rates are 100 Hz and 10 Hz. The tuning knob is equipped with an adjustable brake that controls the friction on the knob. As it came from the factory, mine was too loose and had to be tightened. The rig is equipped with two vfo's and operation may be on either one or both (split), removing the need for an external vfo.

In this time of crowded band conditions, three features of the 720A make it an ideal operator's rig. The attenuator not only adds a 10-dB pad to the receiver front end, but also removes the rf amplifier. This reduces interfering signals and yields more stable reception. Pass-band tuning (PBT) accomplishes with one control what it takes other rigs two or three to do. PBT narrows the bandwidth (selectivity) of the frequencies that will pass through the crystal filter. This effectively reduces interference from nearby signals. The noise blanker, as I mentioned, is effective in reducing the interference from the woodpecker as well as the usual pulse-type trash such as ignition noise. Living out in the country where automobile traffic is about as common as QSL cards from BY-land, I parked my Subaru under a wire antenna and let it idle. If you are not familiar with this car, it is the noisiest (rf-wise) that you will run into. Letting it idle at 2000 rpm, I returned to the receiver and found the blanker to be effective.

The transmitter lived up to my expectations on SSB. With the obligatory "this is with the processor on" routine, I found that the processor had an above average or acceptable rating from the listeners. The VOX worked with no adjustment and it was

not necessary to go under the top access lid.

Speaking of "under the lid," in addition to the fifty some odd controls and jacks that the 720A has on the outside, a convenient top access lid houses additional controls. CW sidetone, meterfunction select, and VOX control, that require seldom adjustment, are housed under this top

CW operation is just as easy as SSB. The rig did not have the optional 500-Hz filter, but the 1.1-kHz filter provided proved to be adequate for casual use. Upon selecting the CW mode, an LED indicates the filter width and the PBT functions as it does on SSB, allowing the PB width to be narrowed by 800 Hz. Semibreak-in is possible using the VOX switch.

Other Modes

The 720A is equipped for FSK operation and narrow shift tones are available to be sent to a terminal unit. AM operation had to be tried since there is an abundance of 75-meter phone stations here in the Northeast. Reports of "broadcast quality" were heard more than once, giving me the interest to look into this mode further. During operation in this mode, the meter measures carrier power and the operator is cautioned that if he expects to operate for more than ten minutes, power should be reduced to the 70% level.

The finals are protected by a circuit that reduces power in an inverse ratio to swr. In addition, there is a cooling fan that is activated during the transmit mode by a thermal switch. The operator's manual cautions you that should the fan go to high speed, you should stop operating at once. I must admit that prior to operating this radio I was a "tube final" type and somewhat nervous about solid-state finals. As I spend most of my operating time on wire antennas, using a tuner, I approached my first 720A band change with trepidation. Relieved by the rapid response of the protection circuit, I adopted a more cavalier attitude with later changes. Since I spend a good part of my time chasing HK3DMD around the bands trying to link up for our regular sked, I can now appreciate the benefits of quick band changes offered by the 720A's solid-state finals.

In summary, the Icom 720A, in the hands of this operator, has



Top view of the 720A. The i-f module's cover has been removed, showing the location of the crystal filters.

proven to be a versatile and practical ham rig. In the course of two months' operation, no major problems were encountered. While not inexpensive, the unit's distinctive features gave me hours of enjoyment and broadened my perspective. The proof of the pudding is in the eating. Should you doubt my opinions, go to your nearest dealer and try the rig yourself. I guess the strongest case for ownership of the 720A is to ask if anyone wants to buy my old rig.

The Icom IC-720A and matching PS-15 power supply have a list price of \$1498. For more information, contact Icom America, 2112 116th Ave. NE, Bellevue WA 98004.

> Joe Haves AE1K Stoddard NH

KB1T CONTEST CALENDAR

There was a time, not too many years ago, when calendars were plain and ordinary. Functional, yes, but not very exciting. All that's changed. The walls of our homes and offices are now covered with calendars for cat haters and cat lovers, calendars from the Sierra Club and the oil companies, Right to Life and Playboy Philosophy calendars, even calendars devoted to pictures of polar bears (no kidding!). At long last, radio amateurs can join the calendar craze with one of their very own: the Contest Calendar from **KB1T Radio Specialties.**

The Contest Calendar is both functional and beautiful. On the functional side, it's a large, 18-x 18-inch, single sheet calendar, showing all 12 months at once. The center of the calendar features a great circle map of the Earth, centered on the USA, a handy aid to pointing your beam. Arrayed around the map are the individual calendars for the 12 months of the year. The weekends of major contests are highlighted in red with an abbreviated name of the contest and the mode (CW, phone). On the 1982 version, my count showed 28 contest weekends listed. The arrangement of the calendar on one sheet and the highlighting of the contest weekends make it easy to plan for upcoming operating activities—or anything else—at a glance.

And beautiful? The Contest Calendar is a work of art. The graphic design is bold, uncluttered and elegant. The entire calendar is printed on chromed mylar with the map in black. The 12 individual calendars have white backgrounds, with black numerals and red for the contest listings. It is the first and only ham shack accessory I have owned that non-amateurs seem to appreciate as much as fellow hams. It seems to draw more than its share of approving comments.

The Contest Calendar comes with four small adhesive tabs, allowing it to be mounted on a wall. I suspect many owners are framing theirs, however. Any active amateur, especially the contester, will appreciate the Contest Calendar. It's priced at \$4.50, from KB1T Radio Specialties, Box 1015, Amherst NH 03031. Reader Service number 493.


Jeff DeTray WB8BTH 73 Magazine Staff

PACKET RADIO BOOK

The preface to Packet Radio, published by Tab Books, Inc., begins by asserting, "This book was written to provide an easy entry into the utterly fascinating world of packet radio." I'm not sure that any single volume could give an easy introduction to this highly complex subject, but this book comes pretty close. Actually, it is must reading for anyone even mildly interested in RTTY, networking, or computer communications in general.

There is a wealth of practical information here that authors Robert Rouleau and Ian Hodgson give merely as a background to the main subject. They offer, for example, a fairly lively review of the RS-232C interface, with lots of discussion of the vagaries of interfacing nonstandard equipment. I for one was thrilled to discover that there is a pair of inexpensive chips available which convert TTL-level signals to RS-232C and back again!

The chapter on resource sharing via multiplexing should be read by everyone. It's only a basic introduction to the subject, but it is fascinating to someone who has never consid-



The CES 635 Microdialer. (Photo by KA1LR)

ered the subject before (which is to say, most hams!).

The chapters covering packet itself are solid and meaty—I won't reveal the chapter titles because they might scare off the faint-hearted. They sound more formidable than they really are.

The material on high-speed data transmission via HF radio is must reading for any ham who dreams of 9600-baud QSOs. The problems of bandwidth, S/N ratio, path loss multipath, Rayleigh fading, propagation delay distortions, and woefully unsuitable transmitters and receivers are discussed in a matter-of-fact manner. If you dream of a quick and dirty improvement to our present RTTY system, a read through this section will be a sobering experience.

The bottom line, though, is that packet techniques are being used, today, and with reasonable success. To find out more, buy this book! For information, contact: Tab Books, Inc., Blue Ridge Summit PA 17214. Reader Service number 496.

Paul Grupp KA1LR/4 Casselberry FL

THE CES MICRODIALER

For those who have never encountered an autodialing microphone before, it is a device designed to store several phone numbers and feed them into an FM transceiver at a predetermined speed at the press of a button. This is the basic function it must perform—but manufacturers and users alike soon discover that an autodialer must have several other features to perform adequately in the real world.

Like the Heathkit μ Matic memory keyer (to be reviewed in June), the CES Microdialer is a second generation microprocessor-controlled device designed to make life a little easier for the amateur radio operator. Also like the Heathkit, the Microdialer has solved many of the problems experienced with the generation of devices that preceded it.

One of the most striking improvements incorporated into the Microdialer is found in its layout. It makes sense to have the buttons and the mike element on the same side of the microphone. Several microphones have the touchtoneTM buttons on one side and the mike element on the other. These must

be hung up carefully, to avoid pressing one of the buttons by accident. This is a small point, however, compared to some of the other problems the Microdialer solves.

Some owners of earlier autodialing microphones were quite chagrined to discover that their mikes occasionally suffered a alitch which locked their ria in the transmit mode. Hard luck if it happened when the rig was unattended! It was clearly injurious to the microphone, transceiver, and the blood pressure levels of others trying to use the frequency. CES cured the disease by removing the regulator chip (a source of heat) from the mike, putting in the radio instead, and tying the microprocessor's reset pin to the hangup hook. As long as the mike hanger on the vehicle's dashboard is grounded (and you use it!), there is no chance of an accidental transmission. Grounding the reset pin also lowers the mike's current drain from 120 mA offhook to 60 mA on-hook. The dashboard in my car is plastic. so I simply ran a wire from a bolt in the firewall to one of the screws on the mike hanger. PLTM users should note that there is an extra conductor in the mike cable which can be used to enable a PL decoder when the mike is hung up and disable it when it is removed from its hanger. Nice touch!

Programmed to Please

The Microdialer really shines in the ease-of-use department. For example, when you dial a number in the automatic mode, the mike keys up the rig for .3 seconds before sending a tone—sort of a "look out equipment, here come some tones!" This feature alone allows me to use the Microdialer on several repeaters that won't accept my other dialer, which keys the PTT line at the same instant it sends the first tone.

Another welcome feature is the programmable pause. This allows you to program the autopatch access code (up to three digits) and a phone number into the same memory. The mike dials the access code, switches back to receive for two or three seconds so you can make sure that the dial tone is there, and then keys the transmitter and dials the number. If your repeater has some perverse speed requirements, you can program

the mike to send the access code at one speed and the phone number itself at another. And to make all this happen, all you have to do is push "+" and one of the numeric keys. The looks of envy you'll get from other hams when you set all this in motion are worth every penny you pay for the mike! If you are motivated by more practical considerations, consider that you can easily call home, the police, or whatever with the Microdialer, while your vehicle is in motion, without taking your eyes off the road for a second.

Entering numbers into memory is no easier or harder than with other autodialers we have tried. Memories 1 through 5 hold up to eleven digits, and 6 through 0 hold up to seven. Dialing speeds from one to eight digits per second can be programmed, and I am happy to report that there are several touchtone decoders in common use which can cope with the highest speed.

One repeater I use is plagued by a childish individual who frequently transmits tones while a user is trying to dial a number. With the Microdialer, I could bring up the patch and dial the number before our "friend' could find his or her mike.

Installing the Microdialer

If the Microdialer has any weakness, it lies in the simple fact that it involves some installation. Let's face it: There are a lot of guys who are too lazy to use a soldering iron. If a microphone doesn't come with the right plug for their rig attached, they aren't interested. To them I say, turn the page and read another article. Those of you who aren't afraid of a little work, read on!

The first thing you have to deal with is the regulator. CES solved a major problem by removing it from the mike case, but they created a minor one while doing it. You have to find a spot inside the rig for the tiny board which holds a 7805 regulator and a couple of filter caps. You also have to supply it with an unswitched source of 12 V dc. If you are using a rig over a year old, this doesn't present any problem, as there is usually lots of room for additions. I chose to use the Microdialer with my Kenwood TR-7730, one of the smallest rigs available. Getting the 12 V dc was easy-

finding a spot big enough for the regulator board was not. There is a nice opening at the rear of the rig that Kenwood suggests is good for a CTCSS encoder. It may be OK for the encoder, but the rf from the adjacent final amplifier added an unhealthy dose of hum to our audio when the regulator board was put there. I finally ended up removing the internal speaker, which I never used anyway. This yielded plenty of room for the microphone's regulator and a Communications Specialists programmable CTCSS encoder/ decoder board. I stored the speaker and its mounting hardware in a safe place, in case I wanted to restore it to its original condition. If there's a will, there 's a way, and if it'll fit in a 7730, it'll fit anywhere!

In Use

I found the Microdialer an extremely helpful addition to my mobile VHF installation. Compared to the microphone supplied with the TR-7730, the microphone element itself has a wider frequency response, with a noticeable improvement in lower midrange response. On the negative side of the ledger, it also has considerably less output, requiring the mike gain control inside the TR-7730 to be set much higher than previously required. This means that I cannot easily switch back and forth between the CES and Kenwood microphones.

I also found that the transmitter goes into the transmit mode for a brief moment when my sample is hung up on the grounded hanger. When I say brief, I really mean brief; it has never been long enough to bring up a repeater. I did not try the microphone with other radios, so I cannot say if this is only a problem with my particular installation or could be expected in others as well. In any case, it is not a serious problem, but you should be aware that it is there.

I am particularly fond of the microphone's shape and size. Many microphones must be held carefully, or your hand will cover the element, yielding muffled audio. You have to really work at it to make this happen with the Microdialer. It may be of little consequence to southern-

ers, but dwellers in the land of snow and ice will be happy to hear that the microphone cable is made of a material which stays flexible at a far lower temperature than other cables we have encountered.

Another point worth noting is that when used in the manual mode, the Microdialer behaves like a normal, run-of-the-mill touchtone pad. Certain other autodialers become rather churlish in the manual mode, beeping irritably and locking up for a second or two if you try to make it do something it thinks it shouldn't be doing. Rest assured that the Microdialer is too well-mannered to engage in such loutish behavior!

Conclusion

If you use an autopatch a lot, or frequently access your repeater's control functions, an autodialing microphone can uncomplicate your life. The CES Microdialer incorporates some much-needed improvements over previous units and is priced at \$59.95 for a 500-\Omega model. The only feature that is missed is the ability to permanently store a series of numbers on a ROM chip. Maybe next year...

For more information, contact CES, 260 W. New England Ave., Winter Park FL 32789. Reader Service number 494.

Paul Grupp KA1LR/4 Casselberry FL


HEATHKIT'S SA-2060 TUNER

It's easy to say that a tuner's a tuner, but if that's so why can you build one for next to nothing or spend over six hundred dollars for a motorized autotuning marvel? The answer boils down to power handling capability and convenience. Heathkit's model SA-2060 antenna tuner represents a good compromise between the extremes of tuner design. Selling for \$254.95, it's rated to handle the full legal power limit, contains a built-in wattmeter and antenna switch, and uses a roller inductor rather than the tapped coil used in many tuners, making it a lot easier to use than that coiland-jumper-clips device you built as a Novice.

The SA-2060 uses the now standard T-network matching scheme and with its roller inductor can provide a match to some loads that tuners using tapped coils simply can't cope with. It



The Heath SA-2060 tuner features two meters. (Photo by N8RK)



Two variable capacitors and a roller inductor form a T-network in Heath's SA-2060 tuner. (Photo by N8RK)

covers frequencies from 160 to 10 meters and can handle random wire or balanced feed antennas. A built-in 4:1 balun helps tame the wild impedances that are sometimes found when using tuned feeders.

When this kit arrived, my first thought was that there couldn't be much involved in building an antenna tuner, since at the minimum only two or three components are required. Well, when Heath tells you that you build this tuner, they mean it. It's up to you to assemble the two variable capacitors out of metal plates, ceramic insulators, and threaded rods. The roller inductor also needs assembly, although thankfully the coil itself is prewound.

Heath says that this kit is a three-evening project. That isn't far from the mark, although I spent considerably more time because of a modification I wanted to make (more on that later).

Although the instructions put the capacitor and coil assembly about halfway through the project, I'd suggest putting them together at the beginning so that all the little parts they use are out of your way. Assembly of the capacitors is for the most part very easy and great therapy after a hard day at work. Just keep slipping those little metal plates onto the assembly. It's a lot like threading popcorn onto a thread at Christmastime.

The rf sensing assembly for the wattmeter and the antenna switching circuitry are preassembled in a box which mounts on the back of the tuner chassis. Providing the critical wattmeter circuits already assembled and calibrated was a great move on the part of Heath. Not only did it speed up construction, but it's nice to be able to rely on their calibration (my tests show the SA-2060's meter to read within 5% of other meters used at W2NSD/1). The wattmeter actually uses two meters, one to show forward power on scales of 0-200 or 0-2000 Watts, and the second to read either reflected power (on scales of 0-50 or 0-500 Watts) or swr.

I found the reflected power mode to be easier to use than the swr mode when adjusting the tuner. All that's really necessary is to adjust for 0 Watts reflected power, so there's no need to know actual swr. Having dual meters is very convenient, since some tuning combinations can produce misleading reflected power or swr readings. By keeping an eye on both forward and reflected power, it's easy to spot these conditions and to tune for optimum settinas.

The SA-2060 antenna switch provides three positions. One

routes the signal through the wattmeter but bypasses the tuner, while the other two select coax-fed antennas which go through both the meter and the tuner circuitry. There's no way, however, to switch the tuner in or out of line on a specific antenna-If you want to run the antenna through the tuner, you must do so all the time. This isn't really such a bad thing. since the tuner does act as a low-pass filter and helps prevent TVI, but it is inconvenient to have to adjust the tuner before using that antenna even if the swr in the part of the band being used is low enough such that the tuner isn't really needed.

There is a serious problem with this antenna-switching scheme if you want to use both coaxial and wire-fed antennas. The random wire/balanced feed terminals are connected to the tuner before the antenna switch, with the result that any antenna hooked up to these terminals is always in line and will be paralleled with a coax antenna selected by the antenna switch. This renders the switching system almost useless, since before switching to a coax antenna you have to go behind the tuner to disconnect the wire one. Fortunately, the fix for this problem is rather simple if you're willing to drill a hole in the chassis and change around some wiring (see box and photo).

With the antenna switching changed as described, the tuner is a joy to use. It handles a full kilowatt with ease (although the tuner should be adjusted before running at the power level-no tuner is designed to handle the voltages that may appear when feeding a kW into 15:1 swr!), and it survived the toughest test I can think of. While driving a vee beam with full power on 80 meters, the open feeder arced through a supporting board. The feeder was burned in two and the board caught fire, but the tuner survived this rather severe mismatch with no more than a brief arc between capacitor plates. Never let it be said that we baby equipment at W2NSD/1!

In more normal use at my home station, the SA-2060 has easily matched every so-called radiator I've connected to it, including a very badly mismatched vertical, a more-than-random random wire, and a coax-fed collinear dipole that

SWITCHING MODIFICATION FOR THE HEATH TUNER

The Heathkit SA-2060 antenna-switching problem described in the review is easily correctable.

The purpose of this modification is to disconnect random wire or balanced feed antenna terminals from the tuner circuit unless switch position COAX 2 is chosen.

As originally designed, the random/balanced antenna terminals were connected to the output of the tuner before the antenna switch. Thus, if an antenna was connected to either of these terminals, it would always be fed in parallel with any coaxial feed antenna chosen by the antenna switch. To avoid radiating on two antennas at once, it was necessary to disconnect the wire antenna from the back of the tuner when a coax antenna was used, and no antenna could be connected to the switch position selected when a wire antenna was to be used. This arrangement rendered the antenna switch useless to those who use both coax- and wire-fed antennas.


My solution was to move the connection point for the random/balanced terminals from the input of the coax switch to the COAX 2 output of the switch. Now, the wire antenna is connected to the tuner only when the COAX 2 position is selected, and a coax antenna can be used at COAX 1 without fear of feeding two antennas in parallel. The COAX 2 position can still be used to select a coax-fed antenna if no wire antenna is used.

The change involves mounting an additional ceramic feedthrough from the antenna switch box into the tuner chassis. This feedthrough is connected by a short strap to switch lug 6 inside the switch box. Lug 6 is also connected to the COAX 2 chassis connector.

The random antenna terminal is connected to the new feedthrough rather than to capacitor C2 as in the original design. No other internal connection is made to the random terminal. C2 is connected directly to the feedthrough from the switch box which was originally connected to the random terminal. The additional parts necessary can be ordered from Heath.

After studying the layout of the tuner, the whole process is easier to do than to describe. The only cautions are to drill the new hole with enough clearance to allow the feedthrough to miss the lip of the switch box (see photo for feedthrough location) and to make sure all the rf-carrying straps have as much separation from each other and from the chassis as possible.

John Ackermann AG9V/1 73 Magazine Staff



An extra feedthrough insulator was added to increase the versatility of Heath's SA-2060 tuner. (Photo by N8RK)

presented a proper match at no given frequency. This tuner replaced another inexpensive commercial one, and I've found the change to be most refreshing. I no longer have problems with being able to almost, but not quite, get a perfect match, and the built-in metering and

switching (as modified) have eliminated the need for two other accessories, giving me a little more room on the operating table.

If you're in the market for an antenna tuner that includes some of the convenience features we've come to expect from

the high-priced supertuners but still carries a reasonable price tag, the Heathkit SA-2060 may be your answer. The only real flaw with the unit, the antenna switching, won't bother those who don't use wire feeders, and those who do can easily cure the problem. You'll have to invest

some of your time in building this tuner, but the results (and savings) can be gratifying.

For more information, contact the *Heath Company*, *Benton Harbor MI 49022*. Reader Service number 492.

John Ackermann AG9V/1
73 Magazine Staff

FUN!



John Edwards KI2U 78-56 86th Street Glendale NY 11385

HOBBY VIDEO

Offhand, I can think of only one occasion in my life when amateur radio and commercial video met. Since I need a justification for writing a column about hobby video in a ham magazine, let me tell you about it.

It happened on the day I took my Extra test (the time I passed). I had just left the Federal Building on New York's Varick Street with my interim permit clutched firmly in my fist. As I was making my way over to Washington Square to catch the subway back home, I suddenly noticed in front of me a bunch of klieg lights, cameras, and a typical Greenwich Village street with cars and street signs of an early-1960s vintage.

"Could you hold it a minute, fella?" a man in a light-colored windbreaker asked me.




Illustration 1.

"Sure," said I. "Hey, what's going on here?" I inquired, asking the obvious, as usual.

The guy in the windbreaker paused for a second, looked me over very closely, and said: "It's okay. Go on ahead. Your clothes fit into the period, anyway." So, with that I slipped between two wooden barriers and continued my eastward march.

I'm about halfway along the block when a taxi comes tearing down the street with a 1959 Chevy sedan in hot pursuit. The cab smashes into a fire hydrant directly across from me and two rough types jump out of the car and put the collar on the taxi driver. It was, of course, a part of a movie—a TV movie, as it turned out. And the Panavision camera caught me as a horrified onlooker. I later saw the movie on ABC, but I guess my scene landed on the editing room floor—I wasn't in the completed film.

So, that was the day broadcast television and ham radio made almost simultaneous appearances in my life. Listen, it may not be the greatest story ever told, but at least it gave me a lead to this month's column

On a wildly different note, I know someone who is writing a highschool electronics textbook. As a plug for ham radio to a potentially ripe audience, this chap thought he would include some information about the OSCAR satellites in his book. My friend wrote to the ARRL asking for a couple of black and white photographs so that his readers could get an idea of what an amateur-built satellite looks like.

The upshot of his efforts, sad to say, was a letter from HQ saying that the League's OSCAR photos are for use only in their own publications and "are not for dissemination to the general public." Wonderful. So the League doesn't want the general public to know what the OSCAR satellites look like. It's a great boost to our hobby when only hams can find out about OSCAR.

All in all, another tidbit of information to remember the next time a League official lets loose some of that babble about your dues going toward more than just a magazine subscription. Phooey!

ELEMENT 1—CROSSWORD PUZZLE (Illustration 1)

Across

- 1) Curves formed by the intersection of a cone with a plane parallel to its side.
- 6) Satellite TV preamp (abbr.)
- 8) TV bird
- 9) A TV distribution medium
- 10) Not color TV (abbr.)
- 11) Relative (abbr.)
- 12) Money: kilo.
- 13) Satellite home video (abbr.)
- 15) Shorting buzz
- 17) Satellite TV "belt"
- 18) Our continent (abbr.)
- 21) User's end of satellite system (2 words)

Down

- 1) Board type (abbr.)
- 2) Another TV bird (2 words)
- 3) LNA transistor (abbr.)
- 4) Antenna mount:
- 5) Man-made moons
- 6) The human work needed to install a home satellite system
- 7) Satellite motions

- 14) Hobby video is entering a new
- 15) Rent a VCR
- 16) Composer you may hear on "Bravo"
- 17) Broadcaster's slang for a compact tape package
- 19) Antenna tuner (abbr.)
- 20) Yes opposite

ELEMENT 2—MULTIPLE CHOICE

1) Where did Howdy Doody live?

				1	1	2	н	3	D	4	A	5	F	6	В	7	E	8	D	9	С
10	ı			11	С	12	J	13	G	14	J	15	В	16	К	17	A	18	С	19	н
20	G	21	F	22	F			23	В	24	К	25	С	26	В	27	ı	28	J		
29	E	30	н	31	E	32	A	33	D	34	A	35	F			36	E	37	8	38	J
39	G			40	F	41	F	42	F	43	G			44	С	45	G	46	D		

Illustration 2.

- 1. Doodyland
- 2. Doodyville
- 3. Doodytown
- 4. Newington CT
- 2) Of the following television personalities, which one isn't (or wasn't) a ham?
 - 1. Andy Devine
 - 2. Arthur Godfrey
 - 3. Dick Van Dyke
 - 4. Stu Gillam
- 3) On The Man From U.N.C.L.E., what was the name given to the communications link used by Napoleon Solo and Ilya Kuryakin?
 - 1. Channel 19
 - 2. Five-two direct
 - 3. Interlink 12
 - 4. Channel D
- 4) Who is ABC's science editor?
 - 1. Hector Fuentes
 - 2. Roy Neal
 - 3. Jules Bergman
 - 4. Murray Greshner
- 5) What is the present location of RCA's Satcom III?
 - 1. Over the Pacific Ocean
 - 2. Over the Atlantic Ocean
 - 3. Over the Indian Ocean
 - 4. Nobody knows

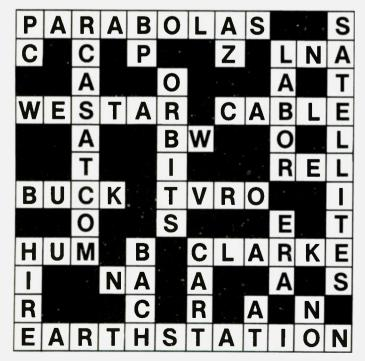


Illustration 1A.

ELEMENT 3—TRUE-FALSE

	True	False
The first TV movie ever made starred		
Ronald Reagan.		
2) Home Box Office is owned and operat-		
ed by the Washington Post and		
Newsweek.		
3) Of the estimated 3.9 million people		
who viewed the 1947 World Series on		
television, 3.5 million were situated in		
bars.		
4) The "Overmyer Network" was a 1960s		
attempt at forming a fourth TV web.		
5) The first experimental TV station was		
W2XBS.		
6) There's no "Channel One" because		
the FCC forgot to allocate it.		
7) The CBS system for color television		
would have required a mechanical disk		
rotating on the front of your TV picture		
tube.		
8) Wayne Green once worked as a TV		
cameraman at WPIX-TV, Channel 11, in		
New York.		
9) The first patent for a device that could		
send pictures by wire was granted to a		
German in 1919.		
10) An episode of <i>Hazel</i> dealt with the		
problem of TVI. On this show, Mr. Bax-		

ELEMENT 4—HAM ACROSTIC (Illustration 2)

ter's reception of a golf telecast was

ruined by a local ham.

Guess the words defined and write them over the numbered dashes. Next, place each letter in the correct square in the puzzle. The black squares show word endings. The completed puzzle will form a statement relating to this month's topic.

A) VCR format							
•	17	34	4	32			
B) Signal interfaces							
_,g	6	37	15	26	23		
C) Goes with picture							
o, doos with picture	25	44	18	9	11		
D) TVRO antenna angle							
b) i viio aineilla aligie	46	8	3	33			
E) Videotope "oute"	_	_		-			
E) Videotape "outs"	36	31	7	29			
E. O			,				
F) Satellite's job	40	5	35	42	41	21	2 2
ON TABLE 1	70	9	33	72	71	21	2 2
G) What cable companies like to							
bring against pirates	43	45	20	39	13		
		43	20	39	13		
H) International radio-TV body	30	19					
		19	2				
I) Opera house seen on "Bravo"		27	10				
		21	10				
J) TVRO setup can cost this	28	12	38	4.4			
	20	12	38	14			
K) Iraq prefix	24	46					
	24	16					

THE ANSWERS

Element 1:

See Illustration 1A.

Element 2:

- 1-2 There's no Doody in Newington.
- 2-3 But his agent is.
- 3-4 Remember? They had those little HTs that never seemed

to be limited in range or vulnerable to jammers.

4-3 Roy Neal works for NBC, Murray Greshner is the cop on The Odd Couple and I don't know who the heck Hector Fuentes is.

5-4 Satcom III (not to be confused with its replacement, Satcom IIIR) was lost shortly after launch. Nobody knows for sure where Satcom III is, but I understand they're watching some great movies up on Pluto.

Element 3:

1—True The Killers, in 1963. It was his last acting job—on screen, anyway.

2—False Time-Life.

And make that a double, please. 3—True

4—True It didn't work.

Operated by NBC in New York. 5—True

6-False There is a Channel One, but we call it "6 meters."

7—True The FCC thought RCA's all-electronic system was some-

8—True Smile

9)-False Paul Nipkow was granted a German patent for such an

instrument in 1884!

10-True And I've got a recording of the program to prove it!

Element 4:

See Illustration 2A.

SCORING

Flement 1:

Twenty-five points for the completed puzzle, or 1/2 point for each question correctly answered.

Flement 2

Five points for each correct answer.

Flement 3:

Two and one-half points for each correct answer.

Twenty-five points for the completed puzzle, or one point for each correct answer.

So, do you know the difference between a plate and a dish?

1-20 points-Sees only snow

21-40 points-Dish pointed at Earth

41-60 points—Fuzzy picture

61-80 points-Sharp black and white picture

81-100 + points-Closed-circuit image

READER'S CORNER

Last January's puzzle concerning the five stations and their DX schedules provoked a sizable flurry of mail - some of it indignant. As a few of you discovered, there were actually three solutions to this puzzle. Here they are:

Reprinted from the Federal Register

Expansion of the Telephony Segments of the High Frequency Amateur Radio Service Bands

AGENCY: Federal Communications Commission

ACTION: Notice of inquiry and proposed rule.

SUMMARY: The Commission proposes to make additional segments of the 14 MHz amateur band available for telephony operation. The Commission is also inquiring about making additional segments available for telephony

operation in the other high frequency (HF) amateur bands (those amateur bands between 3 and 30 MHz). Congestion on the frequencies currently authorized for telephony use is causing the employment of this mode to become increasingly difficult. The proposed rules revision would help alleviate this situation in the 14 MHz band. The inquiry looks towards finding a suitable set of frequencies for telephony expansion in the other HF amateur

OATES: File comments on or before July 1, 1982, and reply comments on or before

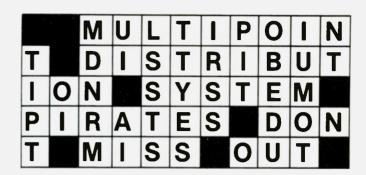


Illustration 2A.

Name 1. Bob Dan Jack Pat Tom	Call	Working Now	Working Next
	W1WW	Korea	Mongolia
	W1YS	Mongolia	Hong Kong
	W1XT	Hong Kong	Japan
	W1BX	Japan	Taiwan
	W1JO	Taiwan	Korea
2. Bob	W1WW	Taiwan	Mongolia
Dan	W1YS	Mongolia	Hong Kong
Jack	W1XT	Japan	Korea
Pat	W1BX	Korea	Taiwan
Tom	W1JO	Hong Kong	Japan
3. Bob	W1WW	Taiwan	Mongolia
Dan	W1YS	Mongolia	Hong Kong
Jack	W1XT	Hong Kong	Japan
Pat	W1BX	Korea	Taiwan
Tom	W1JO	Japan	Korea

Gail Graham W5MLY worked out a beautiful Pascal program to solve this problem on a North Star Horizon computer. I wish I could print the run here, but it's much too long to fit within this column's limited space. I just wish to thank Gail on a magnificently executed job. And thanks, too, to everybody who wrote in.

Winners:

Found 3 solutions: Jerry Wetzel W3DMB, Gail A. Graham W5MLY. Found 2 solutions: Mark E. Zaleski KA8BPY.

Found 1 solution: Michael S. Bilow N1BEE, Jim Connolly KA1UI, Harry D. Thomas KA1NH, Larry D. Peterson N2AMW, Hank Wellburn WA2JOX, John Wilcox KS4B, B. B. Jessee III N4DEK, Dallas W. Wilson KA6EOL, Roberta Horton KA7CUY, Daren Horton WB7VDJ, Richard C. Sowler W8FEM, Ricahrd C. Bonar WD8ORI, Kent S. Doub KF8Z, Daryl L. Waite K9JPQ, Bob Koelling KC0BL, Jerry Moore **W0HMA**

Didn't find a solution, but either tried or made a puzzle comment: N2AMS, KA3IBI, WD4DAH, WD4ODS, WD9ATJ, KA9BAI, KA9KAW. KB9RR, KL7RA.

August 2, 1982.

ADDRESS: Federal Communications Commission, Washington, DC 20554

FOR FURTHER INFORMATION CONTACT: Steve Lett. Private Radio Bureau. (202) 632-7597.

SUPPLEMENTARY INFORMATION:

Adopted: February 11, 1982 Released: February 24, 1982.

Introduction

1. Notice of Inquiry and Proposed Rule Making in the above-entitled matter is hereby given.

2. The Commission has before it at this time seven petitions for rule making which request that the Amateur Radio Service Rules (Part 97) be amended by provide for the use of telephony operation (emission types A3 and F3) on additional portions of the amateur high frequency (HF) bands—the bands between 3 and 30 MHz. Six of the petitions propose some particular portion of certain bands for additional telephony authorization. Four of the petitions propose that additional

telephony privileges be divided among or limited to certain operator classes. The petitions are described in the following paragraphs.

3. RM-3705, submitted by Philip Galasso and received by the Commission on 16, 1980, requests that the frequencies 3750-3775 kHz, 7050-7100 kHz, 14100-14200 kHz, 21200-21250 kHz and 28200-28500 kHz be added to those authorized for telephony in the United States. It further requests that these additional telephony privileges only be granted to Amateur Extra Class operators and that power input during such operation be limited to 250 watts. The petition claims that expansion of frequencies for telephony operation is warranted due to congestion on the currently authorized telephony

subbands and under-utilization by U.S. stations of the frequencies proposed for expansion. Lack of use by U.S. amateurs is attributed to incompatibility between telegraphy operation currently authorized for U.S. stations and telephony operation in common use by

foreign stations. Operator class and power restrictions are requested by the petition to help ". . . assure minimum interference to the existing radiotelephone users of these frequencies.

4. RM-3729, submitted by David Novoa and received by the Commission on June 30, 1980, requests that the frequencies 7075-7100 kHz and 14175-14200 kHz be allocated for exclusive use by Amateur Extra Class licensees and that telephony operation be authorized on these frequencies. This petition also cites crowding on existing telephony subbands and incompatibility of domestic telegraphy operations with foreign telephony operations as reasons for expanding the telephony subbands. The petition further claims that protection for foreign amateurs from powerful U.S. stations is no longer necessary and that foreign stations, in fact, favor a subband expansion which would enable them to engage in an exchange of telephony communications with U.S. stations on a single frequency.

5. RM-3734, submitted by James Simon and William Bennett and received by the Commission on August 1, 1980, requests that the frequencies 3750-3775 kHz. 7050-7150 kHz, 14100-14200 kHz, 21200-21250 kHz and 28400-28500 kHz be made available for telephony use by U.S. amateurs. This petition again cites overcrowding on currently authorized telephony subbands and lack of further need for protection of foreign stations as reasons for its request.

8. RM-3778, submitted for the Willamette Valley DX Club by Robert Herndon and received by the Commission on October 7, 1980, requests that the frequencies 3750-3775 kHz, 7050-7100 kHz, 14100-14200 kHz, 21200-21250 kHz and 28400-28500 kHz be authorized for telephony operation since, it contends, "the United States no longer has the dominant amateur population and there is little reason to think that the expansion of U.S. amateur (telephony) privileges into previously reserved frequencies will result in undue hardship on foreign amateurs." The expansion is necessary, it claims, to relieve congestion on currently authorized telephony subbands.

7. RM-3831, submitted by Ronald Kramer and received by the Commission on November 7, 1980, petitions the Commission to increase the portion of each amateur frequency band between 1.8 and 30 MHz available for voice (telephony) communication and correspondingly decrease the portion of each band available for telegraphy communications. The petition claims this is necessary since the telephony mode is becoming increasingly popular.

8. RM-3833, submitted by Fred Huntley and received by the Commission on January 13, 1981, requests that "Extra Class Amateur Radio licensees be granted radiotelephone operation privileges between 7.100 and 7.150 MHz" and that "(s)uch operation be authorized a maximum power input of 250 watts." The petition proposes that this additional operation be on a shared basis with existing Novice class operations. Relief of congestion and interference on the existing telephony segment of that band is cited as necessitating this action.

9. RM-3860, submitted by the American Radio Relay League (ARRL) and received by the Commission on March 9, 1981, requests that the frequencies 14150-14200 kHz be added to those authorized for telephony use and that operator privileges on the revised telephony portions of the 14 MHz band be changed to the following 14150-14175 kHz, Amateur Extra Class only: 14175-14225 kHz, Amateur Extra and Advanced Classes; 14225-14350 kHz, Amateur Extra, Advanced and General Classes. The petition cites growing congestion in the present telephony subbands as warranting

expansion of the subbands. The operator privilege changes are proposed by the petition in the interest of lessening the impact of telephony subband expansion on foreign amateur operations

Background

10. The Commission has traditionally designated particular portions of the heavily used HF amateur frequency bands for operation using certain emission modes, while only permitting other modes on different portions of the bands. These designations have served to segregate incompatible operating modes. Since the early days of radio. simultaneous use of incompatible modes on the same frequencies has worked to the mutual detriment of communications using all modes. Placing certain emission modes on different frequencies avoids this type of interference and has the further beneficial effect of indicating to amateur operators where, in the amateur bands, to seek out certain forms of operation.

11. The subband allocations ' have also been arranged to protect international amateur radio operations Foreign operators have consistently, in the past, objected to expansion of U.S subbands for increasingly popular, wide bandwidth emissions such as telephony.2 They have claimed that such an expansion would create a situation where high powered U.S. stations would overrun low power foreign stations and effectively prohibit the foreign stations from using those bands. 12. Protection of foreign stations has

also benefited U.S. operators desiring to contact them using telephony. The U.S. operator can listen for the foreign stations in a portion of the band where strong U.S. signals are not present 3 and then reply on frequencies within the U.S telephony subbands. The foreign operators then listen for the U.S. stations in the U.S. telephony subbands.4

13. Current regulations permit emission type A1 Morse telegraphy operation on all amateur radio frequencies. This unique universal authorization for that mode results from its character as an efficient and widely recognized communications language that can be employed with the simplest type of equipment. In the amateur 160 meter band (1800-2000 kHz) type A3 telephony operation is currently permitted on all frequencies. In all HF amateur bands roughly half of the band may be used for A3 or F3 telephony emissions. The limitations on telephony operation in most of the HF bands were instituted in order to prevent such operation from overwhelming telegraphy operations as well as to protect international operations. Type F1 digitally coded emissions (radioteletype) are permitted in all portions of the HI bands where telephony operation is not permitted since this type of operation is more harmonious with type A1 operation. The only other modes permitted on the HF bands, emission types A5 and F5 "slow-scan" television operation and emission types A4 and F4 facsimile operation, require a bandwidth approximately equivalent to telephony operation and consequently are

permitted in the telephony subbands. This current state of subband allocation in the HF amateur bands is the result of the Report and Order in the last proceeding dealing with expansion of the telephony subbands.

14. Small portions of the various subband allocations are reserved for Amateur Extra Class and Advanced Class licensees. These portions were set aside to help provide an incentive for amateurs to upgrade their license operator class. This program of reserved operator privileges resulted from the proceeding dealing with incentive licensing and distinctive call signs.

Proposal

15. The Commission proposes to expand telephony privileges in the 14 MHz amateur band by adding the frequencies 14150-14200 kHz to those currently authorized for such use. We feel this action is warranted due to the extreme congestion experienced by amateurs on the existing 14200-14350 kHz telephony subband. Although the various petitions' requests ranged from a subband that would start as low a 14100 kHz and extend to 14350 kHz, to a subband that would start as high as 14175 kHz and extend to 14350 kHz, we have selected a starting point of 14150 kHz to propose as a compromise between competing objectives. We anticipate that our proposal would provide substantial relief to the current overcrowding in the 14 MHz telephony subband while causing only a minimal disturbance to international operations The increasing sophistication of equipment used by both foreign and domestic amateur operators leads us to believe that foreign stations should not experience undue interference from U.S. operations and that U.S. amateurs attempting to contact foreign stations should have less difficulty using single frequency operation (as opposed to "split operation") than they have had in the past. We propose retaining the frequencies 14100-14150 kHz for traditional weak signal and other international operations by not clianging the modes authorized on those

frequencies.

18. Since we do not anticipate a significant detrimental impact on international operations from our proposal, and since we desire to provide the maximum relief possible from the current overcrowding, we propose to make all of the additional telephony subband frequencies available to Amateur Extra Class, Advanced Class and General Class operators. To this end, we have specifically proposed to not change any of the operator privileges. However, we invite comments as to whether it would be desirable to delete from General Class operators the privileges between 14150 kHz and 14200 kHz, and instead, add privileges between 14225 kHz and 14275 kHz to those authorized for General Class operators. In this way, the telephony subbands available to General Class operators will be contiguous. Also, consistent with our action in PR Docket 80-252 to permit the use of television and facsimile on most portions of the HF bands where telephony is permitted, we propose to include the use of type A4, A5, F4 and F5 emissions in the new 14150-14200 kHz subband allocation. We are not proposing a stricter power limitation for the additional subband allocation since we do not feel this would make any significant contribution toward avoiding interference.

Inquiry

17. The 14 MHz amateur band has one of the two smallest telephony subband allocations and is, perhaps, the most popular HF amateur band due to its reliability for long distance communications. Because of these factors, we believe that crowding on this band is severe enough to transcend much of the controversy surrounding telephony subband expansion, and for this reason we have set forth a specific proposal for that band. However, we are not proposing expansion of any of the other telephony subbands between 3.5 and 29.7 MHz because we feel the issues involved are too inadequately defined for us to commit ourselves to any particular course of action. Instead, we invite the submission of comments and supporting information with which these issues may be clarified. The Commission recognizes that the existing telephony subbands are often seriously overcrowded. However, we request commenters to weigh the magnitude of this problem against the issues addressed in the following questions:

A. Would expansion of the telephony

subbands have a major detrimental impact on domestic telegraphy

operations?

B. Do non-U.S. stations still have a legitimate requirement to be protected. on some frequencies, from U.S. telephony operations?

C. Does the current trend toward the use of transceivers (with a common transmit and receive tuner) make the reservation of frequencies suitable for contacting foreign stations using "split operation" unnecessary or undesirable? D. Should additional subband

allocations for telephony be contiguous with the existing telephony subbands?

E. Would it be appropriate to relocate the existing Novice subbands to new frequencies within the same HF bands in order to make a telephony subband expansion more orderly?

F. Are the current exclusive subbands for Amateur Extra and Advanced Class operators sufficient to meet the goals of our incentive licensing program if all additional telephony frequencies are authorized to General as well as Amateur Extra and Advanced Class operators?

G. How should the recent expansion of the Canadian telephony subband in the 7 Mhz band influence proposals for a U.S. telephony expansion in the same band?

18. We also encourage commenters to make specific recommendations as to what frequencies would be best suited to use for additional telephony privileges and the relative occupancy of those frequencies. Comments about related matters not explicitly mentioned above are also invited.

Conclusion

19. Notice is hereby given that it is proposed to amend 47 CFR Part 97 in accordance with the proposals set forth in the attached Appendix. Notice is also given of inquiry into the matter discussed above.

Procedural Matters

20. For purposes of this non-restricted notice and comment rule making proceeding, members of the public are advised that ex parte contracts are permitted from the time the Commission adopts a notice of proposed rule making until the time a public notice is issued stating that a substantive disposition of the matter is to be considered at a forthcoming meeting or until a final order disposing of the matter is adopted by the Commission, whichever is earlier. In general, an ex parte presentation is any written or oral communication (other than formal written comments/ pleadings and formal oral arguments) between a person outside the Commission and a Commissioner or a member of the Commission's staff which addresses the merits of the proceeding. Any person who submits a written ex parte presentation must serve a copy of that presentation on the Commission's

144

[&]quot;The term "auliband" is popularly used to describe a segment of a frequency listed where authorized modes of emission or authorized operator class privileges are different from those in other portions of the same band. This term is used throughout the text for the sake of clarity. "Depending on the specific emission mode employed, telephony operations in the HF amateur bands occupy a bandwidth roughly between 3 kHz and 7kHz. The more popular telephony modes in use today (principally A3) single sideband) occupy somewhit less than 4 kHz. On the other hand, telegraphy immissions used in the HF bands (both A1 and F1 types) occupy less than 1 kHz.

2 This portion of a band, where domestic telephony operation is not permitted and where operators listen for foreign stations to contact, is commonly known as the "DX wordow". "This form of operation where an amateur.

^{*}This form of operation where an amateur transmits to a station on one frequency and listens for the station's reply on another frequency is commonly known as "split frequency operation

^{*}Authorization of emission types A5 and F5
"allow-scan" felevisinn operation, along with types
A4 and F4 facsimile operation, in entire HF
telephony subbands was the subject of the
proceeding in PR Docket 80-252. See Report and
Order, 47 FR 2872, January 20, 1992.

*Report and Order in Docket 19182, 37 FR 21325,
October 7, 1972

*Report and Order in Docket 15928, 32 FR 12882,
Seatember 1, 1987.

September 1, 1967

Secretary for inclusion in the public file. Any person who makes an oral ex parte presentation addressing matters not fully covered in any previously-filed written comments for the proceeding must prepare a written summary of that presentation; on the day of oral presentation, that written summary must be served on the Commission's Secretary for inclusion in the public file. with a copy to the Commission official receiving the oral presentation. Each ex parte presentation described above must state on its face that the Secretary has been served, and must also state by docket number the proceeding to which it relates. See generally, Section 1.1231 of the Commission's rules, 47 CFR 1.1231. A summary of the Commission's procedures governing ex parte contacts in informal rule makings is available from the Commission's Consumer Assistance Office, FCC, Washington, DC 20554, (202) 632-7000.

21. Authority for issuance of this Notice is contained in Sections 4(i), 303(r) and 403 of the Communications Act of 1934, as amended, 47 U.S.C.

154(i), 303(r) and 403. Pursuant to applicable procedures set forth in Section 1.415 of the Commission's Rules, interested persons may file comments on or before July 1, 1982, and reply comments on or before August 2, 1982. All relevant and timely comments will be considered by the Commission before final action is taken in this proceeding. In reaching its decision, the Commission may take into consideration information and ideas not contained in the comments, provided that such information or a writing indicating the nature and source of such information, is placed in the public file, and provided that the fact of the Commission's reliance on such information is noted in the Report and Order.

22. In accordance with § 1.419 of the Commission's rules, 47 CFR 1.419, formal participants must file an original and five copies of their comments and other materials. Participants who wish each Commissioner to have a personal copy of their comments should file an original and eleven copies. Members of the general public who wish to express their

interest by participating informally may do so by submitting one copy. All comments are given the same consideration, regardless of the number of copies submitted. All documents will be available for public inspection during regular business hours in the Commission's Public Reference Room at its headquarters in Washington DC.

its headquarters in Washington, DC.
23. The Commission has determined that Sections 603 and 604 of the Regulatory Flexibility Act of 1980 (Pub. L. 96-354) do not apply to this rule making proceeding since the proposed rules would only change operating practice. These changes would not compel amateur operators to purchase new equipment and consequently would have no significant economic impact on them or any small businesses, small organizations or small governmental jurisdictions.

24. It is ordered that the Secretary shall cause a copy of this Notice to be served upon the Chief Counsel for Advocacy of the Small Business Administration and that the Secretary shall also cause a copy of this Notice to

be published in the Federal Register.

25. For further information on this proceeding contact Steve Lett, Federal Communications Commission, Private Radio Bureau, Washington, DC 20554, (2021) 832–7597

(Secs. 4, 303, 307, 48 Stat., as amended, 1086, 1082, 1083; 47 U.S.C. 154, 303, 307) Federal Communications Commission. William J. Tricarico, Secretary.

Appendix

PART 97-AMATEUR RADIO SERVICE

It is proposed that paragraph (a) of § 97.61 of the Commission's Rules and Regulations, 47 CFR 97.61, be amended as follows:

In the table in that paragraph, the row beginning with "14200–14350 (kHz)" would be revised by beginning the row with "14150–14350 (kHz)" so that the entire row reads as follows:

4150-14350 A3, A4, A5, F3, F4, F5

§ 97,61 {Amended}

HAM HELP

Does anyone have information on the whereabouts of VP6LX (April, 1963) or W2PCJ/KJ6 (August, 1963)?

George Oster KØEDA 524 6th St. West Des Moines IA 50265

Can anyone suggest a cure for the rf feedback coming out of my TS-130's headphones and speaker when I use 10-meter phone?

> Marvin Rosen N3BQA 20 W. Madison St. Baltimore MD 21201 (301)-685-6308

I would like to hear from collectors of antique radios.

Ed Best AK4W 2004 University Dr. Durham NC 27707 (919)-489-2164

I am looking for any information on changes that can be done to a Heathkit HW-101 to better its performance or add extra features.

> Gary Johnson WD8SDO 6616 Maplewood Ave. Sylvania OH 43560 (419)-882-0121

I would like to have a copy of the manual, circuit diagram, and crystal information on the Standard SR-C146 two-meter handheld transceiver.

> Dennis Sladen VE1BZJ Site 16A Box 4, RR#4 Armdale B3L 4J4 Nova Scotia. Canada

I am in need of a schematic, manual, and alignment instructions for an E. H. Scott Laboratories AN/SRR-3 WWII Navy re-

> Cal Cotner K4JSI 5324 N. 27th St. Arlington VA 22207

CORRECTIONS

"The Masher," an article in the March, 1982, issue of 73, has a capacitor incorrectly labeled. C3 in Fig. 2 and on the parts list should be a 1-uF capacitor.

Power Gain Systems' new product announcement in the March, 1982, 73 had an incorrect

phone number. Power Gain Systems can be reached at (318)-325-4754. Since publishing the prices for the coaxial dipole, 73 has learned that the antennas now list for \$44.95 and \$49.95.

Tim Daniel N8RK 73 Magazine Staff

M² ENGINEERING'S VHF H.T. CONVERTERS

. DOUBLE BAND HC-V, HC-U2

SINGLE BAND HC-V220

• BI-LATERAL PROTECTION AGAINST ACCIDENTAL TRANSMISSON FOR UP TO 5 WATTS


• USES SINGLE AAA CELL

•STANDARD BNC CONNECTORS

• HC-V 154 - 158 159 - 163

•HC-U2 460-464 480-484

•HC-V220 221 - 225



HC-U2 \$72.45 • LOW LOSS COUPLING TO ANTENNA • "OFF" RETURNS TO NORMAL

TO NORMAL TRANSCEIVER OPERATION

• SIZE: approx. 2 x 1.5 x 1.5

• WEIGHT: 3.9 ozs.

M-SQUARED ENGINEERING, INC. 1446 LANSING AVE.

SAN JOSE, CA. 95118 (408) 266-9214 DEALERS WELCOME Shipping included
Calif. residents add
6.5% sales tax

SOCIAL EVENTS

from page 105

include door prizes every hour, indoor vendors, a flea market, and nets and group meetings. Food and drink will be available. Talk-in on 146.19/.79 and 147.86/.26. For further information, write Jack R. Thompson KA4RKS, 637 Wolf Road, Covington KY 41015, or call (606)-291-2153.

MUNCIE IN MAY 23

The 3rd annual Muncie Area Amateur Radio Club Hamfest will be held on May 23, 1982. from 8:00 am to 3:00 pm at the Ball State University indoor track building, Muncie IN. Tickets are \$2.00 in advance or \$3.00 at the door. All activities are under a roof and there will be forums, prizes, refreshments, and parking available. Flea market tables are \$4.00 on a firstcome basis, and setup will be 6:00 pm to 1:00 am on Saturday and 6:00 am to 7:45 am on Sunday. Talk-in on 146.13/.73. 146.52, and 223.10/24.70. For further information, contact Terry

Evans WD9HQH, 522 S. Brotherton, Muncie IN 47302, or phone (317)-282-0615.

FREETOWN MA MAY 23

The Fall River Amateur Radio Club will hold its flea market on Sunday, May 23, 1982, from 10:00 am to 4:00 pm at the American Legion Hall, Freetown MA. Admission is \$1.00 and flea market spaces are \$7.00 in advance or \$9.00 at the door (the table price includes 2 admissions). Free coffee will be available. Talk-in on 147.63/.03 and .52. For space reservations, send a check payable to Fall River Amateur Radio Club to Ann M. Carro KA1DNB, 652 Old Colony Terrace, Tiverton RI 02878.

GEORGETOWN IL MAY 23

The 13th annual Danville Area Hamfest will be held on May 23, 1982, at the fairgrounds in Georgetown IL. The gates will open at 6:00 am. Adult tickets are \$2.50 in advance and \$3.00 at the gate; children under 14 years

of age will be admitted free. There will be a free outdoor flea market area (please bring your own tables, chairs, and power cords). The indoor area will be available at additional cost. Overnight camping, with or without water and electrical hookups, is \$5.00 per vehicle per night. Activities will include door prize drawings, family entertainment, forums, and much more. Refreshments, free coffee, and free parking will be available. Talk-in on 146.22/.82 and 146.52. For more information on tickets and/or tables. contact Wendell Lyons KA9AYS, Hamfest Chairman, 903 Polk Street, Danville IL 61832 or phone (217)-431-2124.

PITTSBURGH PA MAY 23

The 28th annual Breeze Shooters Hamfest will be held on May 23, 1982, from noon to 5:00 pm at the White Swan Park. Rte. 60 (Parkway West), near the Greater Pittsburgh International Airport, Pittsburgh PA. Registration is \$2.00 or three for \$5.00. Activities are a free flea market. prizes, a CW contest, and a family amusement park. Sheltered tables for vendors are available by advance registration only. Talk-in on 146.28/.88 or 29.0. For further information, contact Joe Kyler K3SJD, 4430 Evergreen

Road, Pittsburgh PA 15214, or phone (412)-931-2756.

PARAMUS NJ MAY 23

The Bergen Amateur Radio Association will hold a Swap 'n Sell on May 23, 1982, from 8:00 am to 4:00 pm at Bergen Community College, 400 Paramus Road, Paramus NJ. Buyers will be admitted free. There will be tailgating only and spaces are \$3.00 (bring your own tables). For more information, contact Jim Greer KK2U, 444 Berkshire Road, Ridgewood NJ 07450, or phone (201)-445-2855.

FREMONT OH MAY 23

The Ohio Radio Club and the Ottawa County Amateur Radio Club will hold a hamfest on May 23, 1982, at the fairgrounds in Fremont OH. Dealers may set up at 7:00 am and gates will open at 8:00 am. Advance tickets are \$2.50 and \$3.00 at the door. Talkin on .31/.91 and .52. For table reservations and tickets, send an SASE to John Dickey W8CDR, 545 N. Jackson Street, Fremont OH 43420.

WEST FRIENDSHIP MD MAY 30

The Maryland FM Association will hold its annual hamfest on Sunday, May 30, 1982, from 8:00 am to 4:00 pm at the Howard County Fairgrounds, West Friendship MD (about 30 miles west of Baltimore). Admission is a \$3.00 donation, tailgating is \$3.00, advance reserved tables are \$6.00 each, and tables at the hamfest will be \$10.00. Talk-in on 146.16/.76 and .52. For more information, write MFMA Hamfest Committee, Post Office, Harmans MD 21077. For table information and reservations, contact John Elgin WA3MNN, 5495 Apt. 2, Harpers Farm Road, Columbia MD 21044, or phone (301)-596-3741.

Listings in this column are provided free of charge on a space-available basis. The following information should be included in every announcement: sponsor, event, date, time, place, city, state, admission charge (if any), features, talk-in frequencies, and the name of whom to contact for further information. Announcements must be received two months prior to the month in which the event takes place.



Better by the dozen. **REVIEWS**—Before you buy, save NEVER SAY DIE—If you want yourself some money ... check 73's in-

controversy, Wayne Green W2NSD/1 will give it to you. His popular column ranges from travelogue to tirade and is guaranteed to entertain, inspire and enlighten you.

DX—This globe-trotting column keeps you informed about the news of the DX world from Kingman Reef to Bahrain.

CONTESTS—You get all the news on the contest world from Robert Baker WB2GFE. He'll give you information on upcoming events and results from recent contests.

FUN — Just for fun, John Edwards KI2U provides you with wacky puzzles, quizzes, and games that test your ham mettle.

FCC—If you're looking to the future, these outtakes from the Federal Register chronicle changes in policy and regulations that relate to amateur radio.

RTTY LOOP-To keep you abreast of radioteletype developments, computers in RTTY, and other matters of interest to depth evaluation of the latest gear.

HAM HELP—As a service to you, 73 prints your questions in our magazine. This helps you to obtain hard-to-get parts, schematics, and owner's manuals.

SATELLITES—From Phase III to TVRO, 73 Magazine covers the news of the satellite world like no other radio amateur magazine.

NEW PRODUCTS_This brief look at the latest ham equipment on the market keeps you on top of new developments in amateur radio.

AWARDS—To find out what certificates are available where, read Bill Gosney KE7C's coverage of all the ham radio awards.

CONSTRUCTION – The builder's magazine that's 73. You get

the best projects from the best authors every month.





Wayne Green Books



*TRS-80 is a trademark of Radio Shack Division of Tandy Corp

Annotated BASIC—A New Technique for Neophytes.

BASIC programming was supposed to be simple—a beginner's programming language which was so near to English that it could be easily understood. But, in recent years, BASIC has become much more powerful and therefore much more difficult to read and understand. BASIC simply isn't basic anymore.

Annotated BASIC explains the complexities of modern BASIC. It includes complete TRS-80* Level II BASIC programs that you can use. Each program is annotated to explain in step-by-step fashion the workings of the program. Programs are flowcharted to assist you in following the operational sequence. And—each chapter includes a description of the new concepts which have been introduced.

Annotated BASIC deals with the hows and whys of TRS-80 BASIC programming. How is a program put together? Why is it written that way? By observing the programs and following the annotation, you can develop new techniques to use in your own programs—or modify commercial programs for your specific use.

Annotated BASIC Volume 1 contains Projecting Profits Surveyor Things to Do Tax Shelter Introduction to Digital Logic. Camelot The Soundex Code Deduction Op Amp Contractor Cost Estimating BK7384 \$10.95 ISBN 0 88006-028 X

Annotated BASIC Volume 2 contains Rough Lumber List, Trip Mileage, Flight Plan, OSCAR Data, SWR/Antenna Design, Supermaze, Petals Around the Rose, Numeric Analysis, Demons, Air Raid, Geography Test, Plumbing System Design

Order Both Volumes and Save! BK738402 \$18.95

Kilobaud Klassroom-

A practical course in digital electronics

by George Young and Peter Stark

Learning electronics theory without practice isn't easy. And it's no fun to build an electronics project that you can't use. *Kilobaud Klassroom*, the popular series first published in *Kilobaud Microcomputing*, combines theory with practice. This is a *practical* course in digital electronics. It starts out with very simple electronics projects, and by the end of the course, you'll construct your own working microcomputer!

Authors Young and Stark are experienced teachers, and their approach is simple and direct. Whether you're learning at home or in the classroom, this book provides you with a solid background in electronics—and you'll own a computer that you built yourself!

Kilobaud Klassroom contains Getting the Ball Rolling, Gates and Flip Flops Explained. J K. Flip Flops and Clocked Logic. PC Boards and Power Supplies. Hardware Logical Functions. Voltage. Current and Power Supplies. Transistors. Diodes and OP Amps. Pulses and More Pulses. Counters and Registers. Bus Traffic Control. ROM and RAM Memories. I/O Circuitry. Parallel and Serial I/O Ports. Computer I/O III. Computer I/O IV. Computer I/O V. Processor Connections. Finally. The Kilobaud Krescendo. Eproms and Troubleshooting. Expansions and Programming. Machine-Language Programming. Assembly Language Programming. Connecting to the Outside World.

ISBN 0-88006-027-1 BK7386 \$14.95

The New Weather Satellite Handbook

By Dr. Ralph E. Taggart WB8DQT

Here is the completely updated and revised edition of the best-selling Weather Satellite Handbook—containing all the information on the most sophisticated spacecraft now in orbit. Dr. Taggart has written this book to serve both the experienced amateur satellite enthusiast and the newcomer. The book is an introduction to satellite watching that tells you how to construct a complete and highly effective ground station. Not just ideas, but solid hardware designs and all the instructions necessary to operate the equipment are included. An entire chapter is devoted to microcomputers and the Weather Satellite Station. And for the thousands of experimenters who are operating stations, The New Weather Satellite Handbook details all the procedures necessary to follow the current spacecraft.

Weather Satellite contains Operational Satellite Systems. Antenna Systems. Weather Satellite Receivers: A Cathode Ray Tube (CRT) Monitor for Satellite Picture Display. A Direct Printing Facsimile System for Weather Satellite Display. How to Find the Satellite. Test Equipment, Microcomputers and the Weather Satellite Station Station Operations.

ISBN 0-88006-015-8 available now! BK7383 \$8.95



FOR TOLL-FREE ORDERING CALL 1-800-258-5473 WAYNE GREEN BOOKS • PETERBOROUGH NH 03458

Use the order card or itemize your order on a separate piece of paper and mail to Wayne Green Books Att: Sales • Peterborough NH 03458 Be sure to include check or detailed credit card information. (Visa, Master Charge or American Express accepted.)

No C.O.D. orders accepted. All orders add \$1.50 for the first book, postage and handling; \$1.00 each additional book, \$10.00 per book foreign air mail. Please allow 4-6 weeks after publication for delivery. Questions regarding your order? Please write to Customer Service at the above address

RADIO BOOKSHOP



Think Antennas

VHF ANTENNA HANDBOOK—The new VHF Antenna Handbook details the theory, design, and construction of hundreds of different VHF and UHF antennas ... a practical book written for the average amateur who takes joy in building, not full of complex formulas for the design engineer. Packed with fabulous antenna projects you can build. BK7368 \$5.95.*

PRACTICAL ANTENNAS FOR THE RADIO AMATEUR—A manual describing how to equip a ham station with a suitable antenna. A wide range of antenna topics, systems, and accessories are presented giving the reader some food for thought and practical data for construction. Designed to aid the experienced ham and novice as well. Only BK1015 \$9.95.*

73 DIPOLE AND LONG-WIRE ANTENNAS—by Edward M. Noll W3FQJ. This is the first collection of virtually every type of wire antenna used by amateurs. Includes dimensions, configurations, and detailed construction data for 73 dierent antenna types. Appendices describe the construction of noise bridges. line tuners, and data on measuring resonant frequency, velocity factor, and swr. BK1016 \$5.50.

ALL ABOUT CUBICAL QUAD ANTENNAS (2nd edition)—BK1196—The "Classic" on Quad design, theory, construction, and operation. New 2nd edition contains new feed and matching systems and new data. \$5.95

BEAM ANTENNA HANDBOOK (New 5th edition)—BK1197—Yagi beam theory, construction and operation. Information on wire beams, SWR curves and matching systems. A "must" for serious DXers. \$5.95

VHF HANDBOOK FOR RADIO AMATEURS —BK1198—Contains information on FM theory, operation and equipment, VHF antenna design and construction, satellite-EME, and the newest solid-state circuits. \$6.95

THE RADIO AMATEUR ANTENNA HANDBOOK—BK1199—All about wire antennas, beams, tuners, baluns, coax, radials, SWR and towers. Clear and complete information. \$6.95°

SIMPLE, LOW-COST WIRE ANTENNAS FOR RADIO AMATEURS—BK1200—All new data and everything you want to know about low-cost, multi-band antennas, inexpensive beams, "invisible" antennas for hams in "tough" locations. \$6.95*

ALL ABOUT CUBICAL QUAD ANTENNAS (2nd edition)—BK1196—The "Classic" on Quad design, theory, construction, and operation. New 2nd edition contains new feed and matching systems and new data. \$5.95*

Use the order card in this magazine or itemize your order on a separate piece of paper and mail to: 73 Radio Bookshop • Peterborough NH 03458. Be sure to include check or detailed credit card information. No C.O.D. orders accepted. All orders add \$1.50 handling first book, \$1.00 each additional book, \$10.00 per book foreign airmail. Please allow 4-6 weeks for delivery. Questions regarding your order? Please write to Customer Service at the above address. (Prices subject to change on books not published by 73 Magazine.)

1900 - 2500 MHZ

DOWN CONVERTER KIT \$19.95



ANTENNA KIT \$19.95



POWER SUPPLY KIT \$19.95



P.C. BOARD PRE-DRILLED AND SOLDER FLOWED

- MRF901 TRANS.
- HP DIODES
- CHIP CAPS "LARGE"
- RESISTORS
- PREPAIRED COILS, FACTORY WOUND

10 MFD CAP.

SUPPLY CABINETS INUM CADINETS PREPUNCUED TO TE POWER SUPPLY RIT 59.95

MANUFACTURED CABLE SETS

10011, PLUS 551 1511. PLUS 511...

33 WASHERS 32 SPACERS 3 FOOT ROD

NUTS 8" PVC PIPE

4" END CAPS MOUNTING BAR "F" CONNECTOR

NUT AND BOLT

DISCOUNTS 10 70 20. 20% 25 10 49 100 10 999. 15%

TOR BOARTTY DISCOURTS.

P.C. BOARD

POWER TRANSF. 317L ADJUSTABLE

REGULATOR

FINE TUNING POT. WITH SWITCH

COARSE TUNING POT.

KNOBS

"F" CONNECTORS

POWER DIODES RF CHOKE

RESISTORS

DISK CAPS.

1000 MFD CAP.

DPDT MINI TOGGLE SWITCH

LED WITH HOLDER

MAIL ORDERS

ADD \$5.00 FOR SHIPPING AND HAN DLING, TRIONYX IND. INC. INDIANA RESIDENTS ADD 4% SALES TAX. 6219 COFFMAN RD.

INDIANAPOLIS, IND. 46268 **MasterCard** VISA

(317) 291-7280 (317) 291-2995

WORK THE U.H.F. BANDS

Add a transverter or converter to your existing 10m, 6m or 2m equipments. Choose from the largest selection of modules available for DX, OSCAR, EME. ATV.

TRANSVERTERS



MMT 50-144 \$234.95 MMT 144-28 \$219.95 MMT 432-28 (S) \$319.95 MMT 439-ATV \$379.95 MMT 1296-144 \$399.95 OTHER MODELS AVAILABLE

CONVERTERS

Choose from many models to suit your needs. Examples: MMC 432-28, MMC 426/439—ATV MMK 1296-144, MMC 1280-ATV Write for details and available options.

FILTERS



Prevent OSCAR 8 Mode J desense Use MMF200-7 \$42.95 Stop receiver IMD birdies Use PSF432 \$59.95

ANTENNAS 420-450 MHz J-beams 48 el. 15.7 dBd \$75.75 88 el. 18.5 dBd \$105.50

1250-1300 MHz loop yagi 1296-LY \$49.75

Send 36¢ stamps for full details of all our VHF/UHF items.

Pre-selector filters Low-pass filters Varactor triplers Pre-amplifiers

Transverters Converters Antennas Crystal Filters



Spectrum International, Inc. Post Office Box 1084S Concord, Mass. 01742 USA



70/MBM 48



FAST SCAN

*\$249

A modular approach...for your own custom-designed ATV system . . . Here's how

TXA5-4 ATV EXCITER/MODULATOR.\$89 ppd



AD's ATT EACH ENTIROUSE TO 13-30 pp.
This wired and tested module is designed to drive the Motorola MHW-710 module in the PA5-10 watt linear amp. The crystal in the 100 mHz region keeps harmonics out of two meters for talk back. The video modulator is full 8 mHz for computer graphics and color Requires 138 wd creg. 27 0 ms. Tuned with xtal on 439.25, 434.0. or 426.25 mHz. Provision for sync exception. panding Two frequencies available

PAS 10 WATT ATV POWER MODULE \$89 ppd

15 TU WALL ALLY POWER MASS POWER ON the sync The PA5 will put out 10 watts RMS power on the sync tips when driven with 80 mw by the TXA5 exciter 50 ohms in and out, plus bandwidth for the whole band with good linearity for color and sound. Requires 13.8



FMA5 AUDIO SUBCARRIER GENERATOR .. \$29 ppd

Puts audio on with your camera video just as broad-cast TV does at 4.5 mHz Puts out up to 1 v p-p to drive the TXA5 or VM-2, 3, or 4 modulators. Requires low Z mic (150 to 600 ohms), and +12 to 18 vdc & 25 ma Works with any xmtr with 5 mHz video bandwidth

TVC-2 ATV DOWNCONVERTER.... \$55 ppd

Stripline MR901 (17 db NF) preamp and double bal-anced mixer module digs out the weak ones but resists intermods and overload. Connects between unit anten-na and TV set tuned to channel 2 or 3. Varicap tunes 420 to 450 mHz. Requires + 12 to 18 vdc @ 20 ma. Super sensitive TVC-2L with NE64535 preamp (9db NF) \$69 ppd



*TXA5, PA5, FMA5 and TVC Basic Module Pkg.

Call or write for our complete list of specifications, station set-up diagrams, and optional accessories which include antennas, modulators, detectors, test generators, cameras, etc. WE ARE A FULL-LINE SUPPLIER OF ALL YOUR ATV

TERMS: VISA or MASTER CARD by telephone or mail, or check or money order by mail. All prices are delivered in USA. Allow three weeks after order for delivery


(213) 447-4565 Charge card orders only

P.C. ELECTRONICS 2522 Paxson Lane.

Tom W6ORG Maryann WB6YSS

Arcadia, California 91006





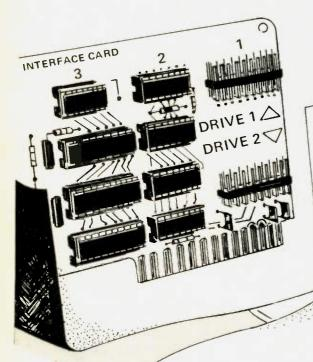
- LISTINGS BY STATE AND COUNTRY
- LISTINGS BY FREQUENCY
- MAPS FOR EACH STATE
- ●28 MHZ THROUGH 1296 MHZ

● PERFECT FOR MOBILING • WORLD REPEATER ATLAS—BK7315—Completely updated, over 230 pages of repeater listings are indexed by location and frequency. More than 50 maps pinpoint 2000 repeater locations throughout the USA. Foreign listings include Europe, the Middle East, South America and Africa. \$4.95.

IN STOCK AND READY TO SHIP

Use the order card on the Reader Service page of this magazine or itemize your order on a separate piece of paper and mail to: 73 Radio Bookshop ● Peterborough NH 03458. Be sure to include check or detailed credit card information. No C.O.D. orders accepted. Add \$1.50 handling charge for the first book; \$1.00 for each additional book. Questions regarding your order? Please write to Customer Service at the above address. Please allow 4-6 weeks for delivery

FOR TOLL FREE ORDERING CALL 1-800-258-5473



The Electronic Breadboard

Computer Aided Design (CAD) is one of the newest of the applications of microcomputer technology. THE ELECTRONIC BREADBOARD permits the design and analysis of analog circuits. It can be used to evaluate voltages, currents, impedance and the frequency response of any circuit.

This package is ideal for audio component repairmen, ham radio technicians, hobbyists, electrical engineers, telecommunications engineers, audiophiles and students of electronics. Plug it in and slice away a lot of guesswork.

0287R-57 Model I & III Level II 16K \$49.95*



PETERBOROUGH, N.H. 03458

TO ORDER: See your local Instant Software dealer or call Toll-Free 1-800-258-5473 orders only In New Hampshire 1-603-924-9471 Mon.-Fri. 8:00 am-4:30 pm E.S.T.



FCC Opens General Class Phone Bands to SSTV!

SAVE \$\$ on ROBOT with Low **AES** Sale Prices + BIG Factory Rebates

Effective: February 22 to May 31, 1982

w/Rebate



Model 400 SSTV SCAN CONVERTER Regular \$795 - Sale \$67995 \$100 Factory Rebate

w/Rebate



Model 800 SPECIALTY MODE TERMINAL Regular \$895 - **Sale \$769**95 \$100 Factory Rebate

- SS BONUS SS -

Extra \$50 Factory Rebate (\$250 Total) it 400 & 800 purchased at the same time.

Accessories for 400 & 800: \$ 29.00 RF-1 RF modulator board ... SALE 229.95 RCA TC-1000 B/W CCTV camera... SALE 179.95 RCA TC-1110 9" B/W TV monitor . NEC JB-1201 12" green screen (800) SALE 199.95 Rebate offer ends May 31, 1982. Don't miss out! Order direct from this ad - send Check or Money Order. To expedite prompt shipment, Call TOLL FREE and use MASTERCARD or VISA: phone COD orders accepted. Allow \$10 per unit UPS charges - 48 States.





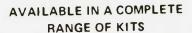
AMATEUR ELECTRONIC SUPPLY

4828 W. Fond du Lac Avenue Milwaukee, Wisconsin 53216 Phone: (414) 442-4200

Wisconsin WATS: 1-800-242-5195 Nationwide WATS: 1-800-558-0411

AES Branch Stores in: Clearwater, FL . Orlando, FL • Wickliffe, OH • Las Vegas, NV


KIRK HIGH STRENGTH FIRERGLASS



Special Instruction Manual on Kirk's "Super Quads" \$2.75

• 2 3 4 ELEMENT TRI BAND

• 2 3 4 ELEMENT DUAL BAND



SUPER QUAD 10 15 20 METER AMATEUR NET FROM \$308.00

10 15 OR 10 6 METER AMATEUR NET FROM \$180.50 **ELEMENTS**

• 2 ELEMENT 40 METER AMATEUR NET \$628.20

• VHF 4 ELEMENT 2 OR 6 METER AMATEUR NET FROM \$116.10

> WRITE FOR FULL INFORMATION. PRICES DD NOT INCLUDE POSTAGE. PRICES ARE SUBJECT TO CHANGE.



KIRK ELECTRONICS DIVISION VIKING INSTRUMENTS, INC

73 Ferry Rd., Chester, CT 06412

●Telephone: (203) 526-5324

OR MORE

THE AUTEK "QRM ELIMINATOR"



Model QF-1A For SSB & CW \$73.00

115 VAC supply built-In. Filter by-passed when off.

Notch rejects 80 to 11,000 Hzt Covers signals other notches can't touch.

modes for any QRM situation.

Continuously variable main selectivity (to an incredible 20

Continuously variable main frequency. (250 to 2500 Hz)

AUTEK pioneered the ACTIVE AUDIO FILTER back in 1972 Today, we're still the engineering leader. Our new QF-1A is the latest example. It's INFINITELY VARIABLE. You vary selectivity 100:1 and frequency over the entire usable audio range. This lets you reject whistles with dual notches (to 70 dB), or reject SSB hiss and splatter with a fully Justable lowpass plus aux. notch. Imagine what the NAR-ROWEST CW FILTER MADE will due to QRM! HP rejects ow frequencies. Skirts exceed 80 dB. 1 watt speaker amp. Built-in 115 VAC supply. 61/2x5x21/2. Two-tone grey styling. Even latest rigs include only a fraction of the QF-1A selectivity. Yet it hooks up in minutes to ANY rig-Yaesu, Kenwood, Drake, Swan, Atlas, Tempo, Heath, Collins, Ten-Tec, etc. Just plug it into your phone jack and connect spkr or phones to the output. Join the thousands of owners who now hear stations they couldn't copy without a QF-1A! It

WORLDS RECORD KEYER. OVER 4000 DX QSO'S IN 2 DAYS!



Model MK-1 Keyer \$104.50

Probably the most popular "professional" contest keyer in use, yet most owners are casual CW operators or novin use, yet most owners are casual CW operators of motices. After a few minutes, you'll see how memory revolutionizes your CW operation! Just start sending and record your CQ, name, QTH, etc. in seconds. 1024 bits stores about 100 characters (letters, numbers). Playback at any speed. Dot/dash memories, triggered clock, repeat, com-bine, 5 to 50 + WPM, built-in monitor and 115 VAC supply. Works with any paddle. Sit back and relax while your MK-1 calls CQ and handles standard exchanges!

Optional memory expander (ME-1) expands any MK-1 to 400 characters. ME-1 factory installed \$35. Owner installed, only \$25. Add more memory now or later!

Autek Research

ODESSA, FLORIDA 33556 . (813) 920-4349

NO LONG DELAYS. WE SHIP 95% OF ORDERS FROM STOCK

We sell only factory direct. No dealer markup in our price. Order with check, M.O., VISA, MC. We pay shipping in 48 states. Add 4% tax in Fla. Add \$3 to Canada, Hi., Ak. Add \$18 each elsewhere. (Shipped alr.)

MOVING?

Let us know 8 weeks in advance so that you won't miss a single issue of 73 Magazine.

Attach old label where indicated and print new address in space provided. Also include your mailing label whenever you write concerning your subscription. It helps us serve you promptly. Write to:

73 magazine

Subscription Department P.O. Box 931 Farmingdale NY 11737

Zip

☐ Address change	nly Payment enclosed
☐ Extend subscrip	
☐ Enter new subsc	ption Bill me later
☐ 1 year \$19.97 (C	nada \$27.97, Foreign \$44.97/US funds)
Foreign air mail	
If you have r	label handy, print OLD address here.
Name	Call
C	Call
Address	
City	State Zip
	Zip
	orint NEW address here:
Namo	0.11
Name	Call
Address	

NEW From 73 MAGAZINE

GENERAL LICENSE STUDY GUIDE


by Timothy M. Daniel N8RK

This is the complete guide to the General License. Learning rather than memorizing is the secret. This is not a question-and-answer guide that will gather dust when the FCC issues a new test. Instead, this book will be a helpful reference, useful long after a ham upgrades to General. Includes up-to-date FCC rules and an application form.

ORDER yours today and talk to the world. SG7358 \$6.95

*Use the order card on the Reader Service page of this magazine or itemize your order on a separate piece of paper and mail to: 73 Radio Bookshop*Peterborough NH 03458. Be sure to include check or detailed credit card information. No C.O.D. orders accepted. Add \$1.50 handling charge for the first book; \$1.00 for each additional book. Questions regarding your order? Please write to Customer Service at the above address. Please allow 4-6 weeks for delivery.

FOR TOLL FREE ORDERING CALL 1-800-258-5473



_State__

Can 20% Be Wrong?

A recent survey showed that 20% of the 73 subscribers also read MICROCOMPUTING magazine... and enjoy it. This is the best way to learn and keep up with the rapidly developing world of microcomputers. There's nothing to be afraid of, you just have to read an interesting magazine and you'll learn. Try a subscription to MICROCOMPUTING and see for yourself.

☐ New subscription

☐ Renewal

☐ 12 issues for \$24.97 ☐ 24 issues for \$37.97 ☐ 36 issues for \$52.97

☐ Payment enclosed \$
☐ VISA ☐ MC

MC DA

☐ AE ☐ Bill me

Card#

S AL BONTINE

Signature

Interbank# Exp. date

Name Address

City

State

Zin

—for even faster ordering service call toll free (800) 258-5473

Canadian: \$27.97, one year only, U.S. funds. Foreign surface, \$44.97, one year only, U.S. funds. Foreign air mail, please inquire. Please allow 6 weeks for delivery.

MICROCOMPUTING • POB 997 • Farmingdale NY 11737





Arise and subscribe to <u>80 MICROCOMPUTING</u>, the newest and fastest growing microcomputer magazine. This is full of news about programs, accessories and theory on the world's largest selling computer, the TRS-80*—definitely beginner level and includes lots of program listings. Find out what all the fuss is about.

Payment (enclosed \$			☐ 12 issues for \$24.97
VISA	MC	LAE	□ Bill me	 □ 24 issues for \$37.97 □ 36 issues for \$52.97
Card	#			

Interbank #____Exp. date

Signature____

Name

Address City

New subscription

State

Zip____

microcomputing

Please allow 6 weeks for delivery Canadian: 1 yr. only/\$27.97 in US Funds Foreign: 1 yr. only/\$44.97 in US Funds

P.O.B. 981 ● Farmingdale N.Y. 11737

*TRS-80 is a trademark of Tandy Corporation.

325B6



MAKE MONEY. 73 SELL MAGAZINE

Selling 73 Magazine, the ham radio magazine that offers quality and quantity, brings the ham into your store. Once through the door you can sell him anything.

Our dealers are telling us that "73" outsells them all...so call today and join the dealers who make money with 73 Magazine.

For information on selling 73 Magazine call 603-924-9471 and speak with Ginnie Boudrieau, our Bulk Sales Manager. Or write to her at:



Radio Bookshop

NEW from 72



THE **NEW** WEATHER SATELLITE **HANDBOOK**



BY DR. RALPH E. TAGGART

Here is the completely updated and revised edition of the bestselling Weather Satellite Handbook-containing all the information on the most sophisticated and effective spacecraft now in orbit. Dr. Taggart has written this book to serve both the experienced amateur satellite enthusiast and the newcomer. The book is an introduction to satellite watching, providing all the information required to construct a complete and highly effective ground station. Not just ideas, but solid hardware designs and all the instructions necessary to operate the equipment are included. For the thousands of experimenters who are operating stations, the book details all procedures necessary to modify their equipment for the new series of spacecraft. Amateur weather satellite activity represents a unique blend of interests encompassing electronics, meteorology and astronautics. Join the privileged few in watching the spectacle of earth as seen from space on your own monitoring equipment. Order BK7383 \$8.95

-SAVE \$2.95-

WEATHER SATELLITE HANDBOOK (first edition)

By Dr. Ralph E. Taggart WB8DQT. Valuable information in this first edition is not included in Dr. Taggart's just published book, The New Weather Satellite Handbook (see above). Chapters such as "How to Build an Electric Timer for Satellite Tracking" and "Building an Automatic Control for the Satellite Receiving Station" will no longer be available when this edition is out of print. This is a good entry level text for those discovering the exciting new use of weather satellites. Regular price: \$4.95. SPECIAL PACKAGE PRICE-BOTH BOOKS FOR ONLY \$10.95, SAVE \$2.95! (This offer available only while supplies last.) Order WS7300 and receive both editions of the Weather Satellite Handbook for only \$10.95 (plus \$1.00 shipping and handling charge).

*Use the order card in this magazine or itemize your order on a separate piece of paper and mail to: 73 Radio Bookshop ● Peterborough NH 03458. Be sure to include check or detailed credit card information. Add \$1.50 first book, \$1.00 each additional book, \$1.00 per book foreign airmail. Note: Prices subject to change on books not published by 73 Magazine. Questions regarding your order? Please write to Customer Service at the above address. Please allow 4-6 weeks for delivery. No C.O.D. orders accepted. For Toll Free ordering call 1-800-258:5473.

Attention radio amateurs

8-LEVEL ASCII **TELEPRINTER** SALFI

Model 33ASR SF Good Working Condition



Code: ASCII Speed: 10 cps, 100 baud. Interface: 20/60 mA. EIA optional Data Set Optional From RCA Service Company. Nationwide Service Available.

RСЛ

E-270

Write J.H. Bell **RCA Service Company** Bldg. 204-2, Route #38 Cherry Hill, New Jersey 08358 Or call collect: (609) 338-4375



Operates from external 12VDC @200 ma

NEW ... \$99.95

THE **CONTESTER™**

Computerized Morse Code Kever

WITH THE NEW AEA MODEL CK-2, YOU TOO CAN HAVE THE WINNER'S EDGE

The model CK-2 "CONTESTER" is part of the latest generation of famous AEA computerized e¹ectronic keyers. Like many of our other innovative electronic products, the Contester™ keyer utilizes a custom AEA microcomputer with proprietary copywritten software. The CK-2 retains virtually all the remarkable features of the CK-1 predecessor such as an automatic serial number generator, large soft-partitioned memory with editing capabilities, etc. In addition, we have added CMOS memory with internal battery keep-alive provisions, automatic repeat mode and a lower price! See it now so you too can appreciate the fine quality of design and craftsmanship that goes into all AEA products.

ACCESSORIES:

AC-2 350 Ma 12 VDC Wall Adaptor . . . DC-2 Mating Rechargeable 8 hour Battery Pack and Charger \$39.95

PRICES AND SPECIFICATIONS SUBJECT TO CHANGE WITHOUT NOTICE

call or visit:

Brings you the Breakthrough!

C & A Roberts, Inc. 22010 So. Wilmington Ave. Suite 105, Carson, Ca. 90745 (213) 834-5868

Take your favorite H.T. out VISA or MASTERCARD for same day shipment. for a drive tonight. For \$69.95 you get the most efficient,

dependable, fully guaranteed 35W 2 meter amp kit for your handy talkie money can buy. Now you can save your batteries by operating your H.T. on low power and still get out like a mobile rig. The model 335A produces 35 watts out with an input of 3 watts, and 15 watts out with only 1 watt in. Compatible with IC-2AT, TR-2400. Yaesu, Wilson & Tempo! Other 2 meter models are available with outputs of 25W and 75W, in addition to a 100W amplifier kit for 430MHZ.

J 382 Communication Concepts Inc. 2648 N. Aragon Ave., Dayton, OH4542 (513) 296-1411

AMATEUR ELECTRONICS VIDEO HAMEG Oscilloscopes 20 MHz DUAL TRACE to meet every need WITH PROBES: ×1 & × 10 • ONE YEAR FULL WARRANTY · SOLID STATE ASSEMBLED & CALIBRATED Service Manual High Pe 5Hz XMHz Trigger, 8 - 10 c MODEL HM-203





Two-meter H.T. Amplifier Kit 1.5 watts in-20 out COR BNC in-SO-239 out small size: 1-3/16" x 3" x 4-1/2" Class C or AB1 ask about our other UHF & VHF amplifier kits 1398 Edwards Ave. Lakewood, OH 44107 QRO ENGINEERING (216) 221-9500

603) 434-5371

ILLET ELECTRONICS

P.O. BOX 401244E BARLANO, TX 75040 1-800-543-5612

7 Watt Audio Amp Kit \$6.95 Sound Effects Kit

SMALL. SINGLE HYBRID IC AND COMPONENTS FIT ON A 2 x 3 PC BOARD (INCLUDED) RUNS ON 12VDC GREAT FOR ANY PROJECT THAT NEEDS AN INEXPENSIVE AMP LESS THAN 3% THD @ 5 WATTS COMPATIBLE WITH SE-01

Doomsday Alarm Kit \$9.95

If you have trouble sleeping and you would like the rest of the neighborhood to share your misery then this little kit will be for you. There is no way to accurately describe the unearthly howls screams and tones that come out of this kit. Four separate tone oscillators are mixed, cancelled and sliepped at a varying rate. 10 Watts of cary sounds. A great fun kit or a practical burglar alarm. Complete with PC board and all necessary components less speaker. For 6-12 VDC. ORDER DA. 02

New! 3TZ Time Zone Clock Kit

Microprocessor ROM clock kit keeps local time (12 hour format), and 2 world time zones (24 hour format). Large 6. ORANGE readouts 10 mm (10 timer for HAMS Comes complete with attractive plastic case and wallipting XFMR + 6 Dig m (m) sec. 3 mm / 2 mm / 2

- it hes cond. Resit Hold fill it

\$54.40

Overvoltage Protection Kit \$6.95

Every computer should have one. Works with any ower source from 10 to 20 volts up to 25 sings.

UNVENTORY CLEARANCE

CA3080 TRANS COND AMP TLO-82 DUAL BI-FET AMP 8.8 CD4566 CMOS + 50/60 CNTR .88 MIC3301 QUAD OP AMP (HSE #) .44 FPT500 PHOTO TRANSISTOR .44 TIP 110 NPN DARL. 2AIC .88 TEMP CONTROLLED HOTPLATE 5"x10" TEMPERED GLASS 110°F 1.88 to 160°F 3850 (F8) MICRO PCHIP 2.88

10103 SENSITIVE GATE SCR

omplete Kil \$16.95 Transformer \$1.3 unes Toreador William Tell *Nahleigel Cheur vitas Spangled Banner * Yankee Doodle * Americ unenca * Deutschand Lied * Wedding March Telephoren \$1h and 5th * Hell \$18.05 La Vienēn Rosiaw Was Theme Chemiline * Augustine * Jimpels * La Vienēn Rosiaw Was Theme Chemiline * Augustine * Jimpels * La Vienēn Rosiaw Was Theme Chemiline * Augustine * Jimpels * La Vienēn Rosiaw Bander * Sander Lucia * The Find * Branche * Rosiaw Lucias* * The Find * Rosiaw Luc

\$18.50

The SE-01 Sound Effects Kifs has all you need to build a programmable sound effects machine except a battery and speaker Only the SE-01 provides you with additional circuitry that includes a Puble Generator, Mus Dacillator and Comparator to make more complex sounds a snap Includer 1778-877. (wispecs) assembly instructions and programming examples. You can easily create Gunshofs, Explosions, Steam Trains, Wind & Surf and much more Complete Kif.

Complete Kil \$18.50
With quality PC Board (Less battery & spkr.)
76477 Chip is included
Extra chips

ELECTRONIC MUSIC MAKER

ELECTRONIC MUSIC MAKER.
THIS UNIOUE KIT CONTAINS A
MICROPROCESSOR CHIP WITH ROM.
IT HAS BEEN PROGRAMMED TO PLAY.
THE FIRST 8 TO 10 NOTES OF THE
TUNES LISTED BELOW. CONSTRUCTION IS SIMPLE, WORKS WITH ANY 8
OR 18 OHM SPRR (NOT MICLUDED).
THE KIT WILL OPERATE ON
12 YOC OR 12 YAC WITH OPTIONAL
TRANSFORMER, (CONVERTS TO
117 VACI. ALL COMPONENTS 8 BOARD
COMPLETE KIS 18.9.55 TERNOTOM'S 1.3.50

Complete Kit \$16.95 Transformer \$1.35

DUAL PHOTO RESISTOR 3 8 DIA	3 .44
AY 3-8910 SOUND EFFECTS	11.88
60 PAGE MANUAL FOR ABOVE	2.88

AY 3-8910 SOUND EFFECTS	11.88
60 PAGE MANUAL FOR ABOVE	2.88
JUMBO RED LED ASST STYLES	20/1.88

SUPER SPECIAL DEALS

1,30 ea. 3/3.50

AY 3-8910 SOUND EFFECTS	11.88
60 PAGE MANUAL FOR ABOVE	2.88
JUMBO RED LED ASST STYLES	20/1.88

DUAL PHOTO RESISTOR 3.8 DIA	3 .44
V 3-8910 SOUND EFFECTS	11.88
O PAGE MANUAL FOR ABOVE	2.88
UMBO RED LED ASST STYLES	20/1.88

Start the new year right...the saving way!

DUAL PHOTO RESISTOR 3 8 DIA	3 .44
AY 3-8910 SOUND EFFECTS	11.88
O PAGE MANUAL FOR ABOVE	2.88
IUMBO RED LED ASST STYLES	20/1.88

************* Regulator Card Kit \$14.95

customers have been able to locate their own The regulator card performs the actual voltage regulation and has adjustable fold back current imming Output voltage is stable to 200MY from 0 to 20 Amps and adjustable from 11 to 15 voltage. Page 10 per current NPM transistors (243,271 245,391 or equil). The unit assembles quickly Included are all the on board components including a driver transistor and over-temp shutdown sensor. Designed to screw down to a standard 3. dameter computer drailer filter cap. The 3 diameter computer grade filter cap. The guality plated PC card is 3-1-2 = 4-3-4

REGULATOR CARO KIT	\$14.95
HIGH CURRENT PARTS [2 - 2N3772 & 2SA Bridge] S1,000 MFD @ 60V Computer Grade	\$5.00 \$3.50

Requires Transformer with 15 - 15 VAC Out @ The Current You Expect To Oraw

THE SUPER MUSIC MAKER KIT

THE SUPER MUSIC MAKER KIT REVISION 2 – 524.95

Now you can play hundreds of songs using the Built Black and play hundreds of songs using the Built Black and play hundreds of songs using the additional PRUMS 12706 is the system can be expanded to Joy up to 1000 was per HR0M Free panded to Joy up to 1000 was per HR0M Free PROMS 12706 is the system can be expanded to Joy up to 1000 was per HR0M Free PROMS 12706 is the system can be expanded to Joy up to 1000 was per HR0M Free PROMS 12706 is the system can be expanded to Joy up to 1000 was per HR0M Free PROMS 12706 is the system of the ST PROMS 12706 is the system of the ST PROMS 12706 is the system of the ST PROMS 12706 is the portable operation is possible. What do you got for \$24.857. Everything but a speaker. transformer, case, switches, and PROM. Additional 2708. PROM's album containing popular tunes are avilable for \$8.95. each. Lists of available PROM albums are available on request.

DIP Switches One 8 pos One 5 pos 200/Set Can be directly seldered to PC Bd to access Tunes)

Matary Switches: Two 5 position 2 50/Set For remote writing to PC Bd to access tunes)

Attractive Tain Plastic Esse

Willfolium Transference

iFor operation on 117VAC house voltage)

ORDERING INFORMATION:

Call of Write For Free Catalog

OD MINIMUM 300 00 - ADD 32 30 FOR COO 5

UPS DELIVERY ADDRESS MUST ACCOMPANY ALL COO
ORDERS

VISA MCCARDS OR CHECK
ADD 6x FOR SHIPPING
TEXAS RESIDENTS ADO 35 - STATE SALES TAX
ALL FOREIGN ORDERS ADD 255 - FOR SHIPPING
(CANADA 15x) NO FOREIGN COO 5

CALL (214) 278 3533 TO PLACE CREDIT CARO OR COO
ORDER



lightning strikes. The new Model 1549 Surge Shunt can be

used with both receivers and transceivers having up to 200 watts output. Convenient UHF type coaxial connections Price is \$24.95 are supplied

The arrester "pill" element has a long life, but can be easily and economically replaced if necessary.

Credit-Card buyers may call toll free 1-800-543-5613









1-513-866-2421 R. L. DRAKE COMPANY

540 Richard Street, Miamisburg, Ohio 45342

INSTITUTIONAL AND DEALER INCILIBIES INVITED



HEX-WIK SUPERIOR SOLDER REMOVAL BRAID

Steet No.	Braid	Ft Spool	Price
Stock No 50041 50042	5/64	ft Spool 6 6	\$2 10 2 25

RCA C/MOS

	1107 07 1110	-	
Stock			
No	RCA No	1 24	25 Up
44001	CD4001BE	\$ 36	\$ 33
44002	CD4001UBE	36	33
44007	CD4007UBE	36	33
44011	CD4011BE	36	33
44012	CD4011UBE	36	33
44013	CD4013BE	56	1 01
44015	CD4015BE	1 07	55
44016	CD4016BE	1 07	1 01
44017	CD4017BE	59	55
44019	CD4019BE CD4020BE	1 18	1 12
	CD4023BE	36	33
44023 44024	CD40238E	92	87
44025	CD4025BE	36	33
44027	CD4027BE	68	64
44027	CD4030BE	59	55
44040	CD4040BE	1 18	1 12
44046	CD4046BE	1 56	1.48
44049	CD4049BE	57	54
44050	CD4050BE	5.7	54
44051	CD4051BE	1.18	1 12
44052	CD4052BE	1 18	1.12
44053	CD4053BE	1 18	1 12
44054	CD4054BE	1 96	1.85
44056	CD40568E	1 96	1.85
44060	CD40608E	1 48	1.40
44066	CD4066BE	7B	74
44069	CD4069UBE	36	33 41
44070	CD4070BE	44	41
44071	CD4071BE	36	1 20 33
44076	CD4076BE	1 26	1 20
44081	CD40818E	36	3.
44093	CD40938E	78	1 48
44098	CD4098BE	1 56	
44502	CD4502BE	1 72	1 64
44511	CD4511BE	1 26	1 20 1 13 2 35 1 85
44522	CD4520BE	1 18	2 3
44590	CD22100€	1 96	1.8
44591	CD401038E	1 96	1 8:
44592	CD40106BE	84	04

J 112

ELECTRO SPACE PRINTED CIRCUIT CARD EJECTORS

11450 White \$ 25 \$		50 Up \$ 19 19
----------------------	--	----------------------



ARIES ZERO

INDE	ייטיוח	FONG	F 2001	_,_
Cam act	uated tri	Je 2010 IF	sertion for	CØ
tin plate	d solder	tail pins		
capable	of being	plugged	into DIP so	ocke1s
Stock No	No Pins	1 24	25-49	50-U
11055	24	\$4.06	\$3.60	\$3.25
11056	28	4 25	3 77	3 40
11057	40	4 90	4 34	3 91
11058	54	9.89	8 76	7 90
1,030	0.44	202	_ , ,	

RCA POWER						
SINTEC RCA NO	1 24	25-49	SINTEC	RCA No	1-24	25-49
	\$1.22	\$1.16	44037	2 N403 7	\$ 86	\$ 82
	1 46	1 38	45294	2N5294	80	76
42322 T2322D	2 07	1 96	45296	2N5296	BO	76
42700 T2700D	1 58	1 50	45320	2N5320	1 25	1 19
42800-1 T2800B	1 90	1 79	45321	2N5321	1 02	96
42800-2 T2800D		1 95	45322	2N5322	1 61	1 53
42850 T2850D	2 06	57	45415	2N5415	1 60	1 52
40029-1 TIP29		81	45415	2N5416	2 17	2 06
40029 2 TIP29A	64	70	45784	2N5784	1 37	1 29
40031 TIP31A	74		45044	2 N6044	2 04	1 93
40121 TIP121	1 43	1 35	46101	2N6101	1 25	1 19
40125 TIP125	1 37			2N6103	1 25	1 19
42955 MJ2955	1 16	1 10	46103	2N6103	82	73
43055 RCA3055	1 03	97	46107	2N6107	82	78
42102 2N2102	1 28	1 22	46109		80	76
42270 2N2270	82	78	46111	2N6111	2 16	2 05
43053 2N3053	61	58	46254	2N6254		76
43054 2N3054	1 37	1 29	46290	2N6290	80	7.0
43055-1 2N3055	1 03	97	46292	2N6292	80	76
43055-2 2N3055HOM	1 62	1 54	46386	2 N 6 3 8 6	1 05	99
43439 2N3439	1 73	1 65	46387	2N6387	1 15	1 09
43440 2N3440	1 25	1 19	46388	2N6388	1 28	1 22
43771 2N3771	2 92	2 76	46474	2N6474	1 03	97
43772 2N3772	3 18	3 00	46667	2N6667	1 49	1 44
43773 2N3773	3 22	3 04	46668	2N6668	1 60	1 52
44036 2N4036	1 08	1 02	40347	40347	1 22	1.16

	Stock No	Description			Price
	47626	2788	BK E PROM		8 4 75
	47630	2516	16K E PROM		7.96
MEMORIES	47632	2710	18K E PROM		
	47635	2632	32K E PROM		15,75
(RAMS, E PROMS)	47637		32K E PROM		19.75
(47636				
	47640		IK s 4 STATH		
	47645		4K n 1 STATH		
	47650	4116-3	16K DYNAMH	CRAM	3.50

IC Insertion/Extraction Kit, includes DIP IC extractors and inserters to accomplate all IC is from 14 to 40 pins. C MOS safe.







Texas Instruments Low Profile

	gas-tight t		,		
Stock No	No Pins	1 24	25-99	100-Up	
11201	8	g 15	\$ 13	\$ 12	
11202	14	18	15	14	
11203	16	21	18	16	
11204	18	24	21	19	
11205	20	27	24	21	
11206	22	30	26	23	
11207	24	33	30	25	
11208	28	38	34	29	
11209	40	53	45	40	



Pin Straightening Tool puts devices on their true row to row spacing. One side is for 300 center devices. flip tool over for devices on 600 centers. Put device in tool squeeze, bowed leads come back to proper spacing.

ELPAC POWER SUPPLIES SOLV SERIES FULLY REGULATED

Stock Output No 13802 5 13803 12 13804 15 13806 24 13808 5 13809 12 13810 15 13810 15 13810 24		Dimensions (HxWxD) In Inches 4-7:16:x4:2 4-7:16:x4:2 4-7:16:x4:2 4-7:16:x4:2 4-7:16:x4:2 5-5/8:x4-7/8:3-3-16 5-5/8:x4-7/8:3-3-16 5-5/8:x4-7/8:3-3-3-16	Price \$38 00 38 00 38 00 38 00 57 00 57 00 57 00 57 00
--	--	--	---

ELPAC POWER SUPPLIES DC/DC CONVERTERS

Stock No 300 MW Type 1 3825 1 3826 1 3827 1 3828 1 3829 1 3630	Input Voltage (VDC) 3 0-7 0 3 0-7 0 3 0-7 0 3 0-7 0 3 0-7 0	Output Voltage (VDC) 12±0 6 12±0 6 15±0 7 15±0 7 28±0 7 28±0 7	Output Current (MA) 0-25 0-25 0-20 0-10 0-10	Dimensions (H±WzD) in Inches 48: 51:3 05 48: 51:3 05 48: 51:3 05 48: 51:3 05 48: 51:3 05	Price \$7 00 7 00 7 00 7 00 7 00 7 00
1 5 W TYPE 13831 13832 13833 13834 13835 13836	4 0-7 0 4 0-7 0 4 0-7 0 4 0-7 0 4 0-7 0 4 0-7 0	12:06 12:06 15:07 15:07 15:07 28:14 28:14	125 125 100 100 50	651x1 2x1 77 651x1 2x1 77 651x1 2x1 77 651x1 2x1 77 651x1 2x1 77 651x1 2x1 77 651x1 2x1 77	23 00 23 00 23 00 23 00 23 00 23 00

Floppy Disc" power supply for 8 drive as built by Shugart, CDC Wango, etc. three outputs (15V 124V 5V) Output current max (2 5A 3 0A 3 4A PK O SA) Stock No. 13801

MODUTEC - VOLT OHM Milliammeter (Stock No. 13725) - Battery Tester for small batteries from 1.35V to 4	5 5V (Stock No. 1 3733)	\$34 75 \$13 95
Miniclamp AC Volt Ammeter	Bow Bosin Core So	Ider

Stock No	AC Amperes Ranges	Price	BOW NO) Alloy		•
13730 13731 13732 - LINE SPLITTE! readings of AC	power consump	s 9 95	Stock No 50075 50076 50077 50078 50079	Dia 062 062 062 032 032	Length (feet) 9 25 50 33 89		Price \$3 28 4 36 6 02 4 08 5 16
Milliammeter	Stock = 13729)	\$13.95	50080	032	175	8	6 83

NEW, MOLDABLE PLASTIC COAX-SEAL®

Seals coax fittings from moisture and corrosion

- . Only material that will adhere to poly vinyl or vinyl outer coax jackets
- · Forms and seals over odd shaped and difficult fittings
- · Non-contaminating and non-conductive · Wide ambient temperature range
- -30°F to + 180°F) · Stays flexible for years thus insuring
- moisture proof connections.

 Reuseable allows you to quickly disconnect fittings and reseal them with the same material
- · A must for satellite TV-microwave work wire antenna at solder joints-in the shack

Packaged in convenient 1/2" x 60" roll.

At your dealer or 2 rolls \$5.50 postpaid

Universal Electronics, Inc. 1280 Aida Drive, Reynoldsburg, Ohio 43068

RED HOT SPECIALS!!

AZDEN PCS-3000	
2-meter Transceiver	\$285.00
AZDEN PSC-300	
Handheld Transceiver	288.00
KDK 2025A MK II w/TT mike	269.00
JANEL QSA-5 2-meter Preamp	36.50
BEARCAT 20-20 Scanner	269.00
KANTRONICS FIELD DAY II	
Codereader	360.00
All MFJ 12% off i	ist price
TEN-TEC Argosy HF Transceiver	469.00
TEN-TEC Delta HF Transceiver	738.00
TEN-TEC Omni C HF Transceiver	1040.00
New SANTEC 144 2-meter Handheld	297.00
New SANTEC 440 Handheld	327.00
AEA MORSEMATIC Keyer	167.00
KANTRONICS	
MINICODEREADERSET	249.00
KANTRONICS	
COMPUTERINTERFACE	165.00

Ben Franklin Electronics

1151/2 N Main Hillsboro KS 67063 316-947-2269 - 439

Subscription Problem?

73 Magazine does not keep subscription records on the premises, therefore calling us only adds time and doesn't solve the problem

Please send a description of the problem and your most recent address label to:

> 73 Magazine Subscription Dept. PO Box 931 Farmingdale, NY 11737

Thank you and enjoy your subscription

S-LINE OWNERS ENHANCE YOUR INVESTMENT

TUBESTERS TM

Plug-in, solid state tube replacements

- · S-line performance-solid state!
 - Heat dissipation reduced 60%
 - · Goodbye hard-to-find tubes · Unlimited equipment life

TUBESTERS cost less than two tubes, and are guaranteed for so long as you own vour S-line

433 س

SKYTEC

Box 535 Talmage, CA 95481

Write or phone for specs and prices. (707) 462-6882

CB TO TEN METER CONVERSION KITS

KITS for AM—SSB—FM 40 Channel PLL chassis conversions

DETAILED INSTRUCTIONS for easy installation with minimum time and equipment

BAND COVERAGE flexibility provides up to 1 MHz coverage for most PLL chassis.

PRICES Low cost prices range from \$8.00 to \$50.00

All kits are in stock including several different FM kits. FREE CATALOG Write or call today.

∠78 INDEPENDENT CRYSTAL SUPPLY COMPANY

P.O. Box 183 Sandwich, Ma. 02563-0183 (617) 888-4302

this publication is available in microform



University Microfilms International

300 North Zeeb Road Dept. P.R. Ann Arbor, MI 48106 U.S.A.

18 Bedford Row Dept. P.R. London, WC1R4EJ England

GO MOBILE WITH YOUR H.T.!



Model I-Icom IC-2A/T, Etc. Model K-1 for TR-2500 -slides on bottom of radio

Guatanteed!

Model K-TR-2400 -powered thru battery plug Model N-FT-208R Model T-Simple mod for Tempo

NOW FOR FT-208R & TR-2500

Model Y-FT-207R -fits into battery compartment

A unique battery eliminator **HANDI-TEK Regulator allows** constant hand-held operation from auto DC or base supply with no nlcad drain and WITHOUT RADIO MODIFICA.

TION! \$24.95 PPD in USA, CA

add \$1.50 Sales Tax. - 460 HANDI-TEK

P.O. BOX 2205, LA PUENTE, CA 91746

IT'S

Master code or upgrade in a matter of days. Code Quick is a unique breakthrough which simplifies learning Morse Code. which simplifies learning Morse Code. Instead of a confusing maze of dits and dahs, each letter will magically begin to call out its own name! Stop torturing yourself! Your amazing kit containing 5 power-packed cassettes, visual breakthrough cards and original manual is only \$39.95! Send check or money order today to WHEELER APPLIED RESEARCH LAB, P.O. Box 3261. City of Industry. CA 91744. P.O. Box 3261, City of Industry, CA 91744 Ask for Code Quick #103, California residents add 6% sales tax

One User Comments:

"First new idea in code study and the darn thing works! So much fun you don't realize how much you're learning.

M.S. Greneda, Miss.

Hundreds of satisfied customers! You can't lose! Follow each simple step. You must succeed or return the kit for a total immediate refund!

PRESERVE 73 KIADAYINE BINDERS & FILE CASES

Keep your issues of 73 Magazine together, handy and protected in handsome and durable library files or binders. Both styles bound in red leatherette with

or orders. Both styles bound in red reamerette with the magazine logo stamped in gold.

Files: Each file holds 12 issues, spines visible for easy reference. \$5.95 each, 3 for \$17.00, 6 for \$30.00

Binders. Each binder holds 12 issues and opens flat for easy reading \$7.50 each, 3 for \$21.75. 6 for \$42.00

(Postage paid in USA. Foreign orders include \$2.50 per item)

Please state years, 1977 to 1983 Send check or money order to. JESSE JONES BOX CORP P.O. Box 5120 Philadelphia, PA 19141 Allow 4 to 6 weeks for delivery





FOR THE SPECIALIZED COMMUNICATION RADIO AMATEUR

	Surface U.S./Canada Mexico	Surface All Foreign	Central S. America	All Other Foreign
1/2 year	\$ 10.00	\$ 13.00	\$ 20.00	\$ 23.00
1 year	\$ 20.00	\$ 26.00	\$ 40.00	\$ 46.00
2 year	\$ 38.00	\$ 50.00	\$ 78.00	\$ 90.00
3 year	\$ 56.00	\$ 74.00	\$116.00	\$134.00

ATV-SSTV-FAX-RTTY-Satellites-EME Microwave and Computers

Published 12 times per year by Mike Stone WBOQCD P.O. Box H, Lowden, Iowa 52255 0408

NEW AUTOPATCH

Now at last, an autopatch desiged for the sophisticated FM Amateur. "Private Patch" works through existing repeaters as well as simplex. Gives you access to your home phone within the coverage area of any selected repeater. "Private Patch" requires no modifications to your base FM transceiver. Connects only to MIC and speaker jacks. Conversation is very natural because "Private Patch" does not use the sampling technique. CW ID sends your call. Five digit owner programmable access code and operator/long distance inhibit protect your phone bill. Self contained AC supply. No tone encoders required. All CMOS digital logic, no analog timing used. Compare our standard features. Send for additional information. Available in spring.

AUTO CONNECT

22640 Ellinwood Drive Torrance, Calif. 90505

WE'VE GONE NATIONAL

Strux Corporation manufactures and distributes National Radio, Inc. Components: Chokes, inductors, coils, and hardware. We also distribute fixed and roller inductors, contactors, mil-spec and designer knobs. For all your electronic needs, contact Strux Corporation, 100 East Montauk Highway, Lindenhurst, New York 11757.



You can pay more — But you can't get more!



Model III 16K

S839 Model III 48K 2 disc & RS232C



Color Computer 4K \$310

w/16K Ext. Basic \$459

\$2100 BUY DIRECT. These are just a few of our great offers which include Printers, Modems, Computers, Peripherals, Disc Drives, Software and more. call TOLL FREE 1-800-343-8124

We have the lowest possible fully warranteed prices

and a full complement free catalog.

245A Great Road of Radio Shack Software.

computer Write for your plus

Littleton, MA 01460 617 • 486 • 3193

AAA

\$59.95

\$59.95

E Catalog OF THE WORLD'S FINEST Govt. SURPLUS

New BARGAINS . . . New ITEMS! Name Address Zip State

Mail Coupon for Your FREE Copy - Dept. 73 "Quality Surplus Since 1947" . Use VISA or Mastercharge

FAIR RADIO SALES 22 1016 E. EUREKA - Box 1105 - LIMA, OHIO - 45802

RF MODULATORS



- . CRYSTAL CONTROLLED FOR STABILITY
- . IC CIRCUITRY FOR EXCELLENT RELIABILITY . EXTERNALLY SWITCHED FOR CHANNELS 3 or 4
- The VM-1000 RF Modulator is the same type and quality of those found in todays video tape recorders. It has convenient phono jacks for video and audio inputs and

has a standard "F" type connector for RF output. Power is supplied by an AC to DC power pack which is included Call NOW for more information and for quantity discounts

> JJT DISTRIBUTING ~25 17210 Yukon Ave., Suite #1 Torrance, Calif. 90504 Call COD Orders to: (213) 515-6800

OUALITY MICROWAVE SYSTEMS

2100 TO 2500 MHz ANTENNAS MINIMUM 34 db GAIN OR GREATER \$149.95

Complete System as pictured (6 month warranty)
Down Converter (Probe Mntd.)

assembled & tested Down Converter (Chassis Mtnd.) assembled & tested

Power Supply, assembled & tested Down Converter PC board, with parts, unassembled & Data

Data Information (Plans)

Phoenix,

\$49.95 \$39.95 \$9.95 Send cash, check or money order to: Phillips-Tech **Electronics** Dept. SP-73 421 P.O. Box 33205 Arizona 85067 For special quantity pricing, C.O.D.'s, Mastercharge, and VISA call: (602) 274-2885



Have Your Own PERSONAL ELECTRONIC SWAPMEET

Delivered Every Month ONLY \$5.00

FOR 12 Issues OF **Nuts & Volts Magazine**

> Send To: **NUTS & VOLTS** P.O. BOX 1111 PLACENTIA, CA 92670 √ 137 (714) 632-7721



Have Your Own PERSONAL **ELECTRONIC SWAPMEET**

Delivered Every Month

ONLY \$5.00 FOR 12 Issues OF **Nuts & Volts Magazine**

Send To:

NUTS & VOLTS P.O. BOX 1111 PLACENTIA, CA 92670 (714) 632-7721 **~** 137

C.B. SPECIAL

(Repeat of a sell out) CONVERT THESE TO 10 METER FM

New Hy-Gain 40 channel printed circuit boards assembly (Squelch pot. volume control and channel switch not included)
Boards sold as is. Dimension 6"X6"

> 1-9 pcs \$7.50 ea. 10-49 pcs \$6.50 ea.

(While quantitles last)

REMOTE 40 CHANNEL C.B.

Remotes have a metal frame Speaker plastic case, and control mic not included Sold as is \$14.95 ea

C.B. BARGAIN

CB boards missing parts or damaged Can be used for spare parts. Buy several! \$3.50 ea

Order information. Please add \$4.00 for S/H via UFS COD's accepted for orders totaling \$50.00 or more Florida residents add 4% sales tax Minimum order \$15.00 Foreign orders US funds only add 20% for S/H MASTER CARD and VISA accepted

Surplus Electronics Corp.

7294 NW 54th St. Miami FL 33166 P.H.# 305-887-8228

Automatic

TR-2400 Automatic
TR-2400 Band Scanner
for Kenwood TR-2400 stops and locks on busy, or stops
and resumes when carrier drops. Controlled by keyboard, no switches to add. Installs easily inside rig. six
simple connections, no modifications. Does not use
space provided for PL.

Kit-\$14 95 Assembled - \$24 95

TR-9000 Memory Scanner

for Kenwood TR-9000 scans 5 memory channels. Stops on busy and resumes when carrier drops. Uses existing controls. No switches to add. Installs easily inside rig. See product review Sept Issue 73 Magazine Assembled - \$39 95

IC-280 Band Scanner-\$29.95

- Memory Scanner—\$39.95 both for \$59.90 Scanners do not affect normal rig operation
- Digital readouts display scanned frequency
 All scanners are easy to install using complete and de tailed installation instructions
- All scanners ASSEMBLED & TESTED (except kit) Satisfaction Guaranteed!

Send check or money order to

≈ ISCAN




26148 W. Mary Ann Rd., Antioch, IL 60002

nclude \$1.50 postage & handling Illinois res include 51. % state tax

V 27

DIGITAL DISPLAY



NEW YAESU CONVERTED FOR FT10 FR101 TS520 TS900. PLUG INTO EXTER-NAL VFO JACK AND GO. 5 ACTIVE DIG TO 10HZ. REAR PANEL 10HZ DEFEAT SWITCH, 3/8" RED LED, 1 3/8H, 4 1/2 W, 6

SEND MOD. NO. + US MO \$120 EXTERNAL VFO USED: ADD \$5 FOR DOUBLE PLUG/JACK

ALSO WORK ON FT 620B FT221 R599 T599 HW101 SB102 ETC WRITE FOR IN-STALLATION INFO. WITH MOD. SER. NO. FT620B UNIT WITH KIT \$125 INCLUDES ALL PARTS, INFO.

DUTY & POST PAID. 6 MOS. WARR

GRAND SYSTEMS 20352 40A AVE LANGLEY BC CANADA V3A2Y8

(604) 530-4551

SIGNAL GENERATOR





SG100D

- . Covers 100 to 185 MHz in 1 kHz steps with thumbwheel dial . Accuracy 1 part per 10 million at all frequencies . Internal FM adjustable from 0 to 100 kHz at a 1 kHz rate . Spurs and noise at least 60 dB below carrier . RF output adjustable from 5-500 mV at 50 ohms • Operates on 12 Vdc @ 1/2 Amp • Available for immediate delivery • \$349.95 plus shipping
- · Add-on Accessories available to extend freq. range, add infinite resolution, voice and sub-audible tones, AM, precision 120 dB calibrated attenuator
- · Call for details Dealers wanted worldwide

VANGUARD LABS 196-23 Jameica Ave., Hollis, NY 11423 Phone: (212) 468-2720

30

CERTIFIED INTERNATIONAL

NO HUGE AD JUST SAVINGS FOR YOU

CUSHCRAFT, HUSTLER, LARSEN, UNADILLA, BELDEN, COPPERWELD, SIGNALCRAFTER, PALOMAR, NYE-VIKING, TRIONYX, TRAC, JANEL, BENCHER, VIBROPLEX, AMPHENOL, GOULD, DURACELL, WELLER AND OTHERS.

OSL'S CUSTOM MADE ALL CRYSTALS from \$4.00

CB to 10 Mater Conversions by Certified Communications

your rig from \$45: New from us from \$179

SEE US AT OVER 70 SHOWS A YEAR, CALL OR WRITE FOR QUOTE, CATALOG INFORMATION, OSL SAMPLES (50 cents)

CALL COLLECT TO ORDER

ITS WORTH YOUR WHILE TO CHECK WITH US!

SEE YOU AT GREENVILLE, ROCHESTER, KNOXVILLE, CAOILLAC, MINNEAPOLIS and OTHERS

-321

CERTIFIED INTERNATIONAL

(616) 924 4561

CATALOG



NEW!

CATALOG OF HARD-TO-FIND **PRECISION TOOLS**

J 354

Also contains test equipment plus wide selection of tool kits and cases

Jensen's new catalog is jam-packed with more than 2000 quality Items. Your single source for hard-to-find precision tools and tool kits used by electronic technicians, scientists, engineers, instrument mechanics, schools, laboratories and government agencies. Send for your free copy today!



JENSEN TOOLS INC. 1230 S PRIEST DR TEMPE, AZ 85281

YAESU FT-207R OWNERS

AUTO SCAN MODULE AND BATTERY SAVER KIT



15 minutes to install; scan restarts when carrier drops off; busy switch controls automatic scan on-off; includes module and instructions

Model AS-1, \$25,00



FT-207R BATTERY SAVER KIT MODEL BS-1 \$14.95

*No more dead batteries due to memory back up

- *30% less power drain when squelched 'Simple to install; step-by-step instructions and parts included
- 4 mA memory backup reduced to 500 AA '45 mA receiver drain reduced to 30 mA.
- Improved audio fidelity and loudness

ENGINEERING CONSULTING 400 P.O. Box 3966

ANAHEIM, CALIFORNIA 92803

AMPLETTER

An Amateur Radio publication devoted to the design, construction, and operation of Amateur Amplifiers.

2. A newsletter that can save you money on your next amplifier construction project.

3. A source of parts and information.

The AMP-LETTER is published and mailed First Class every three weels (17 times/year). It is organized into five departments:

t ditor's Corner

II Letters

II Tech Topics & Tips
IV Feature Article
V AMP-LETTER TRADER

The AMP-LETTER TRADER

The AMP-LETTER TRADER

The AMP-LETTER believes that homebrewing an amp can be fun, educational, and half as costly as buying a commercial amp.

A one year subscription to the AMP-LETTER is \$18.00/year (17 issues). Mention "73" Magazine and you may subscribe at the special one time rate of \$15,00/year.

DON'T MISS A SINGLE ISSUE OF THE AMP-LETTER

AMP-LETTER RRL Box 39A 97 Thompsonville, IL 62×9r

Place an ad, 10¢/word

Send \$2.00 for a sample copy, or \$15.00 for a full year of the AMP-LETTER.

DIAL-YOUR-DEAL

TRADE IN

TRADE YOUR EQUIPMENT ON NEW or USED

CALL TOLL-FREE 1-800-325-3636

FOR THE BEST DEAL ON:

YAESU

ICOM

HAL

KENWOOD

SWAN

DRAKE

TEN-TEC

INFO-TECH

COLLINS

MAM RADIO CENTER

8340.42 Olive Blvd. P.O. Box 28271 St. Louis, MO 63132



VISA



(602) 242-3037 (602) 242-8916 2111 W. CAMELBACK ROAD PHOENIX, ARIZONA 85015

Introducing TVRO CIRCUIT BOARDS Satellite Receiver Boards—Now in Stock

	Outomic	I ICCCIVEI D	valus—140	JW III J	IOCK
This board prov 900 MHz where second, to 70 M one fixed and th	ides conversion from gain and bandpass fi Hz. The board contain to other variable, and tly simplified by the uspes.	the 3.7-4.2 band first the 3.7-4.2 band first the standard provided and as both local oscillators the second mixer. Corse of Hybrid IC amplifier	This circuit takes the nals in the 10 to 200 s, locked loop, de-em fies the result to prosecute include the audio s	ne 70 MHz center millivolt range, c aphasizes and fil oduce standard subcarrier, a DC v	frequency satellite TV sig- detects them using a phase iters the result and ampli- NTSC video. Other outputs voltage proportional to the d AFC voltage centered at
		\$6.00	SINGLE AUDIO)	\$15.00
70 MHz IF B(This circuit provoutput impedan	DARDides about 43dB gair	\$25.00 s with 50 ohm input and to drive the HOWARD on-board bandpass filter	This circuit recover quency. The Miller subcarrier and the the audio.	rs the audio sign 9051 coils are to	nals from the 6.8 MHz fre- uned to pass the 6.8 MHz oil tunes for recovery of
can be tuned fo	r bandwidths between	n 20 and 35 MHz with a Hybrid IC's are used fo	DUAL AUDIO.	ngle audio but als	so covers the 6.2 range.
			DC CONTROL		\$15.00
	HIP CAPACITORS 70 MHz IF board	\$7.00		F FIVE BOA	RDS\$100.00
P.C. BOARD v P.C. BOARD v P.C. Board wi P.C. Board wi Plus 2N660 HMR II DOWN 1 YAGI DOWNO 1 HMR II DOWN 1 HMR II DOWN	r amateur use. The Hz for standard T\ vith DATA 1 to th all parts for ass th all parts for as 3	e local oscillator is / set channels 2 th 0 5 \$15.00 6 to embly \$49.99 sembly \$69.99 Power Supply, Ante	voltage controlled, ru 7. 11 \$13.00 12 P.C. Board with P.C. Board asse P.C. Board asse P.C. Board asse All Cables \$140.00 ABLES) With Box. \$115.00 CABLES) With PV	to 26 \$11 all chip caps ambled & tester the for installated 12 - up	dz approximately, and F. range approximate- .00 27 - up \$9.00 soldered on \$30.00 ed \$69.99 ed with 2N6603\$79.99 tion. 180 Day Warranty. \$125.00 tion. 90 Day Warranty. \$125.00 \$100.00 \$100.00
SPEC	CIAL NEW STO	OCK OF CARBIE	F DRILL RITS_	-VOLID CH	OICE \$1.00
					OICE \$1.99
1.25mm 1.45mm	13/64	36	47	55	63
3.2mm	19 20	37	48	56	64
3.3mm	24	38	49	57	65
1/8	26	39	50	58	67
3/16		40	51	59	68
	29 30	44	52	60	69
5/32	.5U	45	53	61	
7/32	31	46	54	61 62	

Start taking calls in curious places with the revolutionary, new Cordless Escort® Phone.

Special Purchase—The & cord® Cordless Telephone!

We are pleased to announce the Escort Mark III is now available at special pricing. We bought the manufacturer's entire inventory-and we are passing the savings on to you!

The Escort Mark III was originally designed to retail for \$199.95. Now, we suggest a retail price of \$169.95 to \$189.95. Or, you can move them out at \$149.95. In any event, you'll like the profit margins.

QUANTITY	DEALER PRICE	GROSS PROFIT AT \$149.95
1—2 units	69.75 each	53%
3—5 units	64.50 each	57%
6—11 units	62.50 each	58%
12-23 units	60.75 each	59%

On all orders of 12 or more, we pay the freight! This is your opportunity to stock up for the Christmas buying season. These are ideal gift items, that will really move out!

ESCORT MARK III SPECIFICATIONS

VHF DUPLEXERS

This duplexer was made for RF Harris Mobile Phones and Two Way Radios. These duplexers can be used in any mobile phone or two way radio system, along with having the capabilities to be modified for UHF use. The physical dimensions are 3 3/5" Long, 4 2/5" Wide, and 1 1/10" Deep. The approximate weight is 18 oz./1 lb. 2 oz.. PRICE \$74.99

- Operates as a regular telephone on touch-tone or rotary dial systems
- Range up to 300 feet
- Ni-Cad rechargeable batteries included in telephone
- · Charger built into base transmitter
- · Simple plug-in installation!
- · High-performance antenna
- · Full duplex, answer and dial out
- Full FCC approval

Exactly As Shown



HOW WE CUT THE CORD.

The new Cordless Phone works on a simple, highly sophisticated principle. A small base station plugs into your regular phone jack, and an electrical wall outlet. The base station then transmits any in- or out-going call to the handheld receiver, anywhere up to 300 feet.



Toll Free Number 800-528-0180 (For orders only)

"FILTERS"

Atlas Crysta 5.52-2.7/8 5.595-2.7/8 5.595-500/	E E2MU- /2 7V	Hz wide 8 pole KHz wide 8 pole upper sideband OKHz wide 4 pole CW KHz wide 8 pole lower sideband KHz wide 8 pole upper sideband KHz wide 8 pole Your le sideband and CW	
5.595-2.7/1	5.595MHz/.50	UNIZ WIDE 4 POTE CW KHZ WIDE 8 Pole lower sideband	
5.595-2.7/U	SB 5.595MHz/2.7	KHz wide 8 pole upper sideband	
5.645-2.7/8	5.645MHz/2.7	KHz wide 8 pole Your	Choice
0.0SB/CW	9.0MHz/ 8 po	le sideband and CW	\$12.99
okusai Ele	ctric Co. Mechanical	Filter #MF-455-ZL-21H	
55KHz at Co	enter Frequency of 4	53.5Kc Carrier Frequency of 455Kc 2.36Kc Bandwidth	\$15.00
rystal Fil likko	ters FX-07800C	7.8MHz	10.0
EW	FX-07800C FEC-103-2	10.6935	10.0
yco/CD	001019880	10.7MHz 2 pole 15KHz Bw. Motorola #48D84396K01	
	4004063001	Thru #48D84396K05	4.0
otorola TI	4884863B01 5350C	11.7MHz 2 pole 15KHz Bandwidth	5.0
TI	5426C	12MHz 2 pole 15KHz Bandwidth 21.4MHz 2 pole 15KHz Bandwidth	5.0 5.0
D	A10300	45MHz 2 pole 15KHz Bandwidth (For Motorola	5.0
		Communications equipment)	5.0
eramic Fil:	ters		
urata		455KHz	\$ 2.4
	CFM455E	455KHz +- 5.5KHz	6.6
	CFM455D	455KHz +- 7KHz	6.6
	CFR455E	455KHz +- 5.5KHz	8.0
	CFU455E	455KHz +- 1.5KHz	2.9
	CFU455G	455KHz +- 1KHz	2.9
	CFW455D CFW455H	455KHz +- 1KHz	2.9
	SFB455D	455KHz +- 3KHz 455KHz	4.3
	SFE10.7	10.7MHz	2.4
	SFG10.7MA	10.7 MHz	2.6
levite	T0-01A	455KHz	10.0 5.0
	T0-02A	455KHz	5.0
i ppon	LF-B4/CFU455I	455KHz +- 1KHz	5.8
	LF-B6/CFU455H	455KHz +- 1KHz	5.8
	LF-C18	455KHz	10.0
okin	CF455A/BFU455K	455KHz +- 2KHz	4.8
atsushira	EFC-L455K	455KHz	7.0
nese fans a	<u>IN FANS</u> Model Mark 4, are new factory boxed	d 115vac at 14watts 50/60cps. Impedance Protected-	
ELI . 00 I	: 50cps and 105 at 60	Ocns	\$ 7.99

"AMPLIFIERS"

AVANTEK LOW NOISE AMPLIFIERS

Models Frequency Range Noise Figure Voltage Gain Power Output Price	UTC2-102M	AP-20-T	AL-45-0-1	AK-1000M
	30 to 200MC	200 to 400MC	450 to 800MC	500 to 1000MC
	1.5dB	6.5dB	7dB	2.5dB
	+15vdc	+24vdc	-6vdc @ +12vdc	+12vdc @ -12vdc
	29dB	30dB	30dB	25dB
	1dB Gain +7dBm	1dB Gain +20dBm	1dB Gain -5dBm	1dB Gain +8dBm
	\$49.99	\$49.99	\$49.99	\$69.99

Mini Circuits Double Balanced Mixers

Model RAY-3
Very High Level (+23dBm LO)
70KHz to 200MHz LO,RF,DC to 200MHz IF
Conversion Loss,dB One Octave From Band Edge 6Typ./7.5Max. Total Range 6.5Typ./8Max.
Isolation,dB Lower Band Edge To One Decade Higher (LO-RF/LO-IF)
55Typ./45Min. Mid. Range (LO-RF/LO-IF)
40Typ./30Min. Upper Band Edge To One Octave Lower (LO-RF/LO-IF)
30Typ./25Min.

Price \$24.99

Model TSM-3
Standard Level (+7dBm LO)
Standa

Hewlett Packard Linear Power Microwave RF Transistor HXTR5401/35831E

Collector Base Brakedown Voltage at Ic=100ua
Collector Emitter Brakedown Voltage at Ic=500ua
Collector Cutoff Current at Vcb=15v
Forward Current Transfer Ratio at Vce=15v,Ic=15ma
Transducer Power Gain at Vce=18v,Ic=60ma,F=2GHz.
Maximum Available Gain at Vce=18v,Ic=60ma,F=1GHz/F=2GHz
Price
\$29.99

Motorola RF Power Amplifier Modules

Model	MHW612A	MHW613A	MHW710	MHW720
Frequency Range	146 to 147MHz	150 to 174MHz	400 to 512MHz	400 to 470MHz
Voltage	12.5vdc	12.5vdc	12.5vdc	12.5vdc
Output Power	20watts	30watts	13watts	20watts
Minimum Gain	20dB	20dB	19.4dB	21dB
Harmonics	-30dB	-30dB	40dB	40dB
RF Input Power	400mw	500mw	250mw	250mw
Price	\$57.50	\$59.80	\$57.50	\$69.00

Toll Free Number 800-528-0180 (For orders only)

"TRANSISTORS"

```
WATKINS JOHNSON WJ-M62 3.7 to 4.2GHz Communication Band Double Balanced Mixer
                                                                                   $100.00
SSB Conversion Loss 4.9dB Typ. 6dB Max. fR 3.7 to 4.2GHz
                    5.5dB Typ. 6.5dB Max. fI DC to 1125MHz fL fR
                                         fI 880MHz fL fR
SSB Noise Figure
                                       fR 3.7 to 4.2GHz
                   4.9dB Typ. 6dB Max.
                                       fI 30 to 1125MHz fL fR
                    5.5dB Typ. 6.5dB Max. fI 880MHz fL fR
Isolation
     fL at R
                   30dB Min. 40dB Typ.
                                         fL 2.8 to 5.35GHz
      fL at I
                   25dB Min. 30dB Typ.
                                        fL 4.5 to 5.35GHz
                   20dB Min. 30dB Typ.
                                        fL 3.6 to 4.5GHz
                   15dB Min. 25dB Typ.
                                        fL 2.8 to 3.6GHz
Conversion Compression
                        1dB Max.
                                         fR Level +2dBm
Flatness
                        .2dB Peak to Peak Over any 40MHz Segment of fR=3.7 to 4.2\mbox{GHz}
Third Order Input Intercept +11dBm
                                         fR1=4GHz fR2=4.01GHz Both at -5dBm fL=4.5GHz
Group Time Delay
                   .5ns Typ. .75ns Max. fR3.7 to 4.2GHz fL 3480MHz
                                                                             @ +13dBm
VSWR
                   L-Port
                             1.25:1 Typ. 2.0:1
                                                     fL 2.8 to 5.35GHz
                   R-Port
                             1.25:1 Typ.
                                           2.0:1
                                                     fR 3.7 to 4.2GHz fL fR
                             1.4 :1 Typ.
                                           2.0:1
                                                    fR 3.7 to 4.2GHz fL fR
                   I-Port
                             1.5 :1 Typ.
                                           2.0:1
                                                     fI=100MHz
                             1.3 :1 Typ.
                                           2.0:1
                                                     fI=500MHz
                             1.8 :1 Typ.
                                          2.5:1
                                                     fI=1125MHz
```

SGS/ATES RF Transis			Motorola RF Transi	stor
Type. Collector Base V Collector Emitter V	BFQ85 20v 15v	BFW92 25v 15v	MRF901 25v	2N6603 25v
Emitter Base V Collector Current	3v 40ma	2.5v 25ma	15v 3v 30ma	15v 3v 30ma
Power Dissipation HFE FT	200mw 40min. 200max.	190mw 20min. 150max.	375mw 30min. 200max.	400mw 30min. 200max.
Noise Fiqure Price	4GHZ min. 5GHz max 1GHz 3dB Max. \$1.50	500MHz 4dB Typ. \$1.50	4.5GHz typ. 1GHz 2dB Typ. \$2.00	2GHz min. 2GHz 2.9dB Typ. \$10.00

National Semiconductor Variable Voltage Regulator Sale !!!!!!!!

LM317K	LM350K	LM723G/L	LM7805/06/08/12/15/18/24
1.2 to 37vdc	1.2 to 33vdc	2 to 37vdc	5, 6, 8,12,15,18,24vdc
1.5Amps	3Amps	150ma.	1Amp
TO-3	TO-3	TO-100/TO-116	T0-220/T0-3
\$4.50	\$5.75	\$1.00 \$1.25	\$1.17 \$2.00

P & B Solid State Relays Type ECT1DB72

5VDC Turn On 120VAC Contact 7Amps 20Amps on 10"x10"x.062" Alum.Heatsink with Silicon Grease \$5.00

*May Be Other Brand Equivalent

Toll Free Number 800-528-0180 (For orders only)

"MIXERS"

WATKINS JOHNSON WJ-M6 Double Balanced Mixer

LO and RF 0.2 to 300MHz

Conversion Loss (SSB)

IF DC to 300MHz 6.5dB Max. 1 to 50MHz 8.5dB Max. .2 to 300MHz \$21,00

WITH DATA SHEET

Noise Figure (SSB)

same as above

8.5dB Max. 50 to 300MHz

.3dB Typ.

Conversion Compression

NEC (NIPPON ELECTRIC CO. LTD. NE57835/2SC2150 Microwave Transistor

NF Min F=2GHz

dB 2.4 Typ.

dB 3.4 Typ. F=3GHz

MAG F=2GHz F=3GHz dB 12 Typ.

\$5.30

dB 4.3 Typ. F=4GHz

F=4GHz

dB 9 Typ.

dB 6.5 Typ.

GHz 4 Min. 6 Typ. Ft Gain Bandwidth Product at Vce=8v, Ic=10ma. 3v

25v Vcbo

20pf

Vceo

11v

Vebo

Ιp

Ιv

VV

Ic

50ma, Pt.

250mw

UNELCO RF Power and Linear Amplifier Capacitors

These are the famous capacitors used by all the RF Power and Linear Amplifier manufacutures and described in the Motorola RF Data Book.

10pf 22pf 13pf 25pf 14pf 27pf

30nf 32pf 33pf 27.5pf 34pf 43pf 62pf 80pf 100pf 120pf 180pf 200pf

250pf 1 to 10pcs. 820pf

.60¢ each 11 to 50pcs. .50¢ each

51 to 100pcs. .40¢ each

NIPPON ELECTRIC COMPANY TUNNEL DIODES

Peak Pt. Current ma. Valley Pt. Current ma. Peak Pt. Voltage mv.

۷p Projected Peak Pt. Voltage mv. Vpp Vf=Ip Series Res. Ohms rS Ct

Terminal Cap. pf. Valley Pt. Voltage mv.

MODEL 1S2199 9min. 10Typ. 11max. 1.2Typ. 1.5max.

95Typ. 120max. 480min. 550Typ. 630max.

2.5Typ. 4max. 1.7Typ. 2max.

370Typ.

\$7.50 152200

9min. 10Typ. 11max. 1.2Typ. 1.5max. 75Typ. 90max.

440min. 520Typ. 600max. 2Typ. 3max. 5Typ. 8max. 350Typ.

FAIRCHILD / DUMONT Oscilloscope Probes Model 4290B

Input Impedance 10 meg., Input Capacity 6.5 to 12pf., Division Ration (Volts/Div Factor)

10:1, Cable Length 4Ft. , Frequency Range Over 100MHz.

These Probes will work on all Tektronix, Hewlett Packard, and other Oscilloscopes.

\$45.00 PRICE

MOTOROLA RF DATA BOOK

List all Motorola RF Transistors / RF Power Amplifiers, Varactor Diodes and much much more.

PRICE \$7.50

> **Toll Free Number** 800-528-0180 (For orders only)

"SOCKETS AND CHIMNEYS"

EIMAC TUBE SOCKETS AND CHI	MNEYS			
SK110 Socket SK406 Chimney SK416 Chimney SK500 Socket SK506 Chimney SK600 Socket SK602 Socket SK606 Chimney SK607 Socket SK610 Socket SK620 Socket SK620 Socket	\$ POR 35.00 22.00 330.00 47.00 39.50 56.00 8.80 43.00 44.00 45.00 50.50	SK626 SK630 SK636B SK640 SK646 SK711A SK740 SK770 SK800A SK800 SK900 SK906	Chimney Socket Chimney Socket Chimney Socket Socket Socket Socket Chimney Socket Chimney	\$ 7.70 45.00 26.40 27.50 55.00 192.50 66.00 66.00 150.00 30.80 253.00 44.00
JOHNSON TUBE SOCKETS				
124-115-2/SK620A Socket 124-116/SK630A Socket	\$ 30.00 40.00	122-0275-0 (For 4-250	Bypass Cap. 01 Socket A,4-400A,3-400Z,	
		3-500Z)		2/\$15.00
CHIP CAPACITORS				
.8pf 10pf 1pf 12pf 1.1pf 15pf 1.4pf 18pf 1.5pf 20pf 1.8pf 22pf 2.2pf 24pf 2.7pf 27pf 3.3pf 33pf 3.6pf 39pf 3.9pf 47pf 4.7pf 51pf 5.6pf 56pf 6.8pf 68pf 8.2pf 82pf		100pf* 110pf 120pf 130pf 150pf 160pf 180pf 200pf 220pf* 240pf 270pf 300pf 330pf 330pf 360pf 390pf	430pf 470pf 510pf 560pf 620pf 680pf 820pf 1000pf/.001 2700pf/.002 10,000pf/.0 12,000pf/.0 15,000pf/.0	8uf 7uf 1uf 12uf 15uf 18uf
PRICES: 1 to 1099¢ 11 to 5090¢ 51 to 10080¢	1001 & UP .35)¢ * IS A SPEC: ¢		\$7.50 r \$65.00 or \$350.00

WATKINS JOHNSON WJ-V907: Voltage Controlled Microwave Oscillator \$110.00

Frequency range 3.6 to 4.2GHz, Power ouput, Min. 10dBm typical, 8dBm Guaranteed. Spurious output suppression Harmonic (nf_0), min. 20dB typical, In-Band Non-Harmonic, min. 60dB typical, Residual FM, pk to pk, Max. 5KHz, pushing factor, Max. 8KHz/V, Pulling figure (1.5:1 VSWR), Max. 60MHz, Tuning voltage range +1 to +15volts, Tuning current, Max. -0.1mA, modulation sensitivity range, Max. 120 to 30MHz/V, Input capacitance, Max. 100pf, Oscillator Bias +15 +-0.05 volts @ 55mA, Max.

Toll Free Number 800-528-0180 (For orders only)

"TUBES"

TUBES	PRICE	TUBES	PRICE	TUBES	PRICE
2E26	\$ 4.69	5721	\$200.00	8462	\$100.00
2K28	100.00	5768	85.00	8505A	73.50
3B28	5.00	5836	100.00	8533W	92.00
3-500Z	102.00	5837	100.00	8560A	55.00
3-1000Z/8164	300.00	5861/EC55	110.00	8560AS	57.00
3CX1000A/8283	200.00	5876A	15.00	8608	34.00
3X2500A3	200.00	5881/6L6	5.00	8624	67.20
4-65A/8165	45.00	5894/A	45.00	8637	38.00
4-125A/4D21	58.00	5894B	55.00	8647	123.00
4-250A/5D22	68.00	6080	10.00	8737/5894B	55.10
4-400A/8438	71.00	6083/AX9909	89.00	8807	1000.00
4-400C/6775	80.00	6098/6AK6	14.00	8873	260.00
4-1000A/8166	300.00	6115/A	100.00	8874	260.00
4CS250R	69.00	6146	6.00	8875	260.00
4X150A/7034	30.00	614 6 A	6.50	8877	533.00
4X150D/7035	40.00	6146B/8298A	7.50	8908	12.00
4X150G	50.00	6146W	14.00	8916	1500.00
4X250B	30.00	6159	11.00	8930/X651Z	45.00
4CX250B/7203	45.00	6161	70.00	8950	10.00
4CX250F/7204	45.00	6291	125.00		r 00
4CX250FG/8621	55.00	6293	20.00	6BK4C	5.00
4CX250K/8245	100.00	6360	4.00	6DQ5	4.00
4CX250R/7580W	69.00	6524	53.00	6FW5	5.00
4CX300A	99.00	6550	7.00	6GE5	5.00 5.00
4CX350A/8321	100.00	6562/6794A	25.00	6GJ5	
4CX350FJ/8904	100.00	6693	110.00	6HS5	5.00
4X500A	100.00	6816	58.00	6JB5/6HE5	5.00
4CX600J	300.00	6832	22.00	6JB6A	5.00 5.00
4CX1000A/8168	300.00	6883/8032A/8552	7.00	6JM6	5.00
4CX1500B/8660	300.00	6884	46.00	6JN6	5.00
4CX3000A/8169	300.00	6897	110.00	6JS6B	5.00
4CX5000A/8170	400.00	6900	35.00	6JT6A	5.00
4CX10000D/8171	500.00	6907	55.00	6KD6	5.50
4CX15000A/8281	700.00	6939	15.00	6K66/EL505	5.00
4E27/A/5-123A/B	40.00 100.00	7094	75.00	6KM6	5.00
4PR60A	175.00	7117	17.00	6KN6 6LF6	6.00
4PR60B/8252 KT88	15.00	7211	60.00 34.00	6LQ6	6.00
DX362	35.00	7289/3CX100A5		6LU8	5.00
DX415	35.00	7360	11.00 67.00	6LX6	5.00
572B/T160L	44.00	7377	75.00	6ME6	5.00
811	10.00	7486 7650	250.00	12JB6A	6.00
811A	13.00	7843	58.00		
812A	15.00	7868	4.00	"WE ARE ALSO	
813	38.00	7884	12.00	TUBES NEW/US	ED ECT."
4624	100.00	8072	55.00		OD TOASE
4665	350.00	8121	50.00	WE BUY SELL	UK TRADE
5551A	100.00	8122	85.00		
5563A	77.00	8236	30.00		
5675	15.00	8295/PL172	300.00		
30/3	10.00	0293/161/2	300.00		

Toll Free Number 800-528-0180 (For orders only)

TEKTRONIX OSCILLOSCOPES	PRICE	MODEL 544 50 MHz Bench Scope	
MODEL 453 Portable 50 MHz		with a CA Dual Trace.	\$ 650.50
Dual Trace.	\$1200.00	MODEL 543A 33 MHz Bench Scope	
MODEL 453A Portable 60 MHz		with a CA Dual Trace.	\$ 475.50
Dual Trace.	\$1400.00	HEWLETT PACKARD OSCILLOSCOPES	PRICE
MODEL 454 Portable 150 MHz		MODEL 180A Main Frame.	\$ 675.00
Dual Trace.	\$1800.00	MODEL 180E Main Frame.	\$ 750.00
MODEL 454A Portable 150 MHz Dual Trace.		MODEL 181A Main Frame.	\$1000.00
	\$2000.00	MODEL 182A Main Frame.	\$ 900.00
MODEL 455 Portable 50 MHz Dual Trace.		MODEL 183A Main Frame.	\$1000.00
	\$1800.00	MODEL 180 SERIES PLUG-INS	\$1000.00
MODEL 475 Portable 200 MHz Dual Trace.		1801A Dual Trace 50 MHz.	\$ 495.00
	\$2640.00	1803A Differential.	\$ 775.00
MODEL 475A Portable 250 MHz Dual Trace.		1804A Quad Trace 50 MHz	\$ 795.00
	\$2940.00	1807A Dual Trace 50 MHz	
MODEL 7514 Storage Oscilloscope with a 7A15A and a 7A15AN-11 Amplifier		1815A TDR/Sampler with a 1816A DC to 4	\$ 375.00
and a 7B50 Time Base.		GHz.	\$1500.00
MODEL 577D1 Storage Curve Tracer	\$3500.00	1821A Time Base & Delay Generator.	
with a 177 adapter.	\$3233.00	1822A Time Base & Delay Generator.	\$ 495.00
MODEL 577D2 Curve Tracer	33233.00	1831A Direct Access 600 MHz.	\$ 525.00
with a 177 adapter.	\$2796.00		\$ 200.00
Tektronix Lab Cart Model 3		1840A Time Base & Delay Generator	\$ 450.00
22 0411 11104470	\$ 316.00	1841A Time Base & Delay Generator * "For 183A Only. !!!!!!!!	\$ 675.00
		TELEQUIPMENT MODEL D83 Oscilloscope	
MODEL 547 50 MHz Bench Scope.		Dual Trace Portable 50 MHz. With a V4 and S2A Plug-In	\$1200.00
With a 1A1 Dual Trace. With a 1A2 Dual Trace.	\$ 722.50	DUMONT MODEL 1062 Oscilloscope	
With a 1A4 Quad Trace.	\$ 637.50	Dual Trace 65 MHz portable.	\$ 750.00
With a 1A5 Differential.	\$ 872.50	TEKTRONIX	
With a 1A6 Differential	\$ 722.50 \$ 612.50	MODEL RM565 Dual Beam Oscilloscope	
or with 1 of each above.	\$1667.50	10 MHz with a 3A6 Dual Trace and a 3A72 Dual Tra	ce \$1107.50
MODEL 545 30 MHz Bench Scope	01007.30	MODEL 549 Storage Oscilloscope	
with a CA Dual Trace.	\$ 412.50	Bench 50 MHz with a CA Dual Trace.	\$1000.00
MODEL 545A 30 MHz Bench Scope		MODEL 647A Oscilloscope Bench 100 MHz with a 10A2 Dual Trace	
with a CA Dual Trace.	\$ 437.50	and a 11B2A Time Base.	£1200.00
	ORDERING IN		\$1200.00
		VI 1100 110113	

ORDERING INSTRUCTIONS

DEFECTIVE MATERIAL: All claims for defective material must be made within sixty (60) days after receipt of parcel. All claims must include the defective material (for testing purposes), our invoice number, and the date of purchase. All returns must be packed properly or it will void all warranties.

DELIVERY: Orders are normally shipped within 48 hours after receipt of customer's order. If a part has to be backordered the customer is notified. Our normal shipping method is via First Class Mail or UPS depending on size and weight of the package. On test equipment it is by Air only, FOB shipping point.

FOREIGN ORDERS: All foreign orders must be prepaid with cashier's check or money order made out in U.S. Funds. We are sorry but C.O.D. is not available to foreign countries and Letters of Credit are not an acceptable form of payment either. Further information is available on request.

HOURS: Monday thru Saturday: 8:30 a.m. to 5:00 p.m.

INSURANCE: Please include 25¢ for each additional \$100.00 over \$100.00, United Parcel only.

ORDER FORMS: New order forms are included with each order for your convenience. Additional forms are available on request.

POSTAGE: Minimum shipping and handling in the US, Canada, and Mexico is \$2.50 all other countries is \$5.00. On foreign orders include 20% shipping and handling.

PREPAID ORDERS: Order must be accompanied by a check.

PRICES: Prices are subject to change without notice.

RESTOCK CHARGE: If parts are returned to MHZ Electronics due to customer error, customer will be held responsible for all extra fees, will be charged a 15% restocking fee, with the remainder in credit only. All returns must have approval.

SALES TAX: Arizona must add 5% sales tax, unless a signed Arizona resale tax card is currently on file with MHZ Electronics. All orders placed by persons outside of Arizona, but delivered to persons in Arizona are subject to the 5% sales tax.

SHORTAGE OR DAMAGE: All claims for shortages or damages must be made within 5 days after receipt of parcel. Claims must include our invoice number and the date of purchase. Customers which do not notify us within this time period will be held responsible for the entire order as we will consider the order complete.

OUR 800 NUMBER IS STRICTLY FOR ORDERS ONLY NO INFORMATION WILL BE GIVEN, 1-800-528-0180.

FAIRCHILD	VHF AND UHF PRESCALER CHIPS	PRICE
95H90DC	350MC Prescaler divide by 10/11	\$ 8.50
95H91DC	350MC Prescaler divide by 5/6	8.50
11C90DC	650MC Prescaler divide by 10/11	15.50
11C91DC	650MC Prescaler divide by 5/6	15.50
11C06DC	UHF Prescaler 750MC D Type Flip Flop	12.30
11C05DC	1GHz Counter Divide by 4	
	(Regular price \$75.00)	50.00
11C01FC	High Speed Dual 5/4 Input NO/NOR Gate	15.40
8 2S9 0	Presettable High Speed Decade/Binary	
	Counter used with the 11C90/91 or the	
	95H90/91 Prescaler can divide by 100.	
	(Signetics)	5.00
11C24DC	This chip is the same as a Motorola	
	MC4024/4324 Dual TTL Voltage Control	
	Multivibrator.	3.37
11C44DC	This chip is the same as a Motorola	
	MC4044/4344 Phase Frequency Detector.	3.37

GENERAL ELECTRIC CO. GUNN DIODE MODEL Y-2167

Freq. Gap (GHZ) 12 to 18, Output (Min.) 100mW, Duty (%) CW, Typ. Bias (Vdc) 8.0, Type. Oper. (MAdc) 550, Max. Thres. (mAdc) 1000, Max. Bias (Vdc) 10.0. £30 00

VARIAN GALLIUM ARSENIDE GUNN DIODES MODEL VSX-9201S5

Freq. Coverage 8 to 12.4GHz, Output (Min.) 100mW, Bias Voltage (Max.) 14vdc, Bias current (mAdc) Operating 550 Typ. 750 Max., Threshold 850 Tup. 1000 Max. \$39.99

VARI-L Co. Inc. MODEL SS-43 AM MODULATOR

Freq. Range 60 10 150MC, Insertion Loss 13dB Nominal, Signal Port Imp. 50ohms Nominal, Signal Port RF Power + 10dBm Max., Modulation Port BW DC to 1KHZ, Modulation Port Bias 1ma. Nominal. \$24.99

AVANTE	K CASCADABLE
--------	--------------

MODULAR AMPLIFIERS		Model U	TO-504	UTO-511
Frequency Range		5 to 500	MHz	5 to 500 MHz
Gain		6dB		15dB
Noise Figure		11dB		2.3dB to 3dB
Power Output		+ 17dB		- 2dB to
				- 3dB
Gain Flatness		1dB		1dB
Input Power Vdc		+ 24		+ 15
mA		100		10
P	RICE	\$70.00	PRICE	\$75.00

HEWLETT PACKARD MIXERS MODELS 10514A 10514B Frequency Range 2MHz to 500MC 2MHz to 500MC Input/Output Frequency L & R 200KHz to 200KHz to 500MC 500MC DC to 500MC DC to 500MC Mixer Conversion Loss (A) 7dB 7dB 9dB 9dB

FREQUENCY SOURCES, INC MODEL MS-74X MICROWAVE SIGNAL SOURCE

(B)

Noise Performance (SSB) (A)

MS-74X: Mechanically Tunable Frequency Range (MHz) 10630 to 11230 (10.63 to 11.23GHz) Minimum Output Power (mW) 10, Overall Multiplier Ratio 108, Internal Crystal Oscillator Frequency Range (MHz) 98.4 to 104.0, Maximum Input Current (mA) 400.

7dB

9dB

PRICE \$49.99 PRICE \$39.99

7dB

9dB

The signal source are designed for applications where high stability and low noise are of prime concern, these sources utilize fundamental transistor oscillators with high Q coaxial cavities, followed by broadband stable step recovery diode multipliers. This design allows single screw mechanical adjustment of frequency over standard communications bands. Broadband sampling circuits are used to phase lock the oscillator to a high stability reference which may be either an internal self-contained crystal oscillator, external primary standard or VHF synthesizer. This unique technique allows for optimization of both FM noise and long term stability. List Price is \$1158.00 (THESE ARE NEW) Our Price-\$289.

HEWLETT PACKARD 1N5712 MICROWAVE DIODE

This diode will replace the MBD101, 1N5711, 5082-2800. 5082-2835 ect. This will work like a champ in all those Down Converter projects. \$1.50 or 10/\$10.00

MOTOROLA MHW1172R LOW DISTORTION WIDEBAND AMPLIFIER MODULE.

Frequency Range: 40 to 300 MHz., Power Gain at 50MHz 16.6min. to 17.4max., Gain Flatness ± 0.1 Typ. ± 0.2 Max. dB., DC Supply Voltage - 28vdc, RF Voltage Input + 70dBmV PRICE \$29.99

GENERAL ELECTRIC AA NICADS

Model #41B905HD11-G1 Pack of 6 for \$5.00 or 60 Cells, 10 Packs for \$45.00 These may be broken down to individual cells.

ORDERING INSTRUCTIONS

TERMS: DOMESTIC: Prepaid, C.O.D. or Credit Card

FOREIGN: Prepaid only, U.S. Funds—money order or cashier's check only.

C.O.D.: Acceptable by telephone or mail. Payment from customer will be by cash, money order or cashier's check. We are sorry but we cannot accept personal checks for C.O.D.'s.

CONFIRMING ORDERS: We would prefer that confirming orders not be sent after a telephone order has been placed. If company policy necessitates a confirming order, please mark "CONFIRMING" boldly on the order. If problems or duplicate shipments occur due to an order which is not properly marked, customers will be held responsible for any charges incurred, plus a 15% restock charge on returned parts.

CREDIT CARDS: WE ACCEPT MASTERCARD VISA AND AMERICAN EXPRESS.

DATA SHEETS: When we have data sheets in stock on devices we do supply them with the order.









(602) 242-3037 (602) 242-8916 2111 W. CAMELBACK ROAD

PHOENIX, ARIZONA 85015

Toll Free Number 800-528-0180 (For orders only)

FULL LINE ALL PARTS & COMPUTER PRODUCTS



P.O. Box 4430M Santa Clara, CA 95054 Will calls: 2322 Walsh Ave. (408) 988-1640

Same day shipment. First line parts only. Factory tested. Guaranteed money back. Quality IC's and other components at factory prices.

INTEGRATED CIRCUITS

Phone orders only (800) 538-8196

11411	. UINNIEU	UINCUITS	•		om, (000, 000 0150
7400TTL	LM317T 1.65	CD4017 1 05	8T26 1 69	UART FREO	DE9S 1.95
7400N 19	LM317K 3.75	CD4018 94	8728 1 95	AY5-1013 3 95	DA15P 2 10
7402N 19 7404N 22	LM318 1 49 LM320K 5 1 35	CD4019 45 CD4020 95	8T97 99	AY5-1014 6 95	DA15S 3 10
7404N 22 7409N 19	LM320K 5 1 35 LM320K 12 1 35	CD4020 95 CD4021 95	8T98 99	3341 6 95	Completé Set 9 50
74100 19	LM320A 15 1 35	CD4022 1.10	MOS MEMORY RAM 2101-1 1 95	PROM	Stopwatch III 26.95
7414N 55	LM320T 5 85	CD4023 28	2102 1 85	1702A 4 50	Auto Clock Kit 17 95
7420N 19	LM320T-8 85	CD4024 75	2102AL 4 1 25	2532 17 50 2708 2 95	Digital Clock Kit 19.75
7430N 19 7442N 49	LM320T-12 85 LM320T-15 85	004025 23	2102AN-2L 1 65	2716TI 8 50	RESISTORS % watt 5% 1981
7442N 49 7445N 69	LM320T-15 85 LM323K 5 4 95	CD4026 1 65 CD4027 65	2104A-4 4 95	2716 5 Von 5 50	10 per type 05 1981 100 per type 015 IC
7447N 69	LM324N 59	CD4028 80	21078 4 3 75 2111-1 2 99	8-2716 5 Von 39 00	1000 per type D12 MASIER
744RN 69	LM339N 99	CB4029 95	2112-2 2 99	2732 16 50 2758 7 49	5000 per type 0085 CLOSEOUT
7474N 35	LM340K-5 1 35 LM340K-6 1 35	CD4030 45	2114 2.24	8741A 39.95	350 piece pack, \$59,95
7475N 49 7485N 65	LM340K-0 1 35 LM340K-12 1 35	CD4035 85 CD4040 95	2114L 300ns 2 50	8748 39 95	5 per type 8 95
7489N 1.70	LM340K-15 1 35	CD4042 75	2114L 450ns 2 37 4116 200ns 2 50	8748-8 34 95	% watt 5% per type: 05
7490N 35	LM340K 24 1 35	CD4043 85	8 4116 200ns 15 40 MM5280 3 00	8755A 49 95 N82S23 2 95	DIP SWITCHES
7495N 55	LM340T 5 75	CD4044 85	8 4116 200ns 15 40 MM5280 3 00	N82S123 3 95	4 position 85
74100N 1 00 74107N 30	LM340T-8 75 LM340T-12 75	CD4046 95 CD4049 45	MM5321 9 95	N82S126 5 75	5-position 90
74123N 55	LM3407-15 75	CD4050 55	MM5330 5 94 P5101L 8 95	N82S129 4 75	6-position 90 7-position 95
74125N 45	LM340T-18 75	CD4051 95	4208A 11 50	M82S131 4 95	8 position 95
74145N 60	LM340T-24 75	CD4060 1.42	9368 3 50	N82S136 8 75 N82S137 8 75	
74150N 1 20 74151N 65	LM350 5 50	CD4066 71	4100 10 00	DM8577 2 90	56 key ASCII keyboard kil \$74 95
74154N 1 25	LM377 2 29 LM380N 1 00	CD4068 39 CD4069 35	416 2 50	8223 3 50	Fully assembled 84 50
74157N 55	LM381 1 60	CD4070 35	TMM2016 16 95	CONNECTORS	Enclosure Plastic 19-95
74161N 70	LM382 1.60	CD4071 .30	HM6116 16 50	30 pin edge 2.50	Metal Enclosure 69.95
74162N 85 74163N 85	LM709H 59	CD4072 30	CLOCKS	44 pm edge 2 75	LEDS
74103A 83 74174N 89	LM723H/N 49 LM733N 85	CD4073 35 CD4075 30	MM5311 4 95	66 pin edge 4 00 100 pin edge 3.95	Red T018 15
74175N 85	LM741CH 35	CD4076 95	MM5312 3 90	100 pin edge ww 4 95	Green, Yellow T018 20
74190N 1 15	LM741N 35	CD4078 30	MM5314 3 90 MM5369 1 95		Jumbo Red 25
74192N 79	LM747H/N 75	CD4081 30	MM5841 14 45 MM5865 7 95	IC SOCKETS	Green, Orange tow Jumbo 25
74193N 79 74221N 1 25	LM748N 50	CD4082 30	MM5865 7 95	Soider Tin Low Profile	Spec red, ambet green, yellow clear)
74298N 85	LM1303N 1 75 LM1304 1 10	CD4116 47 CD4490 5 50	CT7010 8 95	8 13 22 30	
74365N .65	LM1305 1.27	CD4507 99	CT7015 8 95 MM5375AAN 3 90	14 14 24 30	CONTINENTAL SPECIALTIES in stock Complete line of breadboard test equip
74366N 55	LM1307 1 10	CD4508 1 95	MM5375AG/N 4 90	16 16 28 40 18 20 36 58	
74367N 65	LM1310 2 75	CD4510 95	7205 16 50		DK WIRE WRAP TOOLS in stech
741 S00 TTL	LM1458 55 LM1812 8 25	CD4511 94 CD4515 2 25	7207 7 50	20 29 40 49	Complete line of AP Products in stock
74L500N 25	LM1889 2 49	CD4516 1 10	7206 15 95	WIRE WRAP LEVEL 3	SPECIAL PRODUCTS
74LS02N 25	LM2111 1.75	CD4518 1 25	7209 4 95	PIN PIN	2.5 MHz Free Counter Kit 37.50
74LS04H 25	LM2902 2.25	CU4520 1 02	MICROPROCESSOR	14 55 24 93	30 MHz Freq Counter Krt 47 75
74LS05N 25 74LS08N 35	LM3900N 59	CD4527 1.51 CD4528 1.25	6502 6 95 6502A 9 50	16 57 28 1 00 18 67 40 1 59	
74LS10N 25	LM3905 1 25 LM3909N 95	CD4528 1 25 CD4553 3 50	6504 6 95	2 toval 14 pin www 20	AC TRANSFORMERS FRAME WALL PLUG
74LS13N 45	MC1458V 55	CD4566 2 45	6522 8 75	2 4500 14 Dit MM 20	6V 500 ma \$4.00 10V 2 amp \$7.95
74LS14N 99	NE550N 1 30	CD4583 2 35	6530 9 50	CRYSTALS	6 3V PT 600 ms 4 60 97K 760 ms 2 06
74LS20H 25 74LS22H 25	ME555V 39	CD4585 95 CD40192 3 00	6532 14 95 6551 11 85	1 MHz 4 50 2 MHz 3 95	12V 250 ma 1 95 12V CT 250 ma 3 75 12 6V CT 600 ma 4 95 12V 500 ma 4 50
74LS28N 35	NE556A 55 NE565A 1 00	74000 35	6800 5 70	2 MHz 3.95	12V 250 ma 1 95 12V CT 250 ma 3 75 12 6V CT 600 ma 4 95 12V 500 ma 4 50 12 6V CT 2 amps 5 95 12V 1 amp 5 95
74LS30N 25	NE566V 1 50	74C04 35	6802 11.95	4 MHz 3 95 5 MHz 3 95	12 6V CT 4 amp 8 60 12V 2 amp 7 95
74LS33N 55	NE567V 1 00	74010 35	6820 4 95 6850 3 50	10 MHz 3 95	12 6V CT 8 amp 10 80 6, 9, 12 VDC
74LS38N 35 74LS74N 45	NE5708 4 75	74014 75	6850 3 50 8G80A 3 95	18 MHz 3 90	24V CT 100 ma 3 95 300 ma 8 95
74LS75N 50	78L05 60 78L08 60	74C20 35 74C30 35	8085A 8 50	20 MHz 3 90	24V CT 600 ma 4 95 9 VDC 500 ma 3 75
74L 590N BO	78M05 85	74C48 1 95	ZBOA 6 00	32 MHz 3 90 32768 Hz 4 00	Constant Vollage Transformers 12V 11 amp
74LS93N 65 74LS95N 85	75108 1 49	74074 85	Z80B 18 95 Z80 P10 6 50	1 8432 MHz 4 50	5V 23 amp 2-W, 11 amp 15 00
74LS107N 40	75491CN 50	74076 80	780A P10 5 95	3 5795 MHz 1 20 2 0100 MHz 1 95	
74LS112N 45	75492CN 55 75494EN 89	74C90 1 25 74C93 1 25	780 CTC 5 95	2 0100 MHz 1 95	
74LS113N 45		74C154 3.25	Z80A CTC 8 65	2 097152 MHz 3 95 2 4576 MHz 3 95	DISPLAY LEDS
74LS132N 75 74LS136N 49	A to D CONVERTER	74C160 1 69	Z80 DART 15-25 Z80A DART 18-75	3 2768 WHz 3 95	MAN72/74 CA CA 300 75 DL704 CC 300 1 25
74LS136N 49 74LS151N 75	80388 4 50 8700CJ 13 95	74C175 1 19 74C192 1 65	780 DMA 17 50	5 0688 MHz 3 95	OL 707/OL 7078 CA 300 1 00
74LS155N 79	8701CN 22 00	74C221 1 90	Z80A DMA 27 50	5 185 MHz 3 95	DL727/728 CA CC 500 1 90
74LS157N 75	8750CJ 13 95	740905 6 00	Z80 S10/0 23 95	5 7143 MHz 3 95 6 5536 MHz 3 95	DL747/750 CA/CC 600 1 49
74LS162N 95 74LS163N 95	LD130 9 95 9400C/V F 7 40	740906 75	Z80A S10/0 28 95 Z80 S10/1 15 00	14 31818 MHz 3 95	FND359 CC 357 70 FND500 507 CC CA 500 99
74LS174N 95	ICL7103 9 50	74C914 1 95 74C922 5 00	Z80A S10/1 23 90	18 432 MHz 3 95	FN0503:510 CC/CA 500 90
74LS190N 1 00	ICL7107 14 25	740923 5 50	Z80 \$10/2 23 95	22 1184 MHz 3 95	FND800 807 CC/CA 800 2 20
74LS221N 1 19		740925 6.75	ZBOA \$10/2 28 95	KEYBOARD ENCODERS	10 dreft display 1 25
74LS258N 69 74LS367N 69	CMDS CD4000 25	740926 6.95	Z808 CTC 17 95 Z808 P10 17 95	AYS-2376 11 95	7520 Clairex photocells 39 TIL319 Hex 9 50
14C2201M 9A	CD4000 25 CD4001 35	740927 6.95	8212 1 85		MANASAN CA AN 99
LIMEAR	CD4002 35	INTERFACE 8095 65	8214 3.75	74C922 5 49 74C923 \$ 50	MAN4640 CC 40 1 20
CA3045 90	CD4006 95	8095 65 8096 65	8216 1 80	HD0165-5 7.95	MAN4718 GA 40 95
CA3046 1 10 CA3081 1 60	CD4007 25 CD4008 95	8097 65	8224 2 50 8228 4 95		MAN4740 CC 40 1 20 MAN6640 CC 56 99
CA3081 1 80 CA3082 1 90	CD4008 95 CD4009 45	8098 65	8228 4 95 8251 4 75	D Connectors R8232 DB25P 2 95	MAN6710 CA 60 99
CA3089 3.40	CD4010 45	8T09 1 25 8T10 1 75	8253 8.95	DB25S 3 50	MAN6740 CC 60 99
LM301AN/AH 34	CD4011 35	8710 1.75 8713 1.40	8255 4.75	Cover 1.25	
LM305H 87 LM307N 35	CD4012 25 CD4013 45	8T20 4 95	8257 8 75 8259 6 90		TELEVIDEO TERMINAL Model 950 \$980 00
LM308N 98	CD4013 45 CD4014 95	8123 1.75	1802CE plas 13 95		200 00
LM309K 1.25	CD4015 95	8724 1.75 8725 3.20	1802E plas 17 95	4116 200ns O	vnamic RAM 8/\$15.40
LM311HH 64	CD4016 45	8125 3 20	1861P 5 95		, manife (18th) 6/910.40

ELECTRONIC SYSTEMS KITS

Apple Peripheral Kits
SERIAL I/O INTERFACE 0 to 30,000 baud,
D.T.R., Input & output from monitor or basic, or use Apple as intelligent terminal, Bd only (P/N 2) \$14.95, Kit (P/N 2A) \$51.25, Assembled (P/N 2C) \$62.95

PROTOTYPING BOARD (P/N 7907) \$21.95.
PARALLEL TRIAC OUTPUT BOARD 8 triacs.

PARALLEL INIV. 6A loads, Bd only (P/N 210) \$19.20, Kit (P/N 210A) \$119.55.

OPTO-ISOLATED INPUT BOARD 8 inputs, can be driven from TTL logic, Bd only (P/N 120) \$15.55, Kit (P/N 210A) \$4.56, Skit (P/N 120) \$1.55, Kit (P/N 120A) \$1.56, Kit (P/N \$15.65, Kit (P/N 120A) \$69.95.

SERIAL/PARALLEL INTERFACE Bidirectional. Baud rates from 110 to 19.2K, sw selectable polarity of input and output strobe. 5 to 8 data bits, 1 or 2 stop bits, parity odd or even or none, all characters contain a start bit, +5 & -12V required.8d only (P/N 101) \$11.95, Kit (P/N 101A) \$42.89.

RS-232/TTL INTERFACE Bidirectional, requires ±12V, Kit (PIN 232A) \$9.95.
RS-232/20mA INTERFACE Bidirectional, 2 passive opto-isolated circuits, Kit (P/N 7901A) \$14.95

PROM Eraser

Will erase 25 PROMs in 15 minutes. Littraviolet, assembled. 25 PROM capacity \$37.50 (with timer \$69.50). 6 PROM capacity OSHA/UL version \$78.50 (with timer \$108.50)

NiCad Battery Fixer/Charger Kit Opens shorted cells that won't hold a charge and then charges them up, all in one kit w/full parts and Instructions. No PC board. \$8.95

Z80 Microcomputer

16 bit I/O, 2 MHz clock, 2K RAM, ROM Bread-board space. Excellent for control. Bare Board \$28.50. Full Kit \$99.00. Monitor \$20.00. Power Supply Kit \$35.00. Tiny Basic \$30.00.

Modem Kit \$60.00

State of the art, orig., answer. No tuning necessary. 103 compatible 300 baud. Inexpensive acoustic coupler plans included. Bd. only \$17.00. Article in June Radio Electronics

60 Hz Crystal Time Base Kit \$4.40 Converts digital clocks from AC line frequency to crystal time base. Outstanding accuracy.

Video Modulator Kit Convert TV set into a high quality monitor w/o affecting usage. Comp. kit w/full Instruc.

Multi-volt Computer Power Supply 8v 5 amp, ±18v .5 amp, 5v 1.5 amp, -5v .5 amp, 12v .5 amp, -12v option. ±5v, ±12v are regulated. Basic Kit \$35.95. Kit with chassis and all hardware \$51.95. Add \$5.00 shipping. Kit of hardware \$16.00. Woodgrain case \$10.00. \$1.50 shipping

Type-N-Talk by Votrax

Text to speech synthesizer with unlimited vocabulary, built-in text to speech algorithm, 70 to 100 bits per second speech synthesizer, RS232C Interface \$359.00. Speech IC \$79.95.

1802 16K Dynamic RAM Kit \$149.00 Expandable to 64K. Hidden refresh w/clocks up to 4 MHz w/no walt states. Addl. 16K RAM \$25.00. S-100 4-stot expansion \$ 9.95 Super Monitor VI.I Source Listing



RCA Cosmac 1802 Super Elf Computer \$106.95

The Super Elf is a small single board computer that does many big things. It's an excellent computer for training and for learning programming with its machine language and yet it's easily expanded with additional memory, Full Basic, ASCII Keyboards, video character generation, etc.

ROM monitor; State and Mode displays; Single step; Optional address displays; Power Supply; Audio Amplifier and Speaker; Fully socketed for all IC's: Full documentation.

The Super EH includes a ROM monitor for program loading, editing and execution with SINGLE STEP for program debugging which is not cluded in others at the same price. With SINGLE STEP you can see the microprocessor chip operating with the unique Ouest address and data bus displays before, during and after executing instructions. Also, CPU mode and instruction cycle are decoded and displayed on 8 LED indicators.

An RCA 1861 video graphics chip allows you to connect to your own TV with an inexpensive video modulator to do graphics and games. There is a speaker system included for writing your own music or using many music programs already written. The speaker amplifier may also be used to drive relays for control purposes.

A 24 key HEX keyboard includes 16 HEX keys plus load, reset, run, wait, input, memory protect, monitor select and single step. Large, on board displays provide output and optional high and low address. There is a 44 pin standard connector slot

Quest Super Basic V5.0

A new enhanced version of Super Basic now available. Quest was the first company worldwide to ship a full size Basic for 1802 Systems. A complete function Super Basic by Ron Cenker including floating point capability with scientific notation (number range \pm 17 E^{30}), 32 bit integer \pm 2 billion; multi dim arrays, string arrays; string manipulation, cassette I/O, save and load, basic, data and machine language programs; and over 75 statements, functions and operations.

New improved faster version including renumber and essentially unlimited variables. Also, an exclusive user expandable command library.

Serial and Parallel I/O routines included Super Basic on Cassette \$55.00

for PC cards and a 50 pin connector slot for the Quest Super Expansion Board. Power supply and sockets for all IC's are included plus a detailed 127 pg. instruction manual which now includes over 40 pgs. of software info, including a series of lessons to help get you started and a music program and graphics target game. Many schools and universities are using the Super Elf as a course of study. OEM's use it for training and RAD

Remember, other computers only offer Super Elf features at additional cost or not at all. Compare before you buy. Super Elf Kit \$106.95, High address option \$8.95, Low address option \$9.95. Custom Cabinet with drilled and labelled plexiglass front panel \$24.95. All metal Expansion Cabinet, painted and silk screened, with room for 5S-100 boards and power supply \$57.00. NiCad Battery Memory Saver Kit \$6.95. All kits and options also completely assembled and tested.

Ouestdata, a software publication for 1802 computer users is available by subscription for \$12.00 per 12 issues. Single issues \$1.50. Issues 1-12 bound \$16.50.

Moews Video Graphics \$3.50, Games and Music \$3.00, Chip 8 Interpreter \$5.50, Starship 4K cassette \$14.95. Exciting and challenging space game. Complete manual included.

Free 14 page brochure of complete Super Elf system.

Super Expansion Board with Cassette Interface \$89.95

This is truly an astounding value! This board has been designed to allow you to decide how you want it optioned. The Super Expansion Board comes with 4K of low power RAM fully addressable anywhere in 64K with built-in memory protect and a cassette interface. Provisions have been made for all other options on the same board and it fits neatly into the hardwood cabinet alongside the Super Eff. The board includes slots for up to 6K of EPROM (2708, 2758, 2716 or TI 2716) and is fully socketed. EPROM can be used for the monitor and Tiny Basic or other purposes.

A 1K Super ROM Monitor \$19,95 is available as an on board option in 2708 EPROM which has been preprogrammed with a program loader/editor and error checking multi file cassette read/write software, (relocatable cassette file) another exclusive from Quest. It includes register save and readout, block move capability and video graphics driver with blinking cursor. Break points can be used with the register save feature to isolate program bugs quickly, then follow with single step. If you have the Super Expansion Board and Super Monitor the monitor is up and running at the push

Other on board options include Parallel Input and Output Ports with full handshake. They allow easy connection of an ASCII keyboard to the input port. RS 232 and 20 ma Current Loop for teletype or other device are on board and if you need more memory there are two S-100 slots for static RAM or video boards. Also a 1K Super Monitor version 2 with video driver for full capability display with Tiny Basic and a video Interface board. Parallel I/O Ports \$9.85. RS 232 \$4.50, TTY 20 ma I/F \$1.95, S-100 \$4.50. A 50 pin connector set with ribbon cable is available at \$18.95 for easy con-nection between the Super Elf and the Super Expansion Board.

Power Supply Kit for the complete system (see Multi-volt Power Supply below).

Rockwell AIM 65 Computer

6502 based single board with full ASCII keyboard and 20 column thermal printer 20 char, alphanumeric display ROM monitor, fully expandable. \$419.00. 4K version \$449.00 4K Assembler

355.00. 8K Basic Interpreter \$55.00 Special small power supply 5V 2A 24V .5A assem. in frame \$59.00. Molded plastic enclosure to fit both AIM 65 and power supply \$52.50. AIM 65 1K in cabinet with power supply. switch, fuse, cord assem. \$559.00. 4K \$579.00. A65 40-5000 AIM 65 40 w/16K RAM and monitor \$1295.00. RAM Board Kit (16K, \$195) (32K, \$215). VD640 Video Interface Kit \$119.00. A&T \$149.00. Complete AIM 65 in thin briefcase with power supply \$518.00. Special Package Price 4K

AIM, 8K Basic, power supply, cabinet \$629.00
AIM 65/KIM/SYM/Super Elf 44 pin expansion board; board with 3 connectors \$22.95.

Elf II Adapter Kit \$24.95

Plugs into Elf II providing Super Elf 44 and 50 pln plus S-100 bus expansion. (With Super Expansion). High and low address displays, state and mode LED's optional \$18.00.



Super Color S-100 Video Kit \$129,95 Expandable to 256 x 192 high resolution color graphics, 6847 with all display modes computer controlled. Memory mapped, 1K RAM expandable to 6K, S-100 bus 1802, 8080, 8085, Z80, etc. Oealers: Send for excellent pricing/margin

TERMS: \$5.00 min. order U.S. Funds. Calif. residents add 6% tax. \$10.00 min. VISA and MasterCard accepted. \$1.00 insurance optional. Shipping: Add 5%; orders under \$25.00—10%.

Prices subject to change

FREE: Send for your copy of our NEW 1982 QUEST CATALOG. Include 88¢ stamp.

RAMSEY **ELECTRONIC'S**

PARTS WAREHOUSE

2575 Baird Rd. Penfield, NY 14526

716-586-3950

We now have available a bunch of goodies too good to bypass. Items are limited so order today

Call Your Phone Order in Today TERMS: Satisfaction guaranteed or money refunded. C.O.D. add \$2.00. Minimum order \$6.00. Orders under \$10.00 add \$1.50. Add 5% for postage, insurance, handling. Overseas add 15%, N.Y. residents add 7% tax.

MINI KITS - YOU HAVE SEEN THESE BEFORE NOW HERE ARE OLD FAVORITE AND NEW ONES TOO. GREAT FOR THAT AFTERNOON HOBBY.

FM MINI MIKE



A super high performance FM wire less mike kit! Transmits a stable signal up to 300 yards with exceptional audio quality by means of its built in electret mike. Kit includes case, mike, on-off switch, antenna, battery and superinstructions. This is the finest unit available.

FM-3 Wired and Tested

19.95

lows Each individually adjust-able and drives up to 300 W runs on

Complete kit. ML-1 \$8.95

See music come

alive! 3 different

lights flicker with

music One light

each for high

mid-range

110 VAC

MB-1 Kit

Color Organ

Video Modulator KH
Converts any TV to video monitor Super stable tunable over ch 4-6 Runs on 5-15V accepts std video signal Bestuniton the market! Complete kit VD-1 \$7-95

Super Sleuth

Led Blinky Kit A great attention get-ter which alternately flashes 2 jumbo LEDs. Use for name badges.

buttons, warning panel lights, anything! Runs on 3 to 15 volts
Complete kit, BL-1
\$2.95

A super sensitive ampli-fier which will pick up a pin drop at 15 feet! Great for monitoring baby's room or as general pur-pose amplifier Full 2 W rms output, runs on 6 to 15 volts, uses 8-45 ohm speaker Complete kit, BN-9

14 190

200

Runs on 3-12 Vdc 1 wall out, 1 KHZ good for CPO Alarm, Audio Oscillator Complete kit \$2.95

Tone Decoder



CLOCK KITS

Your old favorites are here again. Over 7,000 Sold to Oate. Be one of the gang and order yours today!



Try your hand at building the finest looking clock on the market. Its satin finish anodized aluminum case looks great anywhere, while six .4" LED digits provide a highly readable display. This is a complete kit, no extras needed, and it only takes 1-2 hours to assemble. Your choice of case colors: silver, gold, black (specify).

Clock kit, 12/24 hour, DC-5 Clock with 10 min. ID timer, 12/24 hour, DC-10 \$29.95 Alarm clock, 12 hour only, DC-8 \$29.95 12V DC car clock, DC-7 \$29.95

For wired and tested clocks add \$10.00 to kit price. SPECIFY 12 OR 24 HOUR FORMAT

FM Wireless Mike Kit

Transmits up to 300° to any FM broadcast radio. uses any type of mike Runs on 3 to 9V Type FM-2 has added sensitive mike preamp stage

FM-1 kit \$3.95

FM-2 kit \$4.95

Whisper Light Kit

An interesting kit, small mike picks up sounds and converts them to light. The louder the sound, the brighter the light

Complete kit, WL-1 \$6.95

Mad Blaster Kit

Produces LOUD ear shattering and

attention getting siren like sound Can supply up to 15 watts of

obnoxious audio. Runs on 6-15 VDC

and

Includes mike, controls up to 300 W, runs on 110 VAC

Tone Oecoder
A complete tone decoder on a single PC board Features 400-5000 Hz adjustable range via 20 turn pot, voltage regu-lation, 567 IC Useful for touch-tone burst detection, FSK, etc Can also be used as a stable tone encoder Runs on 5 to 12 volts Complete kit. TD-1 \$5.95

Siren Kit

Produces upward and downward wail characteristic of a police siren 5 W peak audio output, runs on 3-15 volts, uses 3-45 ohm speaker

Complete kit. SM-3

Car Clock

The UN-KIT, only 5 solder connections

Here's a super looking rugged and accurate auto clock which is a snap to build and install. Clock movement is completely assembled — you only solder 3 wires and 2 switches stakes about 15 minutes! Display is bright green with automatic brightness control photocell — assures you of a highly readable display day or night. Comes in a satin hinish anodized aluminum case which can be attached 5 different ways using 2 sided tape. Choice of silver black or gold case (specify).

DC-3 kit 12 hour format DC-3 wired and tested

202

Universal Timer Kit

Provides the basic parts and PC board required to provide a source of precision timing and pulse generation. Uses 555 timer IC and includes a range of parts for most timing needs

UT-5 Kit

60 Hz Time Base Runs on 5:15 VDC Low current (2 5ma) 15 VDC Low curre curacy TB-7 Kit

3 579545 MHZ

10 00000 MHZ

5 248800 MHZ

AC Adepters Good for clocks Good for clocks nicad chargers, all 110 VAC plug one end 8.5 vdc @ 20 mA \$1.00 16 vac @ 160mA \$2.50 12 vac @ 250mA \$3.00

Crystals

AC Outlet

OISK CERAMIC 01 16V drsh 20°\$1.00 1 16V 15/\$1.00 001 16V 20/\$1 00 100 pF 20/\$1.00 047 16V 20/\$1.00

9 Volt Battery Clips 5 for \$1.00

\$1.50

\$5.00

Calendar Alarm Clock
The clock that's got it all 6-5" LEDs
12:24 hour snooze 24 hour alarm 4
year calendar battery backup and
lots more The super 7001 chip is
used Size 5x4x2 inches Complete kit less case (not available) DC-9 \$34.95

12 24 hour clock in a beautiful plastic case features 6 jumbo RED LEOS high accuracy (00%) easy wire hooking display blanks with gintion and super instructions. Optional dimmer aluminatically adulast display to ambere flight five!

DC 11 clock with high bracket

DM 1 dimmer adulate:

Add \$10.00 Assy, and Test

Under Dash Car Clock

Video Terminal

A completely self-contained stand allore video terminal and Requires only an ASCII her-board and TV self-to become a complete terminal unit-features are single-50 supply. 3T AL controlled sync, and baud rates into 86001 complete computer and explosed control of cursor. Parity error control and displik. The state of the synchronization of spile states are supplied to the synchronization of spile states and complete of the synchronization of spile states and complete documentation. Big 52.22 and 20ma toop interfaces on host displication of the synchronization of the syn

\$189 95 \$13 95 \$14 95 \$7 95

6.95

PARTS PARADE

IC SPECIALS LINEAR 74500 7447 7475 7490 74196

\$1.25 10/\$2.00 \$.50 \$.50 \$2.95 \$2.95

CMOS .50 .50 \$1.85

4013 4046 4049 4059 \$9.00 \$2.00 4511 4518 \$1.35 \$1.75 5639

READOUTS

FNO 359 4 C C \$1.00 FNO 507 510 5°C A 1.00 MAN 72 HP7730 33 C A 1.00 HP 7651 43 C A **TRANSISTORS** 2N3904 NPN C+F 2N3906 PNP C+F 15/\$1.00

2N4403 PNP C+F 15/81 00 2N4403 PMP C-F 2N4410 NPN C-F 2N4916 FET C-F 2N5401 PMP C-F 2N628 C-F 2N3771 NPN Silicon 2N5179 UHF NPN Power Tab NPN 40W Power Tab NPN 40W POWER Tab PMP 40W MPE 10/2N4684 15/81 00 MPF 102/2N5484 NPN 3904 Type T+R 50/82:50 PNP 3906 Type T+R 50/82:50 2N3055 2N2646 UJT

\$.40 \$.65 \$.50 \$.50 \$1.35 SPECIAL \$15.00 \$ 1.25 \$17.50 11**C9**0 10116 7208 7207A 7216D 7107C

\$12.50 \$ 2.95 \$ 2.95 \$ 6.50 5375AB/G 7001

FERRITE BEADS With info and specs 6 Hole Balun Beads 15/\$1 00 5/\$1 00

Sockets 10/\$2.00 8 Pin 14 Pin 16 Pin 10/\$2.00 24 Pin 28 Pin 40 Pin 4/\$2.00 4/\$2.00 3/\$2.00

5 1 V Zener 20/\$1.00 1N914 Type 50/\$1.00 1KV 2Amp 8/\$1.00 100V 1Amp 15/\$1.00

25 AMP 100V Bridge \$1.50 each

Mini-Bridge 50V 1 AMP 2 for \$1.00

Popular values watt Cut lead for PC mounting, 1/2" center, 1/3" leads, bag of 300 or center.

Switches Mini toggle SPDT Red Pushbuttons N O

Earphones
3" leads 8 ohm good for small tone speakers alarm clocks etc 5 for \$1.00 Solid State Buzzers
small buzzer 450 Hz 86 dB sou
output on 5-12 vdc at 10-30 mA 7
compatible Mini 8 ohm Speaker Approx 2% diam Round type for radios mike etc 3 for \$2.00

Slug Tuned Coils

Small 3/16" Hex Slugs turned coil 3 turns 10 for \$1.00 Panel Mount with Leads 4/\$1.00 CAPACITORS TANTALUM AL UMINUM

Dispect Epo-sy
1.5 uF 25V 3/\$1,00
1.8 uF 25V 3/\$1,00
1000 uF 16V Radial \$.50
1.8 uF 25V 3/\$1.00
150 uF 16V Anal \$.50
12 uF 25V 3/\$1.00

Ceramic IF Filters Mini ceramic filters 7 kHz B.W. 455 kHz \$1.50 ea. DC-DC Converter -5 vdc input prod -9 vdc @ 30ma -9 vdc produces -15 vdc @ 35ma \$1.25

25K 20 Turn Trim Pot \$1.00 1K 20 Turn Trim Pot \$ 50

Trimmer Caps
Sprague - 3-40 pf
Stable Polypropylen
.50 ea. Crystal Microphone Mini RG-174 Coax 10 ft. for \$1.00 Small 1" diameter %" thick crystal mike cartridge \$.75

Coax Connector Chassis mount BNC type \$1.00

Nice quality clips 5 for \$1.00 %" Rubber Grommets 10 for \$1.00 Peris Bag
Asst of chokes disc caps tant resiglors transistors diodes MICA caps etc mA-1003 car clock module price .75 sa.

Leds - your choice, please specify
Mini Red, Jumbo Red, High Intensity Red, Illuminator Red 8/\$1
Mini Yellow, Jumbo Yellow, Jumbo Green 6/\$1 Werectors

Motoroia My 2209 30 PF Nominal cap 20-80 PF - Tunable range
.50 each or 3/\$1.00

Prescaler

Make high resolution audio measurments, great for musical instrument tuning. PL tones, etc. Multiplies audio UP in frequency, selectable x10 or x100, gives .01 HZ resolution with 1 sec. gate time! High sensitivity of 25 my, 1 meg input z and built-in filtering

PS-2 wired

gives great performance. Runs on 9V battery, all CMOS PS-2 kit \$29.95 \$29.95 \$39.95

PRESCALER

Extend the range of your counter to 600 MHz Works with all counters. Less than 150 mv sensitivity. specify -10 or -100

Wired, tested, PS-1B \$59.95 Kit, PS-1B \$44 95

30 Watt 2 mtr PWR AMP

Simple Class C power amp features 8 times power gain. 1 Win for 8 out, 2 W in for 15 out, 4W in for 30 out. Max output of 35 W, incredible value, complete with all parts, less case and T-R relay. PA-1 30 W owr amp kit \$22 95

TR-1, RF sensed T-R relay kit

MRF-238 transistor as used in PA-1 8-10db gain 150 mhz \$11.95

RF actuated relay senses RF (1W) and closes DPDT relay. For RF sensed T-R relay TR-1 Kit \$6.95

Power Supply Kit

Complete triple regulated power supply provides variable 6 to 18 volts at 200 ma and +5 at 1 Amp Excellent load regulation, good filtering and small size Less transformers, requires 6 3 V 14 1 A and 24 VCT Complete kit, PS-3LT \$6.95

OP-AMP Special

BI-FET LF 13741 - Direct pin for pin 741 compatible, but 500,000 MEG input z, super low 50 pa input current, low power drain 50 for only \$9.00 10 for \$2.00

Regulators

\$1,25 \$1,25 \$.50 \$1,15 \$1,00 78MG 79MG 723 309K 7805 Shrink Tubing Nubs
Nice precut poes of shrink size 1" x %" shrink to %" Great for splices 50/\$1.00

\$1.00 \$1.00 \$1.25 \$1.25 \$1.25 7912 7915 Mini TO-92 Heat Sinks Thermalloy Brand To-220 Heat Sinks \$.50 ea.

Opto Isolators - 4N28 type Opto Reflectors - Photo diode + LED

Fight \$1.00 ea. CD\$ Photocells
Resistance varies with light, 250 ohms to 3 for \$1.00

Molex Pins
Molex already precut in length of 7 Perfect
for 14 pin sockets 20 stripe for \$1,00

• • COMMUNICATIONS CENTER CALL TOLL FREE 1-800-228-4



YAESU FT 208R, FT 708R

YAESU FT-ONE

FT 902DM, FT101ZD





KENWOOD TS 830S, TS 530S

TR 2500







MIRAGE B 108 B- 1016, B 3016, D 1010 CALL FOR SPECIAL



DAIWA CN 720B



OUR MOST POPULAR SCANNER JIL SX-100 16 CHANNEL PROGRAMMABLE SCANNER STILL ONLY \$199.95




TR7730

ICOM IC2AT, IC3AT, ICAAT IN STOCK



IC 720A, IC 730





BIG POWER ON TWO METERS. 500 WATTS!! DENTRON CLIPPERTON V

HYGAIN TOWERS, ANTENNAS, ROTORS

Communications Center is proud to offer name brand amateur gear at discount prices backed by knowledgable sales & service personnel. We also stock a wide line of reconditioned used gear. Call today for your cash quote or trade.

YOUR ELECTRONICS CENTER •



1840 "O" Street Lincoln, Nebraska 68508 In Nebraska Cal! (402) 476-7331 -28




SSB • CW • REPEATERS • ATV • OSCAR QUALITY VHF/UHF KITS RECEIVERS • PREAMPS • CONVERTERS A AFFORDABLE PRICES



FM-5 PC Board Kit - ONLY \$159.95 complete with controls, heatsink, etc.

cabinet Kit, complete ctors, complete ctors, cabinet Kit, nobs, 59.95 connevalue, A s, 59.95 connevalue, and speaker, knobs, tree with purchase with purchas



10 watts, 5 Channels, for 6M, 2M, or 220

HIGH QUALITY FM MODULES FOR REPEATERS, LINKS, TELEMETRY, ETC.



- R76 VHF FM RECEIVER for 10M, 6M, 2M, 220, or commercial bands. Fantastic selectivity options. Kits from \$84.95 to \$109.95
- R450 UHF FM RECEIVER for 380-520 MHz bands. Kits in selectivity options from \$94.95
- R110 VHF AM RECEIVER Kit for vhf aircraft band or ham bands. Only \$84.95
- COR KITS With audio mixer and speaker amplifier. Only \$29.95.
- CWID KITS 158 bits, field programmable, clean audio. Only \$59.95.
- A16 RF TIGHT BOX Deep drawn alum. case with tight cover and no seams, 7 x 8 x 2 inches. Only \$18.00.
- SCANNER CONVERTERS Copy 72-76, 135-144, 240-270, 400-420, or 806-894 MHz bands on any scanner. Wired/tested Only \$79.95.
- T51 VHF FM EXCITER for 10M, 6M, 2M, 220 MHz or adjacent bands. 2 Watts continuous. Kits only \$54.95
- T451 UHF FM EXCITER 2 to 3 Watts on 450 ham band or adjacent. Kits only \$64.95.
- VHF & UHF LINEAR AMPLIFIERS. Use on either FM or SSB. Power levels from 10 to 45 Watts to go with exciters & xmtg converters. Kits from \$69.95.



VHF & UHF TRANSMITTING CONVERTERS

For SSB, CW, ATV, FM, etc. Available for 6M, 2M, 220, 440 with many IF input ranges. Converter board kit only at \$79.95 (VHF) or \$99.95 (UHF) or kits complete with PA and cabinet as shown.



VHF & UHF RECEIVING CONVERTERS

20 Models cover every practical rf and if range to listen to SSB, FM, ATV, etc. on 6M, 2M, 220, 440, and 110 aircraft band. Even convert weather down to 2M! Kits from \$39.95 and wired units.



UHF RECEIVER VHF

PREAMPS. Low noise.

VHF Kits from 27 to 300 MHz. UHF Kits from 300 to 650 MHz. Broadband Kits: 20-650 MHz. Prices start at \$14.95 (VHF) and \$18.95 (UHF). All preamps and converters have noise figure 2dB or less.

Call or Write for FREE CATALOG

(Send \$1.00 or 4 IRC's for overseas MAILING)
Order by phone or mail ● Add \$2 S & H per order
(Electronic answering service evenings & weekends)
Use VISA, MASTERCARD, Check, or UPS COD.

hamlronics,

65-RMOUL RD. • HILTON NY 14468 Phone: 716-392-9430

Hamtronics® is a registered trademark

the first name in Counters!

PRICES
CT 90 wired. I year warranty \$129.95
CT 90 Kit. 90 day parts war

ranty
AC 1 AC adapter
BP 1 Nicad pack *AC
Adapter/Charger
OV 1, Micro-power Oven

9 DIGITS 600 MHz

The CT-90 is the most versatile, feature packed counter available for less than \$300.00! Advanced design features include: three selectable gate times, nine digits, gate indicator and a unique display hold function which holds the displayed count after the input signal is removed. Also, a 10 mHz TCXO time base is used which enables easy zero beat calibration checks against WWV. Optionally, an internal nicad battery pack, external time base input and Micropower high stability crystal oven time base are available. The CT-90, performance you can count on!

SPECIFICATIONS:

20 Hz to 600 MHz Range: Less than 10 MV to 150 MHz Sensitivity: Less than 50 MV to 500 MHz Resolution 0.1 Hz (10 MHz range)

1.0 Hz (60 MHz range) 10.0 Hz (600 MHz range) 9 digits 0.4" LED

Display Standard-10.000 mHz, 1.0 ppm 20-40°C. Time base: Optional Micro power oven-0.1 ppm 20-40°C

adapter/charger

8-15 VAC @ 250 ma

7 DIGITS 525 MHz $$99\frac{95}{W}$

SPECIFICATIONS:

20 Hz to 525 MHz Range: Less than 50 MV to 150 MHz Sensitivity

Less than 150 MV to 500 MHz 1.0 Hz (5 MHz range) 10.0 Hz (50 MHz range)

100.0 Hz (500 MHz range) 7 digits 0.4" LED Time base

1.0 ppm TCXO 20 40°C 12 VAC @ 250 ma

The CT-70 breaks the price barrier on lab quality frequency counters. Deluxe features such as, three frequency ranges - each with pre-amplification, dual selectable gate times, and gate activity indication make measurements a snap. The wide frequency range enables you to accurately measure signals from audio thru UHF with 1.0 ppm accuracy - that's .0001%! The CT-70 is the answer to all your measurement needs, in the field, lab or ham shack



PRICES: \$99.95 CT-70 wired, I year warranty CT-70 Kit, 90 day parts war-84.95 ranty AC-1 AC adapter 3.95 BP-1 Nicad pack + AC

12.95



7 DIGITS 500 MHz \$79 25 WIRED

PRICES

Power.

MINI-100 wired 1 year warranty AC-Z Ac adapter for MINI-

BP-Z Nicad pack and AC

3.95 adapter/charger 12.95

Here's a handy, general purpose counter that provides most counter functions at an unbelievable price. The MINI-100 doesn't have the full frequency range or input impedance qualities found in higher price units, but for basic RF signal measurements, it can't be beat' Accurate measurements can be made from 1 MHz all the way up to 500 MHz with excellent sensitivity throughout the range, and the two gate times let you select the resolution desired. Add the nicad pack option and the MINI-100 makes an ideal addition to your tool box for "in-the-field" frequency checks and repairs.

SPECIFICATIONS:

1 MHz to 500 MHz Range Sensitivity Less than 25 MV Resolution 100 Hz (slow gate) 1.0 KHz (fast gate)

7 digits, 0.4" LED 2.0 ppm 20-40°C Display: Time base: 5 VDC @ 200 ma Power.

8 DIGITS 600 MHz \$159 95 W



SPECIFICATIONS:

20 Hz to 600 MHz Sensitivity:

1.0 Hz (60 MHz range) Resolution 10.0 Hz (600 MHz range)

Display: 8 digits 0.4" LED 2.0 ppm 20-40°C 110 VAC or 12 VDC Time base

The CT-50 is a versatile lab bench counter that will measure up to 600 MHz Less than 25 mv to 150 MHz with 8 digit precision. And, one of its best features is the Receive Frequency Less than 150 mv to 600 MHz Adapter, which turns the CT-50 into a digital readout for any receiver. The adapter is easily programmed for any receiver and a simple connection to the receiver's VFO is all that is required for use. Adding the receiver adapter in no way limits the operation of the CT-50, the adapter can be conveniently switched on or off. The CT-50, a counter that can work double duty!



CT-50 wired, I year warranty CT-50 Kit, 90 day parts

warranty RA-1, receiver adapter kit RA-1 wired and pre-program-

med (send copy of receiver

29.95

\$159.95

14.95

DIGITAL MULTIMETER \$99



\$99 95 DM-700 wired, I year warranty DM-700 Kit 90 day parts warranty AC-1, AC adaptor 3.95

BP-3, Nicad pack +AC adapter/charger MP-1. Probe kit

19.95

The DM-700 offers professional quality performance at a hobbyist price Features include: 26 different ranges and 5 functions, all arranged in a convenient, easy to use format. Measurements are displayed on a large 31/2 digit, 1/2 inch LED readout with automatic decimal placement, automatic polarity, overrange indication and overload protection up to 1250 volts on all ranges, making it virtually goof-proof! The DM-700 looks great, a handsome. jet black, rugged ABS case with convenient retractable tilt ball makes it an ideal addition to any shop

SPECIFICATIONS:

DC/AC volts: 100 uV to 1 KV, 5 ranges

current

0.1 uA to 2.0 Amps, 5 ranges 0.1 ohms to 20 Megohms, 6 ranges Resistance

impedance Accuracy

10 Megohms, DC/AC volts 0.1% basic DC volts 4 'C' cells

AUDIO SCALER

For high resolution audio measurements, multiplies UP in frequency.

- Multiplies by 10 or 100
- 0.01 Hz resolution' \$39.95 Wired \$29.95 Kit

ACCESSORIES

\$ 7.95 Telescopic whip antenna - BNC plug. 15.95 High impedance probe, light loading 15.95 Low pass probe, for audio measurements 12.95 Direct probe, general purpose usage Tilt bail, for CT 70, 90, MINI-100 Color burst calibration unit, calibrates counter against color TV signal.

COUNTER PREAMP

For measuring extremely weak signals from 10 to 1,000 MHz. Small size, powered by plug transformer-included.

- Flat 25 db gain
 BNC Connectors
- Great for sniffing RF with pick-up loop \$34.95 Kit \$44.95 Wired

ramsey electronic's, inc. 2575 Baird Rd. Penfield, NY 14526



PHONE ORDERS CALL 716-586-3950

Satisfaction guaranteed examine for 10 days if not pleased return in original form for refund. Add 5° for shipping insurance to a maximum of \$10. Overseas add 15°. COD add \$7. Orders under \$10. add \$1.50. NY revidents add 7. tax

DIGITAL RESEARCH: PARTS "TOP QUALITY PARTS FOR LESS"

M.O.H.O.

(Sensational New Hold Device For Your Phone)

A Digital Research Exclusive. This handy item allows your home phone the **HOLD** option, formerly available only to the businessman. Enjoy the convenience of placing calling party on hold without monthly charges!





Activates using the "*" button on your phone.

\$37.50

Assembled & Tested

· Pleasant "Tone" to remind caller he is on hold.

- Unique 4 minute cutoff if calling party is forgotten.
 - Can be used to provide music for the calling party.
 - FCC Approved.

MOHO is accessible from any phone in your home.

Kit \$29.95 Complete

POWER SUPPLY TRIPLE OUTPUT

25 Volts @ .18A 5 Volts @ .8A 15 Volts @ 1.25A Isolated independent outputs

Positive or negative operation

Constant Voltage Regulation

25 Volt line adjustable with 10 turn pot from 23.5 V to 28 Volts. 120 Volt - 60 Hz input Fused - H=3¾" W=5½" D=4"

\$1495

Precision Hybrid Oscillator Module

Has both 1 MHZ and 2 MHZ TTL — outputs —Hermetically sealed —Ultra high stability over wide temp. range—originally cost over \$40.00 each — we made a super purchase from a major computer manufacturer — 5 Volt operation—fits standard 24 pin socket—Manufactured by Motorola oscillator division.

MC6871A CRYSTAL OSC 10 MH; M MOTOROLA

MC6871A

3/2000

7⁵⁰ w/dat

NEO 2137 by NEC

- Microwave R.F. transistor (N.P.N.)
- Micromold Package #37
- Dual Emitter leads
- FT to 4.5 GHZ
- VCEO 10V-CC 20 MA. HFE 40-200
- Gain 10V-20MA-1GHZ = 14DB Typical
- Very low noise High gain 1.5 DB @500
 MHZ
- Cleared for high reliability space applications

COMPARE 150

2N6058

12 AMP Darlington NPN VCEO - 80 VDC IC - 12 ADC HFE-3500 (Typ.) @ 5.0ADC TO-3 Case

1.35 ea. 3/3.50

UNIVERSAL TIMER KIT

- * Adjustable from 1 sec to 1 hr.
- * Control up to 1 amp
 "Turn Things On Or Off"
 Kit includes all parts
 necessary to build this
 exciting kit Uses: Children's
 T.V. programs Darkroom
 exposures Amateur 10 min
 I.D.er Egg Timer Intermittent Windshield Wiper
 Absolutely endless uses.
 Complete kit including
 power supply, p.c. board
 DPDT relay, and all parts to
 make timer operational

\$895

SOCKETS

Low Profile Solder Tail

8 pin 15/1.00 20 pin 7/1.00 14 pin 10/1.00 24 pin 6/1.00 16 pin 8/1.00 28 pin 6/1.00 18 pin 8/1.00 40 pin 5/1.00

> Buy \$10 Get \$1.00 FREE CHOICE

Variable Inductors

30-40 uh .9 uh - 1.2 uh 11 uh to 20 uh .25 uh - .35 uh .85 uh - .95 uh



EIAJ #1SS98

NEC #4981-7E Microwave - Schottky barrier diode HP-Hot Carrier diodes 5082-2835

99° or 6/500

ORDER YOUR FREE 1982 CATALOG TODAY!

TERMS: Add \$1 postage, we pay balance. Orders under \$15 add 75€ handling. No C.O.D. We accept Visa, MasterCard and American Express cards. Tex. Res. add 5% Tax. Foreign orders (Canada 10%) add 20% P & H.

. VISA . MASTERCARD . AMERICAN EXPRESS

Digital Research: Parts

P.O. Box 401247 • Garland, Texas 75040 (214) 271-2461

SPECIALISTS · CUSHCRAFT · DRAKE · HAM KEY · HUSTLER · HY-GAIN · ICOM · KANTRONICS =



- 150KHz -30 MHz + FM BROADCAST
- PLL SYNTHESIZED WITH SCANNING & MEMORY

SHORT WAVE RECEIVER

- AC ADAPTOR INCLUDED
- 1 YEAR SONY U.S.A. FACTORY LIMITED WARRANTY
- AM/CW/SSB

· BENCHER · BEW BIRD · CALLBOOK

• SURPRISINGLY AFFORDABLE

CALL AND ORDER YOURS TODAY

OUR BEST-SELLING MULT

MORGAIN

AS LOW AS

. One half the length of conventional half-wave dipoles

Multi-band, Multi-frequency.
 Maximum efficiency — no traps, loading coils, or stubs

Maximum enicency — no traps, todaing coins, or study
 Fully assembled and pre-tuned — no measuring, no cutting.
 All weather rated — 1 KW AM, 2.5 KW CW or PEP SSB
 Proven performance — more than 10,000 have been delivered.

use of the full capabilities of today's 5-band xcvrs

One feedline for operation on all bands

Add \$5.00 for shipping (Cont'l U.S.A.) 80-40HD/A 80/40 Mtr bands (69).... 99.00 75/40HD/A 75/40 Mtr bands (66).... 94.50 75-10HD/A 75/40/20/15/10 Mtr (66). . 126.95

80-10HD/A 80/40/20/15/10 Mtr (69). . 132.00

\$59⁹⁵

plus \$3.00 shipping (Cont'l U.S.)

All the world's shortwave broadcast bands are yours with the Eavesdropper All-Band antenna, individually tuned traps make the Eavesdropper work like seven separate antennas, each tuned to a different international broadcast band. Also covers 11, and 60M bands as well. Its 100 foot, 72

Eavesdropper

SHORT WAVE BROADCAST RECEIVING ANTENNA

- AUTOMATIC BANDSWITCHING!
- . COMPLETELY WEATHERPROOF!
- . COMPLETE, NO ASSEMBLY NEEDED!
- 60, 49, 41, 31, 25, 19, 16, 13 & 11M BANDSI

ohm balanced feedline provides an exact match to the antenna on every band Comes completely assembled, and ready to install with 50 ft of 450 lb test nylon rope. Overall length: 42:10". Wire: Bandswitching Automatic Impedance to rovr: 50-75 ohms bala

AMECO ALL-BAND PREAMP! Our Most Popular Preamplifier

MODEL PLF-2

plus \$3.00 shipping

Encourage and a series of the series of the



MFJ - MORGAIN - PANASONIC - RAMSEY -

-TELEX -TEN

- TRAC - TRANSCOM - VAN

GOR

MODEL PLF-2...Improves weak signals as much as image and spurious rejection of most receivers. Direct switching to rec. or preamp. Includes pwr. supp. 117 VAC wired & tested. . . \$52.95

MODEL PLF-2E...240 VAC 50-60 Hz operation.

. \$57.95 MODEL PT-2...For transceiver use. Continuously tunable from 6 to 160 meters. Features dual-gate FET transistor amplifier for improved receiver sensitivity and low noise figure. Requires no transceiver modifications and can handle up to 250W transceiver output, 117 VAC 60 Hz.... \$79.95 MODEL PT-2E...240 VAC 50-60 Hz operation\$84.95

TRANSCOM

PROGRAMMABLE SUB AUDIBLE TONE **ENCODER FOR ICOM HANDHELDS.**



ARRI



Plus \$2.00 shipping and

- ONLY 1.1" X 55" X .2"
- PRESET OUTPUT LEVEL FOR IC2A
- LOW TONE DISTORTION LESS THAN 1% THD
- TONE STABILITY ± .2% Hz FROM -20C TO +70C
- 1 YEAR LIMITED FACTORY WARRANTY
- 5VDC POWERED

ICOM WE'VE SOLD FM GEAR FOR 14 YEARS & IN OUR OPINION ICOM IS...
"SIMPLY THE BEST"

IC2A, IC2AT
OUR MOST
POPULAR HAND
HELD & THE BEST
VALUE AVAILABLE

• COMPACT
• QUALITY CONSTRUCTION
• VERSATILE
• AFFORDABLE
• WIDE RANGE OF ACCES
SORIES AVAILABLE

CALL FOR PRICE & AVAILABILITY







TO ORDER:

CALL OR WRITE. MASTER CARD, VISA, MONEY ORDERS, PERSONAL CHECKS TAKE 3 WEEKS TO CLEAR, ACCEPTED. INTERNATIONAL ORDERS WELCOME, PLEASE REQUEST PRO FORMA INVOICE.

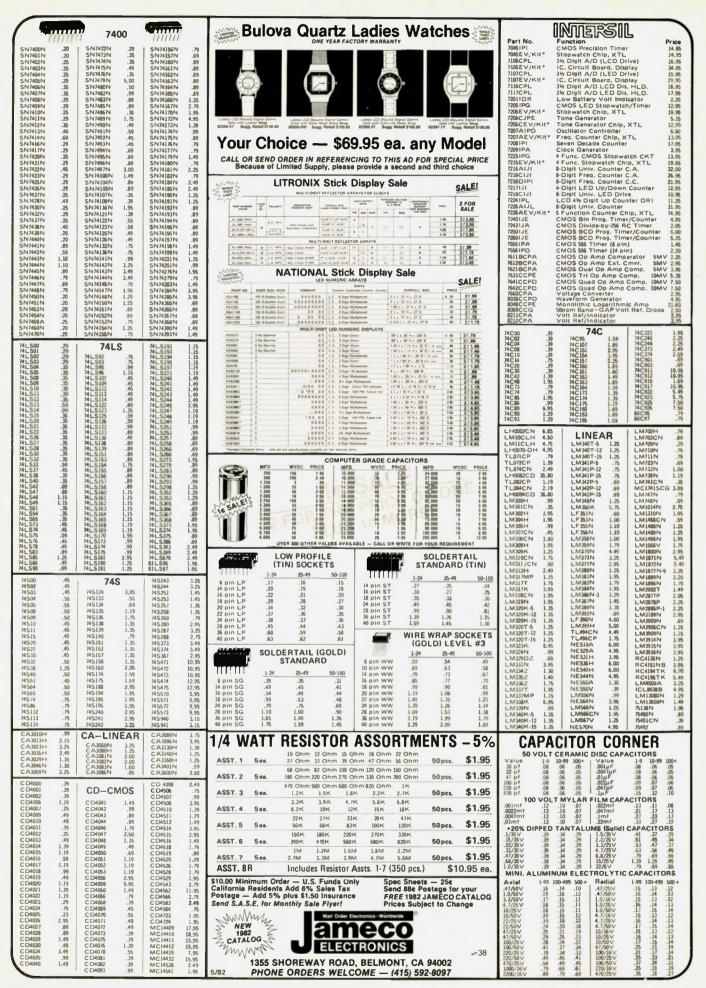
HOURS:

MON, THRU WED, 9:30-6:00, THURS-FRI, 9:30-8:00, SAT, 9:30-3:00

STOP BY AND VISIT WHEN IN THE CHICAGOLAND AREA!!







DEALER DIRECTORY

Phoenix AZ

The Southwest's most progressive communications company stocking Kenwood, Icom, Yaesu, MFJ, B&W, Astron, Larsen, Cushcraft, Hy-Gain, Beareat, and more. Would like to serve youl Power Communications Corp., 1640 West Camelhack Rd., Phoenix AZ 85015. 241-Watt.

Culver City CA

Jun's Electronics, 3919 Sepulveda Blvd., Culver City CA 90230, 390-8003. Trades 463-1886 San Diego. Call us for a low quote.

Fontana CA

Complete lines ICOM, DenTron, Ten-Tec, Mirage, Cubic, Lunar, over 4000 electronic products for hobbyist, technician, experimenter. Also CB radio, landmobile. Fontana Electronics, 8628 Slerra Ave., Fontana CA 92335, 822-7710.

San Diego CA

We buy and sell Surplus Army Navy Elec-tronic, also Terminated Material. What do you want to sell? Write for catalogue. Electronictown, Inc., 440-7th Avenue, PO Box 2048, San Diego CA 92112, 232-9379.

San Jose CA SAN FRANCISCO BAY AREA

Homebrevers' haven: tons of new and used Ham/Computer gear and components. Serving Hams since 1958. We specialize in ICOM, KLM, Mirage, Comptronix. We ship world-wide. Tele-Com Electronics, 15460 Union Avenue, San Jose CA 95124, 377-4479.

Bay area's newest Amateur Radio store. New & used Amateur Badlo sales & service. We feature Kenwood, ICOM, Azden, Yaesu, Ten-Tec, Santee & many more. Shaver Radio, Inc., 1378 So. Bascom Ave., San Jose CA 95128, 998-1103.

Smyrna GA

For your Kenwood, Yaesu. ICOM, Drake and other amateur needs, come to see us. Britt's Two-Way Radio, 2506 N. Atlanta Rd., Smyrna GA 30080, 432-8006.

Preston ID

Ross WB7BYZ, has the Largest Stock of Ama-teur Gear in the Intermountain West and the Best Prices. Call me for all your harn needs. Ross Distributing, 78 So. State, Preston ID 83263, 852-0830.

Terre Haute IN

Your ham headquarters located in the heart of the midwest. Hoosier Electronics, Inc., #9 Meadows Center, P.O. Box 3300, Terre Haute IN 478003, 238-1456.

Littleton MA

The ham store of N.E. you can rely on. Ken-wood, ICOM, Wilson, Yaesu, DenTron, KLM amps. B&W switches & watmeters. Whistler radar detectors, Bearcat, Regency, antennas by Larsen, Wilson, Hustler, CAM. TEL-COM Inc. Communications & Electronics. 675 Great Rd., Rt. 119, Littleton MA 01460, 486-3040.

Ann Arbor MI

e us for products like Ten-Tec, R. L. Drake, See us for products like 1en-1ec, n. b. Lights, Dentron and many more. Open Monday through Saturday, 0830 to 1730. WB8VGR, WB8UXO, WD8OKN and W8RP behind the counter. Purchase Radio Supply, 327 E. Hoover Ave., Ann Arbor MI 48104, 668-8696.

Hudson NH

New England's Distributor and Authorized Service Center for all Major Amateur Lines. Tufts Radio Electronics, Inc., 61 Lowell Road, Hudson NH 03051, 883-5005.

Somerset NJ

New Jersey's only factory-authorized ICOM and YAESU distributor. Large inventory of new and used specials. Most major brands in stock. Complete service and facilities. Radios Unlimited, 1760 Easton Avenue, P.O. Box 347. Somerset NJ 08873; 469-4599.

Syracuse-Central NY

HAM-BONE RADIO SAVES US LOT OF \$\$\$ on all foom, Ten-Tee, Hygain & Kantroniss Gear. Fast, Dependable Service Before & After the Salel Service is Our Main Businessl Need Cash-Ham-Bone will sell your gear for 10% commission. 3206 Erie Blvd. E., Syracuse commission. 320 13214, 446-2266.

Philadelphia PA/ Camden NJ

Waveguide & Coaxial Microwave Components & Equipment. Laboratory Grade Test In-struments, Power Supplies, Buy, Sell & Trade all popular makes—11P, GR, FXR, ESI, Soren-sen, Singer, etc. Lectronic Research Labs, 1423 Ferry Ave., Camden NJ 08104, 541-4200.

Amsterdam NY **UPSTATE NEW YORK**

Kenwood, ICOM, Drake, plus many other lines, Amateur Dealer for over 35 years. Adiron-dack Radio Supply, Inc., 185 West Main Street, Austerdam NY 12010, 842-8350.

Syracuse-Rome-Utica NY

Featuring: Kenwood, Yaseu, ICOM, Drake, Ten-Tec, Swan, DenTron, Alpha, Robot, MFJ. Tempo, Astron, KLM, Hy Gain, Mosley, Larsen, Cusheraft, Hustler, Mini Products. You won't be disappointed with equipment/service. Radio World, Oneida County Airport-Terminal Building, Oriskany NY 13424, 337-0203.

Columbus OH

The biggest and best Ham Store in the midwest The biggest and best Ham store in the midwest featuring quality Kenwood products with working displays. We sell only the best. Authorized Kenwood Service. Universal Amateur Radio Inc., 1280 Aida Dr., Reynoldsburg (Columbus) OH 43068, 866-4267.

Bend OR

Satellite TV. Known brands. Call today for more information and inquire about our dealer program. WESPERCOM, P.O. Box 7226, Bend OR 97708, 389-0996.

Scranton PA

ICOM, Bird, CushCraft, Beckman, Fluke, Larsen, Hustler, Antenna Specialists, Astron, Avanti, Belden, W2AU/W2VS, CDE, AEA, Vibroplex, Ham-Key, CES, Amphenol, Sony, Fanon/Courier, B&W, Ameco, Shure. LaRue Electronics, 1112 Grandview St., Scranton PA 18509, 343-2124.

Dallas TX

Dealer in Used Computer Hardware & Elec-Deater in Used Computer Hardware & Elec-tronic Parts. Special on Daisy Wheel Printers. Xerox Word Processing Equipment, Dual Card Printers and Display Systems. Catalog \$1.00. Rondure Company (The Computer Room) Dept. 73, 2522 Butler St., Dallas, TX 75235.

San Antonio TX

Amateur, Commercial 2-say. Selling Antenna Specialists, Avanti, Azden, Bird, Hy-gain, Stan-dard, Vibroplex, Midland, Henry, CushCraft, Dielectric, Hustler, ICOM, MFJ, Nye, Shure, Cubic, Tempo, Ten-Tec and others. Appliance & Equipment Co., Inc. 2317 Vance Jackson Road, San Antonio TX 78213, 938-3350.

Vienna VA

The Washington metropolitan area's leading supplier of the latest in Amateur Radio and Test Equipment. On your next trip to the Nation's Capital, stop by and see us. Electronic Equipment Bank, Inc., 516 Mill St. N.E., Vienna VA 22180, 938-3350.

DEALERS

Your company name and message can contain up to 25 words for as little as \$150 yearly (prepaid), or \$15 per month (prepaid quarterly). No mention of mail-order business or area code permitted. Directory text and payment must reach us 60 days in advance of publication. For example, advertising for the July '82 issue must be in our hands by May 1st. Mail to 73 Magazine, Peter-borough NH 03458. ATTN: Nancy Ciampa.

PROPAGATION

J. H. Nelson 4 Plymouth Dr. Whiting NJ 08759

EASTERN UNITED STATES TO:

GMT:	00	02	04	06	08	10	12	14	16	18	20	22
ALASKA	14	14	14	7	7	7	7	7	7.A	14	14	14
ARGENTINA	21	21	14A	14	1.4	7A	14	21	21A	21A	21A	214
AUSTRALIA	21	21	14	14	7B	78	148	148	14R	14R	1.4	21
CANAL ZONE	21	14	14	14	14	7	14	14	21	21	21A	214
ENGLAND	14	7	7	7	7	14	14	14	21	21	21	14
HAWAII	21	21	14	7	7	7	1.4	14	13	14	21	21
INDIA	14	14	78	7B	7B	7B	14	13	13	1.4	1.1	1.5
JAPAN	21	14	14	7B	7B	7	7.	7	7	14	14	14
MEXICO	21	14	14	14	7	7	14	1.3	14	21	21A	
PHILIPPINES	14	14	14	76	7B	7B	7B	7B	14	13	14	LJA
PUERTO RICO	21	14	14	14	7A	7A	14	14	21	21A		
SOUTH AFRICA	14	14	7B	14	14	14	21	21	21A			14
U. S. S. R.	14	7	7	7	7	7A	14	14	21	14	14	14
WEST COAST	21	14	14	7	- 7	7	7A	14	14	14A	21	-21
CENTR	AL		UN	IIT	EC)	ST	A٦	ſΕ	S	TC) :
ALASKA	14	14	14	7A	7	7	7	7	7A	14	14	13
ARGENTINA	21	21	14A	14	14	7A	7	14A	21A	21A	21A	21A
	0.1	0.0			4 4 1	4.0		4 4 10				

U E	, ,,,	-					9		5	_		•
ALASKA	14	14	14	7A	7	7	7	7	7A	14	14	1
ARGENTINA	21	21	T4A	14	14	7A	7	14A	21A	21A	21A	214
AUSTRALIA	21	21	14	14	14B	78	14B	148	148	148	14A	21
CANAL ZONE	21	14	14	14	14	7	14	21	21	21A	21A	214
ENGLAND	14	7	7	7	7	7	14	14	14	14	14A	1-
HAWAII	21	21	14	14	7.A	7A	14	14	14	14	21	2
INDIA	14	14	148	78	78	78	7B	14	14	14	14	1.
JAPAN	21	1.4	14	14B	7B	7	7	7	7	14	14	1.
MEXICO	21	14	14	14	7	7	14	14	14	21	21A	21/
PHILIPPINES	14	14	14	148	78	7B	7B	78	14	14	14	14
PUERTO RICO	21	14	14	14	7A	7A	14	14	21	21A	21A	211
SOUTH AFRICA	14	14	78	78	78	7B	14	14	21	21	21	1.
U. S. S. R.	14	7	7	7	7	7	148	14	14	14	14	. 1.

WESTE	RI	V	U	TIV	Έľ		ST	A.	ſΕ	S	TC) :
ALASKA	14	14	14	7A	7	7	7	7	7A	14	14	14
ARGENTINA	21	21	14A	14	14	7A	7	14	21	21	21A	214
AUSTRALIA	21A	21A		14	14	14	14	14	146	148	21	2
CANAL ZONE	21	14A	14	14	14	7	14	14	14	21	21A	214
ENGLANO	14	7	7	7	7	7	7B	148	14	14	14	1.
HAWAII	21A	21A	21	14A	14	14	14	14	14	21	21	214
INDIA	14	14	14	14	7B	7B	7B	148	14	14	14	1.
JAPAN	21	21	14	14	148	-7	7	7	7	14	14	144
MEXICO	21	21	14	14	7	7	7A	14	14	21	21A	21/
PHILIPPINES	21	14	14	14	148	78	7B	78	1.4	14	1 4A	21
PUERTO RICO	21	14A	14	14	7A	7A	14	14	14	21	21A	21/
SOUTH AFRICA	14	14	78	7B	78	7B	148	14	14	14	21	14
U. S. S. R.	14	7	7	7	7	7	7	148	14	14	14	1.
EAST COAST	21	14	14	- 7	7	7	7A	14	1.5	7.14	21	21

First letter = day waves Second = night waves A = Next higher frequency may also be useful B = Difficult circuit this period F = Fair G = Good P = Poor * = Chance of solar flares; # = of aurora

SUN	MON	TUE	MAY	THU	FRI	SAT
					, , , ,	1 G/G
2 _{G/G}	3 _{G/G}	4 G/F	5 G/F	6 G/F	7 _{G/G}	8 _{G/G}
9 _{G/F}	10 _{G/F}	11 G/G	12 G/G	13 _{G/G}	14 G/G	15 _{G/G}
16 G/F*	17 _{F/F*}	18 F/F*	19 _{F/F}	20 _{F/F}	21 _{G/F}	22 _{G/G}
	24 F/P 31 G/G	25 _{F/P}	26 G/G	27 G/G	28 _{G/G}	29 G/F

-230R: QUITE A SIGHT! (AND EASY TO SEE, TOO!!)

Sporting an all-new Liquid Crystal Display, the FT-230R is Yaesu's high-performance answer to your call for a very affordable 2 meter mobile rig with an easy-to-read frequency display! The FT-230R combines microprocessor convenience, a sensitive receiver, a powerful yet clean transmitter strip, and the new dimension of LCD frequency readout. See your Authorized Yaesu Dealer today — and go home with your new FT-230R!



- Ten memory slots for storage and recall of favorite channels.
- Selectable synthesizer steps (5 kHz or 10 kHz) in dial or scanning mode.
- Priority channel for checking a favorite frequency for activity while monitoring another.
- Unique VFO/Memory Split mode for covering unusual repeater splits.
- Up/Down band scan plus memory scan for busy or clear channel. Scanning microphone included in purchase price.
- Full 25 watts of RF power output from extremely compact package.
- Built-in automatic or manual tone burst.
- Optional synthesized CTCSS Encode and Encode/Decode boards available.
- Lithium memory backup battery with estimated lifetime of five years.
- Optional YM-49 Speaker/Microphone and YM-50 DTMF Encoding Microphone provide maximum operating versatility.

FT-208R FM Handheld 2 Meters



FT-708R FM Handheld And don't forget! Yaesu has a complete line









Price and Specifications Subject To Change Without Notice or Obligation

YAESU ELECTRONICS CORP. 6851 Walthall Way, Paramount, CA 90723 • (213) 633-4007 Eastern Service Ctr., 9812 Princeton-Glendale Rd., Cincinnati, OH 45246 • (513) 874-3100

"DX-traordinary."



Superior dynamic range, auto. antenna tuner, QSK, dual NB, 2 VFO's, general coverage receiver.

The TS-930S is a superlative, high performance, all-solid state, HF transceiver keyed to the exacting requirements of the DX and contest operator. It covers all Amateur bands from 160 through 10 meters, and incorporates a 150 kHz to 30 MHz general coverage receiver having an excellent dynamic range.

Among its other important features are, SSB slope tuning, CW VBT, IF notch filter, CW pitch control, dual digital VFO's, CW full break-in, automatic antenna tuner, and a higher voltage operated solid state final amplifier. It is available with or without the AT-930 automatic antenna tuner built-in.

 160-10 Meters, with 150 kHz - 30 MHz general coverage receiver.

Covers all Amateur frequencies from 160-10 meters, including new WARC, 30, 17, and 12 meter bands, on SSB, CW, FSK, and AM. Features 150 kHz - 30 MHz general coverage receiver. Separate Amateur band access keys allow speedy band selection. UP/DOWN bandswitch changes in 1-MHz steps. A new, innovative, quadruple conversion, digital PLL synthesized circuit provides superior frequency accuracy and stability, plus greatly enhanced selectivity.

• Excellent receiver dynamic range. Receiver two-tone dynamic range, 100 dB typical (20 meters, 500 Hz CW bandwidth, at sensitivity of 0.25 µv, S/N 10 dB) provides the ultimate in rejection of IM distortion.

All solid state, 28 volt operated final amplifier.

The final amplifier operates on 28 VDC for lowest IM distortion. Power input rated at 250 W on SSB, CW, and FSK, and at 80 W on AM. Final amplifler protection circuit with cooling fan, SWR/Power meter built-in.

Automatic antenna tuner, built-in. Available with AT-930 antenna tuner builtin, or as an option. Covers Amateur bands 80-10 meters, including the new WARC bands. Tuning range automatically

pre-selected with band selection to minimize tuning time. "AUTO-THRU" switch on front panel.

CW full break-in.

CW full break-in circuit uses CMOS logic IC . plus reed relay for maximum flexibility, coupled with smooth, quiet operation. Switchable to semi-break-in.

Dual digital VFO's.

10-Hz step dual digital VFO's include band information. Each VFO tunes continuously from band to band. A large, heavy, flywheel type knob is used for improved tuning ease. Other features:
T.F. Set switch allows fast transmit

SSB monitor. frequency setting for split-frequency opera-tions. A=B switch for equalizing one VFO frequency to the other. VFO "Lock" switch provided. RIT control for ±9.9 kHz receive frequency shift.

Eight memory channels.

Stores both frequency and band informa-tion. VFO-MEMO switch allows use of each memory as an independent VFO, (the original memory frequency can be recalled at will), or as a fixed frequency. Internal Battery memory back-up, estimated 1 year life. (Batterles not Kenwood supplied).

Dual mode noise blanker ("pulse" or "woodpecker").

NB-1, with threshold control, for pulse-type noise. NB-2 for longer duration woodpecker" type noise.

SSB IF slope tuning.

Allows independent adjustment of the low and/or high frequency slopes of the IF passband, for best interference rejection.

CW VBT and pitch controls.

CW VBT (Variable Bandwidth Tuning) control tunes out interfering signals. CW pitch controls shifts IF passband and simultaneously changes the pitch of the beat frequency. A "Narrow/Wide" filter selector switch is provided.

IF notch filter.

100-kHz IF notch circuit gives deep. sharp, notch, better than -40 dB.

Audio filter built-in.

Tuneable, peak-type audio filter for CW

AC power supply built-in. 120, 220, or 240 VAC, switch selected (operates on AC only)

Fluorescent tube digital display.

Fluorescent tube digital display has analog type sub-scale with 20-kHz steps. Separate digit display indicates RIT frequency shift.

RF speech processor.

RF clipper type processor provides higher average "talk-power," plus improved intelligibility. Separate "IN" and "OUT" front panel level controls.

One year warranty.

The TS-930S carries a one year limited warranty on parts and labor.

SSB monitor circuit, 3 step RF attenuator, VOX, and 100-kHz marker.

Optional accessories:

AT-930 automatic antenna tuner.

- SP-930 external speaker with selectable audio filters
- YG-455C-1 (500 Hz) or YG-455CN-1 (250 Hz) plug-in CW filters for 455-kHz IF.
 YK-88C-1 (500 Hz) CW plug-in filter for
- 8.83-MHz IF
- YK-88A-1 (6 kHz) AM plug-in filter for 8.83-MHz IF
- MC-60 (S-8) deluxe desk microphone with UP/DOWN switch.
- . TL-922A linear amplifier.
- SM-220 station monitor.
- HC-10 digital world clock.
- HS-6. HS-5, HS-4 headphones.

More information on the TS-930S is available from all authorized dealers of Trio-Kenwood Communications 1111 West Walnut Street. Compton, California 90220





Specifications and prices are subject to change without notice or obligation.