July 1982 \$2.95 Issue #262



Salute to CW!

8 Articles

Positive lons: Invisible Menace?

Page 52

Field Day Afloat
Page 12



ICOM Presents the Minicom IC-25A

Imagine..25watts/5 memories/2 scanner systems in a 2"H x 5½"W x 7"D 2 meter transceiver!

A very small package with a 25 watt punch, the IC-25A is a full featured FM transceiver for the space conscientious operator. Nearly the same size as an automotive AM radio, the IC-25A will fit in places usually considered impossible for a one piece 2 meter transceiver. The IC-25A is no lightweight when it comes to features:

• 5 memories. Store your favorite frequencies.

• Priority channel. Monitor your most important frequency.

• 25 watts high/1 watt battery saving low power.

• Touchtone™ mic standard..no extra cost...to work your favorite autopatch repeater.

• Full band scan/programmable scan (set your own limits)/memory scan...all with automatic resume after preset delay or carrier drop.

• 2 VFO's with data transfer standard.

• 2 tuning rates 5KHz (A VFO) or 15 KHz (B VFO).

• Nor/Rev switch for instant monitoring of repeater inputs.

• Memory back up power supply option holds memory when attached.



2112-116th Avenue NE, Bellevue, WA 98004 3331 Towerwood Drive, Suite 307, Dallas, TX 75234



5-STORE BUYING POWER in action!

YAESU HAND HELD's



FT-208R

FT-708R

FTD ALPHA



ALL ALPHA AMPLIFIERS ARE IN STOCK FOR FAST DELIVERY

CALL FOR SPECIAL PRICES

MIRAGE B-1016 2 METER AMPLIFIER



160W OUTPUT. SSB. FM. CW.

Freq. range:144-148MHz • RF out:160W nom. (10W in) ● RF power in. 5-15W • DC operating pwr: 13.8VDC @ 20-25A • Intermittent duty cycle . Built-in receiver pre-amp. Automatic internal or external relay keying.

REGULAR \$279.95

\$249.95

KLM/TRI-EX

KLM KT-34A 4 element tri-bander

Regular \$389.95

\$309

KLM KT-34XA 6 element tri-bander

Regular \$569.95

\$469

KLM 7.2-1 40M rotatable dipole. Regular \$199.95 Special \$159.00

KLM 7.2-2 40M, 2 element beam. Regular \$349.95 Special \$299:00

KLM 7.2-3 40M, 3 element beam. Regular \$529.95 Special \$449.00

KLM 7.0-7.3 4A 40M, 4 element beam. Regular \$749.95 Special \$629.00

144-148-13LB, 2M, 13 el.long boom. Regular \$89.95 Special \$77.95

432-16LB 432MHz. 16 el. long boom. Regular \$74.95 Special \$60.70

144-150-16C, 2M, 16 el. Cir pol. Regular \$116.95 Special \$93.55

420-450-18C 435 MHz 18 el. Cir pol. Regular \$69.95 Special \$58.70

TRI-EX W51, 51 foot tower. Regular \$999.95 Special \$829.95

COMBO DEALS

W51 TOWER w/ KT-34A \$1099 W51 TOWER w/ KT-34XA

\$1239

PRICES ARE FOB CALIFORNIA

ON ANTENNAS & TOWERS except for certain combinations. Please inquire

KENWOOD **BIG FIVE**

Cash in on our 5-store buying power. Most items in stock for fast delivery.

CALL NOW!



TS-930S



TS-130S





TS-830S

ALL LISTED ANTENNAS/TOWERS IN STOCK...no wait.

WE'LL MATCH OR BEAT ANY LEGITIMATE KLM/TRI-EX PRICE!

SERVING HAMS BETTER.

North...south...east...west.

Bob Ferrero, W6RJ/K6AHV Jim Rafferty,-N6RJ other well known hams give you courteous,

PHONE 800 854-6046

9:30AM to 5:30PM PACIFIC TIME. OVER-THE-COUNTER, 10AM to 5:30PM. MONDAY THROUGH SATURDAY

CALIFORNIA CUSTOMERS PLEASE PHONE OR VISIT LISTED STORES.

FREE SHIPMENT (U.P.S. Brown)

ANAHEIM, CA 92801 2620 W. La Palma.

999 Howard Ave., (4:5) 342-5757 5 miles south on 101 from S.F. Airport.

BURLINGAME. CA 94010

(714) 761-3033 (213) 860-2040 Between Disneyland & Knott's Berry Farm

SAN DIEGO, CA 92123

5375 Kearny Villa Road (714) 560-4900 Hwy 163 & Clairemont Mesa Blvd.

· DENTRON · DRAKE · DX ENGINEERING · EIMAC · HUSTLER - HY-GAIN - ICOM - J.W.MILLER - KENWOOD - KLM - LARSEN - LUNAR - METZ - MFJ - MICRO - LOG - MINI - PRODUCTS **VAN NUYS, CA 91401**

6265 Sepulveda Blvd., (213) 988-2212 San Diego Fwy at Victory Blvd.

MIRAGE - NYE - PALOMAR - ROBOT - ROHN - SHURE - SWAN • TELEX • TELREX • TEMPO • TEN-TEC • TRISTAO • YAESU and many more!

AEA-ALLIANCE-ALPHA-AMECO-AMPHENOL-ARRI-ASTRON
-AVANTI-BENCHER-BERK-TEK-BIRD-B&W-CALLBOOK-CDE
-COLLINS-CUBIC-CURTIS - CUSHCRAFT - DAIWA - DATONG

OAKLAND, CA 94609

2811 Telegraph Ave., (415) 451-5757

Hwy 24 Downtown, Left 27th off-ramp.

Prices, specifications, descriptions subject to change without notice. Calif. residents please add sales tax

INFO

Manuscripts

Contributions in the form of manuscripts with drawings and/or photographs are welcome and will be considered for possible publication. We can assume no responsibility for loss or damage to any material. Please enclose a stamped, self-addressed envelope with each submission. Payment for the use of any unsolicited material will be made upon acceptance. All contributions should be directed to the 73 editorial offices "How to Write for 73" guidelines are available upon request.

Editorial Offices:

Pine Street Peterborough NH 03458 Phone: 603-924-9471

Advertising Offices:

Elm Street Peterborough NH 03458 Phone: 603-924-7138

Circulation Offices:

Elm Street Peterborough NH 03458 Phone: 603-924-9471

Subscription Rates

In the United States and Possessions: One Year (12 issues) \$25.00 wo Years (24 issues) \$38.00 Three Years (36 Issues) \$53.00

Elsewhere:

Canada-\$27.97/1 year only, U.S. funds. Foreign surface mail-\$44.97/1 year only, U.S. funds drawn on U.S. bank. Foreign air mail-please inquire

To subscribe. renew or change an address:

Write to 73 Magazine, Subscription Department, PO Box 931, Farming-dale NY 11737. For renewals and changes of address, include the address label from your most recent issue of 73. For gift subscriptions, Include your name and address as well as those of glft recipients. Postmaster: Send form #3579 to 73 Megazine, Subscription Services, P.O. Box 931, Farm ingdale, NY 11737

Subscription problem or question:

Write to 73 Magazine, Subscription Department, PO Box 931, Farmingdale NY 11737. Please include an address

73 Magazine (ISSN 0098-9010) Is published monthly by 73, Inc., a subsidiary of Wayne Green, Inc., 80 Pine Street, Peterborough NH 03458. Second class postage paid at Peterborough NH 03458 and at additional mailing offices. Entire contents copyright 1982, Wayne Green, Inc. All rights reserved. No part of this publication may be reprinted or otherwise reproduced without written permission from the publisher. Microfilm Edition-University Microfilm, Ann Arbor MI 48106.

When it comes to **AMATEUR** RADIO OSL's ...



ONLY BOOK!

US or Foreign Listings

Here they are! The latest editions. Worldfamous Radio Amateur Callbooks, the most respected and complete listing of radio amateurs. Lists calls, license classes, address information. Loaded with special features such as call changes, prefixes of the world, standard time charts, worldwide QSL bureaus, and more. The U.S. Edition features over 400,000 listings, with over 70,000 changes from last The Foreign Edition has over 370,000 listings, over 60,000 changes. Place your order for the new 1982 Radio Amateur Callbooks, available now.

		ach	Shipping	Total
US Calibook	\$18	.95	\$3.05	\$22.00
Callbook	\$17	.95	\$3.05	\$21.00
Order both	books at	the	same	time for

\$39.95 including shipping.

Order from your dealer or directly from the publisher. All direct orders add shipping charge. Foreign residents add \$4.55 for shipping. Illinois residents add 5% sales tax.



SPECIAL LIMITED OFFER! **Amateur Radio Emblem Patch** only \$2.50 postpaid

Pegasus on blue field, red lettering. 3" wide x 3" high. Great on Jackets and caps.

ORDER TODAY!

RADIO AMATEUR II BOOK INC.



925 Sherwood Drive Lake Bluff, IL 60044, USA

R-X Noise Bridge



- Learn the truth about vour antenna.
- Find its resonant frequency.
- Adjust it to your operating frequency quickly and easily.

If there is one place in your station where you cannot risk uncertain results it is in your antenna.

The Palomar Engineers R-X Noise Bridge tells you if your antenna is resonant or not and, if it is not, whether it is too long or too short. All this in one measurement reading. And it works just as well with ham-band-only receivers as with general coverage equipment because it gives perfect null readings even when the antenna is not resonant. It gives resistance and reactance readings on dipoles, inverted Vees, quads, beams, multiband trap dipoles and verticals. No station is complete without this up-to-date instrument.

Why work in the dark? Your SWR meter or your resistance noise bridge tells only half the story. Get the instrument that really works, the Palomar Engineers R-X Noise Bridge. Use it to check your antennas from 1 to 100 MHz. And use it in your shack to adjust resonant frequencies of both series and parallel tuned circuits. Works better than a dip meter and costs a lot less. Send for our free brochure,





The price is \$59.95 in the U.S. and Canada. Add \$3.00 Shipping/Handling. California residents add sales tax

Fully guaranteed by the originator of the R-X Noise Bridge.

ORDER YOURS NOW!

Palomar **Engineers**

Box 455, Escondido, CA. 92025 Phone: [714] 747-3343


Log of the Colorado Queen	
—wet, wild Field Day fun K3PUR	12
CB to CW?	
-converting the Hy-Gain board	
W1BG	18



Electric Health via Negative Ions -combatting an invisible menace WOOGX	52
The Very, Very Best CW Filter? —costs under ten bucks WB4TYL, AG5G	56
The True-Blue Keyer —its speed readout doesn't lie W3BYM	60







Hands Across the Water		Touch-Type CW
-CW lives on historic Cape Cod KA1D	38	—with your TRS-80
		CW — The Air Fo
A Three-Piece CPObattery not includedWB5WAF	46	
		TVRO: Georgia S
Coherent CW for VHF -will it work?W3QVC, VE3DPB	48	another man

8TT 64
zler 72
BRK 96

Never Say Die-6, Social Events-72, RTTY Loop-88, Ham Help-92, 116, New Products-104, Reader Service - 114, Corrections - 121, Fun! - 122, Contests - 124, DX - 126, Awards - 127, Letters - 130, Review – 133, Satellites – 137, Dealer Directory – 162, Propagation – 162

Cover: Photo by F. Dale Williams K3PUR, Littleton CO.

W2NSD/1 NEVER SAY DIE

editorial by Wayne Green



DAYTON '82

It isn't just the flea market with over 500 small entrepreneurs selling out of their trucks. campers, and cars. It isn't the nearly 200 exhibitors inside the rambling Wampler's arena. It isn't the 25,000 or so hams and their families which descend upon Dayton in April every year. Pandemonium.

Whenever I hear about some hamfest or a computer show pulling 20,000, I think of what it takes to handle the crowds at Dayton and how many people this really is all in one area. The fields are packed with cars for a half mile or so around the arena area. The cavernous arena buildings are packed with people. No matter how many there are inside, it seems as if the flea market area outside is still so busy that it is difficult to get around.

Dayton attracts average hams from several nearby states. But more than that, most of the real "movers" of the hobby...the hams who are doing the building, the inventing, the pioneering...come from everywhere in the country. These are the hams who make amateur radio the incredible hobby that it

Other hamfests may have technical sessions, but these are attended by merely interested amateurs. At Dayton, the attendance of these tech sessions is made up of the hams who are doing things. Here, one gets to say hello to the top DXers, the DXpeditioners, the slow-scan three-dimensional color experimenters, the packet switching fanatics, and the spread-spectrum aficionados.

While several of the other larger hamfests have gone to rather great lengths to bring in computer-oriented exhibitors. Dayton has maintained a straight ham approach which has kept this field of ham activity at a relatively low profile. Yet this year, when we counted the exhibits, we found that about 15% of them were computer-oriented. This is low, of course, compared to the computer interest in the ham world. Our most recent survey of the 73 readership showed that the ownership of microcomputers is up to 39%

now. In another year perhaps 50% of the readers will have microcomputers.

I tried to give a talk during the hamfest, but the meeting "room" was so terrible that I gave up. The temperature was well into the sleep zone and the noise was such that someone three feet away had trouble hearing what was going on. The area was just one part of a huge building, with deafening noise coming from all sides. I don't think I'll try that again. I'll bet it was 90° or more in the room, with only enough seats for about 70% of those who came to hear me.

My talks are generally rather low key, with some time required for the humor to come through. I do speak about serious things, but I don't take many of them seriously. And I don't do well when I have to communicate by yelling at people.

I'll no doubt continue to go to Dayton, but only to say hello, find out what's new, and get together with my friends in the industry.

HARRY, WHERE ARE YOU?

Missing for the first time in vears at Dayton was the flushed cherubic face of Harry Dannals. I, for one, am sorry to see good old Harry go. And I have to admit that I was darned upset when I learned that the ARRL board just plain outright dumped him. Now what would it have cost them to be nice about it and give him a President Emeritus posi-

Dick Baldwin, also not visible at Dayton, seems to have fallen in the same black hole now occupied by Harry, but at least with a face-saving title to make it look better. That's what they did with John Huntoon when the

power politics at HQ dumped him a few years ago. Anyone remember John?

You know, one of the surprises I got when I went around to visit some wealthy hams back in 1960 had to do with Dick Baldwin. I'd been fired by CQ as editor and had this crazy idea of starting my own ham magazine. I was hoping to find a ham with enough money to get a new magazine started. One chap I visited said he thought the idea was a good one, but that it was too dependent upon just one person: me. He was right about that, of course. He also mentioned that Dick had been around with a similar proposition a few days before.

I dropped Dick a note asking if he might be interested in a joint venture. He wrote back saying no. Well, I went ahead without any financing and Dick never did. Oh, it was nip and tuck for several years, particularly when the ham business fell to pieces after the 1963 ARRL proposal for changing the licensing structure back to the 1930s form. That's when we lost 85% of the sales of ham gear in just one year and all of the major manufacturers were forced out of the industry.

The ten years after that of no growth were hard ones for me and 73. It wasn't until I managed to sell the idea of FM and repeaters that the industry (and 73) turned around.

Harry, who had retired from his job at Sperry in order to be available for the General Manager's position, may have to unretire. I wonder what went wrong for him? I'm told by the ARRL insiders that he performed the most exhaustive campaign for the job in history...at League expense. Perhaps it was his bitter opposition to having a woman on the board. Well, no matter

... Harry is well out of the rat race and the demands of the ARRL presidency. I was worried that the even greater pressures of being General Manager might be too much for him. Perhaps he can relax now and add at least twenty years to his life. This may be the best thing that has happened to Harry in years...instead of the disaster which it first appears.

INSTANT LICENSES

At long last a solution to the code exam has been effected. Now it is no longer necessary

VOLUNTEERS NEEDED

How would you like to be on the "inside" of a major amateur radio contest? Here's your chance!

We're looking for volunteers to become members of the 73 Magazine Contest Committee. Anyone with an interest in contesting and a willingness to work hard is welcome. Committee members will help with the following:

- 1. Contest rules and ethics.
- 2. Forms and correspondence.
- Log checking and scoring.
- 4. Filling out and mailing awards.

Heading up the Contest Committee is Bill KE7C. Please drop Bill a note (with SASE) and let him know where you can help. Write to Bill Gosney KE7C, 73 Contest Committee, 2665 North Busby Road, Oak Harbor WA 98277.

We want you on the 73 Contest Team!



40 W, 15 memories/offset recall, scan, priority, DTMF

TR-7850

Kenwood's remarkable TR-7850 2-meter FM mobile transceiver provides all the features you could desire, including a powerful 40 watts RF output. Frequency selection is easier than ever, and the rig incorporates new memory developments for repeater shift, priority, and scan, and includes a built-in autopatch touch-pad (DTMF) encoder. A 25-watt output version, the TR-7800, is also available.

TR-7850 FEATURES:

- Powerful 40 watts power output Selectable high or low power operation. High 40-watt output provides reliable signal for wide area coverage.
- 15 multifunction memory channels, easily selectable with a rotary control M1-M13...memorize frequency and offset (±600 kHz or simplex). M14...memorize transmit and receive frequencies independently for nonstandard offset. M0...priority channel, with simplex, ±600 kHz, or nonstandard offset operation.
- Internal battery backup for all memories All memory channels (including transmit offset) are retained when four AA NiCd batteries (not Kenwood supplied) are installed in battery holder inside TR-7850. Batteries are automatically charged while transceiver is connected to 12-VDC source.
- Extended frequency coverage 143,900-148,995 MHz, in switchable 5-kHz or 10-kHz steps.

• Priority alert

MO memory is priority channel. "Beep" alerts operator when signal appears on priority channel. Operation can be switched immediately to priority channel with the push of a switch.

Built-in autopatch touch-pad (DTMF) encoder

Front-panel touch pad generates all 12 telephone-compatible dual tones in transmit mode, plus four additional DTMF signaling tones (with simultaneous push of REV switch).

• Front-panel keyboard

For frequency selection, transmit offset selection, memory programming, scan control, and selection of autopatch encoder tones.

• Autoscan

Entire band (5-kHz or 10-kHz steps) and memories. Automatically locks on busy channel; scan resumes automatically after several seconds, unless CLEAR or mic PTT button is pressed to cancel scan.

· Up/down manual scan

Entire band (5-kHz or 10-kHz steps) and memories, with UP/DOWN microphone (standard).

· Repeater reverse switch

Handy for checking signals on the input of a repeater or for determining if a repeater is "upside down."

· Separate digital readouts

To display frequency (both receive and transmit) and memory channel.

· LED bar meter

For monitoring received signal level and RF output.

LED indicators

To show: +600 kHz, simplex, or -600 kHz transmitter offset: BUSY channel; ON AIR.

• TONE switch

To actuate subaudible tone module (not Kenwood-supplied).

• Compact size

Depth is reduced substantially.

Mobile mounting bracket
With quick-release levers.

More information on the TR-7850 is available from all authorized dealers of Trio-Kenwood Communications 1111 West Walnut Street, Compton. California 90220.



Matching accessory for fixed-station operation:

- KPS-12 fixed-station power supply for TR-7850
- Other accessories not shown:
- KPS-7 fixed-station power supply for TR-7800
- · SP-40 compact mobile speaker



PUBLISHER/EDITOR Wayne Green W2NSD/1 **EXECUTIVE VICE PRESIDENT** Sherry Smythe

ASSISTANT PUBLISHER/EDITOR Jeff DeTray WB8BTH

> MANAGING EDITOR John Burnett

ASST. MANAGING EDITOR Susan Philbrick

EDITORIAL ASSISTANTS

Nancy Noyd Richard Phenix Steve Jewett

TECHNICAL EDITOR Tim Daniel N8RK

ASSISTANT TO THE PRESIDENT Matthew Smith KA1IEI

ASSOCIATES Robert Baker WB2GFE John Edwards KI2U Bill Gosney KE7C Sanger Green Chod Harris VP2ML Dr. Marc Leavey WA3AJR J. H. Nelson Bill Pasternak WA6ITF Peter Stark K2OAW

PRODUCTION MANAGER/ PUBLICATIONS Nancy Salmon ASST. PRODUCTION MANAGER/PUBLICATIONS Michael Murphy

ADVERTISING GRAPHICS MANAGERS

Steve Baldwin Bruce Hedin Jane Preston

PRODUCTION Frances Benton Betty Butler Fiona Davies Linda Drew Sandra Dukette Denzel Dyer Dianne Ritson Theresa Ostebo Scott Philbrick Mary Seaver Deborah Stone Judi Wimberly

David Wozmak PHOTOGRAPHY

Bryan Hastings John R. Schweigert Robert M. Villeneuve Thomas Villeneuve

TYPESETTING Sara Bedell Melody Bedell Marie Barker Debbie Davidson Michele Desrochers Jennifer Fay nne Rocchio Ellen Schwartz Karen Stewart Lisa Steiner

GENERAL MANAGER Debra Boudrieau CONTROLLER Roger Murphy

EXECUTIVE ASSISTANT Leatrice O'Neil

ACCOUNTING MANAGER

CIRCULATION MANAGER Patricia Ferrante

CIRCULATION 603-924-9471 Pauline Johnstone

BULK SALES MANAGER Ginnie Boudrleau

ADVERTISING Jim Gray W1XU, Mgr. Nancy Clampa, Asst. Mgr. Ross Kenyon KA1GAV Cornelia Taylor

for anyone to bother to learn even one single character of the Morse code to get a ham license. The solution to the code problem is so simple I'm amazed that no one ever thought of it before. Once you get the concept, you see that we no longer have to argue about the code.

At Dayton someone was selling a cassette with the FCC code test on it. With today's miniature cassette recorders it is a snap to have one in your pocket and record the tests as they are being given. Well, someone did this and was selling the tapes at Dayton. Once you have that all you have to do is get someone to translate it for you, memorize the short text, and present yourself for the test.

The FCC is so underpowered these days that they really don't have the personnel to devise a lot of different tests. I'll bet that at best they have maybe two for Morse code, if that many. There are no indications that the Commission is going to get more money from Congress, so it is unlikely that there will be much doing in the way of changes.

So, by the time you put the Bash books together with a cassette of the code test, you have a ham license that anyone who can read and write can get. No more is there a need for that tedious learning of the code. No more struggling with theory or the rules. Bash gives you the answers to the written exam and the code cassette solves that

Who will be the first Extra to get licensed with no ham knowledge whatever? Or perhaps I should ask, who was the first?

As a humorous side note: the FCC recently was handed a code test exam which was 100% perfect. Well, perhaps almost perfect. You see the answers were perfect for the other test...not the one given.

WE NEED KIDS

With all due respect to Bash and his one-day blitz cram courses, at \$175 for one day it is unlikely that we are going to get many kids into the hobby via this mercenary system.

Now, I have the greatest admiration for Bash and his bid to outdo Don Miller in making money out of amateur radio. I'm sure he will find no shortage of well-to-do hams who want to get a higher license without having

FCC DELETES 97.71 AND 97.74

"Unenforceable, burdensome and unnecessary" is how the FCC described 97.74, a rule requiring amateurs "to provide for measuring the station's emitted carrier frequency and to establish procedures for independently checking it regularly." In their April 1 meeting, the commissioners voted to delete 97.74 and 97.71, a rule which required transmitters operating below 144 MHz to have adequately-filtered plate power supplies. In deleting 97.71, the Commission said "the rule itself is inappropriate and outmoded."

to learn one bit of theory. Just ten of his weekend sessions a year should net him around \$150,000. One really has to admire that, no matter what the consequences to the hobby.

His system is simple and it works. He sits you down for a full day of memorizing the answers to the questions. He has you write down the answers you are going to need the following day on the exam...write 'em two or three times to make sure they are well-established in your short-term memory. As an aspiring General or Advanced, you can't lose. Neither can Bash.

All this has absolutely nothing to do with the major crisis in amateur radio: the need for new hams. Novices...teenagers. We already have all of the old men we need in amateur radionow what we need is to see about 100,000 new Novices per year to get our rusty old hobby jumping again. That would spur technical developments and building (kids really love to build) and get some life into things.

What has your club done to get a ham group started in the


local high school? If we don't even give the kids a chance to be exposed to amateur radio, we have no gripe when they turn to drugs, drinking, getting into car accidents, malicious destruction, spray painting everything in sight, and getting all of your girls pregnant. At least give them an alternative!

NAVASSA TIME

The May 3rd issue of Time had a nice article on the recent hamming of Navassa Island. As one of the few persistent (stupid) enough to go there twice, I read the item with more than average interest.

The first trip, in 1958 (KC4AF...a call now held by a chap in Alabama), saw six of us chartering a motor-sailer in Nassau and making our way down the Bahamas to Haiti through a heavy storm. We just barely missed crashing on a reef when we got to Haiti before dawn. It was a hell of a trip and we found ourselves about 50 miles off course by the time we


Continued on page 118



QSL OF THE MONTH: WA9DNZ

The natural theme of the Western Electric Montgomery Works club station comes from the plant's location on the Fox River. Built on the site of a former amusement park, the factory is in a wooded setting and sports a year-round duck population. The card's bright colors are sure to catch the eye of the operator on the other end.

Entirely professional level! You'll find the difference the more you use it.



Receiver, NRD-515

SPECIFICATIONS
Receiving frequency range:

Receiving modes: Receiving system:

Sensitivity (S/N 10dB): 1.6 to 30MHz 100 to 1600kHz Selectivity:

Stability: Power requirements:

Dimensions and Weight:

Preset memory (Option): Frequency stability:

Image rejection ratio: IF rejection ratio: Input impedance: AF outputs: Speaker output: Record/line output:

100kHz to 30MHz continuous (30 bands) USB/LSB/CW/RTTY/AM

Up conversion type
Double superheterodyne
First IF. 70.455MHz
CW/SSB AM
0.5 \(\text{DV} \) 2 \(\text{PV} \) 6 \(\text{V} \) 6 \(\text{V} \) 7.3 kHz
('Option) 6kHz/2.4kHz/0.6kHz/0.3kH; (*Option) * Within 50Hz/one hour AC 100/117/220/240V,50/ 60Hz, 50VA 340mm(W)×140mm(H)× 300mm(D); Approx. 7.5kg

24ch. Less than 50Hz per hour after

warming up. 70d8 or more 70dB or more 50 to 75 ohms, unbalanced 1W or more (4 ohms) 1mW or more (600 ohms)

Highest grade all-wave receiver

Best for 59

Transmitter, NSD-515



SPECIFICATIONS
Rated output power
Frequency range:

Mode of emission

100W NSD-515 (50W 28MHz band)
1.8MHz-2 0MHz/3 5MHz-4 0MHz/
7 0MHz 7.3MHz/14 0MHz-14 .35MHz/
21 0MHz 12.45MHz/28 0MHz-29 .0MHz/
29 0MHz-29.7MHz/Optional new bands
approved by WARC .79
10.1MHz-10.16MHz/18.068MHz18.168MHz/24.89MHz/24.99MHz/
A3J (USB/LSB) A1 (CW) F1 (RTTY)

• For more information please contact to;



Japan Radio Co., Ltd.

MAIN OFFICE: Mori Building Fifth, 17-1, Toranomon 1-chome, Minato-ku, Tokyo 105, Japan Cable Address: "JAPANRADIO TOKYO" Phone: (03) 591-3451 Telex: 0222-3068

U.S.A. LIAISON OFFICE: T. Hayashi. 120 East 56th Street, New York, New York 10022 * Phone: 212-355-1180 Telex: 230-645636 JAPANRADIO NYK

SWITZERLAND: SEICOM AG Phone. 064 515566

U.K.: Derbyshre—LOWE ELECTRONICS, LTD. Phone. 0629-2430

U.S.A.: N.J.—GILFER ASSOCIATES, INC. Phone. 201 391 7887

U.S.A: N.D.—DIVERSAL AMATEUR RADIO. INC. Phone. (614) 866-4267

NEW ZEALAND: Dunedin—RADIO ENGINEERING LTD. Phone. 51-075

AUSTRALIA: N.S.W -EMONA ELECTRONICS PTY LTD. Phone: 398-6378 Victoria-VICOM IMPORTS PTY LTD. Phone: (03) 62-6931

FINLANO: Korka-VISI RADIO 07 Telex: 53260 VISI 58 ERVICES) Phone: (1) 345-35-92 CANAOA: Vancouver-GLENWOOD TRADING COLOTIVE Phone: 604-984-0404 GERMANY: Hannover-RICOHTER & CO. Phone: (01) 135-1111 (14) CREMANY: Hannover-RICOHTER & CO. Phone: (02) 32-83-089

The ultimate team...the new Drake Twins





The TRYA and RYA offer performance and versatility for those who demand the ultimate!

TR7A Transceiver

- CONTINUOUS FREQUENCY COVERAGE 1.5 to 30 MHz full receive coverage. The optional AUX7 provides 0 to 1.5 MHz receive plus transmit coverage of 1.8 to 30 MHz. for future Amateur bands, MARS, Embassy, Government or Commercial frequencies (proper authorization required).
- Full Passband Tuning (PBT) enhances use of high rejection 8-pole crystal filters.

New! Both 2.3 kHz ssb and 500 Hz cw crystal filters, and 9 kHz a-m selectivity are standard, plus provisions for two additional filters. These 8-pole crystal filters in conjunction with careful mechanical/electrical design result in realizable ultimate rejection in excess of 100 dB.

New! The very effective NB7 Noise Blanker is now standard.

New! Built in lightning protection avoids damage to solid-state components from lightning induced transients.

New! Mic audio available on rear panel to facilitate phone patch connection.

• State-of-the-art design combining solid-state PA, up-conversion, high-level double balanced 1st mixer and frequency synthesis provided a no tune-up, broadband, high dynamic range transceiver.

R7A Receiver

- CONTINUOUS NO COMPROMISE 0 to 30 MHz frequency coverage.
- Full passband tuning (PBT).

New! NB7A Noise Blanker supplied as standard.

• State-of-the-Art features of the TR7A, plus added flexibility with a low noise 10 dB rf amplifier.

New! Standard ultimate selectivity choices include the supplied 2.3 kHz ssb and 500 Hz cw crystal filters, and 9 kHz a-m selectivity. Capability for three accessory crystal filters plus the two supplied, including 300 Hz, 1.8 kHz, 4 kHz, and 6 kHz. The 4 kHz filter, when used with the R7A's Synchro-Phase a-m detector, provides a-m reception with greater frequency response within a narrower bandwidth than conventional a-m detection, and sideband selection to minimize interference potential.

• Front panel pushbutton control of rf preamp, a-m/ssb detector, speaker ON/OFF switch, i-f notch filter, reference-derived calibrator signal, three agc release times (plus AGC OFF), integral 150 MHz frequency counter/digital readout for external use, and Receiver Incremental Tuning (RIT).

The "Twins" System

• FREQUENCY FLEXIBILITY. The TR7A / R7A combination offers the operator, particularly the DX'er or Contester, frequency control agility not available in any other system. The "Twins" offer the only system capable of no-compromise DSR (Dual Simultaneous Receive). Most transceivers allow some external receiver control, but the "Twins" provide instant transfer of transmit frequency control to the R7A VFO. The operator can listen to either or both receiver's audio, and instantly determine his transmitting frequency by

appropriate use of the TR7A's RCT control (Receiver Controlled Transmit). DSR is implemented by mixing the two audio signals in the R7A

• ALTERNATE ANTENNA CAPABILITY. The R7A's Antenna Power Splitter enhances the DSR feature by allowing the use of an additional antenna (ALTERNATE) besides the MAIN antenna connected to the TR7A (the transmitting antenna). All possible splits between the two antennas and the two system receivers are possible.

Specifications, availability and prices subject to change without notice or obligation.

See your Drake dealer or write for additional information.

COMING SOON: New RV75 Synthesized VFO Compatible with TR5 and 7-Line Xcvrs/Rcvrs

- Frequency Synthesized for crystal-controlled stability VRTO (Variable Rate Tuning Oscillator*) adjusts tuning rate as function of tuning speed.
 Resolution to 10 Hz Three programmable fixed frequencies for MARS, etc. Split or Transceive operation with main transceiver PTO or RV75
- R. L. DRAKE COMPANY 540 Richard Street, Miamlsburg, Ohio 45342 Phone (513) 866-2421 Telex 288-017

New Drake TR5 Transceiver



far above average!

COMING SOON: RV75 Synthesized VFO featuring the Drake "VRTO"

 Frequency Synthesized for crystal-controlled stability = VRTO (Variable Rate Tuning Oscillator*) adjusts tuning rate as function of tuning speed.
 Resolution to 10 Hz * Three programmable fixed frequencies for MARS. etc. * Split or Transcelve operation with main transcelver PTO or RV75

With the new TR5

* Patent pending

versatility and value are spelled D-R-A-K-E...

DYNAMIC RANGE The dynamic range of the TR5 is unexcelled by any transceiver in its class. The TR5's greater than 0 dBm third order intercept point (85 dB two-tone dynamic range) at 20 kHz spacing can be achieved only by the use of a passive diode-ring double balanced mixer. Drake was the first to bring this technology to the Amateur market with a high-level mixer in the TR7.

RELIABLE SERVICE

When you purchase a TR5, or any Drake product, you acquire a product of the latest production techniques, which provide reliable performance.

Yet with a product as sophisticated as one of today's transceivers, after-sales service is a must. Ask any Drake owner, Our Customer Service Department has a reputation second to none.

ACCESSORIES

Drake is the only Amateur Radio manufacturer who offers a full complement of accessories to satisfy almost every desire the HF Amateur may have. This wide selection allows any operator to assemble a station which meets his needs, and assures compatible interfacing and styling instead of a desk full of equipment with a variety of styling and poor operation as a system.

KILOWATT AMPLIFIER

Everyone wants to be heard! The accessory L75 and its 3-500Z (1200 watts PEP input) and a decent antenna will do the trick. This rugged self-contained amplifier/power supply will put the TR5 on an even footing with the best of them.

ENGINEERING

The TR5 and all Drake Transceivers, are backed by the best in engineering. The TR5 is the result of an extensive engineering effort, combining proven past techniques and ideas with new state of the art concepts.

As a result, the TR5 will not be superceded by a new model every six months. It represents a true radio communications value that will provide many years of operating enjoyment.

See your Drake dealer or write for additional information.

DRAKE 540 Rich

Log of the Colorado Queen

-wet, wild Field Day fun


F. Dale Williams K3PUR 5592 S. Moore Street Littleton CO 80127

pring, as reflected in the short-lived green sheen of the foothills, was well settled in the Rocky Mountains when the members of a Denver area amateur radio club gathered to discuss the 1978 Field Day activities. The interests of the club had varied over the years, but the recent increased appeal of contesting and the technical antenna expertise promised in the form of a full-size 40-meter beam to help fill in the propagation holes in 10-20 meters convinced the membership to go all out for top spot in the Field Day results.

Without debating the good and bad points of Field Day, suffice it to say that participation can be divided into two broad classifications-high key and low key. Those groups scoring high obviously are in the high-key category which describes the organization, planning, and pressure reguired. The pursuit of a hobby is supposed to be fun and the belief that a sense of personal accomplishment. could be achieved without the peer pressures for maximum contacts led to the breakaway, following the 1978 Field Day activities, of five members of the club who subsequently formed "the crew."

When the crew, consisting of Al NØAUS, Pete N6EBC (ex-WDØBJY), Gary WDØGGL, Glen WDØFEO, and Dave WB8KYP, meets, they have only two goals: having fun and planning technical projects which some people say can't be done. It was this attitude that prevailed at the first meeting of the group where plans were formed to construct a floating all-band station. Once the concept was agreed upon, it became obvious that this vessel would require a name befitting its heritage. Since NØAUS had a thing for the African Queen, having seen the movie more times than he could remember, it wasn't long before the group came up with some apropos phonetics and a name: CQ, the Colorado Oueen.

During the winter, plans for a 1979 summer launching were made with reckless abandon and much beer. Chatfield Reservoir, south of Denver, at an elevation of 5432 feet, was chosen as the site of operations and WDØFEO offered the use of his 10-man white-water rubber raft as the ship of destiny. As might be expected, the selection of a suitable antenna and how to mount it to a rubber raft were the biggest problems. The final solution involved a 14AVQ all-band vertical, owned by WDØFEO, and a floating platform. A hollow steel pipe and flange were attached to the center of a large diameter circular section of plywood through which a hole had been drilled in the center. Three 900 x 16 truck inner tubes were mounted under the platform to provide flotation and stability; three outriggers, emanating from the



The crew and the Colorado Queen preparing to begin the weekend operations.



WB8KYP readies the triband beam for a little more height.

platform and made from 2 x 4 x 12s, supplied guy points for the vertical which was attached to the pipe. A long cable connected to and extending through the center of the pipe into the water served as system ground. Support framework for the equipment and personal gear was ably constructed through the experience of WDØFEO and the crew's labor.

Now consider, for a moment, a 14-foot rubber raft powered by a 3.5-horsepower motor towing the antenna platform just described with the vertical via a 30-foot rope. While underway, the floating antenna platform maintains its distance, but when the raft is stationary, the weight of the rope and coax connecting the rig on the raft to the antenna tend to draw the platform closer as the cable sinks into the water. A number of fourinch styrofoam balls, with a hole cut through the center for the coax, solved this problem and prepared the *Queen* for her August 18th inaugural voyage.

With a Yaesu FT-101EE powered by two paralleled lead-acid batteries, various 2-meter hand-helds, assorted swr meters, and other gear on board and an appropriate christening with white lightning, the historical launching of the first milehigh freshwater mobile took place amidst the curious gazes of swimmers, boaters, and sunbathers. During the weekend of operation, many contacts were made, lots of time was spent ragchewing as opposed to exchanging callsign, signal strength, contest number and best wishes, and most important of all, a fun time was had by all, including WB8KYP who towed a stranded cabin cruiser back to shore with his "shuttle canoe" and paddle power. The only casualties, other than operator sunburn, on this



The backup Kenwood, unloaded by WDØFEO, provided flawless operation.

first voyage were a waterlogged 2-meter hand-held and damp finals in the FT-101EF

It is a well-known fact that the higher the antenna, the better the communications. Therefore, Green Mountain Reservoir, at an elevation of 8200 feet, was chosen by the crew for the 1980 launching of the Colorado Queen. Besides that, WD0FEO offered the use of the family cabin for a weekend of revelry. The same basic raft and antenna platform were used with some extra framing and plywood floor added to the raft for rigidity and the addition of equipment boxes to preclude some of the water

problems encountered the previous year.

After a successful launching and an uneventful morning of operation, the crew was languishing on the deck, contemplating the relative merits of Coors beer, better known as Colorado Kool-Aid, when the capricious mountain weather made one of its abrupt changes. In less time than it takes to ORX, the sun disappeared and 70-mile-per-hour winds whipped the surface of the water into a rough pattern of whitecaps. Since the closest land was in the form of an island, the crew cranked up the 3.5 pony-power engine and headed the Queen for the leeward side. The

bamboo mast supporting WDØFEO's 2-meter beam split with a resounding crack and the antenna was fished out of the drink by means of the still attached coax.

When the island was finally reached, everyone disembarked to attempt to find some shelter. It was a short time later when it was discovered that no one had dropped anchor or tied up the raft, which was now making good time away from the island. Luckily, the shuttle canoe was still on the shore and the chase began. In the ensuing recovery, to add insult to injury, WDØFEO's ten-gallon hat was blown into the water where it promptly sank beneath the waves. Repeated efforts to recover this wellworn relic were all in vain. although WB8KYP swears he saw a catfish wearing something similar as it jumped in front of the raft.

No sooner was the raft secured back at the island than some crew members decided that the original cargo of three cases of beer was fast being depleted and some suntan lotion to soothe the morning's ultraviolet onslaught was in order. What is it they say about discretion being the better part of valor? Any-WDØGGL wav. and WB8KYP volunteered to take the canoe and attempt to refurbish the supplies. In an adventure about which the residents along the shoreline still chuckle, these two stalwarts paddled and bailed their way to the far shore, in the only vessel on the water, oblivious to the binocular-equipped audience watching from the many windows on land. Reportedly, the trip back to the island after obtaining the necessary replenishments was much easier with the wind at the rear. Sunday dawned bright and clear, providing a fine atmosphere for the conclusion of that year's freshwater operation with only a Yaesu 2-meter rig sustaining water damage and WB8KYP once again coming to the rescue of a stranded cabin cruiser, but this time he was prepared (?) with a 1.7-horsepower Neptune engine mounted on his shuttle canoe.

By 1981, the crew was looking for bigger and better challenges to conquer with the Colorado Queen and had made the operation an annual event taking place the weekend following the July 4th holidays. Commensurate with the arrival of spring, the crew, minus N6EBC who had been transferred to California, gathered to begin construction of the latest version of the Colorado Queen.

Over the winter months a new design for the antenna platform had evolved, made necessary by the decision to use WB8KYP's TH-3Jr. triband beam. WDØFEO had

managed to find a small boat dock which had four 50-gallon drums attached underneath for flotation and steel-rimmed wheels mounted on the sides for easy water entry and exit. Six 900 x 16 truck inner tubes were added for stability and two 2 x 4s for attaching the floating dock to the framework of the raft. Three holes drilled at the center of the dock allowed the mounting of a steel tower section which was guved to the four corners of the dock superstructure. The mast was then slipped through the tower pipe and the triband beam mounted on top. Enough mast was used to allow the antenna to be raised between six and fifteen feet and still offer the capability of armstrong rotation.

The first test of this water mobile antenna barge almost drowned two of the crew due to its top-heavy attitude. Subsequently, an exercise with a local firm's Computer Aided Design equipment showed that a 180-pound counterweight suspended nine feet below the water line would stabilize the platform. Oh, the wonders of modern technology. The counterweight was constructed and made adjustable so that it could be raised when approaching the shore or lowered to 14 feet for windy conditions.

As the weekend of July 11-12 drew closer, construction activity intensified. Boxes to hold the lead-acid batteries were built, a bracket assembly to provide mounting of the 14AVQ to the raft frame for 40- and 80-meter operation was completed, and white paint flowed freely.

By the time launch day 1981 arrived, the crew had put in at least 480 man hours in labor alone. The arrival in Denver of N6EBC a few days prior to the weekend signalled the imminent pack-up and departure of the crew for the mountains. Assembly of all the miscellaneous parts, all prepared and marked beforehand, took about two hours on Friday.

Meanwhile, N6EBC had brought along some Santa Maria beans from California which he put in a borrowed enamel pot, then adding some "miscellaneous condiments" before placing them on the gas-modified woodstove to cook. I have been known to prepare some pretty bad-looking vittles, but I have never seen anything eat the enamel off the inside of the pot like those beans did. Thank goodness the sirloin roasts with the secret flavoring, barbecued over an open oak fire, were really good.

Bright and early Saturday morning, the rigs and equipment were loaded into the raft and hooked up and the third annual launching of the Colorado Queen became history—or so it was



WDØGGL relaxes as the sun tries to burn off the early morning mountain mist.



A fresh idea!

Our new crop of tone equipment is the freshest thing growing in the encoder/decoder field today. All tones are instantly programmable by setting a dip switch; no counter is required. Frequency accuracy is astonishing ±.1 Hz over all temperature extremes. Multiple tone frequency operation is a snap since the dip switch may be remoted. Our TS-32 encoder/decoder may be programmed for any of the 32 CTCSS tones. The SS-32 encode only model may be programmed for all 32 CTCSS tones plus 19 burst tones, 8 touch-tones, and 5 test tones. And, of course, there's no need to mention our one day delivery and one year warranty.



COMMUNICATIONS SPECIALISTS

426 West Taft Avenue, Orange, California 92667 (800) 854-0547 / California: (714) 998-3021







supposed to be. Output power from the Yaesu FT-101B was almost nil and the LEDs on the front of the Icom 2-meter rig would not even glimmer. Power connections were checked and rigs exchanged without success. Finally someone got the bright idea of measuring the voltage of the batteries. Eureka, a brand new heavyduty battery had a shorted cell and was pulling the parallel battery combination down to about 8.5 volts. The extra drain on the good battery limited current capacity for the day's operation, even after the bad battery was replaced.

Late Saturday afternoon some clouds moved in and the wind picked up, causing a slightly earlier than usual beaching of the Queen for the first day. A Kenwood TS-520S was put in service Sunday morning but the skip was not too long, with most of the QSOs originating out of the eighth call area.



From the operating position, N6EBC and NØAUS divide their activities between testing 807s and logging contacts.

Shortly before noon on Sunday, the clouds and wind returned from the opposite direction and the smell of ozone in the atmosphere indicated a high level of static electricity. As WDØFEO guided the floating station into the dock, the static build-up became so bad that a humming and discharge clicking were clearly audible, but the antennas were grounded and the equipment was removed without incident. Despite these technical problems, poor band conditions, high wakes from power boats pulling water skiers (which made the triband elements flap through a three-foot arc), and the many visitors that WB8KYP shuttled back and forth in his canoe, the two days of freshwater mobile operation, gourmet food, and 14 cases of beer made for an unsurpassed weekend of camaraderie and enjoy-

What will the crew do for an encore? Well, plans are already underway for the construction of a motorized dock large enough for the TH-3]r. at 30 feet, the 14AVQ vertical, a 2-meter mast and five-eighths groundplane, a gasoline generator, a Model 35 Teletype, three operating positions, and many creature comforts. When not in use, the dock will serve its normal purpose.

If you didn't manage to get your call letters entered into the log of the Colorado Queen for 1981, you missed the opportunity of receiving a fine 8 x 10 color picture OSL card. Mark your calendar now for July 10-11, 1982 -the crew will be listening for you.

* **B E C** * Bullet Electronics Corp. P.O. Box 401244E Garland, TX. 75040 (214) 278-3553


THE PRESIDENT SAYS: "HOGWASH!!"

After taking one look at the TRIPUT POWER SUPPLY our engineer declared that the units were worth several hundred dollars each. He pointed out the engineering, high quality construction and state-of-the-art integrated design in support of his position. The President of BEC more pragmatically pointed out the already full warehouse and the two trailer truck loads of power supplies waiting in the parking lot, and set the price to move them QUICKLY! We have a large quantity, but the supply won't last long. The only thing we ask is please read the ordering rules. 3 OUTPUTS

QUALITY DOUBLE SIDED GLASS BOARD



REGULATOR ASSEMBLY



COMPLETE UNIT (as you receive it)

Plus Freight

21 lbs. 6 x 5¼ x 12 UNIT IS COMPLETELY ASSEMBLED! · Fused primary and DC sections

INPUT 105 - 125VAC

12V @ 8A

5V @ 10A -12V @ 5A

(12A Int.)

HUGE SHIELDED TRANSFORMER

· 2% Load & Line Regulation

· Low Ripple (100mv)

. Short Circuit Protection

· Overvoltage Protection on all three outputs

. 25A Bridge Rectifier

· Over 60,000 mfd of filters

. High Efficiency Switching Regulator reduces heatsink area

· Schematics and service guide included

. Thermal Shutdown

• Statis LED's (3)

(part of unit)

ORDERING RULES

- 1. Mail check or MO for \$62.50 + \$5.00 for shipping or phone (214) 278-3553 to charge VISA/MC or COD order. (UPS COD only, add \$2.50 COD fee)
- 2. Texas residents include 5% sales tax.
- 3. Orders for this unit will be shipped within 48 HOURS or we pay the freight! (weekends or holidays excluded)
- ONE TIME OFFER! LIMIT TWO (2) SUPPLIES PER CUSTOMER.

SELECT YOUR FAVORITE FEATURE



Yes, the CT2100 has the features you want — and built-in, too! The CT2100 has been designed by the RTTY people at HAL for optimum operator convenience. No "hidden" keyboard controls to remember — it's all on the front panel, arranged for serious operators. Why settle for a compromise or imitation when you can have the CT2100? Compare feature for feature; you'll find that the CT2100 offers the most performance and flexibility for your dollar.

- Send or receive ASCII, Baudot, or Morse code
- RTTY and Morse demodulators are built-in
- RTTY speeds of 45, 50, 74, 100, 110, 300, 600, and 1200 baud ASCII or Baudot
- Four RTTY modems: "high tones", "low tones", "103 Modem tones", and "202 Modem tones"
- Three shifts for high and low tones (170, 425, and 850 Hz)
- Crystal-synthesized transmit tones
- Send and receive Morse code at 1 to 100 wpm
- Characters displayed on 24 line screen
- Choose either 36 or 72 characters per line
- 2 pages of 72 character lines or 4 pages of 36 character lines
- Split-screen for pretyping transmit text
- Audio, current loop, or RS232 data I/O
- Printers available for hard-copy of all 3 codes
- On-screen RTTY tuning bar plus LED indicators
- ALL ASCII control characters; half or full duplex
- Brag-tape storage of 8-256 character messages in MSG2100 EPROM option
- Two programmable HERE IS messages

Write or call for more details. See the CT2100, KB2100, Printer, and Video Monitor at your favorite HAL dealer.



HAL COMMUNICATIONS CORP.


BOX 365 URBANA, ILLINOIS 61801

217-367-7373

CB to CW?

- converting the Hy-Gain board

Photos by W1GSL



Operator's view of the transceiver. Note the insulating washers around the key and phone jacks. The internal dc power ground is floated from the cabinet to permit use of an external supply of either polarity. Front panel is $7'' \times 4''$.

f you're one of the thousands of hams who bought one of those Hv-Gain CB set printed circuit boards for a song when they appeared on the surplus market, then this may be the article you've been waiting for. Described here is a neat little ten-meter CW rig that boasts a feature you won't get in the standard HF transceiver: full break-in. The rig is built around the Hy-Gain board and is inexpensive to duplicate. You don't have to buy any new crystals or exotic ICs; in fact, the design philosophy has been to add nothing which couldn't be found at the local Radio Shack outlet. If your junk box contains a few old transistor radios and a twelvevolt power source, you shouldn't have to buy anything at all

Before getting into the actual conversion steps, let's review what we have and where we're taking it. The circuit boards on the surplus market were destined to go into a whole family of Hy-Gain sets (models 2679, 2680, 2681, and 2683, at least). The receiver is a dual-conversion superhet with i-fs at 10.7 and .455 MHz. The transmitter is AM with an output between 3.5 and 6 Watts depending on individual transistor characteristics and the supply voltage. The heart of the frequency-determining scheme is a PLL-02A phase-locked loop chip, and it is possible to put the rig on ten meters by rearranging the wiring of the channel selector switch and modifying some of the other loop components. The theory behind the

means of changing the frequency coverage is described in my earlier article ("CB to 10," 73 Magazine, September, 1980) in more detail than I will go into here. I strongly suggest that you get and study that earlier article along with a circuit diagram of the board (I use the Sams Photofact folder covering the Hy-Gain model 2679A) before you start this project. The modifications aren't difficult. but I won't repeat here large sections of the earlier article. The modifications described here are given in three stages. First, the basic conversion to CW on ten meters: the frequency change, the bfo, fine tuning, and putting the transmitter on CW. Second are some convenience features: sidetone oscillator, detector modifications, rf/i-f gain control transmitter frequency offset, and an active audio filter. The final stage is the modification to give full break-in. There are a lot of circuit changes involved in the complete conversion and I strongly suggest that you make and try them out one at a time. Troubleshooting a problem can be fairly easy when you know that it must be due to those last five wires you

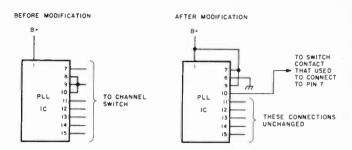


Fig. 1. Channel selector modification.

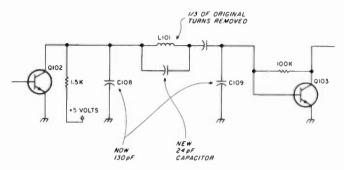


Fig. 2. Modifications to increase bandwidth of low-pass filter.

moved. A lot more time and test equipment will be needed if the set is silent and the cause could lurk in any of a half dozen modified areas. There are a lot of circuit changes involved in the complete conversion but most can be made and tested a few at a time.

A complete "road map" of the conversion is shown in Fig. 16 where a block diagram of the transceiver shows how the various steps fit into the big picture. For a starting point, it is assumed that your board is checked out and working as designed on 11 meters.

Several last precautions are in order before getting down to circuit details. Hy-Gain made a lot of these boards in many different

varieties. Many have open areas on the circuit board which when filled with components add features like the i-f noise blanker. Don't worry too much about the missing components, but if you are given a choice, take the board with the most parts in

There are two different audio amplifier ICs in the sets I have seen; the pin-out and circuit are different, so you should watch out for that. Some boards were made to have the channel switch solder directly to the board, while others had posts for wire leads—this is a minor matter, but something you may have to allow for.

There is one crucial dif-

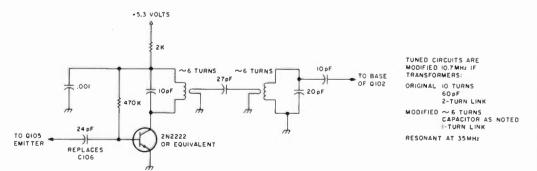



Fig. 3. Tripler schematic diagram.



Interior view. Note the tripler board and the active filter board mounted upright from the main circuit board. Also shown is the method of mounting the speaker inside the top cover.

ference between the boards presently available—the PLL IC sometimes has 16 leads and sometimes has 18. The 16-pin packages may have one of several type numbers, but all are similar to the PLL-02A and can be converted as described in this (and the earlier) article. The 18-pin PLL IC is a dead end. These boards were destined to go in the Hy-Gain 16, a uP-con-

trolled trunk mount model with a fancy calculator-like microphone/control unit. The PC card communicated with that unit via a serial data bus controlled in part by extra circuits inside the 18-pin PLL IC. Those boards cannot be converted as described here. If you have one of those boards, your best bet is to get the microphone and interface card that go with the main

TIIO BOTTOM +12 V SPEAKER GROUND WIRE RETURNS TO TRANSFORMER

Fig. 5. Changes to audio output stage. The modulator is disabled by the removal of D105 and the speaker circuit is now operated at ground potential.

board and put it on 10 by changing the 11.806-MHz crystal.

Stage One - The Basic CW Conversion

The first and biggest step in modifying the rig is getting the operating frequency to ten meters. The conversion of the phase-locked loop requires three main steps: changing the programming of the loop divider, increasing the passband of the low-pass filter following the loop mixer, and adding a frequency tripler between the 11.806-MHz crvstal oscillator and the loop mixer. Changing the loop frequency programming is the easiest step of the three. The PLL-02A chip contains a nine-stage binary divider which, along with the 10-kHz reference derived from the 10.240-MHz oscillator, sets the loop operating frequency. The divider is switched by changing the dc levels on pins 7 through 15. A logic one (5 volts) on a particular pin will enable the division controlled by that pin. All nine control pins are manipulated by the channel switch so that for channel 1 the overall division is 224 while on channel 40 the division is 268. The plan is to change this switch coding and therefore the operating frequency.

For example, note that since channel 1 is on 26.965 MHz and the steps are 10 kHz apart, we could move channel 1 to 28.005 MHz if we could change the divisor code to correspond to 328 on that channel instead of 224. Unfortunately, we can't make completely arbitrary changes in the divisor size because we are stuck with the channel switch and the code built into it. However, it is possible to reroute the connections between the switch and the PLL chip so that channel 1 moves up 960 kHz to 27.925 MHz. This means that channel 8 will then fall on 28.015 MHz and channel 40 on 28.365 MHz. The bulk of ten-meter CW activity takes place in the lower 200 kHz of the band, so the seven lower channels won't really be missed.

Now for the actual wiring changes. The schematic of the change is shown in Fig. 1. First cut apart pins 8, 9, and 10 of the IC on the circuit board foil. Pin 7 is disconnected from the channel switch and connected to +5 volts at pin 1, and the same is done for pin 9. Pin 8 is grounded and pin 10 is connected to the switch terminal that used to go to pin 7. That's all there is to the channel selector modification.

The frequencies for the new channels are given in Table 1 along with the appropriate phase-locked loop coding. The logic 1 level corresponds to 5 volts. while the 0 is ground, and you will want to run down the IC pins with a voltmeter to verify that the correct code for a particular channel actually shows up. There are several types of 40-channel switches sold for use with this board and it is easy to get confused about where the 5 volts goes in and the various IC pin connections come out.

Notice that the 10-meter channels, like the CB channels, are 10 kHz apart but that some frequencies are skipped and others are out of order. Be careful of the

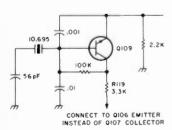


Fig. 4. The bfo, Q109, is supplied power constantly from Q106 instead of only during transmit.

WATTS 800-327-3364


N&O

THE LEADER IN COMMUNICATIONS



DISTRIBUTING

7201 N.W. 12th ST.
MIAMI, FLORIDA 33126
1-305-592-9685 • 1-305-763-8170
WE ALSO CARRY MANY
MARINE & AIRCRAFT RADIOS



ASTRO 150 \$975.00 MATCHING POWER SUPPLY 179.95 MATCHING ANTENNA TUNER 189.95

General Frequency Range

160 Meter Band - 1.8-2.4 MHz†

80 Meter Band - 3.0-4.5 MHz

40 Meter Band - 6.0-8.3 MHz

20 Meter Band – 13.8-16.0 MHz

15 Meter Band – 20.8-23.0 MHz

10 Meter Band - 28.0-30.0 MHz††

†† Model 150 only

† Model 151 only

HF/SSB PORTABLE RADIO STATION 100 WATT 115/230V 50/60 Hz AC OR 12V DC

IS AVAILABLE





DIPLOMAT 150



BATTERY PACK CHARGER

BIRD WATT METERS & ACCESSORIES LARGEST SELECTION IN THE EAST

G.S.C. REGULATED Power Supplies

Model	List	Sale
IV	24.00	18.00
6-R	71.00	55.00
10-R	92.00	67.00
20-R	116.00	87.00
35-R	227.00	161.00

U.S. DISTRIBUTOR
FOR F9FT
TONNA ANTENNAS
CALL US


Prices Or Specifications Are Subject To Change Without Notice



HAL Communications Corp




MIRAGE AMPLIFIERS



FREEDOM PHONE BEARCAT SCANNERS



THE DRAKE LINE



1/4 WAVE MAG LIST 24.95 N&G PRICE 15.00



BIRD 43 152.00 All Bird Prod. in Stock

band edges, particularly if you're a Novice and especially after the fine-tuning modification is added.

The next step is to change the passband of the low-pass filter between the loop mixer, Q102, and the mixer buffer, Q103. This modification is necessary because the highest frequency passing through this filter is now 3.64 MHz instead of 2.68 MHz. The circuit changes, shown in Fig. 2 are straightforward. C108 and C109 are reduced from 330 to 130 pF, about onethird of the turns are removed from L101, and the inductor is paralleled by a 24-pF capacitor. These changes are fairly non-critical; the set described in the earlier article used 180-pF capacitors, half the turns on L101, and 82 pF in parallel with the coil. The values shown in Fig. 2 work fine, but if you have some capacitors that are slightly larger, don't be afraid to try them.

The final and probably most complex change is the addition of the tripler following the 11.806-MHz oscillator. The mixer input is really looking for the third harmonic of that frequency, but the Hy-Gain designers were able to save a stage by letting the mixer do the frequency multiplication as well as the mixing function. That trick doesn't work as well for us because the loop operating frequencies are shifted enough that some of the spurious mixer products cause trouble. As explained in the previous article, these spurious products can actually prevent lock on frequencies higher in the ten-meter band. The CW end of the band is close enough to the CB frequencies that the loop will lock without the tripler addition. but I found that the finetuning modification (described later) would not function properly. The frequency would shift all right. but over a portion of the

shift range an unwanted beat note would appear in the mixer output. This beat would cause FM on both the transmitted and received signals. The tripler completely cured the problem, but you may elect to first get the loop running without that added complication as an easy means of verifying the other PLL modifications. By all means do add the tripler before getting on the air, or be prepared to get a lot of reports of hum on your signal (and don't be fooled, as I was at first, by looking at your output envelope and seeing no modulation—it sounds like AM hum, but being FM won't show on a scope.

The tripler schematic shown in Fig. 3 is simpler than the one described in the first article, but works just as well. A single stage multiplies the 11.806-MHz signal and two lightly coupled tuned circuits select out the 35.4-MHz signal. The tuned circuits used in this version are 10.7-MHz i-f transformers modified by the removal of half the turns on the core and replacement of the 55-pF stock capacitors with 20-pF units. Some experimentation may be necessary to get the circuits resonant at 35 MHz, and a good griddip meter is an invaluable aid. There are other techniques which would work well. For example, if you're really well equipped, you could use a variable frequency signal source and a high bandwidth oscilloscope. Of course, you can use any other type of tuned circuit-whatever the junk box has as long as it fits into the space available.

As shown in the photographs, I built the circuit on a small scrap of printed circuit board and supported it by the stiff leads used to supply power and signals to the board. This isn't the most mechanically rugged technique, but it is neat and

				PI	LL F	in I	Leve	ls		
Channel	Frequency	15	14	13	12	11	10	9	8	7
1	27.925	0	0	0	0	0	0	1	0	1
2	27.935	1	0	0	0	0	0	1	0	1
3	27.945	0	1	0	0	0	0	1	0	1
4	27.965	0	0	1	0	0	0	1	0	1
5	27.975	1	0	1	0	0	0	1	0	1
6	27.985	0	1	1	0	0	0	1	0	1
7	27.995	1	1	1	0	0	0	1	0	1
The abov	e channels n	ot in	the	10-	met	ter a	ama	teu	r ba	nd
8	28.015	1	0	0	1	0	0	1	0	1
9	28.025	0	1	0	1	0	0	1	0	1
10	28.035	1	1	0	1	0	0	1	0	1
11	28.045	0	0	1	1	0	0	1	0	1
12	28.065	0	1	1	1	0	0	1	0	1
13	28.075	1	1	1	1	0	0	1	0	1
14	28.085	0	0	0	0	1	0	1	0	1
15	28.095	1	0	0	0	1	0	1	0	1
16	28.115*	1	1	0	0	1	0	1	0	1
17	28.125*	0	0	1	0	1	0	1	0	1
18	28.135*	1	0	1	0	1	0	1	0	1
19	28.145*	0	1	1	0	1	0	1	0	1
20	28.165*	0	0	0	1	1	0	1	0	1
21	28.175*	1	0	0	1	1	0	1	0	1
22	28.185*	0	1	0	1	1	0	1	0	1
23	28.215	1	0	1	1	1	0	1	0	1
24	28.195*	1	1	0	1	1	0	1	0	1
25	28.205	0	0	1	1	1	0	1	0	1
26	28.225	0	1	1	1	1	0	1	0	1
27	28.235	1	1	1	1	1	0	1	0	1
28	28.245	0	0	0	0	0	1	1	0	1
29	28.255	1	0	0	0	0	1	1	0	1
30	28.265	0	1	0	0	0	1	1	0	1
31	28.275	1	1	0	0	0	1	1	0	1
32	28.285	0	0	1	0	0	1	1	0	1
33	28.295	1	0	1	0	0	1	1	0	1
34	28.305	0	1	1	0	0	1	1	0	1
35	28.315	1	1	1	0	0	1	1	0	1
36	28.325	0	0	0	1	0	1	1	0	1
37 38	28.335 28.345	1	0	0	1	0	1	1	0	1
38	28.345	1	1	0	1	0	1	1	0	1
29	20.333	- 1	- 1	U	- 1	U	1	- 1	U	- 1

*These frequencies are in the Novice segment.

All frequencies given are nominal and may vary ±5 kHz or so if you include the fine-tuning modification.

Table 1. New channel frequencies and PLL coding.

with careful placement of the support leads is strong enough to be reliable. I reinforced the wires where they entered the main circuit board with a small drop of epoxy cement so that the stress would not be on the thin circuit foil below the board.

Once these circuit modifications are made, the loop can be adjusted for proper operation. Monitor the dc voltage on the positive side of C115 and adjust the vco

slug (T101) so that the voltage varies from a low of around a volt on channel 1 to a high of about two volts on channel 40. The voltage should change slightly each time the channel switch is advanced. This voltage is a measure of the driving force necessary to pull the vco from its free-running frequency (set by T101) to the frequency requested by the channel selector; in fact, a meter inserted at this point could be calibrated to

7+11 SWD PARTS KITS

MITSUMI VARACTOR **UHF TUNER**

Model UES-A56F

S34.95 Freq. Range UHF470 - 889MHz Antenna Innut 75 ohms Channels 14-83 Output Channel 3



NO	PART	DESCRIPTION PRICE
1	VT1-SW	Varactor UHF Tuner, Model UES-A58F \$34.95
2	CB1-SW	Printed Circuit Board, Pre-Orilled
3	TP7-SW	P.C.B. Potentiometers, 1-20K, 1-1K, and
		5-10K ohms, 7-pieces
4	FR35-SW	Resistor Kit, 36 Watt, 5% Carbon Film, 32-pieces 4.95
5	PT1-SW	Power Transformer, PRI-117VAC, SEC-24VAC,
		250ma
6	PP2-SW	Panel Mount Potentiometers and Knobs, 1-1KBT
		and 1-5KAT w/Switch
7	SS14-SW	IC's 7-pcs. Diodes 4-pcs. Regulators 2-pcs
		Heat Sink 1-piece
8	CE9-SW	Electrolytic Capacitor Kit, 9-pieces
9	CC33-SW	Ceramic Oisk Capacitor Kit, 50 W.V., 33-pieces 7.95
10	CT-SW	Varible Ceramic Trimmer Capacitor Kit,
		5-65pfd, 6-pieces
11	L4-SW	Coil Kit, 18mhs 2-pieces, .22 µhs 1-piece (prewound inductors) and 1 T37-12 Ferrite Torroid
		Core with 3 ft. of #26 wire
12	ICS-SW	I.C. Sockets, Tin inlay, 8-pin 5-pieces
	100 011	and 14-pin 2-pieces
13	SR-SW	Speaker, 4x8" Oval and Prepunched
		Wood Enclosure
14	MISC-SW	Misc, Parts Kit Includes Hardware, (6/32, 8/32
		Nuts, & Bolts), Hookup Wire, Ant. Terms, OPDT
		Ant. Switch, Fuse, Fuseholder, etc 9.95
Wh	en Orderin	g All Items, (1 thru 14), Total Price 139.95

UHF ANTENNAS and ACCESSORIES

MDS-AMATEUR-ETV 32 ELEMENT **YAGI ANTENNA**



- 381/2" LENGTH
- DIE CAST WATERPROOF HOUSING WITH
- 41/8" x 21/2" AREA FOR ELECTRONICS
- COMMERCIAL GRADE
- INCLUDES MOUNTING HARDWARE

32 Element YAGI Antenna MAE-1

\$19.95



ALL-1 Wired and Tested with power supply

ZYZZX VHE-LINE WIDERAND **ANTENNA AMPLIFIER**

MODEL ALL-1 50 MHz — 900 MHz

12 dB GAIN ± 0.5dB

A Revolutionary New One Stage HYBRID IC Broadband Amplifier

unit is not available anywhere else in the world. One unit serves many pu and is available in Kit or Assembled form, ideal for outdoor or indoor us pilifier includes separate co-ax feed power No coils, capacitors etc. to tune or adjus ALL-1 Complete Kit with power supply

Our New STVA 14.5 dB GAIN, 14 ELEMENT CORNER REFLECTOR



Special UHF 75-300 ohm Matching Transformer, ea.

Switch to Bambi!

Electronically

Bambi Electronic Video Switch ... makes switching of your VCR/VTR Pay TV Decoders, Cable TV, Video Discs, Video Games, Closed Circuit TV. Antennae and Microcomputer as easy as pushing buttons.

The Bambi Electronic Video Switch is an electronic switching network which can accept up to six different sources of video signals and provide the flexibility of directing the inputs to any or all of the three outputs.

Now you can eliminate ... the drudgery of disconnecting and reconnecting your video equipment each time you use it the tangled mess of cables which are impossible to trace out ...not being able to use more than one function

Bambi lets you enjoy using your video equipment the way it should be ... electronically and on line at the push of a button.

Model BEVS-1

user in mind. Computer styled construction

with soft-touch keyboard (rated for over 10

allows easy input/output selection without refering to charts. Functions selected through the keyboard are immediately displayed on

the 18 LED status indicators



\$129⁹⁵

Check the quality of Bambi against that of

much higher priced competition. All solid state electronic switching provides low atten (3dB), wide frequency response (40-890 MHz), and excellent isolation between signal sources feach I/O section Individually



Bambi's Specifications

- Signal Loss
 - Noise Input Return Loss Isotation Power Req. Dimensions

3dB ±1dB

SWD-1 VIDEO CONVERTER

FOR CABLE TV The SWD-1 Video Converter Is utimove the KHz's signal from a distorted video (channel 3 ln/

out) and also pass thru the normal undistorted/detected audio signal. Rocker switch selects operating mode to remove KHz's distortion from the video or pass all other channels normally. Simple to assemble—less than 30

75 ohms. 117VAC

VTR ACCESSORIES

SIMPLE SIMON VIDEO STABILIZER



Simple Simon Video Stabilizer, Model VS-125, eliminates the ver-tical roll and jitter from "copy guard" video tapes when playing through large screen projectors or on an-other VTR. Simple to use, just adjust

the lock control for a stable picture. Once the control is set, the tape III play all the way through without further adjustments. Includes

VS-125 Video Stabilizer, wired \$54.95

SIMPLE SIMON VIDEO SWITCHING BOX



The Affordable Video Control Center

Excellent in isolation and no loss routing system. Simple Simons VSB-300 Video Switching Box enables you to bring a variety of video components together for easy viewing/dubblng. Also you gain the ability to record

ne channel while viewing another. Unit includes two F-type quick VSB-300 Video Switching Box, wired

7+11 PWD PARTS KITS

INTRODUCING OUR N 7+11 PWD PARTS KITS



		, , ,
Kri	PART	
No	NO	DESCRIPTION PRICE
1	1VT1-PWD	Varactor UHF Tuner, Model UES-A56F \$34.95
2	2CB1-PWD	Printed Circuit Board, Pre-drilled
3	3TP11-PWD	PCB Potentiometers 4-20K, 15K, 2-10K, 2-5K,
		1-1K, and 1-50k (11 pieces) 8.95
4	4FR-31-PWD	Resistor Kit, 14W, 5% 29-pcs, 1/2 W 2-pcs 4.95
5	5PT1-PWD	Power Transformer, PRI-117VAC, SEC-24VAC
		at 500ma
6	6PP2-PWD	Panel Mount Potentiometers and Knobs, 1-1KBT
		and 1-5KAT with switch
7	7SS17-PWD	IC's 7-pcs. Diodes 4-pcs, Regulators 2-pcs
		Transistors 2-pcs, Heat Sinks 2-pcs 29.95
8	8CE14-PWD	Electrolytic Capacitor Kit, 14-pieces 6.95
9	9CC20-PWD	Ceramic Disk Capacitor Kit, 50 WV, 20-pcs 7.95
10	10CT5-PWD	Varible Ceramic Trimmer Capacitor,
		5-65pfd, 5-pieces
11	11L5-PWD	Coil Kit, 18mhs 3-pcs, .22µhs 1-plece (prewound
		inductors) and 2 T37-12 Ferrite Toroid cores
		with 6 ft. # 26 wire
12	12ICS-PWD	IC Sockets, Tin inlay, 8 pin 4-pcs, 14 pin 1-pc
		and 16 pin 2-pcs
13	13SR-PWD	Enclosure with PM Speaker and Pre-drilled
		Backpanel for mounting PCB and Ant Terms 14.95
14	14MISC-PW0	Misc. Parts Kit, Includes Hardware, (6/32, 8/32
		Nuts & Bolts), Hookup Wire, Solder, Ant. Terms
		OPDT Ant. Switch, Fuse, Fuseholder, etc 9.95
15	15MC16-PWD	Mylar Capacitors, 14-pcs and Silver
		Mica Capacitors 2-pieces 7.95
Wh	en Ordering All	Items, (1-15), Total Price

SIMPLE SIMON ELECTRONIC KITS.

3871 S. Valley View, Suite 12 Dept. 7

Las Vegas, Nevada 89103

Tel: (702) 322-5273

All Other Orders 11850 S. Hawthorne Blvd. Dept. 7 Hawthorne, Calif. 90250

Tel: (213) 675-3347

Available by Mail Order Only Send Check or Money Order. Minimum Order: \$16.95. Add 10% Shipping and Handling on orders under \$40.00. For orders over \$40.00, add 5%. Minimum Shipping and Handling \$2.00. Cat. \$1.00 VISA and Mastercard Acceptable -

F-59

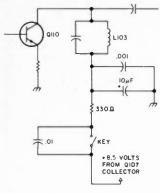


Fig. 6. Circuit modification to allow transmitter keying at the transmitter mixer, Q110.

read the ten-meter operating frequency.

Knowing this, you can easily determine if the phase-locked loop is running normally. If, for example, you can switch channels without changing the voltage at C115, then the vco frequency hasn't moved as it should and something is wrong. If the voltage seems to hop around in great leaps as you rotate the channel selector. then the channel switch is probably wired up to the PLL incorrectly.

Another good means of testing for proper operation is to listen to the output of the loop mixer with a receiver. Remember that on channel 1 the loop divider is set to 320 and that on channel 40 it is set to 364. That means that the output of the mixer buffer, Q103, will be at 3.200 MHz on channel 1 and 3.640 MHz on channel 40. Accordingly, when the channel is set to 36, the output of Q103 should be on 3.600 MHz, and that can be easily verified by connecting one end of a length of wire to the antenna terminal of an 80-meter receiver and wrapping the other end (insulated, with no direct electrical connection) around Q103. You can figure out which channel position corresponds to 36 by counting backwards from channel

40; that channel you can find by watching for the large voltage change across C115 as the loop jumps from channel 40 to channel 1.

As an aside, it's interesting to note that the rig can now be used as a crystalcontrolled calibrator which can be walked in precise 10-kHz steps across the bottom portion of 80 meters. The 3.600-MHz output on channel 36 can be zero beat with your crystal calibrator by adjusting the 10.240-MHz oscillator; then the PLL signals will be just as accurate on any of its channels as your calibrator is at 3.6 MHz.

With the PLL modifications complete and operating, the set should operate as an AM rig (into a dummy only!) from 27.925 to 28.365 MHz. By peaking up the receiver front end (T104 and T105) and connecting an antenna, you should be able to hear some CW signals, though without a bfo you won't be able to copy them. The transmitter can be peaked into a dummy load by adjusting L103, L102, T102, T103, L106, L109, and L110. You'll find that the first three adjustments mentioned are the sharpest tuning ones. I would suggest peaking everything up on 28.115 MHz (channel 16) since most of your operation will be within 100 kHz of that frequen-Cy.

The remaining steps in the basic CW conversion are the bfo addition, the AM to CW transmitter change, and the provision for fine tuning. These steps were covered in detail in the first article so will only be mentioned briefly here. The bfo is actually the 10.695-MHz transmit carrier oscillator, Q109, which can be turned on during receive by connecting the supply end of the 3.3k emitter resistor (R119) so that it gets 8.5 volts all the time in-

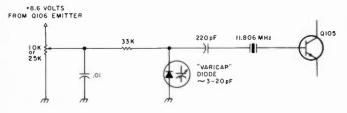


Fig. 7. Fine tuning with a varicap diode.

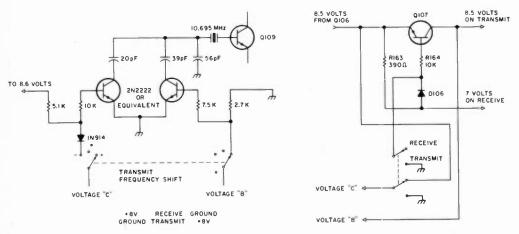


Fig. 8. (a) Circuit to provide a selectable frequency offset during transmit. (b) Circuit for manual T/R switching.

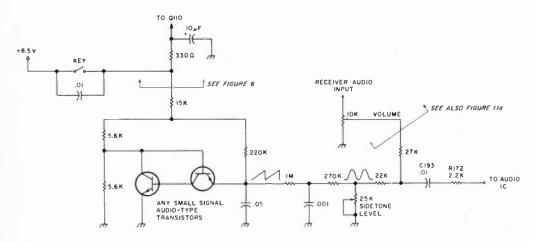


Fig. 9. Sidetone oscillator circuit.

WE SHIP WORLDWIDE WORLD WIDE AMATEUR RADIO SINCE 1950

Your one source for all Radio Equipment!

We Will Not Be Undersold Call: 212-925-7000



MURCH Model UT2000B

AEA Morse Matic, MBA-RO Morse Baudot-ASCII Reader Kitty Says: "Shop every- HT-1200,87-7/7 where, but come to Barry for our unbelievable YAESU low prices."

> FT-101ZD MARK III, FT-480R FT-707, FT-720RU, FT-720RVH, FT-902DM, YR-901-CW/RTTY



DRAKE TR-5, TR-7, R-7, L-7, L-15, & Theta-7000E



BIRD Wattmeters & **Elements** in stock

TEN-TEC Omni "C"









ASTRO 103 150A & 100 MXA **DIPLOMAT 150**



TOWERS & ANTENNAS

SANTEC

ST-144/UP

DIGITAL

FREQUENCY

COUNTER Trionyx-Model TR-1000 0-600 MHz

ICOM

IC2AT **IC3AT IC4AT**

Digimax-Model D-510 50Hz-1GHz

TEMPO

S1, S2, S4. S5

> YAFSII FT-208R


FT-708R

KDK FM-2025

MIRAGE

B-23, D-1010. B-1016

KANTRONICS Mini-Reader Field Day



SPECIAL! FTV-720 RU Mobile Transceiver 440-450 MHz (also available 430-440 MHz) \$299.00. FTV-720 RVH 144-148 MHz Super Special \$299.00. WHILE THEY LAST!

New York City's

EIMAC

3-500Z 572B, 6JS6C

12BYZA & 4-400A

AEA 440

LARGEST STOCKING HAM DEALER COMPLETE REPAIR LAB ON PREMISES

We Stock Yaesu Commercial Radios WE STOCK: KLM ANTENNAS, UHF & VHF AMPLIFIERS, NEW

MAIL ALL ORDERS TO BARRY ELECTRONICS CORP., 512 BROADWAY, NEW YORK CITY, NEW YORK 10012. BARRY INTERNATIONAL TELEX 12-7670 212-925-7000 TOP TRADES GIVEN ON YOUR USED EQUIPMENT.

AUTHORIZED DISTS, MCKAY DYMEK FOR SHORTWAVE ANTENNAS & RECEIVERS.

"Aqui Se Habla Espanol" ROBOT MODEL #800, BIRD WATTMETER, HY-GAIN, LARSEN, SHURE, KDK-2015R, TURNER, ASTATIC, VOCOM, VHF ENG. MFJ, KANTRONICS, AVANTI, CORDLESS TELEPHONES. POCKET SCANNERS, NYE, BENCHER, VIBROPLEX, ALPHA.

WE NOW STOCK COMMERCIAL COMMUNICATIONS SYSTEMS DEALER INQUIRIES INVITED. PHONE IN YOUR ORDER & BE REIMBURSED.


Amateur Radio Courses Given On Our Premises **Export Orders Shipped Immediately.**

stead of only when the rig is transmitting. The emitter of Q106 (the 8.5-volt voltage regulator) is a convenient source for this voltage. The circuit change is shown in Fig. 4.

Putting the transmitter on CW is almost as simple. First the modulator output is disconnected from the transmitter driver and final amplifier by the removal of diode D105 (located just behind the audio transformer). The transmitter stages are then powered by wiring the 12-volt line directly to what used to be the cathode end of the diode. The final and driver are class C amplifiers so they won't draw any current until driven and there is no need to switch this power line. It is prudent to keep a load on the audio power stage at all times, but at this point there is no load during transmit because the modulator function is disconnected. The microphone push-to-talk switch normally opens the speaker circuit during transmit and that should be rewired so that the lower end of the speaker is connected to ground at all times. The output transformer is also rewired so that the speaker circuit does not operate with a 12-volt bias. This step helps reduce speaker thumps caused by the 12-volt supply dropping when the transmitter is keyed. These modifications to the transmitter are shown in Fig. 5.

Finally, some provision must be made for keying the transmitter, and that is done by keying the B+ line feeding the transmit mixer as shown in Fig. 6. The RC filter added in series with the power lead softens the rise and fall times enough to give brisk but clickless keying.

The fine-tuning modification is shown in Fig. 7. The 11.806-MHz heterodyne os-



Back inside view. Note rear panel BNC for rf, miniature jack for external speaker DPST switch and male jack for external dc supply, and ac fuse for internal supply.

cillator is tuned over about a 4-kHz range with a varicap diode, thus giving after frequency multiplication a 12-kHz shift in operating frequency. If your junk box doesn't have any varicap diodes, you could substitute a 35-to-55-pF trimmer capacitor, but the diode is a neater method. Not all tuning diodes are the same and you may have to try several or put several in parallel in order to get the required frequency change. Notice that as the oscillator is moved around in frequency, the phase-locked loop will force the vco to move in step so that the output signal of the loop mixer (Q103) will not change in frequency.

At this stage of development the rig is ready to go on the air. Keep in mind that the zero-beat frequency is the transmit frequency and people will have a tendency to move in that direction. Once you realize that is happening, you can ask the other fellow to stay a kHz offset from your transmitting frequency, or you can simply move the finetuning knob a bit when you start to receive. That's a nuisance, but not really a big problem when you get used to it.

Stage Two — Some Convenience Features

There are a lot of features which can be added to the basic transceiver to increase operating convenience. The most appreciated will probably be a means of automatically offsetting the transmitter's frequency from the receiver's and the sidetone oscillator. The receiver performance can be increased considerably by removing the agc circuit-

ry, which is now responding to the bfo instead of the other station anyway, and controlling the rf and ifgains from a front-panel potentiometer. There are some changes which can be made to increase the sensitivity of the detector—mainly the removal of the noise limiter. Last but not least is the addition of an active audio filter to give the receiver some much needed selectivity.

The way to offset the carrier oscillator is shown in Fig. 8. If you examine the printed circuit foil closely, you'll find that this same technique was destined to be used on the 10.24-MHz oscillator as a receiver offset option. Somehow it seems more natural to move the transmitted frequency without affecting the receiver. Depending on the characteristics of in-



Race car communications demand the best from an antenna under some of the worst conditions. Split second decisions require reliable signals at exceptionally high speeds. That's why Larsen Antennas are used on race cars at the Indy 500. Because Larsen Antennas are designed to take high speed with minimal signal distortion. Proving they can travel in the fast lane without putting a drag on their performance. Larsen's precision tapered stainless steel whip provides maximum flexibility while minimizing radiation pattern distortion, giving you a clear consistent signal. And Larsen's

exclusive Kūlrod® plating, gives your antenna high conductivity to assure that maximum power goes into communicating — not heat.

That full measure of performance goes into our product integrity too. With a no nonsense warranty that won't slow you down,

So, whether you're following the racing circuit or a local rescue effort, you'll find Larsen Antennas will keep you ahead of the situation with dependable performance. Ask your favorite Amateur dealer to demonstrate how you can hear the difference with Larsen Antennas. Write for our free Amateur catalog.




IN USA: Larsen Electronics, Inc. 11611 N.E. 50th Avenue P.O. Box 1799 Vancouver, WA 98668 Phone: 206-573-2722

IN CANADA: Canadian Larsen Electronics, Ltd. 283 E. 11th Avenue, Unit 101 Vancouver, B.C. V5T 2C4 Phone 604-872-8517

Kūlrod® is a registered trademark of Larsen Electronics, Inc. in U.S.A. and Canada.

Kulrod® is a registered trademark of Larsen Electronics, Inc. in U.S.A. and Canada.





Bottom view. Power supply module in place. Rectangular object behind the transformer is the magnetic shield described in the text. Power supply connecting wires are left long enough to allow the module to be moved for circuit board servicing. Note that the cut-out portion of the chassis top allows for dc isolation of the PC board ground.

dividual crystals, there may be some changes required in the sizes of the 56, 39, and 20-pF capacitors. Those values with my crystal gave a ±700-Hz offset. The circuit shown is designed to be mated with voltages available from the break-in sequencing circuits described later. If you are going to use a mechanical switch for the transmit-receive changeover, then the circuit of Fig. 8(b) is an easy means of getting the two controlling voltages.

The circuit for the sidetone oscillator is shown in Fig. 9. There is nothing special about this circuit, but it does use few parts and draws only about .3 mA of current. The tone can be adjusted by changing the size of the 220k resistor if

desired. The oscillator generates a sawtooth which is a bit harsh-sounding, so a low-pass filter comprised of a 1 meg resistor, the .001-uF capacitor, and the 270k resistor is used to smooth out the waveform. There is nothing critical about any of these components or the transistors used and value changes of as much as 30% will probably go unnoticed.

Several changes were made to the detector circuitry to make it more suitable for CW use. The "before" and "after" schematics are shown in Fig. 10. Two changes are clearly needed: The S-meter and agc are removed because they now respond to the bfo signal instead of incoming Morse signals. This was particularly troublesome since the age insisted on keeping the receiver gain low, and so the first change is to control the agc line with a frontpanel 25k pot. (I had hoped that this control wouldn't be necessary and that the receiver could be set for maximum gain, but it turns out that strong signals on nearby frequencies, i.e., local CBers and worse, can cross-modulate the front end and show up in the audio output. This is probably due to using the 10.695-MHz bfo as much as poor front-end design. In the future, I want to try adding a proper 455-kHz bfo. but for now I can significantly reduce the problem by using the i-f gain control and switching when necessary to a horizontal dipole. Most CB operation is with vertical antennas, so the local operators are attenuated by 3 or 4 S-units when a horizontal antenna is used.)

Also removed from the detector circuit is the noise

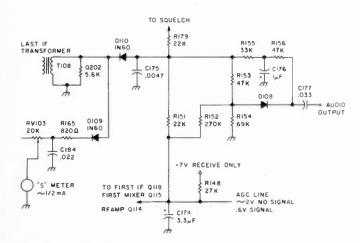


Fig. 10(a). Detector circuit before modification.

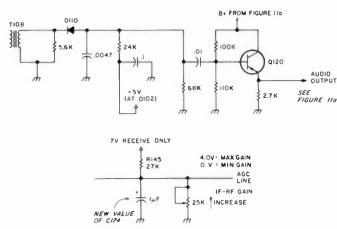


Fig. 10(b). Detector circuit after modification.

limiter consisting of R155, R156, C176, and D108. These components are in a rather clever arrangement which clips both low-level fuzz and high-level spikes. Interestingly, the circuit on the board is always wired up and operating and it was only the models which had the provision for turning the circuit off (by putting a switch in place of the jumper J106) that advertised the feature!

The squelch is also removed, but the squelch transistor, Q120, is rewired as an emitter-follower buffering the audio output signal. There are two reasons for this addition. It was found in the breadboard stage that the original volume control setup, a 50k pot from C177 to ground, was susceptible to picking up hum as I probed around the circuit board with a finger. The use of an emitter-follower makes it possible to have all of the wires leaving the board be lowimpedance lines, while at the same time the high-impedance portions of the circuit are kept physically small, which means that hum is much less of a problem. The emitter-follower is also a good interface between the detector and the active audio filter. As can be seen in Figs. 11(a) and 10(b), the same B+ decoupling circuit is used to power the active filter and emitter-follower. There is a lot of audio gain after these circuits and a well-filtered voltage source is a must to prevent audio oscillations.

The audio filter design is straight from Solid State Design for the Radio Amateur (an ARRL publication). A peaked low-pass characteristic was chosen because of its high attenuation above the cutoff frequency. Two sections are used, each with a Q near 5 and a cutoff frequency of about 800 Hz; the overall

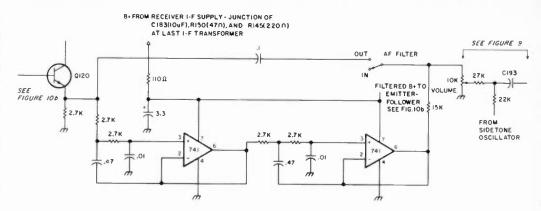


Fig. 11(a). Circuit diagram for active filter.

frequency response is shown in Fig. 11(b). The two op amps are operated between ground and the 12-volt supply, with the input signal being biased at 6 volts by the emitterfollower. This arrangement saves the several resistors which would otherwise be necessary to derive the bias voltage. The output of the filter is fed to the volume control through a 15k resistor, thus providing some attenuation to compensate for the peaking above unity gain which occurs at the cutoff frequency.

The 15k value was chosen so that the speaker level of an 800-Hz tone is approximately the same either with or without the filter being used. The resistor also serves the purpose of providing a highoutput impedance for the filter-when the filter is switched "out," what actually happens is that the low-impedance output of the emitter-follower attenuates the filter output into insignificance. The audio from the volume control is fed into the IC audio amplifier as indicated in Figs. 9 and 11. The filter is quite a help when the band gets crowded, often making otherwise impossible contacts easy copy. With the filter switched out, it is easy to quickly scan the band using only the channel switch since even signals several kHz from bfo zero beat can then be copied.

The rf voltmeter shown in the photographs was introduced simply by inserting parts into the proper holes on the circuit board. This was another feature not wired until the last stages of manufacture. The only departure I made from the Hy-Gain layout is the replacement of the variable resistor (Rv104) on the circuit board) with a fixed 15k unit. That gives about half scale on my meter, a .5-mA unit, with five Watts of output. You can change this as necessary to fit the meter you choose. The circuit, shown in Fig. 12, has a 10-uF capacitor to filter the rectified waveshape so that the pointer won't slam back and forth with keying.

Stage Three - Full Break-in

Full break-in CW operation is something that few newer hams have experienced, principally because many amateur transceivers are designed with sideband in mind and CW added as a "tack-on." With full break-in it is possible to hear the other fellow sending whenever your key is up, even in the middle of a letter. When the stations at both ends of a QSO have break-in capability, the conversation is

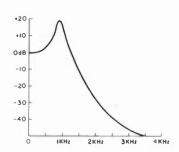


Fig. 11(b). Measured performance of filter.

very much more natural than the usual segmented contact. Break-in is also a good operating feature: It's much easier to make and continue QSOs under difficult conditions when you can hear what's going on during your transmission.

The big problem with getting a transceiver to operate full break-in successfully is the elimination of clicks and thumps in the receiver as the rig is switched rapidly between transmitting and receiving. Many things must occur in an ordered sequence as the rig is keyed. When the key is closed, the receiver must be biased off—the rf amplifier must be disabled, the ago turned down, perhaps an i-f stage muted as well. Any frequency offset in the vfo must be done before the

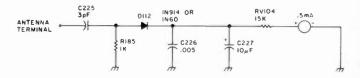



Fig. 12. Rf voltmeter added by putting parts into the appropriate positions on the PC board.



The power supply module removed from the main chassis to show construction. The aluminum bracket is 1/8" thick and transfers the power dissipated from the IC regulator into the main chassis.

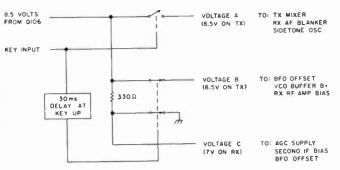


Fig. 13(a). Block diagram of break-in timing system shown in receive mode. Note that voltage C is inverse of voltage B.

transmitter comes on, and some sidetone must be inserted into the audio amplifier. The rf envelope must come up smoothly to avoid over-the-air clicks. When the key is raised, nothing should happen until the rf output has smoothly died away; then the vfo shift must be reinstituted and the receiver reactivated. Most importantly, all of

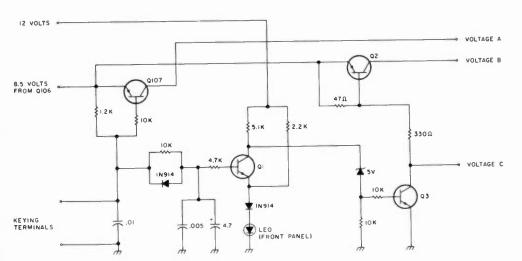


Fig. 13(b). Schematic diagram of break-in timing system. The transistors are general-purpose low power types.

these big shifts in operating condition should occur rapidly, yet without causing undue disturbances in the output audio. Ideally, the operator listening to the receiver would hear his own keying just as if it were coming from another station over the air. A very good break-in system is difficult to come by, and the circuits worked out for this application, while not providing perfect break-in, certainly provide acceptable performance.

The heart of the break-in circuitry, shown in Fig. 13, requires the addition of three transistors labeled Q1, Q2, and Q3. When the key is closed (keying current is 7 mA, which should be compatible with any keyer), Q107 is turned on directly and its output turns on the transmitter and turns off the receiver audio with a circuit which will be described shortly. The grounded keying terminal also provides a rapid discharge path for the 4.7-uF capacitor. Notice that while this capacitor can discharge through the signal diode, it must recharge more slowly through a 10k resistor. That inequality will provide a 30-ms recovery delay to keep the receiver off until the transmitter output has decayed completely away. The voltage across the 4.7-uF capacitor drives the base of Q1, and the emitter of that transistor is biased at about 2.4 volts by a forward-biased diode and an LED (which serves double duty as a front-panel power indicator). As the voltage at the base of Q1 rises and falls past 3 volts or so, the transistor turns on and off, switching in turn Q2 and Q3. The timing waveforms are shown in Fig. 13(c), with the exception of voltage B, which does pretty much the opposite of voltage C. The important fact to note is that while all three of these controlling voltages switch simultaneously at keydown, only the collector voltage of Q107 switches immediately at key-up. As shown in Fig. 13(c), the 30-ms delay gives plenty of time for the transmitter to get off the air before the receiver is turned back on. Also indicated in Fig. 13(b) and Fig. 16 is where the three controlling voltages go in the rig as a whole.

The sequencing circuits just described give plenty of receiver protection during keying, but unfortunately they are not thumpless. Some additional quieting was achieved with the addition of the simple audio blanker shown in Fig. 14. I've used this system for several months and find its performance quite acceptable. Being a bit of a perfectionist, however, I have looked into the reasons for the remaining thumps. The complete cure would seem to require a soft exponential transition of perhaps 10-ms time constant on all of the keying waveforms controlling the receiver. The rf amplifier bias, second i-f bias, and agc line inputs are relatively easy to filter by the addition of the proper capacitors, but vco buffer B+ must be powered from a low-impedance source during transmit and so would require either the addition of another transistor or a change in the timing circuits to ensure that the receiver is off when buffer B+ is stepped up or down. Turning the receiver off exponentially may require a different sequencing circuit in any case to delay the transmitter turn-on. The system described in Fig. 13 works fine, but if you enjoy experimenting, you might look into some variations.

One last hint on reducing keying noise: Be sure to return the speaker ground wire to the circuit board as closely as possible to the ground pin of the audio IC. This will be pin 2 if the IC is a BA521 or pin 9 if it is a TA7205. Otherwise, the heavy transmitter keying current (around 1 Amp) can couple into the speaker wiring and cause a click that is not muted by the receiver gain control.

Odds and Ends—Power Supply, Cabinet, Future Work

All in all, this makes a very nice little CW rig. The only reason it might be classified as a toy is that it is so inexpensive to get on the air. If your junk box contained several old transistor radios, the total cash outlay for the project to this point should be something less than \$20. I built the rig to this level and used it for about a month before deciding on a cabinet. The construction for the final enclosure is pretty well explained by the photographs. The board was mounted into the top surface of a 7" \times 7" \times 2" chassis, front, back, and bottom plates were added, and a U-shaped cover was fabricated to form the top and sides. A $2\frac{1}{2}$ " × 4" oval speaker rescued from a junk TV set was mounted behind a grid of holes drilled in the top of the U. The holes were drilled using a piece of scrap perfboard as a guide-that made it easy to get such a nice even array. A piece of thin black cloth contact-cemented over the holes from the rear (after painting the box) protects the speaker from dust and dirt. The U-shaped piece happens to be a section cut from a large steel chassis bottom plate so I was able to solder nuts to the underside as anchors for the speaker mounting clamps.

It is certainly a convenience to have a built-in acoperated power supply, and with any number of excellent IC regulators available for a couple of

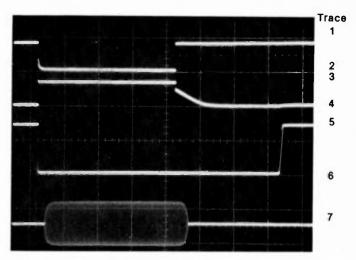


Fig. 13(c). Timing waveforms. Horizontal scale is 10 ms per division; character shown is one dot at 30-wpm rate. Trace 1 is key-up position; 2 is key down; 3 is +8 volts and 4 is ground (voltage A, Q107 collector); 5 is +8 volts and 6 is ground (voltage C, Q3 collector); 7 is rf envelope output, 50 volts/div., 62-Ohm dummy load.

dollars, it seemed a shame to tie up a bench supply. The power supply shown in the photographs was built around a transformer and regulator found in my junk box. The circuit suggested in Fig. 15 will fit in the same space and shouldn't cost more than \$15 if you buy all new parts.

As can be seen in the photographs, the power supply is built as a separate module. The aluminium bracket is fashioned from part of an old 1/8" thick rack panel and fits up against the insides of the main chassis which then serves as a heat sink. To provide for portable opera-

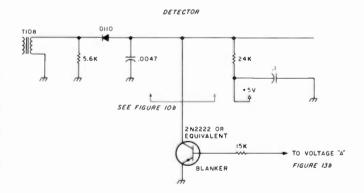


Fig. 14. Audio blanker circuit.

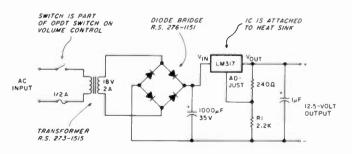



Fig. 15. Suggested circuit for ac-operated power supply. Output voltage should be no lower than 12 to 12.5 volts at 1.5 Amps of load current. Output voltage may be adjusted by making small changes in R1.



The rear panel. The antenna shield is ac coupled to the circuit board ground. Note the isolating washer around the external speaker jack.

tion with an external 12-volt battery, a DPDT switch and male jack are mounted on the rear of the set to select the desired power source. Note in Fig. 16 that the power switch on the back of the volume control is also a DPDT unit and that this allows switching of both the ac and dc power lines so that the switch will work with either internal or external supplies.

What is not clear in the photographs or schematics is that the entire enclosure is isolated by capacitors from the circuit board's dc ground. This feature could prevent some fireworks if you used the rig in a car with a positive ground electrical system! The dc isolation is provided for on the board by separate foil mounting pads, but you have to be careful to use isolating washers when mounting the key and headphone jacks.

While on the subject of power supplies, a word or two about dc supply voltage is in order. The transmitter rf output will vary from set to set because of transistor differences, but it will always go up with increased supply voltage. With my transmitter, 11 volts gives 3 Watts, 12 volts gives 4 Watts, 14 volts gives 5 Watts, and 15 volts gives 5.5 Watts of transmitter output. My power supply is set to deliver 12.7 volts on receive and this falls to 12 volts on transmit because of the 1.5-Amp current drain. Going to a 15-volt supply would provide an extra Watt and a half of output, but that is only 1.4 dB or less than 1/4 of an S-unit worth of signal gain. You will notice in the photographs that the output transistor's heat sink is not attached to the cabinet wall as intended for the CB application. With a 12-volt supply, the final stage input is about 11 Watts, and with 4 Watts of output power, that leaves 7 Watts of heat former with a $2\frac{1}{2}$ " \times $3\frac{1}{2}$ "

to be dissipated by the heat sink. After a long transmission, the heat sink gets warm to the touch though not uncomfortably so. Higher input power would probably require that some attention be paid to this heat sink as well as the power supply. All in all, it doesn't seem worth the trouble for less than 1/4 of an S-unit.

Whenever a power transformer is mounted in close proximity to sensitive circuits, the possibility exists of magnetically coupling 60-Hz hum into the signal path. For this reason, the transformer was mounted as far as possible from the audio section of the printed circuit board. Despite this precaution, there was a noticeable amount of hum modulating the received signals whenever the internal supply was used. This problem was completely cured by shielding the circuit board from the trans-

plate of sheet steel. As can be seen in the under-chassis photograph, this shield is mounted directly between the power transformer and the circuit board with a slightly larger rectangle of thin cardboard between the shield and circuitry to prevent shorting the PC runs together. The longer wire ends protruding below the PC card were also trimmed with a pair of side cutters to keep them from wearing their way through the cardboard. The shield is held in place by a nut soldered to one corner which is engaged by one of the screws holding the circuit board to the chassis.

The conversion steps described in this article are mostly simple circuit changes, but they often reguire the addition of several parts to the modified circuit. If you haven't worked much with printed circuit boards, you may wonder how additional parts can be added to an existing foil pattern. Actually, there are several ways to accomplish that feat.

First, there are lots of unused foil islands on this board. Most of these were supposed to be used in the addition of optional features and so are available to use when making circuit additions.

Next, there is a lot that can be done to add parts by modifying existing foil runs. Often in changing a circuit a long foil run is freed up when the component or circuit at one end is no longer needed. A sharp knife can be used to cut and remove a short section to open the circuit, and then the remainder of the run can be sectioned into several other islands. To make connection to these islands, a small hole can be drilled next to the foil (runs are so narrow that drilling a hole through them can ruin them) and the paint scraped off the copper to permit soldering.

SOME BASIC MATH



START WITH THE FANTASTIC ATR-6800 SYSTEM FOR RTTY/CW...



"BASIC" COMPUTER LANGUAGE

MICROLOG ATR-68



COMMUNITY MAILBOX



CONTEST DUPE SHEET



MESSAGE EDITOR



24K BATTERY-BACKED MEMORY

- Write and load programs in easy to use "BASIC".
- Enter, store, replay, delete etc. individual messages remotely.
- Did you work him or not? When? etc. or use for personal station log.
- Create perfect message quality text with editing capabilities.
- Never lose your MAILBOX, station LOG, DUPE sheet or program. 24K = 24576 characters.

The most complete communications system available today (or for years to come!)

With the addition of this one internal multi-function board and basic module to your ATR-6800, ALL of the above features are available, as well as the superior RTTY/CW performance in one attractive RFI PROOF package.

Factory installed for \$599, contact us for scheduling at 18713 Mooney Dr., Gaithersburg, Md. 20879. Tel. 301-258-8400. ATR-6800 with 9" video \$2,495.

MICROLO

INNOVATORS IN DIGITAL COMMUNICATIONS

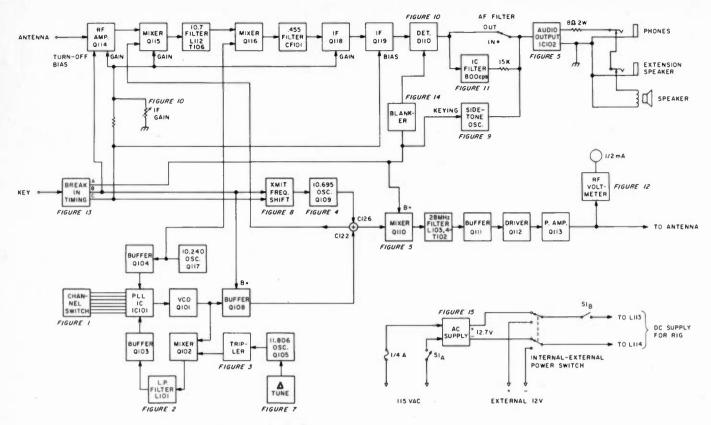


Fig. 16. Block diagram of the converted transceiver.

Be sure to leave the section of copper long enough that the whole strip won't come unglued when you solder to it. Remember that for modification purposes the primary need is for component support since the actual circuit connections can be made with small insulated jumpers. To provide adequate support, it is not necessary that each of a component's leads be anchored to the foil. It is quite acceptable, for example, to have a small resistor standing upright with only one end actually soldered to the board and the top end connected elsewhere with a jumper.

It is also possible to make connections by soldering new leads to other wires where they come out on the top of the circuit board, though this technique is less desirable because it can mean that to disconnect one component may require unsoldering several.

The principal thing to remember when you're look-

ing for a way to add a component is that you're modifying the board, not manufacturing it. Amateurs often unconsciously accept the manufacturer's techniques as ideal standards when actually the manufacturer laid out the board the way it is only so that it could be built efficiently and reliably by the people and machines on his production line. The techniques suggested here, while certainly not as efficient in construction time, can be just as reliable as the manufacturer's if they are applied neatly and carefully. Take the time to make good neat solder joints. If a part seems loose on top of the board or a component wire has to support a heavy mass, use a dab of epoxy to help carry the load. A lot of the problems I had with these boards were due to something like a support wire on one of the output coils coming loose on the underside of the board and causing intermittent open circuits. A little care in construction can make a big difference in reliability.

This project got started because the basic circuit board was so cheap that I just had to find a use for it. The guiding philosophy has been to keep the cost down by avoiding expensive or exotic parts. There are no crystals to be ordered and no strange ICs you have to mail away for; if your junk box doesn't have what you need, the local parts store probably does. This design approach has produced a rig whose performance is better than I had expected. but there are still improvements to be made by the experimenter. The thing which has the biggest payoff potential is an improved bfo. The 10.695-MHz technique works, but the bfo signal passes through all of the i-f stages of the receiver and that puts a limit on the i-f gain usable (before the receiver chokes on its own bfo) and probably generates some spurious responses as well. A bfo at 455 kHz has several advantages aside from the i-f considerations: The detector stage could be replaced with one of the simpler product detectors for better linearity, a separate ago detector could be included and the agc put back into service, and (though much less important) the S-meter could be hooked back up. There are two ways to go about adding the bfo-with and without a crystal. If you have or can get a 455-kHz crystal, you're all set; otherwise, you might try making a free-running oscillator with an old i-f transformer. The free-running version may work fine-after all, the frequency is low and drift certainly isn't the problem it used to be in the vacuum tube days.

In closing I would like to express my appreciation for the photography and help with the text tendered by Steve W1GSL. In a project of this size, it is easy to get lost in small details, so an impartial but informed observer is an invaluable aid.

NEW! AZDEN * **★ AZDEN** NEW! **★ AZDEN NEW!** * AZDEN

THE GIANT COMPANY

REVOLUTIONIZES THE STATE OF THE ART

AWE AND AZDEN. INTRODUCE THE BRILLIANT NEW PCS-2800

MICROCOMPUTER CONTROLLED

SUPERIOR COMMERCIAL GRADE

FM TRANSCEIVER



COMPARE THESE FEATURES WITH ANY UNIT AT ANY PRICE

- FREQUENCY RANGE: Receive and transmit: 28.000 to 29.995 MHz, 10KHz steps with built-in - 100 KHz repeater offset.
 ALL SOLID STATE-CMOS PL DIGITAL SYNTHESIZED.
 SIZE: UNBELIEVABLE! ONLY 6 3/4" > 2 3/8" x 9 3/4".COMPARE!

- MICROCOMPUTER CONTROLLED: All scanning and frequencycontrol functions are performed by microcomputer.

 DETACHABLE HEAD: The control head may be separated from the
- radio for use in limited spaces and for security purposes.

 SIX-CHANNEL MEMORY: Each memory is re-programmable.
- Memory is retained even when the unit is turned off.

 MEMORY SCAN: The six channels may be scanned in either the "busy" or "vacant" modes for quick, easy location of an occupied or unoccupied frequency. AUTO RESUME. COMPARE!
- FULL-BAND SCAN: All channels may be scanned in either "busy" or "vacant" mode. This is especially useful for locating repeater frequencies in an unfamiliar area. AUTO RESUME. COMPARE! INSTANT MEMORY-1 RECALL: By pressing a button on the microphone or front panel, memory channel 1 may be recalled for
- immediate use
- MIC-CONTROLLED VOLUME AND SQUELCH: Volume and squelch can be adjusted from the microphone for convenience in mobile operation
- DIRECT FREQUENCY READOUT: LED display shows operating frequency, NOT channel number. COMPARE!
 TEN (10) WATTS OUTPUT: Also 1 watt low power for shorter

- distance communications. LED readout displays power selection when transmitting
- DIGITAL S/RF METER: LEDs indicate signal strength and power outpur. No more mechanical meter movements to fall apart!
 LARGE ½-INCH LED DISPLAY: Easy-to-read frequency display
- minimizes "eyes-off-the-road" time.
 PUSHBUTTON FREQUENCY CONTROL FROM MIC OR FRONT
- PANE_: Any frequency may be selected by pressing a microphone or fror t-panel switch.
- SUPERIOR RECEIVER SENSITIVITY: 0.28 uV for 20-dB quieting. The squelch sensitivity is superb, requiring less than 0.1 uV to open. The receiver audio circuits are designed and built to exacting specifications, resulting in unsurpassed received-signal intelligibility
- TRUE FM, NOT PHASE MODULATION: Transmitted audio quality is optimized by the same high standard of design and construction as is found in the receiver. The microphone amplifier and com-
- pression circuits offer intelligibility second to none.

 OTHER FEATURES: Dynamic Microphone, built in speaker, mobils mounting bracket, external remote speaker jack (head and
- radio) and much, much more. All cords, plugs, fuses, microphone hanger, etc. included. Weight 6 lbs.

 ACCESSORIES: 15' REMOTE CABLE....\$29.95. FMPS-4R A/C POWER SUPPLY....\$39.95. TOUCHTONE MIC. KIT....\$35.95. EXTERNAL SPEAKER....\$18.00.

ELECTRONICS ORDER NOW TOLL FREE ATEUR-WHOLESALI

8817 S.W. 129th Terrace, Miami, Florida 33176 Telephone (305) 233-3631 ● Telex: 80-3356 U.S. DISTRIBUTOR DEALER

INQUIRIES INVITED

CREDIT CARD HOLDERS MAY USE OUR TOLL FREE ORDERING NUMBER.



Featuring:

1200 BAUO OPERATION. Not limited to 110 baud because of timing loops. 60, 66, 75 & 100 W.P.M. Plus 110, 150, 300, 600 & 1200 baud operations possible.

FLEXIBILITY OF OPERATION. Instantly change: Baud Rates; Program Mode (ASCII/Baudot); Program Status.

SPLIT SCREEN VIDEO. Transmit & receive data displayed separately.

displayed separately.

REAL TIME. Automatic CW/ID without user intervention. Automatically updates at end of month

or year.

CROWN MicroProducts

Other features include:

- Two Serial Ports
- Fourteen Buffers
- Automatic CW/ID
- Transmit Control
- Selective Call Feature
- Error Correction & Editing
- Word Wraping
- Easy to Interface
 30 Day Unconditional
- 30 Day Unconditiona Guarantee
- Hardware Requirements:
 TRS-80 Model I or III 16K
 EXTERNAL TERMINAL UNIT
 REQUIRED

606 State Street, P.O. Box 892-R • Marysville, WA 98270 • (206) 659-4279

MORGHIN

1/2-size (75M only 66')

Multi-Band (5, 4, 3 bands) 80/75M thru 10M

Broadbanded - no traps used

Prices start at \$82.50



THE MOR-GAIN HD DIPOLES are the most advanced, highest performance multi-band HF dipole antennas available. Patented design provides length one-half of conventional dipoles. 50 ohm feed on all bands, no tuner or balun required. Can be installed as inverted VEE. Thousands in use worldwide. 22 models available including two models engineered for optimum performance for the novice bands. The Mor-Gain HO dipoles N/T series are the only commercial antennas specifically designed to meet the operational requirements of the novice license. Our 1-year warranty is backed by nearly 20 years of HO dipole production experience.

For detailed 10-page brochure, write or phone directly to **MOR-GAIN**, P.O. Box 329T, Leavenworth, Ks. 66048, Tel. (913) 682-3142.

MORGAIN

NEW PRODUCTS FROM HAL-TRONIX

2304 MHz DOWNCONVERTER5

The above models complete with high-quality drilled I'C boa all electronic components, etc., with 15-page manual.

Note: Any of the above, factory wired, \$50 additional

POWER SUPPLIES FOR THE DOWNCONVERTERS:

SHIPPING INFORMATION

ORDERS OVER \$20.00 WILL BE SHIPPED POSTPAID EXCEPT ON ITEMS WHERE ADDITIONAL CHARGES ARE REQUESTED ON ORDERS LESS THAN \$20.00 PLEASE INCLUDE ADDITIONAL \$1.50 FOR HANDLING AND MAILING CHARGES. SEND SASE FOR FREE FLYER.

"HAL" HAROLD NOWLAND
W8ZXH

TOUCHTONE DECODER KITS

HAL 567-12: single line in, 12 lines out, complete with 2-sided plated-through G-10 board and all components. Uses seven 567's and three 7402's \$39.95

HAL 567-16: single line in, 16 lines out, complete with 2-sided plated-through G-10 board and all components; includes 22-pin edge connector. Uses eight 567's and four 7402's. (See construction article in April 1981 Radio & Electronics for complete writeup.)..........\$69.95

TOUCHTONE ENCODER KITS

HAL ECD-12: 3 × 4 twelve-character encoder utilizing the ICM 7206 Intersil chip. Kit comes complete with both LED and audio-coupled outputs (speaker included). With aluminum anodized case \$29.95



-31 HAL-TRONIX

P. O. BOX 1101 SOUTHGATE, MICH. 48195 PHONE (313) 285-1782

GOTHAM **ANTENNAS**

(305) 294-2033

SMALL LO	T TRAP DIPOL	ES	V 417
MODEL	BANDS	LGTH	PRICE
TSL 8040	80.40	78	\$49.95
TSL 4020	40.20.15	40	\$47.95
SMALL LO	TSHORTENE	DIPOLES	6
SL-8010	80.40.20. 15.10	75	\$59.95
SL-160	160	130	\$36.95
SL-80	80	63	\$35.95
SL-40	40.15	33	\$34.95
FULL SIZE	PARALLEL DI	POLES	
FPD-8010	80.40.20. 15.10	130	\$49.95
FPD-4010	40.20.15.10	63	544.95

NEW! PORTABLE VERTICAL! IDEAL FOR APARTMENTS, CAMPING, TRAILERS!

			-
		No Radials. Legal Limit.	
MODEL PV-8010	BANDS 80-10	HGHT	PRICE 559.95
	-	THAM ALL B	AND
VEDTICAL	6		

V-160	160.80.40.20.	23	\$39.95
	15.10.6		
V-80	80.40.20	23	\$37.95
	15,10,6		
V-40	40.20.15.10.6	23.	\$35.95

FAMOUS GOTHAM QUADS

2 Elements - 3 Bands Complete \$119.95 CHAMPIONSHIP GOTHAM BEAMS

Full Size Complete from \$79.95 DEALER INQUIRIES INVITED

CALL OR SEND LARGE SASE FOR CATA-LOG. Shipping: Dipoles & Verticals \$2.50 USA:57.00 Canada: \$5.00 FPO, APO Beams & Quads Shipped UPS or Freight Collect. Fla. add 4% Sales Tax

1415 First St. • Key West, FL 33040

MFJ/Bencher Keyer Combo

Deluxe MFJ Keyer fits on Bencher Paddle. Curtis 8044 IC. lambic. Adjustable weight, tone, volume, speed. Semi and automatic modes. Solid state keying. RF proof.



MFJ-422 Combo

The best of all CW worlds - a deluxe MFJ Keyer in a compact configuration that fits right on the Bencher iambic paddle! You can buy the combination or just the keyer for your Bencher.

New MFJ Keyer-small in size, big in features. Curtis 8044 IC, adjustable weight and tone, front paliel volume and speed controls (8-50 wpm). Built-in dot-dash memories, Speaker, sidetone, and push button selection of semi-automatic/tune or automatic modes

Ultra-reliable solid state keying: grid-block, cathode and solid state transmitters (-300 V, 10 mA max., +300 V. 100 mA max.). Fully shielded. Uses 9 V battery or 110 VAC with optional adapter, MFJ 1312, \$9.95.

Beautiful functional engineering. The keyer mounts on the paddle base to form a small (4 1/8 x 2 5/8 x 5 1/2") attractive combination that is a pleasure to look at and use.



MFJ-422X Kever only

The Bencher Paddle is a best seller. Fully adjustable gold-plated silver contacts, lucite paddles, chrome plated brass, heavy steel base with non-skid feet.

Order from MFJ and try it - no obligation. if not delighted, return it within 30 days for refund (less shipping). One year unconditional guarantee.

Order today. Call toll free 800-647-1800. Charge VISA, MC or mail check, money order for amount indicated plus \$4.00 each shipping and handling. Enjoy CW. See dealer or call MFJ now.

CALL TOLL FREE ... 800-647-1800

Call 601-323-5869 in Miss., outside continental USA or for technical info., order/repair status.

ENTERPRISES, INCORPORATED

Box 494, Mississippi State, MS 39762

ASSOCIATED RADIO

8012 CONSER BOX 4327 **OVERLAND PARK, KANSAS 66204** 913-381-5900

BUY—SELL—TRADE



All Brands New & Reconditioned



YOU WANT A DEAL — WE WANT TO DEAL **CALL NOW!!!**



SAVE-SAVE-SA

VISA'

NOTE: SEND \$1.00 FOR OUR CURRENT CATALOG OF NEW AND RECONDITIONED EQUIPMENT SEND \$1.00 FOR OUR WHOLESALE LIST OF UNSERVICED & OVERSTOCK ITEMS. SEND \$2.00 FOR BOTH. THEY WILL BE MAILED SEPARATELY.

Hands Across the Water

-CW lives on historic Cape Cod

The operator casually twirls the passband control of a \$7,000 Watkins-Johnson receiver as he peels another CW signal off the side of a noisy pileup. He's been at it—slapping out 20-word-per-minute CW—for almost eight hours now. Soon his shift will be over and someone else will take his place.

As he concludes another contact, he habitually spins the antenna switch, sam-

pling the various rhombics he uses for receiving while trying to pull yet another signal up out of the pack that has zero-beat on top of him. Europe, the Med, the Persian Gulf, Africa, the South Atlantic—as the rhombics click by, one signal finally surfaces above the rest.

Tapping his bug in response, the operator keys his remote transmitter. From the shore of a sleepy tidal marsh green with sea grass five miles away, his antennas—mostly doublets, dipoles, and curtains—march out toward the rolling Atlantic. Two 4-500s drive two 4-500os and his

signal is easily heard on the other side of the world.

After a brief exchange of formalities, the text of a message is passed between another ship at sea and the largest and oldest commercial CW station still operating in the United States: RCA Globecom's WCC. In a few minutes the shift will end, the paddle will be passed, and another watch in the life of a professional CW operator will come to an end on Cape Cod.

Back In Time

Visiting WCC, RCA's marine message-handling station in the town of Chatham, Massachusetts, a good ways out on Cape Cod, is like taking a trip back through time. Once there, you're back in the Golden Age of shortwave radio communications. The rustic ivy-covered brick buildings, erected by the Marconi Company in 1914 (only eleven years after the first transoceanic radio

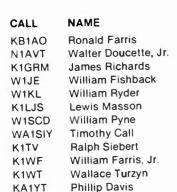


Fig. 1. List of hams working at WCC.

W4GFX

Robert Norloff



Fig. 2. In this rustic, ivy-covered building with a history as long as radio communication itself, 900 messages a day are handled by 21 professional CW operators, almost half of whom are hams.

38 73 Magazine • July, 1982



808 N. Main • Evansville, II	N 47711
AEA MBA-RO Reader MBA-RO Rev/Code Conv. Xmt MM-2 MorseMatic Ultimate Keyer CK-2 Contest Memory Keyer KT-2 Keyer/Trainer Isopole 144/220 MHz ARRL	\$269.00 349.00 125.00 90.00 81.00 35.00
Handbook Ant. Book new & improved Large assortment of publications ALLIANCE	\$10.00 8.00 call
HD73 (10.7 sq. ft.) Rotator U-100 Small Rotator ALPHA-DELTA	\$99,00 45.00
R-T200W Lightning Protector HV 2KW Lightning Protector AMECO Amateur Radio Theory Cours ASTRON	\$29.00 32.00 se \$6.75
RS7A 5-7 Amp Power Supply RS12A 9-12 Amp RS20A 16-20 Amp RS20M 16-20 Amp RS35M 25-35 Amp RS35M 25-35 Amp RS35M 25-35 Amp w/meter AZDEN PCS 3000/300 Most accessories in stock B&W Folded Dipole (Super Antenna) BASH Study Guides BENCHER BY-1 Paddle BUTTERNUT HF6V CUSHCRAFT	\$49.00 69.00 89.00 109.00 135.00 149.00 \$289.00 call \$135.00 \$9.95 \$36.00 \$99.00
A3 Tribander 3 EL A4 Tribander 4 EL 214B 14 EL 2 Mtr Boomer 32-19 19 EL 2 Mtr Super Boomer Many others in stock DAIWA	\$169.00 209.00 65.00 79.00 call
CNA 2002 2.5KW Auto Tuner CNA 1001 .5KW Auto Tuner CN 520 1.8-60 MHz Small Mtr. CN 620B 1.8-150 MHz Mtr DRAKE	\$425.00 299.00 63.00 110
TR7A Xcvr TR5 Xcvr	call
ENCOMM (SANTEC) ST-144/uP ST-440/uP All accessories in stock	\$295.00 call call
HAL CT2100 Terminal KB2100 Keyboard CWR 685A TeleReader	\$695.00 159.00 875.00
HY.GAIN TH7DX7 EL Tribander TH3 MK3S 3 EL Tribander V2 2 Mir Vertical "Excellent" HAM IV Rotator 15 sq. ft. Talliwister Rotator 20 sq. ft. HDR.300 25 sq. ft. Many others in stock	\$339,00 199,00 36,00 169,00 239,00 389,00 call
730 Excellent Rig! PS15 Power Supply PS20 Heavy Duty PS/Spkr 251A 2 Mtr All Mode 290A 2 Mtr All Mode 25A 2 Mtr Very Small Mobile 2 AT 2 Mtr Hand Held Large stock of xcvrs & accessories	\$1140.00 699.00 135.00 195.00 549.00 429.00 305.00 235.00 call
KLM KT34A 4 EL Tribander KT34XA 6 EL Tribander "Beautiful Ant KANTRONICS	\$309.00 1.'' 469.00
Interface Mini-Terminal Rcv/Code Conv. Xmt LARSEN NLA 150MM 2 Mtr Mag. MFJ	\$169.00 269.00 \$39.00
MFJ 496 Keyboard 941C Tuner 1040 Preamp Huge Stock! Call for Discount! MIRAGE	\$289.00 81.00 90.00
B23 B108 B1016 B3016 HF/VHF Meters (5% accuracy) SHURE	\$79.00 155.00 239.00 205.00 100.00
444D Very Nice Mic! TEN-TEC 546 Omni C	\$48.00 \$975.00
580 Delta 525 Argosy All accessories in stock	679.00 439.00 call

🔗 812-422-0231 MON-FRI 9AM-6PM . SAT 9AM-3PM

Write for our new and used equipment list

MFJ CW/SSB/Notch Filters

MFJ-722 ALL MODE audio filter for CW/SSB has tunable 70 dB notch, no ring 80 Hz CW bandwidth, steep SSB skirts (18 poles total), 2 watts for speaker plus more.



All mode versatility:

razor sharp CW and steep-skirted SSB filtering with tunable notch eliminates QRM.

New super-selective filter. The new MFJ-722 'Optimizer'' offers razor sharp, no ring CW filtering with switch-selectable bandwidths (80. 110, 150, 180 Hz centered on 750 Hz), steep-skirted SSB filtering, and a 300-3000 Hz tunable 70 dB notch filter with adjustable bandwidth.

The 8-pole (4 stage) active IC filter gives CW performance no tunable filter can match (80 Hz bandwidth gives -60 dB reponse one octave from center and up to 15 dB noise reduction). The 8 pole SSB audio bandwidth is optimized for reduced sideband splatter and less QRM (375 Hz highpass cutoff plus selectable lowpass cutoffs at 2.5, 2.0 and 1.5 KHz, 36 dB/octave rolloff). Measures 5x2x6". New Model MFJ - 723, (\$49.95), is similar to the

722 but is for CW. Has a 60 dB notch tunable from 300 to 1200 Hz. Measures 4x2x6'

Other models: MFJ - 721, \$59.95. Like 722, less notch. MFJ - 720, \$39.95. Like 723, less notch.

Versatile, all models plug into the phone jack, provide 2 watts for speaker or can be used with headphones. All require 9-18 VDC or 110 VAC with optional adapter, MFJ-1312, \$9.95.

Order from MFJ and try it-no obligation, If not delighted, return it within 30 days for refund (less shipping). One year unconditional guarantee.
Order today. Call toll free 800-647-1800. Charge

VISA, MC or mail check, money order for amount indicated plus \$4.00 each shipping and handling. Enjoy improved readability, order now.

CALL TOLL FREE ... 800-647-1800

Call 601-323-5869 in Miss., outside continental USA or for technical info., order/repair status.

ENTERPRISES, INCORPORATED

BOX 494, MISSISSIPPI STATE, MS 39762-47

SATELLITE SYSTEM HEADQUARTERS Don't wait. Get Your TVRO System TODAY!

- · Receivers featuring the DEXCEL and Automation Techniques units
- Modulators
- Complete System ready to install from
- Call today for more information



CHAPARRAL "Super Feed" feed horn \$85.00



DEXCEL 120 low noise amplifiers \$495.00



SATELLITE ANTENNAS

MDS POWER SUPPLIES \$35.00

1900 to 2500 MHz Microwave Downconverters Kit.....\$28.50 Assembled.....\$48.50

ALSO AVAILABLE Commercial M.D.S. System \$169.95 SLOTTED ARRAY ANTENNA \$28.50

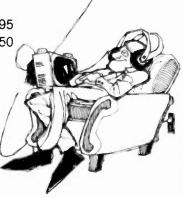
PB RADIO SERVICE

1950 E. PARK ROW • ARLINGTON, TX 76010

CALL ORDER DEPT. TOLL FREE

(800) 433-5169 FOR INFORMATION CALL (817) 460-7071








Fig. 3. At a remote transmitter site on the edge of a tidal marsh, WCC's antennas march out toward the Atlantic Ocean. These doublets and dipoles are fed with 10 kW of rf on 6, 8, 12, 16, and 22 megahertz.

message was sent from nearby South Wellfleet), are still intact. Most stand vacant now, victims of a technology to which they helped give birth. One, however, is as busy as ever.

Though methods of longrange radio communications have changed drastically during the last 60 years, the nobility of WCC remains. This station, which once provided weather information for Charles Lindbergh, maintained contact with Richard Byrd on his illfated trek to the pole, and monitored, then lost, Amelia Earhart's distant transmissions, has survived. And, in spite of the pressures for modernization, development, and progress surrounding them, these buildings, like the CW they shelter, are holding their ground in 1982

What impresses most on a visit to WCC is the fact that in this high-speed, packet radio, orbiting-satellite world we live in, there is still a place where the Morse code is hammered out twenty-four hours a day, for a profit.

Edgar Hammons, manager of WCC: "Well, though we've seen a gradual decline over the last four years in the number of CW messages we handle, we're still quite busy." Though it

may be on the decline, the WCC CW traffic list is, nonetheless, impressive. During the course of one twenty-four-hour operating day, 900 messages will be handled by WCC—most of them on CW. In rotating shifts, the station's 21 CW operators provide thousands of ships at sea with a reliable and inexpensive means of contacting their home offices.

"Satellites and digital communications are fine," says Hammons, but, he adds, "they are also extremely expensive to install and maintain." A modern shipboard satellite terminal can cost a ship owner over \$50,000. As a result, many owners cling to CW and WCC as their only reliable communications link.

In addition to conventional CW. WCC offers customers with the proper equipment SITOR communications services. SITOR (Simplex Telex Over Radio) operates as an answer-back RTTY system. Running at 75 baud (50 wpm), SITOR transmitters and receivers at WCC echo message characters back to the ships that transmitted them. The result is error-free automated copy. In some instances, SITOR-equipped ships and their home offices can be connected directly through WCC for more private (and



Fig. 4. A new sign welcomes visiting amateurs to RCA's oldest commercial radio facility.

expedient) communications. A three-minute SITOR exchange with WCC costs an American ship about \$9, a substantial savings over the CW rate which is based on a 52¢-per-word charge.

For the time being, however, CW is still the mainstay of WCC operations. After the hourly traffic list is broadcast by the station on the 4-, 8-, 12-, 16-, and 22-megahertz marine bands, CW signals pile up for each of the eight operators manning the shift. Once he establishes contact with a ship, a WCC operator types the text of the message he has received or sends the text of the message he is holding. Received messages at WCC are passed to one of three printer clerks via a small conveyor belt. The printer clerks then key the typewritten messages into a teleprinter that connects directly to an RCA message-center computer in New Jersey. At this point, the computer takes over and automatically telexes the message to its final destination.

The obvious thing about WCC's message-handling procedures is that they are highly labor intensive: It takes a lot of people to get a message delivered. Ac-

cording to manager Hammons, however, staffing the station poses little problem, despite its location on remote Cape Cod. "We have no openings here at present," says Hammons, "although we frequently do. In fact," he adds, "I have two applications for CW operator in my desk drawer right now. Tell your readers that I'm always glad to get new applications, though."

WCC's operating staff numbers 34; 21 are CW operators, nine are marine telex clerks, and four are technicians. There are 13 hams on the staff (See Fig. 1), almost 40% of the total employees! The starting salary for a CW operator is approximately \$23,000 per year and the present contract calls for 10% yearly increases in wages.

Where does WCC find professional CW aficionados to man its station? Basically, there are two sources. Station operators come from the ranks of the military or from the ranks of amateur radio. Of the 21 full-time CW operators at WCC, eight are hams. In addition, all four technicians who attend to the day-to-day equipment maintenance and repair are hams.

Standard equipment for

GLB HIGH PERFORMANCE PRESELECTORS

MODEL P50 to P500



- 50 500 MHz
- · Ultimate rejection over 80 dB
- · Five large helical resonators
- Low noise
- · High overload resistance
- Typical rejection figures:
 - ±600 kHz at 144 MHz: -30 dB ±1.6 MHz at 220 MHz: -40 dB
- ±5 MHz at 450 MHz: -45 dB

 The solution to interference, intermod and desens problems on repeaters
- 12V DC operation
- Dimensions only 1.6 x 2.6 x 4.75 excluding connectors
- Custom tuned to your frequency
- Low cost only \$69.95
- · Allow \$2.00 for shipping and handling

We have a complete line of transmitter and receiver strips and synthesizers for Amateur and commercial use. Write or call for our free catalog.

We welcome MasterCard or VISA

GLB ELECTRONICS

1952 Clinton St., Buffalo, N. Y. 14206 2143 1-(716) 824-7936, 9 to 4

MFJ RF NOISE BRIDGE

Lets you adjust your antenna quickly for maximum performance. Measure resonant frequency, radiation resistance and reactance. Exclusive range extender and expanded capacitance range gives you much extended measuring range.



• Exclusive range extender • Expanded capacitance range • Series Bridge

\$59⁹⁵

This MFJ-202 RF Noise Bridge lets you quickly adjust your single or multiband dipole, inverted Vee, beam, vertical, mobile whip or random system for maximum performance.

Tells resonant frequency and whether to shorten or lengthen your antenna for minimum SWR over any portion of a band.

MFJ's exclusive range extender, expanded capacitance range (±150 pt) gives unparalleled impedance measurements, 1 to 100 MHz. Simple to use. Comprehensive computer proven manual.

Works with any receiver or transceiver. S0-239 connectors. 2 x 3 x 4 inches. 9 volt battery.

Other uses: tune transmatch; adjust tuned circuits; measure inductance, RF impedance of amplifiers, baluns, transformers; electrical length, velocity factor, impedance of coax; synthesize RF impedances with transmatch and dummy load.

Order from MFJ and try it — no obligation. If not delighted, return it within 30 days for a refund (less shipping). This bridge is unconditionally guaranteed for one year.

To order, simply call us toll free 800-647-1800 and charge it on your VISA or MasterCharge or mail us a check or money order for \$59.95 plus \$4.00 for shipping and handling for MFJ-202.

Put this MFJ Noise Bridge to work improving your antenna. Order from MFJ or see dealer.

CALL TOLL FREE ... 800-647-1800

Call 601-323-5869 for technical information, order/repair status. Also call 601-323-5869 outside continental USA and in Mississippi.

MFJ ENTERPRISES, INCORPORATED

Box 494, Mississippi State, MS 39762





Fig. 5. K1TV manning the SITOR transmitter.



Fig. 6. A typical WCC operating position. Emphasis is put on receiver performance and typing ability.

hams operating at WCC includes a second class commercial telegraph license and a well-worn Vibroplex bug. Hand keys are available at each operating position, but, in a partial concession to modernity, most operators prefer to use their own mechanical keyer. No electronic keyers are in evidence, although one ham on the staff has been experimenting with the use of a CW keyboard.

Traffic at WCC is usually passed at around 15 words per minute but, in some cases, more slowly if the shipboard operator is not up to speed with the WCC crew. The quality of the code coming into WCC, both in tone and in style, varies. Some shipboard signals chirp like late-night Russian DX on 40 meters,

and some of the fists sending these signals are straight out of the Novice bands.

Through it all, however, the cool professionalism of the WCC crew prevails. It is only rarely that the text of a message must be repeated by a tired operator in a distant port of call.

The Future at WCC

The future of WCC as a CW operation is open to question. Ed Hammons, conceding that CW is being eclipsed by the more cost-effective SITOR system, thinks CW will be around for some time, however. "I believe that we will always have Morse code," he said, adding that, "eventually it may not be the biggest segment of our business." Hammons went on to say that SITOR is gaining in




Fig. 7. Outgoing traffic is posted on the WCC message board. Between 700 and 1000 pieces of traffic are handled on a typical day.

popularity rapidly and that, at present, WCC is handling a new ship on SITOR almost every day.

For the CW operators at WCC, all of whom take turns babysitting the SITOR equipment now and then, CW remains more than a business: for most, it is a passion. One of them who argued most adamantly for the maintenance of highquality standards on CW, as well as for the retention of CW as a requirement for amateur licensing, was not even a ham. He simply felt that CW was "something special, something human" in our digitally-automated world of tomorrow.

Sentimentality aside, the fact remains that a substantial portion of the message traffic that passes between the U.S. merchant fleet and their home offices in this information age in which we live does so via CW. For beleagured CW stalwarts who


constantly find themselves on the defensive when confronted by their SSB- or ASCII-loving ham brethren, that may be comforting to remember.

It may also be reassuring to remember that, should the cares of this modern information age become too great, there is an alternative. In a quiet village on old Cape Cod there is an ivy-covered building with a history as long as radio communications itself where a CW-loving ham can earn a decent living by pounding out ten kilowatts of Morse for all the ships at sea. All he needs is a love of CW and a well-broken-in, vintage Vibroplex bug.

Amateurs visiting Cape Cod are welcome to tour WCC. The station management requests that all visits be made between 8 am and 4 pm, weekdays only, and, when possible, arranged one day in advance.

THE BEST THINGS come in little packages...

FOR 80-40-20 METERS



ISOTRON 80 54 INHIGH

ISOTRON 40 311N. HIGH

ISOTRON 20 17 IN. HIGH

BIG ON PERFORMANCE

SMALL ON SPACE BILAL COMPANY (C)

STAR ROUTE

(303) 687-3219

FLORISSANT CO 80816

NEW MFJ-102 SOLID STATE

Switchable to 24 hour GMT or 12 hour format, ID timer. Seconds readout. Bright BLUE .6" digits. Alarm, snooze. lock functions. Power out, alarm on indicators. Assembled.



Switch to 24 hour GMT or 12 hour format! ID timer. Seconds readout. Bright BLUE .6 inch digits.

Now you can switch to either 24 hour GMT time or 12 hour format! Double usefulness

Switchable "Seconds" readout for accuracy. ID timer. Alerts every 9 minutes after you tap the button. Also use as snooze alarm.

"Observed" timer. Just start clock from zero and note end time of event up to 24 hours.

Alarm. For skeds reminder or wake-up use. Synchronizable with WWV.

Fast/Slow set buttons for easy setting.

Big, bright, blue digits (vacuum fluorescent) are 0.6" for easy-on-the-eyes, across-the-room viewing. Lock function prevents missetting.

Operates on 110 VAC, 60 Hz (50 Hz with simple modification). UL approved.

Handsome styling with rugged black plastic with brushed aluminum top and front.

Sloping front for easy viewing. 6x2x3"

Order from MFJ and try it - no obligation. If not delighted, return it within 30 days for refund (less shipping). One year limited warranty by MFJ.

Order today. Call toll free 800-647-1800. Charge VISA, MC or mail check, money order for \$32.95 plus \$4.00 shipping/handling for MFJ-102.

Put this new improved MFJ digital clock to work in your shack. Order today.

CALL TOLL FREE ... 800-647-1800

Call 601-323-5869 for technical information, order/repair status. Also call 601-323-5869 outside continental USA and In Mississippi.

ENTERPRISES, INCORPORATED

Box 494, Mississippi State, MS 39762

The Sweet Sounding Repeater

MARK 3CR



A Stradivarius is more than a body, neck, and strings. The name alone says it is an instrument of outstanding quality and beautiful sound.

In repeaters the name for optimum performance and clean, natural sound is Mark 3CR. And Mark 3CR also means:

- Receiver sensitivity < 0.25 uV.
- Schmitt trigger squelch to capture fading signals
- 13 Morse messages

- Spurious rejection > 65 dB.
- Autopatch and reverse autopatch
- 15 Function controlled outputs
- Die cast aluminum receiver and transmitter enclosures

For the Finest in

Repeaters • Controllers • Power Amplifiers • Link Transceivers

MICRO CONTROL SPECIALTIES

23 Elm Park, Groveland, MA 01834 (617) 372-3442

look here 1-713-658-0268

SANTEC ST 144 μp \$299.00

200.00

New AEA MBARC	399.00
MBARO	269.00
CK1	115.00
Demo Kenwood TS530S	600.00
New FT101ZD/3	749.00
JWL 2meter square horiz	ontal mobile
antenna	29.95
IC260A	379.00
IC290	429.00
IC720A/AC	1298.00
IC25A	309.00
IC251A	589.00
IC3AT/IC4AT	269.00 ea.
FT208R/FT708R	289.00 ea.
FRG7700	
FT625RD	600.00
Robot 800A	
(+\$100 factory rehate)	
Robot 400	675.00
(+\$100 factory rehate)	
Belden 8214 RG8foam	36¢/ft.
8267 RG213	43¢/ft.
9405 heavyduty rotor cable .	45¢/ft.
9258 RG8X	19¢/ft.
9258 RG8X Universal Security 70 telephone/base/remote 13	O' cordless
telephone/base/remote 13	9.00 complete
Perimitron 3 transmitter w	/ireless alarm
system	195.00
TR7A	
R7A	1400.00
KLM KT34XA	
KT34A	309.00
Kantronics Minireader	
Micrortty	249.00
Butternut HF6V	
Saxton 450ohm openwire lade	
AEA HTM mike	15.00
high s/n PA78	
Kenwood TS660	599.00
RG214 nonmil copperbraid	
Dowkey coaxrelay	99.95
RCA 40673	
Hal interface	
Hamsoft	
Astro 103	0.0.00
Astro 150A	190
all items guarant	
Head Clean Con	eeu Doz
Used Clean Core Round Emblem Collins	Call
KWM2	800.00

Round	E	п	n	b	le	91	r	١	C	c	ı	li	П	S	;							Call
KWM2									,													800.00
75S3B												,										600.00
75S3C																						700.00
32S3 .																						600.00
516F2																						200.00

Complete Mechanical/Electrical Checkout Before Shipment

MASTERCARD VISA

All prices fob Houston except where Indicated. Prices subject to change without notice, all items guaranteed. Some items subject prior sale. Texas residents add 6% tax. Please add sufficient postage, balance collect

Electronics Supply 1508 McKinney -45 Houston, Texas 77010



1 2 METER 90 WATT OUTPUT **AMPLIFIER WITH 18 DB GAIN PREAMP**



POWER INPUT IN WATTS **POWER CHART**

Model 90PL FOR ONLY

FACTORY DIRECT

PLUS SHIPPING

- FREQUENCY range 144 148 MHz
- OPERATION FM or SSB (completely linear) Class AB1
- RF ORIVE 1 to 30 watts
- KEYING RF activated with high quality relays
- SSB operation built in delay
- POWER REQUIREMENTS typical 10 watts drive, 13 amps at 13.8 VDC
- IOLE current 20 mills
- MOBILE or FIXEO operation
- PREAMP 18DB gain minimum MOISE FIGURE less than 1.5 DB
- PREAMP KEYING independent separately RF activated relays
- CONSTRUCTION wrap around aluminum heat sink 2 pieces 360 degrees cooling
- SIZE 7"(w) x 6"(d) x 3"(h) WEIGHT 3 lbs. 9 ozs.
- . IMMEDIATE SHIPMENT

SPECIAL OFFER

Matching Power Supply

15 AMP SUPPLY wt. 13 lbs. size 8"(w) x 5"(h) x 6"(d) IMMEDIATE SHIPMENT ALL PARTS AND LABOR WARRANTED ONE FULL YEAR

VJ90PL Amplifier \$139.95 plus \$3.00 shipping VJ15 POWER Supply \$99.95 plus \$7.00 shipping *Prices USA only


VISA, MASTER CHARGE, M.O. or C.O.D. • PHONE (713) 477-0134

V-J PRODUCTS, INC. 505 East Shaw, Pasadena, Texas 77506

SERVING THE ELECTRONICS INDUSTRY SINCE 1965

Introducing MOBILE CONNECTION

YOUR OWN **AUTOPATCH FOR** SIMPLEX OPERATION



ONLY KIT


Wired and Fully Tested \$219.95 • Shipping \$3.50 in U.S.A. . N.Y.S. Residents add appropriate

Hundreds already in operation • Call anyone—anywhere—anytime

NOVAX interfaces your standard 2 meter; 220; 450; etc. base station and DTMF (Touchtone) Telephone, using a high speed scan switching technique so that you can direct dial from your automobile or with the HT from the backyard or poolside -automatically. Easy installation. Ringback (reverse autopatch) option available for \$29.95 kit-\$39.95 factory wired.

- SMALL SIZE—(5" x 6" x 2")
- . STATE OF THE ART CIRCUITRY 12-16 V.D.C.
- ADJUSTABLE ACTIVITY TIMER (clears out if mobile is out of range) • 3 MIN. CALL DURATION TIMER
- · EASY INTERFACING with radio audio & squelch circuit
- SINGLE DIGIT CONTROL (connect and disconnect)

TO ORDER-SEND Check-Money Order (MasterCard or Visa accepted) to: R.W.D. Inc., Oriskany, N.Y. 13424 or call (315)-829-2785



M2 ENGINEERING'S VHF H.T. CONVERTERS

. DOUBLE BAND HC-V, HC-U2

• SINGLE BAND HC-V220

LOW LOSS COUPLING TO

"OFF" RETURNS TO NORMAL TRANSCEIVER

SIZE: approx. 2 x 1.5 x 1.5


OPERATION

WEIGHT: 3.9 ozs.

ANTENNA

• BI-LATERAL PROTECTION AGAINST ACCIDENTAL TRANSMISSON FOR UP TO 5 WATTS · USES SINGLE

- •STANDARD BNC CONNECTORS
- HC-V 154 - 15B 159 - 163
- •HC-U2 460 – 464 480 – 484
- •HC-V220 221 - 225



HC-U2 \$72.45

~77

HC-V220 \$62.45

M-SQUARED ENGINEERING, INC.

SAN JOSE, CA. 95118 1408| 266-9214

DEALERS WELCOME Shipping included

Calif. residents add 6.5% sales tax

MFJ DUMMY LOADS

Tune up fast into 50 ohm resistive load. Extend life of finals.



Includes high quality transformer oil.

New MFJ-250 VERSALOAD Kilowatt Dummy Load lets you tune up fast. Extends life of transmitter finals. Reduces on-the-air QRM

Run 1 KW CW or 2 KW PEP for 10 minutes, ½ KW CW or 1 KW PEP for 20 minutes. Continous duty with 200 watts CW or 400 watts PEP. Complete with derating curve.

Quality 50 ohm non-inductive resistor

Oil cooled. Includes high quality, industrial grade transformer oil (contains no PCB).

Low VSWR to 400 MHz: Under 1.2:1, 0-30 MHz. 1.5:1, 30-300 MHz. 2:1, 300-400 MHz. Ideal for testing HF and VHF transmitters.

SO-239 coax connector. Vented for safety. Removable vent cap. Has carrying handle. 7-1/2 in. high, 6-5/8 in. diameter.

MFJ "Dry" 300 W and 1 KW Dummy Loads.

 64^{95} MFJ-262



 6^{95}

Air cooled, non-inductive 50 ohm resistor in perforated metal housing with SO-239 connectors. Full load for 30 seconds, derating curves to 5 minutes. MFJ-260 (300 W). SWR: 1.1:1 to 30 MHz, 1.5:1 for 30-160 MHz. 2½x2½x7 in. MFJ-262 (1 KW). SWR 1.5:1 for 30 MHz. 3x3x13 inches.

SWR/Wattmeter MFJ HF

MF.J-816



New MFJ-816 low cost HF SWR/Wattmeter for 1.8 to 30 MHz range. Torodial current pickup gives uniform sensitivity over entire HF frequency. Read SWR, forward and reflected power in 2 ranges (30 and 300 watts) on two color scale. SO-239 coax connectors, 4-1/2x2-3/8x2-7/8 in.

Order from MFJ and try it. If not delighted, return it within 30 days for refund (less shipping).

One year unconditional guarantee. Order today. Call TOLL FREE 800-647-1800. Charge VISA,MC. Or mail check, money order. Write for free catalog.

CALL TOLL FREE ... 800-647-1800 601-323-5869 in MS, outside continental USA.

ENTERPRISES, INCORPORATED

Box 494, Mississippi State, MS 39762

A Three-Piece CPO

-battery not included

Recently, I had need of a code-practice oscillator to teach a Girl Scout troop how to properly send the international distress signals. We had already learned the emergency signals for ground-to-air, railroads, and the trucking industry. (How would you signal an oncoming train that a bridge was washed out?)-It was just as important that the girls knew how to signal for help using Morse code. Hence, our program on emergency communications.

SPEAKER

VOLTAGE DIVIDER

VCC

8

(PIN 14)

500

(PIN 7)

Fig. 1. The simplest cpo. The IC is a 7404 low-power Schottky hex inverter. C is a 5- to 30-µF electrolytic selected for desired pitch. The speaker is a 2-inch, 8-Ohm unit.



The cpo itself was built using 1 IC, 1 capacitor, and 1 speaker! The volume was sufficient for our meeting area and four C-cells wired in series provided the reguired 6 volts. Did I say 6 volts? Oh, yes, not wishing to build a 5-volt power supply (as required by the Schottky IC) for the circuit, I just used a voltage-divider network consisting of two resistors wired in series with the battery pack. One resistor was 10 Ohms, the other was 50 Ohms. The 50-Ohm resistor will function just like a miniature 5-volt battery. One end of the resistor will be the positive terminal and the other end will be the negative terminal. The current drain of the IC is so small that there is no problem with this arrangement.

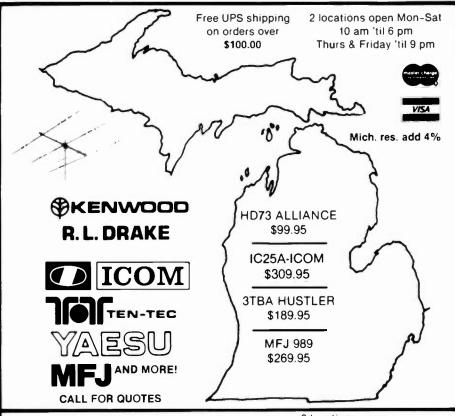
The circuit was soldered directly to an IC socket and the speaker. I could have soldered directly to the IC pins, but happened to have a spare 14-pin socket in my junk box.

I used two 100-Ohm resistors in parallel to produce 50 Ohms. A standard 51-Ohm resistor would have worked just as well, as the maximum voltage for the IC is 5.25 volts.

The schematic diagram is self-explanatory. Build it and enjoy! ■



73 Magazine • July, 1982



HAM

2 locations

1207 W. 14 Mile Road, Clawson MI 48017 313-435-5660

31155 Plymouth Road, Livonia MI 48150 313-522-4232

Introducing

The Model 973A **Military Time Format Wall Clock** by Benjamin Michael Industries. Inc.

Specifications:

Format:

24 Hour Military (973A)

Oscillator: Accuracy: Power Source: 12 Hour (972A) 32.768kHz Quartz Crystal 15 sec/month Max Error A single C cell will operate this instrument for over one year.

Dimensions (nominal) 12 inches Diameter Depth 1% inches Military Time format wall clock

Price \$59.95 plus \$3.00 shipping single piece quantity

420 م

Genjamin Michael Ludwines

65 E. Palatine Road act Heights, IL 60070 312-459-5760



By popular demand Benjamin Michael Industries introduces the newest addition to it's line of professional quality Military Time format clocks. The Model 973A features quartz accuracy and a huge 12" dial which allows excellent visability even in large rooms. This unit is perfect for hospitals, communications rooms, flight operations offices; anywhere that military time is required for accurate, nonambiguous, logging or control.

A unique, intelligently designed dial simplifies the clock face and helps eliminate the interpretation errors often associated with 24 hour clocks. Battery operation eliminates the need for an unsightly power cord and, more importantly, provides immunity to power line failures

MFJ KEYERS

Uses Curtis 8044 IC. lambic operation, dot-dash memories, weight control, solid state keying. RF proof.



The MFJ-408 Deluxe Electronic Keyer sends iambic, automatic, semi-automatic, manual. Use squeeze, single lever or straight key.

Speedmeter lets you read speed to 100 WPM. Socket for external Curtis memory, random code generator, keyboard. Optional cable, \$4.95. lambic operation with squeeze key. Dot-dash insertion. Semi-automatic "bug" operation provides automatic dots and manual dashes.

Dot-dash memory, self-completing dots and dashes, jam-proof spacing, instant start. RF proof. Solid-state keying: grid block, solid state xmtrs. Front panel controls: linear speed, weight, tone, volume, function switch. 8 to 50 WPM.

Weight control adjusts dot-dash space ratio; makes your signal distinctive to penetrate ORM. Tone control. Speaker. Ideal for classroom.

Function switch selects off, on, semi-automatic/ manual, tune. Tune keys transmitter for tuning. Uses 4 C-cells. 2.5 mm jack for power (6.9 VDC). Optional AC adapter MFJ-1305, \$9.95. Eggshell white, walnut sides. 8x2x6 inches. MFJ-406, \$69.95, like 408 less speedmeter.



New MFJ-401 Econo Keyer II gives you a reliable, full feature economy keyer for squeeze, single lever or straight key.

Has sidetone, speaker, volume, speed, internal weight and tone controls. Sends iambic, automatic, semi-automatic, manual. Tune function. Dot dash memories, 8-50 WPM, "On" LED, Use 9V battery, 6-9 VDC, or 110 VAC with optional AC adapter, MFJ-1305, \$9.95, 4x2x31/2°

Reliable solid state keying. Keys virtually all solid state or tube type transmitters.



MFJ-405 Econo Keyer II. Same as MFJ-401 but has built-in single paddle with adjustable travel. Also jack for external paddle. 4x2x31/2"

Optional: Bencher lambic Paddle, \$42.95; 110VAC adapter, MFJ 1305, \$9.95. Free catalog.

Order from MFJ and try it. If not delighted, return within 30 days for refund (less shipping). One year unconditional guarantee.

Order yours today. Call toll free 800-647-1800. Charge VISA, MC. Or mail check, money order. Add \$4.00 each for shipping and handling.

CALL TOLL FREE ... 800-647-1800

Call 601-323-5869 for technical information, order/repair status. Also call 601-323-5869 outside continental USA and in Mississippi. ~47

ENTERPRISES, **INCORPORATED**

Box 494, Mississippi State, MS 39762

Don H. Gross W3QVC RD 6, Scaife Road Sewickley PA 15143

Bert C. De Kat VE3DPB PO Box 137 Lynden, Ontario Canada LOR 1T0

Coherent CW for VHF

-will it work?

he so-called system of 'coherent CW." which actually a form of matched filtering with extremely narrow bandwidths, has been applied to the high-frequency spectrum and should have interesting VHF applications. Information is typically communicated at a bandwidth of only 10 Hz, resulting in a remarkably high signal-tonoise ratio. Successful contacts have been carried on at low power levels (such as 1 Watt) on 80 meters and over long distances (California to Asia) on 20 meters.

Interesting technical byproducts have been the development and use of the Petit filter with readily adjustable narrow bandwidths, the production and use of high-quality frequency synthesizers, and major advances in frequency stability, along with greatly improved methods of frequencv measurement. Another important factor is the use of kevers with precision timing and phasing for each bit of each Morse element. using either the Accu-Kever or special computer keying programs

To our knowledge, the application of all of these technologies has not been made to VHF communication, but some of them may hold promise for important future advances at these higher frequencies.

Why Narrow Bandwidth at VHF?

The use of FM and the promise of packet communication of digital information at high speeds has drawn attention to the advantages of the wider bandwidths available at VHF. But for some applications,

a completely opposite approach may be better. Suppose that we would prefer to get maximum range or highest intelligibility for only a brief message or one that might just as well go slowly. This could be, for instance, where the most important information might be evidence of contact through call letters and a signal report.

Let us make a simplifying assumption (not exactly true) that the methods of modulation and detection would be the same for either wide- or narrow-bandwidth communication and that the bandwidth required is the same as the bits sent per second. Curiously, 10 kHz completely filled for one second with 10,000 bits of information (as in a packet) would transmit exactly the same number of bits as 1,000 separate channels, each 10 Hz wide and each transmitting only 10 bits during the second (as in CCW). Noise power on each channel is proportionate to channel bandwidth. So, for the same signal-tonoise ratio, each narrowband signal using one milliwatt would do as well as the packet transmitter using 1 Watt. All the narrowband stations together would use

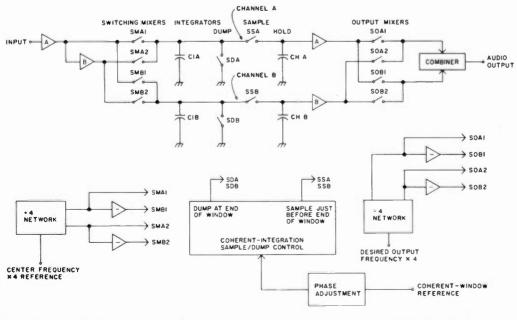


Fig. 1. Block diagram of the Petit filter (originally appeared in QST, May, 1981).

1 Watt—or if we preferred to use only one channel, we would use the same total amount of energy by taking 1,000 seconds to send the same message!

Thus, neither method has an inherent advantage in bits of information per unit of transmitted energy. So our choice will be made by whether we prefer speed at higher power or slowness at lower power (or perhaps greater range at the same power, at the sacrifice of speed).

We should note that if the total time is minimally used by packets or if the total frequencies are minimally used by lower-power narrowband signals, the chances of interference to either mode by the other mode in the same frequency range are very slight. Each tends to be immune to the other. (This will not apply, of course, if some greedy DXer tries a kilowatt on CCW!)

The Narrowband Matched Filter

We usually think of Morse code in terms of dot and dash patterns, each attached to a particular letter, number, etc. But Morse can be just as well conceived as a digital system based on an "on" (= one) or "off" (= zero) condition during a series of equal time intervals. Each time interval would be the length of a dot. A dot is a single one. A dash becomes three consecutive ones. A space within a character is usually one zero, between characters is three consecutive zeroes, and between words is seven consecutive zeroes.

If the timing of the Morse transmitter is precisely controlled, it will be sending a serial stream of digital information in classical binary form. Then a receiver can be constructed with a filter and detector carefully

matched to decipher the digital message.

Despite the title of "coherent" CW, there is no way to preserve the phase coherence between the transmitted and received waves. Ionospheric or tropospheric media always cause some phase disturbances. The true essence of CCW is in the use of a matched filter.

At code speeds used by amateurs, bandwidths of matched filters can be extremely small. Typical dot lengths are a tenth of a second, producing about 12-wpm code speed. A Petit filter matched to such a signal has a 3-dB bandwidth of only 9 Hz. This allows for an outstandingly good signal-to-noise ratio.

The Petit Filter

The Petit filter refers to a design by Ray Petit W7GHM. Although the details of its circuit are described in the bibliography at the end of this article and will not be repeated here, a block diagram is shown in Fig. 1. The filter has several distinct features:

- 1. It operates near zero beat. Usually the filter bfo is at 1 kHz and it tunes to a receiver signal output very close to 1 kHz.
- 2. Two filter channels are used with a 90-degree phase difference between them. This quadrature phasing is necessary because near zero beat there is always the possibility that output in one channel alone might be in such a phase as to give almost no output. In that case, the quadrature channel output would be nearly maximum. Adding the two channels ensures an output whenever a signal is really present. The phase shift between the two 1-kHz-filter bfo signals is obtained by properly dividing 4 kHz by 4.
- 3. Matching is achieved by using a high-precision secondary frequency standard to control all func-

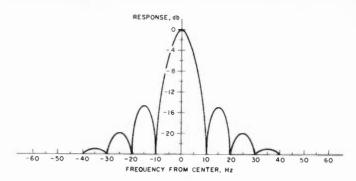


Fig. 2. Petit filter response curve (originally appeared in CQ, June, 1977).

tions on both transmitter and receiver. This not only ensures close tolerance in receiver tuning (within 1 Hz), but also close synchronization between received digital pulses and filter pulse sampling. A controlled-pulse repetition rate is not sufficient to hold this synchronization; the phasing of the time sampled by the filter must also be adjusted so that the transmitted signal is framed within a "window" opened to each signal pulse. Ten phasingswitch positions allow adjustment of the framing in 10-ms steps. Initial adjustment is made by listening for the clearest reception of a series of transmitted dots.

4. Each 100-ms window opening is the result of an integrating circuit in each filter channel. The integrated output is remembered for the next 100 ms by a sample-and-hold circuit. The latter either sets the level of a tone modulator for audio readout or else crosses a threshold for digital detection. At the end of the 100-ms interval, the output of the integrator is dumped by a shorting switch so that the next sample can begin. Note that the total independence of each sampling time interval disallows the "ringing" so common to very selective bandpass filters. Ringing is a condition of slow buildup and decay that can make a Morse signal sound so mushy as to be unreadable. The Petit filter is immune to ringing.

The selectivity curve of the Petit filter is shown in Fig. 2. It does have side lobes that are still fairly high, although they remain quite close to center frequency. These side lobes might be diminished or eliminated by using other kinds of filters or by modifying the Petit filter. They are partly the consequence of the assumption in the design of the Petit type of filter that the Morse digital information is in pulses with zero rise and fall times - an inaccurate assumption.

Bandwidth may be adjusted easily by changing the sampling time interval. For instance, 1-second dot intervals will produce a bandwidth of only about 1 Hz, pulling signals out of the noise in a most impressive manner.

Signal-to-Noise Improvements

Some taped samples of 80-meter signals received by W3QVC and lab tests by W7GHM using the Petit filter are available for loan/purchase/copy from W3QVC at a minimal cost.

On an abstract numerical basis, signal-to-noise ratio is inversely proportional to receiver bandwidth. Thus, a 10-Hz-wide channel would give a signal-to-noise power advantage of 210 times (23 dB) compared to a 2100-Hz channel (a typical bandwidth for SSB voice communication).

In practice, the human ears and brain allow a degree of concentration on

the single tone of a CW signal that is the equivalent of a much narrower bandwidth than the wider filter would indicate alone. This effect has varying evaluations. One estimate (Woodson, QST, May, 1981) is that "this skill is worth at least a 6-dB margin when using a 2300-Hz filter. QRM, however, is often a confusion factor and therefore causes more degradation of copy than an equivalent amount of random noise. These psychological factors are difficult to quantify, but probably reduce the advantage of CCW over ordinary CW."

Woodson then gives comparisons of CW and CCW at different power levels in 14-MHz communications in 1975 between IR1ZZR and W6BB. Both modes were taped simultaneously on separate stereo channels and each channel was played back to four moderately experienced CW operators. The conclusion saw "an estimated 13-W CW signal as equivalent to a 0.1-W CCW signal in communications effectiveness, or a 24-dB superiority for CCW." (He should have said "21 dB" for that power gain.)

The taped laboratory experiments of W7GHM indicate that a CW signal 5 dB below the white noise level using a 500-Hz filter is just barely audible and only occasionally readable. The addition of a 10-Hz-wide Petit filter brings it to an easily copied level at what Petit describes as a "signal-to-noise ratio of 12 to 15 dB."

When Petit then drops a signal 14 dB below the noise and changes his filter to only 1-Hz bandwidth, the results are truly astonishing. The signal goes from completely lost in the noise up to 15 dB above the noise—a gain of 29 dB!

Frequency Stability

A narrowband system can work only if its overall

frequency stability is within its bandwidth. Channels 10 Hz wide will tolerate errors of only a few Hz. Two factors affect frequency stability: (1) phase changes due to variations in the propagation characteristics of the medium through which the wave is sent, and (2) the accuracy of the frequency-control systems for the transmitter and receiver.

Phase changes during propagation set an almost absolute limit to the narrowness of the bandwidth that can be used. How could we imagine, for instance, that a VHF signal broadly modulated by the undulations of aurora reflection could be contained within a 10-Hz channel?

So far we do have some experience with CCW in long-distance HF communication. Woodson says: "For 14-MHz signals, motion in the F layer typically produces 2 or 3 Hz of phase (or frequency) modulation for a JA to W6 path. (We have also observed what appears to be propagation time delays under poor band conditions.)" Woodson goes on to speculate about VHF applications: "CCW might be used for EME communication, but the problem is complicated because of lunar-motion Doppler effects. One might need a computer to calculate the frequency at which the signal is expected to return."

A more practical solution to the Doppler problem with satellite repeaters might be reached through tight phase-locking to the satellite beacon signal, followed by computerized selection of the receiver frequency for a given transmitter. Even this would involve the solution of a complex puzzle.

VHF experimenters will have to discover what atmospheric conditions will allow the practical application of CCW to the VHF and UHF bands. Exactly what

phase shift is introduced in tropospheric propagation? Can frequency modulation be confined to 2 or 3 Hz? On what bands, under which circumstances?

Questions like these, with answers not yet available, determine the ultimate possible narrowing of bandwidths. But the picture is less cloudy, indeed hopeful, when we consider the area of equipment frequency control.

Secondary Frequency Standards

The accepted frequency accuracy for HF CCW equipment is one part in tento the seventh power. This allows for an error of not more than 1 to 2 Hz in either the transmitter or the receiver—adequate for 10-Hz bandwidths. The required precision is met by carefully constructed room-temperature oscillators with temperature compensation through suitable capacitors across the crystal.

VHF CCW calls for at least an order of magnitude of improvement in frequency accuracy. Frequency standards dependable to one part in ten to the eighth are not so simple. They use excellent crystals and both crystal and oscillator are enclosed in two concentric proportionately temperature-controlled ovens. The one ray of hope for amateur use of these standards is that they are available on the surplus market from time to time, currently costing about \$75

The setting of the exact frequency of such a standard is also a problem—but not unsolvable. HF propagation phase shift makes WWV unusable for most people for standardizing frequency to better than one part in ten to the seventh. Higher accuracies can be obtained from one of three comparisons: (1) with WWVB at 60 kHz, (2) with Loran C at 100 kHz, or

(3) with TV network color-burst signals.

Comparison With Primary Standards

Don Gross has developed a receiver that allows the signal from WWVB to gate a frequency counter. The frequency of his secondary standard is multiplied by ten, resulting in a 10-MHz wave to be counted. By using 100-second gate times, his standard can be measured to parts in ten to the ninth. Counting errors are typically only 1.4 digits (or 1.4 parts in ten to the ninth) during the midday hours when 60-kHz propagation is most stable. The addition of a voltage-variable capacitor to the frequency standard allows easy trimming adjustments to a part in ten to the ninth. Drift is so slight that such trimming is needed only two or three times a

Such high accuracies are possible when WWVB is received on a good balanced and shielded loop antenna and when the receiver bandwidth is narrow enough to provide a good signal-to-noise ratio. The Gross receiver converts the 60-kHz signal to 1.11 kHz, where it passes through an N-path filter only 0.1 Hz wide. It is then re-converted to 60 kHz, limited and zerocrossing detected, then frequency divided to provide the counter gate control. Both the down- and the upconversions use heterodyning frequencies derived from the secondary standard.

Bert De Kat has developed an effective and fairly simple method of measuring frequency by using Loran C. He uses a switch-controlled frequency-divider system to derive from his secondary standard the pulse repetition rate (PRF) of any Loran C station. (This divider is derived from Fig. 7, Burhans, 73, May, 1978, ignoring the slave window timer.) He sets his PRF to

coincide with the nearest station and uses this locally-derived signal to trigger his oscilloscope. A broadbanded 100-kHz shielded loop and amplifier provide the Loran C signal to be displayed on the scope. By switching to a one-digit miscount in the divided frequency, the position of the display can be slowly moved across the screen until it reaches a suitable spot; the count is then corrected and the waveform stays in position. By using a high-grade oscilloscope, it is possible to expand any small portion of the 100-kHz waveform. By choosing the third zerocrossing of a pulse being built up, it is easy to keep track of the length of time that part of the wave moves across a measured part of the screen. This information can be used to measure the phase drift of the secondary standard. This measure is highly accurate, since the chosen part of the waveform is purely ground-wave and therefore stable in its propagation. Frequency is readily measured in parts in ten to the ninth or better.

Other methods of precise frequency measurement are covered in the bibliography.

Frequency Synthesizers

Since every frequency and timing element must be accurately controlled, highquality frequency synthesizers are important. Ray Petit has done outstanding work in this direction. Although the bibliographic references to his synthesizers do not represent his latest developments, they show examples of excellent equipment that can be used to tune in either 100-Hz or 10-Hz increments, all phase-locked to the secondary frequency standard.

Keyers

The keyer that lends itself especially well to the timing requirements of

CCW is the Accu-Keyer described in many issues of the ARRL Radio Amateur's Handbook. The oscillator part of this kever is eliminated. A 10-Hz square wave derived from the frequency standard is connected in its place. This same 10 Hz is sent to the clock input of two D flip-flops: The Q output of one of these goes to the dot input of the keyer; the Q output of the other provides the dash input. The paddle (preferably a dual squeeze type) connects to the D inputs of the flip-flops. Debouncing can be arranged by connecting a resistor from each paddle output to the keyer positive voltage and a capacitor from each paddle to ground. CMOS versions of the Accu-Keyer are easily constructed and they are advantageous. The result of this circuit modification is a keyer that follows the desired CCW timing cycle to perfection.

Computerized keying is becoming increasingly popular. Some commercial keyers can be modified for the external timing and phasing required for CCW; others cannot. W3QVC had hoped that his M-80 Morse program for his TRS-80 would be adaptable to CCW. Although its keying speed can be fine tuned, its phase cannot be linked to the secondary frequency standard. As a result, with much that has been learned from volume 4 of the Disassembled Handbook for the TRS-80 mentioned in the bibliography, he is encouragingly engaged in the production of a machine language Morse program for the TRS-80 (either Model I or Model III) that can use external clocking derived from his frequency standard.

Conclusion .

CCW is just beginning to make its mark in amateur radio communication. With all the technological advances now at hand, there is



540 Richard Street, Mlamisburg, Ohio 45342

— INSTITUTIONAL AND DEALER INQUIRIES INVITED —

every reason to consider the possible usefulness of CCW in the VHF range. There is plenty of room for new experiments!

Bibliography

Burhans, R. W.:

"If You Want To Know Where You Are: The Mini-L Loran-C Receiver," 73 Magazine: Part I, April, 1978; Part II, May, 1978.

Disassembled Handbook for the TRS-80, Vol. 4, Richcraft Engineering, Chautauqua NY 14722, 1981.

Hewlett-Packard: *Timekeeping and Frequency Calibration*, Application Note 52-2, 1976.

National Bureau of Standards:

Davies, Kenneth: *Ionospheric Radio Propagation*, NBS Monograph 80, 1965.

NBS Radio Stations.

NBS Time and Frequency Bulletin.

The New NBS Frequency Calibration Service. (On use of TV network color-burst signals.)

Time and Frequency Users' Manual, NBS Technical Note 695, 1977.

Petit, Raymond C., W7GHM:

"Coherent CW: Amateur Radio's New State of the Art?", QST, September, 1975, p. 26. "Frequency Synthesized Local Oscillator System for the High Frequency Amateur Bands," Ham Radio, October, 1978, p. 60.

"Phase-Locked 9-MHz BFO," Ham Radio, November, 1978, p. 49.

"Phase-Locked Up-Converter," *Ham Radio*, November, 1979, p. 26.

"Technical Topics," Radio Communication (RSGB), June, 1975, p. 462; July, 1976, p. 517.

Weiss, Adrian, W8EEG:

"Coherent CW—The CW of The Future?", CQ: Part I, June, 1977, p. 24; Part II, July, 1977, p. 48.

"QRP," *CQ*, January, 1978, p. 44.

Woodson, Charles, W6NEY:

"Coherent CW," QST: Part I—"The Concept," May, 1981, p. 11; Part II—"The Practical Aspects," June, 1981, p. 18.

"World of Amateur Radio," Wireless World, March, 1975.

73 Magazine • July, 1982 51

Electric Health via Negative Ions

- combatting an invisible menace

Scientists studying "ill winds" have unearthed some amazing facts. First of all, there really are ill winds, air masses that produce nervous and physical symp-

toms in weather-sensitive people.


In our country, these symptoms have long been considered purely psychological, or just in one's mind, but in other countries such as Germany and Israel, they have long been related to bad winds, the Foehn in Germany and the Sharan in Israel.

Scientists have found that these air masses produce measurable changes in our bloodstream. And they believe they have found out how.


It seems that even before these winds sweep across an area, the positive ionization of the air increases enormously. In normal air, for every four negative ions there are five positive ions.

These positive ions in some way seem to increase the serotonin in the blood. This is a hormone whose properties are just now being investigated. Already we know serotonin has a great deal to do with our nervous condition, our moods, etc.

Before the ill winds come, the positive ionization of the air increases over 3000%. It's no wonder, then, that people can be affected. Doctors in Israel



Inside the ion generator. Old hair dryer (without heating elements) is used to disperse ions.



Complete negative-ion producing and sensing system.

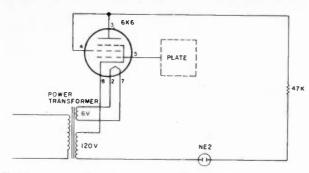


Fig. 1. Schematic of negative-ion-sensing electroscope.

often treat the nervous and physical ailments of their patients at these times by drugs that inhibit the action of serotonin, with almost magical results; moods change dramatically.

In our country, we also have such ill winds: the Santa Ana in California and the Chinook of the Rocky Mountains. You have perhaps experienced the exhilarating effects of the air at the seashore, near a waterfall, or in the mountains. In such places, the negative ions predominate.

As we become more and more "civilized," we also live in more completely airconditioned environments. This air-conditioning not only warms or cools the air. it often deprives it of most of its negative ions. Air pollution outside our homes has the same effect. Tobacco smoke, besides being offensive to many noses, also depletes our working and living environments of negative ions, thereby adding to our nervous tension, so we pull out another cigarette, compounding the felony.

The mood we are in while we work is important. The Federal Aviation Administration is even studying the possibility that the imbalance in positive/negative ion concentration in cockpits may contribute to pilot error, resulting in dangerous situations for all on a flight.

This new knowledge of our environment and how it affects us has promoted the

rise of several companies producing negative-ion generators, on the theory that if we can change the ion balance in our living or working environment to favor the negative-ion concentration, it will result in better feelings and better work, as well as help purify the air.

Most of these companies are really trying to give us something for our money, but some do it better than others. Some ion generators produce mostly ozone, which is not the negative ions we want; in fact, it has been found detrimental to health.

Later in this article I will detail how you can build your own negative-ion generator. But first we should have a way of telling whether we are really getting negative ions or positive ions or just ozone. We can't see any of these. Ozone we can detect if our nose is in good functioning condition, but only our moods could tell us whether there are too many positive ions in our environment.

So, although we can produce our own negative ions. we need a method of detecting these helpful ions. What we need is a negative electroscope. You may be familiar with electroscopes used in high-school science classes, two-leaf affairs made of thin foil which separates when electrostatically charged. The difficulty with these is that they will react to either a positive or a negative charge. So we still are in the dark as to

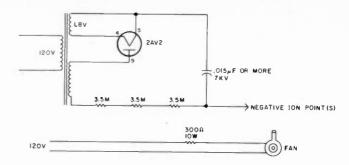


Fig. 2. Negative-ion generator.


which ions we have generated, if any.

The Negative Electroscope

Fig. 1 shows how to build a simple negative electroscope which reacts to a concentration of negative ions. As you may know from your knowledge of vacuum tubes, a negative charge on the grid of a tube prevents current from flowing in the tube. In this circuit the grid is connected to a pick-up plate some five inches (13 cm) in diameter. When this plate is in a nega-



Outside view of electroscope.



Inside the electroscope.

Tune In...With MINITORING TIMES

Published Bi-Monthly



Take charge of your scanner or short wave receiver. Learn where to look and when to listen with help from MONITORING TIMES, the only broad-spectrum publication written for serious listeners.

There's on odventure woiting at your fingertips. Tune in drug smuggling communications, spy networks, Space Shuttle support broadcosts, military and government air-to-ground radio, pirate and clandestine transmissions, ship-to-share links--and much, much more.



SPACE SHUTTLE

Send for FREE sample copy today. Please write to:

MONITORING TIMES 140 Dog Branch Road Brasstown, N.C. 28902

tive field (negative ions produce a negative field), it places this negative charge on the grid of the tube and the neon bulb in the plate circuit goes out, showing that current in the tube has been cut off by a negative charge on the grid.

Any triode tube may be used, or a multi-element tube with the screen grid connected to the plate (ignore other elements except filament, cathode, and grid). If the cabinet is made of wood or plastic, you don't need the isolation transformer. But be careful that no high voltage is on any external surface.

I found an aluminum plate from a discarded percolator to be about the right size. I mounted the neon bulb (with its resistor) in the ready-made hole in the center of this plate. Then it was simple to mount a small filament transformer and the tube

socket to the back of this plate. I didn't use an isolation transformer as only the plate connected to the grid can be touched from outside, and it has only the voltage of the surrounding air.

Usually the neon bulb will be on because the ordinary air conditions are positive, which allows some plate current to flow. Touching the plate will sometimes cause the neon to go out, but more often than not it will light brighter. You can experiment with this electroscope by combing your hair and bringing the comb next to the plate or walking across the carpet towards the plate. As you will find, most of the static charges produced are of a positive polarity and will make the neon glow even brighter.

The Negative Ionizer

To build the negative

ionizer (Fig. 2), I bought a surplus 6-kV transformer, formerly used for a bugkiller. If you have an electronic background and don't mind the size of your ionizer, there is an alternative to a high-voltage transformer. If you have an old working TV set, you could, with some wiring changes, bring out the negative highvoltage lead of your TV flyback power supply and use it to generate your negative ions. The anode lead going to the picture tube is positive. In front of the ordinary TV set you will find an overabundance of positive ions. Perhaps this is partly the cause of our moody reaction to television!

I used an ordinary 2AV2 tube for rectifying the high voltage. If you have some very high-voltage diodes, these could be used, but they are not as tolerant of sparks and corona discharge as tubes are.

Build the whole ionizer in a wooden or plastic case or insulate heavily—five or six kilovolts is lethal! The extra 10-megohm resistor (actually three 3.5M resistors) is in the positive lead to ensure that anyone coming into accidental contact with the cathode, or negative-ion lead, will not be seriously shocked. According to Ohm's Law, this 10M resistance would allow about 0.7 mA of current to flow. You probably get much more than this in the thousand-volt shock you get by walking across the carpet and touching someone.

Despite this 10M precaution, shield the negative-ion point or cluster as well as possible from prying fingers. Be sure to keep the whole apparatus out of reach of children altogether. The shock that one can get from this ionizer is not serious but could easily produce a jerk of the arm that could upset and knock down the ionizer with more serious consequences. As

when you open the back of your TV set, the best advice is: Don't! And the next best is: Know what you are doing and be careful!

The capacitor I used to store up the 6-kV charge was the 0.015-µF capacitor that came with the bugkiller. To build a better charge, a higher capacity could be used here (but be sure it is a high-voltage type). With the 6 kV, I had some trouble with arcing and corona discharge at the tube socket. The 10M resistor helped reduce this, and some anti-corona spray made it manageable. The corona discharge usually produces positive ions, so it is undesirable

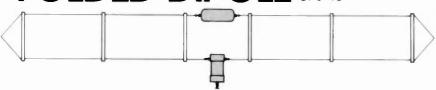
I first made the negative discharge element a point (a filed-down iron nail), but later added some extra points to increase the discharge. Perhaps you would like to use a piece of copper mesh such as is used in cleaning utensils. In any case, try to shield this in some way or keep it out of reach of children.

I found the 6-kV bugkiller transformer had enough space to wind a few extra turns on, to light up the filament of the 2AV2. If you can't do this or decide to use another rectifier, a separate transformer could be used for the filament. One advantage to using a high-voltage diode would be the saving of this extra transformer.

I also enclosed in my box an old hair-dryer blower (the heating element had burned out). In series with this I connected a 10-W resistor to slow it down a bit. In this way I had a slight breeze blowing up out of the ionizer to disperse the negative ions generated. But this is a refinement that may not be necessary.

"An ill wind blows no one good" says an old adage. Build this ionizer and be prepared to combat this invisible menace.

BROAD BAND BARKER & WILLIAMSON'S FOLDED DIPOLE MODEL 370-15



B & W's Broad Band Folded Dipole covers all amateur bands including the new 12, 17, and 30 meter bands. Also covers CAP frequencies, MARS, Military or any frequency from 3.5–30 MHz. Being used throughout the world! Total length only 90 feet long—spreader spacing 19 inches. SWR—less than 2:1 from 3.5–30 MHz. Rugged construction for long life. Can be installed as a flat top inverted "V" or sloper. Also available for 2-22 MHz. Power handling capability 2 KW-4 KW PEP. Supplied completely assembled with RG 8 type cable with SO-239 connector. Terminated with PL-259 connector on each end. Patent Pending.

Price \$149.50

Cable available in the following sizes:

25 ft. \$18.25 50 ft. \$26.00 75 ft. \$33.75

100 ft. \$41.50

Barker & Williamson, Inc. 10 Canal Street Bristol, Pa. 19907 Phone #215-788-5581







RINGO RANGERI 7dB GAIN HIGHEST GAIN 2 METER OMNI **OUTPERFORMS** CONE AND DOUBLE ZEPP WORK MORE STATIONS **ELIMINATE NOISE** LIGHTNING PROTECTED ACCESS MORE REPEATERS ASSEMBLE EASILY INSTALL QUICKLY A COMPLETE ANTENNA ALL PARTS INCLUDED 600,000 HAPPY USERS BECOME ONE TODAY ARX-2B 134-164MHz ARX-220B 220-225MHz ARX-450B 435-450MHz MOBILE RANGERS MORE RANGE 3 dB GAIN 5/8 ASTAINLESS WHIP **GRIP TIGHT 90LB** MAGNET CHROME PLATED BASE NEAT APPEARANCE THUMB LOCK ADJUSTMENT NO WHIP CUTTING LOW PRICE MAGNETIC MOUNTS AMS-147 146-148 MHz AMS-220 220-225 MHz TRUNK LIP MOUNTS ATS-147 146-148 MHz MOBILE ATS-220 220-225 MHz **BUY FROM YOUR DEALER** THE ANTENNA COMPANY 48 Perimeter Road, P.O. Box 4680

Manchester, NH 03108

Telex - 953050

Jim Hyde WB4TYL 511 Izlar Street Waycross GA 31501

Meyer Minchen AG5G 1753 North Boulevard Houston TX 77098

The Very, Very Best CW Filter?

- costs under ten bucks

With dozens of published designs for audio filters, and with thousands of electronics engineers sitting around sipping wine and admiring their diplomas, however in the name of Hiram Percy Maxim do a couple of kitchen-table tinkerers get off calling this "The Very, Very Best CW Filter"? What makes this one worth your attention?

Well, for openers, we've got four aces:

- It works. (Slicker than a politician on the day before election.)
- The price. (How does less than \$10 sound?)
- Adjustable bandpass. (Continuously adjustable from less than 30 Hz to full-open. That represents a Q of 25 down to a Q of nothing.)
- It's simple. (You can build it in less than an hour. You don't have to understand—just follow the pictures and the instructions.)

So if you're tired of crackles, pops, roars, whistles, and worse yet, interfering stations, this is the gadget for you. You can dial them out almost like magic!

The filter uses only one integrated circuit, the LM-324 quad op amp, which is available at Radio Shack for about \$1.50. Also required are some resistors and capacitors, a speaker, and a power supply (batteries will do). If you'd rather travel by Cadillac than skateboard, add a phone jack and construct a power supply as shown in Fig. 3.

The design is nothing new - as a matter of fact, it is based on a filter design shown in the spec sheet for the LM-324. We have added to the design to provide for an adjustable bandpass, and we have tried to write simple directions for construction. Those who are experienced builders are not likely to need or follow our instructions, so we are writing for the person who has never, ever even seen an integrated circuit.

Decisions, Decisions

OK, if you are convinced that you can live no longer with QRM and QRN, it's time to make some decisions

(a) What kind of cabinet? How about a cigar box; maybe a small plastic box; or try one of those small metal card-file boxes from the stationery counter at Woolco.

(b) Chassis—Experienced builders will probably use perfboard or printed circuits, but beginners will probably do better with a small piece of plywood, about 3" × 5". Use small nails for terminals or tiepoints, preferably soldered.

(c) Power supply—The operating voltage can be anything from 5 to 14 volts. The unit draws 120 mA at 9 volts. An ordinary 9-volt transistor radio battery will give about 4 hours continuous service, but four C or D cells in series will last several hours longer. (Later we will discuss the elimination of the transistor postamplifier. Without the transistor, the unit draws only

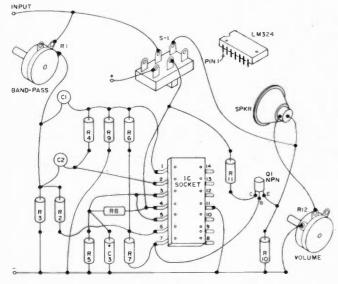


Fig. 1.

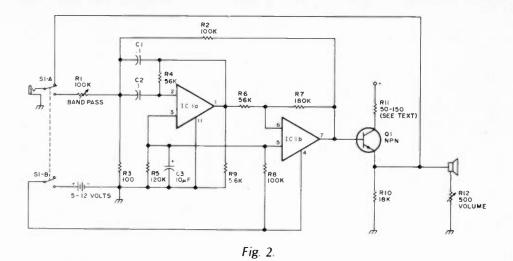
20 mA at 9 volts. Your battery would last a long time assuming you remember to turn off the power when the unit is not in use.)

If you opt to construct a power supply to operate from house current, try the one in Fig. 3. It's simple and inexpensive.

- (d) Phones, speaker, or both? - The design shows a speaker within the unit, but if you feel you might want to use phones, install a phone jack. Sorry, we can't draw a picture for this; there are just too many types of phone jacks. Consider, though, that the output of the filter is at a constant volume regardless of the input. Many times you will hear a signal at full volume that you cannot hear at all with the unaided ear. You don't have to depend on phones to pick out the weak ones.
- (e) Center frequency— This unit should have a center frequency (in its sharpest mode) of about 700 Hz. That is, if capacitors C1 and C2 are actually 0.1 uF. Unfortunately, capacitors are flighty things; the actual capacitances are almost never the same as the marked capacitances. So, "ye pays yer money, and ye takes yer chances." More likely, the center frequency will be about 5% to 10% below the designed center frequency. If you would like a different center frequency, the Design Notes give alternative component values.

About Construction

The LM-324 looks like a fat centipede. Pins are numbered counterclockwise beginning to the left of the notch when viewed from the top. (Remember, George, that's clockwise when viewed from the bottom or pin side.) Most ICs also have a small dot marking pin 1. If this is your first IC project, invest six bits in a 14-pin wire-wrap IC sock-



et (that's the one with the long pins). It'll save a lot of cussing—believe it!

The bandpass control (R1) may be 50k to 100k Ohms. The filtering is sharpest when R1 is set at a high resistance, and when R1 is very low, the bandpass is so wide it seems there is no filter at all. When R1 is at 80k Ohms or higher, the bandpass is less than 4% of the center frequency, which is too narrow for ordinary CW use. Most noise disappears when R1 is set at about 30k Ohms, and a setting of 50k Ohms will narrow the bandpass to less than 40 Hz.

Make your connections to the power switch (S1) so that when the power is off, the signal is bypassed around the unit direct to the speaker. See the illustration in Fig. 1.

The transistor used as a post-amplifier needs to have a power dissipation rating of better than 1.5 Watts. The 2N2222 can handle this, but if you substitute another NPN, check it after a couple of minutes of use to see if it is heating too much. You may control this by putting 50 to 150 Ohms resistance between the plus voltage terminal and the collector of the transistor. (This is shown in the drawing as R11. Naturally, if the transistor you use can handle the power without overheating, you may eliminate R11.)

PARTS LIST (All resistors 1/4 Watt)

R1	50k Ohm to 100k Ohm variable resistor
R2, R8	100k Ohms
R3	100 Ohms
R4, R6	56k Ohms
R5	120k Ohms
R7	180k Ohms
R9	5.6k Ohms
R10	18k Ohms
R11	50 to 150 Ohms (see text)
R12	500 Ohm variable resistor
C1, C2	.1 uF
C3	10 uF
C4	1000 uF
Q1	2N2222 or equivalent NPN transistor (see text)
IC1	LM-324 quad op amp integrated circuit
S1	Double-throw, double-pole slide switch
Small spe	eaker
Battery (s	ee text)
For option	nal power supply see Fig. 3.
IC socket	14-pin wire wrap

The LM-324 filter produces reasonable volume into a small speaker without further amplification. If your shack is not noisy, simply connect one leg of your speaker to pin 7 of the LM-324 and eliminate transistor Q1 and also resistors R10, R11, and R12. The volume will then be

enough to be heard clearly from a distance of 10 to 15 feet. (Remember the weak signals sound just as loud as the strong ones.)

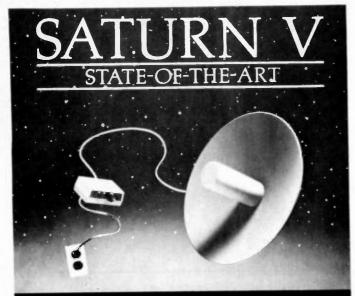
Using the Filter

Connect the input of the filter to the phone jack or external speaker connections of your rig. Turn R1 to

Design Notes Desired Center Frequency

Component	710 Hz	816 Hz	850 Hz	1020 Hz
R4, R6	56k	51k	47k	39k
R2 (R4 × 1.5)	82k	75k	72k	62k
R3 (R4/623)	91	82	75	62
R5	120k	100k	100k	100k
R7 (R4 × 3)	160k	150k	150k	120k
R8	100k	100k	100k	100k
R9	5.6k	5.6k	5.6k	5.6k

(Computed to nearest standard values—R4 and R6 are considered critical. Other values may vary up to 25%.)



The Saturn V is a deep fringe microwave receiver for homeowners that are outside of the service area of local pay TV stations (i.e., HBO, Showtime). It is normally used within line of sight of a transmitting tower in a 50 mile range and is simply attached to your TV antenna mast. This unit is completely ready to install including all cable and mounting hardware. It is designed to be installed by the homeowner.

We accept MasterCharge & Visa.

ave and Satelite Systems

4558 Auburn Blvd., Suite 208 Sacramento, California 95841 (916) 454-2190 -72

\$165.00 \$120.00 \$105.00 \$ 95.00 \$ 85.00 \$ 80.00 150-up

ORDER

TOLL

FREE

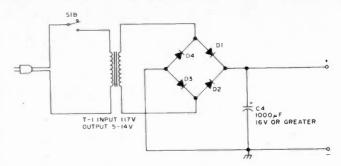


Fig. 3. Simple power supply. D1-D4 can be almost any diodes, or use full-wave bridge (Radio Shack 276-1161).

its lowest resistance setting. With the power on, you can hear both the desirable and undesirable as you tune across the band. When you have located the signal you want, narrow the filter by adjusting R1, bandpass control, until the undesirable is eliminated. (You may have to slightly retune your receiver as you tighten down on the filter, but you'll soon learn to recognize the center frequency and tuning will be fast and easy.) Keep the volume of the receiver as low as possible. If you get a chug-achug sound, you're using too much volume. Remember, the filter will pick up some signals when the volume is turned so low you can't hear them ordinarily.

We've tried to keep it simple-so if you're too tired to build this yourself, give this article and the parts to one of the kids.

Editor's Note

Shortly before publication, 73 learned that R5 should be changed to 68k for best performance. Please note this change.

453

JULY VALUES

1-800-36-4799

ORDER HOURS: 11 am - 8 pm M-F Closed Tuesdays

9 am - 4 pm Saturday

	TEN-TEC SPECIALS	
515 Argonaut HF	XCVR	. 399.95
525 Argosy HF X	CVR	439.00
580 Delta HF XC	VR	699.00
	CVR	
	TEN-TEC Accessories	. 909.0

MJF PRODUCTS (Call for other MFJ items)

989 New 3KW Tuner	287.75
962 1.5 KW Tuner mtr/switch	199.95
949B 300 watt deluxe tuner	122.00
941C 300 watt tuner switch/mtr.	78.42
940 300 watt tuner switch/mtr	69.70
484B Grandmaster memory keyer 12 msg	121.72
422 Pacesetter Keyer w/Bencher BY1	87.15
408 Deluxe Keyer with speed mtr	69.69
496 Keyboard II	296.95
752B Dual tunable filter	78.42
SUPER STICK II 5/8 2m ant	14.95
DAIWA/MCM	
CN 520/CN 540 Watt Meters	59.95/69.95
CNW418/CNW518 Ant. Tuners	9.95/279.95
CNA 2002 Auto 2.5W Tuner.	399.95
ASTRON POWER SUPPLIES (13.8 VDC)	
RS7A 5 amps continuous, 7 amp ICS	48.60
RS12A 9 amps continuous, 12 amps ICS	68.35
RS20A 16 amps continuous, 20 amps ICS	87.20
RS20M same as RS20A + meters	105.50
RS35A 25 amps continuous, 35 amp ICS.	131.95
RS35M same as RS35A + meters	

ORDER INFORMATION

Information and Virginia Orders: Store Hours:

MINIQUAD HQ-1

1-800-336-4799 (703) 643-1063

171 00

124.00

129.95

M-W-F: 12 noon-8 pm Thursday: 10 am-4 pm Saturday: 9 am-3 pm

VoCOM ANTENNAS/2m Amps
5/8 wave 2m hand held Ant
2 watts in, 25 watts out 2m Amp 69.95
200 mw in, 25 watts out 2m Amp 82.95
2 watts in, 50 watts out 2m Amp
MIRAGE AMPS & WATT METERS CALL MP1/MP2 Watt Meters 2m Amps B23, B1016, B108, B3016
UHF Amp D1010N
BENCHER PAODLES Black/Chrome 35.25/42.95
BUTTERNUT NEW! HF6V 10-80m Vertical 99.95
SUPER SPECIALS
SUPER SPECIALS
AEA Isopole Ant., Keyers, Code Readers CALI
ROTOR SPECIALS
(When purchased with Cushcraft, HyGain, KLM, Mosley or Hustler Triband Beam)
ALLIANCE HD73 89.95
CDE Ham IV
AZDEN PCS 300 handheld, 2m
PCS 3000 2m XCVR
MOSLEY Antennas CAL
TOKYO Hy-Power 2m Amps CAL
SANTEC S7-7/7 440-450 handheld
NEW SANTEC 2m & 440 MHz h/helds Call for quote
KDK FM 2025A 25 watt FM XCVR 269.99
BIG DISCOUNTS

KENWOOD, ICOM, YAESU, AZDEN, KDK, DENTRON - Call for our quote

HY-GAIN ANTENNAS. CALL FOR QUOTES NEW! TH7DX Triband Beam NOW IN STOCK Upgrade kits for TH6DXX to TH7DX. Most antennas now with stainless hardware. HY-GAIN ANTENNA/TOWER PKGS CALL

Mailing Address: 2410 Drexel St. Woodbridge, VA 22192

Store Location: 14415 Jefferson Davis Hwy. Woodbridge, VA 22191

Bonus: 2% Discount for Prepaid Orders (Cashier's Check or Money Order)



(6	4.20.23	
CUSHCRAFT (other antennas	in stock)	
A4 New Triband Beam 10-1	5-20m	204.00
A3 New Triband Beam 10-1		
AV3 New 10-15-20m Vertic	al	41.50
ARX 28 New Ringo Ranger	2m	33.95
A32-19 2m "Boomer" DX B	eam	75.95
220B 220 MHz "Boomer"		68.95
214B Jr. Boomer 144-146 M	VI Hz	61.95
214FB Jr. Boomer 144.5-14	8 MHz	61.95
A147-11 11-Element 2m		34.50
TELEX HEADSETS-HEADPH	ONES	
C1210/C1320 Headphones		5/32.95
PROCOM 200 Headset/dua	I Imp. MIC	77.50
PROCOM 300 IV wt Headse	Vdual Imp. mic	69.95
CABLE RG213 Mil Spec		26¢/ft.
RG8/U Foam 95% Shield.		24c/ft.
8 wire Rotor 2 # 18. 6 # 22		16c/ft
KLM ANTENNAS (other ante	innas in stock)	
KT34A 4-Element Triband B	Beam	314.95
KT34XA 6-Element Triband	Beam	459.95
144-148 13LB 2m 13-Elem.	with balun	77.95
144-148 16C 2m 16-Elem,	for oscar	93.55
420-450 14 420-450 MHz	14-elem. beam	. 37.54
420-450 18C420-450 MHz	18-elem. oscar	. 58.70
432 16LB 16 elem. 430-4341		
HUSTLER 5BTV 10-80m Ver	rtical	99.95
4BTV 10-40m Ver	rtical	. 78.98
3TBA New 10-15	-20m Beam	. 188.95
HF Mobile Resonators		Super
10 and 15 meter	8.95	13.50
20 meters	11.95	15.95
40 meters	13.95	18.50
75 meters	14.50	28.95
AVANTI AP 151.3G 2m on	glass ant	. 27.95
- CALL FOR		

- CALL FOR QUOTES

Send stamp for a flyer. Terms: Prices do not include shipping. VISA and Master Charge accepted. 2% discount for prepaid orders (cashier's check or money order). COD fee \$2.00 per order. Prices subject to change without notice or obligation.

VS35 M 25 amp continuous adjustable

VS20M 16 amp continuous adjustable



"BRAND NEW"

CHAMPION MESSAGE MEMORY KEYER

Model TE-292

IA ME 20 DELUXE MESSAGE MEMORY REVER

Features:

- · State-of-the-Art-CMOS Circuitry
- · Choice of Message Storage
- · A. Six 50 character messages
 - · B. Twelve 25 character messages
 - ·C. 27 combinations of message
 - C. programming.
- Records at any speed—plays at any speed.
- Memory operating LED
- · Use for daily QSO or contests

- PLUS:
- Self-completing dots and dashes
- · Both dot and dash memory
- · lambic Keying with any squeeze paddle
- 5-50 w.p.m.
- Speed, volume, tone, tune and weight controls
- Sidetone and speaker
- Low current drain CMOS battery operation—portable
- Rear panel Jack for auxiliary power
- Deluxe quarter-inch jacks for keying and output
- Keys grid block and solid rigs
- WIRED AND TESTED FULLY GUARANTEED—LESS BATTERY

\$89.95

Features:

Model TE-284

- · State-of-the-Art CMOS Circuitry
- · Three choices of Message Storage
 - ·A. Two (50 character each) message storage
 - B. Four (25 character each)
 - message storage ·C. One 50 character and
 - two 25 character message storage
- Records at any speed-plays at any speed
- Memory operating LED
- Use for daily QSO or contests

PLUS:

- · Self-completing dots and dashes
- Both dot and dash memory
- lambic Keying with any squeeze paddle
- 5-50 w.p.m.
- Speed, volume, tone, tune and weight controls.
- Sidetone and speaker
- · Low current drain CMOS battery operation—portable
- Deluxe quarter-inch jacks for keying and output Keys grid block and solid rigs
- WIRED AND TESTED FULLY GUARANTEED—LESS BATTERY



MESSAGE MEMORY KEYER

\$75.95

- Advanced CMOS message memory
 Two (50 char each) message
- storage Repeat function
- Hepeal function
 Records at any speed plays back
 at any speed
 Longer message capacity
 Example send CO CO CO DX de
 WB2YJM WB2YJM K—Then play
 second message on contact—de
 WB2YJM OSL NY NY 579 579 Paul
 Paul K
- Paul K
 Use for daily QSOs or confests

PLU9:

- State of the art CMOS keyer
 Self completing dots and dashes
 Both dot and dash memory
 lambic keying with any squeeze
- paddle 5-50 wpm

- S.50 wpm
 Speed volume tone tune and weight controls
 Sidetone and speaker
 Low current drain CMOS battery operation—portable
 Deture quarter inch tacks for key ing and output
 Keys grid block and solid state rigs
 WIRED AND TESTED FULLY GUARANTEED—LESS BATTERY



Model # TE144

\$65.95

Features: Deluxe CMOS **Electronic Kever**

- State-of-the-art CMOS circuitry
- Self completing dots and dashes
- Both dot and dash memory
- IAMBIC keying with any squeeze paddle Keys grid block and solid state rigs

- Speed, weight, tone, volume tune controls & sidetone and speaker
- Semi-automatic "bug" operation & straight keying—rear panet switch
- Low current drain CMOS battery operation—portable Deluxe quarter inch jacks for keying and output

NY Res add tax

Wired and tested—fully guaranteed—less battery

MODEL TE133 - same as TE144 with wgt and tone control internal, less semi

MODEL TE122 - same as TE133 less wgt, tune, solid state keying

\$45.95 AT YOUR DEALER OR SEND CHECK OR MONEY ORDER

RAC

Plus \$2.00 S/H

ELECTRONICS, INC 1106 RAND BLDG. **BUFFALO NY 14203**

V 76

HI-Q BALUN

- · For dipoles, yagis, inverted vees & doublets
- Replaces center insulator
- · Puts power in antenna
- Broadbanded 3-40 MHz
- · Small lightweight and weatherproof
- 1.1 Impedance ratio
- . For full legal power and more
- Helps eliminate TVI
- · With SO 239 connector

only \$12.95



HI-Q ANTENNA **CENTER INSULATOR**



Small rugged lightweight weatherproof Replaces center insulator

Handles full legal power

\$6.95 With SO 239 connector

HI-Q ANTENNA **END INSULATORS**



Rugged, lightweight, injection molded of top quality material, with high dielectric qualities and excellent weatherability. End insulators are constructed in a spiral unending fashion to permit winding of loading coils or partial winding for tuned traps.

- May be used for
- Guy wire strain insulators
 End or center insulators for

\$4.95 • Construction of antenna load ing coils or inultiband trans

DIPOLES

MODEL	BANDS	LENGTH		WITH BALUN I	WITH HI-Q CENTER NSULATOR
D-80	80),75	130	\$31.95	\$27.95
D-40	40	.15	66	28.95	24.95
D-20		20	33	27.95	23.95
D-15		15	22	26.95	22.95
D-10		10	16	25.95	21.95
Shortened o	lipoles				
SD-80	80	.75	90	35.95	31.95
SD-40	4	10	45	32.95	28.95
Pareliel dipo	oles				
PD-8010	80.40.2	20.10.15	130	43.95	39.95
PD-4010	40,20	.10,15	66	37.95	33.95
PD-8040	80.4	40.15	130	39.95	35.95
PD-4020	40.2	20.15	66	33.95	29.95
Oipole shor	teners - ont	, same as in	cluded +r	SO model	

All antennas are complete with a HI-Q Balun or HI-Q Antenna Center insulator, No. 14 antenna wire, ceramic insulators, 100 nylon antenna support rope (SD models only 50) rated for full legal power. Antennas may be used as an inverted V and may also be used by MARS or SWLs.

80.75

40

S-40

Antenna accessories—available with antenna orders Nylon guy rope 450# test 100 feet \$4.49 Ceramic (Dogbone Type) antenna insulators \$1.50 pr SO-239 coax connectors

All prices are postpaid USA 48 Available at your favorite dealer or order direct from

Oealer Inquiries Invited Van Gorden Engineering

BOX 21305 B, SOUTH EUCLID, OHIO 44121

The True-Blue Keyer

- its speed readout doesn't lie

Editor's Note: The 8044 keyer chip used here is available from Curtis Electro Devices, Box 4090, Mountain View CA 94040; telephone (415)-964-3846.

his article describes a project that started as a typical electronic keyer and ended up including a self-contained readout that displays words per minute (wpm). This keyer is unique because of its ability to digitally display the speed in wpm of the keyer IC before either the dot or dash paddle is closed. Additionally, it will display the sender's speed in wpm during a CW transmission. These features were designed into the project using all CMOS technology and mechanical coupling between the keyer and image clocks.

The project features common keyer controls such as speed, volume, tone.

weight, sidetone on/off, and transmitter tune with added front-panel switches for display calibrate and image/ keyer display.

Circuit Operation

The use of a calibrated, tracking image clock is the circuit's simple method of generating a clock frequency when there is no clock output from the keyer IC, as in a standby condition. When the operator starts sending CW with the paddles, the logic circuitry transfers the wpm display from reading the image clock to reading the keyer clock. The display is updated every 1.2 seconds and will show the correct

wpm after the first two update periods. A lower CW speed than the preset level will register if the operator is not sending at the proper rate and with the correct spacings. This feature provides visual feedback, telling the operator if his fist needs some correction. The display will never show a wpm level in excess of the preset value no matter how fast the paddles are actuated because the counter records only the number of clock pulses for 1.2 seconds generated by a particular frequency (speed) selected by the speed control.

Upon completion of the last CW character and, hence, the last keyer clock pulse, the display will show a reduced wpm or even zero for a short interval. Again, the logic functions and the display shows the output of the image clock.

Circuit Description

The display keyer can best be described by separating it into three sub-circuits. The block diagram of Fig. 1 shows these circuits in their simplest form for those interested in following the logic sequence.

The heart of the system is the 8044 IC. This sub-circuit

is shown in Fig. 2. Generally, I used the published circuit* with a few modifications. As shown in Fig. 2. these mods were not major circuit changes but just use of what the 8044 had to offer. For instance, the dot and dash terminals (pins 2 and 7) are normally high during standby. This was used very conveniently to drive the Exclusive NOR. U4a, a CD4077. Another connection to pin 8 of the 8044 was used for clock frequency pick-off to drive the counter and display circuit (Fig. 4) via an FET bilateral switch, U5a, 1/4 of a CD4066.

Another switch, U5c, was wired to the base of the 2N1613 driver transistor. This FET switch grounds the base of the driver transistor when U4b, pin 11 (Fig. 3), is high, thereby preventing the transistor from being keyed during clock calibration.

The output keying transistor, a 2N4356, is configured to drive a grid-block input circuit. Choice of this transistor will depend on your transceiver's grid-



Display keyer.

*8044 Keyer Data Sheet, Curtis Electro Devices, Inc., revised February 23, 1979. block voltage. My HW-101 presents -50 V dc at the key jack, so this transistor with its BVceo of 80 V dc has an adequate margin.

The final mod to the keyer circuit was the addition of the dual, 500k single-shaft pot. The keyer clock is controlled by R1A, while R1B (Fig. 3) controls the image clock frequency. Use of this dual pot mechanically couples the two clocks together to provide proper tracking and the correct wpm display during standby conditions.

The second sub-circuit is shown in Fig. 3. All of the switching and timing functions are controlled by this circuit. The positions of FET switches U5a and U5b as well as SW1 and SW2 are in a standby, ready-to-transmit mode. The logic states of the CD4077 that are useful for this circuit are L+L=H, H+H=H, H+L=L. The following logic states exist for Fig. 3 as shown. U4a pins 1 and 2 are high, thus pin 3 is high. U4c pin 6 is high and pin 5 is low, thus pin 4 is low. U2 is wired as a positive retriggerable monostable. With U2 pins 8 and 12 low, pin 10 will be low. U4d pins 8 and 9 are low, thus pin 10 is high. U4b pin 12 is high and pin 13 is low, thus pin 11 is low and U5c is open.

During standby conditions, the image clock, U3, wired as a free-running astable has its output pin 10 routed to the counter via the closed bilateral FET switch, U5b.

When a dot or dash paddle is closed, U4a's input state will become either L+H=L or H+L=L. As you can see, U4a's output will be forced low in either case. This low is inverted by the controlled inverter, U4c, whose positive output triggers U2. U2's monostable pulse width is set to four seconds by the 1 meg and 1µF RC combination. This pulse width was

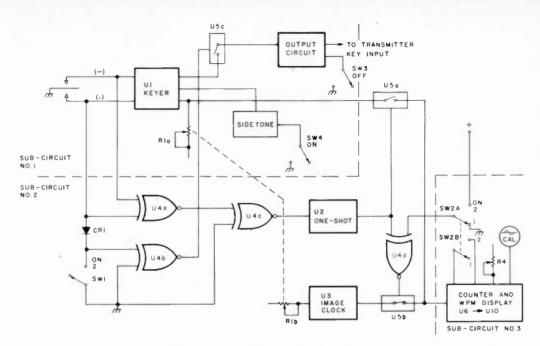


Fig. 1. Display keyer block diagram.

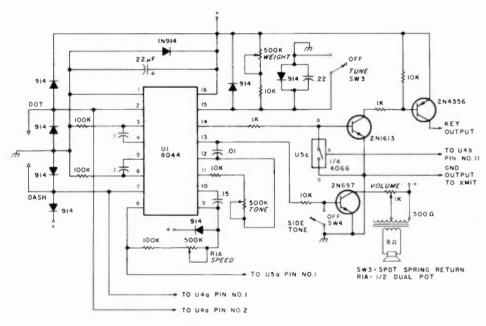


Fig. 2. Keyer and output circuits.

selected to accommodate low-speed operation, which may include long pauses. If the pause is greater than the pulse width, the display will revert back to the image clock. As long as this condition exists, the display will continue to show random numbers as it bounces between the two clock outputs. U2 pin 10 will remain high for positive retrigger pulses arriving at its input within the four-second ontime. U4d pin 8 now remains high, which forces pin 10 low and opens U5b. The high on U2 pin 10 also controls U5a, causing this switch to close and routing the 8044's clock output to the counter and display circuit. The display now registers the wpm of the transmitted CW up to the maximum set by the speed control.

The logic transfers just described will remain in effect until there is a pause greater than four seconds. Upon completion of the last paddle closure, either a

dot or a dash, U2 is retriggered for its last cycle. After four seconds, all logic states will revert back to the standby condition, with the display showing the image clock wpm. During this transition, the display may show a double-zero indication because there is no clock output from the 8044 and U2 has not returned to zero on pin 10, closing U5b and opening U5a.

The image clock, U3, uses R1b for setting the clock output on pin 10.

Rcal is a 100k multi-turn trimpot required to calibrate the image clock so that it will properly track with the 8044 clock.

Fig. 4 shows the third subcircuit, the counter and display. Credit for this circuit goes to Howard F. Batie W7BBX whose fine article, "QRQ, QRS—By the Numbers," appeared in the June, 1980, issue of 73 Magazine. The circuit description is throughly covered in this

article, so further explanation would just duplicate his effort.

Dc power for all circuits is produced by an internal regulated power supply (Fig. 5). The 7808 three-terminal 8-V dc regulator was selected because it provides at least two volts of Vdd margin for the 8044 IC. This IC is rated for 10 V dc maximum while all other CMOS used have a 20-V dc rating. The 7808 is rated for

1 Ampere steady-state load. The circuits in this project can draw 200 mA, which is well within the 7808 rating, but the regulator must be bolted to a heat sink or it will destroy itself. The regulator's mounting tab is its ground terminal and therefore can be electrically attached to the chassis.

Calibration

The following description is based on all switches

positioned as shown in Figs. 2, 3, and 4 and the paddles are open.

After ac power is applied, I suggest a warm-up time of five minutes. If all circuits are working properly, the display should indicate a two-digit number.

The 8044 IC is capable of 8 to 50 wpm with the values shown. The image clock was calibrated using Rcal and a speed setting of 30 wpm. This provides tracking within 1 to 2 wpm from 8 to 30. Above 30 wpm, I experienced difficulty in getting proper tracking because of nonlinearities in the image clock. If the speed control is advanced above 30, the image display will increase very rapidly and show a false number. At these higher speeds, with the paddles open, a momentary indication of the correct speed is available when the front-panel clock switch is transferred to the 8044 position. During CW transmission, the display will read correctly for any speed over 30 wpm.

SW1 is an SPDT spring-return switch used during calibration of the image clock

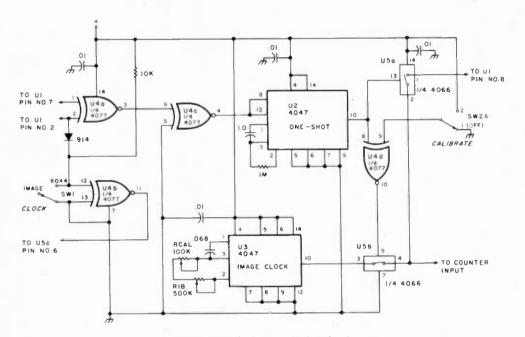


Fig. 3. Display sequencing logic.

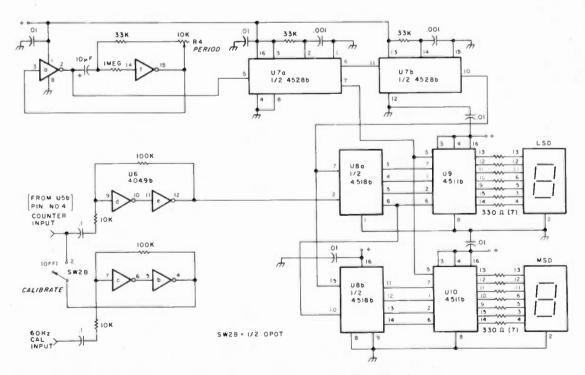


Fig. 4. Counter and wpm display circuit.

to match the 8044 clock. When SW1 is closed, the high on U4b pin 12 via the 10k pull-up resistor is grounded. This does two things: First, the 8044 is turned on through the 1N914 between U4a pin 2 and U4b pin 12. Second, U4b pin 11 goes high, which closes U5c, preventing any transmitter keying during clock calibration. The image clock could be calibrated by simply closing the dot paddle, but this is not recommended because the transmitter would be keyed unnecessarily.

SW2 is a standard DPDT toggle switch used to change the logic state on U4d pin 9 for counter period calibration. A high on pin 9 and a low on pin 8 will force U4d pin 10 low and open switch U5b. With switches U5a and U5b open, the counter input is open and ready to accept the 60-Hz calibration signal.

The counter circuit calibration uses SW2b to connect U6b pin 4 to the input of U6d pin 9. The remaining counter and display circuitry was used as it appeared in W7BBX's article.

The first calibration step is to set the period, or gating time, of the frequency counter. This time period is controlled by adjusting R4 in Fig. 4. Incidentally, I recommend that a multi-turn trimpot be used for R4 to reduce the sensitivity of this adjustment. The calibration source is a low-voltage 60-Hz signal from the transformer secondary. With 60 Hz and a 1.2-second gating period, the wpm calculates to be 72. Therefore, with the front-panel Calibrate switch (SW2) up, R4 should be varied until a steady reading of 72 registers on the display. Remember to rotate R4 slowly, allowing the counter to count all the pulses during the gating time. When this step is complete, return SW2 to the down position.


The second calibration step involves setting the output frequency of the image clock to coincide with the 8044 clock at 30 wpm. Pressing the front-panel Clock switch (SW1) presents the 8044's clock to the counter/display circuit and registers it directly in wpm. The idea here is to adjust the 100k trimpot, Rcal (Fig. 3), so the image clock matches the 8044 clock. Next, release SW1 and adjust Rcal for the correct wpm. Rotate the Speed control (R1A/B) counterclockwise and check for proper tracking at lower settings.

This completes the calibration for the display keyer and only leaves the remaining keyer controls, which are self-explanatory.


Component layout isn't critical. For ease of fabrication and checkout, I constructed the counter/display circuits on one perfboard and the keyer with switching/timing logic on another. The power supply is mounted to a third perfthe center. The regulator's metal heat sink is connect-

board with the 7808 near ed to the rear chassis wall. The display keyer project 60 Hz SOURCE OUTPU + B VOC 100µF 25 VDC 1000 F GND

Fig. 5. Power supply.



was fun to design and build and with its completion has added another dimension to my CW operation. The usefulness of the wpm readout has proved to be more than expected, with its constant reminder of CW speed. Besides being useful on the air, the project makes an excellent CW practice machine. The trainee can develop and improve both his speed and coordination using the display and sidetone as indications of his sending quality.



Top view of the display keyer, showing the three perfboards. Speaker, ac fuse, input and output jacks are on the rear panel.

Touch-Type CW

- the TRS-80 way

# \$1,000 FOR STORE STORE OF THE STORE STOR	Program listing.	4882 19 00930 ADD HL, DE ;FIND FLEMENT BY INDEXING 4883 7E 00940 LD A,(HL) ;GET CODE FROM TABLE
## 120 SHIPT REV 07 ADMEN WILL INCREASE SPEED 100 10	80188 ;TRS-88 CW KEYBOARD BY K8TT (9/8/88)	
## 1981 1981 TEXT 1000 ART		AARS DI BUYUU POP DE AARS GEGE GOOGLE DE BORN - BIT COUNTER
## 1816 MEAN REF CLEAS SCREEN AND STORE OFFITT AMB 15.00 AMB 15.00 AMB 15.00 AMB AMB		
## 155 TO CATTE NESSACE STY PRIES 12.3 COL 488 27 1500 185 100 185 100 185		4A89 05 00990 DEC B
## 877 D. SEND MESSACE: SIDL (SHITY) & PRESS 1.2,3,00 4 488 928 928 7874 DEC CORREST SEND DASH DASH CARRY SEND DASH DASH DASH DASH DASH DASH DASH DAS	44154 FBREAK REI CLEARS SCREEN AND STOPS OUTPOT	4A8A 288E
## 877 D. SEND MESSACE: SIDL (SHITY) & PRESS 1.2,3,00 4 488 928 928 7874 DEC CORREST SEND DASH DASH CARRY SEND DASH DASH DASH DASH DASH DASH DASH DAS	00160: TYPE IN MESSAGE - HIT (BREAK) WHEN DONE.	48C 38FA 01010 JR C,NEXT
## 38 8 INSTITUTION LIATTON ## 38 8 INSTITUTION LIATTON ## 489 CORPOR 484 8 1448 CALL CORPOR CALL	00170 ; TO SEND MESSAGE: HOLD (SHIFT) & PRESS 1,2,3,0R 4.	
## 12 STATE STORE COLLEGE SCHOOL SLOWER STORE COLLEGE SCHOOL SLOWER STORE COLLEGE STORE COLLEGE SLOWER STORE COLLEGE SLOWER SLOWER	00180 ;	
## A48 COS94		
## ABS DEF ## #2239 ON		
## 443 1975 ## 233 CUT ## 273 TURN ON CURSON ## 273 ## 27		4A97 CDF64A 01070 CALL CSPACE ; SPACE AT END OF CHAR
## 1925 ## 226	4A05 D3FF 00230 OUT (0FFH).A	
AAS 12246 02256	4A07 3E5F 00240 LD A.05FH ;TURN ON CURSOR	
AAP 22895 80298 LD (1508881), BL AA12 21896 80298 LD (LD HL, BARABS) INITIALIZE BUFFER AA12 21896 80298 LD (LD HL, BARABS) INITIALIZE BUFFER AA14 21896 80298 LD (HL, 0 100 OUTPOT BEFORE INPUT AA16 21896 80298 LD (HL, 0 100 OUTPOT BEFORE INPUT AA17 21896 80298 LD (HL, 0 100 OUTPOT BEFORE INPUT AA18 02148 ASSIS LD (HL, 0 100 OUTPOT BEFORE INPUT AA19 3698 80298 LD (HL, 0 100 OUTPOT BEFORE INPUT AA19 3698 80298 LD (HL, 0 100 OUTPOT BEFORE INPUT AA19 3698 80298 LD (HL, 0 100 OUTPOT BEFORE INPUT AA19 3698 80298 LD (HL, 0 100 OUTPOT BEFORE INPUT AA2 02148 80298 LD (HL, 0 100 OUTPOT BEFORE INPUT AA2 02148 80298 LD (HL, 0 100 OUTPOT BEFORE INPUT AA2 02148 80298 LD (HL, 0 100 OUTPOT BEFORE INPUT AA2 02148 80298 LD (HL, 0 100 OUTPOT BEFORE INPUT AA2 02148 80298 LD (HL, 0 100 OUTPOT BEFORE INPUT AA2 02148 80298 LD (HL, 0 100 OUTPOT BEFORE INPUT AA2 02148 80298 LD (HL, 0 100 OUTPOT BEFORE INPUT AA2 02148 80298 LD (HL, 0 100 OUTPOT BEFORE INPUT AA2 02148 80298 LD (HL, 0 100 OUTPOT BEFORE INPUT AA2 02148 80298 LD (HL, 0 100 OUTPOT BEFORE INPUT AA2 02148 80298 LD (HL, 0 100 OUTPOT BEFORE INPUT AA3 02148 80298 LD (HL, 0 100 OUTPOT BEFORE INPUT AA3 02148 80298 LD (HL, 0 100 OUTPOT BEFORE INPUT AA3 02148 80298 LD (HL, 0 100 OUTPOT BEFORE INPUT AA3 02148 80298 LD (HL, 0 100 OUTPOT BEFORE INPUT AA3 02148 80298 LD (HL, 0 100 OUTPOT BEFORE INPUT AA3 02148 80298 LD (HL, 0 100 OUTPOT BEFORE INPUT AA3 02148 80298 LD (HL, 0 100 OUTPOT BEFORE INPUT AA3 02148 80298 LD (HL, 0 100 OUTPOT BEFORE INPUT AA3 02148 80298 LD (HL, 0 100 OUTPOT BEFORE INPUT AA3 02148 80298 LD (HL, 0 100 OUTPOT BEFORE INPUT AA3 02148 80298 LD (HL, 0 100 OUTPOT BEFORE INPUT AA3 02148 80298 LD (HL, 0 100 OUTPOT BEFORE INPUT AA3 02148 80298 LD (HL, 0 100 OUTPOT BEFORE INPUT AA3 02148 80298 LD (HL, 0 100 OUTPOT BEFORE INPUT AA3 02148 80298 LD (HL, 0 100 OUTPOT BEFORE INPUT AA3 02148 80298 LD (HL, 0 100 OUTPOT BEFORE INPUT AA3 02148 80298 LD (HL, 0 100 OUTPOT BEFO	4A09 322240 00250 LD (4022H),A	91118 POT POUTINE
## A15 EB 8236		4A9C F5 01120 DOT PUSH AF
## 1415 2188		
AA16 21846A 49388 LD		
## 1988 ## 10 CHILD ## 1988 ## 1988 ## 10 CHILD ## 1988 ## 1989 ## 1988 ## 1989 ## 198		
## ALB CD24 AB 9324	4A19 3600 00310 LD (HL),0 ; NO OUTPUT BEFORE INPUT	
#AAF DOZJAA #8348	00320 ;	
AA21 BESS		
## AND COSTAND ## AND		4AA9 3E01 01200 LD A,1
## 1431 DS ## 1500 MEY EXPLIES IN BUFFER AND DISPLAY ON CRY		
A22 DS	00370 ;	
AA33 DS	88388 STORE KEY ENTRIES IN BUFFER AND DISPLAY ON CRT	4AB0 DDE5 01230 PUSH IX
## A35 CDA548	4A23 D5 00390 INPUT PUSH DE	AARI 3F24 41254 LD A_24H -CLFAR THE DOT
AA28 El		
AA28 D1		4AB8 E1 01270 POP HL
AA28 CR		
## A2C PEU	4A2A B7 00440 OR A ;FIX FLAG	
## A 2 S 2 S 2 S 2 S 2 S 2 S 2 S 2 S 2 S 2	4A2B C8 00450 RET Z ;GO TO OUTPUT IF NO INPUT	
## ACC PI ## ACC	4A2C FE01 88460 CP 01H ; IF BREAK KEY CLEAR	
AAC C Parce AAC C C Parce AAC		
## 4A37 CA544B ## 85518		
4A37 CA5448	4A35 FELB 00500 CP 01BH :SPEED INCREASE	
#AAGC CAIMAC # # # # # # # # # # # # # # # # # # #	4A37 CA544B 00510 JP Z,INCSPD	81368 JDASH ROUTINE
## AAC PES 1398 PUSH IX AAC PES AAC PES PUSH AAC PUSH PUSH AAC PUSH PUSH AAC PUSH PUS	4A3A FE40 00520 CP 40H ; ENTER MESSAGE	4AC5 F5 #137# DASH PUSH AF
## 4AC9 5E5		
4A4 FEZ2		4AC9 E5 81400 PUSH HL
## AAB CD POP	4A44 FE22 00560 CP 22H ;MESSAGE 02	4ACA 3E5F 01410 LD A,5FH ; INSERT DASH
## CAPTAC 88598		AACC E1 41434 DOD UI
## PEZ 4 806.98 CP		
4A58 CA864D 8664B JP Z,MES4 4A55 C 8664D 905H HL 4A56 C 80338		
4A5 E5 0862 PUSH DE		
## ABS CD3388	4A53 E5 00620 PUSH HL	
## AND COLORS Color		
AAS FE88 88668 POP		
## ABB P868	4A50 F1 00660 POP DE	
4A5C 2884 8868		4ADE 20F8 01520 JR NZ, DAHDLY
## ASS 3600 80780	4A5C 2004 00680 JR NZ, NODEL	
AA61 C9		4AE2 2D 91548 PUSH HL
AAC		
AR63 2C 86736	4A61 C9 88/18 RET 4A62 77 88728 NODEL LD (NL) A	
4A64 3600 00740 LD (HL),0 ; ZERO NEXT BYTE OF BUFFER ARE 3E80 01590 LD A,0 00750 ; 00750 ; 007700 ; 00	4A63 2C 00730 INC L BUMP BUFFER	4AE9 DDE1 01580 POP IX
## 4A66 C9 ## 6758	4A64 3600 00740 LD (HL),0 ; ZERO NEXT BYTE OF BUFFER	4AEB 3E00 01590 LD A,0
AA67 AA68 B7	4A66 C9 00750 RET	
4A67 1A 88788 OUTPUT LD A, (DE) ; GET DATA 4AF3 F1 81638 POP AF 4A68 B7 86789 OR A ; FIX FLAG 4AF4 189E 81648 JR DARET 8464 CA1848 887 88789 OR A ; FIX FLAG 4AF4 189E 81658 ; B1658 ;		
4A68 B7 80790 OR A ;FIX FLAG 4A69 C8 80800 RET 2 ;GO IF BUFFER EMPTY 4A6A FE20 80810 CP 20H ;SPACEF; 4A6C CA184B 80820 JP Z,WSPACE;IF SO, SEND IT 4AF6 F5 81650 ;CHARCTER SPACE ROUTINE 4A6F FE5B 80830 CP 85BH ;REJECT NON TABLE STUFF 4A71 F29A4A 80840 JP P,GOOF 4A71 F29A4A 80840 JP P,GOOF 4A72 B8680 LD C,A ;SAVE CHAR FOR SEND 4AF7 PB B1690 PUSH HL 4A74 4F 80850 LD C,A ;MAKE START OF TABLE 8 4AF7 AF8 CD694B 81710 CALL CURS 4A77 FA9A4A 80870 JP M,GOOF 4A78 D5 80880 PUSH DE 4AF8 CD694B 81710 CALL CURS 4A78 B5 80890 PUSH BL 4A74 B5 80890 PUSH BL 4A76 FF 80990 LD L,A ;MAKE DATA 16 BIT 4B85 E1 81750 POP HL 4A70 B6 80910 LD L,A ;MAKE DATA 16 BIT 4B85 E1 81750 POP IX	4A67 1A 99789 OUTPUT UN TO CASSETTE PORT FROM BUFFER	
4A64 FE28		
## AF CA1848 #8920 JP Z. MSPACE; IF SO, SEND IT ## AF	4A69 C8 00800 RET Z GO IF BUFFER EMPTY	01650 ;
4A6F E5B		81668 ; CHARCTER SPACE ROUTINE
4A71 F294A 88848 JP P,GOOF 4AF9 E5 81698 PUSH HL 4A74 4F 80858 LD C,A ;SAVE CHAR FOR SEND 4AFA 79 01780 CLL CURS 4A75 D62C 80868 SUB 82CH ;MAKE START OF TABLE 0 4AFB CD694B 81710 CALL CURS 4A77 FA9A4A 80870 JP M,GOOF 4AFE 23 81720 INC HL ;BUMP CURSOR ADDR 4A7A D5 80880 PUSH DE 4AFF DD7580 61730 LD (IX+0),L ;SAVE NEW CURSOR ADDR 4A7B E5 80890 PUSH HL 4B82 DD7401 81740 LD (IX+1),H 4A7C 6F 80990 LD L,A ;MAKE DATA 16 BIT 4B85 E1 81750 POP HL 4A70 660 80910 LD H,0 4AFE DATA 16 BIT 4B85 ED 81750 POP IX	4A6C CA184B 99829 JP Z,WSPACE; IF SO, SEND IT	
4A74 4F 89858 LD CA ;SAVE CHAR FOR SEND 4AFA 79 81788 LD A,C ;GET CHARACTER BACK 4A75 D652C 89868 SUB 82CH ;MAKE START OF TABLE 8 4AFE DD5848 B1718 CALL CURS 4AFE 23 817128 INC HL ;BUMP CURSOR ADDR 4A7A D5 88888 PUSH DE 4AFE DD7588 81738 LD (11x8)L ;SAVE NEW CURSOR ADDR 4A7B E5 80899 PUSH HL 4B82 DD7481 81748 LD (11x8),L ;SAVE NEW CURSOR ADDR 4A7C 6F 80908 LD L,A ;MAKE DATA 16 BIT 4B85 E1 81758 POP HL 4A7D 2688 89918 LD H,8 ;MAKE DATA 16 BIT 4B85 E1 81758 POP HL		
4A75 D62C 00860 SUB 02CH ;MAKE START OF TABLE 0 4AFB CD694B 01710 CALL CURS 4A77 FA9A4A 00870 JP M,GOOF 4AFE 23 01720 INC HL ;BUMP CURSOR ADDR 4A7A D5 00880 PUSH DE 4AFF DD7500 01730 LD (IX+0),L ;SAVE NEW CURSOR ADDR 4A7B E5 00890 PUSH HL 4B02 DD7401 01740 LD (IX+1),H 4A7C 6F 00900 LD L,A ;MAKE DATA 16 BIT 4B05 E1 01750 POP HL 4A7D 2600 00910 LD H,0 4B05 ED 01750 POP IX	4A74 4F 89858 LD C.A ;SAVE CHAR FOR SEND	4AFA 79 01700 LD A,C ;GET CHARACTER BACK
4A7A D5 60880 PUSH DE 4AFF DD7500 01730 LD (IX+0),L ;SAVE NEW CURSOR ADDR 4A7B E5 00890 PUSH HL 4802 DD7401 01740 LD (IX+1),H 4A7C 6F 80900 LD L,A ;MAKE DATA 16 BIT 4806 DE1 01750 POP HL 4A7D 2600 80910 LD H,0 4806 DDE1 01760 POP IX	4A75 D62C 00860 SUB 02CH ; MAKE START OF TABLE 0	4AFB CD694B Ø1710 CALL CURS
4A7B E5 80890 PUSH HL 4882 DD7481 81748 LD (IX+1),H 4A7C 6F 80908 LD L,A ;MAKE DATA 16 BIT 4B85 E1 81758 POP HL 4A7D 2608 80918 LD H,8 4B86 DDE1 81768 POP IX		
4A7C 6F 80900 LD L,A ;MAKE DATA 16 BIT 4B05 E1 01750 POP HL 4A7D 2600 80910 LD H,0 4B06 DDE1 01760 POP IX		
4A7D 2600 00010 LD H,0 4B06 DDE1 01760 POP IX		
	4A7D 2600 00910 LD H,0	4B06 DDE1 01760 POP IX
	4A7F 11754B 00920 LD DE, TABLE; GET BASE ADDR OF TABLE	4B08 3E00 01770 LD A,0

have been looking for a good program to make it possible for me to use my TRS-80 computer to send CW over the air. I wrote this one, with the following features:

- The transmitter is keyed through the cassette auxiliary plug and does not use the TRS-80 relay.
- Input and output speeds are independent so that you can type well ahead of what is being transmitted.
- The output speed can be increased or decreased at any time by holding the

shift key and pressing the up or down arrow key.

- The input is displayed on the screen and can be edited before it is sent out by using the backspace key.
- The character being output is indicated by being removed temporarily from the CRT display, with the dots and dashes displayed in its place as they are sent. Afterwards the character is replaced. This goes on simultaneously with the addition of new characters. You always know exactly where the sending routine is operating.
- Messages can be typed out on the screen, edited, and then stored for later output. When called, the entire message is instantly placed on the screen in the proper sequence and is treated exactly like text you are typing.
- Hitting the break key will clear the screen and the buffers and stop the output.
- The output is perfect machine code of whatever is put on the CRT, including proper spaces.

Operation

Using Edtasm or Tbug,

DEPB

make an object program tape and load it. Operation is extremely simple. Just start typing and anything you type will be displayed and sent.

If you want a faster output speed, hold the shift key and press the up arrow key. Each time you do this, the speed is incremented. To decrease the speed, use the down arrow key in the same way.

To store a message for later use, first press the @ key and then key 1, 2, 3, or 4. Type in your message (up to 256 characters), edit it,

4BØA	D3FF	01780		OUT	(OFFH),A		
4BØC	0E02	01790		LD	C,02H		
4 BØE	C5	01800	CSDLY	PUSH	BC		
4 BØF	CD5D4B	01810		CALL	DELAY		
4B12		01820		POP	BC		
4B13	ØD.	01830		DEC	С		
4814	20F8 F1	01840		JR	NZ, CSDLY		
4B16	CO	01850 01860		POP	AF		
4DI/	C	01870		KEI			
		01880	; ;WORD S WSPACE	PACE RO	OUTINE		
4B18	F5	01890	WSPACE	PUSH	AF		
4B19	DDE5	01300		PUSH	IX		
4BlB	E5 3E2D	01910		PUSH	HL		
4BlC	3E2D	01920		LD	A, 2DH		; SPACE MARKER
	CD6 9 4 B	01930		CALL	CURS		
4B21	E1	01940		POP	HL		
4822	DDE1 3E00	01950		POP	IX A.Ø		
	D3FF	01970		OUT	(ØFFH),A		
4920	0E04	01980		LD	C, 04H		
4B2A			WSDLY	PUSH	BC		
4 B 2 B	CD5D4B	02000	***************************************	CALL	DELAY		
4B2E	C1	02010		POP	BC		
4B2F	ØD	02020		DEC	С		
	20F8	02030		JR	NZ, WSDLY		
4B32	DDE5	02040		PUSH	IX		
4B34	E5	02050		PUSH	HL		
	3E20	02060		LD	A,20H		; CLEAR SPACE MARKER
483/	CD6 94B 23	02070		CALL	CURS HL		:BUMP CURSOR
	DD7500	02090		LD	(IX+0),L		; SAVE IT
	DD7 401	02100		LD	(IX+1),H		; SAVE II
4B41	El	02110		POP	HL		
4B42	DDE1	02120		POP	IX		
4B44	Fl	02130		POP	AF		
4B45	FE20	02140		CP	20H		
4B47	CA9A4A	02150		JP	Z,GOOF		
4 B 4 A	C9	02160		RET			
		02170	CDEED	CHANCE	DOUBLANDS		
ABAB	3AA44B	02100	DECSED	LD	ROUTINES A, (SPEED)		
	C610	02200	DECUID	ADD	A, (SPEED) A, 10H		
4 B 5 Ø	32A44B	02210		LD	(SPEED), A		
4B53		02220		RET	//		
	3AA44B	02230	INCSPD	LD	A, (SPEED)		
4B57	D610	02240		SUB	10H		
	32A44B	02250		LD	(SPEED), A		
4B5C	C9	02260		RET			
		02270 02280	7	D.D	DOUBLED		
495D	3AA44B	02200	DELAY	LD	ROUTINE A, (SPEED)		
4B60			LOOPI	DEC	A, (SPEED)		
4B61		02310	20012	PUSH	AF		
4B62	CD234A	02320		CALL	INPUT		
4B65	Fl	02330		POP	AF		
4B66	20F8	02340		JR	NZ, LOOP1		
4B68	C9	02350		RET			
		02360	FTV MI	P CPNT	INC CURCOR TO		
4860	DD210050	023/0	CURE TH	E SENDI	ING CURSOR RO	JUTINE	
	DD6E88	02390	CONS	LD	L, (IX+0)		
4B70	DD6601	02400		LD	H, (IX+1)		
		82418		LD	(HL),A		
4B74	C9	02420		RET			
		02430	;				
4B75		02440	TABLE	DEFB	ØB3H ;		
4B76		02450		DEFB	ØFFH ;	DUMMY	
4878	95	02460		DEFB	095H ;	*,	
4B79	DE.	02470		DEFB	ØD2H ;	8	
4B7 A		62498		DEFB		1	
4 B7 B	C7	02500		DEFB	0CFH ; 0C7H ;	2	
4B7B 4B7C	C3	02510		DEFB	всзн	-	
4B7D	Cl	02520		DEFB	ØC1H		
4B7E	CØ	02530		DEFB	8C8H		
4B7F	DØ	02540		DEFB	ØDØH		
4B80		0255A		DEFB	ØD8H		
4B81		02560		DEFB	ØDCH		
4B82 4B83	DE	02570 02580		DEFB	ØDEH ØFPH		
4B84		02590		DEFB	OFFH OFFH		
4B85	FP	02590		DEFB	AFFH		
	FF	02610		DEPB	OFPH		
4B87	PF	02620		DEPB	O FFH		
4B88	8C	02630		DEPB	88CH		

4B8B 4B8C		02660 02670		DEFB	6EAH
4B8D	F4	92689		DEFB	0P4H
4B8E		0 26 90		DEFB	0 PCH
4BBF	E2	02700		DEFB	Ø E 2H
4B98		02710		DEFB	0F6H
4B91 4B92	EØ	02720 02730		DEFB DEFB	0E0H 0P8H
4B93		82748		DEFB	9E7H
4B94		02750		DEFB	0F5H
4B95	E4	02760		DEFB	ØE4H
4B96	FB	02770		DEFB	ØFBH
4B97	FA	02780		DEFB	0FAH
4B98		02790 02800		DEFB DEFB	0F7H 0E6H
4B9A		02810		DEFB	Ø EDH
4B9B	F2	02820		DEFB	ØF2H
4B9C		02830		DEFB	OFOH
4B9D		02840		DEFB	ØFDH
4B9E 4B9F	El	02850 02860		DEFB DEFB	0F1H 0E1H
4BAØ		02870		DEFB	ØF3H
4BA1		02880		DEFB	0E9H ;X
4BA2 4BA3	EB	02890		DEFB	ØEBH ; Y
		02900		DEFB	ØECH ; Z
4BA4	A Ø	02910	SPEED	DEFB	0A0H ; A0H=15WPM - 50H=30WPM
		02920 02930	KEVSCN	POUTINE	
4BA5	213640	02940	KEYSCN	ROUTINE LD	HL,4036H
4BA8	010138	02950		LD	BC,3801H
4BAB	1600	02960		LD	D, 00H
4BAD 4BAE	ØA	02970 02980	CHECK	LD	A, (BC) E, A
4BAF		02990		LD XOR	(HL)
4 BBØ		93898		LD	(HL),E
4BBl		03010		AND	E
4BB2		03020		JR	NZ, SRB
4BB4	14	03030		INC	D
4BB5	CB01	03040 03050		INC RLC	L C
4BB8	F2AD4B	03060		JP	P, CHECK
4BBB	C9	03070		RET	, , , , , , , , , , , , , , , , , , , ,
4BBC	5 F	03080	SRB	LD	E, A
4 BBD		03090		LD	A,D
4BBE 4BBF		03100		RLCA RLCA	
4BCØ		03120		RLCA	
4BCl		03130		LD	D, A
	0E01	03140		LD	C, 01H
4BC4		03150 03160	AGN	LD	A,C
4BC5 4BC6	A3 2005	03170		AND JR	NZ, FOUND
4BC8	14	03180		INC	D
4BC9	CB01	03190		RLC	c
4BCB		03200		JR	AGN
4BCD 4BD0	3A8038		POUND	LD .	A, (3880H)
4BD1	47 7 A	03220 03230		LD LD	B, A A, D
4BD2	C648	83248		ADD	A, 40H
	FE60	03250		CP	60H
4BD6	3013	03260		JR	NC, TEST
4BD8	CB08 3031	03270 03280		RRC JR	B NC,SCHR
	C628	03290		ADD	A, 20H
4 BDE	57	03300		LD	D.A
4 BDF	3A4038	03310		LD	A, (3840H)
	E610	03320		AND	10H
4BE4 4BE6	2828 7 A	03330 03340		JR LD	Z,DLY
4BE7	D669	03350		SUB	A, D 60H
4BE9	1822	03360		JR	SCHR
4BEB	D670	03370	TEST	SUB	70H
4BED	3010	03380		JR	NC, COMPUT A, 40H
4BEF 4BF1	C640 FE3C	03390 03400		ADD CP	A, 40H 3CH
4BF3	3802	03410		JR	C.SHBIT
4BF5	EE10	03420		XOR	10H
4 BF7	CB#8	-03430	SHBIT	RRC	В
4BF9	3012	03440		JR	NC, SCHR
4BFB 4BFD	180E	03450 03460		XOR JR	10H SCHR
4BFF			COMPUT	RLCA	Jean .
4C00	CBØ8	03480		RRC	В
4C02	3001	03490		JR	NC, CODE
					72 Magazina + Iul. 400
					73 Magazine • July, 198

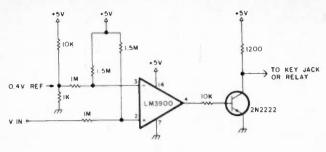


Fig. 1.

and after it appears on the screen just as you want it, press enter to store it. Up to four different messages can be stored.

When you want to send the stored message, hold the shift key and press 1, 2, 3, or 4 according to which message you want. The entire message will appear on the screen immediately after anything you have already typed in and will be sent in proper sequence when the output program gets to it.

Whenever you want to kill the output, hit the break key and you can start over.

The Program

The keyscan (02BH) subroutine in the ROM monitor contains a 17-millisecond delay. I had to rewrite this and put it in this program without that delay. Otherwise, typing in characters would mess up the output timing. Also, you will notice that I have used the keyscan subroutine as the major part of the timing loops for output of code. This is the trick that makes it appear that output and input are independent.

The output cursor is stored at 5000H and adjusted as necessary by using index addressing. The input cursor is handled by the monitor program.

The message routines were greatly simplified by making use of the subroutine in the monitor at 40H. All I had to do was put the start of the message buffer in HL. The subroutine then stores the message and

4004 30		3500		INC	A	
		3510		LD	HL,0050H	
4C88 41	F E	3520		LD	C,A	
		3530		LD	B, 00H	
4CBB 0		3540		ADD	HL,BC	
4C0C 7		3550		LD	A, (HL)	
4CBD 5		3560 3570	SCHR	LD LD	D,A BC,01H	
		3580	DLI	CALL	60H	
4C14 7	A 6	3590		LD	A,D	
4C15 F	E01 6	3600		CP	01H	
4C17 C	0 (3610		RET	NZ	
4C18 E		3620		RST	28H	
4C19 C		3630		RET		
		3640		i		
		3650			MESSAGE ROUTINE	
4ClA C	7 2800	3668 3670	MSTART	CALL OR	A A	;WAIT FOR MESS #
4ClE 2	REA (3680		JR	Z, MSTART	
4C28 8		36 90		LD	B, OFEH	MAX OF 254 CHARS
4C22 F	E31	3700		CP	31H	: MESSAGE # 1?
		3710		JR	Z, M1	
4C26 F	E32	3720		CP	32H	; MESSAGE # 2?
4C28 2	81C (3730		JR	Z,M2	
		3740		CP	33H	; MESSAGE # 3?
		83750		JR	Z, M3	
4C2E F		83768		CP	34H	; MESSAGE # 4?
		03770 03780		JR JP	Z,M4	. DECTART TE NO MESS
4C32 C		03780 03790	W1	LD	START HL,5100H	; RESTART IF NO MESS ; Ml BUFFER
		03800	m A	CALL	40H	INPIT MESSAGE
4C3B 7		03810		LD	A,B	; INPUT MESSAGE ;GET # CHARS IN MI
4C3C 6		03820		LD	L,A	, 001 1 0111010 111 112
4C3D 3	C	03830		INC	A	
4C3E 3	20250	83840		LD	(5002H),A	STORE IT
		6 385 6		LD	(HL),0	LAST BYTE 0
4C43 C	3004A	03860		JP	START	M1 ENTERED M2 BUFFER
4C46 2	10052	03870	M2	LD	HL,5200H	; M2 BUFFER
4C49 C		03880 03890		CALL	40H	; INPUT MESSAGE ; GET # CHARS IN M2
4C4C 7 4C4D 6		03900		LD	A,B L,A	GET & CHARS IN HE
		03910		INC	A	
		03920		LD	(5003H),A	STORE IT
4C52 3	600	03930		LD	(HL), 8	
4C54 C		03940		JP	START	; M2 ENTERED
4C57 2	10053	03950	M3	LD	HL,5300H	
4C5A C		03960		CALL	40H	
4C5D 7		03970		LD	A,B	
4C5E 6		03980 03990		LD	L,A	
4C60 3		04000		LD	(5004H),A	
4C63 3	1699	04010		LD	(HL), 0	
4C65 C		04020		JP	START	
4C68 2	210054	04030	M4	LD	HL,5400H	
4C6B (D4000	04040		CALL	4 0 H	
	7.8	84858		LD	A,B	
	F	04060		LD	L,A	
4C70 3	3C 320550	04070		INC	A (5005H),A	
4C74	3600	04090		LD	(HL),0	
	3004A	04100		JP	START	
			;			
		04120	; MESSAG	E SENDI	NG ROUTINE	
4C79 (04130	MES1	PUSH	BC	
4C7A I	05	04140		PUSH	DE	
4C7B		04150		LD	B, 0	FIX BC COUNTER
	3AØ25Ø	04160		LD	A, (5002H)	GET OF CHARS
4C80 4	4 F	04170		LD PUSH	C,A HL	MAKE FRONT BUFF
	Dl	84198		POP	DE	THE DESTINATION
4C83	210051	04200		LD	HL,5100H	;M1 BUFF SOURCE
4C86		84218		PUSH	BC	
4C87	EDB@	04220		LDIR		; MOVE IT ; GET # OF CHARS
	Cl	04230		POP	BC	GET OF CHARS
4C8A		84248		DEC	DE DE	; ADJUST BUFFER
4 C 8 B		04250 04260		PUSH	HL	; NEW FRONT BUFF
4C8C 4C8D	F5	84278		PUSH	HL	:SAVE IT
4CBF	DD212040	04280		LD	IX.4020H	CURSOR
4C92	DD5E00	04290		LD	E, (IX+0)	; IS DESTINATION
4C95	DD5601	04300		LD	D, (IX+1)	
4C98	210051	04310		LD	HL,5100H	; M1 BUFF SOURCE
	ØB	84328		DEC	BC	;PRINT Ml
	EDBØ DD7300	94339 94349		LDIR LD	(IX+0),E	; SAVE CURSOR
4CA1	DD7201	04350		LD	(IX+1),D	,

4CA4 El	04360	POP	HL DE
4CA5 D1 4CA6 C1	04370 04380	POP	BC
4CA7 C9	04390	RET	DC
4CAB C5	04400 MES2	PUSH	BC
4CA9 D5	84418	PUSH	DE
4CAA 0600	04420 04430	LD	B, 0
4CAC 3A0350	04440	LD	A, (5003H) C, A
4CBØ E5	04450	PUSH	HL
4CBl Dl	84468	POP	DE
4CB2 210052	04470	LD	HL,5200H BC
B5 C5 4CB6 EDB0	04 480 04 490	PUSH	BC
4CB8 Cl	04500	POP	BC
4CB9 1B	04510	DEC	DE
4CBA D5 4CBB E1	84528 84538	PUSH	DE
4CBC E5	04540	PUSH	HL
4CBD DD212040	04550	LD	IX,4020H
4CC1 DD5E00	84568 84578	LD	IX,4020H E,(IX+0)
4CC4 DD5601	04570	LD	D, (IX+1)
4CC7 210052	04580 04590	LD DEC	HL,5200H BC
4CCA ØB 4CCB EDBØ	04590	LDIR	BC
4CCD DD7380	04610	LD	(IX+0),E
4CD8 DD7281	04620	LD	(IX+1),D
4CD3 El		POP	HL
4CD4 D1	04640	POP	DE BC
4CD5 C1 4CD6 C9	04650 04660	POP	BC
4CD6 C9 4CD7 C5	04670 MES3	PUSH	BC
4CD8 D5	04680	PUSH	DE
4CD9 0600	84698	LD	В,0
4CDB 3A0450	84788	LD	A, (5004H)
4CDE 4F 4CDF E5	04710 04720	LD PUSH	C,A HL
4CEØ Dl	04730	POP	DE
4CE1 210053	84748	LD	HL,5300H BC
4CE4 C5	04750	PUSH	BC
4CE5 EDB0	84768	LDIR	BC
4CE7 C1 4CE8 1B	04770 04780	DEC	DE
4CE9 D5	04790	PUSH	DE
4CEA El	04800	POP	HL
4CEB E5	04810	PUSH	HL
4CEC DD212040	04820	LD	IX,4020H E,(IX+0)
4CF0 DD5E00 4CF3 DD5601	04830 04840	LD LD	D. (TX+1)
4CF6 210053	04850	LD	HL,5300H
4CF9 ØB	04860	DEC	BC
4CFA EDBØ	04870	LDIR	
4CFC DD7300 4CFF DD7201	04880 04890	LD LD	(IX+0),E (IX+1),D
4D02 E1	04900	POP	HL HL
4D03 D1	04910	POP	DE
4D04 C1	04920	POP	BC
4D05 C9	04930	RET	BC
4D06 C5 4D07 D5	84948 MES4 84958	PUSH PUSH	DE.
4D08 0600	04960	LD	B, Ø
4D0A 3A0550	84978	LD	A, (5005H)
4D0D 4F	04980	LD	C,A
4DØE E5 4DØF D1	04990 05000	PUSH	DE
4D10 210054	05010	LD	HL,5400H
4D13 C5	05020	PUSH	BC
4D14 EDB0	05030	LDIR	
4D16 C1	05040	POP	BC DE
4D17 1B 4D18 D5	05050 05060	DEC	DE
4D19 E1	05070	POP	HL
4DIA E5	05080	PUSH	HL
4D1B DD212848	05090	LD	IX,4020H E, (IX+0) D, (IX+1)
4D1F DD5E88 4D22 DD5681	05100 05110	LD	D. (1X+1)
4D25 210054	05100 05110 05120	LD	HL,5400H
4D28 ØB	05130	DEC	BC
4D29 EDB0	05140	LDIR	(TH. 0) -
4D2B DD7300 4D2E DD7201	95150 95160	LD LD	(IX+0),E (IX+1),D
4D2E DD7201 4D31 E1	05160 05170	POP	HL
4D32 D1	05180	POP	DE
4D33 C1	05190	POP	BC
4D34 C9 4A00	05200 05210	RET	4A00H
00000 TOTAL 1		ENU	70000



DEALERS! Flesher Corporation is seeking qualified dealers for the US and international markets. For complete dealer information, call or write TODAY!

- 300 baud communications rate
- autostart motor control with AC outlet
- remote operation
- crystal AFSK with downshift CW ID (optional)
- high quality commercial construction
- modular design with steel case for RF shlelding
- Indicator type push-button switches
- separate send and receive "reverse shift" controls
- bar graph tuning and LED function indicators
- mark-hold and selective fading compensation.
- 3 shifts (170Hz standard other shifts extra)
- oscilloscope tuning outputs
- easy to tune multipole active filters
- TTL and RS 232-C compatible I/0's
- optional 20 and 60ma optically isolated loop supply
- simple kit construction no Instruments needed for alignment with AFSK installed

913-234-O198 · Telex 437125

For more information about the TU-300, contact:



-23

New fast charge For Your Battery Packs

RECHARGE YOUR HAND HELD ONE UNIT DOES IT ALL RADIO BATTERY PACKS TO FULL CAPACITY IN AS LITTLE AS 45 min. EXAMPLE-Fully Charge ICOM BP3 in 30-45 Minutes.

SEPERATE FUSES PROVIDED INTERNALLY FOR A.C. AND D.C. OPERATION. —BUILT IN
REVERSE POLARITY PROTECTION.

Charge, ICOM, YAESU, KENWOOD, TEMPO, SANTEC and Others Automatically in Your Home, Car, Boat, R.V. or Airplane with Built-in Heavy Duty Power Supply or 12 to 24 V External D.C. Supply Such as Cigar Lighter in Your Car.

All Solid State

All Solid State Precision Components Used Throughout. In A Unique Circult Allows Fast Changing, Without Any Perceptible Healing Of Cells, Charger Measures Remaining Charge In Cells Constantly And Jurns Olf Automatically When Battery Is fully Charged Battery Can Be Left Connected Indefinitely.





INCLUDES: Removable 6 Ft. Cord for A.C. Operation and 2 Mating Connectors for D.C. Input and Battery Leads

LEATURES: High Quality, Custom Designed Heavy Gauge Aluminum Cabinet.

FULL 1 YR. WARRANTY ON PARTS AND WORKMANSHIP

ACCESSORY CONNECTOR TO FIT ICOM BATTERY PACKS, BP-2, BP3, BP4, BP5, \$3 PRE-PAID ORDERS INCLUDE \$3 SHIPPING & HANDLING

CALIF. RESIDENTS INCLUDE 6% TAX

DESIGN INC

PHONE ORDERS-CALL [209] 586-7059 or [209] 928-3608

MAIL PRE-PAID ORDERS TO:

P.O. BOX 4463 SONORA, CALIF. 95370

149

DEALER INQUIRIES INVITED

prints it on the CRT; at the end, the B register contains the number of characters in the message. This is saved to use when the message is called. The value is used by the LDIR routines which transfer the message to the sending buffer and to the CRT display.

I was tempted to go back and make the program more compact. However, that would make it more difficult to understand and to modify. To add more messages, you can use the ones in the program as a guide and add to the end of the program.

Interface

A schematic of a very simple circuit is presented which can be used to interface the computer with your transmitter. The tip of the cassette auxiliary plug changes voltage from 0.4 to 0.8 whenever OUT(0FFH), A with A=1 appears. This makes it possible to use a low-voltage comparator to drive the transmitter. I measured the current in this circuit at less than 10 mA for a +5-volt supply. Any supply voltage from 4 to 36 volts can be used. Be sure to pick the two resistors in the reference voltage divider so that the reference is just slightly larger than 0.4 volts. When V in is larger than this reference, the output of the comparator goes high and turns on the transistor and this will ground its output. That will key a solid-state transmitter or a relay if you need it.

Conclusion

This program has made sending CW a real pleasure for me and I know the guy on the other end appreciates the perfectly-sent code. The computer is put into service by just plugging in the cassette auxiliary plug-the one in the middle. Correspondence always a pleasure. 73.

TERMINALL is a hardware and software system that converts your uter into a state of the art communications terminal, res simple connections to your computer and radio plus sophisticated and reliable software

Simplicity

TERMINALL was designed from the outsel to be easy to connect to your radio and easy to use. Plug into your receiver headphone jack and copy Morse Code or radioteletype (RTTY). Plug into your CW key jack and send Morse Code. Attach a microphone connector and send Baudot or ASCII RTTY using audio tones (AFSK). That's all there is to hooking it up.

That's all there's to hooking it up.

The software is loaded find your computer from disk or cassette.

Enter your callsign and the time and you will start receiving immediately. No settings or adjustments are necessary to receive Morse Code, it's fully automatic and it works! You may type your message while receiving or transmitting.

You will be on the air, receiving and transmitting in any mode, in minutes. As we said, TERMINALL is simple.

More for your money.

- TERMINALL has the RTTY terminal unit demod and AFSK -built in This results in a lower total cost
 Fantastic Morse reception. Six stage active filter demodulator copies the weak ones. Auto adaptive Morse algorithm copies the sloppy ones. Received code speed displayed on status

- Outstanding documentation. Professionally written, 90 page nual contains step by-step instructions
- Built in, apparate, multi-stage, active filter RTTY and €\(\text{CW}\) demodulators. No phase lock loops RTTY demodulator has 170 and either 425 or 850 Hz shift-keyboard selectable and uses either the panel meter or scope outputs for easy tuning Copy the weak ones. Copy the noisy ones. Copy the fading ones.
- Built in crystal controlled AFSK, Rock stable for even most demanding VHF or HF applications. A must on many \(\) RTTY repeaters
- Built in 110 or 220 volt AC power supply
- Built in parallel printer driver software. Simply attach a parallel ASCII printer (e.g. the EPSON MX 80) to your printer port to obtain hardcopy in all modes.
- Multi level displays allows examining and editing of historical
- Word wrapping, word mode editing, diddle, ignore carriage returns, user programmable end of line sequence, adjustable carriage width, multiple user defined WRU, transmit delay ffixed, none or auto adaptive), break mode and more!
- The all-in-one TERMINALL design makes it great for use on HF or VHF, Ham, Commercial, SWL or MARSI SWL's: TERMINALL may be jumpered for either 425 or 850 Hz reception to copy news and weather services.



System Requirements

TERMINALL T1 Communications terminal for the TRS-80 Model I Requires a Model 1 TRS-80, 16k RAM and Level II BASIC. Includes software on cassette and disk, assembled and tested hardware and an extensive instruction manual. 1493.

an extensive instruction manual \$499.

**TERMINALL T3 Communications terminal for the TRS-80 Model III. Pleguires a Model III TRS-80. 16K RAM and Model III BASIC Includes software on cassette and disk, assembled and tested hardware and an extensive instruction manual \$459.

**TERMINALL T2 Communications terminal for the APPLE II Requires an APPLE II or APPLE II PLIE in VIA 8K RAM and disk. Software is provided on disk in DOS 3.2 format. Use MUFFIN utility to convert to DOS 3.3 format includes software on disk, assembled and tested hardware and an extensive instruction manual \$499.



15 Day Money Back Trial Period on Factory Direct Orders

MACROTRONICS, inc.

1125 N. Golden State Blvd Turlock, California 9538O

DEPT. 73

TO ORDER (209) 634-8888 or 667-2888

We are experiencing telephone difficulties. - Please keep trying

*TRS-80 is a Registered Trademark of Tandy Corp. Apple is a Registered Trademark of Apple Computer Inc. 1 yr. Parts & Labor - Limited Warranty

The communications terminal that does it all!



DISCOUNT PRICE ITY parts at

EREO 8 TRACK HOME UNIT



BRAND NEW UNITS. ASSEMBLY INCLUDES; TAPE HEAD, MOTOR BELT, LIGHTS, SWITCHES, SOLENOID AND OTHER USEFUL PARTS. AN EXCEPTIONAL BUY!

\$7.25 PER ASSEMBLY

BLACK PLASTIC



JOYSTICK

VARACTOR

DIODES BB-103 3 FOR \$1.00 100 FOR \$30.00 MV2205 3 FOR \$1.00 100 FOR \$30.00

MITSUMI MODEL UES-ASSE VARACTOR UHF

TUNER
FREQ RANGE
470 - 889 M-12
ANTENNA INPUT
300 Obde

\$25.00 each 10 for \$220.00 MINI SIZE

BUZZERS 1/2 to 3 volts 75¢ 08 WITH WIRE LEADS 1% to 3 volts 750 08 WITH PIN TERMINALS

> 3 to 7 volts WITH PIN TERMINALS 75¢ each

CASE



BLACK PLASTIC ENCLOSURE ADJUSTABLE HEIGHT FROM 1.63" TO 2.93"; WIDTH 6.85"; DEPTH 8". BUILT-IN STAND OFFS FOR P.C. BOARDS..FRONT AND BACK PANELS NOT INCLUDED.. \$5.25 PER CASE

PHOTO FLASH CAPACITORS 170 MFD 330 VOLT



2 FOR \$1.50 10 FOR \$7.00 600 MFD 360 VOLT 3 3/4" HIGH X 1" DIA. \$1.00 EA. 10 FOR \$9.00

WILL B 750 MFD 330 VOLT

2" HIGH X 1 3/4" \$1.25 EACH 10 FOR \$11.00 L-PAD

STANDARD 8 OHM 50 DB L-PAD ... \$1.50 EACH MINI BSR

AUTOMATIC RECORD CHANGER

B.S.R. MODEL C136R/C/3 PLAYS 33/45/78 RECORDS MINI SIZE: 8 1/4" X 12"

INCLUDES DUST COVER AND PLASTIC CASE (NOT PICTURED) WITH FRONT CUT OUT TO FIT STEREO UNIT (NOT INCLUDED)

\$17,50 each COMPUTER GRADE CAPACITOR

1700 mfd. 150 VDC \$2.00 2 1/2" DIA X 4 3/4" HIGH 3,600 mfd.

40VDC 3/8" DIA. X \$1.00 6,400 mfd. 60 VDC VDC \$2.50

12,000 mfd. 40 VDC \$3.00 18,000 mfd. 75 VDC \$4.00 01A 22,000 mfd. 15 VDC

22,000 mfd.40 VDC 2" DIA. X 6" HIGH \$3.00 25,000 mfd. 75 VDC \$4.50 45.000 mfd. 25 VDC

72,000 mfd. 15 VDC 2" DIA. X 4" CLAMPS TO FIT CAPACITORS 50g ea



LINE CORD



TRANSFORMERS

120 volt primaries



5.6 VOLTS at 750 MA \$3.00 6 VOLTS at 150 mA 12 V.C.T. at 500 mA 16.5 V. at 3 AMPS 18 VOLTS at 350 MA \$2.00 18 VOLTS at 1 AMP \$4,50 18 V.C.T. at 2 AMP \$5.50 25.2 VCT at 2.8 AMP \$5.50 35 V.C.J. at 1 AMP \$3.50 42 V.C.T. at 1.2 AMP \$4.50 65 V.C.T. at 2 AMP \$5.50

L.E. D.'s

DIFFUSED RED 10 FOR \$1.50 GREEN 10 FOR \$2.00 YELLOW 10 FOR \$2.00

FLASHER LED JUMBO SIZE 2 FOR \$1.70

BI POLAR LED SUB MINI LED

.079" X .098" 20 mA at 1.75 v 10 FOR \$1.00 200 FOR \$18.00 QUANTITY PRICES AVAILABLE

BLACK LIGHT (ULTRAVIOLET)

.E. # F6T5BL \$2.50 each

FREE! SEND CATALOG FREE! 40 PAGE FOR OUR NEW

CONNECTORS WEATHERPROOF



POLARIZED SET, 18 GA. WIRE..\$1.00 / SET



WEATHER-PROOF SOCKET AND CONNECTOR SET ..



EDGE CONNECTOR ALL ARE . 156" SPACING

15/30 GOLD OLDER EYELET \$2.00 EACH 18/36 GOLD

SOLDER EYELET \$2.00 EACH 22/44 GOLD

SOLDERTAIL (P.C. STYLE) \$2.50 EA 10 FOR \$22.50 22/44 TIN

SOLDERTAIL (P.C. STYLE) \$1.35 EA 10 FOR \$12.50 42/84 GOLD SOLDER EYELET \$4.00 EACH

CANNON XLRA-3-13 CONNECTOR
PRONG
4ASS1S MOUNT
CONNECTOR
\$2.00 EACH

\$2.00 EACH 10 for \$19.00 7 clips for \$1.00 100 clips for \$12.00 500 clips for \$50.00

4PDT RELAY

\$1.70 EACH

VDC RELAY

D.P.D.T. 3 AMP CONTACTS

1500

MINIATURE

FUJUITSU # FBR321D006 \$1.75 EA 10 / 16.00

SONALERT

MALLORY MODEL NSNP-428 SNAP-IN STYLE OPERATES FROM 4 - 28 VDC \$5.00 EACH

0-10 MINUTE TIMER

ADJ. TIMING MOTOR FROM 10 MIN. RATED 10 AMPS. ON I" CENTERS.

RATED 10 AMPS.
125 VAC MOUNTS \$4.75 EACH

75 ohm CQ-AX R. C. A. PLUGS

ENDS. . USED FOR VIDEO GAMES, ETC \$1.25 EA MICROWAVE **TRANSISTORS**

N.P.N. SILICON SPECIAL PRICE \$2.50 EACH

MANUFACTURERS - WE WILL PURCHASE YOUR EXCESS INVENTORY (213) 380-8000

KEY SWITCH

S.P.S.T. 4 AMPS @ 125 VAC KEY REMOVES BOTH POSITIONS \$3.50 EA

4 POSITION 4 AMPS USED FOR @ 125 VAC CASH REGISTERS

COMES WITH THREE KEYS #1 OPERATES 2 POSITIONS #2 OPERATES 3 POSITIONS #3 OPERATES 4 POSITIONS KEY REMOVES ONE POSITION \$4.50 EACH

Svolt 9amp/hr RECHARGEABLE



ELPOWER # EP690 SOLID GEL CELL 5 1/2" X 4 1/4" X 2 3/4".... \$15.00 EACH

MICROPHONE

OMMUNICATION TYLE MIKE W/ PUSH TO TALK



16.5 VAC 1 AMP **CLASS 2 XFMR**





8 STATION antioretti. INTERLOCKING ASSEMBLY

MULTI-SWITCH

4-D.P.D.T./4-4.P.D.T. 6 1/2" MOUNTING CENTERS \$3.00 PER ASSEMBLY

5 STATION

INTERLOCKING ASSEMBLY 3-4. P. D. T. /2-D. P. D. T 4 1/8" MOUNTING CENTERS

\$2.50 PER ASSEMBLY 雅 3 STATION

NON-INTERLOCKING 2-D.P.D.T./1-4.P.D.T. PUSH ON/PUSH OFF STYLE 2 1/2" MOUNTING CENTERS \$1.50 PER ASSEMBLY

LIGHTED PUSH BUTTON

RED LIGHTED 120 VAC FACE. MOUNTS IN 7/8" SQUARE HOLE. \$1.50 EA 10/ \$13.50

SLIDE POTS

TK linear -2 7/8" TRAVEL 754 EA

50K audio taper 500K linear taper 2 7/8"LG.-1 3/4" TRAVEL 75¢ EACH 10/ \$7.00

ALL ELECTRONICS CORP.

905 S. Vermont Ave. P.O. BOX 20406 Los Angeles, Calif. 90006 (213) 380-8000

Mon. · Fri. Saturday 9 AM · 5 PM 10 AM · 3 PM

Ouantities Limited
Min Order \$10 00
Add \$ 2.50
Shipping USA
Calif Res Add 6%
Prompt Shipping

TERMS

NO C.O.D. **=** -In Repeaters

de Want A Super L

000 MIL SPECTRUM **#1 IN AMATEUR** REPEATERS!

Spectrum now makes 2 lines of Repeaters—the world famous 'Super Deluxe' SCR1000/4000, and our new Low Cost line of SCR77 Repeaters.

The New SCR77 15 Wt. Repeaters maintain the quality of design, components and construction which have made Spectrum gear famous throughout the world for years. However, all of the "bells & whistles" which you may not need or want have been eliminated—at a large cost savings to you! The SCR77 is a real "workhorse" besic machine designed for those who want excel ent, super-reliable performance year after year-bu* no frills! ('PL', 12 Pole IF Filter, Front End Preselector, and a 30 Wt. Transmitter are the only 'built-in' options available; but Autopatch, Remote Control, and other equipment can be connected via the rear panel jack.)

Of course, if you do want a full featured/Super Deluxe Repeater, with higher power (30-75 Wts.), and a full list of 'built-in' options, then you want our SCR1000 or 4000—'The Ultimate in Repeaters'. Available with: Full Autopatch/Reverse Patch/Land-Line Control; Touch Tone Control of various repeater functions; 'PL'; "Emergency Pwr. D"; various Tone & Timer Units, etc.

Shown in Optional Cabinet

Call or write today for data sheets & prices! Sold Factory Direct or through Export Sales Reps only. Get your order in A.S.A.P.!

Commercial Business Radio Dealer/Rep Inquiries Invited



Export Orders - Contact our International Dept.

11055 W. GERMANTOWN PK., DEPT 57

■10M FM Repeaters, Remote Bases.■

Join the fun with the growing activity on 10M FM! Extended 'superior' groundwave contacts; local Repeaters: Remote/Local Bases and Mobile for Nationwide or Foreign DX. All with the ease of 2M FM! Or, tie a 10M Remote Base into your existing VHF/UHF Repeater!

Our Repeaters and Remote Bases are basically made up of 2-SCR-



■RX & TX Boards Now Available!

1000 Mainframes, complete with a VHF/UHF Link "built-in." The 10M FM Receiver is "Super Hot" and "Super Sharp." The transmitter is a 35 Wt. unit with beautiful audio quality.

A Complete Data Package is now available on both complete systems and boards – all commercial quality. Call or write for more information today.

SPEC COMM REPEATER BOARDS & SUB-ASSEMBLIES

These are Professional "Commercial Grade" Units—Designed for Extreme Environments (- 30 to +60° C). All equipment assembled & tested. For 2M, 220 MHz & 450 MHz!

SCR200 & SCR 450 BOARD

•8 Pole Front End Fitr. + wide dynamic

● Sel. -6dB @ ± 6.5 KHz. -130dB @ ± 30KHz. (8

S Meter' Discriminator & Deviation Mtr. Out-

● Exc. audio quality! Fast squelch! w/0.0005%

SCR200 Receiver Assembly

Completely asmbid & tested, w/F.T. caps.

As used in the SCR1000. Ready to drop into your system! High Recommended!

SCR450 UHF Receiver Bd. or Assy.

SCAP Autopatch Board

Audio AGC; Built-in timers; etc. Beautiful Audio!

RPCM Board

O Used w/SCAP board to provide "Reverse Patch"

ID250 CW ID & Audio Mixer Board

Secure 3 Digit Access: 1 Aux On-Off function.

• Provides all basic autopatch functions

• Write/call for details and a data sheet

and Land-Line Control of Repeater

@ 4 Input AF Mixer & Local Mic amp.

COR input & amtr. hold circuits

Up to 4 different ID channels!

Includes land line "answering" circuitry

Adjustable ID tone, speed, level, timing cycle.

CMOS logic; PROM memory—250 bits/channel

Many other features. Factory Programmed

O/1 inhibit bd. also available

Similar to SCR200, except 420-470MHz

Crystal. ("Super Sharp" IF Fitr. also avail.)

range-reduces overload, spurious Resp. &

Totally New Advanced Design!

Sens. 0.3 uV/12dB SINAD typ.

Pole Crystal + 4 Pole Ceramic Fitrs.

SCR200 mounted in shielded housing

IMs!

puts!

SO239 conn.



10M ALSO AVAILABLE



FL-6 Rcvr. Front-End Preselector

- 6 Hi Q Resonators with Lo-Noise Transistor Amp (2M or 220 MHz)
- Provides tremendous rejection of "out-of-band" signals w/out the usual loss! Can often be used instead of large expensive cavity filters
- Extremely helpful at sites with many nearby VHF transmit. ers to "filter-out" these 'out-of-band' signals

CTC100 Rptr. COR Timer/Control Bd.

- Complete solid state control for rptr. COR, "Hang" Timer, "Time-Out" Timer, TX Shutdown/Reset, etc.
- Includes Inputs & Outputs for panel controls & lamps

Repeater Tone & Control Bds. - For SCR1000/4000 & CTC100/1D250 only

TRA-1 "Courtesy Tone Beeper" Board

- Puts out a tone beep apx. 1 sec. after RX sig. drops-thus allowing time for breakers
- Resets T.O. Timer after "beep"

TMR-1 "Kerchunker Killer" or "Time Out Warning Tone" Bd.

For One of above 2 functions.

- "Kerchunker Killer" provides adj. delay (0-10 sec.) for initial rptr. access. Auto-Reset at end of
- T.O. Warning Tone provides alerting "warble tone" apx. 10 sec. before "time out."

PSM-1 Repeater Power Supply Mod Kit

- For SCR-1000 or SCR-4000
- Replaces Darlington Pass Tr. for improved reliability
- Includes new overvoltage "Crowbar" shutdown circuit.
- Complete kit, w/assembled PC board, \$19.50
 + \$3.50 shlpping/handling.

PRM200 Power Supply Filter Cap/Regulator/Metering Board

- As used in the SCR1000 as main part of 13.8VDC/8A Pwr. Sply.
- Includes 14,000

 µF Filter Cap, Reg. IC and Driver Trans., V/I Meter shunts and cal pots.
- · Requires Xfmr., Br. Rect., Pass Tr./Heat Sink, (Optional Meter), for complete supply.

AVAILABLE See Aug. 73 Ad.

SCT410 XMTR. ASSY. SCT110 VHF Xmtr/Exciter Board

10M ALSO

- 7 or 10 Wts. Output. 100% Duty Cycle!
- Infinite VSWR proof.
- True FM for exc. audio quality
- · Designed specifically for continuous rptr service. Very low in "white noise.
- Spurious -70 dB. Harmonics -60 dB.
- With 0005% xtal.
- BA-10 30 Wt. Amp board & Heat Sink, 3 sec. L.P. Filter & rel. pwr. sensor. BA75 75 Wt. unit also avallable

SCT110 Transmitter Assembly

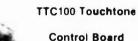
- SCT110 mounted in shielded housing
- Same as used on SCR1000.
- Completely assmbld. w/F.T. caps, SO239 conn.
- 7, 10, 30, or 75 Wt. unit.

SCT410 UHF Transmitter Bd. or Assy.

- Avail, w/ or w/o OS-18 Super High Stability Crystal Osc./Oven.
- BA-40 40W, UHF AMP. BD. & HEAT SINK.

PCB-1 Xmtr. Power Control Board

- For SCT110 or SCT410 Exciters
- Varies B+ to control Pwr. Out
- · Switchable Hi, Low, or Med. Pwr. out, locally or remotely. Adj. levels



Interface to any Radio or AF system!

- · 3 digit ON, 3 digit OFF control of a single repeater function, or (optional) 2 functions (2 digits ON/OFF
- · Can be used to pull in a relay, trigger logic, etc.
- · Typically used for Rptr., ON/OFF, HI/LO Pwr PL ON/OFF, Patch Inhibit/Reset, etc.
- · Stable anti-falsing design 5s limit on access

· For add'l function(s), add a "Partial TTC" board Call. or

- 68 Send for Data Sheets!

UNICATION Inquire about 'surplus' 220 TX Boards. 1/2 Price!

Norristown, PA 19401 • (215) 631-1710

CW — The Air Force Way

Staff Sgt. Ed Metzler Keesler Technical Training Center Keesler AFB MS 39534

Thousands of hams use Morse code every day to make contact with friends and acquaintances around the world, but Morse systems operators in the Air Force use the international code for a more serious reason.

"The people we train here will go to various installations around the world, mainly to assist in communications-gathering operations," said Major Emmitt D. Lane, chief of the Systems Operations Branch at Keesler Technical Training Center, Keesler Air Force Base, Mississippi. "Our operators monitor and transcribe radio communications at many locations, providing the Air Force with a secure communications security program."

It's a critical job in today's complex, everchanging world and it's the iob of the Systems Operations Branch to see that the Air Force operators are highly qualified for their responsibilities. The branch is under the command of the 3300th Technical Training Wing, the Air Force's electronics training center. At Keesler, airmen selected for Morse systems operator duty undergo an intensive 21-week course of instruction that is divided into three blocks of instruction. Students must be able to transcribe 20 groups of code per minute to graduate from the course, although the average graduate does about 25 five-character groups a minute.

imately six hours a day, five days a week in the classroom. In block I, the students are introduced to international Morse code and typing.

"We teach by the reflex method," said Cicero Rhodes, an instructor supervisor who spent more than 20 years in the field before retiring from active duty. "When the students hear the dahs and dits on their headphones, they automatically type the letter or number. After a lot of drill and repetition, it becomes second nature to them."

"Students learn the 31 characters during their first week of school," said Technical Sgt. Robert C. Templin, block I instructor.



Block I students are drilled on the basic characters of international Morse code.



A block I instructor uses the Vibroflex key to drill students before hooking into the distribution center.

D ICOM

FOR THE PROFESSIONAL AMATEUR



7201 N.W. 12 ST. MIAMI, FLA. 33126 (305) 592-9685 (305) 763-8170 WATTS 800-327-3364



SSB-CW MODE PORTABLE RADIOS


IC-502-A 6 METER LIST 239.00 N&G PRICE 185.00 IC-202-S 2 METER LIST 279.00 N&G PRICE 215.00



IC 730 H.F LIST \$829.00



IC-720A H.F LIST \$1349.00



IC-25-A LIST \$349.00



IC-451A U.H.F. LIST \$899.00



IC-2AT IC-3AT IC-4AT Accessories Stocked

2 METER, 220 MHz & 70 CM ANTENNA

2.7 dB	3.4 db	5.5 dB		
Gain	Gain	Gain		
Saves Antenna	cost-3 bands, 1 anter	nna		D
Mobile or Base	-Simulcast TX & R	X		P
3 mounts with	coax RG/58U or E-C	CX50-2V		/
Antenna DP-El	770 with:			E
DP-MB N	lag. Mt.	\$49.85		7
DP-GL G	iutter MT.	\$48.85		7
EC-5 Coa	ax & Connectors	\$46.85	A	o

HF-UHF-VHF Duplexer

Frequency input/output 1.8-270 MHz low 200-600 MHz high dB loss .3 dB Bank rejection 50 dB Saves coax cost-mobile or base ATV Audio-Video dual TX & RX Eliminates coax switches-single feed line

IDEAL COMBINATION ANTENNA & DUPLEXER





1275 N. GROVE ST. ANAHEIM, CALIF. 92806

NOTE: Price, specifications subject to change without notice and obligation. (714) 630-4541 J 318

WORK THE U.H.F. BANDS

Add a transverter or converter to your existing 10m, 6m or 2m equipments. Choose from the largest selection of modules available for DX, OSCAR, EME, ATV

TRANSVERTERS



MMT 50-144 \$234.95 MMT 144-28 \$219.95 MMT 432-28 (S) \$319.95 MMT 439-ATV \$379.95 MMT 1296-144 \$399.95 OTHER MODELS AVAILABLE

CONVERTERS

Choose from many models to suit your needs. Examples: MMC 432-28, MMC 426/439-ATV MMK 1296-144, MMC 1280-ATV Write for details and available options.

FILTERS



Prevent OSCAR 8 Mode J desense Use MMF200-7 \$42.95 Stop receiver IMD birdies Ur.: PSF432 \$59.95

ANTENNAS

420-450 MHz J-beams 48 el. 15.7 dBd \$75.75 88 el. 18.5 dBd \$105.50

1250-1300 MHz loop yagi 1296-LY \$49.75

Send 36¢ stamps for full details of all our VHF/UHF items. Pre-selector filters

Low-pass filters Varactor triplers Pre-amplifiers

Transverters Converters Antennas

Crystal Filters Post Office Box 10848



Spectrum International, Inc. Concord, Mass. 01742 USA



A student in block III scans radio frequencies for message traffic.

"We combine learning the character sounds and typing. On day one, they learn the first finger characters as they appear on a standard typewriter, day two we teach second finger, and so on. By the end of the block, students are expected to copy 12 groups per minute."


Templin added that students who show effort, but have some difficulty learning the code, are set back in the course to bring their proficiency up. About 30 percent of the students, for one reason or another, do not graduate.

After learning the characters, the ditty-boppers, as they call themselves, work on their copy speed. As with learning the characters, this is done gradually.

"We start the classes at four groups per minute, then work up to 12," said Templin. "It's a matter of repetition and memorization." Codes are transmitted to the various classrooms by a closed-circuit system from a single distribution center. The center can send code in separate speeds to individual students or send uniform code to an entire class. The code tapes are made by the school staff, and unlike other branches of the military, are done by hand rather than computer. According to Rhodes, this personalized system allows for

more individual attention.

In the basic block, students spend three to four hours a day copying messages from the distribution center. Some time is also spent in character drills. Using the Vibrotlex semi-automatic key, an instruc-



A Vibroflex semi-automatic key used by instructors to drill students on individual characters.

tor can drill the 20 or so students in his class on particular problem characters or patterns before hooking up to the center.

In blocks II and III, students continue to increase their copying speed while learning other facets of the career field. In the intermediate block, students are taught radio wave and antenna theory and how to operate receivers. At the end of this block, students are able to copy 16 groups of code per minute. The last block deals with complex receiving using more than one receiver and locating copy on different frequencies. By the end of block III, students are expected to copy 20 groups per minute.


"It's a very demanding course," said Sergeant Templin. "The material is very abstract. If someone is having trouble with a particular character, you can't just say, 'OK, turn to page 14 in the text and read all about the letter C.' It requires a person who isn't nervous or high strung, who won't get upset about every mistake he or she makes."

"Like anything else, it takes a lot of practice and patience," Rhodes emphasized. "How many tennis balls do you think you'd hit perfecting your backhand? Our methods aren't hit and miss, by any means, but I would say that repetition is the keystone to learning Morse code."

"I'm confident our methods work and that we are turning out very capable people into the field," said Major Lane. "We have to; our graduates fill some of the most critical positions in the Air Force."



An instructor prepares a tape that will be used to broadcast from the distribution center.



Future Technology Today





CW is both communication and art.
Sharpen your "fist" with Dalwa precision!

DK210—L.E.D. Speedmeter: Reads speed to 50 WPM ● lambic operation with squeeze key ● Automatic, semi automatic, or tune modes ● Dot-dash memory ● Solid-state keying ● Weight Control: Adjusts dot-dash space ratio ● Dimensions: 150W x 62H x 150D m/m ● Rugged, all metal cabinet

DK200—Same as DK210 without L.E.D. speed-meter

CNA2002 Automatic Antenna Tuner



State-of-the-art automatic antenna matching in under 45 seconds.

CNA2002—Frequency range: Amateur bands 3.5 - 30MHz. including new WARC bands ● Power Rating: SSB-2.5 kW PEP, CW-1 kW (50% duty), AM-500 watts, SSTV, RTTY-500 watts (10 minutes) ● Dummy Load: 50 watts continuous (100 watts/1 minute) installed ● Two antenna outputs for unbalanced lines ● Dimensions: 225W × 90H x 275D m/m

90H x 245D m/m

858 E. Congress Park Dr., Centerville, Ohio 45449, Phone: 1-513-434-0031
COMMUNICATIONS Exclusive U.S. Agents for these DAIWA products. Dealer inquiry invited.

WRITE OR CALL FOR MORE INFORMATION AND THE
LOCATION OF YOUR NEAREST AUTHORIZED DEALER

AF606K/AF406K All Mode Active Filters



Luxurious selectivity at an affordable price!

AF606K—Innovative PLL Tone Decoder circuitry locks onto the CW signal and reproduces it with incredible clarity ◆ Variable Notch Frequency: 300-3000Hz ◆ CW Pass Band: 140Hz., 110Hz., & 80Hz ◆ Lowpass and Highpass filtering for excellent SSB reception ◆ Built-in speaker ◆ Dimensions: 150W x 62H x 150D m/m

AK406K—Same as AF606K without PLL Tone Decoder ● CW Pass Band: 170Hz., 140Hz., 110Hz., 80Hz

CNW518/CNW418 Manual Antenna Tuners



Maximize station performance with high quality Daiwa tuners.

CNW518—Frequency range: Amateur bands 3.5 - 30 MHz. Including new WARC bands ● Power Rating: SSB-2.5 kW PEP, CW-1 kW (50% duty) ● Two antenna outputs for unbalanced lines ● Dimensions: 225W x 90H x 275D m/m

CNW418 (not shown)—Same specifications as CNW518 except: Power Rating; SSB-500 watts PEP, CW-200 watts ● Dimensions; 225W x 90H x 245D m/m

LA2030 2 Meter Power Amplifier



Be Heard! Give your hand-held the boost it needs!

LA2030—Selectable power output: Low (15 watts) or High (30 watts) (all models) ● Power Input: 150mW - 300 mW (LA2030A), 300mW - 600mW (LA2030B), 1.5 - 2.5 watts (LA2030C), Choose the model that's right for you ● Fast acting protection circuitry ● RF level indicator ● BNC input, SQ-239 output ● Compact size: 90W x 42H x 121D m/m

CN520/CN540/CN550 Cross Needle Meters



Daiwa cross-needle convenience in a compact case! Get SWR and Power readings in a single glance.

CN520:—Frequency: 1.8 - 60 MHz ● Power rating; 2 kW max. ● Sensitivity: 40 watts minimum ● Accuracy: ±10% at full scale ● Dimensions: 72W x 72H x 95D m/m

CN540—Frequency: 50 - 150 MHz. • Power rating: 200 watts max. • Sensitivity: 4 watts minimum
• Accuracy: Same as CN520 • Dimensions:
Same as CN520

CN550—Frequency: 144 - 250 MHz ● Power ratings: 200 watts max. ● Sensitivity: 4 watts minimum ● Accuracy: Same as CN520 ● Dimensions: Same as CN520



SOCIAL EVENTS

MILWAUKEE WI JUL 8-11

The YL International Single Sidebander's (YLISSB) 1982 Convention will be held on July 8-11, 1982, in Milwaukee WI. Activities will include the DX Roundup, the Systems Awards Banquet on Saturday night, and a major door prize of an Icom IC-2AT. Jean Chittenden WA2BGE will tell about her recent China trip. Pre-convention activities will begin July 5, 1982, with golfing, fishing, and side trips planned. Detailed information may be obtained by sending an SASE (business size) to Sus Musachi KB9OC, PO Box 18123, Milwaukee WI 53218.

STATE COLLEGE PA JUL 10

The Nittany Amateur Radio Club Ham Festival will be held on July 10, 1982, from 8:00 am to 4:00 pm, at the HRB-Singer picnic grounds, Science Park Road (between US 322 West and Rte. 26 East), State College PA. Talk-in on 146.16/.76, 146.25/.85, and 146.52. Features will include a flea market, technical sessions, numerous prizes and contests, and refreshments. Tickets are \$3.00; tallgating and tables are \$5.00. For more information, contact Richard L. Sine KB3WN 1600 E. Branch Road, State College PA 16801.

OAK CREEK WI JULY 10

The South Milwaukee Amateur Radio Club will hold its annual swapfest on Saturday, July 10, 1982, from 7:00 am to 5:00 pm at the American Legion Post 434, 9327 South Shepard Avenue, Oak Creek WI. Admission is \$2.00 and includes a happy hour with free beverages. Prizes include a \$100 first prize and a \$50 second prize plus a variety of other prizes to be awarded during the day. Parking, a picnic area, hot and cold sandwiches, liquid refreshments, and overnight camping will be available. Talk-in on 146.94. More details, including a map, may be obtained from the South Milwaukee Amateur Radio Club, PO Box 102, South Milwaukee WI 53172.

MILTON ONT CAN JUL 10

The Burlington Amateur Radlo Club will hold the 8th annual Ontarlo Hamfest on Saturday, July 10, 1982, at the Milton Fairgrounds, Milton, Ontarlo. Admission is \$3.00 per person or \$2.00 for pre-registration. There will be a flea market, displays, an auction, contests, and prizes. Camping will be available and grounds will open Friday night for early campers. For pre-registration, contact Mike Cobb VE3MWR, PO Box 836, Burlington L7R 3Y7, Canada.

BOISSEVAIN MAN CAN JUL 10-11

The 19th annual International Hamfest will be held on July 10-11, 1982, on the Canadian side of the International Peace Gardens between Dunselth ND and Boissevain MAN in the Canadian Pavliton. Activities will include transmitter hunts, mobile judging, CW and QLF contests, seminars for OMs and YLs, flea markets, a ham auction, a Saturday night dance, a Sunday morning breakfast, and lots of great prizes. For more information, contact Bernie Arcand WD@MD, PO Box 53, Epping

ND 58843, or William M. Shryock, Jr. WD@GRC, 322 East 4th Street, Williston ND 58801.

PAPID CITY SD JUL 10-11

The Black Hills ARC will hold the annual South Dakota Hamfest on July 10-11, 1982, at the Surbeck Center, SD School of Mines and Technology, Rapid City SD. Pre-registration is \$7.00; registration at the door is \$8.00. There will be a prize drawing for pre-registrants, forums, contests, a picnic, and prizes. Tables are free for the flea market. Talk-in on .34/.94 (W9BLK). For further information, write Black Hills ARC, cfo Rudy WB0PWA, 4822 Capitol, Rapid City SD 57701.

MAPLE RIDGE BC CAN JUL 10-11

The Maple Ridge ARC will hold Its Hamfest '82 on July 10-11, 1982, at the Maple Ridge Fairgrounds, located 30 miles east of Vancouver, Maple Ridge BC. Registration for hams Is \$5.00, for non-hams over 12 years old, \$2.00. There will be food, prizes, a swap & shop, displays, a bunny hunt, ladies' and children's programs, and a main prize drawling for a Kenwood TR-2500. Camper spaces will be available (some with electrical hookups). Talk-in on 146.20/.80. For more Information and registration, contact Maple Ridge ARC, Box 292, Maple Ridge BC V2X 7G2.

ALEXANDER NY JUL 11

The Genesee Radio Amateurs, Inc., will hold the second annual ARRL-approved Batavia Hamfest on Sunday, July 11, 1982, from 7:00 am to 5:00 pm at the Alexander Firemen's Grounds, Rte. 98 (nine miles south of Batavia), Alexander NY. Registration is \$2.00 in advance, \$3.00 at the gate, and \$1.00 for the flea market. There will be many prizes, a large exhibit area, OM and YL programs, contests, plenty of food, overnight camping, and a boat anchor auction at 3:00 pm. Talk-in on 4.71/5.31 (W2RCX) or .52. For advance tickets, make checks payable to Batavia Hamfest, c/o Gram, Inc., Box 572, Batavia NY 14020.

MCKEESPORT PA

The Two Rivers Amateur Radio Club, Inc., will hold its annual hamfest on July 11, 1982, from 9:00 am to 5:00 pm, at the McKeesport Campus of Penn State University, McKeesport PA. There will be forums, prizes, food, an outdoor flea market, and indoor setups. Talk-in on 146.22/.82. For more information, telephone (412)-464.0550

INDIANAPOLIS IN JULY 11

The Indiana State Amateur Radio Convention, in conjunction with the Indianapolis Hamfest and Computer Show, will be held on Sunday, July 11, 1982, at the Marion County Fairgrounds at the southeastern intersection of I-74 and I-465. Gate tickets are \$4.00 and entitle you to all activities, including the major prize drawing and hourly prizes. There will be inside and outside flea markets, a separate computer show and flea market, a commercial vendors' display area, technical forums, club activities, and ladies' programs.

There will be setups after 12:00 noon on Saturday, July 10th. Security will be provided Saturday night and Sunday, and camper hookup facilities will be available on the grounds. For further information, contact Indianapolis Hamfest, Box 11086, Indianapolis IN 46201.

MANCHESTER NH JUL 17

The New Hampshire FM Association will hold an electronics flea market on Saturday, July 17, 1982, at the Manchester Municipal Airport, Manchester NH, beginning at 9:00 am. General admission is \$1.00 per person; sellers, \$5.00. Sellers should tailgate or bring their own tables. Commercial displays are welcome. Refreshments will be available and door prizes will be awarded. Talk-in on 146.52 FM and 124.9 AM. For further information, contact Dick Desfosiers W1KGZ at (603)-668-8880, or Doug Aiken K1WPM, 30 Meadowglen Drive, Manchester NH 03103, (603)-622-0831.

SHEBOYGAN WI JUL 17

The third annual Sheboygan County Amateur Radlo Club Lakeshore Swapfest and Brat Fry will be held on July 17, 1982, from 8:00 am to 4:00 pm, at the Wilson Town Hall, south of Sheboygan WI. There will be a public auction and prizes. Tables are free and camping will be available at Terry Andre State Park. For a flyer and additional Information, write PO Box 895, Sheboygan WI 53081, or call (414)-457-3203.

HARBOR SPRINGS MI JUL 17

The Straits Area Amateur Radio Club will hold its annual hamfest on July 17, 1982. from 9:00 am to 4:00 pm at the Harbor Springs High School, Harbor Springs MI. Donations are \$2.00 at the door and table space is \$2.50. Doors will be open at 8:00 am for setups. Lunch will be served from 11:00 am to 1:00 pm and refreshments will be available during the day. There will be one main door prize and smaller prizes will be awarded hourly. The school parking lot is free for self-contained RVs to use for an overnight stay and many places of interest to YLs are available nearby. Talk-in on .52/.52 and 146.07/.67. For more details, contact Mr. Bernle Slotnick KB8RE. 630 Ann Street, Harbor Springs MI 49740, or call (616)-526-5614.

EUGENE OR JUL 17-18

The Lane County Ham Fair will be held on July 17-18, 1982, at the Oregon National Guard Armory, 2515 Centennial, Eugene OR. Tickets are \$4.00 each and entitle the holder to one extra drawing ticket free if purchased before July 1st. Doors will open at 8:00 am Saturday and Sunday. Features will include a swap and shop at \$5.00 a table, a 2-meter bunny hunt, women's activities, a children's corner, computer demos, technical seminars, QCWA, and a grand prize of an Icom 730 low-band mobile rig. There will be an all-day snack bar, free parking for RVs (no hookups), and a Saturday potluck supper at 6:00 pm. Talk-in on .52/.52, 146.28/.88, 147.86/.26, and 3.910 HF. For advance tickets, send an SASE to Eunice Brown WA7MOK, 2456 Corral Court, Springfield OR 97477, or phone (503)-747-7939.

BOWLING GREEN OH JUL 18

The 17th annual Wood County Ham-A-Rama will be held on Sunday, July 18, 1982, at the Wood County Fairgrounds, Bowling Green OH. Gates will open at 10 am, with free admission and parking. There will be drawings for prizes: tickets are \$1.50 in advance and \$2.00 at the gate. Trunk sales space and food will be available. Advance table rentals are \$3.00 to dealers only. Saturday setup available until 8:00 pm. K8TIH talk-in on .52. For more info or dealer rentals, send an SASE to Wood County ARC, c/o S. Irons, PO Box 73, Luckey OH 43443.

WASHINGTON MO JUL 18

The Zero Beaters Amateur Radio Club will hold its hamfest on Sunday, July 18, 1982, at the Washington Fairgrounds, Washington MO. Talk-in on 147.84/.24. For more information, contact Rich Noelke WA®NUI, Rte. 3, 10 Richard Drive, Washington MO 63090.

CANTON OH

The Tusco Radlo Club (W8ZX) and the Canton Amateur Radio Club (W8AL) will hold the 8th annual Hall of Fame Hamfest on July 18, 1982, at the Nimishillen Grange, 6461 Easton Street, Louisville OH. Admission is \$2.50 in advance, \$3.00 at the gate, and children under 16 will be admitted free. The flea market will open at 9:00 am and activities will include awards, forums, dealers, and XYL programs. Talkin on 146.19/.79, 146.52/.52, and 147.72/.12. For reservations and/or information, contact Butch Lebold WA8SHP, 10877 Hazel-wlew Avenue, Alliance OH 44601, or phone (216)-821-8794.

LA PORTE IN JUL 18

The LaPorte County Summer Hamfest will be held on Sunday, July 18, 1982, at the County Fairgrounds, LaPorte IN. Good food, cold drinks, and an Indoor selling area will be available. For reservations and more information, write PO Box 30, LaPorte IN 46350.

GRAND RAPIDS MN JUL 18

The Range Wide Hamfest will be held on July 18, 1982, from 10:00 am to 4:00 pm at Gunn Park, Highway 38, 6 miles north of Grand Rapids MN. Admission and tables are free. Bring the family for a picnic, games, prizes, and fun. Parking and campgrounds will be available. Talk-In on 146.28/.88 and .52. For more information, write Bob WD0AAF, 736 Crystal Springs Road, Grand Rapids MN 55744, or call (218)-326-2268 (evenings).

OKANOGAN WA JUL 24-25

The Okanogan Valley International Hamfest will be held July 24-25, 1982, at the Okanogan County Fairgrounds, Okanogan WA. Registration is \$3.00 for hams and \$2.00 for non-hams. Activities will include bingo, a cake walk, a 2-meter bunny hunt, and a Sunday potluck dinner, followed by a drawing for prizes. Talk-in on 146.97. Hookups will be available for those who need them, and motels and restaurants are close by. For more information, contact Frank Bigelow WA7ZEV or Buck Buchanon W7GSN.

OKLAHOMA CITY OK JUL 23-25

The Central Oklahoma Radio Amateurs, Inc. will hold the Oklahoma State ARRL Convention at "Ham Hollday '82" on July 23-25, 1982, at the Myriad Convention Center, Oklahoma City OK. Pre-registration is \$6.00 and includes free flea-market tables. The pre-registration award is a Radio

MHZ VARIABLE DOWNCONVERTER

ANTENNA KIT \$1695 'F' CONNECTOR

31 SPACERS MOUNTING BRACKET 6" RG 174 COAX 35" ROD

x 4" P.V.C. PIPE 2 DRILLED END CAPS

HARDWARE

POWER SUPPLY



POWER TRANSFORMER COURSE TUNE POT. FINE TUNE POT 3 'F' CONNECTORS **RESISTORS & CAPS** LED WITH HOLDER TERMINAL STRIP

P.C. BOARD RF CHOKE KNOB WIRE 2 SWITCHES 4 DIODES LM 317 REG.

WOOD GRAIN CABINET WITH SILK SCREENEO front and back \$10.95 Extra

BUILT POWER SUPPLY.

Complete Down Converter System INCLUDES ANTENNA KIT POWER SUPPLY KIT CONVERTER KIT

QUANTITY DISCOUNTS Any Price in Adv

SPECIAL \$49.95

	., .			• •
	pcs.		. 12%	off
	pcs.		. 18%	
	pcs.		25%	off
	pcs.		. 30%	off
1000	pcs.		35%	off
		Mixin	g for	
	Quant	Ity D	ISCOUNT	

PARTS

Converter P.C. Board
Plated through holes
for stability\$4.95
Power Supply
P.C. Board2.95
MRF 9012.00
NEO21354.95
2835 Diodes
.001 Chip
Caps 10/3.95
Choke Set of 41.95
LM 317 Regulator 1.25
'F' Connectors
Chassis
Wall Transformer
12 VAC 700 MA4.95
'U' Bolt95
BALUN
75 to 300 ohm1.95
BALUN
for rabbit ears2.95
*RG 59/U COAX

WITH CONNECTORS FACTORY MADE 100 Ft. \$17.50

9.50 5.75

CONVERTER



BOARD PRE-DRILLED SOLDER PLATED WITH PLATED THROUGH HOLES FOR A MORE STABLE PIC-TURE. NEW!

- MRF 901 TRANSISTOR
- HP 2835 Diodes
- .001 Chip Caps.
- Resistors
- Prewound chokes
- Electrolytic Cap.
- Pre Made Probe



* WIRED P.C. BOARD TEST-EO, READY TO CONNECT TO CAN WITH PROBE & CABLE CONNECTOR ATTACHED. \$24.95

We will tune converter board for \$12.50 trouble shoot


add7.50 trouble shoot power supply..\$12.50 plus any parts needed.

We will accept collect calls for orders only on Visa and Master Card No C.O.D. Orders
To Order Call 1-317-255-7776—For information call 317-291-7262

Complete Kit Weighs 5 pounds. Please add Sufficient Postage

6950 NORTH MICHIGAN ROAD **INDIANAPOLIS. IN 46268**

ELECTRONIC RAINBOW 7



Computerize your DX operations. Speed up and simplify your DXCC efforts. Locate any of the 318 approved countries by name, number or prefix...and find out if you've worked it . . . with the callsign, band, date, time, heading and distance-displayed instantly. DX-PEDITER'S memory contains all the info you need. ENTER AND UPDATE new and pertinent information as to country status and how and when you worked it . . . and much more.

(Now Available at Your Dealer)

If ordering direct: Retail \$29.95. Add \$2.00 shipping/handling California residents, please add \$1.95 Sales Tax

> BASH EDUCATIONAL SERVICES, INC. P.O. Box 2115 San Leandro, CA 94577 (415) 352-5420

J 26



Simple and easy to operate. The Drake DM2350 Digital Multimeter automatically measures your selected functions in up to 5 ranges, at the touch of a button. Drake's Digital Multimeter will not overload circuits and DC accuracy is D.8% of reading \pm 0.2% of full scale. A continuity test sounds a signal when circuit resistance is less than 20 ohms. The liquid crystal display and three step protection feature with auto-zeroing, polarity indication and over-range warning signal make it ideal for servicemen or hobbyists.

The Drake Digital Multimeter is sold complete with batteries (battery life is greater than 300 hrs.), probes, 20 amp current shunt, spare fuse, and soft carrying case for only \$95.95.

Add \$2.50 shipping and handling per order. Send check with order and provide street address for UPS shipment. Ohio residents add Sales Tax.



In Ohio, or for Information call: 1-513-866-2421

Credit-Card buyers may call toll free 1-800-543-5612

R. L. DRAKE COMPANY 540 Richard Street, Miamisburg, Ohio 45342

Shack TRS-80 color computer. Featured will be a computer fair with programs on personal computers, plus an ARRL forum, AMSAT, DX and the Art of QSLing, FM, Antennas, and Alternate Energy Sources. There will be an indoor flea market, commercial displays, a ladies' program, and on Saturday night, July 24th, the Oklahoma Diamond Jubilee Banquet followed by a western dance. The Ham Holiday Grand Award will be presented on Sunday, July 25th. For registration forms and additional information, write CORA Ham Holiday '82, PO Box 15013, Del City OK 73155.

WELLINGTON OH

The Northern Ohio Amateur Radlo Society will hold its annual ARRL NOARS-

fest on Saturday, July 24, 1982, at the Loraln County Fairgrounds, 18 miles south of Lorain, one mile west of Boute 58 on Route 18, Wellington OH, Admission tickets are \$2.50 in advance, \$3.00 at the gate, and are good for all prize drawings. Children under 12 will be admitted free. Admission tickets may be ordered from NOARSfest, PO Box 354, Lorain OH 44052. There will be over 100 prizes, including an Icom 730 and power supply, an Ameritron, Inc., A1-80 linear amplifier, and an Icom IC-2AT. Featured will be a large flea market with parking spaces at \$1,00 each, free parking, an indoor exhibit hall, refreshments, and free overnight camping (without hookups) on Friday. Indoor exhibit spaces with 8-foot tables are available at \$8.00 each. Send a check for advance req

Istration to Ernie or Pat Jackson, 201 Park Avenue, Elyria OH 44035. Talk-in on 146.52/.52 and 146.10/.70.

POUGHKEEPSIE NY JUL 24

The Mt. Beacon Amateur Radio Club will hold its annual hamfest on July 24, 1982, beginning at 8:00 am, at the Arlington Senior High School, Poughkeepsle NY. Admission is \$2.00 (XYLs and children admitted free), tailgating space is \$3.00 (includes 1 free admission), and a table space is \$4.00 (includes 1 free table and admission). There will be the free flea market tables indoors, parking door prizes, an auction starting at 2:00 pm, and hot food and beverages. Talk-in on 146.37/97 and 146.52. For additional information, ad-

vance tickets, or registration, send an SASE to Walt Cotter WA2ZCN, North Hilliside Lake Road, Wappingers Falls NY 12590, or phone (914)-226-6636.

GREENVILLE OH JUL 24-25

The Treaty City Amateur Radio Assoclation will be operating special event station W8UMD from the site of the Amie Oakley Days celebration, from 1600Z July 24 until 1600Z July 25. They will operate up 10 kHz from the bottom of the General band on 40 and 20 meters and will venture Into the 40-meter Novice band occasionally. Send a business size SASE and OSL cards for a special certificate to TCARA, Box 91, Greenville OH 45331.

WEST FRIENDSHIP MD JUL 25

The Baltimore Radio Amateur Television Society (BRATS) will hold its annual BRATS Maryland Hamfest on Sunday, July 25, 1982, at the Howard County Fairgrounds, Route 144 at Route 32, adjacent to Interstate 70, about 15 miles west of Baltimore, in West Friendship MD. Indoor tables with ac power are \$15.00 each; without ac power, \$10.00 each. Indoor tallgating is \$5.00 per space; outdoor tallgating is \$3.00 per space. Overnight RV hookups will be available. For more information and reservations, write to BRATS, PO Box 5915, Baltimore MD 21208.

CENTREVILLE MI JUL 25

The Amateur Radio Public Service Association of St. Joseph County MI will hold its 4th annual swap and shop on July 25, 1982, at the St. Joseph County Fairgrounds, Centreville MI. Doors open at 8:00 am. Tickets are \$2.00 in advance and \$3.00 at the gate. Indoor tables are \$2.00. Trunk sales are free. Camping is available Saturday night only for \$6.00. Talk-in on 146.52. For more information, contact Dennis Cutler N8DDU, 3051 Z Avenue, Vickesburg MI 49097

WHEELING WV

The Triple States Radio Amateur Club will hold its 4th annual hamfest on Sunday, July 25, 1982, from 9:00 am to 4:00 pm, at Wheeling Park, Wheeling WV. Admlssion is \$2.00 (50/50); children under 12 will be admitted free. There will be major prizes plus door prizes every 15 minutes; a 15-minute auction every hour on the hour; free parking for 1,000 cars; refreshments; ARRL/SWOT/TSRAC booths: Indoor dealer displays; and a flea market. There will be setups the night before or at 7:00 am Sunday morning, Talk-in on 146.31/.91 and 146.52. For advance dealer registration, electrical outlet and table requests, submission of free ads for the club's hamfest issue, and more information, contact TSRAC, Box 240, RD 2, Adena OH 43901.

NEW ORLEANS LA

The Delgado Community College Amateur Radio Club will hold its annual swapfest on Sunday, July 25, 1982, from 8:00 am to 4:00 pm, at the Peristyle in City Park, New Orleans LA. There is no charge for setting up, but those participating must bring their own tables. Admission is free. There will be plenty of free parking, and food and drinks will be available nearby. Taik-in on 146.67. For further information, contact Jim Wolfe, Club President, Delgado Amateur Radio Club, Delgado Community (College, 615

Continued on page 150

PRINT THE WORLD



See What You've Been Missing!

Stay in touch with world events, monitor weather, ship traffic, and radio amateurs. Connect to your receiver and display shortwave radio teleprinter and Morse code transmissions with the new receive-only HAL CWR-6700 Telereader.

- Receive ASCII or Baudot RTTY
- Six standard RTTY speeds
- 3 RTTY shifts for low or high tones
- Adjustable space for fine tuning
- Receive Morse code 4 to 50 wpm
- 16 lines by 36 or 72 character display
- Two page video display
- Parallel ASCII printer output
- Requires ± 12 VDC and external TV monitor
- One year limited warranty
- Small size $(8'' \times 3'' \times 12.75'')$

Write or call for more details. See the CWR-6700 at your favorite HAL dealer.



HAL COMMUNICATIONS CORP.

BOX 365 URBANA, ILLINOIS 61801

217-367-7373

J45

At Last.



ELECTRONICS

61 Lowell Rd., Hudson, N.H. 03051 9-6 Daily (603) 883-5005 12-5 Sunday

....TOWERS....ROTORS....ANTENNAS....COAX....HF XCVRS.... Over 1000 different amateur radio items are listed on these two pages, and most of them are in stock ! Open SEVEN DAYS every week and NO SALES TAX in New Hampshire. You'll find that our DISCOUNT PRICES are hard to beat and our FRIENDLY SERVICE is second to none. We're only 30 mins from Rte 128 in BOSTON via Rte 3, and only 45 Mins from LOGAN International Airport in Boston. If you cannot visit us then try our FAST mail order service. Most mail and PHONE orders are shipped in one day. Send \$1 for our ENLARGED CATALOG, free with orders.

G-EXPORTS-PACKAGES

DISCOUNTS-FREI	CA	TAL
ALLIANCE MFG	REBULAR	BALE
D-73 DUAL SPEED AMATEUR ROTOR HETERED -100 TV ROTOR (AZ/EL ROTOR FOR OBCAR)	137.95 52:95	BALE 107.30 48.30
ALPHA AMPE	REGIL AR	SAIF
MA THO BET4 TUBES 1.5KVA HEAVY DUTY IFHE MPA THREE 8874 TUBES 1.5KVA HEAVY DUTY IFHE	REGULAR 1985.00 2395.00 2495.00 2595.00 3495.00	1699.50
ACA THREE 0074 TUBER XTRA HD XFHR 744 2r KM 746 CHANGSIS NO HANDS TUNING	2595.00	2177.50
AM THO BETS TUBER 1. SKNA HEAVY SUTY EFFE HEA THREE BETS TUBER 1. SKNA HEAVY OUTY EFFE BESTS TUBER BETS TUBER 1. SKNA HEAVY OUTY EFFE BESTS TUBER SKNA HEAVY SUT SKNA HEAVY TSA 2 KM 7AC CHARGES IN O HANDE TUBER 9 THREE BESTS TUBER SKNI PEP INFUT NO TIME LIMIT TOE ONE BETS TUBER SKNI PEP INFUT NO TIME LIMIT	3495.00	SALE 1699, 50 2049, 50 2299, 30 2199, 50 2998, 50 4499, 50
NTECK ANTENNAS	REBULAR 139.95	BALE 122.30
ASTRON CORP		
8-44 4AM 12VDC REGULATED SUPPLY	43.93	42.50
1-12A 12 MP 12VDC REGULATED POWER SUPPLY	84. 95	87.50
8-20H 20 AMP 12VDC RES POMER SUPPLY RETERED	137. 95	124.50
8-35H 35 AMP 12VDC REG POWER SUPPLY HETERED	194.93	174.50
N-SOR SO AMP REGILLATED 12VDC SLIPPLY 8-20M 20 AMP SLIPPLY WITH DUAL HETERS	142.95	147.50
1-14 409-12/00 REGILATED REPRY. 1-79 7 90-12/00 REGILATED REPRY. 1-70 7 90-12/00 REGILATED RESEARCH BUPY. 1-70 7 90-12/00 REGILATED RESEARCH BUPY. 1-70 7 90-00 90-12/00 REGILATED RESEARCH BUPY. 1-70 7 90-00 90-12/00 REGILATED REPRY. 1-70 90-90 12/00 REGILATED REPRY. 1-70 90-00 90-12/00 REGILATED REPRY. 1-70 90-00 90-12/00 REGILATED REPRY. 1-70 90-00 90-12/00 REPRY. 1-70 90-00 90-00 90-12/00 REPRY. 1-70 90-00	NEBLL AR 95. 95 34. 95 89. 95 137. 95 174. 95 194. 95 203. 95 142. 95 222. 95 73. 95	5ALE 42.50 59.50 87.50 99.50 124.50 149.50 174.50 187.50 199.50 64.50
INW LOADS AND WATTHETERS		
74 DUPPY LOAD MATTHETER TO SOCIENT ISOCMATTE 348 DUPPY LOAD MATTHETER TO SOCIENT ISOCMATTE 35 DUPPY LOAD MATTHETER TO SOCIENT SOCIENTS 84 DUPPY LOAD TO SOCIENT TO SOCIENT 71-1 SM ATTHEMATOR IOD STEPS TO 6 IOD 250/MY 81-C ELECTRONIC 7/F SHITCH 115/MC	735.00 195.00 109.95 97.30 47.30 97.30	99.50 170.50 99.50 92.50 42.50
33 DUPPHY LOAD WATTHETER TO SOOMIE 250MATTS	195.00	170.50
BY DUPPY LOAD TO 300 MYZ 1500 WATTS 71-1 BM ANTENNUATOR 109 STEPS TO 6108 250MHZ	47.30	92.30 62.30
	77.50	89.50
BEW COAX SWITCHES	REBUL AR 22.30 22.30 25.00 25.00 22.75 22.75 19.95 22.00 24.30	SALE 19.50 19.50 22.50 20.50 20.50 18.50 19.50 22.50
778 BIX POSITION MATO/INFOUND UMUSED POS 74 S POSITION BIXTH POS GROUNDS ALL POS 74 STREET NEW MEMORIALISM FOR ANTO-SERVING UMUSED POS 75 STREET NEW AUTO-SERVING UMUSED POS 74 J POSITION DE MUSED POS 74 J POSITION DE MUSED POS 75 S POSITION DE MUSED POS	22.50	19.50
77 110 VAC ANT CHANGEOVER RELAY TO 1 POSITION HOW OROLAGING	25.00	22.50
TO S POR AUTO-BROUND UNUSED POR	22.75	20, 30
94 2 POLE 2 POSITION	22.00	19.50
	14.50	
PE ARC AT	REBULAR 599, 95 549, 95 347, 95 447, 00	5ALE 379.50 375.50 227.50
C-300 7 BAND SO CHANNEL INCLUDES AIRCRAFT C-210KL & BAND IS CHANNEL W/BEARCH & HOLD	349.93	375.50
	447.00	329.50
PENCHER	REBULAR	BALE
Y-2 DELUXE TANDIC KEY HEAVY CHROME BASE	42,95	47.30
A-18 BALIN 3.3-30 PHZ A-24 BALIN 14-30 PHZ M17N HON FOR 2" BOOM		21.50
Y-1 IAMBIC PADDLE HEAVY BLACK BASE Y-2 DELUKE IAMBIC KEY NEAVY DHOME BASE A-18 MELIN 14-30 PH2 HITH HON FOR 2" BOOM Y-2 AUDIO ON FILTER P-1 ACCESSORY FOMER SUPPLY 12VOC	47.95	9ALE 39, 30 49, 30 17, 30 21, 30 64, 50 9, 50
F CONNECTORS	REBULAR	9ALE 4.30 2.50 2.50 3.50 3.50 3.50
9-173-10 10 PCS ADAPTER FOR PL-259 FOR RG-584		2.50
8-176-10 10 PCS ADMPTER FOR PL-259 FOR RESIGN. 3-13 (PL258) DOUBLE FEMALE 80-239	1	2.50
3-877 PL-259 TO PL-259 IDDUBLE MALE! 3-1F (UKSAS) 80239 TO 80239 BELIGRAD MOUNT		3.50
3-1AP (USA46) ELBON BO-239 YD PL-259		3.50
3-18/5 5 PCS BO 234 PANEL RECEPTACLES		6.30
1-2/5 5 PCB (USBS) THE PLUB FOR RE-58U		9.30
1-12/5 5 PCB (UB240) BMC PLUB FOR RB-590 1-5 (UB290A) BMC FEMALE PAME), NECEPTACLE		2.50
1-236/5 5 PCS (UB625B) BNC BINGLE HOLE RECPT 2-61 (UB21B) N MALE FOR ROBU		4,30
2-63 198238) N FEMALE FOR RO-BU		3.50
2-65 (US27A) N DOUBLE FEMALE		5.30
2-64 (UBZ7A) N ELBOM MALE TO FEMALE		9.30
1-218 LUG4FIAT BHC DOUBLE HALE		4.30
1-219 (UEP148) BNC DOUBLE FEMALE 1-9 (UE306) BNC ELBON MALE TO FEMALE		3.50
13-8 (UB274) ENC TEE ONE HALE TO THO FEMALE		7.30
1-217 BHC PLUB TO N JACK ADAPTER		4.50
1-216 (UBZO1) INC FEMALE TO N HALE ADAPTER		5.30 6.30 7.30 9.30 10.50 2.30 6.30 4.30 5.30 7.30 13.50 14.30 3.50 3.50 3.50 4.30 4.30 3.50 4.30 3.50 4.30 3.50 6.30 6.30 6.30 6.30 6.30 6.30 6.30 6.3
1-20 DR. FERRE TO PL-234 RORFTER		7.30
F. COLONIO FOR BUY. 1700 F. COLONIO FOR BUY. 1700 1.797/2 3 F.C. R239 FOR REQUIT/23 F.C. BUY. 1709 1.797/2 3 F.C. R239 FOR REQUIT/23 F.C. BUY. 1709 1.797/2 5 F.C. BUY		2.50
PIRD ELECTRONICS 43 MATT HETER SPECIFY B0-239 OR TYPE N 431 MATTREER WINNELBARE BY THE 432 MATTREER WINNELBARE BY THE 543 MATTREER WINNELBARE BY THE 643 MATTREER WINNELBARE BY THE 644 MATTREER BY THE 644 MATTREER WINNELBARE 644 MATTREER WINNELBARE 645	REGUL AR	SALE
43 MATT METER SPECIFY NO-239 OR TYPE N 431 MATTHETER M/VARIABLE RF TAP		SALE 150.50 258.50 58.50 44.50 29.50
-30 HHZ ELEMENTS SPECIFY POWER AND FRED		58.50

	URAKE.		
	RL. DIPLANCES 778. 510174. SEE ELVE 180-10 WINDS COVE BOWN 678 - 0-00 met 2 SEETA, 1916 BOWN 678 - 0-00 met 2 SEETA, 1916 BOWN 679 - 0-00 met 2 SEETA, 1916 BOWN 679 - 0-00 met 2 SEETA, 1916 BOWN 679 - 0-00 met 2 SEETA, 1917 BOWN 679 - 0-00 met	MEGLA AR 1899.00 1898.95	9ALE 1499.30
	RYM 0-30 MHZ BIRCTRL BYNN RCVR BP-75 SPEECH PROCESSOR CH-75 ELECTRONIC KYER P-78 PHONE PATCH	157.75	1497-50 1447-50 79-50 79-50 90-50 59-50 59-50 59-50 59-50 24
	NS-7 MOISE BLANKER FOR TR-7 BL-300 300 HZ CM FILTER SL-300 300 HZ CM FILTER		90.50 59.50 59.50
Ì	BL-1800 1800 NZ RTTY FILTER SL-4000 4KHZ AM FILTER SL-6000 6000 NZ AM FILTER		59.50 59.50
	AUX-7 AUX RANGE PROBRAM BOARD FOR TR-7 HARC-7 HARC BAND KIT FOR TR-7 FA-7 FAN FOR TR-7/PS-7/DL-1000		45.50 74.50 29.50
	RV-7 REMOTE VFO FOR TR-7 H9-7 SPEAKER FOR 7-LINE HNK-7 HOBILE HOUNT FOR TR-7	149-42	49.50 49.50
	7073 DYNAMIC HOSILE HIC FOR TR-7 7077 DYNAMIC DEBY HIC FOR TR-7 7037 TR-7/R-7 SERVICE KIT		27.50 47.50 50.50
	7809 MERVICE MANUAL FOR TR-7 7805 MERVICE MANUAL FOR R-7 R-7/TR-7 CABLE INTERACE KIT MR-7A MOTOR IN AMOUNT FOR A-9		35.50 29.50
	NP-7M HUISE BLANKER FOR N-7 RP-7M REVM FRONT END PROTECTOR NN-7S 200M 140-10 METER TUNKER	259.95 349.00	90.50 240.50
	PH-2700 2KH 180-10 METER TUNER B-1000 4/1 BALUN FOR TUNERS CB-7 MEMOTE CONTROL ANY SMITCH WH-7 2000 KM HF WATTRETER	149.95	27.50 164.50
	En 1000 - 671 BACILLY FOR TUBERS CONTROL OF TUBERS CL-000 350 WAT DOWN LOSS CL-000 350 WAT DOWN LOSS CL-001 350 WAT DOWN LOSS CL-01 1000 1000 1000 1000 1000 1000 1000	299.00	90,50 240,50 323,50 27,50 144,50 26,50 53,50 277,50 190,50 984,50 120,50 999,50 172,50 190,50 193,50 193,50 193,50
	PS-75 POMEN SUPPLY FOR 19-7 110/220V L-7 160-15 2KH AMP & PS L-75 160-15 1.20K AMP & PS	299.00 199.00 1019.00 697.93	190.50 984.50 650.50
	3-5002 RIME (2 NEEDED FOR L-7) (1 FOR L-75) 7000E KEYBOARD COMPUNICATIONS TERMINAL TR-5 TRANSCEIVER LBO-10 HTMS BOLID STATE	1095.00	120.50 899.50 992.50 90.50 195.50 24.50
	7000E RETROUGHD COMMICCATIONS TEMPINAL TH-5 TANASCEIVER 160-10 HTMS BOLID STATE MH-5 MOJES BLANKOR FOR TR-5 TR-930 9" BLACK AND MITT LINE ON ROWING ECVRS 1549 BLRBE SHART FOR ART LINE ON ROWING ECVRS		90.50 193.30 24.50
		95. 95	89.50
	DRAKE TVI FILTERS U-2 THO RECP AC LINE FLTET/HAMSIENT SAPPRESSOR L-4 AS ABOVE SIZ MECTIFICALS TV-12 100H LOW PASS FILTER FOR TRANSMITTERS TV-3500 100H LOW PASS FILTER FOR TRANSMITTERS TV-270 TO DREW HISH PASS FILTER FOR TV SCTS TV-771 TO DREW HISH PASS FILTER FOR TV SCTS	MEDIA, AP	8ALE 39.30 59.50 14.30 29.50 14.30
	TV-42 100M LOW PASS FILTER FOR TRANSHITTERS TV-3300 1000M LOW PASS FILTER FOR TRANSHITTERS TV-3300 100 THE MITCH PASS FILTER FOR TRANSHITTERS		14.50
			14.30
	RL DRAKE TURO ER-24 EARTH STATION RECEIVER SC/ER SINGLE CONVERTER FOR EIR SH-24 SPLASH PROOF HOUSING FOR DOME CONVERTER	REGULAR 743 AA	BALE
	ESR-24 EARTH STATION RECEIVER SC/ESR SINGLE COWERSION DOWN CONVERTER FOR EIR SPH-24 SPLASH PROOF HOUSING FOR DOWN CONVERTER	743.00 250.00	645,50 225,50 60,50
	KANTRONICE	REBULAR 419-93	SALE 377.50
=	PIED DAY IT CODE/RTTY/RECTI READER RISE THE THE COMMENT SHILL READER RISE THE READER FOR GAPTY/RECTI RISE THE READER FOR GAPTY/RECTIFICATION FOR GAPTY	449, 95 474, 95 287, 95 169, 95 119, 95 187, 95 299, 95	9ALE 377.30 426.30 241.30 157.30 107.30 165.30 264.30 34.50 27.30 174.50
	VARIFILT VARIFILTER HIGH GUALITY ALGIG FILTER INTERFACE RITY/AGCII/CH TRANSCIEVER TO COMPUTER MICHGIRTY RCV RITY/AGCINA RITY M/ANY CH KEVER	119,95	109.50
	CLOCK 24 HOUR LARGE 12" FACE 110VAC HAMBOFT MPPLE BOFTHING FOR CH/ATTY/ABC11 XCV INTERFACE HARDMORE FOR HAMBOFT PROBRAM	187.75	34.50 29.50 174.50
С			
	HUSTLER		
1	3-TBD TWREE ELEMENT TRI-BAND SEEM 10-15-20 4-BTV 4 BAND TRAP VERTICAL 10-40 METERS	REGUL AR 329. 95 127. 95 167. 95 49. 95 37. 95 37. 95 37. 95 114. 95 167. 95	220.50
	BBIT-1446 5/8 MAVE 2 RTR TRUCK LIP ANTENNA CG-144 2MTR COLINEAR ART 3/8 24 BTUD CRT-144 2 MTR COLINEAR ART 3/8 24 BTUD CRT-144 2 MTR CPR THE MITH TRUCK IP MENNY	49.95 37.95	37.50 30.50
Н	CST-220 2201942 COLLINEAR WITH TRUNK LIF HOUNT 86-1449 808 SAIN BASE STATION COLLINEAR 2 HTRS 97-1449 7 DE BASE COLLINEAR ANT FOR 2 HTRS	57. 95 114. 95 167. 95	87.50 123.50
ır	DCH-1 HOBILE BUTTER HOURT 3/8 X 24 THREAD H9-1 HOBILE COM. HOURT 3/8 X 24 THREAD HC-1 54" HAST FOR FENDER HOURT HF INTENNA	20.75	12.50 12.50 23.50
	NG-2 54" MAST FOR BUMPER HOUNT HF ANTENNA RH-10 10 METER RESONATOR RH-11 11 METER RESONATOR	29. 95	23.50 13.50 13.50
_	RM-15 15 METER RESONATOR RM-20 20 METER RESONATOR RM-60 40 METER RESONATOR		13.50 18.50 21.50
	AM-75 75 METER RESONATOR RM-75 75 METER RESONATOR RM-75 75 METER H. POMER RESONATOR	29.95 46.95	27.50 35.50
	PH-BD BD PETER HI POMER RESONATOR SSH-1 COMMERCIAL STAINLESS STEEL BALL & SPRING	44.75 39.95 22.95 21.95 77.95	35.50 31.50
	HANDSTLERS JOHN I THERE ELECTRON TRAINAGE SEEM 10-13-20 4-20 A SHORE THAN VERTICAL 10-00 RETURN 4-20 A SHORE THAN VERTICAL 10-00 RETURN 6-1-144. 3 Pag. 40-2 Pag. 7 Pag. 40-2 COLLIA ST. 10-12 Pa	21.95	- Sec. [220, 56 () 17, 50 () 17, 50 () 37, 50 () 37, 50 () 37, 50 () 44, 50 () 45, 50 () 12, 50 () 12, 50 () 12, 50 () 13, 50 () 13, 50 () 13, 50 () 13, 50 () 13, 50 () 13, 50 () 13, 50 () 13, 50 () 14, 50 () 15, 50 () 16, 50 () 1
.50			
.50 .50 .50 .50 .50 .50 .50 .50	M JANE		
. 50 . 50			
. 50 . 50	LABORATOR	IES	
. 50	29A-3 2-METER CON NOISE AUTO/SMITCH FOR 1CVRS	REGILLAR	6ALE
L.E	BB-12 - PREER LOW NOISE AUTO/BUTTON FOR SCHOOL BB-12 - PREER LOW NOISE AUTO/BUTTON FOR SCHOOL PREED 2 RTR PREEM FOR DAMA NOISE FEB. DO PS 10 RTR PREEM FOR BUTTON HAND NOISE FEB. DO PS 11 RTR PREEM FOR BUTTON HAND NOISE FEB. DO PS 11 RTR PREEM FOR BUTTON HAND NOISE FEB. DO PS 11 RTR PREEM FOR BUTTON HAND NOISE FEB. 2009 20 PS 12 RTR LANGE FEB. 20 PS 10		43.50 16.50 21.50
.50 .50	144PB 2 HTR PREAMP AS ABOVE 220PB 220 PMZ VERSION PREAMP AS ABOVE 432PK 432 VERSION PREAMP AS ABOVE		41.50 43.50 16.50 21.30 21.30 21.30 37.50 43.30
.50 .50 .50 .50 .50	432PL 1 DB MAI NOISE FIG 432 MHZ ORDER BY FRED JW MILLER FILTERS		63.30
		REULE AR 44.50	29.50
.50 .50	C-314T 20N PEP LON PASS 7309 ABOVE 41942 C-3050, 3 SECTION LC POMBE LINE FLITTE SAMP MAS C-315-1, 3 SECTION 13 OF MEMORY C-315-1, 3 SECTION 13 OF ASSOCIATION CO. C-314-12 AS SECTION 23 OF ASSOCIATION TO C-313-17 AS SECTION 73/79 OFFI C-313-17 AS SE	34.65 96.00	29.50 20.50 39.50 39.50 11.50
50	C-513-T1 75/300 ONN HIGH PASS FILTER FOR TU C-513-T2 AS ABOVE 75/75 ONNS C-513-T3 AS ABOVE 300/300 ONNS	94.00 18.30 18.30 18.30	11.50
.30			
.50 .50 .50 .50 .50 .50 .50	 ●KENWOC		
.50 .50	•		
	THE ED-INCENDED OF THE PROPERTY OF THE PROPERT	749.75 739.75 307.73 169.73	SALE 839 - 50 49 - 50 280 - 50 179 - 50 617 - 50 617 - 50 617 - 50 617 - 50 130 - 50 29 - 50 134 - 50 399 - 50 311 - 50 1082 - 50 135 - 50
.50 .50 .50	VFO-230 REMOTE DISITAL VFO NITH MEMORIES VFO-240 REMOTE ANALOS VFO SP-230 EXTERNAL SPEAKER WITH BELECTABLE FILTERS	169.93	290.50 159.50 71.50
. 50 . 50	TS-1308 80-10 HOBILE YEAR MARC SPEECH PROCESSOR TS-1308 80-10 HOBILE YEAR MARC SPEECH PROCESSOR TS-1308E NA ABOVE MITHOUT FAN	194,95 719,95 699,95 289,95	639.30 619.50
LE	DFE-230 BIBITAL FREE CONTROLLER W/MEH FOR 18-130 BF-120 EITERNAL SPEAKER AT-130 ANTENNA TURER FOR 18-130	144.95	139.30 139.30
.50 .50 .50	PS-100 HOBILE BRACKET FOR TS-130 PS-30 SAGE SUPPLY FOR TS-130 13.8V 20AMPS R-1000 COPH ROW DIBITAL DISPLAY 200KHZ-30MHZ	149.95 499,95 397.95 1229.95 359.95	29.30 134.30 399.30
. 30	TL-922A 160-13 HETER LINEAR ANY 2 KM PEP SH-220 STATION HONITON 10992 BCOPE LYB-575C NOO NZ CH FILTER FOR YELLYS	1229, 95 359, 95	1082.30 323.30
.50 .50	78-855 300 M2 CM FILTER FOR TR-830 (455 IF) 78-8550 250 M2 FILTER 78-88C 300M2 CM FILTER 18-830/530/130(8.83 IF) 78-88C 320 M2 CM FILTER 18-830/530/130(8.83 IF)		113.30
.30	VK-Seen 1.SKI 558 FILTER FOR TS-530/130		62.50

DRAKE

ICO:		
3 COPH 10-30. 13-100 mfm SBL10 STATE Linear DW 10-30. 13-100 mfm SBL10 STATE LINEAR 10-30. 13-100 mfm SBL10 STATE LINEAR 10-30. 13-100 mfm SBL10 STATE LINEAR 10-30. 13-100 mfm SBL10 Mfm SBL10 10-30. 13-100 mfm SBL10 10-30. 13-100 mfm Linear 10-30 mfm Linear	REGUL AR 1795.00 a89.00 899.00 699.00 998.00 1349.00 829.00 349.00 349.00 299.00 349.00 299.00 349.00 239.50 239.50 249.00	BALE 1597. 50 589. 50 798. 30 399. 50 599. 30 779. 30 1297. 50 1297. 50 292. 50 319. 50
15-360 AVX MALTINOS ROSILE SCW 15-32 ATM MALE MAYOD DATA GAME 15-341 T.CO. WITH TOOKY TOME 15-341 T.CO. WITH TOOKY TOME 15-341 T.CO. WITH TOOKY TOME 15-342 ATM MALE MAYOD MALE 16-352 ATM MALE MAYON TOME 16-13 AC MARY FOR 720A 16-14 T.C. WITH TOME 16-15 AC MARY FOR 720A 16-14 T.C. WITH TOME 16-16 MARY FOR 16-2A 16-1	487.00 239.50 269.50 279.00 389.00 239.00 149.95 229.00	Ball 13977. 50 3864.
SP-5 A22 HA 10-8W HIED FOR 1C-2A SP-5 BES STATION SPEACH, FACUR PATCH FROM FATCH FOR MF SPECIFY CC-1 COOLING FAN DC-1 DC OP PACK FOR 1C-2A FROM FACUR FOR 1C-2A HR-12 CM FILTER FOR 1C-2A HR-13 CM FILTER FOR 1C-2A HR-10 SCAMPAIG RIC	150.00	47.50 47.50 130.50 45.50 17.50 59.50 34.50 39.50
Department of the control of the con	200,05 200,95 720A 289.00	39.50 39.50 249.50 249.50 257.50 9.50 94.50 125.50 54.50
EX-100 PASS SAND TUBING OPTION FOR 53: FL-30 PASS SAND TUBING OPTION FOR 73 OF FL-31 AN FILTER FOR 720 FL-35 SOCY ON FILTER FOR 730 TS FL-35 SOCY ON FILTER FOR 730 ISONE ADD AT-100 ISONETT AUTOMATIC THEFE AT-500 SOO MATT AUTOMATIC THEFE AT-500 SOO MATT AUTOMATIC THEFE AT-500 SOO MATT AUTOMATIC THEFE	159.00 159.00 349.00 449.00	107.50 39.50 49.50 149.50 59.50 39.50 314.50 422.50
DBA-5 2 METER LOW NOISE AUTO-MITTOR FOR KUMB DBA-6 BIS METER MEMBLO OF ABOVE MH-1 2 HTM PREAMP PRODUCE 200 HAS NOISE FID DB-10 OF ABOVE PRODUCE 200 HAS NOISE FID 144-99 2 HTM PREAMP NA ABOVE 120-99 220 HEIZ VIRKION PREAMP NA ABOVE 432-W 132 VIRKION PREAMP NA ABOVE 432-W 132 VIRKION PREAMP NA ABOVE 432-W 132 HIR MICH PREAMP NA ABOVE 432-W 132 H	REGULARI K	8ALE 45.50 47.50 18.50 23.50 23.50 23.50 23.50 23.50 37.50 53.50
KLM PIGWER AMPS PAC-98 7-27 WITE 2 PETER PAC-98 7-28 PETER PAC-98 PETER PA	REGUL AR 99,95 229,95 299,95 299,95 279,95 279,95 194,95 274,95 274,95 199,95	SALE 91.50 200.50 269.50 179.50 179.50 251.50 200.50 179.90 251.50 251.50 271.50 271.50
PAIS-1000. 440 MHZ 15-40 MATTS PR/SSS PAIS-1000. 440 MHZ 15-110 MATTS PR/SSS KCDK 2023A MKII 25MATT 2 HTR SYMN TT/HIC SCAN MENCI		314.50 314.50 5ALE 239.50
RPT ELECTRONICS MT-144 2 RTR REPEATER 29 MATTE SOLID STATE MTT-220 ZZO NAI REPEATER 19MATTS SOLID STATE MTT-450 450 NAI REPEATER 10MATTS SOLID STATE	REGULAR 995.00 995.00 1199.95	SALE 819,50 819,50 905,50
hy gain		
HY-GAIN ANTENNAS ***HAND 3 LEDENT TRI-BAND 150MATT PEP ***HAND 3 LEDENT TRI-BANDET ***HAND 3 LEDENT	REGIL AN 224, 95 344, 95 349, 95 200, 95 409, 95 101, 95 101, 95 101, 95 102,	BALE Left 50 247, 50 232, 50 232, 50 332, 50 142, 50 142, 50 127, 50 1





DISCOUNT CATALOG TITLE



	WFJ ENTERPAIDES			1								UL I	
	THE J INCOMPONATED THE J THE	REGULAR 87.75 97.95	9ALE 83.50 93.50 55.50	MDP 61	ERFORMA			MICROLOGI CORP ATR-6800 SYSTER 9"MON CARLES APPLICATION MODULES ACT-1 KEYBOARD RITY/CM/ASCIJ MEMORY SPLT SCREEN	REGULAR 2475.00 995.00	SALE 2152.30 877,50	FI F	CTRON	JICS
33333	174 POUNC PATCH MITH VALHETER 172 SATELLITE CONVERTER MYPREAMP 172 POLICE/FIRE/MEATHERMAND CONVERTER 173 MODITION CONVERTER 6 BAND TO AN RADIO 174 TO MY LINE LINE OF THE PARTY OF THE PART	REGULAR 89, 95 99, 95 59, 95 119, 95 99, 95 99, 95 89, 95 49, 73	93.50 11.50 55.50 93.50 85.50 44.50 24.50 29.50 46.30	Multi-Band HF Commu	·Noi	io Scale:	S				ı	1 Lowell R	
2 2 8 8 1 2 2 2	112 POLICE / FERTMANNENNO CONCETTER BOOTHMAN CONCETTER BOOT ON ANDIO BOOTHMAN CONCETTER BOOT ON ANDIO BOOTHMAN CONCETTER BOOT ON ANDIO CONCETTER C	49, 93	46.50 26.50 29.50 29.50 46.30 32.50 29.50 19.50	MOR-GAIN HD Dipoles, * One half the length of convention * Multi-band Multi-frequency * Maximum efficiency into traps.				10-10 (1974) 10-10 (1974) 24 (1972) 10-10 (1974) 10-10 (1	104.75 104.75 121.00 121.00 141.00 141.00 147.00	SALE 81.50 99.50 99.50 94.50 94.50 109.50 127.50 127.50 132.50 132.50	н	udson, N.F	
- 11	1FJ FILTERS	54.95 79.95 59.95	31.50 74.50 53.50	Fully assembled and pre-tuned. All wealthy rated 1 KW AM 2 Proven performance impre than	no measuring no i 5 KW CW or PEP 5 10 000 have been d	Culting SSB le(ive+ed		TEN-TEC «	147.00	132.50	WELLER EC-1000 SOLDER : EC-2000 AS ABDV B200 ALL PURPOS D-350 ALL PURPOS TOP12 12 VOLT S	STA TEMP/VAR 10 DEBREE STEPS E MITH LEB TEMP READOUT E SOLDER OUN 140/100 WATTS SE SOLDER SUN 260/200 WATTS DLORE 180M W/MAY TO THE	REGULAR SALE 125.07 103.50 170.37 127.50 21.76 19.50 29.96 20.50 47.23 39.50
7 7 7 7 7 7 7 7 7 7 7 7 7 7 7 7 7 7 7 7	DIAN TOWARE SERVICE ACTIVE FILTER 21 BLARE CAVESS FILTER 2 WATT AMP DELUSE SERVER CH FILTER 22 CAVESS FILTER SELECTANE BANDWIGHTH/NOTCH 23 BANDWIGHT COMMUNICATION OF THE 2 WT AMP 35 BESSAM/OFF COMMUNICATION OF FILTER 2 WT AMP 35 SERVICE ACTIVE TOWARD FILTER 3 COMMUNICATION 35 SERVICE SERVICE STREET SERVICE SERVICE 35 SERVICE STREET SERVICE SERVICE 35 SERVICE SERVICE STREET SERVICE SERVICE 35 SERVICE SERVICE SERVICE 35	RESUL AR 89.95 59.92 39.93 49.93 49.93 69.93	SALE 93.50 33.50 37.50 64.50 47.50 64.50	Permit use of the full capabilitie One feedline for operation on all Lowest cost/highest performance Highest performance to the No-	bands anianna on the m	arkel roday	Op	TECN-TEC INC ANDMALT DEP TOWN TERM COM 80-10 PETERS MODEL TO THE TERM SOUTH	REBLEAR 469.00 549.00 1289.00 869.00	SALE 399.50 479.50 1079.50 749.50 79.50	5P23 25 MAYT 80 9P40 40 MATT 90 SP120 HEAVY DUT- MP-40 PROFESSION MP-40 PROFESSION MP120 PRINCIL TH MAC DON'T PROFESSION	STA TUPP/VMA 10 DEBREE STEPS INTIVILED TERP READOUT INTO THE TUPP READOUT INTO THE TUPP VMA 11 TO TUPP VMA 12 T	21.96 19.50 29.86 20.50 47.23 39.50 8.67 7.50 11.52 10.50 14.70 21.50 17.03 18.50 19.47 17.50 32.53 28.50 90.29 74.50 90.29 74.50 90.39 33.50 39.30 33.50 39.30 33.50 39.30 33.50
	IFJ KEYERS	89.95 REGLA AR 69.95 129.95 89.95	SALE 63.50	LARGEN ANTENNAB				201 MT TUMER SMM SM 1000 205 SEPTY 10/230WC YOR AMBODY 205 DELUE BUPPLY 110/230WG FOR ECVES 205 DELUE BUPPLY 110/230WG FOR ECVES 204 DECCH PROCESSOR 214 SLECTRET HIC FOR 234 215 MICTOR XCMS	139,95	79.50 95.50 128.50 186.50 1279.50 130.50 39.50 29.50 177.50	VCEL TTE	TOOL E	
46 45 55 65 15	ON DELUTE LETTE DET NOCH DAGE PERSON- CARTIE METER NULS CODE CREMENTUR DI CHARCOMETER PURICENT METER 2 DC CH HIGH BE AR ARROWL TO 12 HIGH DE 10 100 DC HIGH BA AR ARROWL TO 12 HIGH DE 10 100 DC HIGH BA ARROWL THE DE 12 HIGH DE 10 100 DC HIGH BA ARROWL THE DE 12 HIGH DE 10 100 DC HIGH BA ARROWL THE POLICE TO THE DE 10 HIGH DE 10 H	49.95 339.95 80.95	93.50 130.50 279.50 39.50 29.50 29.50 46.50	LAPRIEN ANTENNABI LAPRIEN TA 5/8 ROBERTS (ROBERTS COLOR TRANSCO TRANS	5/8 ANT SR L44/450/220 SNT	46.30 46.30 46.30	SALE 39.50 39.50 39.50 19.50 39.50 39.50 39.50 39.50 39.50 39.50	NEMN-TECL INCC MINICAL DESCRIPTION SALE DE SOLIC METAS MINICAL DE SOLIC METAS DE SOLIC METAS DENI SOLICA (SOLIC METAS DE SOLIC SERVICIO SOLIC METAS DE SOLIC SOLIC METAS DE SOLIC METAS	189.95 189.73 3625.00 247.00	24.50 95.50 39.50 39.50	POEG EXTRA THIN B7CG VERY FINE: 74CG HIDGET SEM 98CG SEMI FLUSH 99SM 23PC XIT CO 99SMM RS ABOVE I	LONG METOLE MOSE CURNION ORIF MEDICE MOSE CURNION ORIF LUGH-LUTTER CURNION ORIF LUGH-LUTTER CURNION ORIF LITERS TILERS SCHEDUM-MUTORIVERS UITERS TILERS SAND SULPER INCO- MER SET 2 PHILLIPS & BLOTTER R. LERG LUTTERS DELIVER CARE FR. LERG LUTTERS DELIVER CARE (R. STRIPPER NAL BIZES DELUXE MOLSTER	REBULAR SALE 11.69 10.50 10.34 9.50 11.77 10.50 9.52 8.50 79.50 69.50 104.14 89.50 14.07 14.50 43.31 39.50
-	DEJ ANTENNA TUNERS SKI/ROLLER IND/CTOR/JOOK/LOAD/HTR/SALUN SOON TURER/SHE HATTITE/LOAD/ANT SH/SALUN 10. SOON TURER/SHE HATTITE/LOAD/ANT SH/SALUN 14. SOON TURER/SHE HATTITE/ANT SH/SALUN 14. SOON TURER/ANTERNA SH/TON VERSA TURER/CORF/ROW HER/SHALUNCE (LNES)	REBULAR 319. 93 139. 93	SALE 263.30 176.30 99.30 79.30 54.30	SHORT HOLE HOURT 19/8 M LH-BIK 3/4 IN HOLE HIT Z/4 MAVE FOR LH-HTH-450 450 HIT HOUNT GAIL ART I LH-450 A50 HIT HOUNT GAIL ART I LH-450K 3/4 IN HOLE HOUNT GAIL ART I LH-450K 3/4 IN HOLE HOUNT GAIL ART I LH-191 HOMENTIC BASE FOR LH HOUNT I LH-191 HOMENTIC BASE FOR LH HOUNT I LH-191 GUARTER MAVE MILIT FOR WAF/LMI	FOR 220 144/220/450 FOR 450 FOR 450 MIENNO FIR LH HT	16.50 46.50	33. 50 16. 50 37. 50 39. 50 33. 50 16. 50 3. 50	TRAC ELECTRONICS		BALE	THE TI II PC KITTER TO THE TI II PC KITTER TO THE T	MR SET 2 PHILLIPS 4 BLOTED F PLIES STEED F PLIES STEED FROM THE STEED SELVE STEED SELVE STEED SELVE SE	
3	W MILLER	REGULAP 872.50 461.25		UP-R 3/A IN HOLE POUNT RIT FOR LIN- HATP REPLACEMENT HAUPF FOR LIN-150 (LIN-0C BUTTER CLAMP HOUNT FOR LIN AN LIN-150/20 ETC COL LORLY (HAMP MO LIN-450 COIL, AND WHIP ASSEMBLY LARGEEN GUICK MOUNT	rentenna zh LH-220 (TENNA TRCLUDED)		7.50 9.50 16.50 23.50 29.50	TE-122 DOWN ELECTRONIC ENTYS TE-123 DOWN ELECTRONIC ENTYS TE-124 DELUIS CHOR ELECTRONIC EXTEN TE-126 TERMON TRANSVORTOR TE-126 TERMON TRANSVORTOR TE-127 DAVID TRANSVORTOR TE-127 DAVID TOWN ELECTRONIC EXTEN TE-127 TRANSVORTOR TE-128 TRANSVORT	REGULAR 43, 93 33, 93 63, 93 73, 93 89, 93 125, 93 89, 93 117, 93	52.50 62.50 71.50 83.50 119.50 83.50 119.50		YAESU	310.30
	1-5500 2.5 SM NUTS ANT TOW 3-10met; PMM/SMR HTT MM-1001 500-410 MW TWA HTT WW TWA HTT SMR HTT MM-1001 500-410 MW TWA HTT MM-1001 500-410 MW TWA HTT MM-1001 FMM-1001	195. 75 218. 75 185. 75 28. 68 89. 25	124.50 173.50 147.50 23.50 68,50	DH-100 HI-GUALITY TWO-MAY RADIO BL HH-100A RADIO PRITION OF MOUNT ON DH-100V VENICLE PORTION OF MOUNT ON CH-100V KEY LOOK SYSTEM FOR OH-100 CH-100Y GROVIDES TWO ADDITIONAL COR	IDE HOUNT Y NLY	36.00	SALE 34.30 19.50 17.50 15.50 4.50	UNAD ILLA/REYCO		SALE 149.50	F1-902DH 160-10 FV-901DH SYNN V	ECTRONICS METER XEVE W/MEMEDRY AND KEVER TOUCH PHONE PATCH PERMER METER W/2HTR MODULE	REGULAR SALE 1535.00 1249.30 415.00 365.50 199.00 186.30 76.30
3	W MILLER FILTERS 3141 300 PPC, Den Page 3700 page 11m2 506. 3 SECTION LE POBELLING FILTER 300P ME 507. 5 SECTION LE POBELLING FILTER 300P ME 513-11 5 SECTION 15 MP AS ABOVE 507 513-12 45 ABOVE 75/75 0-995 513-17 45 ABOVE 75/75 0-995	REBULAR 46.50 19.00 34.65 96.00 46.00	5ALE 29,50 11.30 20.50 59.50 59.50	ROHN TOWER 200 10 FT TOWER SECTION 2546-3 TOP SECTION W/SUPPORT TUBE 2546-4 TOP SECTION W/SUPPORT TUBE	2 3/4" 00 E TOP	83.50 83.50 23.95	SALE 43.50 62.50 62.50 20.50	M280 SMLUN 1-1 2KM 3-40 M42 BALUN M280 BALUN 4-1 AB RIGUYE FOR FOLDED DIPOLES M28UJ/M2VS AM1 5 SAND ANTENNA KIT 110 FEET LENGTH	NE GUL AR	SAL E 17.30 17.50 34.50	SP-901 REMOTE S FTV-901R TRANSV ANTR HODULE HOE 70CH HODULE HOE YO-901P HONITOR YR-901 CM RTTY YK-901 ABC11 KE	PEAKER BETER MYMTR MODULE BLE FOR FTV-90;8 KLE FOR FTV-90;8 1 SECRE MYPANDAPTER READER (V)DEO MONITOR EITRA) VEDARO	184.00 186.30 76.30 35.30 389.00 343.30 110.30 255.00 231.30 730.00 443.30 173.00 163.50 1149.00 999.30
	ROBOT	18.50 18.50 18.50	11.50 11.30 11.30	SBH-250 HINNED SHORT BHISE FOR CON- PPC-255 CONCRETE BHISE PLAYE SHH-255 HINNED DOWNEY'S BHISE PLAY 3/43/27PP BIR PIN NEEDED MITH CD 1/23/27PB BIR PIN NEEDED MITH CD 1/23/27PB BIR PIN NEEDED MITH CD FR-750 PLAY ROOF POWNT PR-750 PEAK ROOF POWNT	EMETE EMETE BABES RE PLATE	23. 95 49. 50 44. 50 83. 50 47. 00 39. 00	20.50 40.30 36.50 68.50 4.50 4.50 39.50 33.50	######################################		SALE 31.50 28.50 27.50 26.50 22.50 35.50 33.30 43.50	FF-107H E60/10 FF-107E EXTERNAL FF-107 INTERNAL FC-107 ANTERNAL FV-107 EXTERNAL SP-107P SPEALER SP-107 EXERNAL CTU-107W YEAR	MINISTER STANDARD AND AND AND AND AND AND AND AND AND AN	1147.00 999.50 145.00 135.50 139.00 131.50 150.00 140.50 150.00 140.50 65.50 29.50
40 80 5A VC	OBOT REBEARCH BLOW BEAN TV LOWERTER CHAPTY KEYBOND SHILL SCHEEN MEMORY ETC ON WHITE Y BLOW BAN MONTON HOUSE BAN TELEVISION CAMERA ALOMAR ENG	REGULAR 793.00 895.00 245.00 293.00	SALE 699.30 799.30 199.30 249.30	RP-250 ROTER POST 86-256 GUZ SRACKET METH TORQUE AND 86-256 GUZ SRACKET METH TORQUE AND 86-250 GUZ SRACKET METH TORQUE AND 16-250 GUZ SRACKET AT TO 18-50 BUSHIND FOR 2580-3 18-51 TR-ST TR-ST BLAR BUSH 18-51 TR-ST BLAR BUSH	20. 49 1E:	27.30 17.00 23.93	7, 50 13, 50 24, 50 13, 50 20, 50 5, 50 33, 50 29, 50 143, 50	OWN GORDEN ENG Den 00 MIR BUTCH 130 FT B		43.30 37.30 39.50 39.50 12.50 19.30 4.50 4.50	FT-1012D 160-10 FV-1012 E3TERNA DC-1012D 3TERNA DC-1012D 3C COM AH-1012 FM LBHIT FM-1012 FM LBHIT FT-707 80-10 HE FV-707DM MEMORY	HTM ECON DIGITAL OFF WARC L VFD WESTER FOR FILIDID R COMPACT XCVM FOR MODILE/BASE 70CAN VFD	925.00 268.50 923.00 799.50 173.00 162.30 60.50 27.50 56.50 810.00 699.50 279.00 248.60
RX VL VL LA		REGUL AR	SALE 59.50 79.50 79.50 77.50 59.50	MF-290 MORK PLATFORM EF-24-5 ERRICTION FIXTURE 506 BUY LINE INSULATOR MODO 10 FT STEEL MAST 2 INCN DD MODOW 10 FT STEEL MAST 12 INCN DD MODOW 10 FT STEEL MAST 12 INCN DD MODOW 10 FT STEEL MAST MEANY MALL 1/A 1h THINNES FOR BUY MOLE STEEL THOMAS FOR BUY JOHN TO STEEL THOMAS FOR BUY MOD STEEL THOMAS FOR BUY	2 1N 00	34.00 193.00 27.95 49.50	29.50 143.50 3.50 24.50 41.50 0.50 10.50 14.50	PORCELAIN DOB BONE IMBLATORS PAIR VIBROPLEX		1.50	FP-707 AC POMEN FC-707 ANTENNA MMB-2 MOBILE BO XFB. PMC 600 HZ XFB. PMCN 350 HZ XFB. PMCN 350 HZ XFB. PM AM FILTE YM-77 LIGHTMEID	ISJEPLY TUMBER ACKET FILTER FOR HE RIGS CM FILTER FOR HE RIGS R FOR HE RIGS R FOR HE RIGS HITMLER FOR COMMISSUIP	162.00 152.50 127.50 20.50 43.50 90.50 43.50 19.50
LO	sugario .		10.50 10.50 97.50 97.50 59.50 129.50	379 TB ELZ TUPOGLICKLE EYE AND JAM- 3716 EHG BUY MINE 3714 STEEL PER 250-3007 BO FT TOMER PACKAGE BITH 250-30077B BO FT TOMER PACKAGE BUT TRT-36 3 FT STEEL TRIPDO TRT-60 3 FDOT TRIPDD BTEEL TRT-112 10 FOOT TRIPDD BTEEL	100 FT HOUSE BRACKET TED	410.25 660.05	19.50 299.50 499.50 12.50 17.50 29.50	VINEORI EX	PEGULAP 65. 95 56. 95 65. 95 36. 95	BALE 59.50 52.50 59.50	#TH-240 DUARTS YE-200 200M 5MR YE-2000 2000M 5 YP-1502 DUMMY L YC-1000L LOSSIN FA-9 COOLING FA FRE-2700 DISITE FU-2700 MEMORY	MUMICU CLOCK VANTITHE TER SOOD TO 150MHZ AMP/MATTHETER SOOD TO 60MHZ GAD MATTHETER O DAY N PROCESSOR N A 5/MH VLF TO 30MHZ ROVE LEVIT	49.50 79.50 95.50 135.95 126.50 1800.00 1371.50 22.50 549.00 499.50
	CUSTICIO CORPORA CUBHCRAFT 50/220/430 ANTE	MOITA		SING-TON HITMEND SHOTH SIDE FOR COM- STREET, STATE SHOW SHOW SHOW SHOW SHOW SHOW SHOW SHOW	FT (2 NEEDED) AND EQUALIZERS AVE ZOX	39. 95 22.95 0 37. 95	33.50 9.50 19.50 0.50 29.50 4.50 6.50	CHAPTON MUTOWATC KEY CHAPTON MUTOWATCK KEY CHICKEN STANDARD KEY LIGHTING STANDARD KEY LIGHTING STANDARD KEY VIBRO-KEYEN STANDARD KEYEN KEY VIBRO-KEYEN STANDARD KEYEN KEY VIBRO-KEYEN STANDARD KEYEN KEYEN KEY VIBRO-KEYEN STANDARD KEYEN KEYEN KEYEN KEY VIBRO-KEYEN KEYEN	56.95 97.95 87.95 56.95 69.95 56.95	BALE 39, 50 52, 50 59, 50 62, 50 62, 50 62, 50 62, 50 52, 50 59, 50	FRI-7700 ANTENN FF-5 VLF LOM PA DC-7700 DC ADAP FRV-7700 119-13 YE-7A HAND HID VD-148 DESK HID VH-34 DESK HID	A TUNER AS FILTER TER KIT IO THIS CONNERTER FITOIZE HITLE FOR FFTIOIZE MIZLE FOR 107/707	149.00 140.50 59.30 20.30 8.50 149.00 140.50 17.50 32.50 31.50
27 41 42 43 44	DUSTICIPACITY SO/220/430 ANTS 90 309-237 HT CECHNI DESC 17-88 & ELDRICH 1.7 MACHONITH BERN 6 METERS 17-88 & ELDRICH 1.7 MACHONITH BERN 6 METERS 18-10-10 METERS 18-10 ME	REGULAR 99.95	SALE 74.50 182.50 32.50 39.50	FIGHN FOLLDOVERS FK2548 48 F007 250 F0LDOVER TOMER FK2548 68 F007 250 F0LDOVER TOMER FK2548 68 F007 250 F0LDOVER TOMER			SALE 749.50 849.50 879.50	VIC-20 MICROCOMPUTER VIC-20 HOW COMPUTER 4K GRAPHICS/COLOR BASIC	REBULAA 299.50 395.00	SALE 239.30 75.30 329.50 39.50	YM-35 SEAN HIC YM-36 MAND HIC YM-37 HAND HIC YM-38 DESK SCAN FT-ONE ALL SANC XFB. 9KC 600HZ 6 XFB. 9KC 300 HZ XFB. 9KA 300 HZ	TABLE PARTS FERRET PARTS FER	70.50 20.50 10.50 39.50 2400.30 49.50 49.50
A5	81-2208 220-225 HUZ RINGO RANGER 91-4508 430-470 HUZ RINGO RANGER 932-201 432 RHZ 20 ELERENT THIST BEAM 950-3 50 HUZ S ELERENT BEAM 950-5 50 HHZ S ELERENT BEAM 950-5 50 HHZ S ELERENT BEAM 950-6 50 HHZ S ELERENT BEAM 950-11 432 FHZ S ELERENT BEAM 950-11 432 FHZ S ELERENT BEAM	239, 95 36, 95 32, 95 44, 95 49, 95 59, 95 59, 95 109, 95 44, 95	28.50 37.50 41.50 50.50 50.50 64.50 92.50 37.50 58.50 50.50	BHURE MICROPHONES 4440 DUB. IMPEADENCE DESK HIC M/C 5267 DYMMIC MPLIFIED DESK HIC 404C CONTROLLED MARRETIC MARR HIC		PEULL AR 62.00 87.00 46.00	SALE 37.50 79.50 42.50	VICTIO DE METENY ELPANDER CARTRIDUE VICTOTA BRAZZA TERPUNAL INTERFACE VICTOTA BRAZZA TERPUNAL INTERFACE VICTOTA BRAZZA TERPUNAL INTERFACE VICTOTA VICTO SERVE ERPANDER VICTOR VICTOTA VICTOR NACINE ERPANDER MONTOR VICTOR VICTOR NACINE LANGUAGE MONTOR VICTOR VICTOR VICTO		39.50 39.30 49.50 99.50 49.50 39.50 59.50 79.50	REFOUNDED BOOM HE RAM LINET HEMORY HY-OME CURTIS E DC CASE FV-101DM SYNN 1 FT-180 HE BOLLO	6 POLE 3RD IF FILTER FOR FT-ON MARCHUP BOARD FOR FT-ONE OWA KEYER UNIT FOR FT-DNE LE FOR FT-ONE CAMPING BENDRY VFO FOR FT-1012E 5 STATE ETAL CONTROLLED KCVR	#E 44.50 17.50 47.50 47.50 14.50 0 359.00 314.50 895.00 789.50
01 A6 A5 A4 A2 A2		50, 95 40, 93 40, 95 109, 95	41,50 92,50 24,50 24,50	BONY BHORTWAYE 107-2001 DEN COMD RCWF/D181TAL TU 107-3800W 31 BAND/D181TAL D195/AV 107-3800 7 REN COMPACT SM/AM/L 107-3M HIGH DUALITY AM BEGADEST 107-7780 AM/FM/BETNER/TV SQUAD P	" M/LCD/9CAN/HEH /GEN COVB RCVR IGH OUALITY RCVR RECEIVER W/FH ORTABLE RCVR	REGULAR 349.95 699.95 159.95 89.95	SALE 299.50 599.50 140.50 72.50 58.50 1595.50 179.50	VICTORS DATESTATE THE RECORDER FOR VICTOR DE V		99. 50 59. 50 59. 50 79. 50 29. 50 29. 50 29. 50 29. 50 29. 50 59. 50 59. 50 14. 50 9. 50 24. 50	FT-20ER 2 HTS 6 FMB-2 BATT FACE VM-24A SPEAKER NC-7 BASE DWARE	F / LIMF SYMM MALKIE LCD MEMORIES TTP SCA C OF FT-208F HIG EFA COMMONDED	REGULAR SALE 359.99 319.30 27.30 39.50 99.50 99.50 39.50 39.50
A4 A4 A5 A4 A4 A4	561-58 5TK KI F FOR 2 450-6 OR 450-10 1-18K 5TK KI F FOR 2 450-11 30-444 5TK KI F FOR 4 4430-11 149-494 5TK KI F FOR 4 4430-11 149-494 5TK KI F WETIGHE, FOR 2 4220-11 149-494 5TK KI F WETIGHE, FOR 2 4440-6 OR -11 15-220 220 0HI BINSO WARKER 16-220 220 0HI BINSO WARKER	29.95 139.95 39.95 44.95	24.50 26.50 24.50 113.50 34.50 34.50 34.50	ICF-6500H AM/FH/SH LCD DISPLAY AC	/DC ALL BANDS	199.95	SALE 97.50	VIZZZ VICTERM) TERMINAL ERLATOR VLIGI INTRODUCTION TO DESPITION VLIGI INTRODUCTION TO DESPITION (SOCIAL VLIGI INTRODUCTION TO DESPITION (SOCIAL VICTORY) VICTORY OF PRODUMENTS REPERENCE QUIDE (SOCIAL VICTORY) VICTORY OF STANDARD REPERENCE QUIDE (SOCIAL VICTORY)	599.99	9.50 24.50 24.50 3.50 16.50 499.50	PA-3 HOBILE ADM LCC-8 LEATHER (FT-290R ALL HOE NC-119 WALL CHE LCC-90 CARRY C NICD NICAD C C FT-720RVH 25W 2	PTER CHARGER ASSE 2 MATT 2HTR PORT/MOBILE XCVR MINER SE LLLS MITS FIT MOBILE SCAN MEMORY	39.50 35.50 35.50 39.00 38.50 38.50 3.75 427.00 275.50
AF AF AF AF	12 - 12 - 12 - 12 - 12 - 12 - 12 - 12 -	39. 95 21. 95 21. 95	22.50 29.50 29.50 29.50 29.50 14.50 14.50 26.50 36.50 129.50 89.50	MH-1 PORT STERED CAUSETTE MYLIDAT MH-2 ULTRA DRALL AS ABOVE PLUS AD TCB-310 PORT STERED/CIST MAY HOSE H-1000 HICHO CARETTE STERED RECOR SHY-40M RH MALKARN STERED/LIGHT MO	PLAY/HOBET T HEADSET	179, 95 199, 95 89, 95	157.50 174.50 96.50	Volenta PRODUCTS			FT-480H 2 HTR 8 FT-127RA 220 FF FT-127 12 CHANN FY-680R 9YNN AL FT-780H 430-446 FT-720RU 440-45 FF-90 MATCHING	IYAN HELLTI-MODE KEVR I SYAN MEMORY BEANNING EL 220 PH KEVR I MIDDE & MITH KEVR 1942 STAN PELLTI-MODE 0 FH SYAN KEVAN MEMORY SCAMMING SEMPLY NO MODION	3.50 429.00 275.50 529.00 455.50 479.00 422.50 299.00 249.50 520.00 458.30 783.00 a91.50 449.00 299.30 95.50
_	LIBUCRAET HE ANTENNAG	169.95 REGULAR 229.95				REGUL AR 87.75 77.75	SALE 74.50 82.50 29.50	578 MHIP COLLAPSIBLE 19" WHIP FOR 2 METER WALK! 2M HINI-DUK 2 METER HINI-DUK ANTENNA BMC	REBULAR ES 14.75 12.75 84.75 124.75 229.75 12.50	24.30 11.30 9,30 79.30 112.50 185.30 9.50	SC-1 STATION CO FSP-1 NEMOTE SH FP-12 12 12VDC YM-39 SCAN KEVE YM-48 TONE ENCO 720-RVM 2 MTR 2 720-RV 70CM 10 S-72 SMITCH ROW	NEW ALLEST WHEN MALEST COMMENTED TYP SCA OF 17-200E OF 17-200E OF 17-200E OF 18-20E OF 18-20E	9.500 427.00 273.50 427.00 423.50 477.00 423.50 477.00 422.50 576.00 422.50 776.00 423.50 776.00 423.50 776.00 176.50 1776.50
83 84 87 87 80	1	PEGLAP 229. 93 299. 95 42. 95 47. 95 77. 93 79. 93 119. 93 1299. 95 339. 95 139. 95 129. 95	SALE 177.50 219.50 37.30 37.30 59.50 89.50 89.50 97.50 224.30 242.30 179.30 104.50 97.30 89.50	TELLER HEADGETS PRO-COMP 300 LET HAT SOON HILL SEP- PRO-COMP 300 NO. ELT HAT SOON HILL SEP- PRO-COMP 300 NO. ELT HAT SOON HILL SEP- SET 1 FOOT SMITCH FOR PROCOMP 14-AD MILL SEP- SET 1 FOOT SMITCH FOR PROCOMP 14-AD MILL SEP- SET 1 FOOT SMITCH FOOT SEP- SEP- SEP- SEP- SEP- SEP- SEP- SEP-	6 3-20 0++	29, 70 44, 95 49, 00	15.50 16.50 14.50 25.50 37.50 40.50 24.50		12.50	9,50 SALE 499,50 499,50	PRS-3 RF DECK F E-725 SHORT CAS E-72L LONG CAS HMS-11 HOSILE FL-2010 10 WAT FT-708R 70CH S FT-690R SIE HES	KIBILE MOUNT LE RACKET AND ADPATER FOR 290R AMP FOR 290W (FITS MMB-11) NN MANDWELD 480-450WN) SATTACHO ER SYMN PORTABLE MELTI-MOUNT	8.50 35.50 40.50 14.50 77.50 8 359.00 314.50 379.00 334.50
20 20 13 13 10	14 2 28 PHZ RIMBO VERTICAL	299, 95 339, 95 139, 95 129, 95 119, 95	224.50 242.50 179.30 104.50 97.30 89.50 74.50	MODEL				DESCRIPTION			QTY	UNIT PRICE	PRICE
			5ALE 82.30 67.30 67.30 198.30 24.30 37.30										
22 A1 A1 A1 A1 AR	USB-LEPART 2 METER ANTENNA 49 144-15, 10 15 ELDRIN 40 145-15, 10 15 ELDRIN 40 145-15, 10 15 ELDRIN 40-16, 10 145-15, 10 15 ELDRIN 40-16, 10 145-15, 10 15 ELDRIN 40-20, 10 ELDRI	269,95 32,95 49,95 79,95 139,95 49,95	198.30 24.50 37.30 104.50 37.30 44.50 67.50 67.50 22.50 27.50 37.50	1				arged catalog-Free with eve e items may be higher in re		-			
AL AL DI DI	47-99 STATE OF SECTION 18131 PROSESSES AT 18131 PRO	37. 75 89. 75 27. 73 34. 75 49. 95 79. 95	72.50 27.50 37.50 39.50 20.50 225.50	NAME		-				٨		SHIPPING	3.50
PD PD A1	K-140 GTK KIT FOR 2 DX-120 -2 FOMER DIVIDER 2 BIOTHERS -4 FOMER DIVIDER 4 BIOTHERS 4-SK STK KIT FOR 2 147-4 VPK 48 ABOVE VERTICAL	149, 95	20.50 225.50 149.50 29.50 36.50 24.50 34.50 24.50	CITY				STATE	ZIF	•	NO SALI	ES TAX IN NH	0
A1 A1 A1 A1	#75K STR KIT FOR 2 147-11 47-PPA AB ABOVE VERTICAL 1-BK: STK KIT FOR 2 144-11 7-BK: STK KIT FOR 2 144-17 K-144 STK KIT FOR 4 A144-17	179,95	24.50 34.50 24.50 24.50 134.50	СН	ECK			MASTERO	ARC)		TOTAL	VISA
			SALE 410.30 299.30 69.50 79.30	SIGNATURE					XP [F WITHOUT NO	TICE
CN- AF- RF- DN- DN-	M-30 ABDIG ACTIVE TILL COURTE PI C COPPET SECT 73.00												
CS- CS- RF-	-7208 CN-6209 M/LARGE METER BOTH GO TO 2 KM -201 2 POS CORE SMITCH 28M SOORH? -401 4 POS CORE SMITCH 50 DE 180LATION -440 RF SPEECH PROC METERED SAIN AND OUT CNTL	155, 75 193, 75 218, 75 28, 88 89, 25 178, 50	124.50 147.50 175.30 23.30 71.30 142.50		11		J-111					883-5005	

size, smaller price!

The TR-2500 is a compact 2 meter FM handheld transceiver featuring an LCD readout, 10 memories, lithium battery memory back-up, memory scan, programmable automatic bandscan, Hi/Lo power switch and built-in sub-tone encoder.

TR-2500 FEATURES:

- Extremely compact and light weight 66 (2-5/8) W x 168 (6-5/8) H x 40 (1-5/8) D, mm (inches), 540 g, (1.2 lbs) with NiCd pack.
- LCD digital frequency readout.
- Ten memories includes "MO" memory for non-standard split repeaters.
- Lithium battery memory back-up, built-in, (est. 5 year life).
- Memory scan.
- Programmable automatic band scan allows upper and lower frequency limits and scan steps of 5 kHz and larger (5, 10, 15, 20, 30 kHz ... etc) to be programmed.



CONVENIENT TOP CONTROLS



- UP/DOWN manual scan.
- Repeater reverse operation. 2.5 W or 300 mW RF output. (HI/LOW power switch)
- Built-in tunable (with variable resistor) sub-tone encoder.
- Built-in 16-key autopatch.
- Slide-lock battery pack
- Keyboard frequency selection.
- Covers 143.900 to 148.995 MHz in 5 kHz steps.
- Optional power source, MS-1 mobile or ST-2 AC charger/ power supply allows operation while charging. (Automatic drop in connections.)
- High impact plastic case
- Battery status indicator.
- Two lock switches for keyboard and transmit.

Standard accessories:

- Flexible rubberized antenna with . BNC connector.
- 400 mAH heavy-duty Ni-Cd battery pack.
- AC Charger.



Optional accessories:

- VB-2530 25 W RF Power amp. BNC-BNC cables, and mounting
- bracket, supplied.
 MS-1 13.8 VDC mobile stand/ charger/power supply.

Optional accessories:

- ST-2 Base station power supply and quick charger (approx 1 hr.)
 TU-1 Programmable "DIP switch"
- (CTCSS) encoder.
- SMC-25 Speaker microphone.
- · LH-2 Deluxe leather case.
- PB-25 Extra Ni-Cd battery pack, 400 mAH, heavy-duty.
- BT-1 Battery case for AA manganese or alkaline cells.
- BH-2 Belt hook.
- · WS-1 Wrist strap.
- · EP-1 Earphone.

WOOD 2m ALL MODE TRANSCEIVER TR-9130

All mode (FM/SSB/CW) 25 watts, plus...!!!

The TR-9130 is a powerful, yet compact, 25 watt FM/USB/LSB/ CW transceiver, featuring six memories, memory scan, memory back-up capability, automatic band scan, all-mode squelch, and CW semi break-in. Available with a 16-key autopatch UP/ DOWN microphone (MC-46), or a basic UP/DOWN microphone.

TR-9130 FEATURES:

 25 Watts RF output on all modes, (FM/SSB/CW).

- · FM/USB/LSB/CW all mode. The mode switch, with the digital step (DS) switch, determines the size (100 Hz, 1 kHz, 5 kHz, 10 kHz) of the tuning step
- Six memories. On FM, memories 1-5 for simplex or ±600 kHz offset, using OFFSET switch, Memory 6 for non-standard offset. All six memories may be simplex, any mode.
- Memory scan. Scans memories in which data is stored.
- Internal battery memory backup, using 9 V Ni-Cd battery, (not KENWOOD supplied). Memories are retained approx. 24 hours, adequate for the typical move from base to mobile. External back-up terminal on the rear.
- Automatic band scan. Scans within whole I MHz segments (ie., 144.0-144.999 MHz).
- Dual digital VFO's.
- Transmit frequency tuning while transmitting, for OSCAR operations.



Optional accessories:

- KPS-7 DC power supply for TR-9130 base station operation. 7 A intermittent, 6 A continuous protection circuit built-in.
- SP-40 compact mobile speaker. Only 2-11/16 W x 2-1/2 H x 2-1/8 D (inches). Handles 3 watts of audio.
- TK-1 AC adapter for memory back-up (not shown).
- Squelch circuit, all modes (FM/SSB/CW)
- Repeater reverse switch.
- Tone switch.
- CW semi break-in circuit with sidetone.
- Digital display with green LED's.
- Compact size and lightweight. 170 (6-11/16) W x 68 (2-11/16) H x 241 (9-1/2) D mm (inch). 2.4 kg (5.3 lbs.) weight.
- Covers 143.9 to 148.9999 MHz.
- HI/LOW power switch. 25 or 5 watts on FM or CW.
- Transmit offset switch.
- High performance noise blanker.
- RF gain control.
 RIT circuit.





"Top-notch"...VBT, notch, IF shift, wide dynamic range

The TS-830S has every conceivable operating feature built-in for 160-10 meters (including the three new bands). It combines a high dynamic range with variable bandwidth tuning (VBT), IF shift, and an IF notch filter, as well as very sharp filters in the 455-kHz second IF.

TS-830S FEATURES:

- LSB. USB, and CW on 160-10 meters, including the new 10, 18. and 24-MHz bands Receives WWV on 10 MHz.
- Wide receiver dynamic range. Junction FETs in the balanced mixer, MOSFET RF amplifier at low level, and dual resonator for each band.
- Variable bandwidth tuning (VBT). Varies IF filter passband width.
- Notch filter high-Q active circuit in 455-kHz second IF.
- IF shift (passband tuning)
- Noise-blanker threshold level control

- Built-in digital display. (fluorescent tube), with analog dial.
- 6146B final with RF negative feedback. Runs 220 W PEP (SSB)/180 W DC (CW) input on all bands.
- Built-in RF speech processor.
- Narrow/wide filter selection on CW
- SSB monitor circult.
- · RIT and XIT (transmitter incremental tuning

Optional accessories:

- SP-230 external speaker.
- VFO-230 external digital VFO with five memories, digital display.
- VFO-240 external analog VFO.
- AT-230 antenna tuner.
- YG-455C (500 Hz) or YG-455CN (250 Hz) CW filter for 455 kHz IF.
- YK-88C (500 Hz) or YK-88CN (270 Hz) CW filter for 8.83 MHz IF.
- · KB-1 deluxe heavyweight knob.



"Small talk"...IF shift, Processor, N/W switch, affordable.

A compact, all solid-state HF SSB/CW transceiver for mobile or fixed base station, covering 3.5 to 29.7 MHz.

TS-130SE FEATURES:

- 80-10 meters including the new 10, 18, and 24 MHz bands. Receives WWV on 10 MHz
- TS-130SE runs 200 W PEP/160 W DC input on 80-15 meters, 160 W PEP/140 W DC on 12 and 10 meters. TS-130V version at 25 W PEP/20 W DC. all bands. also available.
- · Digital display, built-in.
- · IF shift circuit.
- Speech Processor, built in.
- Narrow/wide filter selection on CW and SSB with optional filters.
- Automatic SSB mode selection (LSB on 40 meters and below. USB on 30 meters and up). SSB reverse switch provided.
- RF attenuator, built-in.
- Final amplifier protection circuit assures maximum reliability.

Output power is reduced if abnormal operating conditions occur. For very severe operations, optional cooling fan, FA-4, is available. TS-130S, with FA-4 installed, also available.

- Effective noise blanker.
- Dimensions: 3-3/4 H x 9-1/2 W x 11-9/16 D (inches). Weight: 12.3 lbs.
- Other features: VOX, CW semi break-in with sidetone, one fixed channel, and 25 kHz marker.



Optional DFC-230 Digital Frequency Controller

Frequency control in 20-Hz steps with UP/DOWN microphone (supplied with DFC-230). Four memories and digital display. (Also operates with TS-120S, TS530S, and TS-830S.)

Optional accessories:

- PS-30 matching power supply (TS-130SE).
- KPS-21 power supply (TS-130SE).
- PS-20 power supply (TS-130V).
- SP-120 external speaker.
 VFO-120 remote VFO.
- FA-4 fan unit (TS-130SE)
- YK-88C (500 Hz) and YK-88CN (270 Hz) CW filters.
- · YK-88SN (1.8 kHz) narrow SSB filter.
- AT-130 antenna tuner.
- MB-100 mobile mounting bracket.



RADIO BOOKSHOP



Think Antennas

VHF ANTENNA HANDBOOK—The new VHF Antenna Handbook details the theory, design, and construction of hundreds of different VHF and UHF antennas ... a practical book written for the average amateur who takes joy in building, not full of complex formulas for the design engineer. Packed with fabulous antenna projects you can build. BK7368 \$5.95.*

PRACTICAL ANTENNAS FOR THE RADIO AMATEUR—A manual describing how to equip a ham station with a sultable antenna. A wide range of antenna topics, systems, and accessories are presented giving the reader some food for thought and practical data for construction. Designed to aid the experienced ham and novice as well. Only BK1015 \$9.95.*

73 DIPOLE AND LONG-WIRE ANTENNAS—by Edward M. Noll W3FQJ. This is the first collection of virtually every type of wire antenna used by amateurs. Includes dimensions, configurations, and detailed construction data for 73 different antenna types. Appendices describe the construction of noise bridges, line tuners, and data on measuring resonant frequency, velocity factor, and swr. BK1016 \$5.50.*

ALL ABOUT CUBICAL QUAD ANTENNAS (2nd edition)—BK1196—The "Classic" on Quad design, theory, construction, and operation. New 2nd edition contains new feed and matching systems and new data. \$5.95

BEAM ANTENNA HANDBOOK (New 5th edition)—BK1197—Yagi beam theory, construction and operation. Information on wire beams, SWR curves and matching systems. A "must" for serious DXers. \$5.95

VHF HANDBOOK FOR RADIO AMATEURS — BK1198—Contains information on FM theory, operation and equipment, VHF antenna design and construction, satellite-EME, and the newest solid-state circuits. \$6.95

THE RADIO AMATEUR ANTENNA HANDBOOK—BK1199—All about wire antennas, beams, tuners, baluns, coax, radials, SWR and towers. Clear and complete information. \$6.95°

SIMPLE, LOW-COST WIRE ANTENNAS FOR RADIO AMATEURS—BK1200—All new data and everything you want to know about low-cost, multi-band antennas, inexpensive beams, "Invisible" antennas for hams in "tough" locations. \$6.95*

ALL ABOUT CUBICAL QUAD ANTENNAS (2nd edition)—BK1196—The "Classic" on Quad design, theory, construction, and operation. New 2nd edition contains new feed and matching systems and new data. \$5.95*

Use the order card in this magazine or itemize your order on a separate piece of paper and mall to: 73 Radio Bookshop • Peterborough NH 03458. Be sure to include check or detailed credit card information. No C.O.D. orders accepted. All orders add \$1.50 handling first book, \$1.00 each additional book, \$1.00 per book foreign airmail. Please allow 4-6 weeks for delivery. Questions regarding your order? Please write to Customer Service at the above address. (Prices subject to change on books not published by 73 Magazine.)

Radio Bookshop

NEW from



THE NEW WEATHER SATELLITE HANDBOOK



BY DR. RALPH E. TAGGART

Here is the completely updated and revised edition of the bestselling Weather Satellite Handbook-containing all the information on the most sophisticated and effective spacecraft now in orbit. Dr. Taggart has written this book to serve both the experienced amateur satellite enthusiast and the newcomer. The book is an introduction to satellite watching, providing all the information required to construct a complete and highly effective ground station. Not just ideas, but solid hardware designs and all the instructions necessary to operate the equipment are included. For the thousands of experimenters who are operating stations, the book details all procedures necessary to modify their equipment for the new series of spacecraft. Amateur weather satellite activity represents a unique blend of interests encompassing electronics, meteorology and astronautics. Join the privileged few in watching the spectacle of earth as seen from space on your own monitoring equipment. Order BK7383 \$8.95

-SAVE \$2.95

WEATHER SATELLITE HANDBOOK (first edition)

By Dr. Ralph E. Taggart WB8DQT. Valuable information in this first edition is not included in Dr. Taggart's just published book, The New Weather Satellite Handbook (see above). Chapters such as "How to Build an Electric Timer for Satellite Tracking" and "Building an Automatic Control for the Satellite Receiving Station" will no longer be available when this edition is out of print. This is a good entry level text for those discovering the exciting new use of weather satellites. Regular price: \$4.95. SPECIAL PACKAGE PRICE-BOTH BOOKS FOR ONLY \$10.95, SAVE \$2.95! (This offer available only while supplies last.) Order WS7300 and receive both editions of the Weather Satellite Handbook for only \$10.95 (plus \$1.00 shipping and handling charge).

*Use the order card in this magazine or itemize your order on a separate piece of paper and mail to: 73 Radio Bookshop ● Peterborcugh NH 03458. Be sure to include check or detailed credit card information. Add \$1.50 first book, \$1.00 each additional book, \$10.00 per book foreign airmail. Note: Prices subject to change on books not published by 73 Magazine. Questions regarding your order? Please write to Customer Service at the above address. Please allow 4-6 weeks for delivery. No C.O.D. orders accepted. For Toll Free ordering call 1-800-258-5473.

Save Money! - Call AES for Low KENWOOD Prices





@ 0.11.1 P	
TS-130S 200w PEP 8-band digital Xcvr	\$719.95
TS-130SE Same as TS-130S, less fan	699.95
TS-130V 25w PEP 8-band digital Xcvr	599.95
PS-30 20A power supply for TS-130S/SE	144.95
PS-20 4.5A power supply for TS-130V	77.95
DFC-230 Digital freq controller w/mic	289.95
SP-40 Compact mobile speaker	25.95
SP-120 External speaker	41.00
VFO-230 Digital remote VFO	309.95
VFO-120 Analog remote VFO	164.95
YK-88C/YK-88CW 500 Hz CW filter	62.95
YK-88CN 270 Hz CW filter	62.95
YK-88SN 1.8 KHz SSB filter	62.95
AT-130 8-band antenna tuner	144.95
MB-100 Mobile mount	29.95
MC-30S Lo-Z dynamic mobile mic	29.95
TS-530S 9-band digital Xcvr	\$739.95
DFC-230 Digital freq controller w/mic	289.95
SP-230 External spkr w/audio filters	71.95
VFO-230 Digital remote VFO	309.95
VFO-240 Analog remote VFO	169.95
YK-88C/YK-88CW 500 Hz CW filter	62.95
YK-88CN 270 Hz CW filter	62.95
YK-88SN 1.8 KHz SSB filter	62.95
AT-230 9-band tuner/SWR, pwr meter	194.95



7 A M M	and all
TS-660 6/10/12/15m transceiver	\$699.95
PS-20 4.5A power supply	
SP-120 External speaker	
VOX-4 VOX unit/speech processor	
YK-88A AM filter	49.95
YK-88C/YK-88CW 500 Hz CW filter	62.95
YK-88CN 270 Hz CW filter	62.95
BC-1/TK-1 Memory back-up supply	
MR-100 Mobile mount	



	- 1
TS-830S 9-band digital Xcvr	\$949.95
DFC-230 Digital freq controller w/mic	289.95
SP-230 External spkr w/audio filters	71.95
VFO-230 Digital remote VFO	309.95
VFO-240 Analog remote VFO	169.95
YK-88C/YK-88CW 500 Hz CW filt (1st IF)	62.95
YK-88CN 270 Hz CW filter (1st IF)	62.95
YG-455C 500 Hz CW filter (2nd IF)	89.95
YG-455CN 250 Hz CW filter (2nd IF)	113.00
AT-230 9-band tuner/SWR, pwr meter	194.95
SM-220 Monitor scope	\$359.95
BS-5 Panadaptor kit for TS-520/S	79.95
BS-8 Pan kit; TS-530S/830S/820S/180S	79.95
TL-922A 2kw PEP linear (Air Freight)	\$1229.95

The prices shown in this ad are suggested by the Manufacturer. On most MAJOR items you can Save Money with a Big AES® Discount. Don't wait! - Call us **TOLL FREE and get your price.**





TR-7730 25w 2m FM Xcvr w/up-down mic \$329.95 TR-7730/TTP 25w 2m FM/up-dn TTP mic ... 349.95



TR-7800 25w 2m FM Xcvr



TR-9130/TTP 25w 2m SSB/FM/CW Xcvr.... 549 95 SP-120 External speaker.....



THE BYOU ION SYNTH TOO MITTEE THE TOTAL	
PS-20 4.5A power supply	77.95
KPS-7 6A ps; TR-7730/7800/8400/9130	83.95
KPS-12 10A power supply for TR-7850	94.95
KPS-21 16A power supply	124.95
MC-46 Up dn mic; 7730/8400/9130	49.95
R-1000 200 KHz-30 MHz digital receiver	\$499.95
R-600 General coverage receiver	399.95
SP-100 External speaker R-1000/R-600	47.95
DCK-1 cable kit for R-1000/R-600	6.00
Accessories:	
MC-60-N-4 4-pin deluxe microphone	\$ 69.95
MC-60-S-6 6-pin dlx mic w/up-dwn switch	74.95
MC-60-S-8 8-pin dlx mic w/up-dwn switch	74.95
MC-50 Hi/lo-Z desk microphone	47.95
MC-30S Lo-Z dynamic mobile mic	29.95
MC-35S Hi-Z dynamic mobile mic	29.95

HC-10 Digital world clock.....

HS-4 Headphones

HS-5 Deluxe headphones.....

HS-6 lightweight headphones.....

RD-20 DC-500 Mhz 20w/50w dummy load

SP-40 Compact mobile speaker



PC-1 Phone patch...



103.95

19.95

41.95

29.95

62.95

19 95

25.95

Use your CREDIT CARD!

E-X-P-A-N-D-E-D WATS PHONE HOURS Our Milwaukee Headquarters will answer the Nationwide WATS line 1-800-558-0411 until 8 pm (Milwaukee time) Monday thru Thursday.

Please use WATS line for Placing Orders For other Information, etc. please use Regular line

HOURS: Mon, Tue, Wed & Fri 9-5:30; Thurs* 9-8; Sat 9-3 *Las Vegas & Florida stores NOT open Thursday evenings

oll Free: 1-800-558-041

In Wisconsin (outside Milwaukee Metro Area) 1-800-242-5195

4828 W. Fond du Lac Avenue; Milwaukee, WI 53216 - Phone (414) 442-4200

AES BRANCH STORES

WICKLIFFE, Ohio 44092 28940 Euclid Avenue Phone (216) 585-7388 Ohio WATS 1-800-362-0290 Outside Ohio 1-800-321-3594

ORLANOO, Fla. 32803 621 Commonwealth Ave. Phone (305) 894-3238 Fla. WATS 1-800-432-9424 Outside Fla. 1-800-327-1917 CLEARWATER, Fla. 33515 1898 Drew Street Phone (813) 461-4267 No In-State WATS No Nationwide WATS

LAS VEGAS, Nev. 89106 1072 N. Rancho Drive Phone (702) 647-3114 No In-State WATS Outside Nev. 1-800-634-6227 Associate Store

CHICAGO, Illinois 60630 ERICKSON COMMUNICATIONS 5456 N. Milwaukee Avenue Phone (312) 631-5181 Outside ILL. 1-800-621-5802



WE'RE ROLIN _418 IN CRYSTALS!

2 Meter Crystals - \$3.95 each (10 or More - \$3.50 each) **Quick Delivery**

We Stock Crystals For:

Clegg Drake Icom Kenwood Midland Regency Standard Wilson Yaesu Lafayette Tempo VHF Eng **Rolin Distributors**

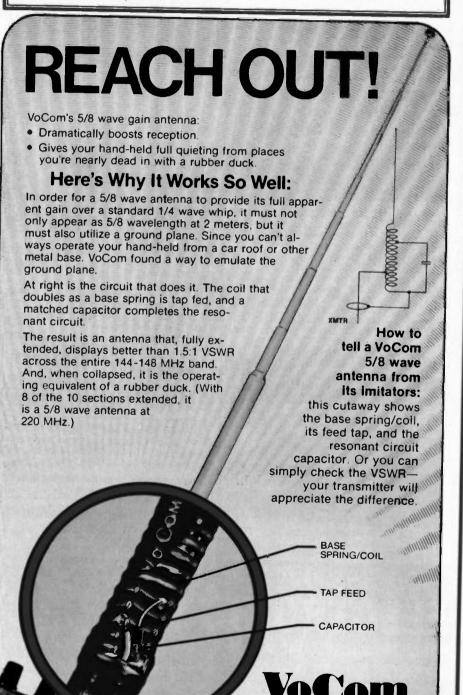
P.O. Box 436 Department 7 Dunellen, N.J. 08812

65 East Palatine Road

Prospect Heights, IL 60070

201-469-1219

(Custom Crystal Orders Accepted.) Precision Cut Land Mobiles Available



(312) 459-3680

FT101 TS520 TS820 FILTER CASCADING

Probably the most popular units ever produced, these solidly built transceivers were built to LAST. If you can live without gadgetry, why replace your reliable time-tested rig with a costly new model? Especially since you can easily make your receiver equal in selectivity and ultimate rejection to any now on the market with an inexpensive

Fox-Tango Filter Cascading Kit! CONSIDER THESE FEATURES

- Easy installation 30 minute average.
- No drilling, switching, alignment.
- · Results of 16 poles of filtering: Filter Shape Factor as high as 1.19. Ultimate Rejection better than 100dB. Works wonders on SSB; Improves CW.
- Compensates for Filter Insertion loss.
- · Complete instructions, clear diagrams.
- No RX audio impairment, TX unaffected.
- Fits all models of Series any letter.
- 10% off if any four are ordered at once.
- TS520 Series Order Kit No. 520K.....\$70 TS820 Series: Order Kit No. 820K \$70

FT101 Series (not ZD): Order Kit No. 4K ... \$75 FT101ZD Series: Order Kit No. 4K-ZD ... \$75 Prices include shipping to U.S. & Canada;

Overseas Air \$5. Florida Sales Tax: 4% All kits include a genuine 8-pole top-quality FT Filter, improved cascading/mini-amp circuit board, all needed parts, cables, and detailed instructions.

In addition to the above, Fox-Tango features cascading kits for the FT-901/2 (\$65), FR-101 (\$55), Heathkit SB104A (\$60). Also a wide line of SSB, CW, AM, and special filters for Yaesu, Kenwood, Drake R4C and 7-Line. Heathkit, and Collins 75S-3B/C.

NEW! TS830S and R820 KITS

TS830 and R820 owners who have replaced their 1st and 2nd IF filters with a Matched Pair of 2.1KHz Fox-Tango filters enthusiastically report the following:

- ... VBT now works as I dreamed it should ..." . Results are almost unbelievable . . . "
- "... Spectacular SSB RX performance ..." "....I no longer need a CW Filter.... (Names on Request)

Tests prove that high quality Fox-Tango 8pole discrete-unit Crystal Filters are notably superior to the original units, especially the modest 455KHz second IF ceramic unit. Substitution of Fox-Tango filters result in a bandwidth of 1.9KHz at -6dB, a shape factor of 1.2, and Ultimate Rejection of at least 110dB!

(Independent Report available upon request.) Regular Price: \$55+\$125=\$180+shipping INTRODUCTORY PRICE (Complete Kit). . .\$150 Includes Matched Pair of Fox-Tango Filters All cables, parts, detailed instructions

10% Quantity Discount Applies Genuine Fox-Tango crystal filters are guaranteed for ONE YEAR. Beware of cheap imitations; they are no bargain! Don't be

GO FOX-TANGO - TO BE SURE! ORDER by Mail or Telephone. Pay by Visa, MC, M.O., Check (US\$), Cash, or C.O.D. AUTHORIZED EUROPEAN AGENTS

Scandanavia: MICROTEC, Makedien 26, 3200, Sandefjord, NORWAY Other: INGOIMPEX, Postfach 24 49 D-8070, Ingolstadt, W. GERMANY

FOX TANGO CORPORATION

Box 15944S W. Palm Beach, FL 33406 Phone: 1-305-683-9587

Is this new KDK FM 2030 the best 2 meter FM radio in the world?



Let's look at some of the features . . .

- KDK continues the tradition of being the ultimate in VHF FM mobile operations. We make maximum use of multiple function, multiple shaft controls and only three sets of knobs are located on the front panel. Still many new features have been added, such as digital RIT, reverse button, memory channel readout number and more!
- The new KDK 4 bit microprocessor chip has in-house developed software which makes all these new features possible. Plug in modules are used for CTCSS tone and diode matrix duplexing
- We gave it a very heavy textured paint finish on the case and mounting bracket that is highly resistant to scratching! No more micro-thin paint finishes!
- Modern styled front panel with dials intelligently arranged so you can best utilize the multi-function, easy to handle controls.
- Good audio with the famous KDK audio output capability of 1.5 watts . . . you can't blow out our audio IC!
- •RF power is a good, clean no spurious signal of 25 watts on high and 5 watts (adjustable) on low.
- Frequency coverage 143.005 148.995 mhz. S/N better than 35 db at 1 uv input. Better than .2 uv at 12 db SINAD. Squelch sensitivity better than .15 uv. Bandwidth at -6db: ±6khz, at -60db: ±16khz. Image ratio better than 70db. Double superhetrodyne. Transmitter uses variable reactance frequency modulation with maximum deviation set at ±5khz.
- · Nicads for memory retention built in, nothing extra to buy. Disconnect the FM2030 from the power source and the memories remain!

INTRODUCTORY PRICE! Includes Tone Pad Microphone

and all accessories. Shipping: \$5.00 eastern U.S.A. \$7.50 western U.S.A.

- · Easy to use mobile mount with instant disconnect knobs for fast, simple removal. DC Cable and mounting hardware, spare fuse, external speaker plug and complete simplified instruction book includes circuit diagrams and even complete alignment instructions! No extras to purchase!
- · Control functions: Select memories, show memory channel number, or select memories and show frequency of channel, or dial frequencies with two speed selectable control. Instant choice of either 5 or 100 khz tuning steps. Programmable band scan limits and memory scan.
- Frequency shown in 5 bright LED digits. LED indicator shows when signal is received (unsquelched), LED indicator shows transmit.
- Modern LED bar meter shows signal strength of received signal and on transmit shows relative output power.
- Microphone includes tone pad, and up and down buttons to change dial frequency or memory channels.
- · A standard microphone with up-down buttons only is available separately.
- The FM 2030 is basically as easy to use as a crystal receiver with rotary switch frequency selection for full "eyes-on-the-road" mobile operation.
- · And, in case we forgot to mention it, we are proud to continue our famous KDK quality and ruggedness!
- Smaller case size: 55mm (2 3/16") high, 162mm (6 3/8") wide, 182mm (7 3/16") deep.

NOW YOU HAVE JUST SOME OF THE FEATURES . . . IT'S UP TO YOU TO DECIDE!

WRITE FOR BRDCHURE - DEALER INQUIRIES INVITED!

Warranty information available from your dealer or direct. Company reserves the right to change specifications and prices without notice.

Exclusive USA, Central and South American Distributor Mail Order - COD - Bank Cards

ORDER NOW DIRECT CALL TOLL FREE

DRDER DIRECT or at your dealer! DISTRIBUTED BY

This number for ORDERS ONLY! KDK DISTRIBUTING CO. INC.

RTTY LOOP

Marc I. Leavey, M.D. WA3AJR 4006 Winlee Road Randallstown MD 21133

I somehow find it hard to believe, but this column marks the beginning of the sixth year of RTTY Loop! Back in 1977, when I started this column In a local club newsletter, the most exotic item I was asked about was the Teletype® Model 28, or occasionally the Model 33. Now, in just a half-dozen years, the bulk of the questions concern adapting any of the myriad of personal computers to RTTY.

Many readers, having sensed my affection for the Motorola 6800 series of computers, have asked about programs directed towards that line. In the past, I have featured quite a few individual programs which allow receiving or transmitting RTTY on a 6800 system. One feature often requested, and certainly available on many commercial RTTY terminals, is the so-called "split-screen" capability. This is the display of both the received

signal and transmit buffer on the screen at the same time.

Let's take a look at what such a program requires, and over the next few sessions see if we can develop a reasonable technique for implementing a split-screen RTTY terminal. In doing this, I will try to keep within my design philosophy, which is: If it can be done in software, do it. While this sometimes increases the complexity of the written code. I believe that in the long run working out a logical software solution to problems provides both a straightforward method of problem-solving and a cost-effective approach for the ham on a budaet.

The first step will be to define what this terminal will need to do. Let's require only the ability to handle 60-wpm Murray (Baudot) code; other speeds will not be hard to add, and a given code set will keep things simple for the time being. I would like the top half of the screen to display the received signal, with the most recent lines being maintained, and the bottom half to show the transmit buffer. You should be able to fill the transmit buffer while receiving and continue to add to it even while transmitting.

l am going to have to be rather specific on the hardware requirements. We will be writing for a Motorola 6800-based computer, with the I/O block located at \$8000, using the old "SWTPC" standards. A video-

mapped display will be a must. --Users of "smart" terminals, such as the Soroco IQ-120, can position the cursor anywhere using escape sequences, and this could be used to implement a split-screen display. However, in order to selectively scroll the screen, manipulation of data will be required directly, and this will necessitate the type of access a video board allows. While I will be writing for a GIMIX board, the program should be general enough to allow any of the popular video displays to work.

Now, on to the program. In the past, I have received some letters critical of my rapid entry into source codes. It seems that all of you are not as comfortable as I in the realm of LDAA and CPX instructions. I therefore shall wade in from the shallow end, although I prefer diving right in. Let's start by looking at the logic involved for this program.

Well, not just yet. You see, that's been another criticism. Flowcharts, those indispensable tools of the computer programmer, are just so much gobbledygook to a good number of you. I have, in the past, presented several flowcharts without much in the way of background. I shall attempt to rectify this omission herewith.

A flowchart is a map, diagram, or skeleton of a computer program, depending on how you look at it. Let's take a rather simple example. I say something like, "Take a number and call it A. Is it greater than 10? If so, print an H. If not, print an L. Now do it again." This sequence defines a logic sequence. Many of you familiar with BASIC, the rather universal higher-level language used in personal computers, could write rather rapidly from this description the program shown in Fig. 1. This would be one way to accomplish the task. Another is shown in Fig. 2. which is a 6800 assembly-language implementation of the same simple-minded job. I think you can see that there is quite a difference, and can imagine further differences when the process is extended to 6502-, 8080-. Z-80-, Pascal-, FORTRAN-, or APL-speaking computers. What is needed is some universal way to represent the logic sequence. That is the flowchart.


Steps in a flowchart are represented by boxes, each of which contains one logical process. This process may be a simple one-byte instruction or an entire subroutine. It doesn't matter, so long as it can be visualized as a unit. Different shaped boxes are frequently used to represent different types of processes. Three of those are shown in Fig. 3, with their definitions. There are many others, but these three will suffice for this month's flowchart.

0010 INPUT "TYPE A NUMBER",A 0020 IF A>10 GOTD 50 0030 PRINT "L" 0040 GOTO 10 0050 PRINT "H" 0060 GOTO 10

Fig. 1.

START JSR INPUT
CMPA 10
BGT HIGH
LDAA 'L
JSR OUTPUT
BRA START
HIGH LDAA 'H
JSR OUTPUT

Fig. 2.





THIS IS THE CONDITIONAL BLOCK THAT GIVES THE PROGRAM ITS POWER. IT ALLOWS LOGIC FLOW TO BRANCH IN EITHER OF TWO DIRECTIONS, BASED ON A BINARY DECISION.

Fig. 3.

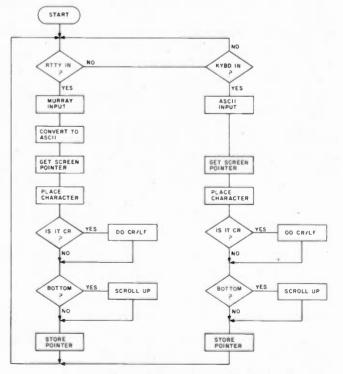


Fig. 4. Simple split-screen RTTY.

SUMMER VACATION SPECIALS

You Can Bank on Us for More Than Just Low Prices.



SAVE \$186.00 on FT902 DM



HF TRANSCEIVERS

FT-ONE 9 Band xcvr w/FP-107, w/O FM	\$2695.00
FT-107M/DMS 9 Band xcvr, digital	\$1034.00
FT-101ZD MKIII 9 Band xcvr. digital	. \$799.00
FV-101DM Synth., scanning VFO	. \$323.00
FT-902DM 9 Band xcvr. digital	\$1349.00
YO-901P Monitor scope w/panadapter	. \$469.00
FV-901DM Remote VFO w/memory	\$373.00
FT-707 8 Band, Mobile xcvr	\$729.00
FP-707 Power Supply	. \$145.00
FTV-707 Transverter w/o Module	. \$116.00
2M Module only	. \$138.00
6M Module only	
70CM Module only	

VHF-UHF TRANSCEIVERS

FT-680R	6M SSB/FM/CW/AM xcvr	\$468.00
FT-480R	2M SSB/FM/CW xcvr	\$476.00
FT-780R	70CM All Mode xcvr	\$699.00

VHF-UHF HAND-HELDS

FT-208R	2.5W 2M FM HT w/TTP	\$323.00
FT-708R	1W 440 FM HT w/TTP	\$323.00

VHF PORTABLES

FT-690R	ôМ	FM/SSB	XCVI.	\$339.00
FT-290B	2M	FM/SSB	xcvr	 \$359.00

FULL LINE AVAILABLE ON SALE

All accessories 10% off wi Radio Purchase

(D) ICOM



HF TRANSCEIVERS

IC-720A Digital HF xcvr. General Coverag	e Rovr.
All 9 HF Bands, 2VFOs	\$1199.00
IC-730 Solid State, Digital xcvr, 8 Bands,	2 VFOs,
1 Memory per band	\$729.00
PS-15 Power Supply	
PS-20 Power Supply	\$199.00
Phone Patch Specify 730 or 720A	\$125.00
AT-100 100W auto antenna tuner	
AT-500 500W auto antenna tuner	\$399.00

VHF-UHF TRANS	SCEIVER	S
IC-290A All Mode 2M xcvr, 2 1/10 Watts, sean SPECIAL.		
IC-25A Compact, 2M xcvr, 2 V		
Scan, 1/25W		
IC-251A 2M All Mode SUPER S		
IC-451A UHF All Mode Base	Station	\$799.00
IC-551 6M All Mode Base Sta		
IC-490A All-Mode 430 MHz Mo	bile	\$579.00
HAND-HELD	wio TTP	w/TTP
IC 2A/2AT 2M, Hand held	\$216.00	\$242.00
IC 3A/3AT 220, Hand held		\$269.00
C 4A/4AT 440, Hand held		\$269.00
FULL LINE AVAILABL	E ON SALE	

FULL LINE AVAILABLE ON SALE

All accessories 10% off wi Radio Purchase

Y YAESU

SAVE \$70.00 on FRG-7700



SWL DX HEADQUARTERS

Yaesu FRG7700 150 KHz-30 MHz Digital	rcvr \$479.00
Yaesu MU7700 12 Ch. Memory Unit	\$135.00
Yaesu FRG-7 .5-29.9 MHz rcvr	\$289.00
Kenwood R-1000 .15-30 MHz	\$449.00
Kenwood R-600 .15-30 MHz	\$359.00
Panasonic RF-3100 ,1-30 MHz & FM	\$289.00
Panasonic RF-2200 MB-SW-FM	\$159.00
Sony ICF-2001 Digital. Compact	\$299.00
Sony ICF-6500 (New) Digital	\$199.00
Palomar Loop Amp./Ant	77.50/\$59.95
Info-Tech M200F RTTY-CW/Video out .	\$549.00
McKay Dymek DA-100D Active Ant	\$129.00
Kantronic Mini-Reader	\$249.00
World Radio TV Handbook 1982	\$16.50

Call or write Today for all your Test Equipment Needs.

TEST EQUIPMENT SPECIALISTS FOR OVER 10 YEARS.

Scopes, Counters, DMM, Generators, Power Supply

HITACHI SCOPES N.A. SOAR LEADER **FLUKE**

BIRD ELECTRONIC **B&K DYNASCAN** AMPHENOL ASTRON



BECKMAN

Electronic Equipment Bank

Just 10 miles west of Wash., D.C.

516 Mill Street, N.E. Vienna, Virginia 22180

(703) 938-3350

Plan a visit next time you're in Washington, D.C.

The Antenna (703) 569-1200 6460H General Green Way Alexandria, VA 22312

HUSTLER

4BTV	40-10 Mtr. Vertical	\$79.00
5BTV 8	80-10 Mtr. Vertical	\$100.00
M01/M	102 HF Mobile Mast	\$18.00
HF Mc	obile Resonators, Std. 400\	WSUPER 2KW
10 or 1	15m\$9.00	\$13.00
20m	\$11.00	\$16.00
40m	\$13.00	\$18.00
75 or 8	80m \$14.00	\$29.00
BM-1 E	Bumper mt. with S.S. Strap	\$13.00
SSM-2	Commercial S.S. Ball	\$14.00
SF-2 5	/8 Wave, 2 Meter Antenna.	\$9.00
HOT H	Hustloff Mt. with Swivel ball	1\$14.00
G6-144	4B 2M Collnear, fixed Stati	ion, 6db\$71.00
G7-144	4 2M Colinear, fixed Station	n, 7db\$103.00
	DOUN	

NOTII	
20G 10 ft. Stacking Section	\$32.00
25G 10 ft. Stacking Section	\$39.50
45G 10 ft. Stacking Section	\$87.50
25AG 2.3 or 4 Top Section	. \$52.50
HDBX 48 48 ft. Free Standing Tower	. \$320.00
HBX56 56 ft. Free Standing Tower	\$340.00
FK2548 48 ft. 25G Foldover Tower	\$725.00°
TB3 Thrust Bearing	\$48.00
SB25G Short Base for 25G	\$16.50
BPH25G Hinged Base Plate	. \$59.75
AS25G Accessory Shelf	\$9.50
HB25AG 14" House Bracket	
BPC25G Cement Base Plate	. \$32.00
BAS25G Short top section w/acc. shelf	\$36.00
M200 16 gauge, 10 ft, 2" °.D. Mast	. \$19.50
M200H 1/8" wall, 10 ft. 2" O.D. Mast	\$36.00

Freight prepaid on Fold-over towers. Prices 10% higher west of Rocky Mts.

Philly Stran Guy Cable in stock - for price and delivery call (703) 569-1200

THE ANTENNA BANK ORDERS ONLY

- ·Shipping charges not included
- · Prices subject to change without notice
- .Some Items limited to stock only ·Limited quantities
- ·No COD's

HY-GAIN

TH3JRS Jr. Thunderbird, 750W PEP	\$150.00
HQ-2S Hy-Quad, 2 Element	\$235.00
TH5DXS Thunderbird, 5 Element	\$215.00
TH3MK3S Thunderbird, 3 Element	\$195.00
TH2MK3S Thunderbird, 2 Element	\$128.00
TH7DX Thunderbird, 7 Element	\$336.00
392S TH6DXX Conversion Kit to TH7DX	\$135.00
105BAS 5 Element 10m "Long-John"	\$114.00
155BAS 5 Element 15m "Long-John"	\$161.00
205BAS 5 Element 20m "Long-John"	\$269.00
14AVQ/WBS 10-40m Vertical	. \$49.95
18AVT/WBS 10-80m Vertical	. \$87.50
V-2S Colinear Gain Vertical 138-174 MHz	\$33.75
BN-86 Ferrite Balun, 10-80 meters	\$13.00
HDR-300 Deluxe Rotor, Digital Readout	\$378.00

SUPER HY-GAIN PACKAGE

SAVE \$355.15 PIUS PREE DELIVERT	
SALE \$1,306.70	
HG53SS 52 ft. Self-Supporting Crank-up	
Tower \$990.00 Va	llue
HG-COA 3 each Coax arm for Tower Legs	
\$39.00 Va	ilue
TH5DXS Thunderbird, 5 Element Triband	
\$319.95 Va	lue
HAM IV Rotor \$237.95 Va	lue
HG-10 10 ft. mast 2" O.D. 120 Wall	
Steel \$56.00 Va	lue
BN-86 Ferrite Balun \$18.95 Va	
Free delivery offered for shipping points with	nin
48 States. ADDED BONUS: Include M.O. o	ľ
Certified Ck. with order and receive a	
Van Gordon PD-8040 Dipole FREE.	

NO SUBSTITUTIONS PLEASE. SALE ENDS 4/30/82

CUSHCRAFT

A3 3 Element Triband Beam	167.00
A4 4 Element Triband Beam	
A743 7 & 10 MHz Add On for A3	\$55.00
A744 7 & 10 MHz Add On for A4	\$55.00
AV3 3 Band Vertical 10-20m	
AV4 4 Band Vertical 10-40m	\$82.00
AV5 5 Band Vertical 10-80m	\$88.00
	\$204.00
32-19 Boomer 19 Element 2m	\$75.00
214B Jr. Boomer 14 Element 2m	
A147-11 2m 11 Element Antenna	
A147-4 2M 4 Element Antenna	
ARX-2B 134-164 MHz Ringo Ranger II	
A144-10T 145 MHz 10 Element	
A432-20T 432 MHz 20 Element	
A14T-MB Twist Mounting Boom & Bracket	

Full Line Available on Sale Call

MINI-PRODUCTS

HQ-1 Mini-Quad 6/10/15/20m Antenna \$129.95
B-24 2 Element HF Mini-Beam 6/10/15/20m. \$99.00
RK-3 3rd Element Add-on for B-24,
Improves 10-20m \$67.00
C-4 Mini-Vertical 6/10/15/20m

ROTORS & CABLES

NOTONS & CABLES
CDE HAM IV Rotor \$175.00
CDE T2X Rotor \$244.00
CDE 45 Rotor \$92.00
Alliance HD-73 Rotor \$92.00
Alliance U100 Rotor \$42.00
RG-8/U Foam Coax 95% Shield 24¢/ft.
RG-213 Coax, Mil. Spec
Mini-8 Coax 95% Shield
Rotor Wire 8 Conductor
4 Conductor

The boxes are connected by lines, through which logic flow is presumed to flow in a top-to-bottom, right-to-left direction. If flow is contrary to these directions, arrows are used to define such progression.

With this under our belts, let's take a look at the flowchart in Fig. 4. Entering at START, we immediately come to a decision. If there is a bit on the RTTY input pin, then a character is about to come in. If not, the local keyboard can be checked for input. If no data is found there, the program returns to check the RTTY once again and the loop continues.

If a character has been typed on the local keyboard, it is inserted into a buffer and displayed on the lower half of the screen. Later on, we will add some checking for special characters which will control the program or other features. For now, let's just be happy to fill the buffer.

Received RTTY characters are also stuffed onto the screen, but on the top half. During receipt of the RTTY character, however, there is quite a bit of time when the computer would be idling, waiting for these long, 21-ms pauses to go by. During these pauses, as shown in Fig. 5, the keyboard is checked once again. Input is allowed here, too, and again placed on the screen and stuffed into the buffer.

All this inputting and buffering requires a raft of pointers and protocols. Placing a character on the screen will require pulling a set of pointers from storage, placing the character on the screen, updating the pointers, checking to see if a new line must be started, and possibly scrolling that segment of the display. And all this must be accomplished within the wink of an eye.

Now that we have the road map, let's begin our journey. The program we will use is an implementation of an output routine which will serve as the window into the RTTY terminal we will be building. Before I go into the ins and outs of the program itself, maybe I'd better explain some of the rather peculiar GIMIX system function calls

Like most operating systems, the GMXBUG monitor features a variety of routines which may be used to input or output characters or manipulate data in various ways. Unlike most, which use subroutine calls to access such routines (JSR ADDR or \$BD \$nnnn), GMXBUG provides for the use of the software interrupt (SWI or \$3F) instruction to create a set of two-byte pseudocodes. In the typical sense, one may write the code \$3F \$10 to input a character, for example, rather than the MIKBUG style \$BD \$E1AC (JSR INEEE).

Moreover, GMXBUG features several routines not offered in other 6800 monitors, many of which demonstrate a high level

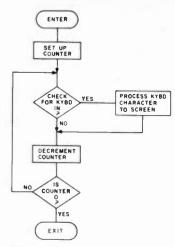
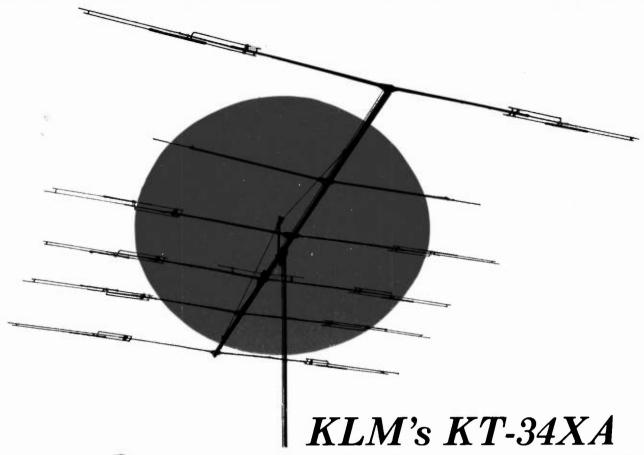


Fig. 5. Murray input delay routine.

of utility. While these routines may be written in for systems based on another monitor, as long as they are here, why not use them? In order to allow the assembler to handle these two-byte pseudocodes, I write them as double-byte data statements (FDB) and call them as such.

	1: NAM HALF SCRE	EN TEST	A858 B1 A8CI	70: CI	P A HIROW	
	2: ####################################		A85B 27 10		SCROLL	Are we at bottom? Yes do a scroll
	DETERMINENT TON ROOT IN		A85D 4C		C A	No, just a line feed
	4: # OUTPUT ON THE LOWER 5: # OF A GIMIX VDM	HALF #	A85E B7 A8D	73: 5	TA A ROWNR	Store new row
	6: \$ VERSION 1.00 - FO		AB61 FE ABC		X LOCATE	Get old location
	7: # RTTY LOOP : JULY, 1		AB64 B6 50	75: LI		
	8: # MARC I. LEAVEY, M.	D	A866 3F 04	76: FI		Add BO to locale
	9: **************	*****	ABAB FF ABCA ABAB 20 26			And replace old data
	10: DPT NOS, NOG		AB6D FE ABCE	78: BF		Then exit
	11: 8		A870 FF A014			A scroli! First set up
	12: 8 GIMIX FUNCTION CALLS		AB73 86 50		A A BEGINZ	vectors for MOVER
7504	13: \$		AB75 3F 04	82: FI		80 + BGNVDM
3F04 3F06	14: ADDAX EQU \$3F04	Add ACCA to INDEX	AB77 FF A002			equals start of 2nd line
3F0E	15: SUBAX EQU \$3F06 16: MOVER EQU \$3F0F	Subtract ACCA from INDEX	AB7A FE ABCA		X ENDVDM	
3F11	16: MOVER EQU \$3FOE 17: OUTCHR EQU \$3F11	Block Move Routine	A87D FF A004		X END1	
A002	18: BEGINI EQU SACO2	Normal character output	ABBO 3F OE	861 FE	B MOVER	Block move text up 1 line
A004	19: END1 EQU \$4004	Lower bound for move Upper bound for move	ABB2 FE ABCA			Find end of screen
A014	20: BEGIN2 EQU \$A014	Lower bound to go to	ABB5 B6 50 ABB7 3F 06		A 480	
	21: 8	come board to go to	ABB9 B6 20			Go back 80
	22: # ENTRY POINT		ABBB A7 00	91: SCLOOP ST	A A #\$20	Then fill
	23: 1		ABBD OB	92: IN		from there to
AB00	24: DRG \$ABOO	Unused in my system	ABBE BC ABCA			the end with spaces
A800 81 0D	25: HAFSCR CMP A #60D	Is it CR?	A891 26 FB	94: BN		spaces
AB02 27 15 AB04 B1 0A	26: BEQ DOCR 27: CMP A 8500		AB93 39	95: LFEXIT RT	S	Exit when done
AB06 27 14		Is it LF?		96: \$		and the done
AB08 B1 07	29: BEQ DOLF 29: CMP A #807	•		97: 2		
ABOA 27 13	30: BEQ DOBELL	Is it BELL?	AB94 3F 11	98: BELL FD		Just send the BELL out the
ABOC 81 OC	31: CMP A #80C	Is it FF?	A896 39	99: RT	S	old fashioned way!
ABOE 27 12	32: BEQ DOFF	is it er.		100: # 101: #		
AB10 B1 0B	33: CMP A 8508	Is it BS?	AB97 FE ABCE		M DOM:	
AB12 27 11	34: BEO DOBS		AB9A FF ABC6	103: ST		Make the beginning the
AB14 B1 20	35: CMP A 8820	Is it a Control Char?	AB9D 7F ABCC	104: CL		Current location Counter = 0
AB16 2C 10	36: BGE PRINT		ABAO B6 ABCE		A A LOROW	and reset the
A818 39	37: HAFXIT RTS		ABA3 B7 ABDO		A A ROWNR	row counter
A819 7E A846	38: 8 39: DOCR JMP CARRET		ABA6 86 20	107: LD		Take a space
A81C 7E A855	39: DOCR JMP CARRET 40: DOLF JMP LINFED	8 Jumps to	ABAB A7 00	108: FFL00P ST		store it at index
AB1F 7E AB94	41: DOBELL JHP BELL	# wherever called # for by the	ABAA OB	109: IN		increment across the screen
AB22 7E A897	42: DOFF JMP FRMEED	* control	ABAB BC ABCA ABAE 26 FB			Are we at end?
A825 7E A881	43: DOBS JMP BAKSPC	# character	ABBO 39	111: BN		No, keep it up
	44: 1		MDDO 37	112: FFEXIT RT	5	Otherwise, exit
A828 FE A8C6	45: PRINT LDX LOCATE	Get spot for char		114: 8		
AB2B A7 00	46: STA A X	Put Char there	ABB1 F6 ABCC		A R COUNT	16 400 -000 -000
A82D 08	47: INX		A8B4 27 OF	1161 BE		If the char count is O
AB31 F6 ABCC	48: STX LOCATE	Save next spot	ABB6 5A		СВ	Otherwise decrement the count
AB34 5C	49: LDA B COUNT 50: INC B	Get line char count	ABB7 F7 ABCC	118: ST	A B COUNT	and store it
A835 F7 ABCC	51: STA B COUNT		ABBA FE ABC6	119: LD		Get the location vector
A838 F1 A8CD	52: CMP B ENDLIN	ls line full?	ABBD 09	1201 DE		decrement that
A83B 27 01	53: BED NEWLIN	Yes, do CR/LF	ABBE 86 20 ABCO A7 00		A A #\$20	Then stick a space
AB3D 39	54: PEXIT RTS		ABC2 FF ABC6			there
	55: 8		ABC5 39	123: ST 124: BSEXIT RT		then store the vector
ABSE BD AB46	56: NEWLIN JSR CARRET	Go do CR		125: 8	5	and we are done
A841 BD A855	571 JSR LINFED	and LF		126: #		
AB44 20 F7	58: BRA PEXIT	then exit	ABC6 F4 10	127: LOCATE FD	B \$F410	Address of next char
	59: \$ 60: \$		ABCB F4 10	128: BGNVDM FD	9F410	Start of VDM
A846 FE A8C6	61: CARRET LDX LOCATE	C-A	ABCA F7 7F	129: ENDVDM FD		End of VDM
AB49 B6 ABCC	62: LDA A COUNT	Get current locale	ABCC 00	130: COUNT FC		Current char count
AB4C 3F 06	63: FDB SUBAX	And current or of chars Subtract the two	ABCD 50	131: ENDLIN FC		Char's per line
AB4E FF ABC6	64: STX LOCATE	Store that	ABCE OD ABCF 17	132: LOROW FC		Nr of lowest row
AB51 7F ABCC	65: CLR COUNT	Clear char count	ABDO OD	133: HIROW FC		Nr of highest row
AB54 39	66: CARXIT RTS			135; \$	9 13	Current row
	67: \$					

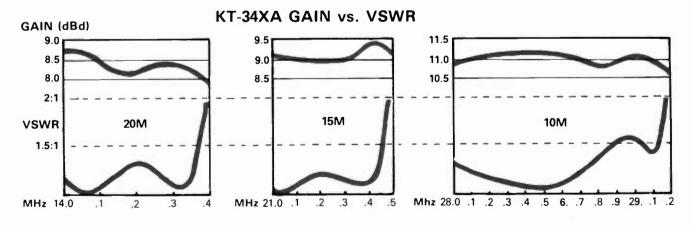
NO ERROR (S) DETECTED



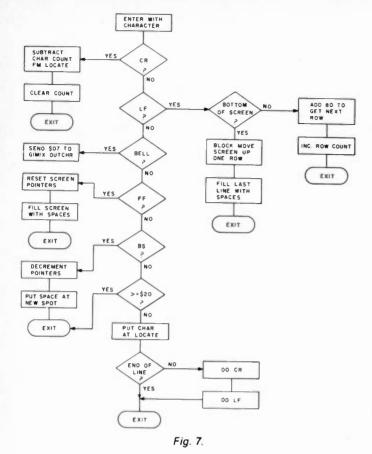
Outperforms All commercially available tribanders and many monobanders, too!

KLM's KT-34XA TRIBANDER is the 2nd generation of a unique new series of antennas designed to provide superior broadband coverage on 20, 15, and 10 meters. The combination of lossless linear loading and hi-Q air capacitors enables the KT-34XA to outperform all commercial available tribanders and meet or exceed the performance of a conventional stacked monoband system. The lower weight and windload of a single antenna mean reduced tower and rotator requirements. Thus, overall system costs can be kept to a minimum while enjoying the best of monobander-type performance.

KLM's field proven KT-34A is the heart of the "XA" model. The boom length of the "XA", however, has been doubled, and one tri-resonant and one full size 10 meter element have been added. These changes increase the gain to 11-11.3 dBd on 10M, 9-9.5 dBd on 15M, and 8.5-9 dBd on 20M. Two driven elements are used to make the KT-34XA unusually broadbanded (a concept applied to many KLM antennas). Gain is virtually flat across each band except for 10 meters which has been optimized for the DX'er, 28-29 MHz. The chart below shows the remarkable performance qualities of the KT-34XA.



KLM P.O. Box 816, Morgan Hill, CA 95037 (408)779-7363



Routines used in this month's program include:

ADDAX (\$3F04)—Adds the contents of accumulator A to the contents of the index register and places the result in the index register. The addition is unsigned. The former contents of the index register are lost.

SUBAC (\$3F06)—Subtracts the contents of accumulator A from the contents of the index register and places the result in the index register. The subtraction is unsigned. The former contents of the index register are lost.

MOVER (\$3FOE)—A general purpose block-mover routine.

Moves the contents of memory starting at the address in BEGIN1 (\$A002) through the address in END1 (\$A004) inclusive to memory starting at the address in BEGIN2 (\$A014). Checks for overlap of source and destination areas. If necessary, the move is done back-to-front.

OUTCHR (\$3F11)—Conventional character output to the video-driver routines of the ASCII character contained in the A accumulator.

Enough background? OK, let's see how we can chop a screen in half. The listing in Fig. 6 is a demonstration program to

do this. The flowchart in Fig. 7 can be followed step by step, to see how the listing was developed.

To begin with, we shall recognize that certain non-printing characters are useful, so let's screen for them. A carriage return, line feed, bell, form feed, and backspace, each in turn is checked for. Should any of them be found, a branch to a corresponding routine is done, and we will cover those later. Any other control character we will ignore for now.

The handling of printing characters is straightforward. The address of the next character to be printed is stored at a spot we will call "LOCATE." So, we get that address, place the character there, increment to the next spot, and store it. Now, a line counter, call it "COUNT," is incremented to see where on the line we are. If at the end, calls to the carriage-return and line-feed routines initiate a new line. Which routines are these? Why, the same routines that a carriage return and line feed call up. no? Yes! And I bet you thought this was going to be compli-

Now let's take a look at some of those special routines. What's that I hear? OK, carriage return, you first. What is a carriage return after all? A resetting to zero on the current line, that's all. So, to implement a carriage return, first we load the current location into the index register, then the character count (where on the line are we?) into the A accumulator. Subtract the two, using that SUBAX routine, and you have the beginning of the line. Store that as the new location, clear the line count itself, and the carriage return is done.

Line feed? No, let me save you for last. How about something easy, like the bell. This non-printing character rings a software bell in the GIMIX system. So let's just send it out through the regular character output. Well, so much for that one.

The form feed is used to clear the screen, and it is a neat character; let's see why. First, we set the character location to the first one in the screen sector, clear the character count and set the row counter to the first row. Next a loop is entered to load the entire screen window with spaces (\$20). When that's done, the screen is reset and clear.

Backspace is also not so hard. For now, let's prohibit backspacing past the beginning of the line up onto the previous line. So, we check the character counter and if it's zero we don't backspace. If it's OK, just decrement the count, store it, decrement the location, store it, and put a space where we are now. Like I said, not so hard.

OK gang, time to roll up our sleeves and look at the line feed. If we take it one step at a time, it shouldn't be too hard. We have been keeping track of current row on the screen, as well as character position on the line. So first we must check the row counter and, if the current row is the last on the screen, initiate a scroll. Hang onto that one for a second. If not a scroll, it is easy. With eighty characters per line, adding eighty to the current location gives the corresponding spot on the line below. Increment the row number, add eighty to the location, store all this new data, and we are done.

Now, about that scroll, let's look. First, we find the start of the second screen line; this will become the top line after the scroll. This address is stored in BEGIN1 for use by the MOVER routine. The end of the screen defines END1, and the data on display is shifted up one line. Now one more task needs to be taken care of. The last line on the screen is filled with spaces, clearing it for new data.

Note, by the way, that the carriage return does not initiate a scroll, nor does a line feed reset position within a line. It takes both!

The data and storage needed for the program is situated at the end of the instructions. I've got to indicate here that there is nothing sacred about using the bottom thirteen lines, as shown here, or the whole eighty characters across. Change it to the middle sixteen lines with thirty-two characters if you are nostalgic. Versions of this same routine will be used for several windows in the RTTY terminal which we will be building up.

As time goes on, we will continue to develop the routines needed, one by one, for this full-featured RTTY terminal. Next month, though, I'll take a crack at some of the mail from readers which has been piling up on my desk. That and more, in RTTY Loop to come.

HAM HELP

I need manuals and/or schematics for the following:

- SG92 A/U rf sweep generator
- Nems Clarke receiver 2501B
- Nems Clarke signal display SDU 350-9
- Nems Clarke Range Extender REU 300B
- Tektronix Model 564 (early model) oscilloscope mainframe I will pay reasonable costs for

copying and postage.

Bruce Owings WA4BPV 2483 Gwinn Drive Norcross GA 30071

I'm looking for info on converting the Icom 22S to the new 20-kHz band plan.

Joe Ciskowski Rt. 1, Box 558 Bonners Ferry ID 83805

MBA READER™ A NAME YOU SHOULD KNOW



What does MBA mean? It stands for Morse-Baudot and ASCII. What does the MBA Reader do? The RO model (reader only) uses a 32 character alphanumeric vacuum fluorescent display and takes cw or tty audio from a receiver or tape recorder and visually presents it on the display.

The copy moves from right to left across the screen, much like the Times Square reader board. Is the AEA model MBA Reader different from other readers? It certainly is! It is the first to give the user 32 characters of copy (without a CRT), up to five words at one time. It can copy cw up to 99 wpm and Baudot at 60-67-75 and 100 wpm. Speeds in the ASCII mode are 110 and hand typed 300

baud. The expanded display allows easy copy even during high speed reception.

The AEA model MBA has an exclusive automatic speed tracking feature. If you are copying a signal at 3-5 wpm and tune to a new signal at 90 wpm, the MBA catches the increased speed without loss of copy. The MBA Reader allows a visual display of your fist and improves your code proficiency. It is compact in size, and has an easily read vacuum fluorescent display.

The Reader operates from an external 12 VDC source. This allows for portable/mobile or fixed

Check the AEA model MBA Reader at your favorite dealer and see all the features in this new equipment. If your dealer cannot supply you, contact

Advanced Electronic Applications, Inc.

P.O. Box 2160, Lynnwood, WA 98036 Call 206/775-7373

Prices and specifications subject to change without notice or obligation

Brings you the

DIRECTION FINDING?

- * Doppler Direction Finding
- No Receiver Mods
- Mobile or Fixed
- Kits or **Assembled Units**
- 135-165 MHz Standard Range



- * Circular LED Display
- Optional Digital Display
- **Optional Serial** Interface
- ★ 12 VDC Operation
- 90 Day Warranty

New Technology (patent pending) converts any VHF FM receiver into an advanced Doppler Direction Finder. Simply plug into receiver's antenna and external speaker jacks. Use any four omnidirectional antennas. See June 1981 issue of 73 for technical description. Kits from \$270. Assembled units and antennas also available. Call or write for full details and prices.

DOPPLER SYSTEMS,

5540 E. Charter Oak, Scottsdale, AZ 85254

(602) 998-1151

AI - WA2MSI

V 425



N Y. Res. Call (315) 736-0184



800-448-9338

Prbit







ORBIT is the Official Journal for the Radio Amateur Satellite Corporation (AMSAT), P.O. Box 27, Washington, DC 20047. Please write for application.

For a FREE SAMPLE COPY please send \$1 to cover First Class Postage and handling to: Orbit, 221 Long Swamp Road, Wolcott, CT 06716.

1900 - 2500 MHZ KITS

DOWN CONVERTER KIT \$19.95





POWER SUPPLY KIT \$19.95



- P.C. BOARD PRE-DRILLED AND SOLDER FLOWED
- MRF901 TRANS.
- HP DIODES
- CHIP CAPS "LARGE
- RESISTORS PREPAIRED COILS. FACTORY WOUND
 - 10 MFD CAP.

SUPPLY CABINETS

HANN CAMBETT PREPUNCATO TO

- 33 WASHERS 32 SPACERS 1 3 FOOT ROD
- NUTS
- 8" PVC PIPE 2 4" END CAPS
- MOUNTING BAR
- "F" CONNECTOR NUT AND BOLT

	1)	3	,	c	0	,	ı		,	,	7	
2	10												

- MANUFACTURED CABLE SETS
- 1511. PLUS 151
- 315% 10 70 20... 25 70 09... 50 70 99... 100 10 999 ***

TOR ADABITY DIFCOURTS.

- P.C. BOARD
- POWER TRANSF.
- 317L ADJUSTABLE REGULATOR
- FINE TUNING POT. WITH SWITCH
- 1 COARSE TUNING POT.
- 2 KNOBS
- "F" CONNECTORS
- POWER DIODES
- RF CHOKE RESISTORS
- DISK CAPS
- 1000 MFD CAP
- DPDT MINI TOGGLE CWITCH
- LED WITH HOLDER

MAIL ORDERS

ADD \$5.00 FOR SHIPPING AND HAN-DLING. TRIONYX IND. INC. INDIANA RESIDENTS ADD 4% SALES TAX. 6219 COFFMAN RD.





INDIANAPOLIS, IND. 46268 (317) 291-7280

(317) 291-2995

AMATEUR SPECIAL \$555.00

HAMEB

20 MHz **DUAL TRACE**



Oscilloscopes to meet every need

WITH PROBES: x 1 & x 10 • ONE YEAR FULL WARRANTY

- · SOLID STATE
- ASSEMBLED & CALIBRATED **NEW RECTANGULAR CRT**

MODEL HM-302

— 133

RED-5

(603)434-5371 DEALER INQUIRIES INVITED

Rivendell Assoc.



DON'T TIME OUT... 'TIME IN'



Sensitive enough for handhelds 100% solid state; no relay switching Handsome styling, durable case Battery Powered:

Senses RF carrier - no connections to rig

Resets on carrier drop-out Piercing, 6.5 KHz alert tone Adjustable timing period Can be used as I.D. reminder

Model TI-10 time alert for repeater operators

to avoid timing out the repeater

Model TI-10 assembled \$69 Model TI-10K kit form \$57 Printed Circuit Board and \$20 Documentation Shipping and handling.

When ordering, please specify model. If you act before July 4, 1982 receive a \$10 discount on the TI-10; \$5 discount on the TI-10K

COMSTAR RESEARCH

add \$3

P.O. BOX 771 Madison Heights, MI 48071

DAIWA DA200 \$5895 ppd

Premium quality 2 meter DX 7/8 wave antenna

select mount style:

- ☐ Daiwa GM 500 gutter mount
- ☐ Daiwa TM 400 trunk lip mount
- Larsen magnetic mount
- ☐ Larsen TMB "L" bracket
- UHF bulkhead connector
- Antenna only, no mount \$45 ppd

Amateur Radio Transceivers Station Accessories, Books, Antennas, Tubes and Parts

RADIO ACTIVITY

531 West Collins Drive Casper, Wyoming 82601

WE BACK EVERYTHING WE SELL WITH OUR PERSONAL GUARANTEE

PRICES F. O. B. **HOUSTON**

PRICES SUBJECT TO CHANGE WITHOUT NOTICE

ITEMS SUBJECT TO PRIOR SALE

Electronics Supply

ANNOUNCING THE NEW

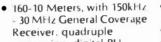






List Price \$2995.00 Madison's Price \$2395.00

- · three selectivity positions for CW (two for FSK!) using
- 0.3 uV sensitivity
- · tull break in
- Curtis 8044 keyer available as option
- · front panel keyboard
- one year factory warrants



\$1799

ØKENWOOD

conversion, digital PLL synthesized circuit

- All Solid State
- Power input rated at 250W PEP on SSB, 250W DC on CW. 140W DC on FSk. and 80W DC on AM
- · Automatic Antenna luner, Built-In.
- CW Full Break-In.

CALL FOR QUOTE

TS930S

- · Dual Digital VFO's
- Eight Memory Channels.
- Dual Mode Noise Blanker ("Pulse" 'Woodpecker'').
- SSB IF Slope Tuning.
- · One Year Warranty.

optional tilters.

- 73 MHz first IF
- ten VFO's

DRAKE

no gaps-no Receptionrange crystals required Amateur Band transmission, capability including for MARS Embassy Government, and future band expansions

LIST PRICE \$1695.00 MADISON'S PRICE \$1450.00

DONS CORNER

This month begins a different Don's Corner - A review from the dealer's standpoint of various radios, good & bad, based on functions, service, ease of operation, and resale. (I'll also include our ever popular helpful hints as they come to mind.) Heads may roll (mine) since the aim is to sell radios but I want you to get the radio you want not what I recommend or how our clever ads portray various sets.

Rockwell/Collins KWM380 - overpriced compared to the others but not going to be superseded by a new model next weekend. Yaesu FT-ONE - close to the KWM380. Time will tell if as reliable (We'll tell

New T59305 - Too soon on this one, but the auto antenna tuner is

More next month (Remember - You're only as good as your next big rig purchase at Madison!)

[Note: All items shipped fresh stock, factory sealed cartons, no seconds, no demos. Personal Guarantee on all items sold. Can be returned, unscratched boxed within 2 weeks for refund.]

See you next month!

2 METER HANDIE DILEMMA WHAT TO BUY?

ICOM




IC2 AT \$249.00 BP-5-49.95 BC - 30-

69.95

NEW **IC3AT** 220 mHz or IC4AT 440 mHz

\$269.00



NEW TKENWOOD 2m FM HANDIE

TR-2500

- programmable SCAD
- · lithium memory back-up power output 2.5
- watts or 300 mw "Slide Loc"
- battery pack tuneable sub
 - tone encoder CALL


NEW




IC740 **TOTALLY NEW!** Not a replacement for IC720A or 730 CALL!

COLLINS KWM 380 LIST \$3849.00 Madison's Call

BELDEN O



Belden Mini RG-8 Foam (9258)-19¢/ft.



713-658-0268

Price

* CALL FOR QUOTES

W YAESU

FT 708R

FT 208R



\$289.00 MADISON'S PRICE



SANTEC HT 1200 PKG

\$269.00

includes extra batteries, mobile charger, and external adaptor

1508 McKINNEY - 45 HOUSTON, TEXAS 77010

TVRO: Georgia Style

- one man's junk is another man's antenna

Timothy Daniel N8RK 73 Magazine Staff

This is not the typical 73 construction article. Herman "Tex" Friedsam's satellite TV antenna is not offered in kit form, nor are a complete set of plans available.

Just in case you still want


to give this project a try, here are some of the parts you will need: the magnesium bell housing for a helicopter's propeller, one line shaft from a cotton gin, and don't forget the swivel-type hitch from a cultivator. With those items acquired, it is time to continue the search, this time looking for

a worm gear reducer (Tex salvaged his from a brick factory's conveyor); you'll also need a frame for the drive mechanism—try the local hammer mill.

What may sound like a hopelessly incompatible pile of junk has become an engineering masterpiece in the small town of Marshall-

ville, Georgia. Tex, whose ham call is WA4OPY, approached this project like he does most things. Using his experience as a textile plant engineer, he started with an idea but not a plan. After collecting several of the key components, he settled on a design for a 15.27888-foot-diameter parabolic reflector. The 18 hours of research and planning were among the project's easiest work. Construction of the frame, which began in the spring of 1979, took almost 200 hours. Realizing that painstaking accuracy results in a better picture when you are done. Tex and a friend each spent 12 hours making a plywood template of the antenna's curved surface. Two thousand feet of electrical conduit and PVC pipe later, the frame was ready to cover with aluminum screen. The basic dish. when completed, weighed only 425 pounds.


Tex's research pointed out the imperfections of the polar mount, the traditional way a dish scans the hori-



Tex WA4OPY with his home-brew dish.



The antenna's hub is constructed around a helicopter's propeller bell housing. An octagonal frame, eight feet in diameter, extends outward, supporting the antenna's surface.



The feed assembly allows the horn polarization to be changed via a TV rotor and there is provision for very fine adjustments of the horn location. This allows the receive signal to be maximized.

zon. By building a frame that could be moved horizontally as well as in a polar arc, the WA4OPY antenna can be accurately positioned with a minimum of fudging. The major supporting axis is the only part of the system fabricated by an outsider. A 1/2-horsepower motor used to turn the dish is the only component that was purchased new. The rest of the parts were salvaged from local scrap piles. Being the owner of a hardware and variety store didn't hurt, nor did Tex mind using "scrap" from his brother-in-law's grain mill.

Patience seems to be the main rule behind this project. When it came time to fine-tune the antenna's surface. Tex spent 61 hours, much of it with a flashlight and a piece of shiny aluminum. When he was finished, the dish's focal point was no bigger than a nickel. As Tex got around to building a feed assembly, he decided that there was nothing suitable on the commercial market, so he designed his own. It worked so well that he has started to manufacture them for other hobbvists.

By April of 1981, almost two years after he started construction, Tex was ready to give his system a try. The electronics, like the antenna, were home-built. The first pictures, in Tex's words, were "lousy images of a Snoopy cartoon." Today, "lousy" pictures have been replaced by clear reception and satellite television has become part of the Friedsam family life. The receiver has been built into an attractive piece of living room furniture and the dish, which sits across the driveway, moves somewhat mysteriously by remote control.

Tex carefully documented the construction of his system, keeping track of the materials and time he used. For instance, 1700 3/8-inch sheet-metal screws were needed to apply the aluminum screening, and it took 29 hours to install a shielded underground cable between the house and the dish.

Along the way there were many sources of frustration; for example, the frame broke when it was ninety percent complete. Tuning up the microwave circuitry required a signal generator that none of the local scrap piles could offer. Tex built his own, using a klystron tube

Perhaps the most impressive fact concerning Tex's accomplishment was that he had never seen a TVRO installation and he had never been within a mile of a large parabolic antenna. Working from theory and the scrap piles of Marshallville, Georgia, he has built a functional monument to the home-brew spirit of radio.



The dish, which is almost 16 feet in diameter, has a frame built from PVC pipe and electrical conduit. The supporting bar, which spans the dish, is the only piece that Tex did not fabricate himself.



SATELLITE TELEVISION SYSTEMS

WE WILL NOT BE UNDERSOLD!!

Complete Systems, Antennas, Receivers, LNA's & Accessories **CALL US TODAY!** 812-238-1456

"Nation's Largest Total Communications Distributor" P.O. BOX 3300 • TERRE HAUTE, INDIANA 47803

PARABOLIC DISH

- NO WARP, CHIP, OR DELAMINATION
- ALL-STEEL, ONE-PIECE
- ACCURATELY MACHINED
- 8'41/2 " OVERALL DIAMETER WITH MOUNTING RING

Write for quantity discount

DAKOTA MICROWAVE

P.O. BOX 27002 GOLDEN VALLEY, MN 55411



MOUNT

MINNEAPOLIS MN.

SATELLITE TV SYSTEMS

"COMPARE OUR QUALITY, PRICES AND SERVICE!"

WE MANUFACTURE:

PARABOLIC DISHES POLAR MOUNTS

MOTORIZATION SYSTEMS LNA HOLDERS

DEMO TRAILERS CUSTOM PARTS

ALUMINUM HORNS

WE STOCK:

WASHBURN KLM

GILLASPIE DRAKE

ALLIANCE ATV

AVANTEK LOWRANCE GARDINER

CABLE & CONNECTORS SWITCHES & HARDWARE

CALL, WRITE OR > FOR OUR LATEST BROCHURE AND PRICES.

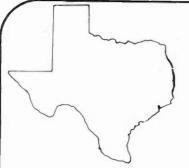
AUSTIN C. LEWIS K4GGC

LEWIS CONSTRUCTION CO. P.O. BOX 100

901-784-2191

HUMBOLDT, TN. 38343

"IN BUSINESS AT THIS LOCATION SINCE 1964" -452



Universal Communications

A DIVISION OF INNOVATIVE LABS, INC. P.O. BOX 339 ARLINGTON, TEXAS 76004-0339



SUPERVERTER I.....\$99.95

The ultimate in converter technology! Dual-stage selective preamp, mixer, i.f. amplifier and no-drift crystal-controlled oscillator. We recommend this unit for experienced kit builders. 12v Stationary Power Supply...\$24.95 for Superverter I.

SELECTIVE PREAMP.....\$39.95

This new unit is not like other wideband preamps. Experienced kit builders can easily add this unit to our existing boards or to other manufacturers' boards to improve overall performance.

2300 MHZ CONVERTER KIT......\$35.00 Complete with PC board, parts and 10-page instruction book.

TERMS: COD, Money Order, Bank Cards HOURS: 8:30-4:30 CDST; MON-FRI

VARIABLE POWER SUPPLY......\$24.95 Complete kit includes all components for working unit,

including deluxe box and overlays.

DISK YAGI ANTENNA.....\$25.00

Complete kit with PVC and mounting bracket. Stronger than loop yagi, and equal in gain.

4-FOOT DISH ANTENNA \$54.95

Overall 25 dB gain. Partial assembly required. Shipped UPS (ground) only.

VIDEO STABILIZER\$39.95

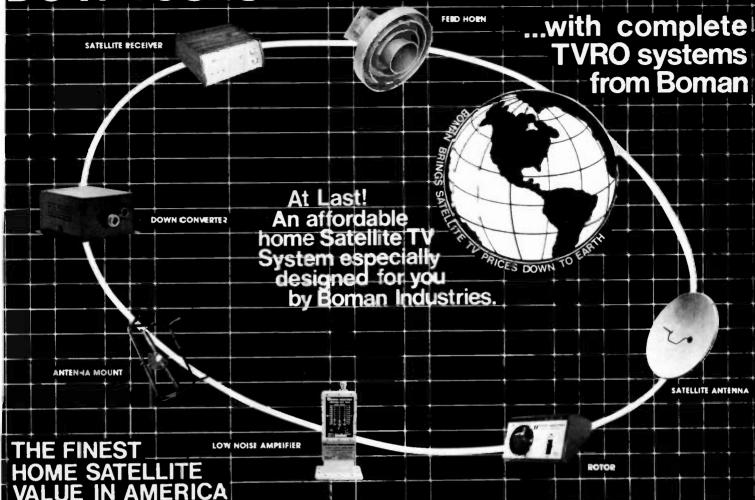
(817)-860-1641

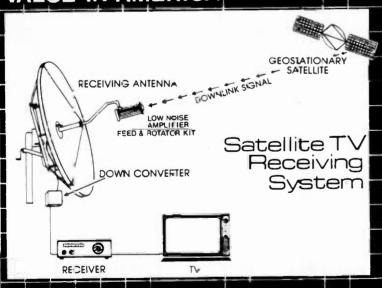
SEE YOU IN DALLAS **AND SAN DIEGO**

Our product may be copied, but the performance is never equalled. P.O. BOX 339, ARLINGTON

TX 76004-0339

DO IT YOURSELF... SEE THE WORLD!





Boman Industries offers complete Satellite Television Systems designed specifically for ins-allation by the purchaser. You will receive broadcasts from GeoStationary satellites with your choice of 3 DIFFERENT Fiberglass Parabolic Antennas (9, 1C, 11 ft.) The electronics are the latest in Satellite TV equipment utilizing state-of-the-art components and circuit design. A fully illustrated instruction booklet is supplied with each system to explain the easy, step-by-step installation procedures, programming information and antenna alignment directions. Your complete system will arrive in only 2 containers for prompt assembly by you or by your dealer.

For information about your local Dealer, Distributor & the affordable high-quality line of Boman Satellite Television Products, please use the reader card service for prompt reply.



BOMAN INDUSTRIES

SATELLITE PRODUCTS DIVISION

9300 HALL RD., DOWNEY, CA 90241

Toll Free Numbers:

Inside Ca.: (800) 352-2553 Outside CA.: (800) 421-2533

Your own satellite TV system for \$2,586.00 10 FT. PARABOLIC

What the system will do:

You can receive up to 60 channels of T.V. direct from satellites to your home receiver. Movies, sporting events, religious programs, other T.V. stations, and much more. What the system includes:

1. 10 ft. fiberglass dish made of reflective metal bond with fiberglass. Weather-resistant and virtually maintenance-free. Dish comes in 4 sections.

2. Single pedestal heavy duty polar mount for extra strength and installation simplicity; easy satellite to satellite adjustment.

3. Four pole rotator mount for more stability, square tube legs and rotator included.

4. All aluminum LNA mount and horn holder for accurate aiming of LNA. All aluminum, weather-proof LNA

5. Drake ESR-24 Receiver or Auto-Tech Receiver. Your choice. Down converter located at the dish.

6. Amplica or Avantek LNA 120°.

7. Chapparel Feed Horn for unsurpassed quality.

8. All accessories included.

Complete Systems, Receivers, Antennas, LNA's & Accessories CALL US TODAY! 901-795-4504

PARABOLIC DISHES

TENNESSEE ELECTRONICS —P.O. BOX 181108-**MEMPHIS, TENNESSEE 38118**



AStar Vieu



STAR VIEW MODEL 12K

- Complete System
- Easy to Install
- Reasonably Priced
- UPS Shippable Weight 125 Pounds
- More than 100 Channels Accessible

THE STAR VIEW 12K SYSTEM KIT CONTAINS:

- •12 Foot Antenna
- Azimuth Elevation Mount
- •24 Channel Receiver
- •120° Low Noise Amplifier
- Feed Horn
- Cables & Connectors
- No Modular Included

(May be ordered separately for \$79.95)

mmm

Available through your local Craig Star View dealer • Call or write for information • Dealership inquiries welcome • Price subject to change without notice.

H&R COMMUNICATIONS, INC. Subsidiary of Craig Corp. Route 3, Box 103G Call 800-643-0102

Pocahontas, Arkansas 72455

№ 86

or 501-647-2291

SATELLITE TVRO

RECEIVER COOKBOOK

- Build a good, solid understanding of satellite receiver technology.
- Step by step guide of each stage.
- Complete theory, schematics, and construction details.

TVRO RECEIVER KIT

- Pre-assembled, tested RF section.
- No complex alignment or special test gear required
- Ultra-low cost/high performance.
- Designed from cookbook circuits,

\$9.95 Cookbook \$159.95 Cookbook plus Kit

Send to:

NORTH COAST MICROWAVE

PO Box 5663, Cleve., Ohio 44101 _____ 107

OUALITY MICROWAVE TV SYSTEMS

2.1 to 2.6 GHz Antennas 34 db Gain (or Greater)

Complete System as pictured **Down Converter Probe**

(Mounted, Assembled & Tested) \$64.95

Power Supply (12V to 16V) Assembled & Tested **Data Information (Plans)**

\$59.95



Phillips-Tech Electronics P.O. Box 33205 Phoenix, AZ 85067 (602) 274-2885

C.O.D.'s **Special Quantity**

Pricing





PRESENTS SCEPTOR'S MODEL 300

Satellite receiver with downconverter and new

SAT-TRAC meter circuit

- *Fully tunable
- *Tune-scan
- *Inverted video
- *Tunable audio
- *Power supplies *Remote control





Complete Systems Available! **DEALERS** and DISTRIBUTORS NEEDED!

P.O. Box 425 808 1st Avenue

Rock Rapids, Iowa 51246 (712) 472-2213

PLESSEY- AVANTEK

SL1610 RF Amplifier SL1611 RF Amplifier SL1612 AF Amplifier SL1613 Limiting Amp SL1621 AGC Gen SL1622 AF AmpVOG

AVANTEK GPD SERIES AMPLIFIERS

(GPD 401.402,403) \$25.00 EA.

12 = 14 dB Gain 5 500 MHZ.
CIRCUIT BOARDS FOR GPD 400 SERIES AMPS \$2.00 ea.


AMATEUR MICROWAVE DOWNCONVERTER

COMPLETE - ASSEMBLED - READY TO INSTALL NOT A KIT

SPECIAL \$179.95

INCLUDING SHIPPING (U.F

VISA AND MASTERCARD ACCEPTED



50- dB SYSTEM GAIN TUNES 2.1 Chz. to 2.4 Ghz. PREAMPLIFIER 20- dB GAIN 02.5 dB NF OUTPUT TUNES TV CHANNELS 2 TO 6

OUTPUT IMPEDANCE 75 OR 300 OHMS FULL YEAR WARRANTY PERFORMANCE GUARANTEED OR YOUR MONEY REFUNDED

CALL (804) 489-2156

ELECTRONIC HOBBY INNOVATIONS

7510 GRANBY STREET SUITE 207 NORFOLK , VIRGINIA 23505



FAST= **ESCAN**

\$399

Have you tried it yet? ATV TRANSMITTER/CONVERTER



*10 Watts Output

- *Standard Frequencies Available
- *Broadcast Standard Sound
- *High-resolution & color video
- *Regulated AC Supply Built In
- *Tuneable Downconverter & Preamp

Connect to the antenna terminals of any TV set, add a good 450 MHz antenna, a camera and there you are...Show the shack, home movies, computer games, video tapes, etc.

ATV DOWNCONVERTER

For those who want to see the ATV action before they commit to a complete station, the TVC-4 is for you. Great for public ser vice setups, demos, and getting a buddy interested. Just add an antenna and a TV set tuned to CH. 2, 3, or 4 and plug in to 117 volts a.c. \$89.00



TVC-4L extra low-noise version ... \$105 delivered in USA

HOMEBREWERS: ASK FOR OUR BASIC FOUR-MODULE PACKAGE

CALL OR WRITE FOR OUR COMPLETE LIST OF SPECIFICATIONS, station setup diagrams, and optional accessories which include antennas, modulators, detectors, test generators, cameras, etc. WE ARE A FULL-LINE SUPPLIER OF ALL YOUR ATV NEEDS.

TERMS: VISA or MASTER CARD by telephone or mail, or check or money order by

mail. All prices are delivered in USA. Allow three weeks after order for delivery

P.C. ELECTRONICS 2522 Paxson Lane, Tom W6ORG Maryann WB6YSS

(213) 447-4565 Arcadia, California 91006

INTERNATIONAL

EarthStation FV Receiver



TV-4400 Satellite Receiver

Unique two-piece design permits mounting the downconverter at the LNA. 100' cable with connectors supplied for easy installation. Dual conversion receivers feature step tuning with variable fine tuning control. Subcarrier output for audio accessories. Front panel selectable audio. Two standard audio outputs. Built-in DC block for LNA.

Convenience engineered accessories



Stereo Matrix Decoder

Designed for reception of stereo broadcasts via satellite sub-carriers. Attaches to sub-carrier output of all International and similarly equipped satellite TV receivers.



Signal Purifier

Bandpass filter amplifier. Boosts signal level up to +5 Db to overcome loss in long cable runs. Attenuates signal up to -10 Db to prevent overload on short cable runs. Built-in DC block



International Crystal Manufacturing Company, Inc.

10 North Lee Oklahoma City OK 73102 (405) 236 3741

For additional information please write direct.

MICROWAVE TELEVISION SUBSCRIPTION TELEVISION

MICROWAVE TELEVISION EDUCATION MANUAL

Our updated manual includes microwave con-cepts, antennas, and downconverters. Includes detailed schematics and P.C. board layouts.

JBSCRIPTION TELEVISION **EDUCATION MANUAL**

Two scrambling & decoding systems are explored in depth. Signal capture and modification techniques are presented for educational analysis.

AMATEUR MICROWAVE RECEIVER SYSTEM

\$169.95

Continuing in the high quality and performance that you've come to know in the HMRII. this receiver has a new design and increased gain.

INFORMATION PACKAGE ON ALL VIDEO PRODUCTS AND KITS \$2.00 ORDER INFORMATION:

Please add 5% shipping and handling CA residents add 6% or 6.5% sales tax VISA and MASTERCARD ac

ABEX

P O. Box 26601-G

س 114

SATELLITE TELEVISION FEED



MADE FROM . 0508 BRASS

Used with a PARABOLIC DISH having a focal length to diameter ratio [f/0] .3 to .45

Frequency range 3.30 GHz to 4.90 GHz

Fits a standard CPR 229 flange on the LNA

Introductory offer: \$30.00 Postpaid USA

Mastercard - Money order - Cashier Check

For an additional charge we will adapt this feed horn to your LNA.

FRIEDSAM TV HARDWARE P.O. BOX 311 112 WEST MAIN STREET MARSHALLVILLE, GEORGIA 31057 912-967-2828 **▶** 116

STABILIZER ENHANCER R.F. CONVERTER

All this in one Low Cost Unit

Write For Our Free Brochure



TEXAS MICROTRONICS

P.O. BOX 14116 ARLINGTON, TEXAS 76013 817-860-5440 **→** 328 Retail \$149

NEMAL ELECTRONICS COAXIAL CABLE SALE



RG8U-20 ft., PL-259 ea. end. RG214U dbl silver shield, 50 ohm. \$1.35/ft. 100 ft. RG8U with PL-259 on each end \$19.95 BELDEN Coax in 100 ft. rolls RG58U #9201 \$11.95 Grounding strap, heavy duty tubular braid 3/8 in. tinned copper..... 30e/ft

POLYETHLENE DIELECTRIC
 POLYETHLENE DIELECTRIC

 RG213 noncontaminating 95% shelld mil spec. 36e/ft.

 RG174/U mil spec. 96% shield.
 10e/ft.

 RG110 96% shield, 75-ohm mil spec.
 25e/ft.

 RG8U 96% shield, mil spec.
 \$27.95/100 ft. or 31e/ft.

 RG6AU double shield, 75-ohm.
 25e/ft.

 RG58AU stranded mil spec.
 12e/ft.

 RG58 mil spec. 96% shield.
 11e/ft

LOW LOSS FOAM DIELECTRIC RG8X 95% shield (black, white or gray).....\$14.95/100 ft. RG8U 80% shield CONNECTORS MADE IN USA
Amphenol Pl-259...
PL-259 push-on adapter shell.
PL-259 s SO-239...
Double Male Connector.
PL-258 Double Female Connector...
1 ft. patch cord w/RCA type plugs each end.
Reducer UG-175 or 176...
UG-255 (PL-259 to BNC)...
Elbow (M359)...
F59A (TV type)...
UG 21D/U Amphenol Type N Male for RG8...
BNC UG88C/U, male...
3/16 inch Mike Plug for Collins etc...
UG273 BNC to PL-259 10/\$3 89 10/\$5.89 .98€ 3/\$1 0010/\$1.99 .10/\$2.15\$3.00\$1.25 \$1.25 UG273 BNC to PL-259 \$3.00

FREE CATALOG
COD add \$1.50—FLA. Res. add 5% Sales Tax

Rotor Cable 8-con. 2-18 ga. 6-22 ga.... Connectors—shipping 10% add'l, 2.50 minimum √ 412

Cable-shipping \$3.00 1st 100 ft., \$2.00 each add'l 100 ft.

1327 NE 119th Street, Dept. RLO, No. Miami, FL 33161 Call (305) 661-5534

laska

licrowave Labs 4335 E. 5TH STREET ANCHORAGE, ALASKA 99: (907) 338-0340 ____406 _____DEPT

CHIP CAPACITORS

1.2. 2.2. 3.3, 4.7, 6.8, 10, 18, 22, 27, 47, 100, 120, 180, 220, 270, 330, 390, 470, 560, 680, 820, 1K, 1.2K 1.8K, 3.9K, 8.2K, 10K, 100K

GaAs FETS

MGF1400 NF 2.00B @ 4GHZ MAG 150B MGF1412 NF 0.80B @ 4GHZ MAG 18DB MCF1200 NF 1.00B @ 1GHZ, NF 2.20B & MAG 140B @ \$14.0

COAX CONNECTORS

CHASSIS MOUNT BNC CHASSIS MOUNT SOUARE FLANGE BNC PLUG FOR RG-58 SMA CHASSIS MOUNT SOUARE FLANGE SMA CHASSIS MOUNT PLUG SO. FLANGE SMA CHASSIS MOUNT STRIP-LINE TAB SMA PLUG FOR RG-58 \$6.1 \$8.5 \$6.7 SMA PLUG FOR RG-050
SMA PLUG FOR RG-174
SMA PLUG FOR RG-174
SMA PLUG FOR RG-174
TYPE N CHASSIS MOUNT SQUARE FLANGE
TYPE N PLUG FOR RG-9/RG-8
TYPE N DOUBLE MALE
"YOUR WEND HAT SCHILINGTO \$6.7 \$3.75

YPE N FOR .141 SEMI-RIGIO TYPE N CHASSIS MOUNT PLUG SQUARE FLANGE

SILVER PLATING KIT

\$14.00

Will plate Copper, Brass, Bronze, Nickel, Tin, Pewter Gold, and most white metal alloys \$36.00

V72T-1 2.7GHZ TO 3.2GHZ MIN POWER OUT 10 MW TUNING VOLTAGE 0 TO 20V Vcc -15 VDC @ 60 MA V82T-1 SAME AS V72T-1 BUT FREO.3.6GHZ TO 4.2GHZ

FEFLON CIRCUIT BOARD DBL SIDED 1 OZ

APPROX. 3.25 × 5.0 × .010 APPROX. 3.25 × 5.0 × .0312 APPROX. 3.25 × S.0 × .0625

FEED-THRU CAPACITORS

1000 PF SOLDER TYPE 470 PF SOLDER TYPE

LEADLESS CERAMIC CAPACITORS

NO WARRANTEE ON SEMICONDUCTORS OPEN AT 8 PM EST CLOSED 8PM PST OROERS ARE POSTAGE PAID COO - VISA - MASTERCHARGE



Fly Aroun the Worl

(and develop a world of business!)

Expand your sales world-wide. Meet importers and manufacturers in Asia and Europe at a series of electronics/computer trade shows arranged for your convenience in Tokyo, Taipei, Hong Kong, Beijing, Canton, Seoul, and Munich. Join about 200 fellow businessmen in taking advantage of this world market for sales and buying. Despite the reasonable tour price it includes some fabulous meals and first class hotels.

> Far East Electronics Tour (Oct. 24-Nov. 7, 1982)

Optional Around-the-World Tour Including Electronica '82 in Munich (Nov. 9-13, 1982)

Call Shirley collect for more information. Tel.: (415) 433-3072; (415) 433-3408

> Commerce Tours International 870 Market Street, Suite 742 San Francisco, CA 94102

EARTH STATION OWNERS & DEALERS:

You've got terrestrial interference... We've got filters!



The concrete under your new earth station isn't hard yet, but you've got trouble already-unwanted microwave signals are destroying your picture. Your customer is throwing tantrums, and you have two choices: Tear it down and eat the installation costs, or filter it.

We can help. Call us and we'll send you MTV/82, which tells how to eliminate terrestrial interference on earth stations and lists a complete line of filters designed and tested for this purpose. Created for effective use by novice and experienced earth station operators alike, MTV/82 explains each type of interference, describes the symptoms and recommends specific filters to solve your specific problems.

- microwave & IF bandpass filters
- IF traps

Products include:

- waveguide adapters
- power dividers
- coax adapters
- specials!

Call or write today and we'll also send you FG/82, "Earth Stations & Terrestrial Interference: A Filtering Guide for the Installing Dealer."

MICROWAVE FILTER COMPANY, INC. -136

6743 Kinne St., East Syracuse, NY 13057 Toll Free 1-800-448-1666 -- TWX 710-541-0493 NY/HI/AK/Canada (Collect) 315-437-3953

Build

Into

Quality

2 GHz Microwave Receiving Systems

The new Micro-System features a machined 18" parabolic reflector for maximum efficiency, a linear feed-point downconverter with ceramic high performance RF preamplifier transistor, a variable 12 to 18 volt regulated power supply and 50' of 7511 coaxial downlead, including a 3' jumper and matching transformer. The Micro-System includes a full 6 month warranty.

... 179** Micro-System (MS-645) Shipping & Handling: USA ... \$400 AK, HI & PR ... \$1000

Data Service Company

612-636-9469

3110 Evelyn Street Roseville, MN • 55113



Satellite Television

Whether you need 1 system or 100 we have the highest quality antenna to meet your utmost expectations and quality standards, at easy to live with prices.

MANUFACTURERS DISTRIBUTORS

GRAIN BINS - INDUSTRIAL - ELECTRICAL - IRRIGATION EQUIP

Send: \$7.95 for Introduction to Satellite manual.

Pictured is our 11 ft Dish with our easy setting one man in-

stallation trailer.

Write or call us for more information.

2 GHz Dual Stage Microwave Preamplifiers

Use the Ampire 2001 to improve the performance of your microwave receiving system. The broadband design lowers the system Noise Figure and increases the overall system gain. Use the Ampire 2001 for the TV band and the Ampire 1690N for the GOES and METOSAT satellite hand

Shipping: USA ... \$200 Foreign ... \$1000

TEM Microwave Corporation 22518 - 97th Avenue North

Corcoran. MN • 55374







NEW PRODUCTS

STRAIGHT-KEY KEYER

Designed exclusively for straight-key users, the Fist Fighter is an electronic keyer that accurately times the length of dots, dashes, and the spaces between them. The Fist Fighter uses a standard 1:3:1 timing ratio and requires no new hand motions. An automatic tune-up feature is built in so that normal key-down tune-up is possible, without the need for any extra switches. Speed is variable from about 3 to 30 wpm. The Fist Fighter will key grid-block and solid-state transmitters/transceivers. It is available in two forms: kits cost \$59.95 and an assembled version sells for \$79.95. Additional information and specifications are available from The Blacksburg Group,

Box 242, Blacksburg VA 24060. Reader Service number 482.

PHONE INTERCONNECT

The CES Model 560 interconnect is designed to interconnect a base station or control station to a telephone line. The 560 is a sampling type of interconnect. using no VOX circuits for control. The Model 560 is one way that repeaters located away from phone lines can have autopatch capability. When the interconnect is in use, the control station will transmit for one second and then sample the receiver for ten to twenty-five milliseconds to determine if a station is transmitting. If a signal is found, the control station will stay on receive until it stops; if no signal is present, the control



CQ Products' operating desk.

station will transmit for another second.

Toll-restrict and dial-out capability can be enabled by front-panel switches. The Model 560 does not affect the use of the control station for normal communication. It is priced at \$990. For more information, contact Communications Electronics Specialties, Inc., PO Box 507. Winter Park FL 32790. Reader Service number 478.

700 degrees F. With the selection of the proper tip, heat is delivered only to those points where it is needed. The temperature-adjustable soldering station comes complete with sponge holder, tip-wiping sponge, soldering iron, and stand. The suggested price is \$47.75. For further information. contact Wahl Clipper Corp., PO Box 578, Sterling IL 61081. Reader Service number 479.

SHACK FURNITURE

CQ Products announces the introduction of an operator's desk designed like an organ console to place all the operator's equipment within easy view and reach. The desk surface and shelves are constructed of 200-pound industrial-grade chipboard and are covered with formica. The two shelves are adjustable in height to accommodate virtually any ham or computer gear.

The desk is designed to fit into the corner of your ham shack and is also attractive enough to be placed in your living room or den. The desk occupies 60 inches from the room corner to each edge. It is priced at \$495. For more information, contact CQ Products, 8280 Janes Avenue, Suite 137-1700, Woodridge IL 60517. Reader Service number 476.

MICRO SOLDERING STATION

The Wahl Clipper Iso-Tip 7470 micro soldering station eliminates continuous switching to maintain temperature and, therefore, the spikes that can damage delicate electrical components. The totally grounded unit can be adjusted for any temperature between 500 and


VHF KITS

The R76 VHF FM receiver kit is an improved version of the R75 receiver for 10m, 6m, 2m, 220 MHz, or the adjacent commercial bands. It features a very low-noise front end, pump-resistant squelch with hysteresis to lock onto fading signals, onboard volume and squelch controls for easy wiring, and fixed i-f filters for easy alignment. It is available in two selectivity options, starting at \$84.95.


A new UHF receiver kit has also been introduced. The



Wahl's Iso-Tip 7470 micro soldering station.



The Fist Fighter.



CES's Model 560 phone interconnect.

WIRE AND CABLE RG-213 27€/ft RG-8U foam, 95% braid 23.5€/ft RG-8X foam, 95% braid 11.5€/ft RG-59 mil spec 11.5€/ft RG-11U 19€/ft 450 ohm ladder line, 100 ft roll \$10.75 8 conductor rotor cable 15€/ft 14 Ga. Stranded Copper (50 ft. mult.) 8€/ft 12 Ga. Solid Copperweld (50 ft. mult.) 8€/ft 14 Ga. Solid Copperweld (50 ft. mult.) 6€/ft 8 Ga Solid Aluminum (50 ft. mult.) 6€/ft
ANTENNA ACCESSORIES Ceramic Dogbone Insulators
ROTORS CDE AR-22 \$51.45 CDE CD-45 \$92.55 CDE HAM 4 \$170.30 CDE TAIL TWISTER \$238.25
ANTENNAS MINI PRODUCTS Mini Quad. \$127.95 MINI PRODUCTS C-4 Vert. \$55.00 BUTTERNUT HF6V \$110.00 BUTTERNUT 2MCV \$45.00 HY-GAIN. Call or write for HUSTLER. big discount price SHURE 444D DUAL IMP. MIC \$45.95 BENCHER PADDI ES. black/chrome. \$35.00/\$42.75

SHIPPING CHARGES ADDITIONAL, PA RESIDENTS INCLUDE 6% SALES TAX MC/VISA, PREPAY BY CERT CHECK OR MO AND TAKE A 2% DISCOUNT OFF THE ABOVE PRICES. PRICES SUBJECT TO CHANGE.

BENCHER PADDLES, black/chrome . \$35.00/\$42.75

\$35.00 \$15.95 \$69.75

VOCOM 5/82 MTR HT ANT VOCOM 2 IN 25 OUT 2 MTR AMP VOCOM 2 IN 50 OUT 2 MTR AMP

LARSON LM-150-MM

POCKET POWER

PLEASE SEND FOR FLYER LACUE COMMUNICATIONS, **ELECTRONICS**

102 Village St. . Johnstown, PA 15902 [814] 536-5500 HOURS MWTh 10 till 6 • Tu & F 10 till 9 Sat 10 till 4

Your Ham Tube Headquarters!

TOLL 800-221-0860 FREE **TUBES**

3-400Z	\$85 00	6883B	6 75
3-500Z	\$8500	7360	9 15
4 400A	\$80.00	7735A	29 50
4CX250B	\$50 00	8122	\$98.00
572B	\$39 50	8156	10 95
811A	\$12.00	8643	\$72.50
813	\$35.00	8673	\$72.50
6146B	\$6.50	8674	180 00
5360	\$4.25	8677(3CS1500a	A) 450 00
		8908	10 50
E.F. JOHNSON S			
	IOHS	MF CONNI	ECTORS
MRF 245/5D1416	\$30.00	PL 259	10/\$4.95
MRF 245/5D1416 MRF 454	\$30.00	PL 259 PL 258	10/\$4.9 10/\$8.9
MRF 245/5D1416 MRF 454	\$30.00 \$18.95	PL 259 PL 258	10/\$4.95 10/\$8.95 10/\$1.66
MRF 245/5D1416 MRF 454 MRF 455	\$30.00 \$18.95 \$12.50	PL 259 PL 258 UG 175/176 UG 255/U	10/\$4.9 10/\$8.9 10/\$1.6 \$2.50 ea
MRF 245/5D1416 MRF 454 MRF 455 MRF 644/5D1088	\$30.00 \$18.95 \$12.50	PL 259 PL 258 UG 175/176 UG 255/U UG 273/U	10/\$4.95 10/\$8.95 10/\$1.66 \$2.50 ea
MRF 245/5D1416 MRF 454 MRF 455 MRF 644/5D1088 2N3055	\$30.00 \$18.95 \$12.50 \$19.95	PL 259 PL 258 UG 175/176 UG 255/U UG 273/U	10/\$4.95 10/\$6.95 10/\$1.66 \$2.50 ea \$2.25 ea \$2.50 ea
MRF 245/5D1416 MRF 454 MRF 455 MRF 644/5D1088	\$30.00 \$18.95 \$12.50 \$19.95 \$.95	PL 259 PL 258 UG 175/176 UG 255/U UG 273/U M 358	10/\$4.9/ 10/\$8.9/ 10/\$1.6/ \$2.50 ea \$2.25 ea \$2.50 ea \$1.75 ea

TOP BRAND Popular Receiving Tube Types FACTORY BOXED 75/80% OFF LIST FREE LIST Available

Includes full line of RF Power Transistors Minimum Order \$25.

Allow \$3.00 Minimum for UPS Charges Write or phone for free catalog.
TUBES—BOUGHT, SOLD AND TRADED



Premium Prices Paid For EIMAC Tubes

COMMUNICATIONS, Inc. 2115 Avenue X Brooklyn, NY 11235 Phone (212) 646-6300 292

KD-44™ \$54.95 Parabolic Reflector Kit 900 MHz - 2.5 GHz

A low cost, high quality alternative to snow sleds and yagis. 44" diameter, 2 piece durable lightweight steel const. Includes feed-horn bracket, pre—cut hardware cloth and all hardware needed for assembly. Excellent for weather satel-lite and 1296 MHz experi-

Our kit also comes in a 2 4t, size with 19 db gain — ONLY \$24.50



2300 MHZ CONVERTER KIT. Includes PC board, parts & Instruction manual. SELECTIVE PREAMP... For use with above converter. This preamp can also be used with other manufacturer's boards for improved performance VARIABLE POWER SUPPLY... Includes all components, case, overlays, built in antenna DELUXE 2300 MHZ CONVERTER KIT \$99.95 Recommended for experienced kit builders. Dual-state selec-tive pre-amp, mixer, i.f. amplifier and no-drift crystal-con-trolled oscillator. 12V STATIONARY POWER SUPPLY..... For use with Deluxe Converte \$39.95 Assembled......\$54.95 MODEL TMVS-1KIT L TMVS-1RFKIT\$59.95 Assembled\$79.0

n RF Modulator for direct connection from VCR to T MODEL TMVS-1RFKIT

TEXAS MICROTRONICS


P.O. BOX 14116 ARLINGTON, TEXAS 78013 817-860-5440

TERMS:

Visa, MasterCard

Check, Money order and C.O.D. (Add \$2)

The Missing Link I



The Interfacetm suggested price \$189.95

Kantronics, the innovator in code readers and RTTY terminals, leads the pack again with The Interface.tm


Your personal computer becomes a complete CW and RTTY terminal with The Interfacetm linking it to your

The Interfacetm receives any shift of RTTY, ASCII, or CW and transmits all the necessary AFSK tones for RTTY, ASCII, and RTTY CW-ID. The manual includes a complete software example for the Apple II Plus, featuring split screen display, buffered keyboard, status display, and much more. Software is also available on diskette for Apple and cartridge for Atari.

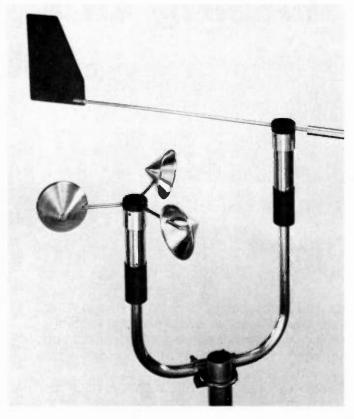
Follow the leader, Kantronics, into the computer age of amateur radio. See The Interfacet at your authorized Kantronics dealer, or contact


L-Kantronics

(913) 842-7745 1202 E. 23rd Lawrence, Kansas 66044



Hamtronics' Shuttle receiver.





TMAC Products' S.D.-500 weather station.



Palomar Engineers' PT-407 antenna tuner.

model R451 includes the features listed above plus automatic frequency control to lock onto drifting transmit signals. Kits are available with various options starting at \$94.95.

Hamtronics has a new line of low-noise amplifiers. In appearance, they resemble Hamtronics' earlier P30 and P432 receiver preamplifiers, but the circuit is new. They are optimized for lowest noise figure in the ham bands but can also be used on adjacent commercial bands. Noise figures typically run 0.5 dB at 28 and 50 MHz, 0.6 dB at 144 MHz, 0.7 dB at 220 MHz, and 0.95 dB at 432 MHz. Gain runs from 33 dB at 28 and 50 MHz to 17 dB at 432 MHz. The price is \$39.95 for the VHF units and \$44.95 for the UHF unit, all wired and tested.

The Hamtronics R110-450 UHF AM aircraft receiver may be used to listen to the Space Shuttle. Good results have been reported using simple UHF antennas. The special Shuttle receiver kit is available off the shelf for \$94.95.

For further information on these products, write to Hamtronics, Inc., 65-V Moul Road, Hilton NY 14468; (716)-392-9430. Reader Service number 480.

WEATHER STATION

TMAC Products is introducing the S.D.-500 weather station. This system provides wind velocity indications from 0-100 mph and wind direction readings covering 16 compass points. The console is constructed of hand-finished mahogany and the transmitter can be up to 300 feet away from the console and a 50-foot cable is supplied. The unit is powered by 155 volts ac. The list price is \$360. For more information, contact TMAC Products, PO Box 28341, Columbus OH 43228. Reader Service number 483.

ANTENNA TUNER

The Palomar Engineers PT-407 is a general-purpose tuner for 1.8-30 MHz to match antennas fed with coaxial or open-wire lines, single-wire or mobile antennas. The 300-Watt power rating makes it just right for most transceivers. The PT-407 is an efficient tuner with a large airwound coil, a large balun for open-wire feed, and ceramic insulation throughout. It is housed in an 8"x4"x7" aluminum cabinet. All controls are on the front panel, coaxial connectors are S0-239, and porcelain insulators are used for balanced lines and single-wire inputs. The PT-407 antenna tuner sells for \$149.95. For more information, write to Palomar Engineers, 1924-F W. Mission Road, Escondido CA 92025.

SATELLITE STATION

The Ten-Tec Model 2510 contains a 435-MHz USB/CW transmitter and a high dynamic range 2-meter-to-10-meter receive converter. The Model 2510 and a 10-meter SSB/CW receiver provide full duplex, transmit, and receive functions for operating on the upcoming OSCAR Phase 3 satellite in Mode B.

The transmitter operates from 435 to 435.5 MHz (coverage can be extended to 437 MHz with an optional oscillator). Ten Watts out is available in USB and CW. The receive portion converts 144-146 MHz to 28-30 MHz. A 12-volt power supply is required. Amateur net price for



AEA's MBA-RC reader/converter.



Yaesu's FT-290R transceiver.

the Model 2510 is \$489. For more information, contact Ten-Tec, Sevierville TN 37862.

READER/CONVERTER

The Advanced Electronics Applications MBA-RC (Morse, Baudot, ASCII Reader/Code Converter) is actually several sophisticated devices all wrapped up in one package. The unit performs as a full-function decoder and display unit for Morse-, Baudot-, and ASCII-

coded signals, operating directly from the audio output of any stable communications receiver. The MBA-RC also encompasses a Morse, Baudot, and ASCII encoder and code converter. The unit will perform serial-to-parallel and parallel-toserial code conversions as well as cross-mode conversions. All the necessary analog processing and tone generation for twoway contacts in any MBA codes is included.

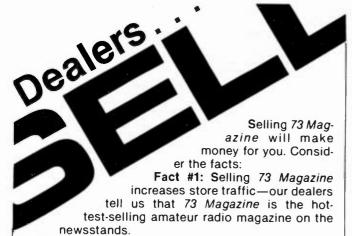
Other features include a built-

in sidetone monitor, an FSK tone generator, and an automatic station ID message. The MBA-RC has a list price of \$469.95. For more information, contact Advanced Electronic Applications, PO Box 2160, Lynwood WA 98036. Reader Service number 477.

PORTABLE TRANSCEIVERS

The FT-290R and FT-690R are multi-mode battery portable transceivers for 2 meters and 6

meters, respectively. Designed for 2.5 Watts output on SSB, CW, and FM (the FT-690R also has AM), these transceivers use liquid crystal displays and include scanning in variable steps. The FT-290R and FT-690R are powered by alkaline or nicad C-cells (not supplied). The FT-290R is priced at \$399 and the FT-690R is offered for \$379. For more information, contact Yaesu Electronics Corp., PO Box 49, Paramount CA 90723. Reader Service number 481.



Fact #2: There is a direct correlation between store traffic and sales—increase the number of people coming through your door and you'll increase sales. Fact #3: Fact #1 + Fact #2 = INCREASED \$ALE\$, which means more money for you. And that's a fact.


For information on selling 73 Magazine, call 800-343-0728 and speak with Ginnie Boudrieau, our bulk sales manager. Or write to her at 73 Magazine, 80 Pine St., Peterborough, NH 03458.



800-343-0728



Wayne Green Books



*TRS-80 and TRSDOS are trademarks of the Radio Shack Di-

TEXTEDIT—A Complete Word Processing System in

by Irwin Rappaport

TEXTEDIT is an inexpensive word processor that you can adapt to suit your needs, from writing form letters to large texts. It is written in modules, so you can load and use only those portions that you need, included are modules that perform:

- -right justification
- -ASCII upper/lowercase conversion
- -one-key phrase entering
 -complete editorial functions
- and much more!

TEXTEDIT is written in TRS-80° Disk BASIC, and the modules are documented in the author's admirably clear tutorial writing style. Not only does frwin Rappaport explain how to use TEXTEDIT; he also explains programming techniques implemented in the system. TEXTEDIT is an inexpensive word processor that helps you learn about BASIC programming. It is written for TRS 80 Models I and III with TRSDOS 2.2/2.3 and 32K.

BK7387 \$9.97 Disk Available DS7387 \$19.97

Annotated BASIC—A New Technique for Neophytes.

BASIC programming was supposed to be simple—a beginner's programming language which was so near to English that it could be easily understood. But, in recent years, BASIC has become much more powerful and therefore much more difficult to read and understand. BASIC simply Isn't basic anymore.

Annotated BASIC explains the complexities of modern BASIC. It includes complete Annotated BASIC explains the complexities of modern BASIC. Includes complete TRS-80* Level II BASIC programs had you can use Each program is annotated to explain in step-by-step fashion the workings of the program. Programs are flowcharted to assisted you in following the operational sequence. And—each chapter includes a description of the new concepts which have been introduced.

Annotated BASIC deals with the hows and whys of TRS-80 BASIC programming. How is a program put logether? Why is it written that way? By observing the programs and following the annotation, you can develop new techniques to use in your own programs—or modify

commercial programs for your specific use.

Annotated BASIC Volume 1 contains Projecting Profits, Surveyor, Things to Do, Tax Shelter, Introduction to Digital Logic, Camelot, The Soundex Code, Deduction, Op Amp, Contractor

Cost Estimating. BK7384 \$10.95 ISBN 0-88006-028-X

Annotated BASIC Volume 2 contains Rough Lumber List, Trip Mileage, Flight Plan, OSCAR Data, SWR/Antenna Design, Supermaze, Petals Around the Rose, Numeric Analysis, Demons, Air Raid, Geography Test, Plumbing System Design. BK7385 \$10.95 ISBN 0-88006-037-9

Order Both Volumes and Save! BK738402 \$16.95

KILOBAUD KLASSROOM-A practical course in digital electronics By George Young and Peter Stark

Learning electronics theory without practice isn't easy. And it's no fun to build an elec tropics project that you can't use Kilobaud Klassroom the popular series first published in Kilobaud Microcomputing, combines theory with practice. This is a practical course in digital electronics. It starts out with very simple electronics projects, and by the end of the

course you'll construct your own working microcomputer!
Authors Young and Stark are experienced teachers, and their approach is simple and direct.
Whether you're learning at home or in the classroom, this book provides you with a solid background in electronics—and you'll own a computer that you built yourself!

Kilobaud Klassroom contains Getting the Ball Rolling, Gates and Flip-Flops Explained, J.K. Flip-Flops and Clocked Logic, PC Boards and Power Supplies, Hardware Logical Functions, Voltage, Current and Power Supplies, Transistors, Diodes and OP Amps, Pulses and More Pulses. Counters and Registers, Bus Traffic Control, ROM and RAM Memorles, I/O Circultry. Pulses, Counters and Registers, Bus Traffic Control, ROM and RAM Memories, in Circuity, Parallel and Serial I/O Ports, Computer I/O III, Computer I/O IV, Computer I/O V, Processor Connections, Finally ... The Kilobaud Krescendo, Eproms and Troubleshooting, Expan-sions and Programming, Machine Language Programming, Assembly-Language Program-ming, Connecting to the Outside World.

ISBN: 0-88006-027-1 (available December) BK7386 \$14.95

THE NEW WEATHER SATELLITE HANDBOOK-By Dr. Ralph E. Taggart WB8DQT-

Here is the completely updated and revised edition of the best-selling Weather Satellite Mandbook — containing all the information on the most sophisticated spacecraft now in orbit. Dr. Taggart has written this book to serve both the experienced amateur satellite enthusiast and the newcomer. This book is an introduction to satellite watching, that tells you how to construct a complete and highly effective ground station. Not just ideas, but solid hardware designs and all the instructions necessary to operate the equipment are included. An entire chapter is devoted to microcomputers and the Weather Satellite Station, and for the thousands of experimenters who are operating stations. The New Weather Satellite Handbook details all the procedures necessary to follow the current

Weather Satellite contains Operational Satellite Systems, Antenna Systems, Weather Satellite Receivers. A Cathode Ray Tube (CRT) Monitor for Satellite Picture Display, A Direct-Printing Facsimile System for Weather Satellite Display, How to Find the Satellite,

ISBN 0-88006-015-8 available now! BK7383 \$8.95



vision of Tandy Corporation

FOR TOLL-FREE ORDERING CALL 1-800-258-5473 WAYNE GREEN BOOKS ● PETERBOROUGH NH 03458

Use the order card or itemize your order on a separate piece of paper and mall to Wayne Green Books Att: Sales ● Peterborough NH 03458. Be sure to include check or detailed credit card information. (Visa, Master Charge or American Express accepted.)

No C.O.D. orders accepted. All orders add \$1.50 for the first book, postage and handling; \$1.00 each additional book; \$10.00 per book foreign air mail. Please allow 4-6 weeks after publication for delivery. Questions regarding your order? Please write to Customer Service at the above address.

Better by the dozen.

- NEVER SAY DIE—If you want controversy, Wayne Green W2NSD/1 will give it to you. His popular column ranges from travelogue to tirade and is guaranteed to entertain, inspire and enlighten you.
- DX—This globe-trotting column keeps you informed about the news of the DX world from Kingman Reef to Bahrain.
- CONTESTS—You get all the news on the contest world from Robert Baker WB2GFE. He'll give you information on upcoming events and results from recent contests.
- FUN—Just for fun, John Edwards KI2U provides you with wacky puzzles, quizzes, and games that test your ham mettle.
- FCC—If you're looking to the future, these outtakes from the Federal Register chronicle changes in policy and regulations that relate to amateur radio.
- RTTY LOOP—To keep you abreast of radioteletype developments, Marc Leavey WA3AJR explains the new RTTY equipment, the increasing role of computers in RTTY, and other matters of interest to digital communications fans.
- REVIEWS—Before you buy, save yourself some money...check 73's in-depth evaluation of the latest gear.
- HAM HELP—As a service to you, 73 prints your questions in our magazine. This helps you to obtain hard-to-get parts, schematics, and owner's manuals.
- SATELLITES—From Phase III to TVRO, 73 Magazine covers the news of the satellite world like no other radio amateur magazine.
- NEW PRODUCTS—This brief look at the latest ham equipment on the market keeps you on top of new developments in amateur radio.
- AWARDS—To find out what certificates are available where, read Bill Gosney KE7C's coverage of all the ham radio awards.
- CONSTRUCTION—The builder's magazine that's 73. You get the best projects from the best authors every month.

Send me a dozen issues of

MAGAZINE
for the dozen reasons listed!

- ☐ 1 year, USA \$19.97
- ☐ 1 year, CANADA, US funds \$22.97
- ☐ 1 year, Foreign Surface, \$39.97. drawn on U.S. banks only.☐ MC ☐ VISA ☐ AM. EXP. ☐ CHECK/MO

Name _____

Address _____

City ______ State _____ Zip ____

Card # ______Ex . Date _____

.

Interbank #

Signature

73 Magazine Subscription Dept.

P.O. Box 931, Farmingdale, NY 11737

Please allow 4-6 weeks delivery

326B6





THE 1982 EDITION **GENERAL LICENSE** STUDY GUIDE

by Timothy M. Daniel N8RK

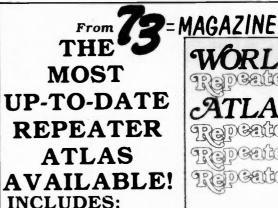
This is the complete guide to the General License. Learning rather than memorizing is the secret. This is not a question-and-answer guide that will gather dust when the FCC issues a new test. Instead, this book will be a helpful reference, useful long after a ham upgrades to General. Includes up-to-date FCC rules and an application form.

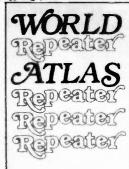
ORDER yours today and talk to the world. SG7358 \$6.95

Please call regarding availability

*Use the order card on the Reader Service page of this magazine or itemize your order on a separate piece of paper and mall to: 73 Radio Bookshop Peterborough NH 03458. Be sure to include check or detailed credit card information. No C.O.D. orders accepted. Add \$1.50 handling charge for the first book; \$1.00 for each additional book. Questions regarding your order? Please write to Customer Service at the above address. Please allow 4-6 weeks for delivery.

> FOR TOLL FREE ORDERING CALL 1-800-258-5473



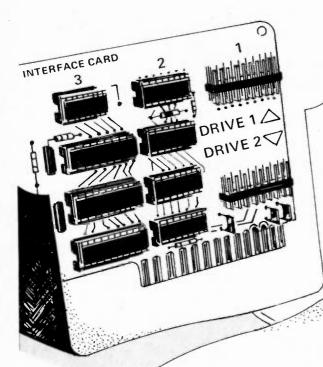


- LISTINGS BY STATE AND COUNTRY
- LISTINGS BY FREQUENCY
- MAPS FOR EACH STATE
- ●28 MHZ THROUGH 1296 MHZ
- PERFECT FOR MOBILING
- WORLD REPEATER ATLAS-BK7315-Completely updated, over 230 pages of repeater listings are indexed by location and frequency. More than 50 maps pinpoint 2000 repeater locations throughout the USA. Foreign listings include Europe, the Middle East, South America and Africa. \$4.95.

IN STOCK AND READY TO SHIP

'Use the order card on the Reader Service page of this magazine or itemize your order on a separate piece of paper and mail to: check or detailed credit card information. No C.O.D. orders accepted. Add \$1.50 handling charge for the first book; \$1.00 for each additional book. Questions regarding your order? Please write to Customer Service at the above address. Please allow 4-6 weeks for delivery

FOR TOLL FREE ORDERING CALL 1-800-258-5473



The Electronic Breadboard

Computer Aided Design (CAD) is one of the newest of the applications of microcomputer technology. THE ELECTRONIC BREADBOARD permits the design and analysis of analog circuits. It can be used to evaluate voltages, currents, impedance and the frequency response of any circuit.

This package is ideal for audio component repairmen, ham radio technicians, hobbyists, electrical engineers, telecommunications engineers, audiophiles and students of electronics. Plug it in and slice away a lot of guesswork.

0287R-67 Model I & III level II 16K \$49.95*

PETERBOROUGH, N.H. 03458


TO ORDER: See your local Instant Software dealer or call Toll-Free 1-800-258-5473 orders only In New Hampshire 1-603-924-9471 Mon.-Frl. 8:00 am-4:30 pm E.S.T.



FOR THE NOVICE

New, updated editions of our famous novice

license study guide and novice study tapes.



- NOVICE STUDY GUIDE—by Timothy M. Daniel N8RK. Here is the most up to date novice guide available. It is complete with Information about learning Morse Code, has the latest FCC amateur regulations and the current FCC application forms. This guide is not a question/answer memorization course but rather it emphasizes the practical side of getting a ham license and putting a station on the air. It reflects what the FCC expects a Novice to know without page after page of dull theory. The most current information still available at last year's price. SG7357 \$4.95.*
- NOVICE STUDY TAPES—If you are just getting started in ham radio, you'll find these tapes indispensable! This up-to-the-minute revision of the 73 Study Course is the perfect way to learn everything you need to breeze through the Novice written exam. Theory, FCC regulations, and operating skills are all covered, and you'll be amazed at how fast you learn using these tapes!

 Once the test is behind you, these tapes will go right on being useful, because they are packed with the latest information on setting up your own ham station, and getting on the air.

 Thousands of people have discovered how easy learning from cassette can be—order now and enter the fascinating world of ham radio! CT7300 Set of 3—\$15.95.*

Scientists have proven that you learn faster by listening than by reading because you can play a cassette tape over and over in your spare time—even while you're driving! You get more and more into each time you hear it. You can't progress without solid fundamentals. These three hour-long tapes give you all the basics you'll need to pass the Novice exam easily. You'll have an understanding of the basics which will be invaluable to you for the rest of your life! Can you afford to take your Novice exam without first listening to these tapes?

Special Offer! Both Novice License Study Guide and Novice Study Tapes \$19.95 Order NP7300.

GENERAL LICENSE STUDY GUIDE

NEW NEW NEW NEW

GENERAL LICENSE STUDY GUIDE—by Timothy M. Daniel N8RK. This is the complete guide to the General License. Learning rather than memorizing is the secret. This is not a question-and-answer guide that will gather dust when the FCC issues a new test. Instead, this book will be a helpful reference, useful long after a ham upgrades to General. Includes up-to-date FCC rules and an application form. Order yours today and talk to the world. SG7358 \$6.95



Style W





◆ QSL CARDS—73 turns out a fantastic series of QSL cards at about half the cost of having them done elsewhere because they are run as a fill-in between printing books and other items in the 73 Print Shop. 250 Style W—QW0250—for \$8.95°; 500 Style W—QW0250—for \$8.95°; 500 Style X—QX0500; 250 Style X—QX0250—for \$8.95°; 500 Style X—QX0500; 250 Style Y—QY0250—for \$8.95°; 500 Style Y—QY0500—for \$13.95. Allow 6-12 wks. for delivery.

● LIBRARY SHELF BOXES—These sturdy white. corrugated, dirt-resistant boxes each hold a full year of 73, Kilobaud Microcomputing or 80 Microcomputing. With your order, request self-sticking labels for any of the following: 73, Kilobaud Microcomputing, 80 Microcomputing, CQ, QST, Ham Radio, Personal Computing, Radio Electronics, Interface Age, and Byte. Order 1—BX1000—for \$2.00°; order 2-7—BX2002—for \$1.50 each*; order 8 or more—BX1002—for \$1.25 each*.

For Your

Ham Shack

● Preserve and protect your collection for a lifetime! Order these handsome red binders with gold lettering. \$7.50 for 1, 3 for \$21.75, 6 for \$42.00. (Postpaid within USA, please add \$2.50 per order outside USA.) Check or money orders only, no phone or C.O.D. orders. 73 Binders, P.O. Box 5120, Philadelphia, PA 19141.

*NOTE-Above address for Binders only.

73 Code Tapes any four tapes for

\$15.95! \$4.95 each

"GENESIS"

5 WPM—CT7305—This is the beginning tape for people who do not know the code at all. It takes them through the 26 letters, 10 numbers and necessary punctuation, complete with practice every step of the way using the newest blitz teaching techniques. It is almost miraculous! In one hour many people—including kids of ten—are able to master the code. The ease of learning gives confidence to beginners who might otherwise drop out.

"THE STICKLER"

6+ WPM—CT7306—This is the practice tape for the Novice and Technician licenses. It is made up of one solid hour of code, sent at the official FCC standard (no other tape we've heard uses these standards, so many people flunk the code when they are suddenly—under pressure—faced with characters sent at 13 wpm and spaced for 5 wpm). This tape is not memorizable, unlike the zany 5 wpm tape, since the code groups are entirely random characters sent in groups of five.

"BACK BREAKER"

breaking tape

"COURAGEOUS"

20 + WPM—CT7320—Code is what gets you when you go for the Extra class license. It is so embarrassing to panic out just because you didn't prepare yourself with this tape. Though this is only one word faster, the code groups are so difficult that you'll almost fall asleep copying the FCC stuff by comparison. Users report that they can't believe how easy 20 per really is with this fantastic one hour tape.

"OUTRAGEOUS"

25 + WPM—CT7325—This is the tape for that small group of overachieving hams who wouldn't be content to simply satisfy the code requirements of the Extra Classicense. It's the toughest tape we've got and we keep a permanent file of hams who have mastered it. Let us know when you're up to speed and we'll inscribe your name in 73's CW "Hall of Fame."

SSTV TAPE

• SLOW SCAN TELEVISION TAPE—CT7350—Prize-winning programs from the 73 SSTV contest. Excellent for Demo! \$5.95.*

 BACK ISSUES—Complete your collection; many are prime collectables now, classics in the field! A full col-lection is an invaluable compendium of radio and electronics knowledge!

73 BACK ISSUE-BEFORE JULY 1980 733006 73 BACK ISSUE JULY 1980 THRU OCT. 1981 73350 73 BACK ISSUE NOV. 1981 TO PRESENT 73350P 73 BACK ISSUE-5 YOUR CHOICE 73005 73 BACK ISSUE—10 YOUR CHOICE \$10.75 73010 73 BACK ISSUE-25 YOUR CHOICE 73025 \$27.00 73125 73 BACK ISSUE-25 OUR CHOICE \$14.00

Shipping: Please add \$1.00 per magazine. Orders of ten magazines or twenty-five magazines add \$7.50 per order.

*Use the order card in this magazine or Itemize your order on a separate piece of paper and mall to: 73 Radio Bookshop • Peterborough NH 03458. Be sure to Include check or detailed credit card Information. No C.O.D. orders accepted. All orders add \$1.00 handling. Please allow 4-6 weeks for delivery. Questions regarding your order? Please write to Customer Service at the above address. (Prices subject to change on books not published by 73 Magazine.)

HAND BOOKS FOR THE HAMSHACK

THE COMPLETE SHORTWAVE LISTENER'S HAND-BOOK, 2nd EDITION by Hank Bennett and Harry L. Helms. This comprehensive volume contains loads of new information from all over the world on the latest developments in SWL technology clubs, associations, practices and stations. A thorough guide to stations of the world by general continental area and frequency is included. BK1241 \$9.95

THE TEN METER FM HANDBOOK-by Bob Heil K9EID. I'ME IEN METER FM HANDBOOK—by Bob Heil K9EID. This handbook has been published to help the ten meter enthusiast learn more about the many methods of con-versions and tricks that are used to make existing units work better. Join the great "tinkerers" of the world on ten FM and enjoy the fantastic amount of fun in communi-cating with amateur stations worldwide on ten meter FM. BK1190 \$4.95.*

THE PRACTICAL HANDBOOK OF AMATEUR RADIO FM REPEATERS—by Bill Pasternak WA6ITF (author of 73 Magazines monthly column "Looking West") This is the book for the VHF/UHF FMer, compiled from material submitted by over a hundred individuals, clubs, organizations and equipment manufacturers. A "must have" for your ham shack shelf. BK1185 \$12.95.*



TOOLS & TECHNIQUES FOR ELECTRONICS—by A. A. Wicks Is an easy-to-understand book written for the beginning kit-builder as well as the experienced hobylst. It has numerous pictures and descriptions of the safe and correct ways to use basic and specialized tools for electronic projects, as well as specialized metal-working tools and the chemical aids which are used in repair shops. BK7348 \$4.95.*

BEHIND THE DIAL—This book explains, in detail, what's going on on all the frequencies, from shortwave up.to microwave. It gives the reader a good idea of what he can find and where to find it, Including some of the secret stations such as the C.I.A. and the F.B.I. Everything is covered short of microwave monitoring. Anyone interested in purchasing a shortwave receiver should have a copy of this book, surveillance, station layout consideration, antenna systems, interface, and the electromagnetic spectrum, are included. BK7307 \$4.95

THE NEW WEATHER SATELLITE HANDBOOK—by Dr. Raiph E. Taggart WB8DQT. Here is the completely updated and revised edition containing all the Information on the most sophisticated and effective spacecraft now in orbit. This book serves both the experienced amateur satellite enthusiast and the newcomer. enced amateur satellite enthusiast and the newcomer. It is an introduction to satellite watching, providing all the information required to construct a complete and highly effective ground station. Solid hardware designs and all the instructions necessary to operate the equipment are included. For experimenters who are operating stations, the book details all procedures necessary to modify equipment for the new series of spacecraft. Amateur weather satellite activity represents a unique blend of Interests encompassing electronics, meteorology and astronautics. Join the privileged few in watching the spectacle of earth as seen from space on your own monitoring equipment. BK7383 \$8.95.

THE 73 TEST **EQUIPMENT LIBRARY**

VOL. II AUDIO FREQUENCY TESTERS—Jam-packed with all kinds of audio frequency test equipment. If you're into SSB, RTTY, SSTV, etc., this book is a must for you... a good book for hi-fi addicts and experimenters, too! LB7360 \$4.95.*

VOL. III RADIO FREQUENCY TESTERS-Radio frequency waves, the common denominator of amateur radio. Such items as SWR, antenna impedance, line impedance, RF output, and field strength, detailed instructions on testing these items includes sections on signal generators, crystal calibrators, grid dip oscillators, noise generators, dummy loads, and much more. LB7361 \$4.95.*


VOL. IV IC TEST EQUIPMENT—Become a trouble shooting wizard! In this fourth volume of the 73 TEST EQUIPMENT LIBRARY are 42 home construction projects for building test equipment to work with your ham station and in servicing digital equipment. Plus a cumulative index for all four volumes for the 73 TEST EQUIPMENT LIBRARY. LB7362 \$4.95.*

RF AND DIGITAL TEST EQUIPMENT YOU CAN BUILD—BK1044—Rf burst, function, square wave generators, variable length pulse generators—100 kHz marker, I-f and if sweep generators, audio osc, alf if signal injector, 146 MHz synthesizer, digital readouts for counters, several counters, prescaler, microwave meter, etc. 252 pages. BK1044 \$5.95.*

FOR COOKBOOK THF CONTESTER

THE CONTEST COOKBOOK-This book reveals the THE CONTEST COOKBOOK—This book reveals the secrets of that elite group of operators who top the list when the contest results are published. It contains detailed suggestions for the first-time contester as well as tips for the advanced operator. Domestic, DX, and specialty contests are all discussed, complete with photographs and diagrams showing the equipment and operating aids used by the top scorers. For the serious contester, BK7308 \$5.95.


THE 73 TECHNICAL LIBRARY



THE CHALLENGE OF 180—The growth of amateur radio today is encouraging the use of 160 meters. All the information necessary to get started on this unique band, the all-important antenna and ground systems are described in detail. Also, how to get on, top-band operating tips, top-band transmitters, propagation, weather receiving equipment, and more are covered in full. The introduction contains interesting photos of Stew Perry's (the King of 160) shack. This reference is useful to new and experienced top-band operators. BK7309 \$4.95

INTERFERENCE HANDBOOK-by William R. Nelson, INTERFERENCE HANDBOOK—by William B. Nelson, WA6EQG—This timely handbook covers every type of RFI problem and gives you the solutions based on practical experience. Covers interference to TV, radio, hi-fi, telephone, radio amateur, commercial and CB equipment. Power line interference is covered in depth—how to locate it, cure it, work with the public, safety precautions, how to train RFI investigators. Written by an RFI expert with 33 years of experience, this profusely illustrated book is packed with practical easy-to-understand information. BK1230 \$8.95.*

OWNER REPAIR OF RADIO EQUIPMENT—by Frank Glass K6RQ. Here's a book that will teach you an approach to troubleshooting without a shack full of test equipment. Written in a narrative, non-mathematical style, it will encourage you to successfully fix your own rig problems 80 to 90% of the time. Even if you don't want to fix, you can learn a lot about how things work and fail. Add to your library and personal expertise. BK7310 \$7.95.* OWNER REPAIR OF RADIO EQUIPMENT—by Frank



WORLD PRESS SERVICE FREQUENCIES—by Thomas Harrington Can't wait to hear the evening news, or are you wondering about the news that you aren't hearing? Receive by Radio Teletype (RTTY) all the world capitols on a 24 hour a day basis. This book gives you the frequencies and times of broadcast of such news services as AP, UPI, Reuters, TASS, VOA and London Press. Also included is an introduction to RTTY with information on equipment, antennas, abbreviations—everything you need to get started in RTTY. BK1202 \$7.95*

SSB...THE MISUNDERSTOOD MODE—by James B. Wilson. Single Sideband Transmission...thousands of us use it every day, yet it remains one of the least understood facets of amateur radio. J. B. Wilson presents several methods of sideband generation, amply illustrated with charts and schematics, which will enable the ambitious reader to construct his own sideband generator. A must for the technical typerators because band generator. A must for the technically-serious ham. BK7351 \$5.50.*

PROPAGATION WIZARD'S HANDBOOK— by J. H. Nelson. When sunspots riddled the worldwide communications networks of the 1940s, John Henry Nelson looked to the planets for an answer. The result was a looked to the planets for an answer. The result was a theory of propagation forecasting based upon interplanetary alignment that made the author the most reliable forecaster in America today. The book provides an enlightened look at communications past, present, and future, as well as teaching the art of propagation forecasting. BK7302 \$6.95.*

IC OP-AMP COOKBOOK—by Walter G. Jung. Covers not only the basic theory of the IC op amp in great detail, but also includes over 250 practical circuit applications, liberally illustrated. 592 pages, $5\% \times 8\%$, softbound. BK1028 \$14.95.*


*Use the order card in this magazine or Itemize your order on a separate piece of paper and mail to: 73 Radio Bookshop ● Peterborough NH 03458. Be sure to include check or detailed credit card information. No C.O.D. orders accepted. All orders add \$1.00 handling. Please allow 4-6 weeks for delivery. Questions regarding your order? Please write to Customer Service at the above address. (Prices subject to change on books not published by 73 Magazine.)

FOR TOLL FREE ORDERING CALL 1-800-258-5473

RADIO BOOKSHOP

ANTENNA BOOKS





VHF ANTENNA HANDBOOK—The new VHF Antenna Handbook details the theory, design, and construction of hundreds of different VHF and UHF antennas... a practical book written for the average amateur who takes joy in building, not full of complex formulas for the design engineer. Packed with fabulous antenna projects you can build. BK7368 \$5.95.*

 BEAM ANTENNA HANDBOOK (New 5th edition)— BK1197—Yagl beam theory, construction and operation information on wire beams, SWR curves and matching systems. A "must" for serious DXers. \$5.95*

VHF HANDBOOK FOR RADIO AMATEURS—BK1198
 —Contains Information on FM theory, operation and equipment, VHF antenna design and construction, satellite.EME, and the newest solid-state circuits. \$6.95:

●THE RADIO AMATEUR ANTENNA HANDBOOK— BK1199—All about wire antennas, beams, tuners, baluns, coax, radials, SWR and towers. Clear and complete Information. 36.95*

• SIMPLE, LOW-COST WIRE ANTENNAS FOR RADIO AMATEURS—BK1200—All new data and everything you want to know about low-cost, multi-band antennas, inexpensive beams, "invisible" antennas for hams in "tough" locations. \$6.95

Dipole and B Long-Wire O Antennas C

PRACTICAL ANTENNAS FOR THE RADIO AMATEUR
—A manual describing how to equip a ham station with
a suitable antenna. A wide range of antenna topics,
systems, and accessories are presented giving the
reader some food for thought and practical data for construction. Designed to aid the experienced ham and
novice as well. Only BK1015 \$9.95.

73 DIPOLE AND LONG-WIRE ANTENNAS—by Edward M. Noll W3FQJ. This is the first collection of virtually every type of wire antenna used by amateurs. Includes dimensions, configurations, and detailed construction data for 73 different antenna types. Appendices describe the construction of noise bridges, line tuners, and data on measuring resonant frequency, velocity factor, and swr. BK1016 \$5.50.*

• ALL ABOUT CUBICAL QUAD ANTENNAS (2nd edition)—BK1196—The "Classic" on Quad design, theory, construction, and operation. New 2nd edition contains new feed and matching systems and new data. \$5.95.*

● HOW TO DEFEND YOURSELF AGAINST RADAR—BK1201—by Bruce F. Bogner and James R. Bodnar, a lawyer and radar expert. This book gives you the ammunition to challenge the radar "evidence" that usually leads to a speeding conviction. The major part of the book details the inner workings of radar—you'll become more of an expert than most police officers and judges. The remainder of the book outlines how to defend yourself against a speeding ticket—the observations, measures and testimony you must obtain to defend yourself without the help of a lawyer. The price is a lot less than a fine! \$6.95*

MICROCOMPUTER BOOKS

ANNOTATED BASIC—A NEW TECHNIQUE FOR NEO-PHYTES. VOL 1 & 2—Annotated BASIC explains the complexities of modern BASIC. It includes complete TRS-80° Level II BASIC programs that you can use. Each program is annotated to explain in step-by-step fashion the workings of the program. Programs are flowcharted to assist you in following the operational sequence. And—each chapter includes a description of the new concepts which have been introduced. Annotated BASIC Volume 1 BK7384 \$10.95 Annotated BASIC Volume 2 BK7385 \$10.95 Order Both Volumes and Save! BK738402 \$18.95

KILOBAUD KLASSROOM—by George Young and Peter Stark, Learning electronics theory without practice isn't easy. And it's no fun to build an electronics project that you can't use. Kilobaud Klassroom, the popular series first published in Kilobaud Microcomputing, combines theory with practice. This is a practical course in digital electronics. It starts out with very simple electronics projects, and by the end of the course you'll construct your own working microcomputer!

course in digital electronics. It starts out with very simple electronics projects, and by the end of the course you'll construct your own working microcomputer!

Authors Young and Stark are experienced teachers, and their approach is simple and direct. Whether you're learning at home or in the classroom, this book provides you with a solid background in electronics—and you'll own a computer that you built yourself!

BK7386 \$14.95

• 40 COMPUTER GAMES—BK7381—Forty games in all in nine different categories. Games for large and small systems, and even a section on calculator games. Many versions of BASIC used and a wide variety of systems represented. A must for the serious computer gamesman, \$7.95*

man, 57.95"

• UNDERSTANDING AND PROGRAMMING MICRO-COMPUTERS—BK7362—A valuable addition to your computing library. This two-part text includes the best articles that have appeared in 73 and Kilobaud Microcomputing magazines on the hardware and software aspects of microcomputing. Well-known authors and well-structured text helps the reader get Involved. \$10.95"

TEXTEDIT—A Complete Word Processing System in kit form—by Irwin Rappaport. TEXTEDIT is an inexpensive word processor that you can adapt to suit your needs, from writing form letters to large texts. It is written in modules, so you can load and use only those portions that you need. Included are modules that perform right justification, ASCII upper/lowercase conversion, one-key phrase entering, complete editorial functions, and much more! TEXTEDIT is written in TRS-80* Disk BASIC, and the modules are documented in the author's admirably clear tutorial writing style. Not only does Irwin Rappaport explain how to use TEXTEDIT, he also explains programming techniques implemented in the system. TEXTEDIT is an inexpensive word processor that helps you learn about (BASIC programing, It is written for TRS-80 Models I and III with TRS-DOS 2.2/2.3 and 32/K. "TRS-80 and TRSDOS are trademarks of the Radio Shack Division of Tandy Corporation. BK7387 \$9.97

• SOME OF THE BEST FROM KILOBAUD/MICROCOM-PUTING—BK7311—A collection of the best articles that have recently appeared in Kilobaud/ MICROCOMPUT-ING. Included is material on the TRS-80 and PET systems, CP/M, the 8080/8085/Z80 chips, the ASR-33 terminal. Data base management, word processing, text editors and file structures are covered too. Programming techniques and hardcore hardware construction projects for modems, high speed cassette interfaces and TVTs are also included in this large format, 200 plus page edition, \$10.95.*

•THE NEW HOBBY COMPUTERS—BK7340—This book takes it from where "HOBBY COMPUTERS ARE HERE!" leaves off, with chapters on Large Scale Integration, how to choose a microprocessor chip, an introduction to programming, low cost I/O for a computer, computer arithmetic, checking memory boards...and much, much more! Don't miss this tremendous value! Only \$4.95."


COOK BOOKS

TTL COOKBOOK—by Don Lancaster. Explains what TTL is, how it works, and how to use it. Discusses practical applications, such as a digital counter and display system, events counter, electronic stopwatch, digital voltmeter and a digital tachometer. BK1063 \$9.50.*

CMOS COOKBOOK—by Don Lancaster. Details the application of CMOS, the low power logic family suitable for most applications presently dominated by TTL. Required reading for every serious digital experimenter! BK1011 \$10.50.*

TVT COOKBOOK—by Don Lancaster. Describes the use of a standard television receiver as a microprocessor CRT terminal. Explains and describes character generation, cursor control and interface information in typical, easy-to-understand Lancaster style. BK1064 \$9.95.

THE WELL EQUIPPED HAM SHACK



WORLD REPEATER ATLAS—Completely updated, over 230 pages of repeater listings are Indexed by location and frequency. More than 50 maps pinpoint 2000 repeater locations throughout the USA. Foreign listings include Europe, the Middle East, South America, and Africa. \$4.95° BK7315

THE MAGIC OF HAM RADIO—by Jerrold Swank W8HXR begins with a brief history of amateur radio and of Jerry's involvement in it. Part 2 details many of ham radio's heroic moments. Hamdom's close ties with the continent of Antarctica are the subject of Part 3. In Part 4 the strange and humorous sides of ham life get their due. And what of the future? Part 5 peers into the crystal ball. \$4.95.* BK7312

A GUIDE TO HAM RADIO—by Larry Kahaner WB2NEL. What's Amateur Radio all about? You can learn the basics of this fascinating hobby with this excellent beginner's guide. It answers the most frequently asked questions in an easy-going manner, and it shows the best way to go about getting an FCC license. A Guide to Ham Radio is an ideal introduction to a hobby enjoyed by people around the world. \$4.95.* BK7321

WORLD RADIO TV HANDBOOK 1982, 25TH EDITION—This book is the bible of International broadcasters, providing the only authoritative source of exact information about broadcasting and TV stations world wide. This 1981 edition is completely revised, giving comprehensive coverage of short, medium and long wave, 560 pages of vital aspects of world listening. \$16.50. BK1184

*Use the order card in this magazine or itemize your order on a separate piece of paper and mail to: 73 Radio Bookshop ● Peterborough NH 03458. Be sure to include check or detailed credit card information. No C.O.D. orders accepted. All orders add \$1.00 handling. Please allow 4-6 weeks for delivery. Questions regarding your order? Please write to Customer Service at the above address. (Prices subject to change on books not published by 73 Magazine.)

FOR TOLL FREE ORDERING CALL 1-800-258-5473

List of Advertisers

*Please contact these advertisers directly.

To receive full information from our advertisers please complete the postage-paid card.

R.S.	No. Page	R.S.	No. Page	R.S.	No. Page	R.S.	No. Page
2	AEA/Advanced Electronic Applica-	476	CQ Products104	354	Jensen Tools		Randall Sherman
	tions93	•	Crown Micro Products	•	Kantronics105	•	RCA Service Co
477	AEA/Advanced Electronic Applica-	106	Cushcraft	81	KDK Distributing	156	RF Electronics63
	tions107	•	Dakota Microwave98		Kenwood Cover IV, 7, 82, 83		RF Products107
115	A5 ATV Magazine152	346	Data Service Co 103		KLM Electronics 91		Rivendell Associates 94
114	Abex102	425	Doppler Systems	4	Lacue Communications 105		Rolin Distributors
448	Advanced Communications Inter-	•	DX Signal Co		Larsen Antenna		RQ Service Center
	national	453	EGE58	452	Lewis Construction Co 98	65	S-F Amateur Radio Services 119
406	Alaska Microwave	•	80 Microcomputing	77	M-Squared Engineering 45	111	Sceptor Communications, Inc 100
20	All Electronics 69	447	Electronic Hobby Innovations 101	44	Macrotronics, Inc 68	•	73 Magazine
•	Amateur Electronic Supply	146	Electronic Rainbow Ind., Inc 77	45	Madison Electronics Supply 44, 95		Books
	85, 116, 117	400	Engineering Consulting 152	134	Martin Engineering		84, 108, 110, 111-113, 114, 154
5	Amateur-Wholesale Electronics	22	Fair Radio Sales	451	MCM Communications75		Dealers Ad
		85	Faxscan Inc	47	MFJ Enterprises		Subscriptions 109, 154
97	AMP-Letter	23	Flesher Corp				University Microfilms 154
	Antenna Bank/Elect. Equipment	323	Fox-Tango	48	MHz Electronics 138-147		Shaver Radio
	Bank	151	Francis Enterprises, Inc 103	49	Micro Control Specialties 43		Simple Simon Electronics 23
	Associated Radio	116	Friedsam TV Hardware 102	50	Microcraft Corp		Sintec Co
130	Auto Connect		G & R Design	51	Microlog33		Skylane Products
	BG Carl Electronics		GLB Electronics	136	Microwave Filters Co		Skytec
11	Barker & Williamson	417	Gotham Antenna	52	Mid-Com Electronics		SMP
	Barry Electronics		Grand Systems		Mirage Communications	3/0	Spectronics, Inc
	Bash Educational Services77	86	H&R Communications 100		Equipment, Inc	68	Spectrum Communications 70, 71
26			Hal Communications 17.78		Monitoring Times		Spectrum International, Inc
	Ben Franklin Electronics 152	31	Hal-Tronix		Mor-Gain		Surplus Electronics151
420	Benjamin Michael Industries 47	31	Ham Radio Center	122	N&G Distributing		TEM Microwave
150	Bilal Company43		Ham Radio Outlet		3	133	Ten-Tec 105
	Bit O Byte	33		318	National Communications Group	109	
	Blacksburg Group		Hamtronics, NY	442			
	Boman Industries	480	Hamtronics		Nemal Electronics		
	Britt's Two-Way Radio154	460	Handi-Tek	107	North Coast Microwave 100 Nuts & Volts		
12	Bullet Electronics 16, 154		Harvey Radio	137	Orbit Magazine		TMAC Products
92	Ceco Communications, Inc.		Heath Co	404	P. B. Radio Service		Trac Electronics
			Heil Sound Systems	404			
	Centurion International 69	320	Hoosier Electronics		Palomar Engineers 4, 10		Tufts Radio Electronics 80, 81
89	Clutterfree Modular Consoles 115		ICOM Cover II, 133, 135	404	PC Electronics		Universal Communications 98
	Code Quick	474	IIX Equipment		Phillips Technology Electronics 10		Universal Distributors
•	Commerce Tours International		Illinois State ARRL Convention	96	Power Gain Systems		V-J Products
				459	QRO Engineering		Valor Enterprises
478	Communications Electronic	78	Independent Crystal 152	60	Quest Electronics		Van Gorden Engineering 59
	Specialties104	445	Instant Software Amateur Radio		R. L. Drake Company		Vanguard Labs
	Communications Center, NE 158		Programs110		10, 11, 51, 77, 11		VoCom Products Corp
382	Communications Concepts, Inc.	36	International Crystal Mfg. Co., Inc.	21	R. W. D., Inc		W-F Products
				315			W-S Engineering
15	Communications Specialists	•	iRL		Radio Amateur Callbook, Inc.		
		38	Jameco Electronics 161	117			Western Electronics 151
	Comstar Research94	39	Jan Crystals93				Yaesu Electronics Co Cover III
	Cover Craft	•	Japan Radio Company 9		Radios Unlimited		Yaesu Electronics Co 107
152	CQ Products	72	JDL Industries	62	Ramsey Electronics 148, 15	7	

73 MAGAZINE

Books, ETC.

To order, complete the postage-paid card, or itemize your order including detailed credit card information or check and mail to: 73 Magazine/Mail Order Dept./Peterborough NH 03458.

Catalog	# Item Price	Catalog	# Item	Price	Catalog	# Item	Price	Catalog	# item	Price
BK 1016	73 DIPOLE & LONG WIRE ANTENNAS	C17306	CODE TAPE -6 + WPM	\$ 4.95	BK7305	POWER SUPPLY HANDBOO	K,\$ 9.95	CT7350	SSTV TAPE	\$ 59
	\$ 5.50	CT7313	CODE TAPE-13+ WPM	\$ 4.95	BK 1015	PRACTICAL ANTENNAS FO	R THE RADIO	SG1081	STUDY GUIDE ADV. CLASS.	\$ 6.9
		CT7320	CODE TAPE-20 + WPM	\$ 4.95		AMATEUR	\$ 9.95	SG 1080	STUDY GUIDE - EXTRA CLAS	S \$ 5 9
		CT7325	CODE TAPE-25 + WPM	\$ 4.95	BK 1185	THE PRACTICAL HANDBOD	K OF FM	SG7357	STUDY GUIDE NOVICE CLA	SS\$ 4 9
		CT7394	CODE TAPES (ANY FOUR ABO	DVE)\$15.95		REPEATERS	\$ 9.95	BK1190	THE TEN METER FM HANDBO	DK\$ 4.9
3300	73 BACK ISSUE-BEFORE JULY 1980	BK7308	THE CONTEST COOKBOOK	\$ 5.95	BK7302	PROPAGATION WIZARD'S H	IANDBOOK	LB7359	TEST EQUIP LIB V1-COMPO	NENT
73350	73 BACK ISSUE JULY 1980 THRU OCT, 1981	BK7381	40 COMPUTER GAMES	\$ 7.95			\$ 6.95		TESTERS	\$ 4.95
73350P	73 BACK ISSUE NOV 1981 TO PRESENT	SG7358	GENERAL LICENSE STUDY G	UIDE\$ 6.95	01410340	001 04000 0791514 00		LB7360	TEST EQUIP LIB V2-AUDIO	TESTERS
	\$ 3.50	BK7304	GIANT BOOK OF AMATEUR F	OIDAR		QSL CARDS—STYLE W—25			***************************************	\$ 4.9
73005	73 BACK ISSUE -5 YOUR CHOICE		ANTENNAS	\$12.95		QSL CARDS—STYLE W—50 QSL CARDS—STYLE X—25		LB7361	TEST EQUIPLIB V3-RADIO 6	QUIP. \$ 4.9
Add	\$1.00 per magazine for shipping	BK7321	A GUIDE TO HAM RADIO	\$ 4.95		OSL CARDS—STYLE X—50		LB7362	TEST EQUIP LIB V4-IC TEST	EQ\$ 4.0
Aud		BK7322	HOBBY COMPUTERS ARE HE	RE\$ 4.95		QSL CARDS—STYLE Y—25		BK7348	TOOLS & TECHNIQUES	\$ 4.9
73010	73 BACK ISSUE- 10 YOUR CHOICE	BK7325	HOW TO BUILD A MICROCOL	MPUTER &	Q10230	GSE CANDS—STILE 1—25		BK1063	TTL COOKBOOK	\$ 9.5
73025	73 BACK ISSUE-25 YOUR CHOICE		REALLY UNDERSTAND IT	\$ 9.95	QY0500	QSL CARDS-STYLE Y-50	\$13.95	BK 1064	TVT CODKBODK	\$ 9.9
73125	73 BACK ISSUE-25 OUR CHOICE	BK1201	HOW TO DEFEND YOURSELF	FAGAINST	BK1199	THE RADIO AMATEUR ANT	ENNA	BK7382	UNDERSTANDING & PROGRE	AMMING
3123	\$14.00		RADAR	\$ 6.95		HANDBOOK	\$ 6.95		MICROCOMPUTERS	\$10.9
Add	\$7.50 per order for shipping	BK 1028	IC OP AMP COOKBOOK	\$12.95	BK 1044	RF & DIGITAL TEST EQUIPM	ENT\$ 5.95		U.S. AMATEUR RADIO CHART	
		BK 1230	INTERFERENCE HANDBOOK	\$ 8.95	BK 1059	ATL COOKBOOK	\$ 6.50	BK1069	VERTICAL BEAM & TRIANGL	
		BK7312	MAGIC OF HAM RADIO	\$ 4.95	BX1000	SHELF BOX-1	\$ 2.00			\$ 5.5
		BK1033	MASTER HANDBOOK OF HAI	M RADIO CIR-	BX1001	SHELF BOXES-2-7	.\$1.50 each	BK7368	VHF ANTENNA HANDBOOK.	
BK1196	ALL ABOUT CUBICAL QUAD ANTENNAS		CUITS	\$ 8 95	BX1002	SHELF BOXES-8 AND UP	\$1.25 each	BK1198	VHF HANDBOOK FOR RADIO	
	\$ 5.95	BK7340	THE NEW HOBBY COMPUTE	RS\$ 4.95	BK1200	SIMPLE, LOW COST WIRE A	INTENNAS			\$ 6.9
BK1197	BEAM ANTENNA HANDBOOK\$ 5.95	BK7383	THE NEW WEATHER SATELL	LITE		FOR RADIO AMATEURS	\$ 6.95	BK7370	WEATHER SATELLITE HAND	BOOK,\$ 2.5
BK7307	BEHIND THE DIAL \$ 4.95		HANDBOOK	\$ 8 95	BK7311	SOME OF THE BEST FROM	KILOBAUD	BK1202	WORLD PRESS SERVICE FRE	EQUENCIES
BK7309	CHALLENGE OF 160\$ 4,95	CT7300	NOVICE THEORY TAPES	\$15.95			\$10.95			\$ 5.9
BK 1011	CMOS COOKBOOK\$10.50	BK7310	OWNER REPAIR OF RADIO E	EQUIPMENT	BK7311	SOME OF THE BEST	\$ 7.95	BK 1184	WORLD RADIO TV HANDBOO	K\$16.5
CT 7305	CODE TAPE-5 WPM			\$ 7.95	BK7351	SSB THE MISUNDERSTOOD	MODE. \$ 5.50	BK7315	WORLD REPEATER ATLAS	\$ 4.9

ince 1966, HEIL. LTD has built sound ystems for groups such as the WHO. TONES, DOLLY PARTON and recording studios. HEIL now directs their expertise o the amateur radio field.

\$4995 add \$3.00

shipping

- High quality speech audio •Increase talk power, 10dB!
- Equalize any microphone
- Be proud of your signal
- Installs easily in mic lead
- Brighten up MC-50 mics
- Put good lows in D-104



Marissa, IL 62257 618-295-3000

MICROPHONE EQUALIZER



MODEL EQ 200

Most signals contain excessive lows...very few highs that cause them to be muddy sounding. hard to copy, lacking articulation and prescence of sibiliance (*s. & (*sounds). These annoying conditions are NOT solved by audio processing. The answer is EQUALIZATION, Just as broadcasters and recording studies EQUALIZATION are the EQUALIZATION and the second processing and the second processing are the EQUALIZATION and the second processing and the second processing and the second processing are the EQUALIZATION and the second processing are the second processing the studios EQ their mic lines, the EQ 200 allows you to reduce distortion, add clearity, prescence and sibilance

The card also has a Two Tone Generator circuit. By installing a lew components, you can properly tune your SSB transmitter Two Tone parts Kit. 57.00





Organize your shack with a CLUTTERFREE MODULAR **CONSOLE \$203.35**

- Large, 42" H x 57" W x 29"D
- Strong groove-construction
- Mar-resistant wood grain finish
- · Options, drawers & face plate
- · For ham or home computer
- · Visa and Master Charge

CLUTTERFREE MODULAR CONSOLES

P.O. Box 5103 Tacoma, WA 98405 (206) 759-1611

Your Ham Tube **Headquarters!**

TOLL 800-221-0860 FREE **TUBES**

3-400Z	\$85.00	6883B	6.75
3-500Z	. \$8500	7360	9.15
4-400A	. \$80.00	7735A	29 50
4CX250B	. \$50.00	8122	\$98.00
572B	\$39.50	8156	. 10.95
811A	\$12.00	8643	. \$72.50
813	\$35.00	8673	. \$72 50
6146B	\$6.50	8674	180.00
6360			A) 450.00
		8908	10.50
E.F. JOHNSON S	ockets for		
			0A @ \$9.95
	TORS	4CX250B & 4-40 RF CONNI	0A @ \$9.95 ECTORS
SEMICONDUC	TORS .\$30.00	4CX250B & 4-40 RF CONNI	0A @ \$9.95 ECTORS 10/\$4.95
SEMICONDUCT	\$30.00 \$18.95	4CX250B & 4-40 RF CONNI PL 259	OA @ \$9.95 ECTORS 10/\$4.95 10/\$8.95
SEMICONDUCT MRF 245/501416 MRF 454	\$30.00 \$18.95	4CX250B & 4-40 RF CONNI PL 259 PL 258	OA @ \$9.95 ECTORS 10/\$4.95 10/\$8.95 10/\$1,60
SEMICONDUCT MRF 245/501416 MRF 454	\$30.00 \$18.95 \$12.50	4CX250B & 4-40 RF CONNI PL 259 PL 258 UG 175/176	0A @ \$9.95 ECTORS 10/\$4.95 10/\$8.95 10/\$1.60 \$2.50 ea.
SEMICONDUCT MRF 245/501416 MRF 454 MRF 455	\$30.00 \$18.95 \$12.50 \$19.95	4CX250B & 4-40 RF CONNI PL 259 PL 258 UG 175/176 UG 255/U	0A @ \$9.95 ECTORS 10/\$4.95 10/\$8.95 10/\$1,60 \$2.50 ea. \$2.25 ea.
SEMICONDUC' MRF 245/501416 MRF 454 MRF 455. MRF 644/5D1068.	\$30.00 \$18.95 \$12.50 \$19.95 \$.95	4CX250B & 4:40 RF CONNI PL 259 PL 258 UG 175/176 UG 255/U UG 273/U	0A @ \$9.95 ECTORS 10/\$4.95 10/\$8.95 10/\$1,60 \$2.50 ea. \$2.25 ea. \$2.50 ea.
SEMICONDUC MRF 245/501416 MRF 454 MRF 455. MRF 644/5D1088. 2N3055	\$30.00 \$18.95 \$12.50 \$19.95 \$.95	4CX250B & 4-40 RF CONNI PL 259 PL 258 UG 175/176 UG 255/U UG 273/U M 358	0A @ \$9.95 ECTORS 10/\$4.95 10/\$1.95 52.50 ea. \$2.25 ea. \$2.50 ea. \$1.75 ea.

TOP BRAND Popular Receiving Tube Types FACTORY BOXED 75/80% OFF LIST FREE LIST Available

Includes full line of RF Power Transistors. Minimum Order \$25.

Allow \$3.00 Minimum for UPS Charges Write or phone for free catalog.
TUBES—BOUGHT, SOLD AND TRADED

Premium Prices Paid For EIMAC Tubes

COMMUNICATIONS, Inc. 2115 Avenue X Brooklyn, NY 11235 Phone (212) 646-6300



2300 MHZ QUALITY KITS THAT PERFORM!

DOWNCONVERTER Includes quality PC board, NE02137 xstrs, matched dlodes, molded coils, all PC board parts, 141 semi-rigid coax, and 12 page instruct-22 db gain; 5.5 db NF ion book.

DOWNCONVERTER KIT \$42.00 UCC-2

The UCC-1 with NE64535 high gain RF transistor. SMC-1 DELUXE DOWN CONVERTER KIT \$43.00
The UCC-1 kit with extras. Includes thermal drift stabilization, lowtemp solder, F-61 and F-59 connectors, TV matching xfmr, plans for many types of antennas, and very detailed 26 page instruction man-ual. Recommended for the first time builder.

SMC-2 DELUXE DOWNCONVERTER KIT \$50.00

The SMC-1 with NE64535 high gain RF transistor.

RFA-1 2-STAGE SELECTIVE PREAMP

"Stoppsign" shape mates with downconverter board. Selective filter reduces Image noise. 16 db net gain. DELUXE POWER SUPPLY \$39.95 TU-8 KIT

Quality case and smooth tuning MIL spec. pot. Complete with 2 ft. cable & matching xfmr. Other power supply kits from \$27.95. ANTENNA \$30.00

YAGI 32 element disk yagl with 12 Inch weatherproof housing. Now includes adjustable mounting bracket! (Threaded rod not included) WE PAY ALL SHIPPING CHARGES

SEND SASE FOR CATALOG.

Superior Microwave Products, Inc.

P.O. Box 1241

Vienna, Virginia 22180

DISCOUNTS ON ORDERS OVER \$100. **ORDERS ONLY**

800-368-3028

Information & Orders From VA. & Wash. Metro Call 703-255-2918 Area





HAM HELP

I am looking for some ideas for simple FM detection in a military R-19 receiver. The unit tunes through the 2-meter band and operates from a 28-V-dc supply.

> Dick Levy WB3EVY 1331 Hale St. Philadelphia PA 19111

I am looking for a copy of the tube chart and updating information for the B & K Precision Model 650 tube tester. I will pay postage both ways so that I can photocopy it.

Larry Schuldt 545 Willow Rd. Marengo IL 60152 I need instructions for rewiring a standard 6-button telephone keyset so that it can be used with a Western Electric (Ma Bell) 212A modem. I will pay reasonable copying costs and postage.

> Doug Ranz N8CDX PO Box 1425 Warren Mi 48090

I have a Jackson Electrical oscilloscope. If I can borrow either the complete manual (instruction) or schematic for Xeroxing, I will return and pay all postage.

> Peter Dal Corobbo 18650 Marshall Ave. Homewood IL 60430

I am looking for manuals/ schematics for the following:

- Midland 13-505 2-meter transceiver
- Cleaver Company Model 33A electronic keyer
- Boehme 5C frequency shift converter
- Acton Labs, Inc., Model #810
 VTVM

I am also looking for any modifications to improve the Ten-Tec Argonaut 505 transceiver, especially for vfo stability and receiver sensitivity. I will gladly reimburse copying/mailing costs.

> Gary Kohtala WA7NTF S & F Co., USAISD, Box 918 Ft. Devens MA 01433

I would like to buy a National NCX-A ac power supply.

Gary Jones PO Box 26313 Houston TX 77207 I need help in obtaining a replacement nicad pack for a Wilson Mark IV 4-Watt, 2-meter hand-held transceiver.

W.A. Lieseke WB7PUP 426 Bremerton Blvd. Bremerton WA 98312

I need an operating manual/ schematic for a Dumont Labs cathode-ray oscillograph, type #208. Costs paid.

> Glenn Churchill KA2IOI 21 Bay St. Glens Falls NY 12801

I would like to modify my Sony ICF-6800W to contain a noise blanker and to receive on longwave. I would like to locate some hardware or technical information concerning these modifications.

Mark Hunt 2135 South Union Ave. Bakersfield CA 93307



ALLIANCE HD-73 Dual-Speed rotor for Medium sized Ham antennas. Strong aluminum construction with hardened-heavy pitch steel gears & 100 ball bearings. Rated for up to 10.7 ft² wind load area & 1000 th vertical load. 450 in/lbs starting torque. Mounts intower, on tower or mast; accepts 1¾"-2½" 0.0. mast. Rotates at (1) RPM for moving over a large arc or slow for peaking signals. Automatic brake system, large 3½" meter, calibrated S-W-N-E-S in 10° increments. Black case, brushed aluminum front panel & bezel. 17 lbs. Regular \$15495 - Sale Price \$9995

Order direct from this ad, Send Check or Money Order. For prompt shipment, Call TOLL FREE and use your MASTERCARD or VISA; COD orders accepted. Allow \$7 for UPS shipping charges in the 48 States.





AMATEUR ELECTRONIC SUPPLY ®

4828 W. Fond du Lac Avenue Milwaukee, Wisconsin 53216 Phone: (414) 442-4200

Wisconsin WATS: 1-800-242-5195
Nationwide WATS: 1-800-558-0411

AES Branch Stores in: Clearwater, FL ● Orlando, FL ● Wickliffe, OH ● Las Vegas, NV

ILLINOIS STATE ARRL CONVENTION

Sunday—August 22, 1982 Kane County Fairgrounds—St. Charles, IL

Commercial Exhibits ● Flea Market ● Forums ● Contests ● Demonstrations ● Hot Food

Tickets: \$2.00 in advance—\$3.00 at gate Send SASE: J. Dubeck, KA9HQY, 1312 Blubell Lane, Batavia, IL

> Dealers Contact: G.R. Isely, WD9GIG 736 Fellows Street

Sponsored by:

St. Charles, IL 60174

The Fox River Radio League



RTTY Demodulators



FSK-1000 1M

Here is no compromise design and construction:

- Unparalleled selectivity achieved with sophisticated limiterless design utilizing ultrasharp active filters and decision level correction circuits
- The most flexible interface system available to computers and high voltage loops
 Built in 170 volt loop supply
- Selectable bandwidths of 55 and 100 Hz. (copies 110 Rayd ASCII)
- 110 Baud ASCII)

 Continuously tunable shift coverage
- Rugged construction commercial quality throughout
- Full complement of rear panel connectors for easy interface
- Keyboard activated switch for break in operation
 Individual typing materia, and I FDIs for switch
- Individual tuning meters and LED's for quick, accurate tuning
 This RTTY demodulator is designed for computer



interface but is a fine stand alone unit:

• Easy computer interface with RS-232 or 5 volt logic signals

- logic signals

 Three shift coverage without straddle tuning
- Selectable bandwidths give you optimal Baudot or 110 Baud ASCII copy
- Input bandpass preselector using active filters
- High voltage loop keyer output
 Autostart built in
- Three shift AFSK keyer plus narrow shift CW ID
 Fully wired and tested: ready to copy!
- The FSK-500 is the best demodulator available for under \$500.00 (Except for our FSK-1000!)
- · Positive tuning with meter and LED's



Order direct on Visa or MC

700 Taylor Road Columbus, Ohio 43230

.M. Call (614) 864-2464



These transients usually are caused by atmospheric static discharges or nearby lightning strikes.

The new Model 1549 Surge Shunt can be used with both receivers and transceivers having up to 200 watts output. Convenient UHF type coaxial connections Price is \$24.95

The arrester "pill" element has a long life, but can be easily and economically replaced if necessary.

Credit-Card buyers may call toll free 1-800-543-5612

are supplied.










In Ohio, or for information call: 1-513-866-2421

R. L. DRAKE COMPANY

540 Richard Street, Miamisburg. Ohio 45342

INSTITUTIONAL AND DEALER INQUIRIES INVITED.

BEEPER III''



"THE PROFESSIONAL TOUCH COMES TO AMATEUR RADIO!"

"BP-3 automatically provides a gentle high frequency beep at the beginning of each transmission and a low beep at the end. Virtually eliminates "talk-over"! Operates for up to one year on a single 9-V battery (not supplied). Can be directly interfaced to any transceiver which is keyed by grounding the PTT line (the PTT line voltage must be positive, not greater than 24 VDC, nor the current greater than 100 ma.) Works with virtually all modern gear. You've heard it; now you can have it!"

"ADD THE BEEP!"

BP-3A Complete with case, cable, Standard 4-pin connectors 39.96 pp BP-3B As above except without connectors. Add your own 36.95 pp BP-3C Circuit-board version for custom installation All units assembled/tested. OH residents



3148 Dorf Drive . Dayton, Ohio 45418

WORLD TIME WATCH

the first microprocessor watch made especially for hams



24 hr. timer microprocessor water resistant solar assist

New Low Price -\$59.95

The HAM-1 functions include local time, world time, (G.M.T. too) count-up and count down chronometer, day, month, date, alarm and hourly chime. It's ideal for log-keeping, DX time conversion and 10 minute I.D. timing. The HAM-1 features a high contrast Seiko display and solar cell battery assist. Battery life is better than 4 years. The HAM-1 is water resistant to 20 meters, the case is 100% solid stainless steel and the crystal is scratch resistant mineral glass. The HAM-1 is rugged and durable and has a 1 year warranty.

2 METER AMPLIFIER \$39.95



• 2 Watts In, 10 Watts Out • V.S.W.R. Protected • Can be Used for F.M. & S.S. B • Led Status Indicators • Low Loss SO-239 Connectors Current Drain Less Than 2.5A at 13.6 V.D.C. ● Massive Heatsink Built In T/R Switch

TEMPO S-1 UPGRADE KITS \$39.95

Upgrade your early Tempo S-1 to current Production Specifications, kits include: • 450 M.A.H. Battery Pack New Case Assembly • All New Escutcheons • Spkr./Mic. Jack w/Dust Cap . New Earphone & Jack . P.C.B. and Parts for Easy Installation • Detailed Instruction Manual . For Radios With & Without T.T. Pad.

Other Accessories Available:

Spkr/Mic. Designed for S-1's. . . \$24.95 Heavy Duty Belt Clip. 7.50 Flex Antenna 6.00

To Order Call or Write to:

ADVANCED COMMUNICATIONS INTERNATIONAL 2411 Lincoln Avenue Belmont, CA. 94002 U.S.A. (415) 595-3949

Add \$3.00 per order for shipping & handling. California residents add 6% sales tax. Visa, Master Charge accepted

SAVE \$453

YAESU FT-107M/DMS Package Deal



YAESU FT-107M/DMS (WARC) 9-band Digital Transceiver. Covers 160-10m, including WARC bands. 240 watts DC input SSB & CW; 80 watts AM & FSK. Memory circuit with DMS (Digital Memory Shift) accepts programming up to 12 channels of frequency memory and allows tuning off of the memory frequencies all the way to the band edges if you want to. 13.5vdc @ 20A. 5"h × 13"w × 10"d. 27 lbs..... Regular \$1149.00

YAESU FP-107 Internal Power supply. 115/230 VAC, provides power for base station operation. Mounts inside FT-107M Regular \$139.00

YAESU SP-107P Speaker/Patch. External speaker & hybrid phone patch in cabinet with styling, size & cables to match FT-107M....... Regular \$65.00

TOTAL REGULAR PRICE - \$1353.00 PACKAGE PRICE - \$89995

A Real Bargain, **Don't Miss Out!**



TRAM SWR/Wattmeter

Fully automatic, self-calibrating - no adjustments to make. Dual illuminated meters show both watts out and actual VSWR - simultaneously! Frequency Range: 1.8-30 Mhz. Power Ranges: 0-20, 0-200 & 0-2000 watts. Accuracy: ±5%. Sensitive - only 10% of full scale power is required to read VSWR, warning light indicates at 3:1. Remote RF sensor with 50" cable allows installation without cumbersome coaxial cables attaching to back of unit. AC adaptor supplied, or requires 6 "C" cells for battery operation. 71/4"w x 23/4"h x 51/2"d. Original AES selling price was \$119.95, but now - SAVE \$50.00.

AES Closeout Price - \$6995

Quantities limited at Special Prices. Order Today direct from this ad. Send Check, Money Order or Call TOLL FREE, 1-800-558-0411 and use MASTERCARD or VISA. Cash payment COD orders accepted. Price does not include shipping charges.





AMATEUR ELECTRONIC SUPPLY®

4828 W. Fond du Lac Avenue Milwaukee, Wisconsin 53216 Phone: (414) 442-4200

Wisconsin WATS: 1-800-242-5195 Nationwide WATS: 1-800-558-0411

AES Branch Stores in: Clearwater, FL . Orlando, FL . Wickliffe, OH . Las Vegas, NV

add 6% Sales Tax

W2NSD/1 NEVER SAY DIE

editorial by Wayne Green

from page 8

found Haiti. The Bahamas are treacherous, so we were very lucky not to run onto any of the thousands of shoals and reefs.

Exhausted by the storm, we found a protected bay and anchored to rest. A couple of hours later, we awoke to find ourselves at gunpoint—faced by a bunch of excited Haitians who had sneaked aboard our ship. They spoke no English and no one in our group spoke any French... except me. I quickly started trying to remember what I could of my high school French, twenty years unused and mostly forgotten. The menacing guns prompted my memory.

It turned out that these were police from nearby Mole St. Nicholas. They were convinced that they had captured a bunch of invaders bent on taking over Haiti and were looking forward to a good deal of publicity and perhaps rewards from the government. The idea died hard, but I finally convinced them that we were a scientific team. How could I ever explain to these simple people that we were hams bent on visiting a deserted island to set up a radio station for fun?

We visited the town. Have you ever visited a place where the average income is about \$50 per year? Some of our welfare customers should have a chance to see what real poverty can be!

From there we sailed across to Navassa and looked it over. Hmmm. Formidable. Just one place to get up the cliffs which completely surround the island ... and that via a wire rope ladder, with the waves shoving your boat into the undercut cliffs where it would be instantly shredded. We went back to Haiti to rent some Haitians and a small boat so we could get the ham gear onto the island.

At Cape Dame Marie, I once again managed to remember enough French to get the help we needed...and make the bargain. The head of the village made the bargain and gave us two Haitians and a boat. We found out later that he had no intention of giving the two chaps one cent of the pay. We towed the boat with the Haitians behind our ship back to Navassa. On the way one of them managed to fall overboard. Luck was with us and one of our group was looking that way when it happened so we were able to stop and circle around to pick him up. Damned fool couldn't swim and he was thrashing around, which attracts sharks. He wouldn't have lasted ten minutes.

With the help of the Haitians we got all of our ham gear from the boat to the top of the cliff. I'm afraid that we had to do most of the work. It was hot and dry. The damned island is covered with cactus and a wide variety of bushes with burrs. They seem to jump out at you if you even get close to them.

We set up two stations, one right at the top of the cliff and the other a couple hundred feet away. We had an enormous gasdriven power generator, two complete towers with beams, and rotors. We spared no expense to be well equipped. Our main receiver was a Drake 1A, a sideband (and CW) only receiver. That was a new way to go back in the early days of sideband.

The ship headed back to Haiti after leaving us off, scheduled to return for us in a few days... we hoped. Soon after the ship left, we found that we had a little problem. Oh, the rigs worked fine, but the heat was merciless and we found that our water supply was zilch. It turned out that the 50 gallons of water we'd brought had been in a rusty drum and had all leaked out on the trip down. Chet had noticed this and solved the problem by not bothering to bring the drum with us to the island. So we were faced with several days without water on this tropical desert is-

A couple of us explored the island, hoping to find some water. At the very top of the island was a tower with a beacon light. It was powered by acetylene which was piped up from bottles kept in a small shed near the tiny bay where we had our ham rigs. We found the remains of a house where, in earlier days, a lighthouse keeper had lived. Digging down through the remains of the house we found a cistern under the rubble. It had quite a bit of slimy water still left in it but water it was!

We brought the water down in cans and bottles and boiled it. After a day we got tired of the boiling procedure and decided to see if this was really necessary. Chet, who in many ways had managed to isolate himself from the rest of us, was chosen (without his knowledge) to be the guinea pig. We gave him the untreated water and waited to see if he would survive. He didn't seem to notice anything so we all switched to untreated water.

Navassa had not been active in many years so we had a ball on the air, knocking 'em off by the thousands. Talk about pileups!

When we were getting the equipment from the ship to the small boat and then from there up onto the island, some of the key beam antenna elements managed to slip out of the sling and fall into the water at the base of the cliff. I had my scuba tanks with me just in case of something like this, so I was elected to go after the lost aluminum.

It turned out that the water was only about 60 feet deep right there so I was able to surface dive and bring it all up. I can hold my breath for a minute or so and do pretty well in anything less than 75 feet without the scuba equipment...as long as it is just going down and then back up again. The many sharks and barracuda put the others off from much swimming. I tried to assure them that the fish were just curious and to ignore them, but I wasn't very convincing apparently.

Once the pileups ran down, we packed up and sailed back to Haiti where a couple of us left to fly home and back to business. Four of the group came back with the ham gear to Nassau. I eventually got back most of my ham gear, but never saw my two scuba tanks again.

I ran an article in CQ on the DXpedition, doctoring up the photo of the loading area and the cliff with a big "W2NSD" sign. This seemed better than the Coast Guard graffiti which was actually there. Later DXpeditions to Navassa brought paint planning to cover up my W2NSD with their calls. Not finding it, they painted their calls everywhere and made an awful mess.

I have a great 16mm color movie of the expedition which might be of interest some day. My slides were, unfortunately, out on loan to a ham club at the time I was fired from CQ, and I was never able to get them back.

In 1972, a group of hams from Atlanta decided to do a Navassa DXpedition trip and I got invited. The leader was Chaz Cone W4GKF, who also runs the yearly Atlanta Ham Festival and was recently involved with the new IBM microcomputer system.

This time we flew to Jamaica, where it was only an overnight boat trip to the island. Piece of cake.

The *Time* article was in error on a couple of minor points. The description of amateur radio as a burgeoning (to grow or develop rapidly) hobby is nice to read, but a bit optimistic. And I don't know how one makes mutton stew out of a goat. Goat stew, sure...and it can be delicious if you don't know the name of the goat involved.

They are right about one thing: DXpeditioning is exciting and fun. It is adventure and I guarantee that if you break loose and go on one, that you will never forget one single minute of the trip, no matter how long you live. There are not many adventures left like that in our protective (perhaps overprotective) world. Giving a few thousand hams a new country merely supports a branch of the hobby which is of questionable value—country chasing. Few hams in rare countries enjoy the pressures this forces on them, which leads to rare countries being even rarer...thwarting one of the basic values of amateur radio: international friendships.

Maybe we could set up a new rule which would only give country credit if you work a DXpedition.

CHINA!

Speaking of adventure...and keeping in mind the recent acti-

PORTAPEATER ©

\$179.00 assembled

M100 A INSTANT REPEATER

\$99.00 assembled

board

- AChannel PROM CW I Der
- ANY BAND ANY MODE
- *Works with any type radios

- VOX or COR operation
- * 250 volt switching capability

An Instant

- *Complete Timer Functions
- Built In Test Functions
- · 20 Page Technical Manual

Repeater (Fully tested, programmed, assembled) J 302

W-S ENGINEERING P.O. BOX 58. PINE HILL. N.J. 08021

(201-852-0269)



- RAISE OR LOWER ANTENNA TO GROUND
- SIMPLE AND EASY TO INSTALL AND USE
- MADE OF 6061 STRUCTURAL ALUMINUM
- FOR ROHN 20 AND 25 TOWERS
- COMPLETE WITH WINCH, CABLE, HARDWARE & INSTRUCTIONS

816-882-2734

MARTIN ENGINEERING P.O. BOX 253 BOONVILLE, MO 65233

*PLUS FREIGHT, & TAX. TOWER, ROTATOR, ANT-NOT INCLUDED



loor Space: 51" Wide by 30" Deep

\$199.50

... at last ... your shack organized!

A beautiful piece of furniture - your XYL will love it!

\$184.50 S-F RADIO DESK

Deluxe - Ready to Assemble

Designed with angled rear shelf for your viewing comfort and ease of operation. FINISHES: Walnut or Teak Stain.

Floor Space: 39" Wide by 30" Deep Additional Information on Request. Checks, Money Orders, BankAmericard and Master Charge Accepted.

F.O.B. Culver City. (In Callt. Add 6% Sales Tax.) DEALER INQUIRIES INVITED

S-F Amateur Radio Services

4384 KEYSTONE AVENUE . CULVER CITY, CALIF. 90230 - PHONE (213) 837-4870

Attention

8-LEVEL ASCII **TELEPRINTER** SALE!

Model 33ASR SF Good Working Condition

plus tax and shipping

Code: ASCII

Speed: 10 cps, 100 baud.

Interface: 20/60 mA,

EIA optional Data Set Optional

From RCA Service Company. Nationwide Service Available.

REA

G-270

Write: J.H. Bell **RCA Service Company** Bldg. 204-2, Route #38 Cherry Hill, New Jersey 08358 Or call collect: (609) 338-4375

AVAILABLE NOW

AZDEN PSC-300

TWO-METER HANDHELD

\$290.00 **PCS-300 HT** PCS-3000 XCVR 285.00 Remote cable 37.00

KDK

Phase II ant. 28.50 Call Other acc.

also: 2025A Mk II (W/TT mic.)

\$265.00 Free shipping in U.S.A.

for all XCVR or HT orders B. G. CARL ELECTRONICS

11128 Claire Ave.

Northridge, Calif. 91326 Call: (213) 363-1216-anytime **469**

Two-meter H.T. Amplifier Kit



ask about our other

UHE & VHE

amplifier kits

1.5 watts in-20 out COR BNC in-SO-239 out small size: 1-3/16" × 3" × 4-1/2" Class C or AB1





1398 Edwards Ave. Lakewood, OH 44107

QRO ENGINEERING

(216) 221-9500

vation of China...perhaps you can take the time to break loose this fall and join me for a short trip to China. Ten of us went to Canton a little over a year ago and had an experience that none of us will ever forget.

This fall, starting in late October, there will be a tour of the electronics shows in Tokyo, Seoul, Taipei, and Hong Kong. From there we will go to Bejing for a couple of days and then on around to other electronics shows in Munich and London. Yep, this trip not only will get you into the most interesting places in Asia, including Peking, but is an around-the-world tour.

In general, the tour allows a couple of days for each electronics show and then one for travel, which means that the seven-city tour takes about three weeks. The cost is around \$4,000 and that includes first-class hotels, all transportation, and perhaps more meals than you may be able to handle. Some of the meals on these tours are spectacular.

At the shows you get to see the latest in consumer electronic equipment, small computers, and so on. We'll be meeting hams, of course. If you are in electronics you may find some products to import, some firms which want your products, or firms to make things for you. These shows are about the only practical way to reach the smaller businessmen in Asia.

If you're interested in racking up some memories for a lifetime, drop me a note and I'll see that you get the dope on the tour. I've been on it twice now and find it first rate.

AN ARRL RESPONSIBILITY

Many years ago, an amateur organization was formed for the main purpose of providing lobbying for the hobby and for funding legal fights against laws which would be seriously harmful to the hobby. The League spent a fortune to put that new organization out of business, fearing any rivals...even for purposes for which they were not responsible.

Okay...this, to my mind, puts some responsibility on their shoulders to stand up and fight when restrictive laws are passed which are harmful to amateur radio. A case in point is a recent ordinance passed by the city of Burbank, Illinois...and this one is hard to believe.

Firstly, they just recently passed a one-year moratorium on issuing any permits for amateur antennas. Secondly, there is an \$11 yearly fee for the inspection of each antenna, with a \$10 follow-up fee if the antenna does not pass inspection and has to be reinspected.

Even antennas already in place must be registered, with a lot of legal details plus a proof of bond, proof of insurance on the antenna, proof of inspections, and so on. The bond, by the way, requires those responsible for the installation to put up \$5,000 which is kept by the

city. The wording of the ordinance could be construed to force any amateur putting up his own antenna to put up this \$5,000 bond.

The real capper is the last part of the law which makes it illegal to cause any interference to radios, televisions, musical instruments, hi-fis, and so on. The fine set for this is a minimum of \$25 and a maximum of \$1,000 for each offense.

This sort of mischief must be fought. If it is permitted to stand in one city we can only expect it to proliferate, with each city pointing to the previous ones for legitimacy of the law. Yet fighting laws such as this, which seem silly, but which are laws, is an expensive undertaking. Who is going to pay to fight these laws?

I realize that there are a lot of amateurs who believe that any law must be obeyed and that it is un-American to even try to fight laws, good or bad. The fact is that there are a lot of really bad laws around and we either have to fight them or else give up more and more of our freedom.

You know, these same television viewers who gang up to force hams off the air will be the first ones to be screaming for ham communications when an emergency strikes. Speaking of emergency communications, the more we can organize this aspect of amateur radio, the stronger case we'll have when we have to deal with idiots such as the ones who put through the Burbank ordinance. Trying to reason with them as mere hobbyists trying to enjoy our hobby won't cut a lot of mustard.

It's funny about our laws. There has been a lot of fuss lately about driving and drinking, yet the courts seem to be fighting the laws and doing all they can to make sure that these drunken turkeys are back in cars again. We had one up here who had a record of drunk driving...and being let loose. He got soused one night, got behind the wheel ...turned his truck over ... some people helped him turn it back again and he went on a few minutes later to wipe out three kids when he drove over the line into their lane. The police gave him a drunk meter test, but the court wouldn't allow the results to be mentioned in the trial. And so it goes with laws.

As far as crazy laws are con-

NEWSLETTER OF THE MONTH

This month marks the 12th part of 73's Newsletter of the Month series. It seems appropriate to close the first year of the contest by reviewing our eleven winners.—N8RK.

73's August, 1981, pick was the Richardson Wireless Klub's Chawed Rag. We appreciated their decision to cover upcoming club activities rather than the minute details of what went on at the last club meeting.

September's choice, *The Birmingham Amateur Radio Club Newsletter*, offered some good technical information. They included details about a simple RTTY station as well as featured a monthly "Technical Corner" in which real-life problems were discussed.

The October winner came from the San Diego Repeater Association. Squelch Tales boasts several pages of paid advertising each month. This defrays the publication costs, leaving the club's resources available for other projects.

The name Squelch Tale (this time with no "s") popped up again in November. We applauded the Chicago FM Club for their newsletter's eye-catching appearance: a consistent, clean-looking layout that ensures readers will spend some time with each issue.

Rounding out the 1981 winners was *The Scuttlebutt*, published by the Yankee Clipper Contest Club. The Clippers leave no stone unturned in a quest for club members who can provide connections to keep the cost of producing the *Scuttlebutt* to a minimum.

The Wheaton Community Radio Amateurs' *The Hamletter* caught our eye in January, 1982, with its two-color printing job and large number of black and white photos. *The Hamletter* masthead gives more than a list of officers; you'll also find details about when the club meets each month and where to look for the local repeaters and nets. These kinds of details make a newsletter friendly and helpful to new readers.

Humor was a key feature in the February winner, *The National Hampoon.* This publication of the Cleveland-based South East Amateur Radio Club relates a lot of information about the doings of individual members in a good-natured, fun way.

A statewide organization, the Wisconsin Association of Repeaters, was recognized for its newsletter in the March, 1982, issue of 73. Our judges said, "A newsletter editor needs to keep in mind the audience he is trying to reach; if he gives his specialized audience the specialized information that they joined together to learn, they will be happy both with the newsletter and the club."

April's pick, the Metroplex Amateur Radio Communications Association newsletter, was recognized for its beautiful layout. This publication is another example of utilizing the talents of your club members—the editor is a commercial artist.

The May winner, Kansas Amateur Radio, is a good example of the fact that a publication doesn't always need the backing of a club. This statewide newsletter is a nonprofit venture that relies on readers for financial and editorial support. The result is very impressive.

Rounding out the first year of 73's Newsletter of the Month Contest was *The Log*, published by the Northern Ohio Amateur Radio Society. *The Log* includes something for everyone: reports for awards chasers, the contest crowd, DX hounds, traffic handlers and Novices.

cerned, we need to keep our eyes out for them and make sure that the ARRL, our *only* national club, is held responsible for our protection. Remember that they are our *only* club because they have spent the money it took to shoot down all the others. I'm not pot-shotting the League—only pointing out the facts and the responsibilities which we, as members, have to hold them to.

GENERAL NOTES

Every now and then a reader writes in with indignation that he (or she, rarely) has written me a letter and I have not personally answered. First, let me assure you that I do, indeed, read my mail. If you write to me, I will get the letter. The odds are not so good that you will get an answer, for the simple reason that I am but one person and you, the reader, are one of about 750,000 who read my magazines each month. You get the picture?

The average magazine editor writes a paragraph or two a month, an exercise not likely to get many readers fired up into a letter-writing frenzy. My extended editorials in five monthly magazines seem to flip the more delicately balanced (unbalanced?) readers into an ennui which is only surmounted by a long letter to Wayne...some enthusiastic and others vituperative. I seem to have a halo when viewed from some angles and distinct horns from others.

The fact is that I am someone who is trying mightily to make up for a deprived childhood. I really wanted to get a small printing press when I was a kid and have been taking out the re-

sulting frustration on a growing number of not very innocent bystanders. I've got one now and I am having a ball.

Mind you, whether I can answer or not, I do want to hear from you. If you have anything to tell me about some of my editorials, I am always open to more data. Emotional reactions? No. Réasoned arguments? Sure. And if you run into newspaper or magazine clippings I might have missed, I would really appreciate getting them. You probably already know about my interests, such as anything to do with amateur radio, microcomputers, education, UFOs, radar, TVRO... things like that.

If you have a subscription problem, I'm sympathetic but almost as helpless as you are. Send word of your problem to 73 Subscription Dept., Box 931, Farmingdale NY 11737, and give all of the details. If this manages to fail to help after about six weeks, the next step is to write to the Circulation Manager, 73 Magazine, Peterborough NH 03458. If that doesn't get action. try General Manager Debra Boudrieau, Wayne Green, Inc., 80 Pine Street, Peterborough NH 03458. If that, too, fails, let me know and I will rattle the chains.

If you need a back issue, try your best to identify it. We don't have a staff sitting around ready to try to find articles via a clue or two. Check our yearly index for hints. Check our Radio Bookshop for back issue prices... if we have the issues.

We have just enough people here to barely get the magazine out each month, so there is no

one sitting around to give technical help or to design circuits for you. If you do have a question, please send it to the Technical Editor, 73 Magazine, Peterborough NH 03458, complete with an SASE...and then hope that he gets some time. For the most part, you want to try to deal with the author of an article, remembering that he, too, may be up to here in trying to keep up with correspondence. It is not unusual for an author to get a thousand letters after a particularly interesting article. Now, how is he going to handle all of that?

ARTICLES

In the main, we are looking for construction projects. I have this bee in my bonnet about getting hams into building again, even if I have to drag them kicking and screaming into it...as I did with FM and repeaters. Boy! Did the readers hate FM when I started with that!

Articles are simple to write. You must type them in upperand lowercase characters. You must double-space and leave generous margins on the pages for editing. We are now able to accept articles written on your TRS-80 I and III. Send in both the disk and a double-spaced printout. Then we will be able to do the editing on the printout and update the disk, finally dumping the edited article from the disk directly into our typesetting system. That will speed things up for us substantially.

We're also looking for articles which may help encourage schools to set up ham clubs. I feel that the future of both

amateur radio and the technology of our country depends on this development.

Photos are most helpful in making the article interesting for the readers. If you have built a gadget and are not equipped with a first-rate camera, please send in the unit so that we can shoot it. We have a Mamiya RB-67 and can do a professional job. No more fuzzy Polaroids, okay? It takes a large-format camera and good lighting to turn out a good photo.

One more thing: Don't ever, ever send your article to two magazines at the same time.

THE PHONE

My apologies to readers wanting to get through to me on the phone. What with trying to manage six monthly publications, nine separate divisions of the company, do consulting, get to shows, give talks, keep up with the literature in two fields, and even ham a bit, my time even for telephone calls is very limited. This means it is getting more and more difficult to break through to me. But if I don't do that, I won't keep all these things growing...or be able to write all these editorials (no smart remarks).

In general, if my calendar permits, I'm available for talks to groups at \$1,000 plus expenses for Sherry and me. Consulting runs about \$500 a day plus expenses for the two of us, whether it is worth it or not. The same goes for the talks. The steep prices make it so that I have more time to do my work ...though I've had no complaints as yet.

CORRECTIONS

In the review of the CES 635 Microdialer (May, 1982, p. 138), we stated an incorrect price. The correct price for this microphone is \$99.95.

Jeff DeTray WB8BTH 73 Magazine Staff

In the April issue, page 10, the article "Watching the Weather" will undoubtedly interest many hams having the old deskfax in their parts closet.

There is, however, one portion of the layout which in my opin-

ion can be simplified and possibly be made less expensive. This involves the need to reduce the drum rpm from 180 to 120 which, in the article, requires a 40-Hz voltage amplifier. The same rpm requirement can be met by leaving the motor as a straight 120-volt, 60-cycle unit and changing the output gearing.

Standard gear catalog listings do not show a 1.0-inch-center distance with the required 30 to 1 ratio. I guess nothing in our hobby comes easy, and a little

work is required. There is, however, a gear set which comes close to the 1.0-inch-center distance spacing and the exact ratio.

The data are as follows:

- Worm Gear—32 diametral pitch, face width 7/32, bore: .25 diameter, hub diameter 11/16, projection 5/16, 60 teeth, 1.875 PD; catalog #D-1132, item code 13514.
- Worm—32 diametral pitch (double thread), PD .438, bore 3/16; LTHB item code 12922.
- Source—local industrial distributor handling Boston Gears. The manufacturer is Boston Gear Division, 14 Hayward St., Quincy MA 02171, (617)-328-3300.

Since the center distance will

now be 1.156 inches with the new gears instead of the original 1.0 inch, it becomes an easy job with the help of a drill motor and a half-round file to lower the motor 5/32 of an inch. The worm will fit as is, but a new pin hole may have to be drilled. The worm gear must be reworked from a .250-diameter center hole to a .500 diameter. Once installed, the standard input of 120 volts at 60 Hz will drive the drum at 120 rpm.

This will eliminate the 80-kHz oscillator, the divider chain, the 40-Watt amplifier, and, of course, the autotransformer.

John Watzke K8OXI 9910 Shore Drive Pigeon MI 48755

FUN!

John Edwards KI2U 78-56 86th Street Glendale NY 11385

THE POSTMAN RETURNS

From Guam to Austria, Alaska to Florida, hams from all over the globe responded to the 1982 edition of the annual Fun! poll. The results, as always, were fascinating, and I wish to thank everyone who participated. I also want to thank my postman, who once again risked his back delivering all those envelopes.

Frankly, what always astounds me about this poll is not only the number of people who take the time to fill out a rather lengthy questionnaire, but also the number who write very long and generally thoughtful letters. Amateur radio will always be a vital hobby as long as there are people around who care about its future.

So thanks once again to the 1,016 of you who wrote in. Here's what you had to say.

ELEMENT 1—BACKGROUND

- 1) Sex:
 - A) Male-91% B) Female-9%

A three percent increase in the number of female amateurs over last year. An encouraging trend, but not conclusive enough to indicate a real trend.

- 2) Age:
 - A) 15 or below-5% B) 16-21-6% C) 22-39-49% D) 40-59-27% E) 60 and above-13%

Not very encouraging for our hobby's future.

3) License class:

- A) Novice-6% B) Technician-10% C) General-30%
- D) Advanced-40% E) Extra-14%

Compared to last year, seems like there's been an upswing in upgrading.

- 4) Number of years licensed:
 - A) 1 year or less—4% B) 1-5 years—33% C) 6-10 years—8% D) 11-20 years—29% E) 21 years and up—26%

The old-timers reign.

- 5) Do you have a new (post-March '78) call?
 - A) Yes-45% B) No-55%

The new calls have an 8% increase over last year.

- 6) How many hours a week do you devote to amateur radio?
 - A) 0-1 hour-5% B) 2-5 hours-29% C) 6-10 hours-44%
 - D) 11-20 hours—16% E) 21 or more hours—6%

About the same statistics as last year.

- 7) Which HF band do you most use?
- A) 80-75 meters—15% B) 40 meters—20% C) 20 meters—21% D) 15 and/or 10 meters—35% E) Don't operate HF—9% As the sunspots diminish, so does 15- and 10-meter operation—down from 43% last year.
- 8) Which VHF-UHF band do you most use?
 - A) 6 meters-3% B) 2 meters-71% C) 220 MHz-6%
- D) 420 MHz and/or up—1% E) Don't operate VHF-UHF—19% Spread out, guys!
- 9) Which mode do you most use?
 - A) SSB-41% B) CW-20% C) FM-30% D) RTTY-5%
 - E) Other-4%

If CW is so great, why does its popularity keep dropping?

- 10) How much money have you spent on amateur radio within the past year? (Include QSL expenses, magazine subscriptions, club dues, and other incidental expenditures.)
 - A) \$0-\$250-39% B) \$251-\$500-30% C) \$501-\$1,000-24%
 - D) \$1,001-\$2,500—4% E) \$2,501 and up—3%

A continued downward trend.

ELEMENT 2—SOCIAL CHARACTERISTICS

- 11) Has amateur radio influenced your career choice?
- A) Greatly—25% B) Somewhat—26% C) Not at all—49% Quite an impressive statistic, really.
- 12) Do you answer QSLs with no return postage?
 - A) Yes-76% B) No-24%

The fact that the word "Novice" was eliminated from this question, plus two postage increases, might account for the 20% positive response drop.

- 13) Politically, how would you define yourself?
 - A) Conservative—40% B) Middle-of-the-road—51% C) Liberal—9%

I've always felt hams were a pretty conservative lot, and it looks like my suspicions were correct. Being a C person, I feel pretty lonely.

- 14) Do you think amateur radio will exist 20 years from now?
- A) Yes-87% B) No-13%

Hams are a pretty optimistic lot.

- 15) Have you ever had a fight with a family member over amateur radio?
 - A) Yes-71% B) No-29%

Wow! I want the first aid concession at the next hamfest.

- 16) Do you have any relatives who are hams?
 - A) Yes-49% B) No-51%
- 17) Are most of your friends (more than half) hams?
 - A) Yes-40% B) No-60%

Takes one to know one—almost.

- 18) Did you ever use a "cheat book" (not counting the ARRL License Manual) to upgrade your license?
 - A) Yes-16% B) No-84%

No comment.

- 19) If someone offered you five million dollars, tax-free, on the condition that you give up amateur radio forever, would you?
 - A) Yes-81% B) No-19%

We raised the ante by four million over last year and got 20% more takers. As for the other 19%, I still say every man has his price. How about 10 million?

- 20) Do you belong to a local ham radio club?
- A) Yes-45% B) No-55%

Not good enough.

- 21) Have you ever attended a ham flea market?
 - A) Yes-79% B) No-21%

If you haven't, you don't know what you're missing.

- 22) Have you ever attended the Dayton Hamvention?
 - A) Yes-24% B) No-76%

I haven't made it since 1978, but it was a gas!

- 23) Would you pay five dollars to join the ARRL if they offered no magazine, QSL services, awards, or technical and instructional help?
 - A) Yes-22% B) No-78%

Guess it must be that great magazine that makes the League. I, for one, love to regale my friends on 15 with the latest activity reports.

- 24) Would you like to see another national organization compete with the ARRL?
 - A) Yes-22% B) No-78%

Hoo boy! Did I raise a hornet's nest with this one. One respondent even went so far as to call me a rabble-rouser. I take no stand on this question, but judging from the results, I certainly wouldn't invest my money in the stock of a competitor.

ELEMENT 3—OPERATING HABITS

25) Would you favor a licensing system that had only two classes: Novice and General or Communicator and General?

A) Yes-58% B) No-42%

So much for incentive licensing.

26) Would you like to see the FCC turn over amateur testing responsibility to clubs?

A) Yes-61% B) No-39%

Many of those who were against were afraid of abuses.

27) Do you think religious and politically-oriented nets have a place in ham radio?

A) Yes-79% B) No-21%

Hey, you guys who picked B. Haven't you ever heard of free speech?

28) Should contests be outlawed?

A) Yes-31% B) No-69%

Emotions ran hot and heavy on this one.

29) Do you think the FCC should assign exclusive frequencies and times to nets?

A) Yes-7% B) No-93%

Not a very attractive proposition.

30) Do you think the FCC should assign exclusive frequencies to repeaters?

A) Yes-20% B) No-80%

I don't like the idea, either.

31) Should there be a no-code, VHF and above, "Digital class" license? This license would require a heavy theory test and carry no phone or CW privileges (except perhaps for ID purposes).

A) Yes-34% B) No-66%

I can't figure it: Some letters were downright hostile to the influx of computer users on the bands, as if they were taking over the hobby. Many respondents seemed to welcome the digital ticket idea, but not enough to make a majority.

32) Should there be a no-code 220-MHz, "Communicator class" license? This license would require a moderately difficult theory test and carry only F3 privileges at a maximum of 50 Watts.

A) Yes-41% B) No-59%

A hard core of respondents seemed to be against dropping the code test for any type of license.

33) Do you own a microcomputer?

A) Yes-39% B) No-61%

I can't see how a technically-inclined person can be without one.

34) What sort of CW sending device do you most often use?

A) Straight key-56% B) Keyer-25% C) Bug-4%

D) Keyboard-6% E) Never operate CW-9%

Last year, I accidentally left out bugs and received scores of letters asking why. This year, I insert the classification and find out only 4% use them. Can't win.

35) If required, could you solidly copy CW at the speed at which you were licensed?

A) Yes-75% B) No-25%

Compared with last year, our skills are diminishing.

36) Have you ever purposely operated in an amateur subband you weren't licensed to use?

A) Yes-11% B) No-89%

About the same as last year.

37) Do you think the FCC affects amateur radio in a positive manner?

A) Yes-48% B) No-52%

A little more positive than last year.

38) Do you ever speak to foreign, non-English-speaking hams in their own language?

A) Always-3% B) Sometimes-15% C) I attempt it-25%

D) Rarely-6% E) Never-51%

No substantial change over last year.

39) Do you feel yourself competent to replace the finals in a tube-type rig?

A) Yes-91% B) No-9%

Does anyone still own a tube rig? Only kidding!

40) Do you feel yourself competent to replace the finals in a transistor-type rig?

A) Yes-80% B) No-20%

A soldering iron? I thought it was an electric cigar!

41) Have you ever built an electronic project from a kit?

A) Yes-98% B) No-2%

A ham isn't a ham unless he's unpacked all of those little brown bags before opening the instruction booklet.

42) Have you ever "home-brewed" an electronic project from a book or magazine?

A) Yes-75% B) No-25%

A bit down from last year. For shame on those who haven't.

43) Have you ever designed your own electronic project?

A) Yes-61% B) No-39%

Hasn't everyone?

44) What do you think of contesting?

A) Great—15% B) Good—20% C) Okay—17% D) Don't like it—29% E) Despise it—19%

You're 59 New York.

45) What do you think of DXing?

A) Great—40% B) Good—31% C) Okay—19% D) Don't like it—5% E) Despise it—5%

QSL via the bureau.

46) What do you think of repeaters?

A) Great—35% B) Good—30% C) Okay—22% D) Don't like them—8% E) Despise them—5%

Wait for the beep.

47) What do you think of traffic handling?

A) Great—10% B) Good—35% C) Okay—40% D) Don't like it—14% E) Despise it—1%

48) Do you plan to use Phase III OSCAR within a year of its launch?

A) Yes-28% B) No-72%

Looks like that passband is going to get pretty crowded.

49) Do you plan to use the new 10.1-MHz band within one year of its opening?

A) Yes-40% B) No-60%

That should be around Jan. 1, 2065, at the rate the U.S. Senate is moving.

50) Do you believe amateurs should have the right to build, use, and sell equipment for the reception of subscription television?

A) Yes-24% B) No-76%

I should have left "sell" out of the question. Seems many amateurs think they should be able to pirate signals for their own use, but not for others.

SELECTED COMMENTS

Too many private repeaters tying up amateur frequencies. Some systems have only three people on them.—KB6BO.

Morse code should be outlawed as a requirement, although I love it.—K6XR.

Amateur radio needs quality, not quantity. We should strive to keep the standards high.—WB5ZDP.

We will keyboard and computerize ourselves away from the human fashion of hamming.—W4YDL.

Let's have more polls—these are FUN!!—KF4W.

I think the Communicator class is a very good idea. I am partially deaf. Code is very hard for me. This may give deaf people a chance to communicate by RTTY.—KATCYE.

After 21 years of hamming, I earned my Extra class license and not a word of congratulations from the ARRL or any manufacturer of ham gear.—KD1J.

This has been the only column you've put in print that I knew all the answers to.—N7AVM.

CONTESTS

Robert Baker WB2GFE 15 Windsor Dr. Atco NJ 08004

CANADA CONTEST

Starts: 0000 GMT July 1 Ends: 2400 GMT July 1

Sponsored by the Canadian Amateur Radio Federation (CARF), the contest is open to all amateurs, and everybody works everybody. Entry classes include single operator/all bands, single operator/single band, and multi-operator/single transmitter/all bands. There are separate single-operator QRP (5 W dc, 10 W PEP out) and single-operator non-Advanced amateur classes.

Use all bands from 160 to 2 meters on CW and phone combined. All contacts with amateur stations are valid. Stations may be worked twice on each band, once on CW and once on phone. No crossmode contacts, and no CW contacts in the phone bands are allowed.

EXCHANGE:

Signal report and consecutive serial number starting with 001; VE1 stations should also send their province (NS, NB, PEI).

SCORING:

Score 10 points for each contact with Canada, 1 point for contacts with others. VEO counts as Canada. Score 10 points for each contact with any CARF official news station using the suffix TCA or VCA. Multipliers are the number of Canadian provinces/territories worked on each band, on each mode (12 provinces/territories x 8 bands x 2 modes for a maximum of 192 possible multipliers). Contacts with stations outside Canada count for points but not multipliers.

FREQUENCIES:

Phone—1810, 3770, 3900, 7070, 7230, 14150, 14300, 21200, 21400, 28500, 50.1, 146.52.

CW-1810, 3525, 7025, 14025, 21025, 28025, 50.1, 144.1.

Suggest phone on the even hours (GMT), CW on the odd hours (GMT). Since this is a Canadian-sponsored contest, remember to stay within the legal frequencies for your country!

AWARDS:

A plaque will be awarded to the highest score single operator/all bands entry. Certificates will be awarded to the highest score in each category in each province/territory, US call area, and DX country.

ENTRIES:

A valid entry must contain log sheets, dupe sheets, a cover sheet showing claimed QSO points, a list of multipliers, and a calculation of final claimed score. Cover sheets and multiplier check lists are available. Entries should be mailed within one month of the contest, with your comments, to: CARF, PO Box 2172, Stn. D, Ottawa, Ontario K1P 5W4, Canada.

Results will be published in TCA, the Canadian amateur magazine. Non-subscribers may include an SASE for a copy of the results.

INTERNATIONAL QRP CONTEST

Starts: 1500 GMT July 17 Ends: 1500 GMT July 18

The first International QRP Contest is being sponsored by the World QRP Federation (WQF) and offers a variety of awards for leading stations. This is a CW-only event with separate categories for singleor multi-operator stations, and for those operating fixed or portable. Multi-operator stations may be on the air for the entire 24-hour contest period, while single-operator entries must be off the air for at least an eighthour period. All stations may be worked once per band for QSO and multiplier credits.

EXCHANGES:

RST, QSO serial number, and class (599 001/2D). Add X after RST if crystal-controlled (559X 001/2D).

FREQUENCIES:

The traditional QRP frequencies will be utilized: 1810, 3560, 14060, 21060, and 28060, all plus or minus QRM.

OPERATING CLASSES:

1 = single operator, 2 = multi-operator, A = fixed station up to 2 Watts input or 1 Watt output, B = fixed station up to 10 Watts input or 5 Watts output, C = portable station up to 2 Watts input or 1 Watt output, D = portable station up to 10

Watts input or 5 Watts output, and E = QRO stations of more than 10 Watts input or 5 Watts output.

SCORING:

Count 1 point for QRP to QRO contacts, 2 points for QRP to QRP. For multipliers, count 1 if both stations are in the same country, 2 if the other station is in another country on the same continent, 3 if the other station is in another country and on another continent. For scoring purposes, all call areas within a country are counted as multipliers (e.g., 10 for W/K, 8 for VE, 10 for PY, etc.). For crystal stations with a maximum of three crystals per band, QSO and multiplier points are doubled. Contacts with crystal-controlled stations count double. Band points are the QSO points per band times the multiplier points per band. Final score is the sum of band points from each band.

AWARDS:

DL-AGCW will provide awards for fixed station leaders and band leaders. QRP ARCI will provide plaques to the first place single- and multi-operator portable stations worldwide plus certificates for the multiple- and single-operator portable station in each country with two or more entries.

ENTRIES:

Send logs within six weeks of conclusion of the contest as follows: fixed stations to Siegfried Hari DK9FN, Spessart-strasse 80, D-6453 Seligenstadt, West Germany; portable stations to William W. Dickerson WA2JOC, 352 Crampton Drive, Monroe MI 48161, USA.

INTERNATIONAL WORLDWIDE DX SSTV CONTEST

Starts: 0000 GMT July 17 Ends: 2400 GMT July 18

This is the second annual DX SSTV contest sponsored by A5 ATV Magazine. This is a 48-hour SSTV video contest using 80 through 10 meters within the recommended SSTV calling/operating frequencies listed below. To encourage use of all bands, extra bonus points are granted on the 10-, 15-, 40-, and 80-meter band segments. Single- and multi-operator stations are recognized with crossband contacts not permitted. Individual contacts count only

CALENDAR

	MELHUMN
Jul 1	CARF Canada Day Contest
Jul 10-11	IARU Radiosport
Jul 17-18	International QRP Contest
Jul 17-18	A5 Magazine Worldwide SSTV DX Contest
Jul 24-26	CW County Hunters Contest
Aug 7-8	ARRL UHF Contest
Aug 14-15	European DX Contest—CW
Aug 14-16	New Jersey QSO Party
Aug 21-22	SARTG Worldwide RTTY Contest
Aug 21-22	A5 Magazine F5TV UHF Contest
Aug 28-29	Occupation Contest
Sep 11-12	ARRL VHF QSO Party
Sep 11-12	European DX Contest—Phone
Sep 11-12	Cray Valley RS SWL Contest
Sep 18-20	Washington State QSO Party
Oct 2-3	California QSO Party
Oct 16-17	ARCI QRP CW QSO Party
Oct 16-17	Pennsylvania QSO Party
Nov 6-7	ARRL Sweepstakes—CW
Nov 13-14	European DX Contest—RTTY
Nov 20-21	ARRL Sweepstakes—Phone
Dec 4-5	ARRL 160-Meter Contest
Dec 11-12	ARRL 10-Meter Contest
Dec 19	CARF Canada Contest

once per band with repetitive multi-band contacts acceptable.

Callsigns and video reports must be in "video" form, Mugshots of the station operator. family, or friends can count only once. Slower clock-rate speeds are encouraged in either 128/ 16.5-second or 256/31-second timebases. Color work must contain a minimum of 2-color overlay to qualify with standard RGB frame transmissions. Motion SSTV must have a minimum of 2 frames sent with automaticreceive switching circuitry or manually operated switching by the receiving operator, and 64 x 64 "quadrant" storage of no less than 4 separate pictures with replays.

SCORING:

Each SSTV two-way contact is worth 5 points within the same country and 10 points for DX out-of-country. Contact bonus points are available as follows: mugshots-1 point, slow speed-2 points, quad frame-3 points, motion SSTV-4 points, high resolution-5 points, and color SSTV-10 points.

A band multiplier of 3 can be claimed for contacts on 40 and 80 meters, and 2 for contacts on 10 and 15 meters. Stations with over 25 DX countries workedadd 25 points, 50 DX countriesadd 50 points, and over 100 DX countries-add 100 points!

FREQUENCIES:

Advanced/Extra-3845, 7220, 14230, 21340, 28680, 50, 150,

General-3990, 7290, 14340, 21440, 28680, 50.150.

AWARDS:

First-place winner receives 3-year subscription (worth \$60) to A5 ATV Magazine with frontcover picture plus a Gold Certificate. Second- and third-place winners receive one-year subscriptions and Gold Certificates. All entries regardless of score receive Gold Certificates suitable for framing. Results will be in the November issue of A5 ATV Magazine.

ENTRIES:

Submission of logs and totaled scores must be postmarked no later than August 1st and submitted to: Contest Manager, A5 ATV Magazine, PO Box H, Lowden IA 52255-0408. Logs will be returned as will any photos, etc. Some log sheets

RESULTS

	even — Eastern	PA		Out of State-Top	Ten	KB3NQ	369	35,42
WB3DJF	748	97,216	AE3Y	311	23,072	KA3DXR	247	22,24
K30NW	543	79,401	VE3BR	234	18,467	W3YA	102	6,07
AA3B	570	77,166	K2POF	166	11,500	Ctr.Co. EOC	(WB3AEI,WB3	DVH,WN3VAV
KC3N	559	76,328	W2IMO	171	11,398		31	81
K3NB	539	72.20 0	K9GDF	170	10,951			
N3AMK	568	70,437	K1BV	156	8,677		Mobiles	
AI3Q	491	57 684	W1DWA	128	7,943	WA3QNT/m	269	24,1
			W2EZ	110	7,755		(1	rom 9 countie
Top S	even-Western	PA	N2CIW	142	7,384	K3BS/m	327	19,2
AD8J/3	502	62,628	N4FAI	110	6,750		(fr	om 18 countie
13BBH/3	580	51,216				N2BLT/m	104	4,3
(A3BFX	398	45,177		Multi-Operator			(1	rom 6 countie
(A3FMH	382	42,864	K3ZUF	1384	194,207	Check log:		
VB3IET/3	396	40,788	KB3S	526	73,593	W3HDH/m	433	39,8
AG3H	250	38,500	K3CR	583	70,75 0		(fre	om 15 countie
N3BMV	390	37,536	AG3R	417	52,781			
				Clubs				
Clubs			L	ocation		Score	Entries	Top Score
Penn Wireless	Association		В	ucks County	4	125,570	16	WB3DJF
Eri e Amateur f	Radio Associati	on:	E	rie	2	296,651	22	KA3BFX
Nittany Amate			S	tate College	2	264,723	13	N3BBH
Delaware-Lehi	gh Amateur Rac	do Club:	N	orthampton Co.	2	217,510	8	K3ZUF
Hazleton Ama	teur Radio Club		H	azelton	1	161,728	11	AI3Q
	iversity Radio C	lub	U	niversity Park		95,509	3	K3CR
Frankford Rad	io Club		Р	hiladelphia		74,181	2	-
Mon-Valley A⊓	nateur Radio As	sociation	٧	ashington Co.		73,593	2	_
Murgas Amate	ur Radio Club		L	uzerne County		63,399	6	WB3FYT
Carbon ARCs			C	arbon County		61,739	4	WB3JZE
Point Radio O	perating Society	(PROS)	A	llegheny Co.		36,231	2	_
Harrisburg Am	ateur Radio Clu	ıb	Н	arrisburg		35,226	4	W3ADE
Reading Amat	eur Radio Club		В	erks County		33,198	3	WA3JXW
	Amateur Radio	Club		ioga County		26,929	2	_
Mobile Sixers			C	hester County		9.505	2	

and DX country lists are available from WB0QCD.

CW COUNTY HUNTERS CONTEST

Starts: 0000 GMT July 24 Ends: 0200 GMT July 26

The CW County Hunters Net invites all amateurs to participate in this year's contest. All mobile and portable operation in less-active counties is welcomed and encouraged. Stations may be worked once on each band, and again if the station has changed counties. Portable or mobile stations changing counties during the contest may repeat contacts for QSO points.

EXCHANGE:

QSO number; category (P for portable, M for mobile); RST; state, province, or country; and US county. Stations on county lines give and receive only one QSO number, but each county is valld for a multiplier.

FREQUENCIES:

Frequencies are 3575, 7055, 14070, 21070, and 28070. It is strongly requested that only P or M category stations call CQ or QRZ on 40 meters below 7055 and on 20 meters below 14070, with all other stations spreading out above those frequencies.

SCORING:

QSOs with fixed stations are 1 point, QSOs with portable or mobile stations are 3 points. Multiply the number of QSO points times the number of US counties worked. Mobiles and portables calculate their score on the basis of total contacts within a state for the state certificate, and calculate their score on all operation if they operated from more than one

state in competition for the High Portable or High Mobile Trophy.

AWARDS:

Certificates will be awarded in three categories:

- 1) Highest fixed or fixedportable station in each state. province, and country with 1,000 or more points.
- 2) Highest station in each state operating portable from a county which is not his normal point of operation, with 1,000 or more points.
- 3) Highest station in each state operating mobile from 3 or more counties with a minimum

RESULTS

RESULTS OF A5 ATV MAGAZINE WORKED ALL STATES SSTV CONTEST

(Full results appeared in the June issue of A5 ATV Magazine, PO Box H, Lowden IA 52255-0408.)

The top 5 entries from 59 entries received:

1st-Luis Chartarifsky XE1LCH

2nd—Roland Soucie N6WQ

3rd-Larry Benson K9KQO 4th-John Hudak III KA3X

5th-Harry Harchan W2GND

of 10 QSOs in at least each of 3 may issue additional awards. counties.

Trophies will be awarded to the highest single-operator station in the US in categories P and M. The Awards Committee

ENTRIES:

Logs must show category, date/time in GMT, station worked, band, exchanges, QSO points, location, and claimed score. All entries with 100 or more QSOs must include a check sheet of counties worked or be disqualified from receiving awards. Enclose a large SASE if

results are desired. Logs must be postmarked by September 1st and sent to: CW County Hunters Net, clo Jeffrey P. Bechner W9MSE, 673 Bruce Street, Fond du Lac WI 54935.

DX

Chod Harris VP2ML Box 4881 Santa Rosa CA 95402

CHINA

China. The very word conjures up visions of mystery and Marco Polo. And to DXers China means Number 1 on everyone's Most Wanted List. The DX Bulletin annual survey (the benchmark of the Most Wanted Lists) continues to show China in the top spot again this year.

Over the past few years, the China rumors have been flying thick and fast. "China will be opening soon." "Hundreds of China stations will start operating next week." And so on. One prominent New Zealand amateur came within inches of spurring China into the amateur radio arena, but his US citizenship sabotaged the effort.

The positive attitude of the China authorities encourages the rumors and rumor-followers. Unlike many countries where amateur radio is flatly prohibited, China has been enthusiastic about the future role of amateur radio. It is just a matter of time.

That time may have finally come. On March 29, BY1PK appeared on 15 meter CW, working (of course) JAs.

Tom Wong VE7BC clearly performs the role of hero in this operation. His tireless efforts over the past few years have just begun to provide fruit. Tom has been instrumental in funneling equipment, training materials, books, and expertise from the ARRL and other stateside organizations to the appropriate authorities in China.

The BY1PK operation represents not a one-shot, conteststyle operation, but the reawakening of amateur radio in the most populated country in the world. Although China will move slowly in the amateur radio field, it is moving in the right direction, and the next few years should see that Number 1 ranking slip further and further down the Most Wanted survey.

The "Other" China

The neophyte DXer, unfamiliar with the prefix BY. might turn to the International Prefix Allocation List to locate the source of the signals. The list shows all the B callsigns as belonging to China. The Call-

book shows no China amateurs. Or does it?

Just before the BY listing in the Callbook is the BV listing: two amateurs. If the BY call signifies China, what does the BV signify? Answer: The "other" China-our former ally, Taiwan, the Republic of China.

Not to be confused with the People's Republic of China, Taiwan is the last refuge of the anti-Communist forces driven out of mainland China after World War II. The Nationalist government of Taiwan considers itself to be the legitimate authority over all of China, hence the BV callsign.

But only two amateurs in a country as rich and well populated as Taiwan? A small amateur population is more typical of a smaller, undeveloped country, a distinction hardly appropriate for industrial Taiwan. So why only two hams?

The question is not why there are only two amateurs in Taiwan, but rather why there are any amateurs at all. Taiwan considers itself still at war with the mainland government. Both sides would like the other to go away, to reunite the country (shades of Korea and Vietnam here). And military governments under states of war or emergency are notoriously reluctant to allow free use of the amateur bands.

One of the very first proclamations under the martial law in Poland was the crackdown on amateur radio activities. Even in the US, amateur radio activity ceases during wartime.

We can understand why a country at war would feel uncomfortable about permitting unrestricted use of the amateur bands. The independence of the amateurs and the tremendous flexibility of amateur equipment are powerful communications tools to those on the outs with the government.

The increasing use of amateur radio gear in illegal drug shipments demonstrates that ham radio equipment and expertise can be a disturbing factor in sensitive political differences.

Hence many countries simply prohibit all amateur radio activities; witness Albania, for example.

So we return to our original question: Why is there any amateur radio activity at all from a divided country engaged in a "civil war"?

First, there is really only one amateur in Taiwan, with two callsions: Tim Chen operates BV2A on CW and BV2B on SSB. Somehow a single individual has obtained permission to operate amateur radio in Taiwan. But that permission is probably the most restricted amateur radio authority short of a flat-out ban. Tim's operating authority restricts him to specified times and frequencies. Can you imagine your radio license specifying the exact frequency and time of operation? It would certainly put a crimp in your DXing.

Fortunately for DXers throughout the world, Tim maintains his activity, keeps to his schedules, and regularly provides QSLs from the "other" China.

Look for Tim Wednesdays between 1200 and 1600Z on one of the following frequencies: 14025, 14040, 14218, or 14250. Tim usually shows up on CW first and switches to SSB a little later. Tim also has operating permission Saturday from 2300 to 0200Z. When band conditions permit 15-meter operation, Tim operates on 21030, 21110, 21270, and 21350. And more recently Tim has added the 10-meter frequency of 28530 to the possibilities.

Tim QSLs consistently either direct to Box 101, Taipei, Talwan, Republic of China, or via QSL manager K2CM at his Callbook address.

If you hear BV2B on 20 meters and have trouble breaking through the pileup, perhaps your choice of phonetics could use improvement. Let's continue our discussion from last month.

PHONETICS

Last month we discussed the different kinds of phonetic call-



In addition to working on his monthly DX column for 73 Magazine, Chod Harris VP2ML leads a very demanding life. Here he's shown slaving away at his VP2 QTH.

signs: standard, place names, and "cute" phonetics. Now we look at how you evaluate your own choice of phonetics and how you can select alternate phonetics.

A phonetic call should have two characteristics: The call must be unambiguous, and it should punch through the pileup. Removing ambiguity from a potential phonetic callsign is easy: Pick easily recognized words which have no common homophones (a word that sounds similar, but is spelled differently).

A couple of examples of what not to do might illustrate this: A W5 called me using "Motel" as a phonetic. The confusion between this and "Hotel" is obvious. And one Field Day, an amateur called me with the phonetic suffix, "Fuzzy Wuzzy Wabbit!" I was forced to ask for clarification: "Is that R as in Rabbit or Was in Wabbit?" Back came the reply, "Wabbit! Wabbit, wabbit, wabbit!" Memorable, but not very effective in a DX pileup. Stick with less confusing phonetics.

Selecting a phonetic call with punch is more difficult. I suggest going to a station equipped with an oscilloscope monitor of the outgoing signal. Try different phonetics and combinations of phonetics while watching the scope. Look for those phonetics which give the greatest average output, or the "blockiest" output pattern. Lacking a scope, try watching the relative power output meter on your rig. Again, try to keep the average power as high as possible.

The two "cute" phonetics mentioned last month (W1No-Good and WA9BlackWhiteYellow) are very effective because they share the two most important characteristics of good

phonetics: They are unambiguous and they really cut through the pileups. Watch your output meter while saying "No Good" or "Black White Yellow" to see what a good phonetic does for your average output.

Also, individual amateurs in foreign countries might have a particular difficulty with one of your choices. For one reason or another, an amateur might have a block against that particular phonetic and fail to understand even under good conditions. Be flexible, and don't be afraid to shift to a backup set of phonetics when the first fails after a couple of tries. On the other hand, wait until the DX station is obviously struggling with the call before you switch your phonetics. You use phonetics to reduce ambiguity, and throwing dozens of different phonetics at the DX station will more likely confuse the poor DXer and decrease the chances for a successful contact. Keep your different phonetics to a minimum and use an alternate set only when necessary.

I found that three sets of phonetics covered almost any situation. A short, punchy set worked for good conditions, where I knew my call would get through, or for tailending: "Sugar Queen Baker." I tried a slightly longer set when the first one failed: "Sierra Quebec Bravo." This set had the advantage of very high average output: I could really hang the relative power output meter up with Number 2. The final set was the lousy condition set: "Santiago Quebec Bolivia," to be used only under adverse circumstances, when repetition of the other two failed miserably. I used this phonetic after contact was established. If the DX station did not have my call correctly, or continued to struggle with the call, I would switch to the longer phonetic.

Many amateurs use phonetics for the suffix of their call but ignore the prefix. When the only stateside calls began with K, W, WA, and WB, the possibilities for error remained small. But even the advent of WD calls rapidly discredited this practice. The current proliferation of similar sounding prefixes (KB, KD, KE) makes the use of phonetics for both prefix and suffix mandatory.

Testing Your Choice

The ideal way to test your phonetics is to get on the air and start throwing your call into pileups. Does the call get through? Do the DX stations get your call correctly? The best test of a given set of phonetics is success. If it works, try it again. If it works again and again, use it a lot. If it does not cut the pileup, try another combination until you find the most effective.

One sure sign that a given phonetic doesn't work for your combination of voice and station is a pattern of consistent error when the DX station comes back to you. For example, I quickly found that "Whiskey Alpha One Sierra Queen Bravo" was often answered with WA1S something B." Watching the output scope showed me the problem: Output dropped to near zero on the "Queen." That letter wasn't getting through. A switch to "Quebec" (although opening the door for confusion with Canadian stations) eliminated the lost letter phenomenon.

More Than One?

After experimenting in front of the output monitor (into a dummy load or empty band, of course) and testing the DX waters in numerous pileups, you

will find a phonetic call which meets the requirements of lack of ambiguity and good penetrating power. You will be tempted to use this phonetic call in every DX circumstance. Unfortunately, life, and especially DXing, is not that simple. The best set of phonetics for one band or band conditions might not be competitive at another time. A short, snappy phonetic call might be just the thing for 10 meters when it is wide open, but the same combination on 80 might be destroyed by a single static crash.

Finally, phonetics are very personal. What works for one voice, rig, and microphone might not work for another combination. Guest operators at the big contest multi-multis are familiar with this problem. Each operator has to experiment to find the phonetics which work best. Meanwhile, see you in the pileups! Next month we'll have a treat for the CW DXers, as we examine zero-beating.

NOTES FROM ALL OVER

JO1CRA gives the following address for WH0AAB: Hide-haru Aimono, 2644 Tsuruda, Utsunomiya-City, Tochigi, 320 Japan. NØBNY reports a July operation from VP2K (on his honeymoon!). Pat also QSLs the VP1MK operation at his home address: 2770 South 13th Street, Omaha NE 68108, with SASE. K9MK/5 handles his own QSLs for his /VP2A and /V2A operations at 6061 Dunson Court, Watauga TX 76148. V2AMK should be QSLed to NØDH/7 at 2031 East Gary, Mesa AZ 85203. And finally Nick Percival 9Y5NP of the Trinidad and Tobago Amateur Radio Society announced the 50 Years of Amateur Radio special prefix for his country: 9Y50. Look for Nick and other Trinidad amateurs using this prefix for the rest of 1982.

AWARDS

Bill Gosney KETC Micro-80, Inc. 2665 North Busby Road Oak Harbor WA 98277

WORKED ALL ZONES

The WAZ award will be issued to any licensed amateur station

presenting proof of contact with the forty zones of the world. This proof shall consist of proper QSL cards which may be checked by any of the authorized CQ checkpoints or sent directly to the WAZ Award Manager, Mr. Leo Haijsman W4KA,

1044 Southeast 43rd St., Cape Coral FL 33904. Many of the major DX clubs in the US and Canada and most national amateur radio societies abroad are authorized CQ checkpoints. If in doubt, consult the WAZ Award Manager. Any legal type of emission may be used, providing communication was established after November 15, 1945.

The official CQ WAZ Zone Map, and the printed zone list which follows these rules, will be used in determining the zone in which a station is located.

Confirmation must be accompanied by a list of claimed zones, using CQ form 1479, showing the call letters of the station contacted within each zone. The list should also clearly show the applicant's name, call letters, and complete mailing address. The applicant should indicate the type of award for which he is applying, such as all-SSB, all-CW, or mixed. In re-

mote locations and in foreign countries, a handwritten list may be submitted and will be accepted for processing, provided the above information is shown.

All contacts must be made with licensed, land-based, amateur stations operating in authorized amateur bands.

All contacts submitted by the applicant must be made from within the same country. It is recommended that each QSL clearly show the station's zone number. When the applicant submits cards for multiple callsigns, evidence should be provided to show that he or she also held those call letters.

Any altered or forged confirmations will result in permanent disqualification of the applicant.

Include with the application the processing fee (subscribers, \$4.00; non-subscribers, \$10.00) and a self-addressed envelope with sufficient postage stamps or international reply coupons to return the QSL cards by the class of mail service desired and indicated. CQ subscribers should include a recent mailing label (or copy) with application. International reply coupons equal in redemption value to the processing fee are acceptable. Checks should be made out to Mr. Leo Haijsman, WAZ Award Manager.

In addition to the conventional certificate for which any and all bands and modes may be used, specially endorsed and numbered certificates are available for phone and single-sideband operation. The phone certificate requires that all contacts be two-way phone; the SSB certificate requies that all contacts be two-way SSB.

If, at the time of the original application, a note is made pertaining to the possibility of a subsequent application for an endorsement or special certificate, only the missing confirmations required for that endorsement need be submitted with the later application, provided a copy of the original authorization signed by the WAZ manager is enclosed.

Decisions of the CQ DX Awards Advisory Committee on any matter pertaining to the administration of this award will be final.

All applications should be sent to the WAZ Award Manager, W4KA, after the QSL cards have been checked by an authorized CQ checkpoint.

Zone maps, printed rules, and application forms are available from the WAZ Award Manager. Send a self-addressed envelope, 4" × 9½" with 28¢ postage, or a self-addressed envelope and 2 IRCs. For rulings on borderline areas, consult the WAZ Award Manager.

SINGLE-BAND WAZ

Since January 1, 1973, WAZ awards have been issued to licensed amateur stations presenting proof of contact with the 40 zones of the world on one of the five high-frequency bands, 80-10 meters. Contacts for a single-band WAZ award must have been made after 0000 hours GMT, January 1, 1973. Proof of contact shall consist of proper QSL cards checked by the DX Editor, the WAZ Manager, or an authorized CQ checkpoint. Single-band certificates will be awarded for both twoway phone, including SSB, and two-way CW. The single-band WAZ program is governed by the same rules and uses the same zone boundaries.

5-BAND WAZ

On January 1, 1979, the *CQ* DX Department, in cooperation with the *CQ* DX Awards Advisory Committee, announced the 5-band WAZ.

Applicants who succeed in presenting proof of contact with the 40 zones of the world on the five high-frequency bands—80, 40, 20, 15, and 10 meters (for a total of 200)—will receive a special certificate in recognition of this achievement.

These rules were in effect as of July 1, 1979, and supercede all other rules. Five-band WAZ will be offered for any combination of CW, SSB, phone, or RTTY contacts, mixed-mode only. Separate awards will not be offered for the different modes. Contacts must have been made after 0000 hours GMT, January 1, 1979. Proof of contact shall consist only of proper QSL cards checked by the WAZ Award Manager, W4KA. The first plateau will be a total of 150 zones on a combination of the five bands. Applicants should use a separate sheet for each frequency band, using CQ form 1479.

A regular WAZ or single-band WAZ will not be a prerequisite for a 5-band WAZ certificate. All

applications should show the applicant's WAZ number.

After the 150-zone certificate is earned, the final objective is 200 zones for a complete 5-band WAZ. 'CQ is donating plaques for the first 5 winners, after which the applicant will have a choice of paying a fee for his plaque and/or applying for an endorsement commemorating this achievement.

The applications should be sent to the WAZ Award Manager, W4KA. The 5-band award is governed by the same basic rules as for the regular WAZ and uses the same zone boundaries.

THE WPX AWARD

The CQ WPX award recognizes the accomplishments of confirmed QSOs with the many prefixes used by amateurs throughout the world. Separate distinctively-marked certificates are available for 2 x SSB, CW, and mixed modes, as well as the VPX award for shortwave listeners and the WPNX award for Novice amateurs.

All applications for WPX certificates (and endorsements) must be submitted on the official application form CQ 1051A. This form can be obtained by sending a self-addressed stamped envelope to the WPX Award Manager, Bob Huntington K6XP, 5014 Mindora Dr., Torrance CA 90505. It is highly desirable to use business-size envelopes, 8½" x 11", for this purpose.

All QSOs must be made from the same country. All call letters must be in strict alphabetical order and the entire call must be shown. All entries must be clear and legible.

Certificates are issued for the following modes and numbers of prefixes (crossmode QSOs are not valid for the CW or 2 x SSB certificates): mixed (any mode)—400 prefixes confirmed; CW—300 prefixes confirmed; 2 x SSB—300 prefixes confirmed. Separate applications are required for each mode.

Cards need not be sent but must be in the possession of the applicant. Any and all cards may be requested by the WPX Award Manager or by the CQ DX Committee. The application fee for each certificate is \$4.00 for subscribers and \$10.00 for non-subscribers, or the equivalent in IRCs. All applications and endorsements should be sent to the WPX Award Manager.

Prefix endorsements are issued for each 50 additional prefixes submitted. Band endorsements are available for working the following numbers of prefixes on the various bands: 1.8 MHz-50; 3.5 MHz-175; 7 MHz-250; 14 MHz-300; 21 MHz-300; and 28 MHz-300. Continental endorsements are given for working the following numbers of prefixes in the respective continents: North America-160; South America-95; Europe-160; Africa-90; Asia-75; and Oceania -60. Endorsement applications must be submitted on CQ form 1051A. Use separate applications for each mode and be sure to specify the mode of your endorsement application. For prefix endorsements, list only additional call letters confirmed since the last endorsement application

A self-addressed envelope and \$1.00 or 5 IRCs are required for endorsement stickers.

The two or three letter/ numeral combinations which form the first part of any amateur call will be considered the prefix. Any difference in the numbering, lettering, or order of same shall constitute a separate prefix. The following would be considered different: W2, WA2, WB2, WN2, WV2, K2, and KN2. Any prefix will be considered legitimate if its use was licensed or permitted by the governing authority in that country since November 15, 1945.

A suffix would designate portable operation in another country or call area and would count only if it is the normal prefix used in that area. For example, K4IIF/KP4 would count only if it is the normal prefix used in that area. For example, K4IIF/KP4 would count as KP4. However, KP4XX/7 would not count as KP7 since this is not a normal prefix. Suffixes such as /M, /MM, /AM, /A, and /P are not counted as prefixes. An exception to this rule is granted for portable operation within the issued call area. Thus, contacts with a special prefix such as WS2JRA/2 count for WS2; however, WS2JRA/3 would count for W3.

All calls without numbers will be assigned an arbitrary @ plus the first two letters to constitute a prefix. For example, RAEM counts as RAØ, AIR as AIØ, UPOL is UPØ. All portable suffixes that contain no numerals will be assigned an arbitrary Ø.

For example, W4BPD/LX counts as LX0 and WA6QGW/PX counts as PX0.

THE VPX AWARD

The VPX, or verified prefixes award, can be earned by shortwave listeners (SWLs) who possess QSL cards confirming reception of at least 300 different amateur prefixes. No mode endorsements are available. Applications are submitted to the WPX Award Manager in accordance with the WPX rules.

THE WPNX

The WPNX award can be earned by USA Novices who work 100 different prefixes prior to receiving a higher-class license. The application may be submitted after receiving the higher license, providing the actual contacts were made as a Novice. Prefixes worked for the WPNX award may later be used for credit toward the WPX award.

The rules for the WPNX award are the same as for WPX, except that only 100 prefixes must be confirmed and that applications are sent to the WPX Award Manager.

THE CQ DX AWARD

The CQ CW DX award and CQ SSB DX award are issued to any amateur station submitting proof of contact with 100 or more countries on CW, or SSB. Applications should be submitted on the official CQ DX award application.

All QSOs must be 2-way SSB or 2-way CW—crossmode or one-way QSOs are not valid for the CQ DX awards. QSLs must be listed in alphabetical order by prefix and all QSOs must be dated after November 15, 1945. Except for the mobile endorsement, all QSOs must be made from the same call area.

QSL cards must be verified by one of the authorized checkpoints for CQ DX awards or must be included with the application. If cards are sent directly to the Award Manager, Billy Williams N4UF, 911 Rio St. Johns Dr., Jacksonville FL 32211, postage for their return by first-class mail must be included. If certified or registered mail return is desired, sufficient postage should be included.

Country endorsements for 150, 200, 250, 275, 300, 310, and 320 countries will be issued. To promote multiband usage and

special operating skills, special endorsements are available as follows:

- a 28-MHz band endorsement for the 100 or more countries confirmed on the 28-MHz band; a 3.5/7·MHz band endorsement for 100 or more countries confirmed using any combination of the 3.5- and 7-MHz bands:
- a 1.8-MHz band endorsement for 50 or more countries confirmed on the 1.8-MHz band;
- a QRPp endorsement for 50 or more countries confirmed using 5 Watts input or less;
- a mobile endorsement for 50 or more countries confirmed while operating mobile. The call area requirement is waived for this endorsement;
- an SSTV endorsement (CQ SSB DX award only) for 50 or more countries confirmed using 2-way slow-scan TV;
- an OSCAR endorsement for 50 countries confirmed via amateur satellite.

A fee of \$4.00 for subscribers and \$10.00 for non-subscribers (or the equivalent in IRCs), to defray the cost of the certificate and handling, is required for each award. An SASE or one IRC is required for each endorsement

The ARRL DXCC country list constitutes the basis for CQ DX award country status. Deleted countries will not be valid for the CQ DX award. Once a country has lost its status as a current country, it will automatically be deleted from our records.

All contacts must be with licensed land-based amateur stations working in authorized amateur bands. Contacts with ships and aircraft cannot be counted.

USA-CA AWARD PROGRAM

The United States of America Counties award, sponsored by CQ, is issued for confirmed contacts with specified numbers of US counties under rules and conditions hereafter stated.

The USA-CA is issued for seven (7) different classes, each a separate achievement as endorsed on the basic certificate by the use of a special seal for each higher class. Also, special endorsements will be made for all-one-band or -mode operations subject to the rules.

Class USA-500 requires 500 counties, USA-1000 requires 1000 counties and 25 States, USA-1500 requires 1500 coun-

ties and 45 states, USA-2000 requires 2000 counties and 50 states, USA-2500 requires 2500 counties and 50 states, USA-3000 requires 3000 counties and 50 states, and the ultimate award, USA-3074-CA, is issued for all 3074 counties in all 50 states. The USA-3074 awardee is given a special honors plaque for a cost of \$35.

USA-CA is available to all licensed amateurs everywhere in the world and is issued to them as individuals for all county contacts made, regardless of calls held, operating QTHs, or dates whatever. Special USA-CAs are also available to SWLs on a heard basis.

All contacts must be confirmed by QSL and such QSLs must be in one's possession for identification by certification officials. Any QSL card found to be altered in any way disqualifies the applicant.

For mobile and portable operations, the postmark will identify the county unless information stated on QSL cards makes other positive identification. In the case of cities, parks, or reservations not within counties proper, applicants may claim any one of the adjoining counties for credit (once).

The USA-CA program will be administered by a CQ staff member acting as USA-CA custodian, and all applications and related correspondence should be sent directly to him at his QTH. Decisions of the custodian in administering these rules and their interpretation (including future amendments) are final.

The scope of USA-CA makes it mandatory that special record books be used for application. For this purpose, CQ has provided a 64-page, 41/4" by 11" record book which contains application and certification forms and which provides record/log space meeting the conditions of any class of award and/or endorsement required.

A completed USA-CA record book constitutes the medium of basic application and becomes the property of CQ for record purposes. On subsequent applications for either higher classes or for special endorsements, applicants may use additional record books to list required data or may make up their own alphabetical lists conforming to requirements.

Record books can be obtained directly from CQ, 76 N

Broadway, Hicksville NY 11801 for \$1.25 each. We recommend that two be obtained: one for application use and one for personal file copy.

To apply, make the record book entries necessary for county identity and enter other log data necessary to satisfy any special endorsements (band/mode) requested.

Be sure to have the certification form provided signed by two licensed amateurs (General class or higher) or an official of a national-level radio organization or affiliated club, verifying that QSL cards for all contacts as listed have been seen. The USA-CA custodian reserves the right to request any specific cards to satisfy any doubt whatever. In such cases, applicants should send sufficient postage for return of cards by registered mail.

Send the original completed record book (not a copy), certification forms and handling fee. The fee for non-subscribers to CQ is \$10.00 or 40 IRCs; for subscribers, the fee is \$4.00 or 12 IRCs. CQ subscribers should include a recent mailing label with their application (or copy). Send to USA-CA Custodian, Ed. Hopper W2GT, Box 73, Rochelle Park NJ 07662. For later applications for higher class seals, send the record book or a selfprepared list (per rules) and \$1.25 or 6 IRCs (handling charge). For application for later special endorsements (band mode) for which certificates must be returned for endorsement, send certificates and \$1.50 or 8 IRCs for handling charges. Note: At the time any USA-CA award certificate is being processed, there are no charges other than the basic fee, regardless of the number of endorsements or seals; likewise, one may skip the lower classes of USA-CA and get higher classes without losing any lower awards credits or paying any fee for them.

SALMON-A-RAMA

The Racine Megacycle Club will be operating W9UDU, a special event station, during SALMON-A-RAMA from July 10th through July 18th, 1982. Operating dates and times: July 10, 11, and 17—1100Z-2300Z; July 18—1100Z-2000Z. Frequency: Fish locators have identified good fishing grounds in the General portion of the phone

bands on 10, 15, and 20 meters. Go fishing for W9UDU and receive a special QSL for an SASE to: W9UDU Racine Megacycle Club, c/o American Red Cross—Lakeshore Counties, 4521 Taylor Avenue, Racine WI 53405.

For more information, contact David Voss WB9USI, President, Racine Megacycle Club, 3333 Standish Lane, Racine WI 53405.

WAPAKONETA OH

The Reservoir Amateur Radio Association will operate K8QYL from 1300Z July 17 to 0400Z July 18 and again from 1300Z to 1900Z, July 18, from the birth-place of Neil Armstrong, the first man on the moon. Frequencies: phone—3940, 7260, 14285, 21360, and 28590, plus or minus QRM; CW—50 kHz up from the

bottom of the band at the beginning of the odd hours. Check-ins invited on K8QYL/R (147.93/147.33). Certificate for QSL and SASE to: K8QYL, PO Box 268, Celina OH 45822.

TOM SAWYER DAYS

The Hannibal Amateur Radio Club, Inc., will issue a second annual special certificate from the National Tom Sawyer Days celebration in Mark Twain's boyhood home town, Hannibal, Missouri, on July 3-4, 1982. Hours: 1500-2100 UTC both days. Frequencies: phone-7.245, 14.290. 21.400, and 28.700; CW-7.125 and 21.125 MHz. The club will also be observing our 50th anniversary. Help us celebrate! To receive the certificate, send a large (8" x 10") SASE and your personal QSL card confirming

the contact to the Hannibal Amateur Radio Club, Inc., W@KEM, 2108 Orchard Avenue, Hannibal MO 63401.

BONFIELD IL

Commemorative amateur radio station K9JLK will be operating from the Bonfield, Illinois centennial celebration from 1300Z, July 4, 1982, through July 5. Operating frequencies will be 223.50, 144.250 (SSB), 146.520 (FM), 50.115, 28.600, 21.400, 14.325, 7.275, and 3.8-3.9. For QSL, send an SASE to Jerry Whalen WB9WOC, RR 2, Kankakee IL 60901.

WINONA MN

The Winona (MN) ARC will operate WB@NIU on July 3 to commemorate the 125th anniversary of the signing of the charter of the city of Winona. Winona is a river town in SE MN. The station will operate from 1500Z to 2100Z on 7.245, 14.290, 21.365, and 28.650 MHz. A special QSL for working this station will be available by SASE to Erik W. Brom WBØNIU, 3655 6th St., Winona, MN 55987. Other area stations will also be using these cards.

CELINA OH

The Reservoir Amateur Radio Association will operate W8DN from 1300Z to 1800Z, July 24, from the courthouse lawn during the Celina Lake Festival. Frequencies: phone—3940, 7260, 14285, 21360, 28590, plus or minus QRM. Check-ins are invited on W88FNB/R on 146.01/146.61. Certificate for QSL and SASE to W8DN, PO Box 268, Celina OH 45822.

LETTERS

KB7NW A WINNER

I would like you to know that the article "Pacific Odyssey" by KB7NW was one of the best I have read in a long time. I thought the way it was organized and presented was topnotch, as was the use of photographs to supplement the excellent story line. I could almost feel I was there!

If you give awards for wellpresented articles, J.D. Binders' "Pacific Odyssey" to Kingman and Palmyra sure get my vote!

This article is a credit to your magazine.

Homer Lasitter W6QX La Jolla CA

We're glad you liked "Pacific Odyssey," Homer. And thanks for writing. Not only will the author enjoy your comments, the 73 staff appreciates the feedback. We encourage readers to let us know when they particularly like (or dislike) something in 73.— N8RK.

NO NUKES-I

I am a firm believer in our First Amendment rights, but I take Issue with the basic premise of the May, 73, article, "Surviving the Unthinkable." Yes, I agree that hams have a responsibility to be prepared for emergencies, but nuclear war IS unthinkable. There would be NO survivors. Preparing for a nuclear holocaust assumes there must be one, and that attitude just might help it happen. Hams should not give in—we must fight for our right to a life of peace.

David Stoft WD6DXX Spokane WA

NO NUKES-II

I am upset by the "Surviving the Unthinkable" article in your May, 1982, issue, for several reasons. A sense of practicality plus the firm grasp on Murphy's Law which most amateurs have should reveal the weaknesses of the FEMA claims for how we shall evacuate. Missiles take only 30 minutes to arrive, and it will take far longer for all those in target areas to depart. To hope for any better circumstances is to hope that one's new antenna installation is going to go in without a hitch. Wishful thinking will not hack it.

True, amateurs can help in almost any emergency, but I feel that all amateurs should be burning the airwaves now to try to talk to anyone anywhere on the planet to forward the goal of preventing "the unthinkable."

To cheerfully accept ten million deaths is insanity, no matter what the format!

I sense that this is another "Gee, gosh, we can be so helpful" article. I do not want to be in the position of trying to provide emergency service to what would be left. I would rather work now at some other solution to the problem than get first-hand experience on how Murphy would operate with nuclear weapons as tools of his "whatever can go wrong, will" policy.

Amateurs have a unique ability to speak to peoples of other countries. Let's use that ability to forward efforts to prevent a nuclear conflict, rather than become another vulture watching over a possibly dying America as a part of this government's new Civil Defense push.

David Gibbons Carmichael CA

BASH REHASH

Concerning the ongoing Dick Bash story, I'd like to add another log to the fire.

When's the last time you sat back in your favorite chair with a copy of *QST*'s Q & A manual? Unless you're sitting on a bed of nails with five kids screaming around you and the TV set too loud, within a few minutes after opening the front cover, you'll be checking the insides of your eyelids for holes. In short, it's more boring than a monotonous voice telling you last week's news.

The questions in that venerable manual are not quite the same as found on the FCC tests, but then again, if you look closely, they're not all that much different, either. The tricky part is trying to wade through what is termed an answer without having to reread it many times. By then, your attention and patience are wearing thin. After a few pages of this you begin to wonder if it's worth it. Those of stout heart and strong desire may make it just a bit further. but eventually the book is closed and gathers dust. The Ameco Study Guide is not quite as bad as it lays out the explanation without so much fairy dust sprinkled on it. If you haven't had the time to look over one of Dick Bash's books, he does give the test question and the test answer, but it doesn't just stop there. It explains why that is the correct answer and does it with enough literary flair to keep your interest to the point of making a more lasting impression.

For several years in the Army, I taught basic electricity and aircraft electrical systems to servicemen who not only didn't want to be there, but some of them shouldn't have even been there to begin with. Vietnam caused some barrel scraping near the end. How do you teach people like that? You create an atmosphere or situation that captures their interest. It wasn't easy and most instructors didn't even try, but when you succeeded you knew it and the students

130 73 Magazine • July, 1982

knew it, too. I was also partly responsible for writing tests and lesson plans. My approach was somewhat similar to Dick's although greatly restricted due to bureaucratic regimentation.

Have you ever met Dick Bash? He's outgoing and congenial but a bit of a maverick, like most people who create or lead. He saw a weakness in the self-tutorial method of teaching a complex subject that was sorely lacking in instructional material that filtered out the black boxes, witches, and demons. There are those in this world who consider electronics as "black magic" and some of them are hams. Basic electricity, if taught properly. can be interesting and informative. If college courses are offered for electronics, how does the average person expect to learn it without some help?

Letters to editors are strange things. This is my first and probably last one. Every subscriber gets to read the editorialwhich is really only one man's opinion-and the mass is left to draw its own conclusions but based only on the editorialized facts. The editor may consider it his prerogative to tell it the way he sees it, and who's to dispute it? I feel you were wrong to so-vehemently condemn Dick Bash as you did and not give everyone the facts of what the book is really like. I've met Bash class graduates and find them no different from hams I met 10 or 15 years ago. We need to increase and strengthen our numbers and I don't feel one bit like we're compromising ourselves with Dick's books.

I can almost understand QST not wanting to run his ads. After all, a "non profit" organization in the publishing business with a corner on most of the "instructional material" has to protect its own interests. Doesn't it? What all this boils down to is this: Whether you consider the Dick Bash books unethical or not, they get the job done of informing and teaching. Even my wife learned enough to evoke a response of, "So that's how it works!" I'm not going to fault Dick's system one bit because it works. What I do fault is your remarks of "poison" and "being insidious" without ever telling what the books are like and letting people draw their own conclusions. I would expect that of

a rag like the National Enquirer, but not from 73 Magazine.

Fred Palmer WA5WZD Corinth TX

Have I met Bash? Heck, Dick worked for us here for a while. He drove us crazy and we gave up trying to harness him. We parted good friends and I think stay that way. Dick knows what I think of his "system" and why.

The Bash approach does give some slight attention to explanations, but the brunt of his books is to present, word for word, the questions you are going to face...and their answers. The one-day intensives are designed to fill your short-term memory with the questions and answers, not long-term real understanding of electronics and radio. If you are unable to take the FCC test the next day after an intensive by Bash, you can be in deep trouble.

One of the more serious disasters of our whole educational process has to do with the continued use of short-term memory for the passing of tests Instead of getting the information into the long-term memory. This is why so many students have little recollection of a course once they have passed it. This was my major gripe with college, where the emphasis was on read-and-take-a-quiz, with little effort to discuss the material and thus give it a chance to be understood and filed away in more permanent memory.

The Navy, on the other hand, had a fantastic course in electronics, where they taught theory and then immediately took you into a lab to work with that theory and thus grow to really understand it. In classes, we discussed the theory until we were able to think in electronic terms. If I'm able to get a college started, it is going to teach the students to think, not memorize. They are going to learn about electronics and then work with it. They will learn about communications and then learn to design, build, and service equipment. They will learn computer design...and repairs. They will learn to write programs and fix

It may be that amateur radio has so fallen apart under the pressures to let in one more friend or wife that it no longer is even considered important for hams to understand radio. If so, we should formally agree with this and throw away our charter, section 97, and put amateur radio and CB together into one service, being honest about our motives.

Fred, when I suggest that hams get mad about this and rush to their neighborhood ham store and rip Bash's cheat books to shreds, I know. . . as do you, if you think about it instead of reacting...that what will happen is a rush to buy these short cuts to getting a ticket. They do work. It is now possible to get a ham ticket without really knowing a damned thing about electronics or radio. People with a knack for the code can learn it enough to pass the test in about one hour. That's how long it took me to get to 5-wpm solid copy right from not knowing a single character.

If it's easy ham tickets you want, Fred, you've got 'em now. But I don't see that bringing in many hams. Hell, we can't even give ham tickets away these days. Now, I may be wrong about wanting hams to clean up the act...to get our clubs to start teaching the fundamentals of theory and making sure that newcomers qualify. Most of my mail says I have a lot of hams backing me, but there are opponents such as you.

Perhaps we are still being too strict in our tests. One could certainly make a case for the amateur tests being biased so that they exclude blacks, women, Chinese, Latin-Americans, and other such groups. Perhaps it is time for a move toward affirmative action and an open-door policy for these under-represented groups. Should we start seeing how simple we can make the procedure in order to give these minorities (and the female majority) their "rights"?- Wayne.

NO MISTEAK HERE

This letter is in reference to FCC spokesman Vernon Wilson's denial of misspellings on FCC code tapes (page 121, 73, May, 1982).

Over the last few years I have taken one General class test and two Extra class tests (one failed because of nerves and pressures and one passed with 100% a month later). I found these tests to be difficult. However, there were no misspelled words, irregularities, or even

sneaky tricks. I even had Springfield on one (spelled correctly). Interestingly, one fellow told me after the test that he had copied Springvale; another had copied Springdale.

Under the extreme pressure we hams generate within ourselves at test time, I believe it is quite possible to sincerely, but incorrectly, copy "mistakes" that simply are not there.

Lincoln Thorner KS2H New York NY

KS2H's letter is like several others we have received. No one has come forward with documented evidence of a misspelling on the FCC code exams.—

BRAINS NOT FISTS

I have here in front of me the March issue of 73 Magazine, but what I want to talk about is not how much I like it but your stand concerning the requirement for the Morse-code test.

There should be no question but that in this day and age of space exploration and digital electronics, this requirement is pathetically antiquated and comparable to requiring Greyhound drivers to know how to handle a Conestoga wagon. It serves no purpose other than to keep away from amateur radio technically competent people who have neither the patience nor the time to waste in learning a skill that has no place in state-of-the-art electronics.

All of the surveys that showed "overwhelming opposition" to a no-code license have been performed with no objectivity and a lot of bias in a group of individuals who had a vested interest in the outcome. Nobody should be a part of, or a judge in, a contest of any kind who thinks: "What? A no-code license? Over my dead body! Let them sweat it out as I did!" You don't have to be endowed with divinatory powers to know beforehand the outcome of such a survey. In other words, newcomers not welcome!

Keep up the good work and be sure that once again we will see in the future who was right. What we need today is brain, not fist! Your suggestion to use technical knowledge as a filter, instead of Morse-code skill, does make a lot of sense.

Oh, by the way, let me tell you that I am not a frustrated would-

be ham who flunked the code test. Many years ago, more than I care to remember, I had to get a commercial second-class radio operator's license (including Morse at 20 wpm), and to this day I fail to see what good can come to amateur radio by turning the code skill into a fetish.

It is about time that some common sense is written into these regulations.

> Paulo G. Lefevre PY1AQL/CT1EM Carcavelos, Portugal

Ole. - Wayne.

HORSERADISH DISPLAY

I've been fascinated by QSL cards since I was an SWL in the early 1950s. A QSL is a special thing—representative of the individual, locale, and country of origin. I am quite aware of the expense involved, be it the simplest "Quick Print Shop" shot of a hand drawing or the elaborate five-run or color photographic rendition.

The thing that moved me to write this letter is the volume of cards seen since become a DX QSL manager (CE5BYY). Gentlemen—the ladies are now left out, they do it right—the blotter paper and repetitiously inane renderings passing this way don't even rate a shoe box as a repository. As a person driving up in an unwashed, beat-up automobile makes a lasting first impression, so do your cards.

It pains me to see that cards from the South Pacific that ten short years ago had swallowtail butterflies, birds of paradise, and outrigger canoes now look like the cards of members of the Southern California DX Club. How many cards can a person with DXCC, WAZ, and God-knows-what-all possibly send? Economy seems to rule, however, and I would offer the following comments.

- 1. Lack of return postage is a paramount issue as it makes the card expense critical.
- 2. The card's free, the freight ain't.
- 3. If you care and really have had at least one original thought in your life, consider the fact your card represents you, so do it cute, professionally, or at least in good taste and design.

If you're tired of seeing your country QSL display looking like horseradish and mustard, the solution really rests with you and the merchants of mediocrity who simplify the continuation of the problem. The DX is really waiting for you to get your act together.

Terry F. Staudt W@WUZ Evergreen CO

Readers who don't like horseradish are encouraged to submit a QSL card to 73's monthly contest. You will find details with this month's winner.—N8RK.

DX FOR THE BLIND

Two years after losing my sight from detached retinas, I obtained my Novice class license. Six months later, I achieved General class status and have been a DXer ever since. Two common problems for the blind DXer are the inability to obtain current DX information and the difficulty of filling out DX cards.

I am writing this letter to inform blind DXers of a new and exciting service. The Braille DX Service provides: (1) a monthly cassette recording of current DX activity and expeditions, as well as important QSL information. and featuring the Kansas DX Association monthly newsletter, (2) a current DXCC countries list in Braille or on cassette tape, including regular up-to-date prefix changes, and (3) a personal QSL manager for outgoing cards. Volunteers fill out the blind DXer's QSL cards, and log information is passed, either by on-theair schedules or simply by mailing the information direct to the volunteer. Log information can be recorded on cassette tape and mailed to the volunteer.

Membership is simply a onetime \$2.00 donation to help purchase blank cassette tapes for the monthly newsletter. The Kansas DX Association has demonstrated their interest in this program by providing a cassette recording of the monthly newsletter and volunteer QSL managers for the blind DXer.

> Phil Scovell AF9H Lakewood CO

3 CHEERS FOR MFJ

I want you to know about an experience I had with one of your advertisers. Two years ago at the Atlanta Hamfest I purchased an MFJ-962 antenna tuner. Well, as you might know, I probably loaded it wrong and

blew a small coil in the swr bridge circuit. I called them on their WATS line, and it was not until later that I read down the page a bit and saw that I had called the sales number and not the parts and service department. A very pleasant YL answered and, not understanding what I wanted to order, she connected me to an OM by the name of Stan, I explained to Stan that I had blown the coil, that the unit was out of warranty, and that I wanted to order another. Well, a strange thing happened for these times, as Stan refused to sell me the coil; instead, he insisted that I give him my name and address and he would get one out to me in the mail...at no charge! Now that is what I call darn good business PR.

It was not so much the cost (or in this case, non-cost) as it was the pleasant manner in which this was handled, and I would appreciate it if you would let your readers know about one of the "good guys"—MFJ Enterprises of Mississippi State, Mississippi.

Don Williams Sr., Publisher 68 Micro Journal Hixson TN

HAM PEACE CORPS

In your 73 issue of November, 1981, I saw your editorial about South Africa and would like to record my disapproval of your visit to the Republic of South Africa.

South Africa is the only remaining country which violates human rights on the basis of race (skin pigmentation). This violation is perpetual and cannot be transcended (because you cannot change your color) and is grossly unfair to its people and the people of the world (because such ideas might spread out of South Africa to the rest of the world again). Therefore, it is necessary to fight such an unfair system by all means, including withholding technology, sports contacts, amateur radio contacts, etc.

Why? Because the racist minority in power (which does not include all South African whites) can use such technology to oppress the majority and international sports and cultural contacts to win international acceptance and legitimacy. Building up communication technol-

ogy through amateur radio is one such example—communication technology can be used to spread ideas of apartheid and for police and military purposes.

You might say, sure, South Africa violates human rights, but what about other dictatorial regimes in Africa/South America/ Asia? There, oppression is through ideology (belief systems) or money (class background of a person), etc., and boycott action against them is valid and is practiced, e.g., against Chile, Poland, etc. The only similar case is the caste system, as it is practiced in the feudal and backward areas of India-where you are born into a caste and are discriminated against.

As a citizen of a multi-racial democracy (the same as in your case) where people of various races (Caucasian, Mongolian, and Negroid) live in harmony, settle, and marry across regions and are guaranteed the same constitutional rights, I think it is our duty to discourage contacts with South Africa.

Right now, the Republic of South Africa is involved in a PR campaign (albeit the organization of such a campaign may well be loose) and is trying to get scientists, scholars, and sportsmen to visit them (e.g., UK cricket players, Taiwanese scholars, etc.). Clever as they are, they sent Dr. Christian Barnard (the famous heart surgeon and a believer in racism) to India, knowing that he would be the least objectionable here.

I respect 73 for its boldness (in criticism of regulatory bodies), its presentation (which is lucid and interesting), and its keeping abreast of new technology, and this is the very first time I feel the urge to express my disapproval. I hope that you will take it in a constructive spirit and respond to my arguments.

Gopal Kamat VU2JE Bombay, India

Well, Kamat, just in case there are some readers who agree with your thinking, it might be prudent to answer your criticisms. Let's go back a few years to the time when the US was involved with Vietnam. Recall with me, if you will, that my country was being severely criticized by much of the world. Many people were busy not visiting the US be-

cause it was involved in that unpopular war.

Possibly, Kamat, you were not a reader of 73 during those years. If you had been you would know that there were a number of Americans who were not in favor of the war. Some reacted by being completely negative about it...just get out and leave 'em alone. Others recognized the problems involved, but felt that there was more than one way to respond. Indeed, I made a trip around the world and talked with hams in many countries about the situation. As a result, I developed a plan which I felt was far better than fighting. I distilled the ideas I ran into in Yugoslavia, Thailand, Singapore, and New Caledonia as I talked with hams in these countries.

My plan seemed relatively simple, workable, and most likely to result in avoiding further bloodshed. I am convinced that if the US had followed it that a unified Vietnam would be free of communism...as would Laos and Cambodia. I wrote of my plan in 73 and got hundreds of letters supporting it. I also sent it to Congress, but as far as I know not one copy ever got through the assistants. I failed ... but at least I tried.

Now, about South Africa. Sure, many people are at odds with the South African government. But does that mean that we have to hate South Africans? What possible benefit is that to anyone? I went to South Africa to visit the hams and computer fanatics, not the government. As a matter of fact, I don't think I met anyone from the government.

The people that I did meet and talk with are as helpless about the policies of their government as I was about mine. They, sad-

ly, have far less freedom to speak up in criticism...but then there are very few countries which are as permissive as the US. And remember, please, that there are some government agencies in the US which will not permit open criticism. Our country is good in many ways, but it is far from free as yet.

May I contrast your negative attitude with my positive one. You advocate not visiting countries of which you disapprove. I advocate visiting them and advocating changes to them which will improve the situation. Indeed, while I was in South Africa I went on television during prime time and said flat out that it was time for them to consider making some moves to change their basic policies. I am told that over a million blacks and whites saw my broadcast.

I think I got their attention when I put it this way...I explained that there are about 59 countries in Africa and that approximately 58 of these hate South Africa. I suggested that perhaps it was time to start doing something to counter this ... and I had a positive suggestion, not a negative one.

As I pointed out, we are entering an electronic age. Computers and telecommunications are inseparable with the future. I also pointed out that unless South Africa did something... and quickly...the country would be passed by in technology. To keep up with the need for people to invent, build, operate, and service the technology of the future, they are in need of tens of thousands of technicians and engineers.

The only reasonable source of this many technical people will be for South Africa to make it a policy to introduce amateur

radio and computer clubs in their high schools. They will have to get teenagers interested in technical careers.

Okay. The next step is an obvious one...the need for technical colleges to bring these interested teenagers up to the stateof-the-art in electronics, communications, and computers. This can be done either the expensive way...by the government paying for it . . . or it can be done by getting private industry to pick up most of the tab. I suggested they consider my plan for opening a college which is integrated with several local electronics businesses. In this way, the students would get the best of the formal technical education...and the practical professional experience of working with a business firm.

Further, I proposed that they include plenty of business courses so that the students would be well rounded in both technical matters and business. I suggested that they teach advertising, writing, speaking, finance, hiring, personnel management, purchasing, and so on

The income from working with the on-campus firms would keep the end cost of the education low and within the reach of most middle-income families.

Then, once this idea had sunk in, I proposed what my interviewer called the Electronic Peace Corps. This was a plan to bring in worthy students from the other African counties for a free education in this new type of school. The cost would be low and the students, once they returned to their native countries, would soon rise to the top by virtuence

The people in the other African countries realize that they

have no opportunity for a good education unless they leave their country. At present, the only sources for a free education lie in Moscow and Havana. These are not very attractive alternatives. Further, the people in these countries realize that they are on a downward spiral, something which only an infusion of educated people can change.

The courses in South Africa would not, at first, be very popular because of the hatred. But something as valuable as that for nothing might overcome all sorts of emotional blocks. South Africa would have to see that the black students were treated fairly and given the best of educations. I think the floodgates would open and eager students would come in from all over Africa.

It will take a long time to change Africa...but isn't it time to get started? There are tremendous resources in Africa...with plenty of country for farms, millions of educable people, and nowhere to go but up. Yes, there are tremendous obstacles. I've been there and seen them. I've talked about them with ham friends in many of the African countries. We're looking at several generations before things are really changed.

But with educated entrepreneurs in more and more African countries it could be possible to stop the destruction of these countries by their despot leaders and to start working for their eventual strength.

Isn't it better to visit a country and make a try at doing something to help change things? The thousands of people who have not visited South Africa have done nothing. It may be that my voice has been completely lost...but I did try.—Wayne.

REVIEW

ICOM IC-4A 440-MHZ HT

I recently purchased an Icom IC-4A 440-MHz hand-held FM transceiver because I wanted to get on the FM portion of the 3/4-meter band in the most cost-effective manner possible. I wanted to move up from the Motorola T-44, which lacks frequen-

cy stability and is quite large and heavy. I believe that I made a very good decision and if you'll read on, I'll be glad to tell you why.

First, I decided that my next rig would be new. With a unit straight from the factory, you get some kind of a warranty-at least saying that it will work right from the start, (Everything that I ever bought used always had something wrong with it.) Usually one faces a minor thing such as a noisy volume control or a worn-out switch. But if it is an intermittent problem that wants to be hard to trace down, may God help you! Also, when people sell their old gear they seem to want almost what they paid for it way back when. This is good salesmanship, I suppose, but I'd rather spend the extra bucks for state-of-the-art and a warranty.

No Crystals

Second, I decided that the rig would be synthesized. Activity on 440 is growing as more and more of the two-meter-FM crowd are getting one of the current crop of 70-cm FM hand-held units (Icom IC-4A, Yaesu FT-708R, Tempo S-4, Santec ST-440/up). Therefore, more repeaters are bound to appear.

Transmit and receive crystals of the high-accuracy (HA) vari-



Photo A. The IC--4A hand-held 440-MHz FM transceiver. (Photo by Michael D. Landis)

ety go for just over thirteen dollars a copy (anything less just doesn't make it). After a one- to two-week wait, the crystals arrive, and after installing them in the radio, you get to adjust those tiny trimmer capacitors until you are exactly on frequency. Also, the price of twenty crystals, as an example (ten for transmit and ten for receive), times thirteen dollars each comes to \$260, which is about what I paid for my IC-4A.

The IC-4A offers 2000 possible channels—the top 10 MHz of the 420-to-450-MHz band, in 5-kHz steps. The thumbwheel switches select the frequency in 1-MHz, 100-kHz, and 10-kHz steps, with the 5-kHz select switch just to the right of the thumbwheel switches. (The switch at the extreme right is not used by Icom—it is there for you to wire up a switchable tone encoder.)

The antenna connector is a BNC type, and below it are external microphone and speaker jacks. To the right of the antenna connector is an LED which lights during transmit. It also serves as a battery indicator; if it goes out while you are squeezing the push-to-talk switch on the left side of the radio, your battery has just died. (You can,

as soon as you notice the LED go out, immediately unkey, then key up again and say rapidly, "This is [your callsign]—clear," if this makes you feel better. You may even get through. If not, the next person in line will probably sign you out.)

On the back of the radio are three slide switches. The rf power switch, which is the top one, selects between .15 Watts out in the low position and 1.5 Watts out in the high position. In the low-power position, you draw only 43% of the current that you do in the high position, so you can transmit about twice as long. But remember that you're putting out only onetenth the power. I do not consider this to be a good enough trade to warrant the use of the low-power position unless I am within spitting range of a repeater.

Below the power-select switch is a duplex/simplex select switch, and below that is a +5-MHz/-5-MHz transmit offset switch. Don't ask me why lcom does not use a single three-position switch that has 5 down, simplex, and 5 up on it. My IC-4A does not have an out-of-band transmit-inhibit circuit in it since the HT will transmit




Photo B. The regulator circuit in the BP-4 case. (Photo by Michael D. Landis)

from 435.000 MHz to 454.995 MHz when in the duplex mode.

The microphone is located on the front of the radio case to the bottom right of the speaker, just above the word "microphone" that is molded onto the case. I was so used to those CB-type hand-helds where the speaker is used as the microphone that it took me a while to realize that I was directing my voice into the wrong place. Talk into the lower-right corner of the speaker where there is a little rectangular slot cut into the case, and you will get full audio quality!

The unit comes in a grey plastic case, lacks the bells and whistles that inhabit the fronts of other brands of HTs, and doesn't have as much shiny metal. To me, it looks more like a policeman's HT than a ham's playtoy.

Along with the radio you get the rubberized flexible antenna, a BP-3 battery pack and a wall charger for it, a metal belt clip and two screws with which to attach it to the radio, a hand strap (which I never use), an earphone (which I never use), and one each submini plug and mini plug for the external mike and speaker jacks. You also get an instruction manual which gives a good general idea of what is going on, and two separate sheets which are quite detailed schematic and circuit board layouts. The size and appearance of the rig is identical to the IC-2A/AT, and except for antennas, they use the same accessories.

The radio will not scan unless you want to wear out your fingers on the thumbwheel switches, so you must own a programmable scanner or know the frequencies you will be using. Otherwise, you may need to get one

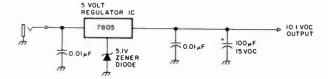


Fig. 1. Regulator built into a BP-4 battery case.

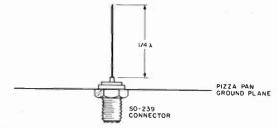


Fig. 2. An improvised quarter-wave ground-plane antenna.

134 73 Magazine • July, 1982

of the band-scanning rigs instead of this one.

For some serious rag-chewing with this rig, you need either a basketful of batteries or an acoperated power supply. I have built a regulator circuit into a BP-4 battery pack case which allows me to use the car battery (via a cigarette lighter power adapter and a miniature plug) or my unregulated 13.8-V-dc power supply at home. The schematic for the regulator is shown in Fig. 1, and Photo B is a close-up of the finished product. (If you don't like my way, you can look up WB3JJF's article in the February, 1981, issue of Ham Radio.)

When I'm at home, I use an improvised quarter-wave groundplane antenna that works quite a bit better than the rubberized whip antenna. It consists of a pizza pan (for the ground plane) with a hole in the center to hold an SO-239 jack. (See Fig. 2.) I soldered a stiff copper wire to the top of the jack. A PL-259 plug with RG-58/U or RG-8/U cable is screwed onto the connector. and the length of the copper wire whip is trimmed to onequarter wavelength or for lowest standing-wave ratio at your favorite frequency.

Unfortunately, I don't have a lot of sophisticated test gear, but I can tell you that .3 microvolts of signal will definitely quiet all the rushing noise in my receiver. The power with a fresh battery is somewhat higher than that stated in the manual, and most amazing of all (to me) is that all channels are stable, with very little frequency drift.

I got my IC-4A for just under \$260 from my local ham radio store in December, 1981, and for another twenty dollars or so, I could have gotten the touchtoneTM pad version.

I want to thank WA8JJI for the improved antenna idea, my sister Frances for the permanent loan of two of her pizza pans, and also Mike Landis, who took the pictures.

Now I can hardly wait for Icom to come out with its 23-cm (1215-1300-MHz) band HT. For more information, contact Icom America, 2112 116th Ave. NE, Bellevue WA 98004.

Walter R. Stringer N8BSG Ferndale MI

IC-25A 2M FM MOBILE RIG

It may be a mystery to most of us how the manufacturer man-

aged to stuff so many components, operating features, and good ideas into so small a package, but it is no mystery that the trend in ham gear today is toward the small. In this ham's opinion, with reference to medium power (25-W) VHF ham gear, the apogee of miniature electronics is reached by the Icom IC-25A two-meter FM mobile rig.

Features

The rig measures a mere 5" by 2" by 7" and weighs in at a paltry 3.3 pounds. Within these lilliputian dimensions, Icom has crammed 48 transistors, 5 FETs. 19 ICs. 91 diodes, and a 4-bit microprocessor to keep track of the lot. The result of this shoehorning is a feature-packed mobile radio that offers the user: 25-W/1-W power outputs. scanning of five memory and two vfo frequencies, full or programmed band scan, programmable splits for non-standard repeaters, dual-speed vfo tuning in 5-kHz or 15-kHz steps, sevensegment S/rf LED bar display, priority channel function, normal/reverse function for monitoring repeater inputs or working inverse splits, and, most important, two fully-independent vfo's. And all this from the front panel!

Should you require more options, you need only open the top cover to gain access to: a scan speed control, a scan-stop timing control, a scan-stop timer switch, and a scan-stop function switch. The last allows the operator to choose either busy or open channels for scan-stop.

By comparison, the rear panel is simple. Here, arrayed around a massive heat sink of the SC1019 power amplifier, is a power-connection cable, an SO-239 antenna connector, and an external speaker jack (4 to 8 Ohms).

The IC-25A is designed to run off a 13.8-V-dc source, and no provisions are made for reversing the negative ground configuration of the supply. The manufacturer claims that the unit draws 400 mA in squelched receive and 600 mA with full audio output of 2 Watts. In the transmit mode, the rig draws 1.3 A at one Watt out and a healthy 4.8 A for the full 25-W output. Icom suggests that a 6-A supply be used in base-station applications.

Design

Electrically, the IC-25A exemplifies solid design practice. The transmitter uses a doublebalanced mixer and variance-reactance frequency modulation to generate 16F3 output. A highimpedance dynamic mike with built-in touchtoneTM pad and preamplifier is provided as standard equipment. The receiver employs a double-conversion superhet scheme (i-fs at 16.9 MHz and 455 kHz) as well as a MOSFET rf amplifier. A doublebalanced mixer, two monolithic crystal filters, and several ceramic filters are provided to improve selectivity.

The most unusual aspect of the IC-25A's design is the dual vfo system. The rig's heredity can be seen clearly from its frequency-control system, and anyone who has ever operated an Icom 701, 720, 730, etc., will feel quite at home with the IC-25A. At the heart of the frequency-control system is a digital phase-locked loop (PLL) circuit that generates 40-MHz and 122-MHz signals.

A rotary encoder connected directly to the main tuning dial generates clock pulses for up/down frequency selection. A 4-bit-wide CPU chip running under the control of Icom firmware provides the smarts. The result in an extremely flexible frequency-control system that allows for continuous tuning in 5-kHz or 15-kHz steps, depending on which of the two vfo's is chosen.

About the only feature left out of the IC-25A's frequency selection system is the ability to memorize offsets. As a result, operator intervention is required if operation is desired on a memory frequency with a new split.

Performance

The bottom line for any piece of mobile gear is its performance on the open road. After commuting with the IC-25A for more than three months, I can say honestly that it is one of the friendliest mobile rigs I have ever used. Of paramount importance in a rig this size is frontpanel layout. With 13 controls jammed into an 11-square-inch area, the ergonomics of the layout had better be good.

Vfo and memory-selection channel switches are located toward the driver, on the left side of the front panel. The large main tuning knob also is skewed to the left. Volume/on-off and

squelch/high-low power controls are placed adjacent to one another and, immediately above them, three push switches provide easy (yet isolated) access to scan-width control, simplex/duplex control, and Nor/Rev function

The one inconvenient placement on the front panel is the proximity of the memory-write switch and the scan-stop switch. A problem often occurs when, in an effort to initiate scanning, an operator inadvertently depresses the memorywrite switch. When this happens, an erroneous frequency (whatever happens to be in the vfo at the time) will be written into one of the memory channels. The problem is further compounded by the identical feel of the switches. (Mike-scan control is an option, however.)

Another front-panel shortcoming involves the display. Aside from the normal visibility problems inherent with red displays operating in bright sunlight, the IC-25A display is difficult to read because it uses an LED instead of a full 7-segment digit in the 5-kHz position. As a result, it can be difficult to discern whether the frequency is 7.37 or 7.375. There seems to be room on the front panel for a fullsize 4-digit display, and the rig certainly would benefit from the addition of a real digit in the 5-kHz position.

Used in conjunction with a 1/4-wave whip, the IC-25A was able to access any repeater it heard. In fact, it often heard too much. My unit displayed adjacent-channel interference on strong signals (40-60 dB) 15 kHz away from the center of the passband, resulting in crossmodulation of the incoming audio. The problem seemed more acute on the high side of the passband, indicating a slight receiver alignment irregularity. In any case, the problem, though annoying, was apparent only on the strongest of signals.

With any radio of this complexity and compactness, documentation is crucial. Icom has done a laudable job in this area, and its efforts are by no means limited to the 34-page owner's manual. An 11" by 16" schematic is included as well as life-size component overlays for each PC board. When used in conjunction with the comprehensive theory-of-operation section of the manual, graphics like these could get hams once more into

troubleshooting and even repairing their own gear.

The IC-25A is an impressive package of performance and features at a very competitive price. (The list price is \$349.) Its small size will make it attractive to owners of today's gas-efficient micro-cars, and as an added benefit, when installed indash like a normal car radio, the rig is relatively immune to theft. If you want big radio functions in a small package, Icom's new IC-25A is worth your consideration.

For more information, contact *Icom America*, 2112 116th Ave. NE, Bellevue WA 98004.

> Chris Brown KA1D Groton MA


HEATHKIT MODEL VL-1180 ALL-MODE VHF AMPLIFIER

New England is a land of hills and valleys; it's challenging country for 2-meter mobile operation. I discovered just how challenging shortly after installing a 10-Watt rig in my car. Delighted at being able to hear my buddies chatting on a popular repeater some 20 miles distant, I attempted to join the conversation. "Sorry old man, you're not quite making the machine." How humiliating!

An amplifier was definitely in order. And since my 2-meter rig is an all-mode radio, I wanted an amp suitable for SSB and CW, as well as FM. The Heathkit VL-1180 All-Mode VHF Amplifier had just been announced. As a long-time Heathkit builder, I couldn't resist.

Description

The VL-1180 is a linear amplifier covering the 144-148-MHz range. It is designed for use with exciters providing between 1 and 10 Watts of drive. A Motor-



Heath VL-1180 All-Mode VHF Amplifier. The amplifier board is on the left, T-R board on the right.

ola MRF-247 transistor is used as the final, and the nominal output is 75 Watts with 10 Watts input. Insertion loss is 0.6 dB. The amplifier features a self-contained transmit-receive (T-R) relay which is keyed either by a push-to-talk line from the exciter or by the rf sensing circuit built into the VL-1180. The amplifier operates on 11.5-15 V dc and draws 11 Amps at 75 Watts output. Standby current is a mere 3 mA.

The VL-1180 measures 2-1/2 × 4-5/8 × 10-1/2 inches and weighs 3-1/2 pounds. A power switch is the only control provided. The power leads and T-R switching line (if used) enter the amplifier by way of a three-conductor Molex® plug.

Except for connectors and the power switch, all components in the VL-1180 mount on a pair of double-sided printed circuit boards. The larger of the two holds the amplifier circuitry. A smaller board contains T-R switching. Assembling the amplifier took five easy evenings. While no insurmountable problems were encountered, the amplifier board was a challenge in one respect.

In order to ensure a good connection between the ground foils on the top and bottom of the board, you are instructed to install and solder in place 47 tiny rivets. While tedious, this is a simple procedure. The rub comes when, in six places, you are required to solder a metalcased mica capacitor to the circuit board, squarely on top of a rivet head. Due to the presence of the rivet, it is difficult to get the "continuous bonding" between capacitor and PC foil called for in the manual. A simple relocation of the six offending rivet holes would cure a minor but aggravating problem. As with all Heathkits, the best course is to follow the instructions as closely as possible.

With the VL-1180 temporarily installed in my car, alignment was a breeze, requiring about 15 minutes from start to finish. Tune-up is accomplished with a minimum of equipment: a 2-meter exciter, an swr meter, and a dummy load. Heath deserves a round of applause for designing an amplifier that is so easy to align; they even supply the necessary alignment tools. When aligned at 146 MHz, the output with 10-W drive was at least 80 W across the entire 2-meter band. One Watt of drive produced 9 Watts out. Input swr was less than 1.5:1 throughout the band.

The additional power provided by the VL-1180 has made all the difference in my FM mobile operations. No more humiliation when attempting to join the fun on the repeater! The amplifier has proven itself on SSB as well. I have spent many a Sunday afternoon atop our local drive-up mountain talking to the SSB boys on 144.2 MHz, using a portable five-element beam.

After more than six months of heavy use, the VL-1180 continues to perform well. Output power is unchanged from the original 80 Watts. The low standby current drain means that the amplifier can be left turned on at all times, unless the car isn't going to be driven for weeks on end.

Summary

Heath has done a nice job in creating an all-mode 2-meter linear kit that goes together without much difficulty and doesn't require a sophisticated test bench to align. A solution to the rivet problem should be considered, however, even if it's only to acknowledge it in the manual. Ideally, Heath should switch to a circuit board with plated-through holes.

The bottom line is, that despite minor construction difficulties, my VL-1180 worked the first time out and has worked ever since. It's hard to ask more from any piece of equipment. The VL-1180 is priced at \$137.95 from Heath Company, Benton Harbor MI 49022. Reader Service number 475.

Jeff DeTray WB8BTH 73 Magazine Staff

REGENCY SCANNERS

T720 Air 169.00 D810 270.00
D 100 159.00 M 100 205.00
D 300 209.00 M 400 245.00
All Bundy low profile I C Sockets just 1¢ per pin

Example: 8 pin—8¢; 40 pin—40¢ per pln

Ham IV Rotor—\$165.00

Columbia 8 Con (2#18/6ft 22)—17¢/lt.

UG 176 Reducer—10/\$1.99

SO 239—10/\$5.89

3 amp fuse—20/\$1.50

Columbia 8 Con (2#18/6ft 22)—17/8/11. 3 amp tuse—20/\$1.50

Columbia RG 59v 100 foil shield TV type—7¢/ft. Gould 9V Nicad—\$4.86

Berk Tek Grey 96% RG 8X—14¢/ft. Gould 1.2v 500 mAh AA Nicad

US made PL 259—10/\$5.50 10/\$14.50 10/\$125.00

Call for Quantity Quotes

(904) 394-2511 (313) 278-8217



Universal Dist. RAYMOND RICHARD RT. 1, BOX 25E CLERMONT, FL 32711

155

SATELLITES

PHASE IIIB LAUNCH DELAYED

We'll all have a bit more time to prepare for Phase III satellite activity. The European Space Agency (ESA) has announced a delay of at least two months in the flight that is scheduled to carry AMSAT's Phase IIIB satellite. At best, the launch will now occur in late September; it was originally set for July.

The problem is not with the Phase IIIB satellite or the Ariane launch vehicle, but with the design of the satellite that is to be the main payload on several Ariane launches. A similar satellite. MARECS-A, was launched in December and has developed some unexpected problems. Until the causes and cures for the problems can be determined, the scheduling of the Phase IIIB launch will remain uncertain.

TEN-TEC RIG

At the Dayton Hamvention in late April, Ten-Tec displayed a prototype of a rig designed to ease the average amateur into Phase III satellite communications, using the Mode B (435-144 MHz) transponder. The new unit contains a 10-W, 435-MHz CW/SSB transmitter and a 2-to-10-meter receive converter. Assuming you already have 10-meter receiving capability, you need only add antennas for 435 and 144 MHz to complete your Phase III satellite station. Ten-Tec doesn't plan to release the rig until Phase IIIB is safely aloft, i.e., sometime this fall.

ORBITAL CALENDARS

Project OSCAR, a California-based group of amateur satellite enthusiasts, has produced a comprehensive calendar of orbital predictions covering OSCAR 8 and all six Soviet RS satellites. This volume gives the time and longitude of the northbound equatorial crossing for each orbit of each satellite from May 1 through December 31, 1982. It's a must for satellite chasers. The calendar is available for an \$8.75 donation. Your check or money order payable to Project OSCAR, Inc., should be mailed to POB 1136, Los Altos CA 94022. The price includes postage.

Thanks to AMSAT Satellite Report for some of the preceding information. - WB8BTH.

ORBITAL INFORMATION

OSCAR	8 Referen	ce Orbits - July	OSCAR	8 Referen	ce Orbits - August
	Time	Eq. Crossing		Time	Eq. Crossing
Date	(UTC)	(Degrees West)	Date	(UTC)	(Degrees West)
=====			=====		
1	0132:12	95.3	1	0022:04	79.6
2	0136:35	96.5	2	0026:28	80.8
2	0140:59	97.6	3	0030:52	81.9
4	0002:12	73.0	4	0035:15	83.1
5	0006:36	74.2	5	0039:39	84.3
6	0011:00	75.3	6	0044:03	85.4
7	0015:23	76.5	7	0048:26	86.6
8	0019:47	77.6	8	0052:50	87.7
9	0024:11	78.8	9	0057:14	88.9
10	0028:34	79.9	10	0101:37	90.0
11	0032:58	81.1	11	0106:01	91.2
12	0037:22	82.3	12	0110:25	92.4
13	0041:45	83.4	13	0114:48	93.5
14	8046:09	84.6	14	0119:12	94.7
15	0050:33	85.7	15	0123:36	95.8
16	0054:56	86.9	16	0127:59	97.0
17	0059:20	88.0	17	0132:23	98.1
18	0103:44	89.2	18	0136:46	99.3
19	0108:07	98.4	19	0141:10	100.5
20	0112:31	91.5	20	0002:24	75.8
21	Ø116:55	92.7	21	0006:47	77.0
22	0121:18	93.8	22	0011:11	78.1
23	0125:42	95.0	23	0015:34	79.3
24	0130:05	96.2	24	0019:58	80.5
25	0134:29	97.3	25	0024:22	81.6
26	0138:53	98.5	26	0028:45	82.8
27	0000:06	73.8	27	0033:09	83.9
28	0004:30	75.0	28	0037:33	85.1
29	8888:53	76.1	29	0041:56	86.2
30	0013:17	77.3	30	0046:20	87.4
31	0017:41	78.5	31	0050:44	88.6

OMMUNICATIONS DIVISION

(We Speak Your Language.)

Backed by over 54 years of experience, Harvey continues to offer the broadest selection and finest service available for the amateur radio community. This experience has taught us that the ham needs special treatment and that is why Harvey has established a special division dedicated to the needs of the U.S. and foreign ham alike.

One thing is for certain. A ham will never get the run around from Harvey. If we don't have something in stock, we say so and will order it for you-or-tell you where to get it. However, we are sincerely dedicated to the ham community and, as a result, our

> expansive inventory means that, more than likely, we will have what you are looking for in stock.

> > ICOM IC-720A



AGA Alliance Antenna Specialists Astron Bearcat Bencher BRW

Centurion C.D.E. Cushcraft R.L. Drake Gotham Antennas Grundig Henry Radio H.M. Electronics Icom Kantronics

K.D.K. Larsen McKay Dymek M.F.J. Midland J.W. Miller Mirage Wm. M. Nye Pace

Ritron Russell Signais Sinclair Telex Hygain Trilectric System One **VoCom** W.S. Engineering

Regency

CALL TOLL FREE: 1-800-223-2642

Ask for Dou "Joe" Chin - KB2MU

25 W. 45th St., N.Y., N.Y. 10036 (212) 921-5920



(602) 242-3037 (602) 242-8916

2111 W. CAMELBACK ROAD **PHOENIX, ARIZONA 85015**

Introducing **TVRO CIRCUIT BOARDS** Satellite Receiver Boards—Now in Stock

-								
This board provide 900 MHz where gai second, to 70 MHz one fixed and the struction is greatly for the gain stages	s conversion from the in and bandpass filter. The board contains other variable, and the simplified by the use of the contains in the contains	e 3.7-4.2 band first to ring are provided and, both local oscillators, re second mixer. Con- of Hybrid IC amplifiers	DEMODULATOR B This circuit takes the 70 nals in the 10 to 200 milli locked loop, de-emphas fies the result to produc include the audio subca strength of the 70 MHz about 2 volts DC.	MHz center for volt range, desizes and filter estandard Narrier, a DC von	requency satellite TV stects them using a phers the result and and TSC video. Other out oltage proportional to	sig- nase mpli- puts o the		
70 MHz IF BOA This circuit provide output impedance	onversion board ARD es about 43dB gain we. It is designed to	\$6.00 \$25.00 with 50 ohm input and drive the HOWARD/	SINGLE AUDIO This circuit recovers th quency. The Miller 905 subcarrier and the Mithe audio.	e audio signa 1 coils are tu	als from the 6.8 MHz ned to pass the 6.8	z fre- MHz		
can be tuned for to passband ripple o	andwidths between a	board bandpass filter 20 and 35 MHz with a brid IC's are used for	DUAL AUDIO Duplicate of the single					
the gain stages.			DC CONTROL		\$1	5.00		
SEVEN .01 pF CHI For use with the 70	P CAPACITORS MHz IF board	\$7.00	SPECIAL SET OF I			0.00		
is intended for by 54 to 88 MH: P.C. BOARD with P.C. Board with P.C. Board with plus 2N6603 HMR II DOWNOO 1 to YAGI DOWNOO 1 to HMR II DOWN	RECEIVER This amateur use. The z for standard TV th DATA 1 to a all parts for asse h all parts for ass 3	receiver is tunable of local oscillator is vot set channels 2 thrust 5 \$15.00 6 to 1 mbly \$49.99 embly \$69.99 Power Supply, Antenda 6 to 11 fower Supply, Antenda 6 to 11 ove but Kit. (NO CA 6 to 11	P.C. Board with all P.C. Board assemble P.C. Board assemble P.C. Board assemble P.C. Board assemble (Dish) & all Cables \$140.00 na (Yagi) & all Cables \$140.00	to 2500 MH aking the I.F 26 \$11. chip caps soled & tested bled & tested for installat 12 - up	iz approximately, F. range approxim .00 27 - up \$ soldered on \$3 ed \$6 ed with 2N6603\$7 .ion. 180 Day Warra \$125.00 .tion. 90 Day Warra	9.00 9.00 9.99 9.99 anty.		
SPECIAL NEW STOCK OF CARBIDE DRILL BITS—YOUR CHOICE \$1.99								
1.25mm 1.45mm 3.2mm 3.3mm 1/8 3/16 5/32 7/32	13/64 19 20 24 26 29 30 31	36 37 38 39 40 44 45	47 48 49 50 51 52 53 54	55 56 57 58 59 60 61 62	63 64 65 67 68	1 5 7 3		

Start taking calls in curious places with the revolutionary, new Cordless Escort® Phone.

Special Purchase—The Escort® Cordless Telephone!

We are pleased to announce the Escort Mark III is now available at special pricing. We bought the manufacturer's entire inventory-and we are passing the savings on to you!

The Escort Mark III was originally designed to retail for \$199.95. Now, we suggest a retail price of \$169.95 to \$189.95. Or, you can move them out at \$149.95. In any event, you'll like the profit margins.

QUANTITY	DEALER PRICE	GROSS PROFIT AT \$149.95
1—2 units	69.75 each	<i>53</i> %
3—5 units	64.50 each	57%
6—11 units	62.50 each	58%
12—23 units	60.75 each	59%

On all orders of 12 or more, we pay the freight! This is your opportunity to stock up for the Christmas buying season. These are ideal gift items, that will really move out!

ESCORT MARK III SPECIFICATIONS

VHF DUPLEXERS

This duplexer was made for RF Harris Mobile Phones and Two Way Radios. These duplexers can be used in any mobile phone or two way radio system, along with having the capabilities to be modified for UHF use. The physical dimensions are 3 3/5" Long, 4 2/5" Wide, and 1 1/10" Deep. The approximate weight is 18 oz./1 lb. 2 oz.. PRICE \$74.99

- Operates as a regular telephone on touch-tone or rotary dial systems
- Range up to 300 feet
- Ni-Cad rechargeable batteries included in telephone
- Charger built into base transmitter
- · Simple plug-in installation!
- · High-performance antenna
- · Full duplex, answer and dial out
- · Full FCC approval

Exactly As Shown



HOW WE CUT THE CORD.

The new Cordless Phone works on a simple, highly sophisticated principle. A small base station plugs into your regular phone jack, and an electrical wall outlet. The base station then transmits any in- or out-going call to the handheld receiver, anywhere up to 300 feet.



Toll Free Number 800-528-0180 (For orders only)

"FILTERS"

455KHz at 3.	2KHz Wide.	724-010 Model F455Z32F	\$15.00
Atlas Crysta 5.52-2.7/8 5.595-2.7/8/ 5.595500/4 5.595-2.7/LS	5.52MHz/2.7KH U 5.595MHz/2.7kH /CW 5.595MHz/.500 B 5.595MHz/2.7k	Hz wide 8 pole (Hz wide 8 pole upper sideband)KHz wide 4 pole CW (Hz wide 8 pole lower sideband (Hz wide 8 pole upper sideband	
9.OSB/CW	9.0MHz/ 8 po	KHz wide 8 pole Your le sideband and CW	Choice \$12.99
Kokusai Elec	tric Co. Mechanical	Filter #MF-455-ZL-21H	
455KHz at Ce	enter Frequency of 4!	53.5Kc Carrier Frequency of 455Kc 2.36Kc Bandwidth	\$15,00
Crystal Filt			
Nikko	FX-07800C	7.8MHz	10.00
TEW	FEC-103-2	10.6935	10.00
Tyco/CD	001019880	10.7MHz 2 pole 15KHz Bw. Motorola #48D84396K01 Thru #48D84396K05	4.00
Motorola	4884863B01		5.00
PTI	5350C	12MHz 2 pole 15KHz Bandwidth	5.00
PTI		21.4MHz 2 pole 15KHz Bandwidth	5.00
CD	A10300	45MHz 2 pole 15KHz Bandwidth (For Motorola Communications equipment)	5.00
Ceramic Filt		455101-	\$ 2.40
Murata		455KHz 455KHz +- 5.5KHz	\$ 2.40 6.65
	CFM455E CFM455D	455KHz +- 7KHz	6.65
	CFR455E	455KHz +- 5.5KHz	8.00
	CFU455E	455KHz +- 1.5KHz	2.90
	CFU455G	455KHz +- 1KHz	2.90
	CFW455D	455KHz +- 1KHz	2.90
	CFW455H	455KHz +- 3KHz	4.35
	SFB455D	455KHz	2.40
	SFE10.7	10.7MHz	2.67
	SFG10.7MA	10.7MHz	10.00
Clevite	TO-01A	455KHz	5.00
	T0-02A	455KHz	5.00 5.80
Nippon	LF-B4/CFU455I LF-B6/CFU455H	455KHz +- 1KHz 455KHz +- 1KHz	5.80
	LF-C18	455KHz	10.00
Tokin	CF455A/BFU455K		4.80
Matsushira		455KHz	7.00
These fans a	t 50cms and 105 at 6	d 115vac at 14watts 50/60cps. Impedance Protected-	\$ 7.99
SPECTRA PHYS	SICS INC. Model 088		

"AMPLIFIERS"

AVANTEK LOW NOISE AMPLIFIERS

Models	UTC2-102M	AP-20-T	AL-45-0-1	AK-1000M
Frequency Range	30 to 200MC	200 to 400MC	450 to 800MC	500 to 1000MC
Noise Figure	1.5dB	6.5dB	7dB	2.5dB
Voltage	+15vdc	+24vdc	-6vdc @ +12vdc	+12vdc @ -12vdc
Gain	29dB	30dB	30dB	25dB
Power Output	1dB Gain +7dBm	1dB Gain +20dBm	1dB Gain -5dBm	1dB Gain +8dBm
Price	1dB Gain +/dBm \$49.99	1dB Gain +20dBm \$49.99	1dB Gain -5dBm \$49.99	

Mini Circuits Double Balanced Mixers

Model RAY-3

Very High Level (+23dBm LO) 70KHz to 200MHz LO,RF,DC to 200MHz IF Conversion Loss,dB One Octave From Band Edge 6Typ./7.5Max. Total Range 6.5Typ./8Max. Isolation,dB Lower Band Edge To One Decade Higher (LO-RF/LO-IF) 55Typ./45Min. Mid. Range (LO-RF/LO-IF) 40Typ./30Min. Upper Band Edge To One Octave Lower (LO-RF/LO-IF) 30Typ./25Min.

Price

\$24.99

Model TSM-3

Standard Level (+7dBm LO)

.1MHz to 400MHz LO,RF,DC to 400MHz IF
Conversion Loss,dB One Octave From Band Edge 5.3Typ./7.5Max. Total Range 6.5Typ./8.5Max.
Isolation,dB Lower Band Edge To One Decade Higher (LO-RF/LO-IF) 60Typ./50Min. Mid. Range (LO-RF/LO-IF) 50Typ./35Min. Upper Band Edge To One Octave Lower (LO-RF/LO-IF) 35TYP./25Min.

Price

\$11.99

Hewlett Packard Linear Power Microwave RF Transistor HXTR5401/35831E

Collector Base Brakedown Voltage at Ic=100ua 35volts min.
Collector Emitter Brakedown Voltage at Ic=500ua 30volts min.
Collector Cutoff Current at Vcb=15v 100ua max.
Forward Current Transfer Ratio at Vce=15v,Ic=15ma 15min,40typ,125max
Transducer Power Gain at Vce=18v,Ic=60ma,F=2GHz. 3dBmin,4dBtyp
Maximum Available Gain at Vce=18v,Ic=60ma,F=1GHz/F=2GHz 14dB typ,8dB typ
Price \$29.99

Motorola RF Power Amplifier Modules

Model	MHW612A	MHW613A	MHW710	MHW720
Frequency Range	146 to 147MHz	150 to 174MHz	400 to 512MHz	400 to 470MHz
Voltage	12.5vdc	12.5vdc	12.5vdc	12.5vdc
Output Power	20watts	30watts	13watts	20watts
Minimum Gain	20dB	20dB	19.4dB	21dB
Harmonics	-30dB	-30dB	40dB	40dB
RF Input Power	400mw	500mw	250mw	250mw
Price	\$57.50	\$59.80	\$57.50	\$69.00

Toll Free Number 800-528-0180 (For orders only)

"TRANSISTORS"

WATKINS JOHNSON WJ-M62 3.7 to 4.2GHz Communication Band Double Balanced Mixer \$100.00 SSB Conversion Loss 4.9dB Typ. 6dB Max. fR 3.7 to 4.2GHz 5.5dB Typ. 6.5dB Max. fI DC to 1125MHz fL fR fI 880MHz fL fR SSB Noise Figure fR 3.7 to 4.2GHz fI 30 to 1125MHz fL fR 4.9dB Typ. 6dB Max. 5.5dB Typ. 6.5dB Max. fI 880MHz fL fR Isolation 30dB Min. 40dB Typ. 25dB Min. 30dB Typ. fL 2.8 to 5.35GHz fL at R fL 4.5 to 5.35GHz fL at I 20dB Min. 30dB Typ. fL 3.6 to 4.5GHz fL 2.8 to 3.6GHz 15dB Min. 25dB Typ. fR Level +2dBm 1dB Max. Conversion Compression .2dB Peak to Peak Over any 40MHz Segment of fR=3.7 to 4.2GHz Flatness fR1=4GHz fR2=4.01GHz Both at -5dBm fL=4.5GHz Third Order Input Intercept +11dBm .5ns Typ. .75ns Max. fR3.7 to 4.2GHz fL 3480MHz @ +13dBm Group Time Delay 2.0:1 fL 2.8 to 5.35GHz L-Port 1.25:1 Typ. **VSWR** R-Port 1.25:1 Typ. 2.0:1 fR 3.7 to 4.2GHz fL fR 1.4 :1 Typ. fR 3.7 to 4.2GHz fL fR 2.0:1 1.5 :1 Typ. fI=100MHz I-Port 2.0:1 1.3 :1 Typ. 2.0:1 fI = 500MHz2.5:1 fI=1125MHz 1.8 :1 Typ.

SGS/ATES RF Transist	tors		Motorola RF Transis	
Type.	BFQ85	BFW92	MRF901	2N6603
Collector Base V	20v	25v	25v	25v
Collector Emitter V	15v	15v	15v	15v
Emitter Base V	3v	2.5v	3v	3v
Collector Current	40ma	25ma	30ma	30ma
Power Dissipation	200mw	190mw	375mw	400mw
HFE	40min. 200max.	20min. 150max.	30min. 200max.	30min. 200max.
FT	4GHZ min. 5GHz max	.1.6GHz Typ.	4.5GHz typ.	2GHz min.
Noise Figure	1GHz 3dB Max.	500MHz 4dB Typ.	1GHz 2dB Typ.	2GHz 2.9dB Typ.
Price	\$1.50	\$1.50	\$2.00	\$10.00

National Semiconductor Variable Voltage Regulator Sale !!!!!!!!

\$4.50 \$5.75 \$1.00 \$1.25 \$1.17 \$2.00	LM317K	LM350K	LM723G/L	LM7805/06/08/12/15/18/24
	1.2 to 37vdc	1.2 to 33vdc	2 to 37vdc	5, 6, 8,12,15,18,24vdo
	1.5Amps	3Amps	150ma.	1Amp
	TO-3	TO-3	TO-100/TO-116	TO-220/TO-3
	\$4.50	\$5.75	\$1.00 \$1.25	\$1.17 \$2.00

P & B Solid State Relays Type ECT1DB72

5VDC Turn On 120VAC Contact 7Amps 20Amps on 10"x10"x.062" Alum.Heatsink with Silicon Grease \$5.00

*May Be Other Brand Equivalent

Toll Free Number 800-528-0180 (For orders only)

"MIXERS"

WATKINS JOHNSON WJ-M6 Double Balanced Mixer

LO and RF 0.2 to 300MHz

Conversion Loss (SSB)

IF DC to 300MHz 6.5dB Max. 1 to 50MHz 8.5dB Max. .2 to 300MHz

\$21.00 WITH DATA SHEET

Noise Figure (SSB)

same as above

8.5dB Max. 50 to 300MHz

.3dB Typ.

Conversion Compression

NEC (NIPPON ELECTRIC CO. LTD. NE57835/2SC2150 Microwave Transistor

NF Min F=2GHz

dB 2.4 Typ.

dB 3.4 Typ.

MAG F=2GHz F=3GHz dB 12 Typ.

\$5.30

F=3GHz

dB 9 Typ.

F=4GHz

F=4GHz

.60¢ each

dB 4.3 Tvp.

dB 6.5 Typ.

Ft Gain Bandwidth Product at Vce=8v, Ic=10ma. GHz 4 Min. 6 Typ.

Vcbo 25v Vceo 11v

Vebo

3v Ic 50ma. Pt.

250pf

820pf

UNELCO RF Power and Linear Amplifier Capacitors

These are the famous capacitors used by all the RF Power and Linear Amplifier manufacutures and described in the Motorola RF Data Book.

10pt	22pf	30pf	40pf	100pf
13pf	25pf	32pf	43pf	120pf
14pf	27pf	33pf	62pf	180pf
20pf	27.5pf	34pf	80pf	200pf

NIPPON ELECTRIC COMPANY TUNNEL DIODES

Peak Pt. Current ma. Ip Valley Pt. Current ma. Ιv Peak Pt. Voltage mv. QV Projected Peak Pt. Voltage mv. Vpp Vf=Ip Series Res. Ohms rS Terminal Cap. pf. Ct

2.5Typ. 4max. 1.7Typ. 2max. 370Typ.

9min. 10Typ. 11max.

MODEL 1S2199

\$7.50 152200 9min. 10Typ. 11max. 1.2Typ. 1.5max. 1.2Typ. 1.5max. 95Typ. 120max. 75Typ. 90max. 440min. 550Typ. 630max. 440min. 520Typ. 600max.

1 to 10pcs.

11 to 50pcs. .50¢ each

51 to 100pcs. .40¢ each

2Typ. 3max. 5Typ. 8max. 350Typ.

FAIRCHILD / DUMONT Oscilloscope Probes Model 4290B

VV

Input Impedance 10 meg., Input Capacity 6.5 to 12pf., Division Ration (Volts/Div Factor) 10:1, Cable Length 4Ft. , Frequency Range Over 100MHz.

These Probes will work on all Tektronix, Hewlett Packard, and other Oscilloscopes.

PRICE \$45.00

MOTOROLA RF DATA BOOK

Valley Pt. Voltage mv.

List all Motorola RF Transistors / RF Power Amplifiers, Varactor Diodes and much much more.

PRICE \$7.50

> **Toll Free Number** 800-528-0180 (For orders only)

"SOCKETS AND CHIMNEYS"

EIMAC TUBE	SOCKETS AND CHIM	NEYS			
SK110 SK406 SK416 SK500 SK506 SK600 SK602 SK606 SK607 SK610 SK620 SK620A	Chimney Socket Socket Chimney Socket Socket Socket	\$ POR 35.00 22.00 330.00 47.00 39.50 56.00 8.80 43.00 44.00 45.00 50.50	SK626 SK630 SK636B SK640 SK646 SK711A SK740 SK770 SK800A SK800A SK806 SK900		
	UBE SOCKETS	m 11 11			£ 10.00
124-115-2, 124-116/S	/SK620A Socket K630A Socket		124-113 122-0275-0 (For 4-250 3-500Z)	DA.4-400A.3-400Z.	10.00
CHIP CAPA	CITORS				
.8pf 1pf 1.1pf 1.4pf 1.5pf 1.8pf 2.2pf 2.7pf 3.3pf 3.6pf 3.9pf 4.7pf 5.6pf 6.8pf 8.2pf	10pf 12pf 15pf 18pf 20pf 22pf 24pf 27pf 33pf 39pf 47pf 51pf 56pf 68pf 82pf		100pf* 110pf 120pf 130pf 150pf 160pf 180pf 200pf 220pf* 240pf 270pf 300pf 330pf 360pf 390pf	430pf 470pf 510pf 560pf 620pf 680pf 820pf 1000pf/.00 2700pf/.00 10,000pf/ 12,000pf/ 15,000pf/	018uf 027uf .01uf .012uf .015uf .018uf
	1 to 1099¢ 11 to 5090¢ 51 to 10080¢	1001 & UP	.60¢ * IS A SPE .35¢	100 1000	for \$65.00 for \$350.00

WATKINS JOHNSON WJ-V907: Voltage Controlled Microwave Oscillator

Frequency range 3.6 to 4.2GHz, Power ouput, Min. 10dBm typical, 8dBm Guaranteed. Spurious output suppression Harmonic (nf₀), min. 20dB typical, In-Band Non-Harmonic, min. 60dB typical, Residual FM, pk to pk, Max. 5KHz, pushing factor, Max. 8KHz/V, Pulling figure (1.5:1 VSWR), Max. 60MHz, Tuning voltage range +1 to +15volts, Tuning current, Max. -0.1mA, modulation sensitivity range, Max. 120 to 30MHz/V, Input capacitance, Max. 100pf, Oscillator Bias +15 +-0.05 volts @ 55mA, Max.

> **Toll Free Number** 800-528-0180 (For orders only)

"TUBES"

TUDES	22105	T110.50			TI.I.
TUBES	PRICE	TUBES	PRICE	TUBES	PRICE
2E26	\$ 4.69	5721	\$200.00	8462	\$100.00
2K28	100.00		\$200.00		73.50
3B28	5.00	5768	85.00	8505A	
3-500Z		5836	100.00	8533W	92.00
	102.00	5837	100.00	8560A	55.00
3-1000Z/8164	300.00	5861/EC55	110.00	8560AS	57.00
3CX1000A/8283	200.00	5876A	15.00	8608	34.00
3X2500A3	200.00	5881/6L6	5.00	8624	67.20
4-65A/8165	45.00	5894/A	45.00	8637	38.00
4-125A/4D21	58.00	5894B	55.00	8647	123.00
4-250A/5D22	68.00	6080	10.00	8737/5894B	55.10
4-400A/8438	71.00	6083/AX9909	89.00	8807	1000.00
4-400C/6775	80.00	6098/6AK6	14.00	8873	260.00
4-1000A/8166	300.00	6115/A	100.00	8874	260.00
4CS250R	69.00	6146	6.00	8875	260.00
4X150A/7034	30.00	6146A	6.50	8877	533.00
4X150D/7035	40.00			8908	12.00
4X150G	50.00	6146B/8298A	7.50		1500.00
4X250B	30.00	6146W	14.00	8916	
4CX250B/7203	45.00	6159	11.00	8930/X651Z	45.00
4CX250F/7204		6161	70.00	8950	10.00
	45.00	6291	125.00	CDUAG	5.00
4CX250FG/8621	55.00	6293	20.00	6BK4C	5.00
4CX250K/8245	100.00	6360	4.00	6DQ5	4.00
4CX250R/7580W	69.00	6524	53.00	6FW5	5.00
4CX300A	99.00	6550	7.00	6GE5	5.00
4CX350A/8321	100.00	6562/6794A	25.00	6GJ5	5.00
4CX350FJ/8904	100.00	6693	110.00	6HS5	5.00
4X500A	100.00	6816	58.00	6JB5/6HE5	5.00
4CX600J	300.00	6832	22.00	6JB6A	5.00
4CX1000A/8168	300.00	6883/8032A/8552	7.00	6JM6	5.00
4CX1500B/8660	300.00	6884	46.00	6JN6	5.00
4CX3000A/8169	300.00	6897	110.00	6JS6B	5.00
4CX5000A/8170	400.00	6900	35.00	6JT6A	5.00
4CX10000D/8171	500.00	6907	55.00	6KD6	5.00
4CX15000A/8281	700.00	6939	15.00	6K66/EL505	5.50
4E27/A/5-123A/B	40.00	7094	75.00	6KM6	5.00
4PR60A	100.00	7117	17.00	6KN6	5.00
4PR60B/8252	175.00	7211	60.00	6LF6	6.00
KT88	15.00			6LQ6	6.00
DX362	35.00	7289/3CX100A5	34.00		5.00
DX415	35.00	7360	11.00	6LU8	5.00
572B/T160L	44.00	7377	67.00	6LX6	
811	10.00	7486	75.00	6ME 6	5.00
811A	13.00	7650	250.00	12JB6A	6.00
		7843	58.00	"WE ARE ALSO	LOOKING FOR
812A	15.00	7868	4.00	TUBES NEW/USE	
813	38.00	7984	12.00		
4624	100.00	8072	55.00	WE BUY SELL (OR TRADE
4665	350.00	8121	50.00		
5551A	100.00	8122	85.00		
5563A	77.00	8236	30.00		
5675	15.00	8295/PL172	300.00		

Toll Free Number 800-528-0180 (For orders only)

MHz electronics

TEKTRONIX OSCILLOSCOPES	PRICE	MODEL 544 50 MHz Bench Scope	
MODEL 453 Portable 50 MHz		with a CA Dual Trace.	\$ 650.50
Dual Trace.	\$1200.00	MODEL 543A 33 MHz Bench Scope	
MODEL 453A Portable 60 MHz		with a CA Dual Trace.	\$ 475.50
Dual Trace.	\$1400.00	HEWLETT PACKARD OSCILLOSCOPES	PRICE
MODEL 454 Portable 150 MHz		MODEL 180A Main Frame.	\$ 675.00
Dual Trace.	\$1800.00	MODEL 180E Main Frame.	\$ 750.00
MODEL 454A Portable 150 MHz		MODEL 181A Main Frame.	\$1000.00
Dual Trace.	\$2000.00	MODEL 182A Main Frame.	\$ 900.00
MODEL 455 Portable 50 MHz		MODEL 183A Main Frame.	
Dual Trace.	\$1800.00	MODEL 180 SERIES PLUG-INS	\$1000.00
MODEL 475 Portable 200 MHz		1801A Dual Trace 50 MHz.	4.05.00
Dual Trace.	\$2640.00	1803A Differential	\$ 495.00
MODEL 475A Portable 250 MHz			\$ 775.00
Dual Trace.	\$2940.00	1804A Quad Trace 50 MHz	\$ 795.00
MODEL 7514 Storage Oscilloscope		1807A Dual Trace 50 MHz	\$ 375.00
with a 7A15A and a 7A15AN-11 Amplifier		1815A TDR/Sampler with a 1816A DC to 4	
and a 7B50 Time Base.	\$3500.00	GHz.	\$1500.00
MODEL 577D1 Storage Curve Tracer		1821A Time Base & Delay Generator.	\$ 495.00
with a 177 adapter.	\$3233.00	1822A Time Base & Delay Generator.	\$ 525.00
MODEL 577D2 Curve Tracer		1831A Direct Access 600 MHz.*	\$ 200.00
with a 177 adapter.	\$2796.00	1840A Time Base & Delay Generator.*	\$ 450.00
Tektronix Lab Cart Model 3	\$ 316.00	1841A Time Base & Delay Generator.* *For 183A Only. !!!!!!!!	\$ 675.00
		TELEQUIPMENT MODEL D83 Oscilloscope	
MODEL 547 50 MHz Bench Scope.		Dual Trace Portable 50 MHz. With a V4 and S2A Plug-In.	\$1200.00
With a 1A1 Dual Trace.	\$ 722.50	DUMONT MODEL 1062 Oscilloscope	
With a 1A2 Dual Trace.	\$ 637.50	Dual Trace 65 MHz portable.	\$ 750.00
With a 1A4 Quad Trace.	\$ 872.50	TEKTRONIX	
With a 1A5 Differential.	\$ 722.50	MODEL RM565 Dual Beam Oscilloscope	
With a 1A6 Differential.	\$ 612.50	10 MHz with a 3A6 Dual Trace and a 3A72 Dual Tra	ce. \$1107.50
or with 1 of each above.	\$1667.50	MODEL 549 Storage Oscilloscope	
MODEL 545 30 MHz Bench Scope		Bench 50 MHz with a CA Dual Trace.	\$1000.00
with a CA Dual Trace.	\$ 412.50	MODEL 647A Oscilloscope	
MODEL 545A 30 MHz Bench Scope with a CA Dual Trace		Bench 100 MHz with a 10A2 Dual Trace	
	\$ 437.50	and a 11B2A Time Base.	\$1200.00

ORDERING INSTRUCTIONS

DEFECTIVE MATERIAL: All claims for defective material must be made within sixty (60) days after receipt of parcel. All claims must include the defective material (for testing purposes), our invoice number, and the date of purchase. All returns must be packed properly or it will void all warranties.

DELIVERY: Orders are normally shipped within 48 hours after receipt of customer's order. If a part has to be backordered the customer is notified. Our normal shipping method is via First Class Mail or UPS depending on size and weight of the package. On test equipment it is by Air only, FOB shipping point.

FOREIGN ORDERS: All foreign orders must be prepaid with cashier's check or money order made out in U.S. Funds. We are sorry but C.O.D. is not available to foreign countries and Letters of Credit are not an acceptable form of payment either. Further information is available on request.

HOURS: Monday thru Saturday: 8:30 a.m. to 5:00 p.m.

INSURANCE: Please include 25¢ for each additional \$100.00 over \$100.00, United Parcel only.

ORDER FORMS: New order forms are included with each order for your convenience. Additional forms are available on request.

POSTAGE: Minimum shipping and handling in the US, Canada, and Mexico is \$2.50 all other countries is \$5.00. On foreign orders include 20% shipping and handling.

PREPAID ORDERS: Order must be accompanied by a check.

PRICES: Prices are subject to change without notice.

RESTOCK CHARGE: If parts are returned to MHZ Electronics due to customer error, customer will be held responsible for all extra fees, will be charged a 15% restocking fee, with the remainder in credit only. All returns must have approval.

SALES TAX: Arizona must add 5% sales tax, unless a signed Arizona resale tax card is currently on file with MHZ Electronics. All orders placed by persons outside of Arizona, but delivered to persons in Arizona are subject to the 5% sales tax.

SHORTAGE OR DAMAGE: All claims for shortages or damages must be made within 5 days after receipt of parcel. Claims must include our invoice number and the date of purchase. Customers which do not notify us within this time period will be held responsible for the entire order as we will consider the order complete.

> OUR 800 NUMBER IS STRICTLY FOR ORDERS ONLY NO INFORMATION WILL BE GIVEN. 1-800-528-0180.

FAIRCHILD	VHF AND UHF PRESCALER CHIPS	PRICE
95H90DC	350MC Prescaler divide by 10/11	\$ 8.50
95H91DC	350MC Prescaler divide by 5/6	8.50
11C90DC	650MC Prescaler divide by 10/11	15.50
11C91DC	650MC Prescaler divide by 5/6	15.50
11C06DC	UHF Prescaler 750MC D Type Flip Flop	12.30
11C05DC	1GHz Counter Divide by 4	
	(Regular price \$75.00)	50.00
11C01FC	High Speed Dual 5/4 Input NO/NOR Gate	15.40
82\$90	Presettable High Speed Decade/Binary	
	Counter used with the 11C90/91 or the	
	95H90/91 Prescaler can divide by 100.	
	(Signetics)	5.00
11C24DC	This chip is the same as a Motorola	
	MC4024/4324 Dual TTL Voltage Control	
	Multivibrator.	3.37
11C44DC	This chip is the same as a Motorola	
	MC4044/4344 Phase Frequency Detector.	3.37

GENERAL ELECTRIC CO. GUNN DIODE MODEL Y-2167

Freq. Gap (GHZ) 12 to 18, Output (Min.) 100mW, Duty (%) CW, Typ. Bias (Vdc) 8.0, Type. Oper. (MAdc) 550, Max. Thres. (mAdc) 1000, Max. Blas (Vdc) 10.0.

VARIAN GALLIUM ARSENIDE GUNN DIODES MODEL VSX-9201S5

Freq. Coverage 8 to 12.4GHz, Output (Min.) 100mW, Blas
Voltage (Max.) 14vdc, Bias current (mAdc) Operating 550 Typ.
750 Max., Threshold 850 Tup. 1000 Max. \$39.99

VARI-L Co. Inc. MODEL SS-43 AM MODULATOR

Freq. Range 60 10 150MC, Insertion Loss 13dB Nominal, Signal Port Imp. 50ohms Nominal, Signal Port RF Power + 10dBm Max., Modulation Port BW DC to 1KHZ, Modulation Port Blas 1ma. Nominal. \$24.99

AVANTEK CASCADABLE

MODULAR AMPLIFIE	RS	Model U	TO-504	UTO-511
Frequency Range		5 to 500 MHz 5 to 50		
Gain		6dB		15dB
Noise Figure		11dB		2.3dB to 3dB
Power Output		+.17dB		- 2dB to
				- 3dB
Gain Flatness		1dB		1dB
Input Power Vdc		+ 24		+ 15
mA		100		10
	PRICE	\$70.00	PRICE	\$75.00

HEWLETT PACKARD MIXERS MODELS 10514A 10514B 2MHz to 500MC Frequency Range 2MHz to 500MC Input/Output Frequency L & R 200KHz to 200KHz to 500MC 500MC DC to 500MC DC to 500MC Mixer Conversion Loss (A) 7dB 7dB (B) 9dB 9dB Noise Performance (SSB) (A) 7dB 7dB 9dB 9dB PRICE \$49.99 PRICE \$39.99

FREQUENCY SOURCES, INC MODEL MS-74X MICROWAVE SIGNAL SOURCE

MS-74X: Mechanically Tunable Frequency Range (MHz) 10630 to 11230 (10.63 to 11.23GHz) Minlmum Output Power (mW) 10, Overall Multiplier Ratio 108, Internal Crystal Oscillator Frequency Range (MHz) 98.4 to 104.0, Maximum Input Current (mA) 400.

The signal source are designed for applications where high stability and low noise are of prime concern, these sources utilize fundamental transistor oscillators with high Q coaxial cavities, followed by broadband stable step recovery diode multipliers. This design allows single screw mechanical adjustment of frequency over standard communications bands. Broadband sampling circuits are used to phase lock the oscillator to a high stability reference which may be either an internal self-contained crystal oscillator, external primary standard or VHF synthesizer. This unique technique allows for optimization of both FM noise and long term stability. List Price is \$1158.00 (THESE ARE NEW)

HEWLETT PACKARD 1N5712 MICROWAVE DIODE

This diode will replace the MBD101, 1N5711, 5082-2800.
5082-2835 ect. This will work like a champ in all those
Down Converter projects.
\$1.50 or 10/\$10.00

MOTOROLA MHW1172R LOW DISTORTION WIDEBAND AMPLIFIER MODULE.

Frequency Range: 40 to 300 MHz., Power Gain at 50MHz 16.6min. to 17.4max., Gain Flatness ± 0.1 Typ. ± 0.2 Max. dB., DC Supply Voltage – 28vdc, RF Voltage Input + 70dBmV PRICE \$29.99

GENERAL ELECTRIC AA NICADS

Model #41B905HD11-G1

Pack of 6 for \$5.00 or 60 Cells, 10 Packs for \$45.00 These may be broken down to individual cells.

ORDERING INSTRUCTIONS

TERMS: DOMESTIC: Prepaid, C.O.D. or Credit Card

FOREIGN: Prepaid only, U.S. Funds—money order or cashier's check only.

C.O.D.: Acceptable by telephone or mail. Payment from customer will be by cash, money order or cashier's check. We are sorry but we cannot accept personal checks for C.O.D.'s.

CONFIRMING ORDERS: We would prefer that confirming orders not be sent after a telephone order has been placed. If company policy necessitates a confirming order, please mark "CONFIRMING" boldly on the order. If problems or duplicate shipments occur due to an order which is not properly marked, customers will be held responsible for any charges incurred, plus a 15% restock charge on returned parts.

CREDIT CARDS: WE ACCEPT MASTERCARD VISA AND AMERICAN EXPRESS.

DATA SHEETS: When we have data sheets in stock on devices we do supply them with the order.









(602) 242-3037 (602) 242-8916 2111 W. CAMELBACK ROAD PHOENIX, ARIZONA 85015

> Toll Free Number 800-528-0180 (For orders only)

the first name in Counters!

ranty AC-1 AC adapter BP 1 Niced pack * AC Adapter/Charger OV-1, Micro-power Oven 12,95

The CT-90 is the most versatile, feature packed counter available for less than \$300.00! Advanced design features include, three selectable gate times,

9 DIGITS 600 MHz

nine digits, gate indicator and a unique display hold function which holds the displayed count after the input signal is removed. Also, a 10mHz TC XO time base is used which enables easy zero beat calibration checks against WWV. Optionally, an internal nicad battery pack, external time base input and Micropower high stability crystal oven time base are available. The CT-90,

performance you can count on!

SPECIFICATIONS:

20 Hz to 600 MHz Range Sensitivity

Less than 10 MV to 150 MHz Less than 50 MV to 500 MHz 0.1 Hz (10 MHz range)

1.0 Hz (60 MHz range) 10.0 Hz (600 MHz range)

Display.

Time base: Standard-10.000 mHz, 1.0 ppm 20-40°C. Optional Micro-power oven-0.1 ppm 20-40°C

7 DIGITS 525 MHz \$99.55



20 Hz to 525 MHz Range: Less than 50 MV to 150 MHz Less than 150 MV to 500 MHz Sensitivity:

Resolution: 1.0 Hz (5 MHz range) 10.0 Hz (50 MHz range)

100.0 Hz (500 MHz range) 7 digits 0.4" LED Display:

1.0 ppm TCXO 20-40°C 12 VAC @ 250 ma Power

The CT-70 breaks the price barrier on lab quality frequency counters. Deluxe features such as, three frequency ranges - each with pre-amplification, dual selectable gate times, and gate activity indication make measurements a snap. The wide frequency range enables you to accurately measure signals from audio thru UHF with 1.0 ppm accuracy - that's .0001%! The CT-70 is the answer to all your measurement needs, in the field, lab or ham shack.



PRICES:

CT-70 wired, I year warranty CT-70 Kit, 90 day parts was ranty 84.95 AC-I AC adapter BP-I Nicad pack + AC 12.95 adapter/charger



7 DIGITS 500 MHz \$79 95 WIRED

adapter/charger

MINI-100 wired, I year warranty \$79.95 AC-Z Ac adapter for MINI-

BP-Z Nicad pack and AC

12.95

Here's a handy, general purpose counter that provides most counter functions at an unbelievable price, The MINI-100 doesn't have the full frequency range or input impedance qualities found in higher price units, but for basic RF signal measurements, it can't be beat' Accurate measurements can be made from 1 MHz all the way up to 500 MHz with excellent sensitivity throughout the range, and the two gate times let you select the resolution desired. Add the nicad pack option and the MINI-100 makes an ideal addition to your tool box for "in-the-field" frequency checks and repairs.



1 MHz to 500 MHz Range: Sensitivity Less than 25 MV Resolution 100 Hz (slow gate)

1.0 KHz (fast gate) Display 7 digits, 0.4" LED Time base: 2.0 ppm 20-40°C 5 VDC @ 200 ma

8 DIGITS 600 MHz \$159 95 W



SPECIFICATIONS:

Range 20 Hz to 600 MHz Sensitivity:

Less than 25 mv to 150 MHz 1.0 Hz (60 MHz range)

10.0 Hz (600 MHz range) 8 digits 0.4" LED Display:

2.0 ppm 20-40°C 110 VAC or 12 VDC Power

The CT-50 is a versatile lab bench counter that will measure up to 600 MHz with 8 digit precision. And, one of its best features is the Receive Frequency Less than 150 mv to 600 MHz Adapter, which turns the CT-50 into a digital readout for any receiver. The adapter is easily programmed for any receiver and a simple connection to the receiver's VFO is all that is required for use, Adding the receiver adapter in no way limits the operation of the CT-50, the adapter can be conveniently switched on or off. The CT-50, a counter that can work double-duty!



CT-50 wired, I year warranty \$159.95 CT-50 Kit, 90 day parts

warranty 119 95 RA-1, receiver adapter kit 14.95

RA-1 wired and pre-programmed (send copy of receiver schematic)

29.95

DIGITAL MULTIMETER \$99 %



DM-700 Kit, 90 day parts

AC-1, AC adaptor

adapter/charger MP-1, Probe kit

BP-3, Nicad pack +AC

\$99.95

The DM-700 offers professional quality performance at a hobbyist price. Features include; 26 different ranges and 5 functions, all arranged in a convenient, easy to use format. Measurements are displayed on a large 31/2 dient. 1/2 Inch LED readout with automatic decimal placement, automatic polarity, overrange indication and overload protection up to 1250 volts on all ranges, making it virtually goof-proof. The DM-700 looks great, a handsome. iet black, rugged ABS case with convenient retractable tilt ball makes it an ideal addition to any shop.

SPECIFICATIONS:

DC/AC volts: 100 uV to 1 KV, 5 ranges

DC/AC

0.1 uA to 2.0 Amps, 5 ranges 0.1 ohms to 20 Megohms, 6 ranges Resistance

Input impedance 10 Megohms, DC/AC volts

0.1% basic DC volts Accuracy 4 'C' cells Power.

AUDIO SCALER

For high resolution audio measurements, multiplies UP in frequency.

- · Great for PL tones
- Multiplies by 10 or 100
- 0.01 Hz resolutions \$39.95 Wired

ACCESSORIES

Telescopic whip antenna - BNC plug..... High impedance probe, light loading. 15.95 Low pass probe, for audio measurements 15 95 12.95 Color burst calibration unit, calibrates counter against color TV signal.....

COUNTER PREAMP

For measuring extremely weak signals from 10 to 1,000 MHz. Small size, powered by plug transformer-included. • Flat 25 db gain

BNC Connectors

• Great for sniffing RF with pick-up loop \$34.95 Kit \$44.95 Wired

ramseu electronic's, inc. 2575 Baird Rd. Penfield, NY 14526



PHONE ORDERS CALL 716-586-3950

Satisfaction guaranteed: examine for 10 days if not pleased return in original form for refund. Add 5: for shipping insurance to a moximum of \$10. Overses add 15: COD add \$7. Orders under \$10. add \$1:50. NY residents add 7: to:

DIAL-YOUR-DEAL

TRADE IN

TRADE YOUR EQUIPMENT ON **NEW or USED**

CALL TOLL-FREE 1-800-325-3636

FOR THE BEST DEAL ON:







KENWOOD





TEN-TEC





8340-42 Olive Blvd. • P.O. Box 28271 • St. Louis, MO 63132





SOCIAL EVENTS

from page 78

City Park Avenue, New Orleans LA 70119. (504)-483-4115.

FLAGSTAFF AZ JUL 30-AUG 1

The Amateur Radio Council of Arizona will hold its 32nd annual hamfest from July 30 through August 1, 1982, at the Fort Tuthill Fairgrounds, just a few miles south of 1-40, Flagstaff AZ. There will be thousands of dollars in prizes, improved XYL activities, a swapfest, a transmitter hunt, speakers, forums, awards, exhibits, and entertainment on Friday and Saturday nights. Overnight camping facilities will be available. Talk-in on 147.870/146.270. For further information, contact Wm. Oliver Grieve WTWGW, 4301 N. 31st Avenue, Phoenix AZ 85017, or call (602)246-0200.

KINGSFORD MI JUL 31-AUG 1

The Mich-A-Con ARC will hold the 34th annual UP Hamfest on Saturday, July 31, and Sunday, August 1, 1982, at the Dickinson County Armory on M-95, Kingsford MI. Tickets are \$2.50 at the door (no advance sales) and registration will begin at 9:00 am on both days. There will be prizes, family activities, and a Saturday night banquet. Advance banquet reservations are needed since seating is limited. Plenty of free parking will be available. Talk-in on 146.25/.85 and .3922. For further information, write UPHAMFEST-82, 105 East Breitung Avenue, Kingsford MI 49801.

ANGOLA IN

The Steuben County Radio Amateurs will hold the 24th annual FM Picnic and Hamfest on Sunday, August 1, 1982, at Crooked Lake, Angola IN. Admission is \$2.50. There will be prizes, picnic-style BBO chicken, inside tables for exhibitors and vendors, and overnight camping. (A fee will be charged by county park.) Talk-in on 146.52 and 147.81/.21.

PITTSBURGH PA AUG 1

The 45th annual South Hills Brass Pounders and Modulators Hamfest will be held on August 1, 1982, from 10:00 am to 4:00 pm, at South Campus, Community College of Allegheny County, Pittsburgh PA. Admission is \$2:00 or 3 for \$5:00. There will be computer, OSCAR, and ATV demonstrations, as well as a flea market. Talk-in on 146.13.73 and 146.52. For further information, contact Andrew L. Pato WA3PBD, 1433 Schauffler Drive, West Homestead PA 15120.

BELVIDERE IL AUG 1

The Big Thunder ARC will hold its annual hamfest on Sunday, August 1, 1982, at the Boone County Fairgrounds, Route 76, Belvidere IL. Admission is \$2.00 in advance and \$2.50 at the gate. A fee will be charged for 8-foot tables and there will be indoor space available in the exhibit building, as well as outdoor space in swappers' row. Sellers will be able to set up Saturday evening or at 7.00 am on Sunday. Features will include door prizes, a main prize, food, and refresh-

ments. Camping will be available on Saturday evening (there will be a charge for electricity). Talk-in on 146.52 and 147.975/147.375. For further information or tickets, send an SASE to Jim Grimsby, 418 Beacon Drive, Belvidere IL 61008.

LEVELLAND TX

The Hockley County Amateur Radio Club and the Northwest Texas Emergency Net will hold their 17th annual picnic and swapfest on Sunday, August 1, 1982, beginning at 8:00 am at the city park in Levelland TX. This event is for the entire family. Bring your own picnic basket for lunch at 12:30. A two-meter FM transceiver is the grand prize. A \$3.00 registration is requested but not required. There will be swapping all day, with tables provided. Talk-in on. 28/.88.

GLEN MI

The Black River Amateur Radlo Club will hold the 29th annual Southwestern Michigan VHF Picnic on Sunday, August 1, 1982, at the West Slde County Park near Glen MI. (Take exit 30 from I-196 and follow the slgns.) There will be swimming, a playground, a small flea market, and door prizes. There is no food available at the park, so bring your own picnic basket. Registration is \$1.00. For additional information, contact Ed Alderman KI8Z. RR #2, Box 44, Lawrence MI 49064.

POMONA CA AUG 7

The Tri-County Amateur Radio Association will hold its annual hamfest/picnic on Saturday, August 7, 1982, from 7:00 am to 1:00 pm, at the Los Angeles County Fairgrounds, Pomona CA. All buyers, sellers, and computer buffs are welcome. There will be prizes, exhibits, and refreshments. Talkin on 146.025/.625. For more information, write to TCARA Hamfest Chalrman W6ELZ, PO Box 142, Pomona CA 91769.

JACKSONVILLE FL AUG 7-8

The Greater Jacksonville Hamfest Association will hold the annual Jacksonville Hamfest and Northern Florida ARRI Convention on August 7-8, 1982, at the Orange Park Kennel Club, located near the intersection of 1-295 and US 17 just south of Jacksonville. Advance registration is \$3.50 and Is available from Robert J. Cutting W2KGI, 1249 Cape Charles Avenue, Atlantic Beach FL 32233. Registration at the door is \$4.00. The FCC will administer amateur and commercial radio operator exams on Friday, August 6th, at the hamfest site. Those wishing to take the exams should apply to the Atlanta FCC office as soon as possible. Swap tables are \$12.00 per table for both days (no one-day tables) and table reservations, as well as advance registrations, are available from Andy Burton NX4G, 5101 Younis Road, Jacksonville FL 32218. A full slate of programs is scheduled, along with meetings of statewide and regional nets and organizations, plus competitions including a rabbit hunt and pileup contest. The headquarters hotel is the Best Western First National Inn just across from the hamfest. Special rates may be obtained by writing to Jim Canfield KD4CG, 996

Dostie Circle, Orange Park FL 32073. Talk-in on 146.16/.76 and 146.07/.67.

SAUK RAPIDS MN AUG 8

The St. Cloud Radio Club will hold its annual hamfest on Sunday, August 8, 1982, from 8:30 am to 4:00 pm, at the Sauk Rapids Municipal Park, Sauk Rapids MN. Talk-In on 146.34/.94. For more information, contact Mike Lynch, 2115-1st Street, St. Cloud MN 56301, or call (612)-251-2297.

MONTGOMERYVILLE PA AUG 8

The Mid-Atlantic Amateur Radio Club announces its annual J. B. M. Hamfest to be held on Sunday, August 8, 1982, from 9:00 am to 4:00 pm, rain or shine. Tallgate setup begins at 8:00 am. Located at the Route 309 Drive-In Theater, 1/4 mile north of Route 63, Montgomeryville, PA (6 miles north of the Fort Washington Interchange of the Pennsylvania Turnpike). Admission: \$2.50, with \$1.00 additional for each tailgate space. Non-licensed XYLs and children admitted free. Ample parking, refreshments, raffles, door prizes, and more. Talk-in on WB3JOE/R (147,66/.06) or 146.52 simplex. For further information, write the club, PO Box 352, Villanova PA 19085

TACOMA WA AUG 14-15

The Radio Club of Tacoma will hold Hamfair 82 on August 14-15, 1982, at the Pacific Lutheran University campus, Tacoma WA. Registration is \$5.00 and dinner is \$7.50. Activities will include technical seminars, a flea market, commercial booths, an ARRL meeting, a repeater forum, a VHF tweak and tune clinic, prizes, raffles, and a loggers' breakfast. Talk-in on 147.88/.28. For more information, contact Grace Teltzel AD7S, 701 So. 120th, Tacoma WA 98444, or phone (206)-564.8347.

WILMINGTON DE AUG 15

The seventh annual New Delmarva Hamfest will be held on Sunday, August 15, 1982, from 8:00 am to 4:00 pm at Gloryland Park, Bear DE (5 mlles south of Wilmington). Admission is \$2.25 in advance, \$2.75 at the gate. Tailgating is \$3.50. Limited tables will be available under the pavilion, but bring your own to be sure. Food and drinks will be available. First prize is an Atari® Home Video Game System. Talk-in on .52 and .13/.53. For more information and a map, send an SASE to Stephen Momot K3HBP, 14 Balsam Road, Wilmington DE 19804. For advance tickets, make checks payable to Delmarva Hamfest, Inc.

TIOGA COUNTY PA AUG 21

The Tioga County PA ARC 6th Annual Amateur Radio Hamfest will be held on Saturday, August 21, 1982, from 0800 to 1600 at a new location at Island Park, just off US Rte. 15, Blossburg PA. There will be a flea market, food, free camping, an auction, an H/T door prize, etc. Talk-in on .19/.79 and .52. For more information or advance tickets, write Tioga Co. ARC, PO Box 56, Mansfield PA 16933, or contact Paul Sando KC2AZ, 606 Reynolds Street, Elmira NY 14904 on .19/.79 or .96/.36.

MARYSVILLE OH AUG 21-22

The Union County Amateur Radio Club will hold the Marysville Hamfest on Saturday afternoon and all day Sunday, August 21-22, 1982, at the falrground in Marysville (near Columbus) OH. Admission is \$2.00 in advance or \$3.00 at the gate. Flea mar-

ket space is \$1.00. Food, beverages, and free overnight camping, movies, and popcorn will be available. Featured on Saturday night will be a free square dance (with a live band) followed by a big country breakfast available all night. Door prizes, ladies' programs, and ARRL, FCC, and MARS meetings will be featured on Sunday. Talk-in on 146.52 and 147.99/.39. For additional information, write UCARC, 13613 US 36, Marysville OH 43040, or call (513)-644-0468.

ST. CHARLES IL AUG 22

The Fox River Radio League will host the Illinols State ARRL Convention in conjunction with its annual hamfest, both to be held on August 22, 1982, from 8:00 am to 4:00 pm, at the Kane County Fairgrounds, St. Charles IL. Tickets are \$2.00 in advance and \$3.00 at the gate. For advance tickets, send an SASE to J. Dubeck KA9HQY, 1312 Bluebell Lane, Batavia IL 60510. There will be commercial exhibits, a flea market, contests, demonstrations, forums, prizes, and hot food. Talk-in on 146.94. Exhibitors, dealers, and vendors should contact G. R. Isely WD9GIG, 736 Fellows Street, St. Charles IL 60174.

WENTZVILLE MO AUG 22

The St. Charles Amateur Radio Club, Inc., will hold Hamfest 82 on August 22, 1982, at the Wentzville Community Center, Wentzville MO. Tickets in advance are \$1.00 each or 4 for \$3.00, at the door, they are \$1.50 each or 4 for \$5.00. Admission is \$1.00 per car. There will be prizes, contests, a flea market, food, and air conditioned exhibitions buildings. For tickets, motel and camping information, prize lists, dealer reservations, etc., write SCARC Hamfest 82, c/o Mike McCrann WD0GSY, 25 Elm Street, St. Peters MO 63376.

SEWELL NJ AUG 29

The Gloucester County Amateur Radio Club will hold its fourth annual GCARC Ham/Compfest on Sunday August 29, 1982, from 8:00 am to 3:00 pm at the Gloucester County College, Tanyard Road, Sewell NJ. Tickets are \$2.00 in advance and \$2.50 at the door. The tailgaters' and dealers' charge is \$6.00 and includes one free admission. Doors will open at 7:00 am for setup. There will be speakers, seminars, contests, FCC exams, and prizes, including a Radio Shack TRS-80 computer and a Yaesu FT-208R. Talkin on 146.52 and 147,78/.18. For more information, contact GCARC Hamfest Committee, PO Box 370, Pitman NJ 08017, or phone (609)-456-0500 or (609)-338-4841 (days) or (609)-629-2064 (evenings).

BUTLER PA SEP 12

The Butler County Amateur Radio Assoclation will hold its annual hamfest on Sunday, September 12, 1982, from 9:00 am to 4:00 pm, at the Butler Farmshow Grounds at Roe Airport, Butler PA. Fly-in at Butler Farmshow Airport. Admission is a \$1.00 donation and children under 12 will be admitted free. Overnight campers are welcome and food and refreshments will be available. There will be an indoor flea market (vendor space will be \$3.00 per 8-foot table). a free outside flea market, free parking (including for the handicapped), and prizes, including a Kenwood TS-8305 HF transceiver. Talk-in on 147.96/.36, .52, and 147.84/.24. For additional information, contact Leighton Fennell, Crestmont Drive, RD 6, Butler PA 16001, or phone (412)-586-9822.

DIGITAL DISPLAY



NEW YAESU CONVERTED FOR FT10 FR101 TS520 TS900. PLUG INTO EXTER-NAL VFO JACK AND GO. 5 ACTIVE DIG TO 10HZ. REAR PANEL 10HZ DEFEAT SWITCH, 3/8" RED LED, 1 3/8H, 4 1/2 W, 6

SEND MOD. NO. +US MO \$120 EXTERNAL VFO USED: ADD \$5 FOR DOUBLE PLUG/JACK.

ALSO WORK ON FT 620B FT221 R599 T599 HW101 SB102 ETC WRITE FOR IN-STALLATION INFO. WITH MOD. SER. NO. FT620B UNIT WITH KIT \$125 INCLUDES ALL PARTS INFO

DUTY & POST PAID 6 MOS WARR

GRAND SYSTEMS 20352 40A AVE LANGLEY BC CANADA V3A2Y8

(604) 530-4551

ALL BAND TRAP

FULL 1:4th WAVE - All Bands! Automatic Selection with proven MI-Q Traps. 3 Models-ALL self supporting Ground or roof mount. HEAVY Double wall seamless Aluminum lower section - MI STRENGTH FIBER-GLASS TUBING OVER - ALL. NO WOBBLY, LUMEY TRAPS - NO UNSIGHTLY CLAMPS needed Saucalite all the way up 1 V4" - Traps hidden inside. The section of the section

No.- AVT 80-10 — 5 Band — 26"11" — \$179.95 No.- AVT 40-10 — 4 Band — 19"3" — \$129.95 No.- AVT 20-10 — 3 Band — 11'6" — \$99.95

NO.- AV 120-10 — 3 Band — 11/6" — \$39.95

SEND FULL PRICE FOR PP DEL IN USA (Canada is \$5.00 extra for postage, clerical, Customs etc.) or order using VISA, MASTER CARD or AMERICAN EXPRESS. Give Number and Ex date. Ph.1-308-236-5333 9AM-6PM weekdays. We ship in 2-3 days - Prices will increase, so order NOW AND SAVE. All Antennas Guaranteed for Iyear 10 day money back trial. If returned in new condition. Free Inf.

WESTERN ELECTRONICS

Kearney

P.O. Box 60972

B/T "O" BYTE Sunnyvale, CA 94088

((((((BIT "O" BYTE)))))) ALL Prices Include Shipping and Tax in the U.S.A.
ALL DISKS are WARRANTED against material detects for 90

(1) 5 1/4 inch Diskettes (soft sectored), Center Reinforcing Ring, Jacket and plastic box-stand. They ARE TOP Quality and used by the software houses. = \$27 for 10 diskettes or \$2.70 each for the first 20.20 to 100

(2) SYMTEC HIGH RES LIGHT PEN -- With software = \$185.00

SARE BOARD = \$30,00

This card is compatible with any language system, integerApplesoft-Pascal-Fortran-etc,

(4)PADDLE-ADAPPLE brings the game paddle port out to a convenient location. For only = \$27.50

(5) MAGIC KEYBOARD a numeric key pad (hex or des) with

Both products are from Southern Cal. Research Group and advertised in SoftTalk magazine for Apples and carry a 90

(6) RAMDISK-320 by Axion, 320K of ram, that holds over 2 disk

of programs, DOS & pascal 1.1 compatible, battery backup, slot independent, draws no power from your Apple II(+), It is advertised in SoftTalk, Suggested price \$1395.00 My Price

(7) I will carry other items in the future. If there is something of

Interest to you but is too expensive, drop me a note, I will get the lowest price I can and pass It on to you.

The prices may change without notice.

Please send ORDERS with payment or inquirles to—

days from date of purchase

(3) 16K RAM CARD for the APPLE II(+)

the apple keyboard. For only = \$86.00

will be \$2.50 each.

day warranty.

J 153

C.B. SPECIAL

(Repeat of a sell out)

CONVERT THESE TO 10 METER FM

New Hy-Gain 40 channel printed circuit boards assembly (Squelch pot volume control and channel switch not included). Boards sold as is. Dimension 6"X6"

1-9 pcs \$7.50 ea. 10-49 pcs \$6.50 ea.

(While quantities last)

REMOTE 40 CHANNEL C.B.

Remotes have a metal frame Speaker plastic case, and control mic not included Sold as is \$14.95 ea

C.B. BARGAIN

C.B. boards missing parts or damaged Can be used for spare parts. Buy several!! \$3.50 ea
Order information Please add \$4.00 for

Order information Please and \$4.00 for S/H via UFS COD's accepted for orders totaling \$50.00 or more Florida residents add 4% sales tax. Minimum order \$15.00 Foreign orders US funds only add 20% for S/H MASTER CARD and VISA accepted

Surplus Electronics Corp. 7294 NW 54th St.

Miaml FL 33166 P.H.# 305-887-8228

NEW DX ANTENNAS

QUALITY - ECONOMY

WE MANUFACTURE: MONOBAND YAGI BEAMS TRI BAND YAGI BEAMS CENTER INSULATORS - BALUNS DUMMY LOADS - AND MORE!

All DX products are fully guaranteed. Send large S.A.S.E. for free catalog Dealer inquirles are welcome.

DX Signal Co.

P.O. BOX 37, Lacon, IL 61540

Phone (309)246-2087

RIG TROUBLES GOT YOU DOWN?

- **•YOU COULD SHIP YOUR RIG TO** THE FACTORY FOR REPAIR.
- YOU COULD SHIP IT TO RO SER-VICE CENTER FOR REPAIR.
- •BUT YOU STAND A GOOD CHANCE OF FIXING IT YOUR-SELF WITH HELP FROM YOUR OWN COPY OF "OWNER REPAIR OF RADIO EQUIPMENT"
- •THIS BOOK WILL BE SHIPPED POSTPAID FROM K6RQ FOR \$8.95

RO SERVICE CENTER 14910 LG Blvd. Los Gatos, CA 95030

FREE CATALOG



NEW!

CATALOG OF HARD-TO-FIND **PRECISION TOOLS**

J 354

Also contains test equipment plus wide selection of tool kits and cases

Jensen's new catalog is jam-packed with more than 2000 quality items. Your single source for hard-to-find precision tools and tool kits used by electronic technicians, scientists, engineers, instrument mechanics, schools, laboratories and government agencies. Send for your free copy today!



JENSEN TOOLS INC. 7815 S 46TH STREET DHOENIX AZ 85040

SUPER LOW PRICES! AZDEN PCS-3000 2-METER \$279.00

AZDEN PCS-300 2-METER HT \$285.00 SANTEC 144UP 2-METER HT \$289.00 **SANTEC 440UP HANDHELD** \$319.00 KENWOOD 2500 HANDHELD \$299.00 YAESU FT-208R 2-METER HT \$309.00 YAESU FT-708R 440 HT \$329.00 TEMPO S-15 2-METER HT \$249.00 **TEMPO S-2 220 HT** \$249.00 ALL KENWOOD & ICOM HF RIGS 12% OFF

ALL LARSEN 2-METER ANTENNAS 15% OFF

ALL YAESU & TEN-TEC HF RIGS 15% OFF. ALL HYGAIN & HUSTLER ANT. 30% off. ALL MFJ PRODUCTS 15% OFF LIST

RADIOS, ANTENNAS & ACCESSORIES ARE IN NEW, FACTORY SEALED CARTONS. FULL MANUFACTURERS WARRANTY. PRICES CASH & SHIPPING. CREDIT CARDS ADD 3%

SHAVER RADIO, INC.

1378 S. Bascom Ave. San Jose, Calif. 95128 408-998-1103

NEW FREE Catalog OF THE WORLD'S FINEST Govt. SURPLUS

New BARGAINS . . . New ITEMS! Name Address _Zip.

Mail Coupon for Your FREE Copy . Dept. 73 'Quality Surplus Since 1947" . Use VISA or Mastercharge

FAIR RADIO SALES 22 1016 E. EUREKA · BOX 1105 · LIMA, OHIO · 45802

YAESU FT-207R OWNERS

AUTO SCAN MODULE AND BATTERY
SAVER KIT



15 minutes to install; scan restarts when carrier drops off; busy switch controls automatic scan on-off; includes module and instructions.

Model AS-1, \$25,00



FT-207R BATTERY SAVER KIT MODEL BS-1 \$14.95

'No more dead batteries due to memory backup

*30% less power drain when squelched
*Simple to Install; step-by-step Instructions
and parts included

*4 mA memory backup reduced to 500 AA. *45 mA receiver drain reduced to 30 mA.

*Improved audio fidelity and loudness

P.O. Box 3966

ANAHEIM, CALIFORNIA 92803

DX-Notes

*2000+ DXCC Band/Mode Countries!

*SEVEN wide Worked/Confirmed Columns!

*Log the entire DX Callsign!

*YOU Designate the Modes and Bands!

PLUS *Buro! *3rd Party! *Reciprocal Licensing!

*Space to enter YOUR World Atlas page #

*IARU Continent! *ITU Zone! *CQ Zone!

*Unique "Rareness" Rating!

*Latitude! *Longitude!

PLUS Info computed for YOUR QTM!

*Time Zone Difference! *Prupagation Factor!

*Distance in Kilometers! *Distance in Miles!

*EXACT Beam Headings - Including DX to You!

PLUS Complete Prefix and Name Guides!

1200+ Prefixes are cross-referenced!
400+ Countries are indexed alphabetically!

OX-Notes do the work - YOU do the OX-ing!

SEND Call, Name, Address, Time Zone, QTH Info (Latitude & Longitude OR Direction & Distance From a nearby town To Your QTH) and \$12.50PPd TO: OR: Call HAWAII!

Randall Sherman KH6MD (808) 877-7371 (18-02Z)

PO Box 158 " 879-4080 (04-172) Kahului, Maui, Nawaii 96732 VISA MC 147

RED HOT SPECIALS!

AZDEN PCS-3000	
2-meter Transceiver	\$283.00
AZDEN PSC 300	
Handheld Transceiver	283.00
AZDEN PCS-2800 10-meter FM xcvr	\$283.00
KDK 2025A MK II w/TT mike	265.00
JANEL QSA-5 2-meter Preamp	36.50
BEARCAT 210X1. Scanner	215.00
KANTRONICS Mini Codereader Pkg.	247.00
All MFJ ITEMS 12% off	list price
TEN-TEC Argosy HF Transceiver	435.00
TEN-TEC Delta HF Transceiver	738.00
TEN-TEC Omni C HF Transceiver	1040.00
New SANTEC 1442-meter Handheld	293.00
New SANTEC 440 Handheld	327.00
TOKYO Hy Power 2M Amp HL-32V	75.00
KANTRONICS INTERFACE	\$165.00
VOCOM 5/8 Wave Handheld Antenna	15.00
AEA ISOPOLE 144 MHz Antenna	32.00

Ben Franklin Electronics

115½ N Main Hillsboro KS 67063

316-947-2269

-439





Master code or upgrade in a matter of days. Code Quick is a unique breakthrough which simplifies learning Morse Code. Instead of a confusing maze of dits and dahs, each letter will magically begin to call out its own name! Stop torturing yourself! Your amazing kit containing 5 powerpacked cassettes, visual breakthrough cards and original manual is only \$39.95! Send check or money order today to WHEELER APPLIED RESEARCH LAB, P.O. Box 3261, City of Industry, CA 91744. Ask for Code Quick #103, California residents add 6% sales tax.

One User Comments:

"First new idea in code study and the darn thing works! So much fun you don't realize how much you're learning."

M.S. Greneda, Miss.

Hundreds of satisfied customers! You can't lose! Follow each simple step. You must succeed or return the kit for a total immediate refund!


SYNTHESIZED SIGNAL GENERATOR



MODEL SG100D \$349.95 plus shipping

• Covers 100 to 185 MHz in 1 kHz steps with thumb-wheel dlal • Accuracy 1 part per 10 million at all frequencles • Internal FM adjustable from 0 to 100 kHz at a 1 kHz rate • Spurs and noise at least 60 dB below carrier • RF output adjustable from 5-500 mV at 50 ohms • Operates on 12 Vdc @ 1/2 Amp • Available for immediate delivery • \$349.95 plus shipping • Add-on Accessories available to extend frequange, add infinite resolution, volce and sub-audible tones, AM, precision 120 dB calibrated attenuator • Call for details • Dealers wanted worldwide.

VANGUARD LABS >311 198-23 Jamaica Ave., Hollis, NY 11423 Phone: (212) 488-2720



AMATEUR TELEVISION MAGAZINE ~115

THE SPECIALIZED COMMUNICATION RADIO AMATEUR"

	Surf U.S./Ca Mex	anada	_	urface All oreign	C	irmail entral America	Αl	irmail I Other oreign
1/₂ year	\$ 10	0.00	\$	13.00	\$	20.00		23.00
1 year	\$ 20	0.00	\$	26.00	\$	40.00		
2 year	\$ 38	3.00	\$	50.00	\$	78.00		90.00
3 year	\$ 56	00	\$	74.00		116.00		134.00

ATV-SSTV-FAX-RTTY-Satellites-EME Microwave and Computers.

Published 12 times per year by Mike Stone WBQQCD P.O. Box H, Lowden, Iowa 52255 0408

AMPLETTER

(AMP LET TER) n. 1. An Amateur Radio publication devoted to the design, construction, and operation of Amateur Amplifiers. 2. A newsletter that can save you money on your next amplifier construction project. 3. A source of parts and information.

The AMP-LETTER is published and mailed First Class every three weeks (17 times/year). It is organized into five departments:

I Editor's Corner II Letters III Tech Topics & Tips IV Feature Article V AMP-LETTER TRAOER

Have parts to sell? Run an ad in the AMP-LETTER TRACER. Subscriber rate is 10¢ per word.

The AMP-LETTER believes that homebrewing an amp can be fun, educational, and half as costly as buying a commercial amp.

A one year subscription to the AMP-LETTER is \$18.00/year (17 issues). Mention "73" Magazine and you may subscribe at the specia one time rate of \$15.00/year.

OON'T MISS A SINGLE ISSUE OF THE AMP-LETTER

AMP-LETTER RR2 Box 39A Thompsonville, IL 62890 Place an ad, 10¢/word

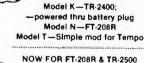
Send \$2,00 for a sample copy, or \$15,00 for a full year of the AMP-LETTER.

GO MOBILE WITH YOUR H.T.!



Model I—Icom IC-2A/T, Etc. Model K-1 for TR-2500 —sildes on bottom of radio

Guaranteed!



......

Model Y—FT-207R, -tits into battery compartment

A unique battery eliminator HANDI-TEK Regulator allows constant hand-held operation from auto DC or base supply with no nicad drain and WITHOUT RADIO MODIFICATION! \$24.95 PPD in USA. CA add \$1.50 Sales Tax.

CB TO TEN METER CONVERSION KITS

KITS for AM—SSB—FM 40 Channel PLL chassis conversions

DETAILED INSTRUCTIONS for easy installation with minimum time and equipment

BAND COVERAGE flexibility provides up to 1 MHz coverage for most PLL chassis

PRICES Low cost prices range from \$8.00 to \$50.00

All kits are in stock including several different FM kits. FREE CATALOG Write or call today.

√78 INDEPENDENT CRYSTAL SUPPLY COMPANY

P.O. Box 183 Sandwich, Ma. 02563-0183 (617) 888-4302


NEW AUTOPATCH

Now at last, an autopatch desiged for the sophisticated FM Amateur. "Private Patch" works through existing repeaters as well as simplex. Gives you access to your home phone within the coverage area of any selected repeater. "Private Patch" requires no modifications to your base f M transcriver. Connects only to MIC and speaker) acks. Conversation is very natural because "Private Patch" does not use the sampling technique. CW ID sends your call five digit owner programmable access code and operator/long distance inhipit protect your phone bill. Self contained AC supply. No tone encoders required All CMOS digital logic, no analog timing used. Compare our standard features. Send for additional information. Available in spring.

AUTO CONNECT

Box 4155

Torrance, CA 90510



S-LINE OWNERS ENHANCE YOUR INVESTMENT

with

TUBESTERS TM

Plug-in, solid state tube replacements

- S-line performance—solid state!
- Heat dissipation reduced 60%
 - Goodbye hard-to-find tubes
 Unlimited equipment life

TUBESTERS cost less than two tubes, and are guaranteed for so long as you own your S-line.

√ 433

SKYTEC

Box 535 Talmage, CA 95481

Write or phone for specs and prices. (707) 462-6882




UPDATE YOUR

- *Beautifully styled HAMSHACK
- *Sturdily constructed
- *Angled rear shelf
- *Completely sanded & drilled assembles with a screwdriver
- *Tuning controls at your fingertips for ease of operation — great for contests
- *Adds a professional touch to hamshack

VISA and Mastercard welcome write for brochure

radio equipment not included \$200.00 F.O.B. Stow, Ohio (In Ohio, add 5 1/2 % sales tax)



W-F PRODUCTS P.O. BOX 1578 STOW, OHIO PHONE: (216) 678-9203

THE LAST WORD IN READERS

THE NEW

MBA-RO

FEATURES:

- 32 CHARACTERS FOR EASY HIGH SPEED COPY OF MORSE
- ASCII and BAUDOT RTTY
- NO RECEIVER MODIFICATION NECESSARY
- INSTANT SPEED TRACKING FOR MORSE CODE OVER WIDE SPEED RANGE FROM 2 TO 99 WPM
- OPERATES FROM 12 V.D.C.

For AEA Readers or other AEA Products, call or visit:

AEA

Brings you the Breakthrough!

Radios Unlimited

1760 Easton Avenue Somerset, N.J. 08873 (201) 469-4599

→ 105

BULLET ELECTRONICS

P.O. BOX 401244E GARLAND, TX 75040 214/278-3553

7 Watt Audio Amp Kit \$6.95

SMALL, SINGLE HYBRID IC AND COMPONENTS FIT ON A 2"
13" PC BOARD (INCLUDED), RUNS ON 12VOC. GREAT FOR
ANY PROJECT THAT NEEDS AN INEXPENSIVE AMP. LESS
THAN 3", THO @ 5 WATTS. COMPATIBLE WITH SE-01
SOUND KIT.

Doomsday Alarm Kit \$9.95

If you have trouble sleeping and you would like the rest of If you have trouble sleeping and you would like the rest of the neighborhood to share your misery then this little kit will be for you! There is no way to accurately describe the unearthly howls, screems and lones that come out of this kit. Four separate tone oscillators are mixed, cancelled and stepped at a varying rate. 10 Walts of crazy sounds. A great funk it for a practical burglar alarm. Complete with PC board and all necessary components less speaker. For 6-12 VDC. ORDER DA-02.

New! 3TZ Time Zone Clock Kit

Microprocessor/ROM clock kit keeps local time (12 hour Microprocessor/ROM clock kit keeps local time (12 hour format), and 2 world time zones (24 hour format). Large 6" ORANGE readouts 10 min. ID timer for HAMS. Comes complete with attractive plastic case and wallplug XFMR.

• 6 bigit firs min. sec. | Outsitz XTAL Timebase. |
• 8 aftery-backup | Outsitz XTAL Timebase. |
• 9 Battery-backup | Outsitz XTAL Timebase. |
• 9 Outsitz XTAL Timebase. |
• 10 Outsitz XTAL Timebase. |
• 11 Outsitz XTAL Timebase. |
• 12 Outsitz XTAL Timebase. |
• 13 Outsitz XTAL Timebase. |
• 14 Outsitz XTAL Timebase. |
• 15 Outsitz XTAL Timebase. |
• 16 Outsitz XTAL Timebase. |
• 17 Outsitz XTAL Timebase. |
• 18 Outsitz XTAL Timebase. |
• 1

- switches
 Seconds Reset Hold feature

\$54.40

Overvoltage Protection Kit \$6.95

Protect your expensive equipment from overvoltage conditions. Every computer should have one! Works with any tused DC power source from 10 to 20 volts up to 25 amps.

CLEARANCE

	9
CA3080 TRANS COND AMP	.88
TLO-82 DUAL BI-FET AMP	.88
CD4566 CMOS + 50/60 CNTR	.88
MC3301 QUAD OP AMP (HSE#)	.44
FPT500 PHOTO TRANSISTOR	.44
TIP 110 NPN DARL, 2A IC	.88
TEMP CONTROLLED HOTPL	ATE
5"x10" TEMPERED GLASS 1	10°F
to 160 °F	1.88
3850 (F8) MICRO P CHIP	2.88
	3/.88

Sound Effects Kit \$18.50

The SE-01 Sound Effects Kils has all you need to build a programmable sound effects machine except a battery and speaker Only the SE-01 provides you with additional circuitry that includes a Pulse Generator, Mux Oscillator and Comparator to make more complex sounds a snap Includer 17/5477 (w/specs) assembly instructions and programming examples; You Can easily and programming examples. You can easily create Gunshots. Explosions. Steam Trains, Wind & Surf and much more.

Complete Kit \$18.50
With quality PC Board (Less battery & spkr.)
76477 Chip is included

ELECTRONIC MUSIC MAKER

THIS UNIQUE KIT CONTAINS A MICROPROCESSOR CHIP WITH ROM. IT HAS BEEN PROGRAMMED TO PLATHE FIRST 6 TO 10 NOTES OF THE

THE FIRST 6 TO 10 NOTES OF THE TUNES LISTED BELOW. CONSTRUCTION IS SIMPLE, WORKS WITH ANY 8 OR 16 CHM SPRR.(NOT INCLUDED).
THE KIT WILL OPERATE ON 12/VDC OR 12/VAC WITH OPTIONAL TRANSFORMER, (CONVERTS TO 117/VAC). ALL COMPONENTS 8 BOARD. Complete Kit \$16.95 Transformer \$1.35 Complete Kil \$10.95 Transformer \$1.35 Transforme

wart the new year rigitathe sain	u uy.
DUAL PHOTO RESISTOR 3/8" DIA	3/.44
Y 3-8910 SOUND EFFECTS	11.88
O PAGE MANUAL FOR ABOVE	2.88
LIMBO RED LED ASST STYLES	20/1.88

SUPER SPECIAL DEAL!

STANDARD C-60 CASSETTE NEW N PLASTIC CASES TOP QUALITY ORIG USED IN DIGITAL APP FREO RESPONSE 300HZ - 10KHZ 1.30 ea. 3/3.50

irt the new year rightthe savin	g way!
AL PHOTO RESISTOR 3/8" DIA	3/.44
3-8910 SOUND EFFECTS	11.88
PAGE MANUAL FOR ABOVE	2.88

Tunes) Rotary Switches Two 5 position 2.50/Set (For remote wirding to PC Bd to access tunes) Attractive Tan Plastic Case 50 Wallplug Transformer (For operation on 117VAC house voltage)

Regulator Card

Kit \$14.95

This is the Regulator Card from our famous 20A Power Supply KIR. Although werran out of the transformers and heatinhas, many customers have been able to locate their own. The regulator gard performs the actual voitage regulation and has adjustable fold back current limiting. Output voltage less lebe to 200M tren to to 20 Amps and adjustable for 11 to 14 Volts. Designed to drive 2 high current INPI transitions (2017)? 2 NSS01 or equin, 1 The unit assembles quickly, Included are all the no hoard components including a

are all the on board components included are all the on board components including a driver transistor and over-temp shutdown sensor. Designed to screw down to a standard 3" diameter computer grade filter cap. The quality plated PC card is 3-1/2" x 4.3/4".

REGULATOR CARD KIT \$14.95

MIGH CURRENT PARTS
(2 - 2N3772 & 25A Bridge) \$5.00

51,000 MFD @ 40V Computer G*** \$3.50

Requires Transformer with 16 - 19 VAC Out @ The Current You Espect To Draw

THE SUPER MUSIC MAKER KIT REVISION 2 - S24.95

REVISION 2 — \$24.95

Now you can pair handreds of songs using the Builet Super Muster Maker. The und handred is along to the Builet Super Muster Maker. The und handred is along the facing programmed interpretation. If that cones with 20 pre-programmed short tunes. By adding the additional PRIMOS (2708 shifts by system can be expanded to play up to 1000-notes per PROM. The left comes with all electronic components (less the PROM) and a drivilet plained and screened PC and drives and a drivilet plained and screened PC and drives an 8 often speaker (not included.) Since the unit works on 12 VID or 12 VIAC exhibit or portable operation is possible. What de yeu get left 224.95 Everthing but a speaker transferrer, cate switches, and PRIMM Additional 2708 PROMs 3995 cach Luss of available. PROM albums are available on request.

DIP Switches One 8 pos . One 5 pos 2 00/Set (Can be directly soldered to PC Bd to access

Call OF Write For Free Catalog
COO MINIMUM \$20,00 - ADD \$2.50 FOR COO \$
UPS DELIVERY ADDRESS MUST ACCOMPANY ALL COO
\$1.00 NANDLING ON ORDERS UNDER \$10.00
\$1.00 NANDLING ON ORDERS UNDER \$10.00
\$1.00 NANDLING ON CROEKE
ADD \$1.00 NANDLING ON CROEKE
TEXAS RESIDENTS ADD \$5.00 STATE SALES TAX
ALL FOREIGN ORDERS ADD \$25.00 FOR SHIPPING
(CANADA 15.90 NO FOREIGN COD \$
CALL [214] 278-35SS TO PLACE CREDIT CARD OR COD
ORDER Call or Write For Free Catalog



NEW ... \$139.95

MORSEMATIC™ MM-2 KEYER

THE MORSEMATIC KEYER BY **AEA HAS BEEN PROCLAIMED BEST OF ALL PADDLE KEYERS** ON THE MARKET

Now you can get all the features of the world's first and still best microcomputerized keyer at a 30% reduction in price. The new model MM-2 has all the outstanding features of the MM-1 predecessor such as dual microcomputers with copywritten software, 500 character soft-partitioned™ memory with editing, exclusive beacon mode, exclusive automatic speed increase trainer mode, and exclusive automatic serial number generator. In addition, the MM-2 comes complete with CMOS memory and provisions for internal memory keep alive battery. The MM-2 operates from external 12 VDC at approximately 350 Ma.

ACCEDOCITEO.	
Model AC-1 600 Ma 12 VDC Wall Adaptor.	
Model ME-2 Memory Expansion (2000 Total	

If you have hesitated buying the best because of price, you need to wait no longer, the best is now available in an improved form at a price you can afford.

PRICES AND SPECIFICATIONS SUBJECT TO CHANGE WITHOUT NOTICE

call or visit:

Brings you the **Breakthrough!**

Britt's 2-Way Radio Sales & Service

2508 Atlanta Street Smyrna, Ga. 30080 (404) 432-8006

v 142

Subscription Problem?

73 Magazine does not keep subscription records on the premises, therefore calling us only adds time and doesn't solve the problem.

Please send a description of the problem and your most recent address label to:

> 73 Magazine Subscription Dept. PO Box 931 Farmingdale, NY 11737

Thank you and enjoy your subscription

this publication is available in microform



University Microfilms International

300 North Zeeb Road Dept. P.R. Ann Arbor, MI 48106

18 Bedford Row London, WC1R 4EJ

PRESERVE 73 MADAZINE BINDERS & FILE CASES

Keep your issues of 73 Magazine together, handy and protected in handsome and durable library files or binders. Both styles bound in red leatherette with the magazine logo stamped in gold.

Files: Each file holds 12 issues, spines visible for easy reference, \$5.95 each, 3 for \$17.00,

Binders: Each binder holds 12 issues and opens flat for easy reading. \$7.50 each, 3 for \$21.75,

6 for \$42.00 (Postage pald in USA. Foreign orders include \$2.50

Please state years: 1977 to 1983 Send check or money order to: JESSE JONES BOX CORP. Philadelphia, PA 19141

per item)

Allow 4 to 6 weeks for delivery



QUADS TOWERS. **TOWERS QUADS**

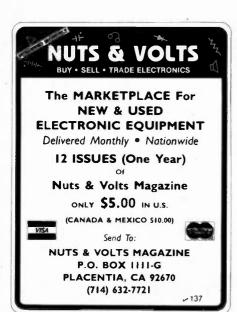
2, 3, 4 ELEMENT QUADS AND ALSO THE "Special" 40. pretuned, with bamboo or fiberglass spreaders. Our references are any amateur who owns a Skylane. Priced at \$121.00 and up. WARC frequencies easily added. Enclose 50¢ for details and treatise on quads.

TOWERS.

Steel or Aluminum. Crank down and tilt over, from \$360, less liberal discount. Dollar bill for complete information on both towers/quads.

SKYLANE PRODUCTS

406 Bon Aire Ave., W4YM Temple Terrace, Fla. 33617 Phone 1-813-988-4213



ALL YOUR GEAR AT YOUR FINGERTIPS IN A CONVE-NIENT CONSOLE DESK

Requires only 60" corner space Formica desk top and shelves Shelf height adjustable Solid maple legs \$495.00 check or M.O. Shipped freight collect Allow 30-45 days delivery

Send for detailed brochure

CO PRODUCTS

8280 Janes Ave Suite 137-1700 Woodridge, IL. 60517



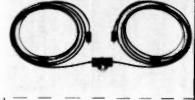
(Chair and equipment not included)

DOUBLE BAZOOKA COAXIAL ANTENNA

- Injection Molded Plastic Fittings for Strength, Durability and Weather-proofing.
- Broad Banded Low VSWR
- No Tuner or Balun Required
- Feed With Any Length 50 Ohm Coax
- Power Handling Capacity Two Kw
- Not A Kit Ready For Use Made in USA
- Steel Eyeletts For Installation and SO-239 Fitting Are Molded Into Antenna 80 or 40 Meter......49.95 ea.

20, 15, or 10 Meter......44.95 ea. power gain systems

1007 Cypress West Monroe, La. 71291



☐ Payment	enclos	ed \$	
□ VISA	□MC		
Card no		_Ехр.	date.
Signature_			
Name			
Address			
		_	

lake your favorite H.T. out

For \$69.95 you get the most efficient, dependable, fully guaranteed 35W 2 meter amp kit for your handy talkie money can buy. Now you can save your batteries by operating your H.T. on low power and still get out like a mobile rig. The model 335A produces 35 watts out with an input of 3 watts, and 15 watts out with



	JIAN IS BU	
Ideal for Novices, SWL's and seasoned amateurs	11111	★ Copies Morse, Baudot & ASCII codes
oscillator & speaker	CODE + STAR	★ Two optimized Morse ranges
120 VAC with adapter	EW-RTTY	★ Digital & Analog filtering with 16 db AGC
	Microcraft	★ Automatic speed tracking 3 — 70 WPM
A code reader so advanced	it costs you less! Call or write	for brochure or order direct.
CODE STAR Wired		CSF \$229 95
Optional ASCII Output P	ort Kit	CS-IK \$ 59 95
Optional ASCII Output Po	ort Kit Wired	
(Specify 110 or 300 B	aud and 20mA or TTL level) .	
Send check or money ord	er. Use your VISA or MasterCa	ard, Add \$5.00 shipping and
Microcralt	Corporation T	elephone: (414) 241-8144
··· cu we mage	P. O. Box 513G, Thier	nsville, Wisconsin 53092
	Bullt-in code practice oscillator & speaker 12 VDC Operation or 120 VAC with adapter provided Optional serial/parallel ASCII output port A code reader so advanced CODE \$TARTMKit. CODE \$TAR Wired Optional ASCII Output Po Optional ASCII Output Po (Specify 110 or 300 B Send check or money ord	and seasoned amateurs Bullt-in code practice oscillator & speaker 12 VDC Operation or 120 VAC with adapter provided Optional serial/parallel ASCII output port A code reader so advanced it costs you less! Call or write CODE STARTMKIt CODE STAR Wired Optional ASCII Output Port Kit Optional ASCII Output Port Kit Wired (Specify 110 or 300 Baud and 20mA or TTL level) Send check or money order. Use your VISA or Master Callandling for continental U.S. Wisconsin residents Winnerall Corporation

.. A CTAD IC DODN

FULL LINE ALL PARTS & COMPUTER PRODUCTS

P.O. Box 4430M Santa Clara, CA 95054 Will calls: 2322 Walsh Ave. (408) 988-1640

Same day shipment, first line parts only. Factory tested. Guaranteed money back. Quality IC's and other components at factory prices.

INTEGRATED CIRCUITS

Phone orders only (800) 538-8196

7488TTL 7400N	.19	LM397T LM317K	1.65 3.75	CD4017 CD4018	1 05	8126 8128	1,69	WART/FIFO AYS-1013	3.95	DE9S DA15P	1 95 2 10	
7402N 7404N	.19	LM318 LM320K-5	1.49	CD4019 CD4020	.45	8T97 8T98	.99	3341	6.95	DA15S Complete Set	9 50 31	
7409N	19	LM320K-12	1 35	CD4020	.95	MOS MEMOR					CDME	
7410N	.19	LM320K 15 LM320T-5		CD4022	1.10	2101-1	1.95	1702A	4.50	Stopwelch Kit Auto Clack Kit	26 95 COMP	IN
7414N 7420N	.19	LM3207-8	.85 85	CD4023 CD4024	.28 .75	2102-1	85	2532	17.50	Digital Clock Kit		.75
7430H	.19	LM320T-12	85	CD4025	23	2102AL-4 2102AN-2L	1,25	2708 2716TI	2 95	RESISTORS % #4	11.5% 10	82
7442N 7445N	.49	LM320T-15 LM323K-5	.85	CD4026	1.65	2104A-1	4.95	2716 11 2716 5 Vott	8 50 5.50	10 per type	05	C C
7447N	69	LM323N-5	4.95	CD4027 CD4028	65	2107B-4	1.75	8/2716 5 Volt	39.00	100 per type 1000 per type		TER
7448N	59	LM339N	.99	CD4029	95	2112-2	2.99	2732 2758	7.49	5000 per type	0085 \$75	00
7474H 7475H	49	LM340K-5 LM340K-8	1 35	C04030	.45	2114	2.24	8741A	39.95	350 piece pack	8.95	
7485N	.65	LM340K-12	1.35	CD4035 CD4040	.85	2114L 300ns 2114L 450ns	2.50	8748	28 00	5 per type		
7489N	1.70	LM340K-15	1,35	CD4042	75	4116 200ns	2.50	6748-8 8755A	34.95	% wall 5% per ty	pe 05	
7490N 7495N	.35	LM340K-24 LM340T-5	1.35	CD4043 CD4044	85	8 4116 200ns	14,90	NB2523	34.00 2.95	DIP SWITCHES		
74100N	1.00	LM340T-6	.75	CD4046	95	MM5280 MM5321	3.00 9.95	N82S123	3 95	5-position	85	
74107N 74123N	.30 55	LM3401-12 LM3401-15	.75	CD4049	45	MM5330	5.94	N825126 N825129	5.75	6 position	90	
74125N	.45	LM3401-15	.75 75	CD4050 CD4051	95	P5101L	8 95	N825131	4.95	7-position	95	
74145N	80	LM340T-24	.75	CD4060	1.42	4200A 9368	11 50 3 50	NB2S136 NB2S137	8.75	8 position	.95	
74150N 74151N	1.20	LM350 LM377	5 50	CD4066	.73	4100 -	10.00	DM#577	2.90	56 key ASCII keyt	onerd but	\$74.95
74154N	1.25	LM380N	1.00	CD4068 CD4069	.39	416 TMM2016	2 50	8223	3.50	Fully assembled		84 50
74157N 74181N	.70	LM381 LM382	1,60	CD4070	.35	HM6116	16 50	CONNECTORS		Enclosure Plast	C	19 95
74162N	85	LM382 LM709H	1.60	CD4071 CD4072	.30			30 pm edge 44 pm edge	2.50 2.75	Metal Enclosur	1	69 95
74163N	.85	LM723H/N	49	CD4073	35	CLDCKS MM5311	4.95	86 pin edge	4.00	LEOS		
74174N 74175M	.89	LM733N LM741CH	85	CD4075	.30	MM5312	3,90	100 pm edge	3 95 m/w 4 95	Red T016 Green, Yellow T01		.15
74190N	1.15	LM74167	35	CD4078 CD4078	95	MM5314 MM5369	3 90	100 pin edge i	Brief 4 30	Jumbo Red		20 25
74192N 74193N	.79	LM747H/N	.75	CD4081	30		14.45	IC SOCK		Green, Orange, W	flow Jumbo	.25
74221N	1.25	LM748N LM1303N	.50 1.75	CD4082 CD4116	.47	MM5865	7 95	Solder Tim Lon	Profile	(spec red, amber		4/.80 close)
74298N	.85	LM1304	1.10	CD4490	5 50	CT7010	8 95	8 .13 2	2 30	CONTINENTAL S		
74365N 74366N	.65	LM1305	1,27	CD4507	99	MM5375AA/N	3.90	14 .14 2 16 .16 2	4 30 8 40	Complete line of b	readboard tes	equip
74367N	.65	LM1307 LM1310	1.10	CD4508 CD4510	1 95	MM5375AG/N 7205	4 90	18 20 3	6 58	OK WIRE WRAP 1		
201 000 570		LM1458	.55	CD4511	94	7207	7.50	20 .29 4	0 49	Complete line of J	P Products in	stock
74LS00 TTL 74LS00N	.25	LM1812 LM1889	8 25	CD4515 CD4516	2 25	7208	5 95	WIRE WRAP L	CVC) 1	ERCOLA PROPER		
74LS02%	25	LM2111	1.75	CD4518	1.25	7209	4 95	PIN PI	196	2 5 MHz Freg. Co	unter Krt	37.50
74LS04N 74LS05N	25 25	LM2902 LM3900N	2.25	CD4520 CD4527	1 02	MICROPROCE 6502	\$\$0R 6.95	14 .55 2 16 .57 2	4 93 8 1.00	30 MHz Freq Co	unter Kit	47.75
74LS08N	35	LM3900N	1.25	CD4527 CD4528	1 51	6502A	9.50	18 67 4		AC TRANSFORME	25	
74LS10N 74LS13N	25	LM3909N	95	CD4553	3.50	6504 6522	6 95 8 75			FRAME	Mal	ALL PLUG
74LS13N 74LS14N	45	MC1458V NE550N	1 30	CD4566 CD4583	2.45	6522 6530	9.50			6 3V CT 600 ma	\$4 00 10V 2 4 50 12V 2	amp \$7.95
741 \$20M	25	NE555V	39	CD4585	95	6532	14 95	CRYSTALS 1 MHz	4.50	12V 250 ma	1 95 12V C	50 ma 2.95 I 250 ma 3.75
74L522N 74L528N	25 35	NE556A	,65	CD40192 74000	3 00	6551 6800	11.85 5.70	2 MHz	3.95	12.5V CT 600 ma	4 95 12V 5	30 ma 4 50
74LS30N	.25	NE565A NE566V	1.50	74004	35	6802	11 95	4 MR	3.95	12.6V CT 2 amps 12.6V CT 4 amp	5 95 12V 1 8 60 12V 2	
74LS33N 74LS38N	55 35	NE567V	1.00	74C10	35	6820 6850	4,95 3,50	5 MHz 10 MHz	3,95	12 6V CT 8 amp 24V CT 100 ma	10 80 6. 9.	12 VDC
74LS74%	.45	%E570B 78L05	4.75	74C14 74C20	.75	8080A	3.50	18 MHz	3.90	24V CT 100 ma 24V CT 600 ma	3 95 300 4 95 9 VDC	ma 8 95 500 ma 3.75
74LS75N 74LS90N	50	781.08	.50	74C30	35	8085A 780A	8 50	20 MHz 32 MHz	3 90			
74LS93N	.85	78M05 75108	1.49	74C48 74C74	1,95	Z808	6 00	32768 Hz	4.00	Constant Voltage 1 5¼, 23 amp, 24¼,	tantiormers	12V, 11 amp. 15 00
74LS95N	85	75491CN	.50	74C78	80	Z80 P10	6.50	1 8432 MHz 3 5795 MHz	1.20	34 23 41196 244	e any	13.00
74LS107M 74LS112N	.40	75492CN 75494CN	55	74C90 74C93	1.25	ZBOA P10 ZBO CTC	5 95 5.95	2.0100 MHz	1.95			
74LS113N	.45		89	7.0C15.t	3 25	ZBOA CTC	8 65	2 097152 MHz 2.4576 MHz	3.95	DISPLAY LEDS		
74LS132N 74LS136N	.75	A to D CON		74C160	1 69	ZBO DART	15.25	2,4576 MHz 3.2768 MHz	3 95	MAN72/74 DL704	CA/CA 30 CC 30	0 .75
74LS151%	.75		4 50	74C175 74C192	1.19	Z80 DMA	17.50	5 0688 MHz	3 95	DL707/DL707R	CA .30	1 00
74LS155N	.79	8701CN	22.00	74C221	1.90	ZBOA DMA	27.50	5.185 MHz 5.7143 MHz	3.95	DL727/728	CA/CC .50	
74LS157% 74LS162%	.75	8750CJ 9400CJV/F	13 95	740905 740914	6 00 1.95	280 S10/0 280A S10/0	23,95	6 5536 MHz	3 95	DL747/750 FND359	CAVCC 60 CC 35	
74LS183N	.95	ICL7103	9.50	740914	5.00	Z80 S10/1	15 00	14 31818 MHz 18 432 MHz	3 95	FN0500-507	CC/CA 50	99
74LS174N 74LS190N	95	ICL7107	14.25	74C923 74C925	5.50	Z80A 510/1 Z80 S10/2	23.90 23.95	22 1184 MHz	3 95	FN0503 510 FN0800 807	CC/CA 50	
74LS221N	1.19	CMOS		740925	6.95	Z80A 510/2	28 95	KEYBOARD EN	CODERE	10 dort display	00 0 00	1,25
74LS258N 74LS367N	69	CD4000 CD4001	25	74C927	6.95	2808 CTC 2808 Pt0	17.95 17.95	AY5-2376	11,95	7520 Claires phot	ocells	39
	.09	CD4001	35	INTERFACE		8212	1.85	AY5-3600PR0	17,95	MAN4610	CA 40	9 50
LINEAR		CD4006	95	8095 8096	65	8214	3.75	74C922 74C923	5.49	MAN4640	CC 40	1 20
CA3045 CA3046	.90 1.10	CD4007 CD4008	25	8097	65	8216 8224	1,80	HD0165 5	7.95	MAN4710 MAN4740	CA 40 CC 40	95 1 20
CA3081	1.80	CD4009	.45	8098 8109	65	8228	4.95	D Connectors I		MAN6640	CC 56	.99
	1.90	CD4010 CD4011	.45	8T10	1.75	8251 8253	4.75	D825P D825S	2 95	MAN6710 MAN6740	CA .60 CC 60	99
LM301AN/AH	34	CD4012	35	6T13	8 40	8255	4.75	DESP	1.95			99
LM305H	.87	CD4013	.45	8T20 8T23	4 95	8257	8.75	Cover	1 25	TELEVIDED TERM	MAL	
LM307N LM308N	.98	CD4014 CD4015	95	BT24	1.75	8259 1802CE plas.	6 90			Model 950	\$	980 00
LM309K LM311H/N	1,25	CD4016	45	8125	3 20	1802E plas	17 95	4116 200	Ons De	namic RAM	8/\$1	4 90
L NO 31 TH/N	64					1861P	5 95				W-91	1.30

Apple Peripheral Kits

SERIAL I/O INTERFACE 0 to 30,000 baud, D.T.R., Input & output from monitor or basic, or use Apple as intelligent terminal, Bd only (P/N 2) \$14.95, Kit (P/N 2A) \$51.25, Assembled (P/N 2C) \$62.95.

\$14.95, NII (P/N 2A) \$31.23, ASSENDED (1.1.20) \$62.95.
PROTOTYPING BOARD (P/N 7907) \$21.95.
PARALLEL TRIAC OUTPUT BOARD B triacs, each can switch 110V, 68 loads, 8d only (P/N 210) \$19.20, Kit (P/N 210A) \$119.55.

APPLE II GAME PADDLES Adam and Eve \$38.00.

Interface Kits

SERIAL/PARALLEL INTERFACE Bidirectional, Baud rates from 110 to 19.2K, sw selectable polarity of input and output strobe, 5 to B data bits, 1 or 2 stop bits, parity odd or even or none, all characters contain a start bit, +5 & -12V required.Bd only (P/N 101) \$11.95, Kit (P/N 1014) \$42.89.

RS-232/TTL INTERFACE Bidirectional, requires ±12V, Kit (P/N 232A) \$9.95,
RS-232/20mA INTERFACE Bidirectional, 2

RS-232/20mA INTERFACE Bidirectional, 2 passive opto-isolated circuits, Kit (P/N 7901A) \$14.95.

PROM Eraser

Will erase 25 PROMs In 15 minutes. Ultraviolet, assembled. 25 PROM capacity \$37.50 (with timer \$69.50). 6 PROM capacity OSHA/UL version \$83.00 (with timer \$119.00).

Z80 MicroProfessor \$149.00

Single board computer, Leamling, leaching, prototyping, 2K RAM, keyboard, displays; cassette interface. Tiny BASIC **\$19.00**. All fully assembled.

Z80 Microcomputer Kit \$69.00

16 bit I/O, 2 MHz clock, 2K RAM, ROM Breadboard space. Excellent for control. Bare Board \$28.50. Full Kit \$79.00. Monitor \$20.00. Power Supply Kit \$35.00. Tiny Basic \$30.00.

Modem Kit \$60.00

State of the art, orig., answer. No tuning necessary. 103 compatible 300 baud. Inexpensive acoustic coupler plans included. Bd. only \$17.00. Article In June, July, Aug. Radio Electronics. 1981.

60 Hz Crystal Time Base Kit \$4.40 Converts digital clocks from AC line frequency to crystal time base. Outstanding accuracy.

Video Modulator Kit \$9.95

Convert TV set into a high quality monitor w/o affecting usage. Comp. kit w/full instruc.

Multi-volt Computer Power Supply

Multi-volt Computer Power Supply 8v 5 amp, ±18v .5 amp, 5v 1.5 amp. -5v 5 amp, 12v .5 amp, -12v option. ±5v, ±12v are regulated. Basic Kit 355.95, Kit with chassis and all hardware \$51.95. Add \$5.00 shipping. Kit of hardware \$16.00. Woodgrain case \$10.00. \$1.50 shipping.

Type-N-Talk by Votrax

Text to speech synthesizer with unlimited vocabulary, built-in text to speech algorithm, 70 to 100 bits per second speech synthesizer, RS232C interface \$359.00. Speech IC \$72.00.

Direct Connect Modem \$99.00

Fully assembled in case with RS232 cable. Orig/answer, 103 compatible, 9V battery or wallplug.

INTRODUCING A BRAND NEW MICROCOMPUTER

VENTURE is a single board computer that is an adventure for the hobbyist. It is a learning, training computer as well as just plain fun for anyone who wants to get into a state-of-the-art computer at reasonable cost.

VENTURE comes in kit form or fully assembled and tested. You can get it in its minimum configuration for

tested. Too can get a min as minimum configuration for as little as \$195.00 or take it all the way to floppy disks and voice, it can be expanded as a kit or fully assembled, at your own pace and choice.

assembled, at your own pace and choice.
VENTURE is a 16" by 20" maln board with separate ASCII and HEX keyboards. It runs fast, almost 4 MHz, and has the capability of putting almost 1 megabyte of RAM and ROM on the board along with a varlety of inexpensive options.

A 16-channel analog-to-digital converter allows

A 16-channel analog-to-digital converter allows use of joysticks, control functions, instrumentation, temperature sensing, etc. T1 sound generator, software controlled music, Voltrax voice synthesizer and real time clock calendar add to its versatility.

A standard 60-pin bus with 5 slots, parallel

A standard 60-pin bus with 5 slots, parallel ports and 2 serial ports with full handshaking (75 to 9600 BAUD) allow expansion into floppy disks, color, EPROM programmer, printer, modern of your choice. Later expansion will add a light pen, a universal user programmable music sound board, General Purpose Instrument Bus, and a high resolution color/grayscale pixel mapped video board.

VENTURE connects directly to a monitor or to your TV set through an RF modulator. And now for the heart of VENTURE... its video display. VENTURE has a high resolution programmable video display with up to 4096 user-defined characters, alphanumeric symbols, special graphics or objects, such as space ships, etc. Each character is 8 pixels wide by 15 pixels high, with 2 grayscale

Venture



maps; it has 64 levels of grayscale plus video invert/compliment and hidden screen update for a "snow" free display. The display is 512 x 512 pixel mapped with 2 planes of video RAM per display. VENTURE video is in short . . . astounding!

VENTURE has complete software support with full BASIC, 3 ROM monitors,

disassembler/assembler/editor. It will run realtime video games, all RCA chip B programs and all current Ouest 1802 software. VENTURE DOS will accommodate up to three 5¼" double density floppies. A complete 1802 programming book is available. All versions of VENTURE are shipped with a set of manuals written to be understood by the inexperienced as well as experienced user. On-Board Options

16 channel A to D; 5 slot 60 pin bus, 2 serial ports, parallel ports; 3 video options, 48K RAM, Votrax voice synthesizer, sound generator, EPROM; full BASIC dissassembler, editor, assembler, metal cabinet, additional power supply, ASCII keyboard real time clock calendar.

Expansion upuons
Floppy disk, EPROM programmer, light pen,
universal user programmable music, sound board
high resolution color/orayscale bixel manned

high resolution color/grayscale pixel mapped video board, General Purpose Instrument Bus. Minimum VENTURE System \$195.00

Kit includes CPU and control with 4K of RAM, 1K of scratchpad, 2K monitor, 1861 video graphics, cassette interface and separate HEX keyboard with LED displays for address and output. Power supply is included along with 2 game cassettes. The main board is 16" x 20" and includes space for all of the previously discussed on-board options. Full on-board expansion can be completed for under \$1000.00. Call for further details, option nides set.

RCA Cosmac 1802 Super Elf Computer \$106.95

The Super Eff is a tremendous value as it combines video, digital displays, LED displays, and music, all on a single board for \$106.95.

The Super Elf expansion capability Is virtually unlimited and you can do it inexpensively one step at a time. Expansion includes casstle interface, additional memory, color video, Basic, ASCII keyboard, printer, floppy, S-100 bus, RS232, etc.

The Super Elf comes complete with power supply and detailed 127 page instruction manual which includes over 40 pages of software, including a series of lessons to help get you started and a music program and graphics target game. Many schools and universities are using the Super Elf as a course of study. OEM's use it for training and

R&D. A monthly newsletter. Questdata is devoted exclusively to software for the Super Elf and there are many software books available at low cost.

The Super Elf computer system is now available as a series of bare boards as well as full kits and assembled

Bare Boards: Super EH \$35.00. Super Expansion \$35.00. Power Supply \$10.00. S-100 Color \$35.00. Dynamic RAM \$40.00. Manuals \$10.00. Super Basic \$45.00.

Free 14 Page Brochure

Send or call for a free brochure on all detalls and pricing of the Super Elf and its expansion. We will get it right out to you!

Quest Super Basic V5.0

A new enhanced version of **Super Basic** now available. Quest was the first company worldwide to ship a full size Basic for 1802 Systems. A complete function **Super Basic** by **Ron Cenker** including floating point capability with scientific notation (number range ± 17E²⁸), 32 bit Integer ±2 billion; multi dim arrays, string arrays; string amanipulation, cassette I/O; save and load, basic,

data and machine language programs; and over 75 statements, functions and operations. New improved faster version including renumber and essentially unlimited variables. Also, an exclusive user expandable command library.

Senal and Parallel I/O routines included Super Basic on Cassette \$45.00.

Rockwell AIM 65 Computer

6502 based single board with full ASCII keyboard and 20 column thermal printer. 20 char. alphanumeric display ROM monitor, fully expandable \$419.00. 4K version \$438.00. 4K Assembler \$29.00, 8K Basic Interpreter \$59.00. Special small power supply 5V 2A 24V 5A assem. in frame \$59.00. Molded plastic

Special small power supply 5V 2A 24V .5A assem. in frame \$59.00. Molded plastic enclosure to fit both Alm 65 and power supply \$52.50. AlM 65 1K in cabinet with power supply switch, fuse, cord assem. \$546.00. 4K \$565.00. A859.40 wi16K RAM and monitor \$1295.00. RAM Board Kit (16K, \$195) (32K, \$215). VD640 Video Interface Kit \$119.00. A&T \$149.00. Complete AlM 65 in thin briefcase with power supply \$507.00. Special Package Price: 4K AlM. 8K Basks nower supply sables \$598.00.

AIM, 8K Basic, power supply, cabinet \$598.00
AIM 65/KIM/SYM/Super Elf 44 pin expansion
board; board with 3 connectors \$22.95. 'Send
for complete list of all AIM products.

Elf II Adapter Kit \$24.95

Plugs Into Elf II providing Super Elf 44 and 50 pin plus S-100 bus expansion. (With Super Expansion). High and low address displays, state and mode LED's optional \$18,00.



Super Color S-100 Video Kit \$99.00 Expandable to 256 x 192 hlgh resolution color graphics. 6847 with all display modes computer controlled. Memory mapped. 1K RAM expandable to 6K. S-100 bus 1802, 8080, 8085, Z80, etc. Dealers: Send for excellent pricing/margin

TERMS: \$5.00 min. order U.S. Funds. Calif. residents add 6% tax. \$10.00 min. VISA and MasterCard accepted. \$1.00 insurance optional. Shipping: Add 5%; orders under \$25.00—10%. Prices subject

FREE: Send for your copy of our NEW 1982 QUEST CATALOG. Include 88¢ stamp.

RAMSEY **ELECTRONIC'S**

PARTS WAREHOUSE

2575 Baird Rd. Penfield, NY 14526

716-586-3950

We now have available a bunch of goodies too good to bypass. Items are limited so order today

MINI KITS - YOU HAVE SEEN THESE BEFORE NOW HERE ARE OLD FAVORITE AND NEW ONES TOO. GREAT FOR THAT AFTERNOON HOBBY.



Call Your Phone Order in Today TERMS: Satisfaction guaranteed or money refunded, C.O.D. add \$2.00. Minimum order \$6.00. Orders under \$10.00 add \$1.50. Add 5% for postage, insurance, handling. Overseas add 15%. N.Y. residents add 7% tax.

FM MINI MIKE



A super high performance FM wire less mike kit! Transmits a stable signal up to 300 yards with excep tional audio quality by means of its built in electret mike. Kit includes case, mike, on-off switch, antenna. to 300 W. runs on 110 VAC. hattery and super instructions. This is the finest unit available

FM-3 Wired and Tested

19.95

Color Organ

See music come 3 different alivet lights flicker with music. One light each for, high, mid-range and lows. Each individually adjust-

> Complete kit. ML-1 \$8.95

Video Modulator KII
Converts any TV to video monitor Super stable, tunable over ch. 4-6. Runs on 5-15V. accepts std video signal Bestunit on the market! Complete kit. VD-1. \$7.95

Led Blinky KII A great attention get-ter which alternately flashes 2 jumbo LEDs Use for name badges. buttons, warning panel lights, anything! Runs on 3 to 15 volts.
Complete kit, BL-1
\$2.95

Super Sleuth A super sensitive ampli-fier which will pick up a pin drop at 15 feet! Great for monitoring baby's for monitoring baby's room or as general pur-pose amplifier Full 2 W rms output runs on 6 to 15 volts, uses 8-45 ohm speaker. Complete kit, BN-9

200

CPO-1 Runs on 3-12 Vdc 1 wall out, 1 KHZ good for CPO Alarm, Audio Oscillator Complete kit \$2.95

CLOCK KITS

Your old favorites are here again. Over 7,000 Sold to Date. Be one of the gang and order yours today!



Try your hand at building the finest looking clock on the market. Its satin finish anodized aluminum case looks great anywhere, while six .4" LED digits provide a highly readable display. This is a complete kit, no extras needed, and it only takes 1-2 hours to assemble. Your choice of case colors: silver, gold, black (specify).

Clock kit, 12/24 hour, DC-5

12V DC car clock, DC-7

Clock with 10 min. ID timer, 12/24 hour, DC-10 \$29.95 Alarm clock, 12 hour only, DC-8 \$29.95

For wired and tested clocks add \$10.00 to kit price. SPECIFY 12 OR 24 HOUR FORMAT

FM Wireless Mike Kit

Transmits up to 300' to any FM broadcast radio. uses any type of mike. Runs on 3 to 9V. Type FM-2 has added sensitive mike preamp stage.

FM-1 kit \$3.95 FM-2 kit \$4.95

Whisper Light Kit

An Interesting kit, small mike picks up sounds and converts them to light. The louder the sound, the brighter the light. Includes mike, controls up to 300 W, runs on 110 VAC. Complete kit, WL-1

\$6.95

Tone Decoder

A complete tone decoder on a single PC board. Features: 400-Hz adjustable 5000 Hz adjustable range via 20 turn pot, voltage regulation, 567 IC. Useful for touchtone burst detection, FSK, etc. Can also be used as a stable tone encoder. Runs on 5 to 12 volts. Complete kit, TD-1 \$5.95

Car Clock

The UN-KIT, only 5 solder connections

505

Mere's a super looking rugged and accurate auto clock which is a snap to build and install. Clock movement is completely assembled — you only solder 3 wires and 2 switches takes about 15 minutes! Display is bright green with automatic brightness control photocell — assures you of a highly readable display day or night. Comes in a satin finish anodized aluminum case which can be attached 5 different ways using 2 sided tape. Choice of silver, black or gold case (specify).

DC-3 kit. 12 hour format DC-3 wired and tested

\$29.95

Universal Timer Kit

Provides the basic parts and PC board required to provide a source of precision timing and pulse generation. Uses 555 timer IC and includes a range of parts for most

UT-5 Kit

\$5.95

Mad Blaster Kit

Produces LOUD ear shattering and attention getting siren like sound Can supply up to 15 watts of obnoxious audio Runs on 6-15 VDC

MB-1 Kit

Siren Kit

Produces upward and downward wail characteristic of a police siren, 5 W peak audio output, runs on 3-15 volts, uses 3-45 ohm speaker

Complete kit. SM-3

60 Hz Time Base
Runs on 5-15 VDC Low current (2 5ma)
in/month accuracy TB-7 Kit

The clock that's got it all: 6-.5" LEDs 12/24 hour spooze 24 hour alarm 4 year calendar, battery backup, and lots more. The super 7001 chip is used. Size 5x4x2 inches. Complete kit, less case (not available)

\$34.95

12724 hour clock in a beautiful plastic case features 6 jumbo RED LEDS high accuracy (001%), easy 3 were nookup display blains, with ignition, and super instructions. Optional dimmer atlumatically adjusts display to ambienj hight level DC-11 clock with mig-bracket 527.95 kit. DM-1 dimmer adapter. 42.50 Add \$10.00 Assy, and Test

Video Terminal

VIGEO Terminal
A completely self-contained stand alone video terminal card. Requires only an ASC likey-board and TV self to become a complete terminal unit. Features are: single SV supply XTAL controlled sync and baud ardses to 96001, complete computer and keyboard control of cursor. Parity error control and display. Accepts and generates serial ASC life pius parallel key-board input. The 6416 is 84 chair by 16 lines with includes spokes and complete of copionals and has RS 232 and 20ma loop interfaces on board. Kits includes spokes and complete of copionals and has RS 232 and 20ma loop interfaces on board. Kits includes spokes and complete so the spoke of the spokes of complete so the spokes. Self-terminal card will fadd \$60.00 for wired unit). \$189,35. Dower Case option.

\$189,35. Power Case option.

PARTS PARADE

	C SPE	:CIAL	5	Assortment of Popul watt. Cut lead for Po	ular values - %	Crystals 3.579545 MHZ \$1,50
301	LINEAR \$.35	74S00 7447	\$.40 \$.65	center, %" leads, t more.		10 00000 MHZ \$5.00 5.248800 MHZ \$5.00
324 380 555 556 565	\$1.50 \$1.50 \$.45 \$1.00 \$1.00	7475 7490 74196	\$.50 \$.50 \$1.35	Switch Mini toggle SPDT Red Pushbuttons N	\$1.00	AC Adapters Good for clocks, nicad chargers, all 110 VAC plug
566 567 741 1458	\$1.00 \$1.25 10/\$2,00 \$.50	SPECIA	NL .	Earpho 3" leads, 8 ohm, good speakers, alarm of 5 for \$	one end 8 5 vdc @ 20 mA \$1,00 16 vac @ 160mA \$2.50 12 vac @ 250mA \$3.00	
3900 3914 8038	\$.50 \$2.95 \$2.95	11C90 10116 7208 7207A	\$15.00 \$ 1.25 \$17.50 \$ 5.50	Mini 8 ohm Speaker Approx 212" diam Roi type for radios, mike e 3 for \$2,00	und small bu	Solid State Buzzera uzzer 450 Hz. 86 dB. sound in 5-12 vdc at 10-30 mA, TTL ite \$1.50
4011	CMOS .50	7216D 7107C 5314 5375AB/G	\$21.00 \$12.50 \$ 2.95	Slug Tuned Small 3/16" Hex Slu 3 turns.		AC Outlet Panel Mount with Leads 4/\$1.00
4013 4046 4049 4059	\$1.85 50 50	7001	\$ 2.95 \$ 6.50	CAPACITORS TANTALUM Dipped Epony	ALUMINUM Electrolytic	OISK CERAMIC 01 16V disk 20/\$1.00

\$2.00 \$1.35 \$1.75 FERRITE BEADS With info and specs 15 \$1 00 6 Hole Balun Beads 5 \$1 00

READOUTS 14 Pin 10/\$2.00 FNO 359 4" C C FND 507/510 5"C A MAN 72/MP7730 33"C A MP 7651 43"C A 11.00 16 Pin 24 Pin 28 Pin 10/\$2.00

3/\$2.00 Diodes TRANSISTORS

5.1 V Zener 20/\$1,00 1N914 Type 50/\$1,00 1KV 2Amp 8/\$1,00 15/81.00 15/81.00 15/81.00 15/81.00 4/81.00 5/81.00 2N3904 NPN C+F 2N3906 PNP C+F 2N4403 PNP C+F 2N4410 NPN C+F 2N4916 FET C+F 100V 1Amp 15/\$1.00 2N5401 PNP C+F 2N6028 C+F **25 AMP** 2N3771 NPN Silicon 2N5179 UHF NPN 100V Bridge

2N5179 UHF NPN 3/12-00
Power Teb NPN 40W 3/81-00
MPF 102/2N5484 5.50
NPN 3904 Type T-R 50/82-90
PNP 3905 Type T-R 50/82-80 \$1.50 each Mini-Bridge 50V 1 AMP 2 for \$1.00 3/82 00

1.5 uF 25V 3/\$1.00 | 100 uF 16V Radial \$50 | 1.8 uF 25V 3/\$1.00 | 150 uF 16V Radial \$50 | 150 uF 16V Axial \$50 uF 1 1 16V 001 16V 100 pF 047 16V

OC-DC Converter
-5 vdc input prod -9 vdc @ 30ma
-9 vdc produces -15 vdc @ 35ma \$1.25

B.W. 455 kHz \$1.50 ea.

Trimmer Caps Sprague - 3-40 pt Stable Polypropylene .50 es. Crystal Microphone

Minl RG-174 Coax Small 1" diameter %" thick 10 ft. for \$1.00 crystal mike cartridge \$.75 Coax Connector 9 Volt Battery Clips Chassis mount BNC type \$1.00 Nice quality clips %"Rubber Grommets 10 for \$1.00 Connectors contacts for Paris Bag
Asst Of chokes disc caps tant resistors fransistors diodes MICA caps etc. mA-1(
sm bag (100 pc) \$1.00 ig bag (300 pc) \$2.50
price 6 pin type gold contacts for mA-1003 car clock module .75 ea.

Leds - your choice, please specify
Minl Red, Jumbo Red, High Intensity Red, Illuminator Red 8/\$
Minl Yellow, Jumbo Yellow, Jumbo Green 6/\$

Varactors
Motorola MV 2209 30 PF Nominal cap 20:80 PF - Tunable range .50 each or 3/\$1.00

Audio

Make high resolution audio measurments, great for musical instrument tuning, PL tones, etc. Multiplies audio UP in frequency, High sensitivity of 25 my. 1
HZ resolution with 1 sec. gate time! High sensitivity of 25 my. 1 meg input z and built-in filtering gives great performance. Runs on 9V battery, all CMOS.

PS-2 kit PS-2 wired \$29.95 \$39.95

PRESCALER 6

Extend the range of your counter to 600 MHz. Works with all counters. Less than 150 mv sensitivity. specify -10 or -100

Wired, tested, PS-1B \$59.95 Kit PS-1B \$44.95

30 Watt 2 mtr PWR AMP

Simple Class C power amp features 8 times power gain. 1 W in for 8 out, 2 W in for 15 out, 4W in for 30 out. Max output of 35 W, incredible value, complete with all parts, less case and T-R relay.

PA-1, 30 W pwr amp kit TR-1, RF sensed T-R relay kit \$22.95 6.95

MRF-238 transistor as used in PA-1 8-10db gain 150 mhz \$11.95

RF actuated relay senses RF (1W) and closes DPDT relay. For RF sensed T-R relay TR-1 Kit \$6.95

Power Supply Kit

Complete triple regulated power supply provides variable 6 to 18 volts at 200 ma and -5 at 1 Amp. Excellent load regulation, good filtering and small size. Less transformers, requires 6.3 V (a 1 A and 24 VCT. Complete kit, PS-3LT

OP-AMP Special

BI-FET LF 13741 - Direct pin for pin 741 compatible, but 500,000 MEG input z, super low 50 pa input current, low power drain 50 for only \$9.00 10 for \$2.00 \$1.00 \$1.00 \$1.25

\$1,25 \$1,25 \$.50 \$1,15 \$1.00 7812 7815 7905 7912 7915 78MG Regulators 79MG 723 309K 7805 Shrink Tubing Nubs Mini TO-92 Heet Sinks

Nice precut poes of shrink size 1" x %" shrink to %" Great for splices 50/\$1,00 Opto Isolators - 4N28 type

To-220 Heat Sinks 11/11 Opto Reflectors - Photo diode + LED

CDS Photocells
Resistance varies with light, 250 ohms to 3 for \$1.00

\$1.25 \$1.25

Molex Pins
Molex already precut in length of 7. Perfect
for 14 pin sockets. 20 strips for \$1.00

2N2648 UJT

···COMMUNICATIONS CENTER··

1-800-228-4097

PHONE HOURS: 8 am-5 pm CDT Mon.-Sat.

KENWOOD BONU\$ BUCK\$ \$PECIAL\$



TS-530S



TR-7730



TS-130SE



HAM IV

OUR MOST POPULAR SCANNER STILL ONLY \$199.95



J.I.L. SX-100

MIRAGE 10W-80W



B-108

ICOM



IC-730

CALL NOW FOR DISCOUNT PRICES

KENWOOD TR-2500

YAESU FT-208 FT-708 ICOM IC-2AT IC-3AT IC-4AT YAESU



FT-480

ICOM



IC-25A

YAESU



FT-101ZD

KENWOOD



TS-830S

ICOM



IC-720A

NOW THAT WINTER IS BEHIND US IT'S TIME TO PUT UP A NEW TOWER AND ANTENNA. CALL TODAY FOR DISCOUNT PRICES ON HYGAIN AND HUSTLER.

YOUR ELECTRONICS CENTER



1840 "O" Street Lincoln, Nebraska 68508
WE TRADE In Nebraska Call (402) 476-7331

VISA

•••••••••••••••••••••••

• FM • SSB • CW • ATV • OSCAR QUALITY VHF/UHF KITS RECEIVERS • PREAMPS • CONVERTERS AT AFFORDABLE PRICES TRANSCEIVERS • POWER SUPPLIES • PA'S AT AFFORDABLE PRICES



FM-5 PC Board Kit-ONLY \$159.95 complete with controls, heatsink, etc.

Eree with hardwords tree with purchase

HIGH QUALITY FM MODULES FOR REPEATERS, LINKS, TELEMETRY, ETC.



- R76 VHF FM RECEIVER for 10M, 6M, 2M, 220, or commercial bands. Fantastic selectivity options. Kitsfrom \$84.95 to \$109.95
- R450 UHF FM RECEIVER for 380-520 MHz bands. Kits In selectivity options from \$94.95
- R110 VHF AM RECEIVER Kit for vhf aircraft band or ham bands. Only \$84.95.
- COR KITS With audio mixer and speaker amplifier. Only \$29,95.
- CWID KITS 158 bits, field programmable, clean audio. Only \$59.95.
- A16 RF TIGHT BOX Deep drawn alum. case with tight cover and no seams. 7 x 8 x 2 inches. Only \$18.00.
- SCANNER CONVERTERS Copy 72-76, 135-144, 240-270, 400-420, or 806-894 MHz bands on any scanner. Wired/tested Only \$79.95.
- T51 VHF FM EXCITER for 10M, 6M, 2M, 220 MHz or adjacent bands. 2 Watts continuous. Kits only \$54.95.
- T451 UHF FM EXCITER 2 to 3 Watts on 450 ham band or adjacent. Kits only \$64.95.
- VHF & UHF LINEAR AMPLIFIERS. Use on either FM or SSB. Power levels from 10 to 45 Watts to go with exciters & xmtg converters. Kits from \$69.95.



VHF & UHF TRANSMITTING CONVERTERS

For SSB, CW, ATV, FM, etc. Available for 6M, 2M, 220, 440 with many IF input ranges. Converter board kit only at \$79.95 (VHF) or \$99.95 (UHF) or kits complete with PA and cabinet as shown.



VHF & UHF RECEIVING CONVERTERS

20 Models cover every practical rf and if range to listen to SSB, FM, ATV, etc. on 6M, 2M, 220, 440, and 110 aircraft band. Even convert weather down to 2M! Kits from \$39.95 and wired units.



VHF RECEIVER UHF

PREAMPS. Low noise.

VHF Kits from 27 to 300 MHz. UHF Kits from 300 to 650 MHz. Broadband Kits: 20-650 MHz. Prices start at \$14.95 (VHF) and \$18.95 (UHF). All preamps and converters have noise figure 2dB or less.

• Call or Write for FREE CATALOG (Send \$1.00 or 4 IRC's for overseas MAILING)

Order by phone or mail ● Add \$2 S & H per order (Electronic answering service evenings & weekends) Use VISA, MASTERCARD, Check, or UPS COD.

hamlronics, inc.

65-RMOUL RD. • HILTON NY 14468 Phone: 716-392-9430

Hamtronics® is a registered trademark

SPECIALISTS · CUSHCRAFT · DRAKE · HAM KEY · HUSTLER · HY-GAIN · ICOM · KANTRONICS =

SUMMER VALUES!



- · 6-band pocket world receiver-SW 1-5, plus MW Extremely compact and lightweight—paim sized
- SW band spread dial-easy tuning Tuning indicator
 FET RT amplifler for clean, low-noise reception along with high sensitivity and selectivity



31-BAND ICF-6800W PORTABLE WORLD RECEIVER ONLY

\$52995

plus \$8.00 shipping (Cont'l USA)

ICF-2001 INSTANT ACCESS DIGITAL SHORTWAVE SCANNER ONLY

\$27995

plus \$5.00 shipping (Cont'l USA)

5-BAND ICF-6500W PORTABLE SW RECEIVER

> ONLY 17995

plus \$5.00 shipping (Cont'l U.S.)



III-BIRD-CRUBOOK-COMMUN

- B&I

POPULAR HAMFEST SPECIALS!

SUB-AUDIBLE TONE **HEADQUARTERS**

ENCODERS plus \$2.00 \$2995 shipping (Cont'l USA only)

We stock Communications Specialists SS-32 and SS-32M encoders for most any mobile or hand-held applications including the very popular Icom Handhelds.

AMECO PREAMPS add \$3.00 shipping

(Cont'l USA only) Model PLF-2. \$52.95

Model PLF-2E (240V)....\$57.95 Model PT-2 ...\$79.95 Model PT-2E (240V). \$84.95

MORGAIN MULTI-BAND ANTENNAS

Add \$5.00 for shipping (Cont'l U.S.A.)

80-40HD/A 80/40 Mtr bands (69).... 99.00 75/40HD/A 75/40 Mtr bands (66).... 94.50 75-10HD/A 75/40/20/15/10 Mtr (66). . 80-10HD/A 80/40/20/15/10 Mtr (69)... 132,00



FAMOUS "EAVESDROPPER" SW RECEIVING ANTENNA

plus \$3.00 \$5995 shipping (Cont'l U.S.)



plus \$8.00 Shipping (Cont'l USA)

ccepts any version of the IC-2A, applies its output to a wide-band if amplifier, and delivers 25 walts to your mobile anten-Mobile talk-out power!

ICOM IC25A



VEW! IC3AT (220 MHz) IC4AT (440 MHz)

ICOM IC2A, IC2AT



- Compact Quality
- Construction
- Versatile Affordable
- Wide Range of Accessories Available

CALL FOR PRICE & AVAILABILITY



"REDISCOVER" AM BROADCAST LISTENING!

ORDER WHILE QUANTITIES LAST!

SONY ICF-S5W SUPER-SENSITIVE AM-FM PORTABLE

The ICF-S5W offers outstanding sensitivity and selectivity, which means better reception of weak, hard-to-tune signals and clean, clear reception in crowded dial areas. And, in the city or outlying rural areas, the ICF-S5W makes tuning simple. All stations can be tuned on the unit's regular dial scale. In addition, a special Zone Dial Selector helps you tune major stations by their call letters.

You simply select your broadcast zone, then pick the station by name without referring to dial-scale

1009 GARFIELD ST.



2 27 34 54 68

numerals. It's a lot of performance and convenience in a little radio, which projects rich, powerful sound through a big 4" speaker.



TO ORDER:

CALL OR WRITE. MASTER CARD, VISA, MONEY ORDERS ACCEPTED. (PERSONAL CHECKS TAKE 3 WEEKS TO CLEAR.) INTERNATIONAL ORDERS WELCOME, PLEASE REQUEST PRO FORMA INVOICE. ILLINOIS RESIDENTS ADD 6% SALES TAX,

HOURS:

MON. THRU WED. 9:30-6:00, THURS-FRI, 9:30-8:00, SAT, 9:30-3:00

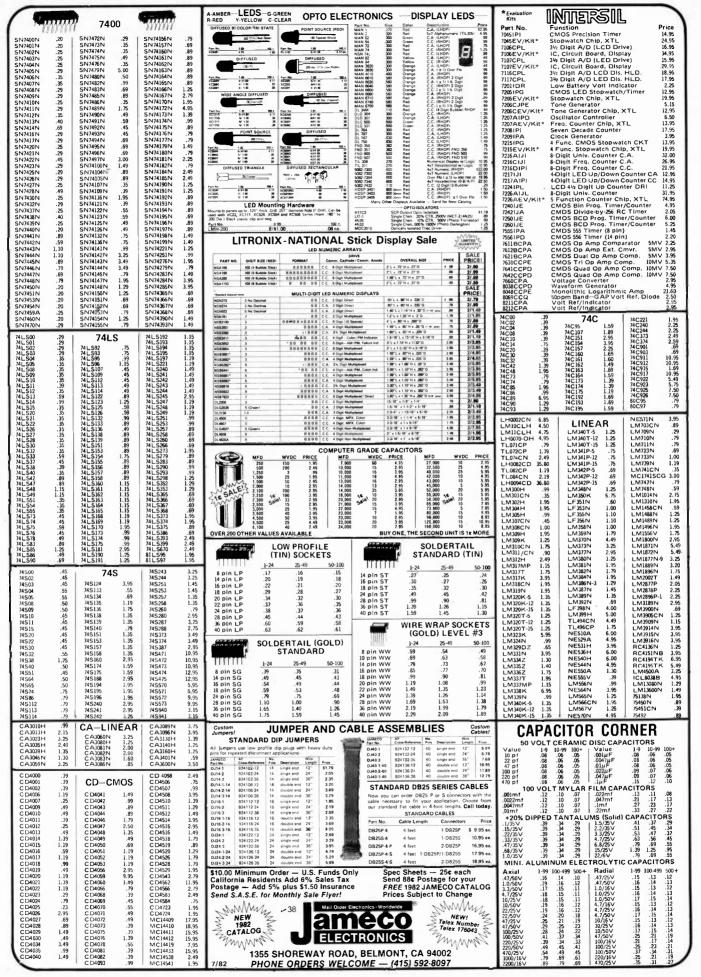
DAK PARK, IL. 60304

STOP BY AND VISIT WHEN IN THE CHICAGOLAND AREA!!





SPECIALISTS - AVANTI - ARRI PUBS - AMECO



DEALER DIRECTOR'

Phoenix AZ

The Southwest's most progressive communica-tions company stocking Kenwood, Icom, Yaesu, MFJ, B&W, Astron, Larsen, Cushcraft, Hy-Gain, Bearcat, and more. Would like to serve you! Power Communications Corp., 1640 West Carnelback Rd., Phoenix AZ 85015,

Fontana CA

Complete lines ICOM, DenTron, Ten-Tec, Mirage, Cubic, Lunar, over 4000 electronic products for hobbyist, technician, experimenter. Also CB radio, landmobile. Fontana Electronics, 8628 Sierra Ave., Fontana CA 92335, 822-7710.

San Diego CA

We buy and sell Surplus Army Navy Electronics, also Terminated Material. What do you want to sell? Write for catalogue. Electronictown, Inc., 440-7th Avenue, PO Box 2048, San Diego CA 92112, 232-9379.

San Jose CA

Bay area's newest Amateur Radio store. New & used Amateur Radio sales & service. We feature Kenwood, ICOM, Azden, Yaesu, Ten-Tee, Santee & many more. Shaver Radio, Inc., 1378 So. Bascom Ave., San Jose CA 95128, 998-1103.

Smyrna GA

For your Kenwood, Yaesu, ICOM, Drake and other amateur needs, come to see us. Britt's Two-Wav Radio, 2506 N. Atlanta Rd., Smyrna GA 30080, 432-8006.

Preston ID

Ross WB7BYZ has the Largest Stock of Amateur Cear in the Intermountain West and the Best Prices. Call me for all your harn needs. Ross Distributing, 78 So. State, Preston ID 83263, 852-0830.

Terre Haute IN

Your ham headquarters located in the heart of the midwest. Hoosier Electronics, Inc., #9 Meadows Center, P.O. Box 3300, Terre Haute IN 478003, 238-1456.

Littleton MA

The ham store of N.E. you can rely on. Ken-wood, ICOM, Wilson, Yaesu, Den Tron, KLM amps, B&W switches & wattmeters. Whistler radar detectors, Bearcat, Regency, antennas by Larsen, Wilson, Hustler, CAM. TEL-COM Inc. Communications & Electronics. 675 Great Rd., Rt. 119, Littleton MA 01460, 486-3040.

Ann Arbor MI

See us for products like Ten-Tee, R. L. Drake, DenTron and many more. Open Monday through Saturday, 0830 to 1730. WB8VCR, WB8UXO, WD8OKN and W8RP behind the counter. Purchase Radio Supply, 327 E. Hoover Ave., Ann Arbor MI 48104, 668-8696.

Hudson NH

New England's Distributor and Authorized Service Center for all Major Amateur Lines. Tufts Radio Electronics, Inc., 61 Lowell Road, Hudson NH 03051, 883-5005.

Somerset NJ

New Jersey's only factory authorized ICOM and YAESU distributor, Large inventory of new and used specials. Most major brands in stock. Complete service and facilities. Radios Unlimited, 1760 Easton Avenue, P.O. Box 347, Somerset NJ 08873, 469-4599.

Buffalo NY WESTERN NEW YORK

Niagara Frontier's only full stocking Amateur dealer. Also Shortwave, CB, Scanners, Marine, Gener. Also Shortwave, UB, Scanners, Marine, Commercial. Operating displays featuring Kenwood and others. Towers, Antennas, Sales and Service. DX Communications, 3214 Transit Road, West Seneca NY, 668-5873.

Syracuse-Central NY

Syracuse-Central IN Y
IAM-BONE RADIO SAVES US LOT OF \$33
on all Icom, Ten-Tec, HyGain & Kantronics
Gear. Fast, Dependable Service Before & After
the Salel Service is Our Main Business! Need
Cash—Ham-Bone will sell your gear for 10%
commission, 3206 Eric Blvd. E., Syracuse NY
13214, 446-2266.

Philadelphia PA/ Camden NI

Waveguide & Coaxial Microwave Components & Equlpment. Laboratory Grade Test Instruments, Power Supplies, Buy, Sell & Trade all popular makes—HP, GR, FXR, ESI, Sorensen, Singer, etc. Lectronic Research Labs, 1423 Ferry Ave., Camden NJ 08104, 541-4200.

Amsterdam NY **UPSTATE NEW YORK**

Kenwood, ICOM, Drake, plus many other lines, Amateur Dealer for over 35 years. Adiron-dack Radio Supply, Inc., 185 West Main Street, Amsterdam NY 12010, 842-8350.

Syracuse-Rome-Utica NY

Featuring: Kenwood, Yaesu, ICOM, Drake, Ten-Tec, Swan, DenTron, Alpha, Robot, MFJ, Tempo, Astron, KLM, Hy Gain, Mosley, Larsen, Cusheraft, Hustler, Mini Products You won't be disappointed with equipment/service. Radio World, Oneida County Airport-Terminal Building, Oriskany NY 13424, 337-0203.

Columbus OH

The biggest and best Ham Store in the midwest free triggest and oses fraint solver free intwest featuring quality. Kenwood products with working displays. We sell only the best. Authorized Kenwood Service. Universal Amateur Radio Inc., 1280 Aida Dr., Reynoldsburg (Columbus) OH 43068, 866-4267.

Bend OR

Satellite TV. Known brands. Call today for more information and inquire about our dealer program. WESPERCOM, P.O. Box 7226, Bend OR 97708, 389-0996.

Scranton PA

ICOM, Bird, Cusheraft, Beckman, Fluke, LOM, BITG, CUSHCPAIT, BECKMAIN, FIURE, LATSEN, HUSTLEY, AND THE AND TH 18509, 343-2124.

Dallas TX

Dealer in Used Computer Hardware & Elec-Dealer in Used Computer Hardware & Elec-tronic Parts. Special on Daisy Wheel Printers. Xerox Word Processing Equipment, Dual Card Printers and Display Systems. Catalog \$1.00. Rondure Company (The Computer Room) Dept. 73, 2522 Butler St., Dallas TX 75235, 630-4621.

San Antonio TX

Amateur, Commercial 2-say. Selling Antenna Specialists, Avanti, Azden, Bird. Hy-Gain, Standard. Vibroplex, Midland, Henry, Cush-craft, Dielectric, Hustler, ICOM, MFJ, Nye. Shure, Cublc, Tempo, Ten-Tec and others. Ap-pliance & Equipment Co., Inc. 2317 Vance Jackson Road, San Antonio TX 78213, 038, 2350.

Vienna VA

The Washington metropolitan area's leading supplier of the latest in Amateur Radio and Test Equipment. On your next trip to the Nation's Capital, stop by and see us. Electronic Equipment Bank, Inc., 516 Mill St. N.E., Vienna VA 22180, 938-3350.

DEALERS

Your company name and message can contain up to 25 words for as little as \$150 yearly (prepaid), or \$15 per month (prepaid quarterly). No mention of mail-order business or area code permitted. Directory text and payment must reach us 60 days in advance of publication. For example, advertising for the Sept. '82 issue must be in our hands by July 1st. Mail to 73 Magazine, Peterborough NH 03458. ATTN: Nancy Ciampa.

PROPAGATION

J. H. Nelson 4 Plymouth Dr. Whiting NJ 08759

EASTERN UNITED STATES TO:

GMT:	00	02	04	06	08	10	12	14	16	18	20	22
ALASKA	14	14	14	7	7	7	7	7	14	14	1.4	14
ARGENTINA	21	14A	14	14	14	7	14	21	21	21A	21	21
AUSTRALIA	21	14	14	14	7	7	7	7	7	7	14A	21
CANAL ZONE	21A	21	14	14	7A	7	14	14	14	21	21	21
ENGLANO	14	14	7A	7	7	7A	14	14	21	21	14A	14
HAWAII	21	14	14	14	7	7	7	14	14	14	21	21
INDIA	14	14	14	7B	7B	7B	14	14	14	14	14	14
JAPAN	14	14	14	7B	7B	7B	78	148	14	14	14	14
MEXICO	14A	14	14	7A	7	7	7A	14	14	14A	21	21
PHIL IPPINES	14	14	14	7B	7B	78	78	148	14	14	14	14
PUERTO RICO	14A	14A	14	7A	7	7	14	14	14	14	14A	14A
SOUTH AFRICA	14	78	78	14	14	14	14/	21	21A	21A	21	14
U S. S. R.	14	14	7	7	7	14	14	14	14	14	14A	14
WEST COAST	21	14A	14	14	7	7	7	- 14	14A	14A	21	21

CENTE	AL	-	Uľ	J IE	ΕL	,	21	A	13	•	IC) :
ALASKA	14	14	14	14	7	7	7	7	14	14	14	1.
ARGENTINA	21	14A	14	14	14	2	14	14	21	21A	21	2
AUSTRALIA	21	14	14	14	7A	7	7	7	7	_ 7	I 4A	2
CANAL ZONE	21A	21	14	14	7A	7	14	14	14	21	21	2
ENGLANO	14	14	7	7	7	7	14	14	14A	14A	14	1.
HAWAII	21	144	14	14	14	7	7	14	14	21	21	2
INOIA	14	14	14	78	7B	7B	78	148	14	14	14	1.
JAPAN	14	14	14	14	7B	7B	78	148	14	14	14	1.
MEXICO	14	14	7A	7	7	7	7	1A	14	14	14A	14
PHILIPPINES	14	14	14	148	78	7B	78	7B	_14	14	14	1
PUERTO RICO	21	21	14	14	7	7	14	14	14	14	IJA	14
SOUTH AFRICA	14	71	7.5	78	78	148	14	14	14	148	14A	1.
U. S. S. R.	14	14	1	7	7	7R	148	14	14	14	14	1

WESTE	RN		UN	ĪĪ	EC)	ST	ΑТ	E	S	TC) :
ALASKA	14	1.4	14	14	7	7	7	7	14	14	14	14
ARGENTINA	21	14A	1.4	14	1.1	7	14	13	21			21
AUSTRALIA	21A	21	21	14	14	14	14	14	7	7	14A	21
CANAL ZONE	21A	21	74	14	7A	7	7	14	14	TJA	21	21
ENGLANO	14	14	1	7	7	7	7	14	15	14	14	14
HAWAII	21A	21	21	13	14	14	14	14	14	21	21	21/
INDIA	14	1.5	1.4	14	148	7B	7B	7B	14	14	14	1.
JAPAN	144	13	1.4	14	14	148	7B	14	14	14	14	14
MEXICO	14A	13	1.4	7A	7	7	7	14	14	14A	21	14/
PHILIPPINES	134	14	14	13	14	148	7B	78	14	14	14	1.
PUERTO RICO	21	21		14	7	7	7A	14	21	21	21	2
SOUTH AFRICA	14	78		78	78	78	78	14	14	13	14A	1.
U. S. S. R.	14	14	7	7	7	78	78	14B	14	14	_	1:
EAST COAST	21	IJA	14	14	7	7	7	1.1	144	1.14	21	2

A = Next higher frequency may also be useful. B = Difficult circuit this period.

First letter = night waves. Second = day waves.

G = Good, F = Fair, P = Poor, * = Chance of solar flares.

= Chance of aurora.

NOTE THAT NIGHT WAVE LETTER NOW COMES FIRST.

SUN	MON	TUE	JULY	THU	FRI	SAT
				1 _{G/G}	2 _{G/G}	3 _{F/F}
4 _{F/G}	5 _{G/G}	6 _{G/G}	7 _{F/F}	8 _{F/G}		10 _{F/G}
11 _{F/F}	12 _{F/G}	13 _{G/G}	14 _{G/G}	15 _{F/F} .	16 _{P/F*}	17 _{F/G}
18 _{F/G} .	19 _{P/F*}	20 _{F/G}	21 _{G/G}	22 _{G/G}	23 _{G/G}	24 _{F/G}
25 _{F/G}	26 _{G/G}	27 _{G/G}	28 _{G/G}	29 _{G/G}	30 _{G/G}	31 _{G/G}

New Yaesu FT-102 Series Transceiver of Champions!



The long-awaited new generation of Yaesu HF technology has arrived! New research in improved receiver filtering and spectral purity is brought to bear in the competition-bred FT-102, the HF transceiver designed for active Amateurs on today's intensely active bands!

Unique Cascaded Filter System

The FT-102 utilizes an advanced 8.2 MHz and 455 kHz IF system, capable of accepting as many as three filters in cascade. Optional filters of 2.9 kHz,1.8 kHz, 600 Hz, and 300 Hz may be combined with the two stock 2.9 kHz filters for operating flexibility you've never seen in an HF transceiver before now! All New Receiver Front End

Utilizing husky junction field-effect transistors in a 24 volt, high-current design, the FT-102 front end features a low-distortion RF preamplifier that may be by-passed via a front panel switch when not needed.

IF Notch and Audio Peak Filter

A highly effective 455 kHz IF Notch Filter provides superb rejection of heterodynes, carriers, and other annoying interference appearing within the IF passband. On CW, the Audio Peak Filter may be switched in during extremely tight pile-up conditions for post-detection signal enhancement.

Variable IF Bandwidth with IF Shift

The FT-102's double conversion receiver features Yaesu's time-proven Variable Bandwidth System, which utilizes the cascaded IF filters to provide intermediate bandwidths such as 2.1 kHz, 1.5 kHz, or 800 Hz simply by twisting a dial. The Variable Bandwidth System is used in conjunction with the IF Shift control, which allows the operator to center the IF passband frequency response without varying the incoming signal pitch.

Wide/Narrow Filter Selection

Depending on the exact combination of optional filters you choose, a variety of wide/narrow operating modes may be selected. For example, you may set up 2.9 kHz in SSB/WIDE, 1.8 kHz in SSB/NARROW, then select 1.8 kHz for CW/WIDE, and 600 Hz or 300 Hz for CW/NARROW. Or use the Variable Bandwidth to set your SSB bandwidth, and use 600 Hz for CW/WIDE and 300 Hz for CW/NARROW! No other manufacturer gives you so much flexibility in selecting filter responses!

Variable Pulse Width Noise Blanker

Ignition noise, the "Woodpecker," and power line noise are modern-day enemies of effective Amateur operation. The FT-102 Noise Blanker offers improved blanking action on today's man-made noise sources (though no blanker can eliminate all forms of band noise) for more solid copy under adverse conditions.

Low Distortion Audio/IF Stage Design

Now that dynamic range, stability, and AGC problems have been largely eliminated thanks to improved technology, Yaesu's engineers have put particular attention on maximizing intelligence recovery in the receiver. While elementary filter cascading schemes often degrade performance, the FT-102's unique blend of crystal and ceramic IF filters plus audio tone control provides very low phase delay, reduced passband ripple, and hence increased recovery of information.

Heavy Duty Three-Tube Final Amplifier

The FT-102 final amplifier uses three 61468 tubes for more consistent power output and improved reliability. Using up to 10 dB of RF negative feedback, the FT-102 transmitter third-order distortion products are typically 40 dB down, giving you a studio quality output signal.

Dual Metering System

Adopted from the new FT-ONE transceiver, the Dual Metering System provides simultaneous display of ALC voltage on one meter along with metering of plate voltage, cathode current, relative power output, or clipping level on the other. This system greatly simplifies proper adjustment of the transmitter.

Microphone Amplifier Tone Control

Recognizing the differences in voice characteristics of Amateur operators, Yaesu's engineers have incorporated an ingenious microphone amplifier tone control circuit, which allows you to tailor the treble and bass response of the FT-102 transmitter for best fidelity on your speech pattern.

RF Speech Processor

The built-in RF Speech Processor uses true RF clipping, for improved talk power under difficult conditions. The clipping type speech processor provides cleaner, more effective "punch" for your signal than simpler circuits used in other transmitters.

VOX with Front Panel Controls

The FT-102 standard package includes VOX for hands-free operation. Both the VOX Gain and VOX Delay controls are located on the front panel, for maximum operator convenience.

IF Monitor Circuit

For easy adjustment of the RF Speech Processor or for recording both sides of a conversation, an IF monitor circuit is provided in the transmiter section. When the optional AM/FM unit is installed, the IF monitor may be used for proper setting of the FM deviation and AM mic gain.

WARC Bands Factory Installed

The FT-102 is factory equipped for operation on all present and proposed Amateur bands, so you won't have to worry about retrofitting capability on your transceiver. An extra AUX band position is available on the bandswitch for special applications.

Full Line Of Accessories

For maximum operating flexibility, see your Authorized Dealer for details of the complete line of FT-102 accessories. Coming soon are the FV-102DM Synthesized VFO, SP-102 Speaker/Audio Filter, a full line of optional filters and microphones, and the AM/FM Unit.

Price And Specifications Subject To Change Without Notice Or Obligation





"DX-traordinary."



Superior dynamic range, auto. antenna tuner, QSK, dual NB, 2 VFO's, general coverage receiver.

The TS-930S is a superlative, high performance, all-solid state, HF transceiver keyed to the exacting requirements of the DX and contest operator. It covers all Amateur bands from 160 through 10 meters, and incorporates a 150 kHz to 30 MHz general coverage receiver having an excellent dynamic range.

Among its other important features are, SSB slope tuning, CW VBT, IF notch filter, CW pitch control, dual digital VFO's, CW full break-in, automatic antenna tuner, and a higher voltage operated solid state final amplifier. It is available with or without the AT-930 automatic antenna tuner built-in.

TS-930S FEATURES:

* 160-10 Meters, with 150 kHz - 30 MHz general coverage receiver.

Covers all Amateur frequencies from 160-10 meters, including new WARC, 30, 17, and 12 meter bands, on SSB, CW, FSK, and AM. Features 150 kHz - 30 MHz general coverage receiver. Separate Amateur band access keys allow speedy band selection. UP/DOWN bandswitch changes in 1-MHz steps. A new, innovative, quadruple conversion, digital PLL synthesized circuit provides superior frequency accuracy and stability, plus greatly enhanced selectivity.

Excellent receiver dynamic range. Receiver two-tone dynamic range, 100 dB typical (20 meters, 500 Hz CW bandwidth, at sensitivity of 0.25 µv, S/N 10 dB). provides the ultimate in rejection of IM distortion.

All solid state, 28 volt operated final amplifier.

The final amplifier operates on 28 VDC for lowest IM distortion. Power input rated at 250 W on SSB, CW, and FSK, and at 80 W on AM. Final amplifler protection circuit with cooling fan, SWR/Power meter built-in.

Automatic antenna tuner, built-in. Available with AT-930 antenna tuner builtin, or as an option. Covers Amateur bands 80-10 meters, including the new WARC bands. Tuning range automatically

pre-selected with band selection to minimize tuning time. "AUTO-THRU" switch on

CW full break-in.

CW full break-in circuit uses CMOS logic IC plus reed relay for maximum flexibility. coupled with smooth, quiet operation. Switchable to semi-break-in.

Dual digital VFO's.

10-Hz step dual digital VFO's include band information. Each VFO tunes continuously from band to band. A large, heavy, flywheel type knob is used for improved tuning ease. Other features: T.F. Set switch allows fast transmit SSB monitor c frequency setting for split-frequency opera tions. A=B switch for equalizing one VFO frequency to the other. VFO "Lock" switch provided. RIT control for ±9.9 kHz receive frequency shift.

Eight memory channels.

Stores both frequency and band information. VFO-MEMO switch allows use of each memory as an independent VFO, (the original memory frequency can be recalled at will), or as a fixed frequency. Internal Battery memory back-up, estimated 1 year life. (Batteries not Kenwood supplied).

Dual mode noise blanker ("pulse" or "woodpecker").

NB-1, with threshold control, for pulse-type noise. NB-2 for longer duration woodpecker" type noise.

SSB IF slope tuning.

Allows independent adjustment of the low and/or high frequency slopes of the IF passband, for best interference rejection.

CW VBT and pitch controls. CW VBT (Variable Bandwidth Tuning) control tunes out interfering signals. CW pitch controls shifts IF passband and simultaneously changes the pitch of the beat frequency. A "Narrow/Wide" filter selector switch is provided.

IF notch filter.

100-kHz IF notch circuit gives deep. sharp, notch, better than -40 dB.

Audio filter built-in. Tuneable, peak-type audio filter for CW.

AC power supply built-in.
120, 220, or 240 VAC, switch selected (operates on AC only).

Fluorescent tube digital display. Fluorescent tube digital display has analog type sub-scale with 20-kHz steps. Separate 2 digit display indicates RIT frequency shift.

RF speech processor. RF clipper type processor provides higher average "talk-power," plus improved intelligibility. Separate "IN" and "OUT" front

panel level controls.

One year warranty. The TS-930S carries a one year limited warranty on parts and labor.

SSB monitor circuit, 3 step RF attenuator, VOX, and 100-kHz marker.

Optional accessories:

- AT-930 automatic antenna tuner. SP-930 external speaker with selectable audio filters
- YG-455C-1 (500 Hz) or YG-455CN-1 (250 Hz) plug-in CW filters for 455-kHz IF.
- YK-88C-1 (500 Hz) CW plug-in filter for 8.83-MHz IF
- YK-88A-1 (6 kHz) AM plug-in filter for 8.83-MHz IF
- MC-60 (S-8) deluxe desk microphone with UP/DOWN switch.
- TL-922A linear amplifier.
- SM-220 station monitor.
- . HC-10 digital world clock
- HS-6, HS-5, HS-4 headphones.

More information on the TS-930S is available from all authorized dealers of Trio-Kenwood Communications 1111 West Walnut Street Compton, California 90220





Specifications and prices are subject to change without notice or obligation.