OUR 25th ANNIVERSARY YEAR! March 1985 \$3.00 Canada \$2.50 USA Amateurs

A CWC/P Publication

International Edition

Special Report: Volunteer Examiners

HAM-DAY '85— Are You Ready?

Issue #294

Ten Million Resistors: The Incredible Digiohm

PRIVATE EARTH STATIONS

ICOM HF Transceiver



The Standard of Excellence in HF Base Stations

The IC-751 is the most advanced transcelver available today. It's a competition grade ham receiver, a 100KHz to 30MHz continuous tuning general coverage receiver AND a full-featured all mode solid-state ham band transmitter. The IC-751 also covers the new WARC bands, MARS frequencies, and is AMTOR compatible.

Important Standard

Features. Compare these important standard features in this "top of the line" base station:

100KHz – 30MHz Receiver
105dB dynamic range
QSK — full break-in CW

- FM Mode Standard
 - High-grade FL-44A 455KHz SSB filter
 - 32 tunable Memories with lithium battery backup
 - 100% Duty Cycle Transmitter
 - Passband Tuning
- 12V DC operation
- Adjustable AGC
- Adjustable Noise Blanker
- RIT/XIT with separate readout
- IC-HM12 Microphone with
- Up/Down Scan
- Continuously adjustable transmit power

Options. IC-EX310 speech synthesizer, internal IC-PS35 power supply, external IC-PS15 or IC-PS30 system supply, IC-SM8 two-cable desk mic, IC-SM6 desk mic, RC-10 external controller, and a variety of filters.

FILTER SPECIFICATIONS

Filter	Model	Center Freq. (KHz)	-6dB (KHz) Width
STANDARD FI	TERS		
AM Ceramic	CPW 455 IT	455	6.0
SSB (PBT) XTAL	FL-30	9011.5	2.3
FM Filter	9MISA	9011:5	15 (-3d0)
SSB Narrow (Hygrade Crystal)	FL-44A	455	2.4
OPTIONAL FIL	TERS		
CW Narrow	FL-52A	455	0.500
CW Narrow	FL-53A	455	0.250
SSB Wide	FL-70	9011.5	2.8
CW Narrow	FL-32	9010.6	0.500
CW Narrow	FL-63	9010.6	0.250
AM	FL-33	9010.0	6.0
division in which the rest of the local division in which the rest of the local division is not the local division in which the local division is not the local division in the local division is not the local division in the local division is not the local division in the local division is not the local division in the local division is not the local division in the local division is not the local division in the local division is not the local division in the local division is not the local division in the local division is not the local division in the local division in the local division is not the local division in the local division in the local division is not the local division in the local division in the local division is not the local division in the local division in the local division is not the local division in the local division in the local division is not the local division in the local division is not the local division in the local dine	other Designation of Street, or other	Statement Statement	The other Designation of the local division of the local divisiono

274

Operating From 12V, the IC-751 is also available with an optional internal AC power supply, the IC-PS35...for the winning edge in field day competition.



The IC-751 provides superior performance for all amateur radio operators...from novice to extra class. See the IC-751 at your local ICOM dealer.



Now with a ONE YEAR Warranty!

ICOM America, Inc., 2380-116th Ave NE, Bellevue, WA 98004 / 3331 Towerwood Drive, Suite 307, Dallas, TX 75234 All stated specifications are approximate and subject to change without notice or obligation. All ICOM radios significantly exceed FCC regulations limiting spurious emissions. 751185

6 STORE BUYING POWER



RECEIVE FREE YOUR CHOICE OF

2 MTR HANDHELD REG \$229.99



YOUR CHOICE OF





MODEL	BAND	PRE-	INPUT	OUTPUT	PWR	SALE	
A1015	6M	Yes	10W	150W	20A	\$249	
B23S	2M	No	2W	30W	5A	\$79	
B215	2M	Yes	2W	150W	22A	\$259	
B108	2M	Yes	10W	BOW	10A	\$159	
B1016	2M	Yes	10W	160W	20A	\$249	
B3016	2M	Yes	30W	160W	17A	\$199	
C22 A	220	Yes	2W	20W	5A	\$89	
C106	220	Yes	10W	60W	10A	\$179	
	the second se	the second se	and the second s				

BELDEN + BENCHER + BIRD + BUTTERNUT + GILFER + HAL + HUSTLER + HY GAIN + ICOM + MIRAGE + NYE + PALOMAR + ROHN + SHURE + Prices specifications, descriptions subject to change without notice. Calif. and Arizona residents please add sales tax

COM DAY APRIL 13 We Hold the Lion

KENWOOD YAESU DICON

HF TRANSCEIVERS

TS-930S HF Transceiver CALL With General Coverage Receiver Optional Automatic Antenna Tuner

TS-430S HF Transceiver SUPER SPECIAL With General Coverage Reciever



TS-830S Transceiver CALL 160-10 Meter With Power Supply

TS-530SP 160-10 Meter XCVR CALL With Power Supply & Notch Filter

RECEIVERS

R-2000, R-600, R-1000, R-11 ... CALL General Coverage Receivers

VHF/UHF



TR-7950/7930 2-meter Mobile Units, 45 or 25	CAL Watt
TR-9130 2m Aii-mode, 25 Watts	CAL
TS-711A/TS-811A All-mode Transceivers	CAL



FT 757 HF XCVR with mic . 769.95 with General Coverage RCVR includes CW keyer, AM/FM, CW filter

SPECIAL 510.95 FT 77 with mic Compact HF XCVR

AC Power Supply, Full Break-in CW. SSB/AM/FM/FSK, Speech Processor

SWL RECEIVER NEW FRG 8800 SWL Receiver CALL

FRG 7700 Receiver ... Closeout 390.00 VHF Converters, Active Antennas available

HANDHELDS

FT 209RH 2m HT Intro Special ... 299.95 All accessories in stock

VHF/UHF

NEW FT 270RH 2m, 45-watt CALL Very small mobile rig NEW FT 2700HF 25-watt CALL Dual-band 2m and 440



HANDHELDS

IC 02AT 2m HT, 10 Memories CALL IC 04AT 440 HT/Touchtone CALL IC 2AT 2m HT/Touchtone 199.95 IC 3AT 220 MHz HT/Touchtone 229.95

SWL RECEIVERS General Coverage Receiver

VHF TRANSCEIVERS



IC 271A .599.00 All-mode 2m Transceiver

IC 290H 25-wt all-mode 2m XCVR 479.95

HF TRANSCEIVERS



IC 745 759.95 CARACTELIC DE LE CARA HF XCVR/Gen Cov RCVR

IC 751 HF XCVR/Gen Cov RCVR 1179.00

ST 142 Handheld	249	9
STLC Leather Case with Strap	.34	9
SM3 Speaker Mic	.34	5

LOOK FOR US

AT DAYTON

AND CHARLOTTE

KDK FM 2033 2m 25-watt 259.95



259.95 2591 2m Synth Handheid Satellite Station for Oscar 10 TRITON 425 HF Amp 1.5kW CALL


SCANNERS

REGENCY

New MX4000 mobile 30-900 MHz Call HX1000 20-ch Handheld. New HX2000 Handheld 120-900 MHz Call R1050 10-ch, 6-band Special 99 95 MX3000 30-ch, 6-band mobile 179.95 MX5000 20-ch 25-512 MHz cont 357.95

BEARCAT

260 16-ch mobile 259.95 2020 40-ch/aircraft 289.95



n Prices

MPT 3100 Message Processor 2199.95 ST 6000 RTTY Demodulator 620.95 CT 2200 Communications Term 799.95 KB 2100 Keyboard for CT 22-0 145.95 746.95 CWR 6850 Telereader . 214.95 CRI 100 RTTY/CW Interface CRI 200 RTTY/CW Interface 259.95

HARDWARE

MFJ 1224 with MFJ C-64/V-20	Soft 79.95
MFJ 1229	CALL
Kantronics Interface II	210.95
AEA CP4 Interface	179.95

PACKAGES

Microlog AIR-1 Vic-20/C-64 179.95 AEA CP1 for Vic-20/C-64 209,95 AEA Microamtor Patch MAP-64 119 95

SOFTWARE

Kantronics Hamtext

Kantronics Hamsoft/Amtor Vic-20, C-64, TRS-80 color, Atari 69,95

Kantronics Hamsoft Vic-20, Apple, Atari, TRS-80C, TI-99 CALL

Microlog Air Disk Vic-20 and C-64 Disk Cartridge	
AEA MBA Text Vic-20 or C-64 MBA-tor 64 Marstext Vic-20 or C-64	
Dr. DX by AEA	139.95
HAIII Amateur	

2m or 70cm mobile or base station

HANDHELDS

TR-2600A 2m FM Transceiver CALL With memories, LCD, scan

TH-21A, 21AT / TH-41A, 41AT CALL 2m/70cm Ultra-compact FM Transceiver

ANTENNAS

CUSHCRAFT

A3 3-element 10-15-20m	
A4 4-element 10-15-20m	275.95
R3 10-15-20m Vertical	
214B SSB/214FB FM 2m Br	ormers 75.95
ARX-28 2m Ringo Ranger	
A3219 2m Boomer	

KLM

KT34A 4-element 10-15-20m	.334.95
KT34XA 6-element 10-15-20m .	479.95
2m-11X 11-element 2m	59.95
2m-16LBX 16-element 2m	91.95

MOSLEY

CL-33 3-element	Triband Beam	265	.95
TA-33 3-element	10-15-20m	.239	.95
Pro 37 7-element	10-15-20m	465	95

HUSTLER

5-BTV 10-80m Vertical	with 30m	124.95
5-BTV 10-80m Vertical		104.95
MOBILE RESONATORS	Standard	Supe
10 and 15 meter	10.95	.16.93
20 meters	14.50	20.85
30 and 40 meters	16.95	22.95
75 meters	18.95	34.95

HY-GAIN (Limited Stock)

391S TH7DX 7-ele 10-15-20m . 446.95 393S TH5DX 5-ele 10-15-20m ... 386.95 Order Hy-Gain tower, Hy-Gain antenna, & Hy-Gain rotor - get free shipping on all.

MORE ANTENNAS

AEA Isopoles	CALL
AVANTI HM 151.3G 2m on-glass	.30.95
LARSEN LM-150 5/8 Mag Mount	.38.95
MINIQUAD HQ-1	139.95
BUTTERNUT HF6V 10-80m Vert .	114.95
FOR OSCAR by Cushcraft & KLM	CALL

FT 726R For 2m .779.95 (Optional modules for 6m, 430,440 MHz) Great for Satellite Work



Self-supporting towers:

HBX40 40-feet with Base	201,60
	276.20
HBX56 56-feet with Base	356.40
HDBX40 Higher load with Base	253.95
HDBX48 Higher load with Base	344.30
Other BX, HBX, HDBX in st	ock

Guyed foldover towers:

FK2558 58-feet, 25G	891.00
FK4554 54-feet, 45G	1254.00
Other sizes at similar sa	vings.
Foldovers shipped freigh	t paid.
10% higher west of the F	lockies.
and a state of the state of the state of the state of the	

Straight Sections:

20G Straight Section	
25G Straight Section	
45G Straight Section	

Complete Tower Packages ... CALL



CABLE BY SAXTON RB213 Mil Spec 29ª/ft RG8/U Foam 95% Shield 25*/tt 8-wire Rotator 2 #18, 6 #22 174/11

Mini-8	95% Shield		13*/ft
CAB	LEWAVE	HARDLI	NE Call

C 730 8-band XCVR with Mic. 549.95

MARINE

M12 12-ch Programmable HT 219.95 M2 76-channel Synthesized HT _261.95 M80 25-watt all-channel Scanner 387.26

ACCESSORIES

BENCHER PADDLES

ASTRON POWER SUPPLY 49.95 RS20M RS7A 104.95 .69.95 **RS35M** 149.95 RS12A RS20A . 88.95 VS20M 124.95 132.95 VS35M RS35A 169.95

AEA KEYERS

CK-2 Contest Keyer	146.95
MM-2 Morsematic Keyer	169.95

TELEX HEADPHONES

RS50A. 189.95 RS50M

Procom	250	Headset/	Mic	 .99.95
Procom	450	Headset/	Mic _	 .45.95

MFJ PRODUCTS

B & W

375 6-position	Coax	Switch	22.50
376 5-position	Coax	Switch	22.50
425 1 kW Low	Pass	Filter	25.50

DAIWA/MCM/J.W. MILLER CN-520/CN-540 Meters 59.95/69.95 CN-620B/CN-630 Meters106.00/126.00 CN-720B 2kW HF Watt Meter 120.00 CNW-419 Antenna Tuner 500 W . 174.95

AMPHENOL

Connectors of all kinds in stock ____CALL

ROTATORS

Alliance HD73	94.95
Kenpro KR500 Elevation Rotator	185.95
Hy-Gain Ham IV	220.05
Hy-Gain Tailtwister T ^a X	265.95
Hy-Gain CD45II	138.95
Hy-Gain Heavy-dauy 300	515.95
Buy an HF Beam and get an HD7:	3 for \$89

210XL 205.95 347.00 300 50-ch scanner/aircraft

SONY RECEIVERS

2002 SWL R	eceiver	209.95
4800 SWL R	eceiver	66.00
7600A SWL	Receiver.	139.95

AMPLIFIERS

TOKYO HY-POWER

HL30V 2m Amp 2-30 FM 59.95

DAIWA

LA-2035 2m Amp, 2 in, 30 out 68.95 LA-2035R 2m Amp with preAmp 74.95

MIRAGE

209.95

Call

B1016 2m Amplifier 10-160 ... 242.95 B3016 2m Amplifier 30-160 199.95 D1010 10-100 Amp for 430-50 ... 269.95 D1010N UHF Amp/N connectors 279.95 B215 2m Amp: 2 in, 150 out _____245.95 A1015 6m Amp: 10 in, 150 out 235.95

AMERITRON HF AMPS

AL80	1200 watt.	589.	95
AL84	HF Amp 160-15	 389.	95

KENWOOD TL922 2kW CALL

AMP SUPPLY

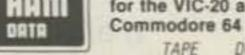
VOCOM AMPLIFIERS

2 watts in, 30 watts out 2m Amp . . . 67,95 2 watts in, 120 watts out 2m Amp 159.95 200mW in, 30 watts out 2m Amp 78.95

ETO Alpha linear amps available Call

ICOM SPECIAL

Icom 502 6m Transceiver for SSB/CW Special - 169.95



	TAPE	DISK
Contest Log	18.95	29.95
Intenna Design	9.95	12.95
Computer Morse	9.95	12.95
Propagation Chart	18.95	21.95
Super Log IV		23.95



13646 Jefferson Davis Highway Woodbridge, Virginia 22191 Information & Service: (703) 643-1063

Store Hours: MWF: Noon-8 p.m. TTh: 10 a.m. - 6 p.m. Sat: 10 a.m. - 4 p.m.

Order Hours: M-F 9 a.m. -7 p.m. Saturday 10 a.m. -4 p.m.

Send 3 20* stamps for a fiver. Dealer Inquiries Invited




Davis & Jackson Road, P.O. Box 293 Lacombe, Louisiana 70445 Information & Service: (504) 882-5355



Terms: No personal checks accepted. Prices do not include shipping. UPS COD lee: \$2.25 per package. Prices are subject to change without notice or obligation. Returns subject to a 15% restocking fee. All items are covered by the manufacturers' warranties.




For Orders and Quotes Call Toll Free: 800-336-4799 Virginia Orders and Quotes Call Toll Free: 800-572-4201



LK 500NT HF Amp no tune CALL

Our associate store



W. Sanger Green, our "Ancient Aviator" columnist in the 1970s, died Christmas Eve, 1984. We dedicate this TVRO issue to him. Satellites, Shuttle-types, other opportunities high above: I can't say for sure that Sanger ever thought about them when flying, when flying was risky in itself. I suspect he did.-JCB.

- **Never Say Die**
- QRX

14 TVRO Trivia

To those would-be satellite enthusiasts wondering which way is "up," W6SMJ offers the comfort of his years of experience in home satellite

26 All This and PCII!

Would you like a fully-programmable Morse keyboard that will balance your checkbook and play Sousa marches? Then read on!

28 Do Volunteer Examiners Work? A 73 Special Report

- What? 10
- Letters 52
- Barter 'N' Buy 54
- **Be My Guest** 55
- **Special Events** 57
- Review 60
- 63, 71, 91 Ham Help
- Contests 64
- **RTTY Loop** 66
- 67 Fun!
- **Satellites** 68
- **New Products** 72
- 73 International 84
- **Dealer Directory** 94
- Propagation 94

34 The Incredible Digiohm

How to put ten million resistors in the palm of your hand? Build the ultimate substitution box.....Rich

38 **Speech!** Speech!

Here's a talking repeater controller that you can build in no time at all. It gives a whole new meaning to the word "vox"!.....WA4TEM

44 So Why Do They Call It Wireless?

One easy antenna. Five hot bands. Need we say more?

WA8JXE

48 **Cheap Heath Help**

Is your HW-101's offset off? Try this four-dollar fix. Without it, you're being

Editorial Offices: Pine Street, Peterborough NH 03458, phone: 603-924-9471. Advertising Offices: Elm Street, Peterborough NH 03458, phone: 603-924-7138. Circulation Offices: Elm Street, Peterborough NH 03458, phone: 603-924-9471. Manuscripts: Contributions in the form of manuscripts with drawings and/or photographs are welcome and will be considered for possible publication. We can assume no responsibility for loss or damage to any material. Please enclose a stamped, self-addressed envelope with each submission. Payment for the use of any unsolicited material will be made upon acceptance. All contributions should be directed to the 73 editorial offices. "How to Write for 73" guidelines are available upon request. US citizens must include their social security number with submitted manuscripts. Subscription Information: Rates: in the United States and Possessions: One Year (12 issues) \$24.97; Two Years (24 issues) \$38.00; Three Years (36 issues) \$53.00. Elsewere: Canada and Mexico-\$24.97/1 year only, U.S. funds. Foreign surface mail-\$44.97/1 year only, U.S. funds drawn on U.S. bank. Foreign air mail-\$79.97. To subscribe, renew or change an address: Write to Subscription Department, PO Box 931, Farmingdale NY 11737. For renewals and changes of address, include the address label from your most recent issue of 73. For gift subscriptions, include your name and address as well as those of gift recipients. For questions concerning your subscription and to place subscription orders, please call us toll free at 1-800-645-9559 between 9 am and 5 pm or write to 73, Subscription Department, PO Box 931, Farmingdale NY 11737. 73 for Radio Amateurs (ISSN 0745-080X) is published monthly by CW Communications/Peterborough, Inc., 80 Pine Street, Peterborough NH 03458. Second class postage paid at Peterborough NH 03458 and at additional mailling offices. Entire contents copyright © 1985, CW Communications/Peterborough. Inc. All rights reserved. No part of this publication may be reprinted or otherwise reproduced without written permission from the publisher. Microfilm Edition-University Microfilm. Ann Arbor MI 48106. Postmaster: Send address changes to 73, Subscription Services, PO Box 931, Farmingdale NY 11737, Nationally distributed by International Circulation Distributors.

W2NSD/1

NEVER SAY DIE


editorial by Wayne Green

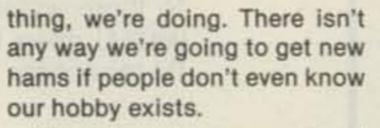
D-DAY

The recent demand by the ARRL Board that the General Manager increase the number of hams this year was indeed entertaining.

The fact is that amateur radio has gotten to be one of the better kept secrets in our country. Recent surveys have shown that those few people who think they've heard of amateur radio are confusing it with CB. It makes an old-time ham proud, right?

Okay, if we're going to get recruits into amateur radio, our first step is to help make the general public aware of what our hobby is-what, if any-





There have been occasional demonstrations of ham stations at fairs and malls, but those I've seen are long on hams sitting there doing incomprehensible things and short on involving the public in even the slightest way. Oh, we may offer to take and deliver a message for passing people, but when the message is delivered weeks later in garbled form, some of the impact of this approach is



ADVERTISING 1-800-441-4403

SALES MANAGER Jim Gray W1XU

ASSISTANT SALES MANAGER Nancy Ciampa

SALES REPRESENTATIVE Ross Kenyon KA1GAV

QSL OF THE MONTH

To enter your QSL, mail it in an envelope to 73, 80 Pine Street, Peterborough NH 03458, Attn: QSL of the Month. Winners receive a one-year subscription (or extension) to 73. Entries not in envelopes cannot be accepted. lost.

Ham exhibits tend to put emphasis on newer technology too—another confusing situation. How many of the general public will have even the faintest idea of what is going on as a ham RTTY printer clunks away, churning out paper or printer artwork? Phooey.

So let's get cracking on something more practical—a real live demonstration of amateur radio. And let's set this up for Sunday, March 24th, so we can all get involved at once. You could pass the word to some DX stations, asking them to be sure to be around on the 24th to help impress visitors to ham shacks all around our country.

Your job is to make sure that you get any friends or neighbors over on the 24th so you can demonstrate amateur radio to them. This may be on a DX band or over a repeater—either way you will have to explain what you are doing (hopefully in plain language) and then let them get on the air and talk with hams and other similar vis-

Continued on page 55

GRAPHIC SERVICES DIRECTOR Christine Destrempes MANUFACTURING MANAGER Susan Gross TYPESETTING MANAGER Dennis Christensen FILM PREP MANAGER Robert M. Villeneuve

PHOTOGRAPHY MANAGER Nathaniel Haynes GRAPHICS SERVICES SUPERVISOR Dawn Matthews

VICE PRESIDENT/GENERAL MANAGER Debra Wetherbee VICE PRESIDENT/FINANCE Roger Murphy ASSISTANT GENERAL MANAGER Matt Smith KA1IEI ASSISTANT TO VP/FINANCE Dominique Smith DIRECTOR OF CIRCULATION William P. Howard ASSISTANT CIRCULATION MANAGER Frank Smith

DIRECT AND NEWSSTAND SALES MGR. Raino Wirein

1-800-343-0728

DIRECTOR OF CREDIT SALES AND COLLECTIONS William M. Boyer

> PUBLISHER John C. Burnett

KENWOOD

pacesetter in amateur radio

Pocket-size performers! TH-21AT/41AT

Kenwood's advanced electronic technology brings you a new standard in pocket/handheld transceivers! The TH-21AT/41AT features a high impact molded case and is designed to deliver convenient, reliable performance in a package so small, it will slip into your shirt pocket! It measures only 57 (2.24) W x 120 (4.72) H x 28 (1.1) D mm (inch) and only weighs 260 g (0.57 lb) with batteries. In typical Kenwood fashion these transceivers provide superior transmit and receive performance.

Both the 2 meter and 70 cm versions deliver one watt R.F. output on HI power and 150 mW low, for really extended battery life! Functional design includes three digit thumb-wheel switch for easy frequency selection along with a built-in 5 kHz UP-Shift switch and repeater offset switch. (±600 kHz or simplex, 2m version and ± 5 MHz or simplex 70 cm version.) Both the 2 meter and 70 cm pocket/handheld transceivers are available in standard or 16-key autopatch DTMF encoder versions. Kenwood thread-loc antenna connector is also provided.

See your authorized Kenwood dealer and take home a pocket full of 2 m or 70 cm performance today!

Optional accessories:

- HMC-1 headset with VOX
- SMC-30 speaker microphone
- PB-21 Ni-Cd 180 mAH battery
- DC-21 DC power supply
- BT-2 battery case
- EB-2 external C manganese/ alkaline battery case
- SC-8 soft case for TH-21A/41A
- SC-8T soft case for
 - TH-21AT/41AT

KENWOOD

- TU-6 programmable sub-tone unit
- AJ-3 thread-loc to BNC female adapter

KENWOOD

A

B

C

D

TH-21AT

More information available from



authorized dealers of Trio-Kenwood Communications, 1111 West Walnut Street, Compton, CA 90220.

TH-21A/41A Standard versions.

> TH-21AT/41AT Specifications and prices are subject to change without notice or obligation

> > Se Kasa

MANBORINEW

KENWOOD

pacesetter in amateur radio

TR-9130

TR-9130 2 meter all mode The TR-9130 is a compacting that gives you 25 watts of RF power on all modes!! You can select your tuning steps from 100-Hz, 1-kHz, 5-kHz or 10-kHz. With six memories, you can program your favorite frequencles! (FM 1-5 Simplex or ±600-kHz offset, memory 6 non-standard offset, all six for simplex, any mode!) Dual digital VFO's, and transmit frequency tuning enhance OSCAB operations.

Internal battery back-up (9 V NI-Cd not Kenwood supplied) retains memories for approximately 24 hours, in case you operate mobile and base? Other convenient features

such as automatic band scan, squelch circuit for FM/SSB/CW,

tone switch, repeater reverse switch, CW semi break-in; sidetone, high performance noise blanker HI (25) LOW (5) power switch (FM/CW) RF gain control, and RIT circuit further enhance this expressive package!

Optional accessories:

- KPS-7A AC power supply.
 PS-20 AC power supply
 - (TR-9500 enity).
- BO-9A system base with memory back-up supply.

- · SP-120 external speaker.
- TK-1 AC adapter for memory back-up.
- SP-40 mobile speaker.
- SP-50 mobile speaker.
- · SW-100 A/B power meters.
- MC-55 Mobile Mic w/time-out timer.





- TR-9500 70 CM SSB/CW/FM transceiver
- Covers 430-440 MHz, in steps of 100-Hz, 1-kHz, 5-kHz, 25-kHz or 1-MHz
- * CW-FM HI 10 W, Low 1 W. SSB 10 W,
- Automatic band/memory scan.
 Search of selected 10-kHz

segments on SSB/CW.
 6 memory channels.

TW-4000A

TW-4000A FM "Dual-Bander" KENWOOD'S TW-4000A FM "Dual-Bander" provides new versatility in VHF and UHF operations, uniquely combining 2-m and 70-cm FM functions in one compact package, It covers the 2-m band (142,000-148,995 MHz), including certain MARS and CAP frequencies, and the 70-cm band (440,000-449,995 MHz), all in a package

only 6-3/8 W x 2-3/8 H x 8-9/16 D inches RF output power measures 25 watts on either band. The TW-4000A leatures a large, easy-to-read LCD display, front panel illumination for night operations, 10 memories with OFFSET recall and lithium battery backup. programmable memory scan, band scan in selected 1-MHz segments, priority watch function, common channel scan, dual digital VFO's, repeater reverse switch, GaAs FET front. ends, rugged die-cast chassis,

"beeper" through speaker, a mobile mount, and a 16-key autopatch UP/DOWN mic.

The new optional VS-1 voice synthesizer has everyone talking! A voice announces the frequency, band, VFO A or B, repeater offset, and memory channel number when these functions are selected.

Other TW-4000A optional accessories: VS-1 voice synthesizer, TU-4C

programmable two-frequency CTCSS encoder, KPS-7A fixed station power supply, SP-40 compact mobile speaker, SP-50 compact mobile speaker, MA-4000 dual-band mobile antenna with duplexor, MC-55 mobile microphone with timeout timer, and a SW-100B SWR/power meter.

More information on the TM-201A/TM-401A and TW-4000A is available from authorized dealers of Trio-Kenwood Communications 1111 West Walnut Street Compton, California 90220.

Specifications and prices are subject to change without notice or obligation



EDITED BY PERRY DONHAM KW10

Ham-Day '85

QRX.

MARK MARCH 24th on your calendar. That's H-Day, the day that every amateur in the United States will invite one person into his shack to demonstrate what ham radio is all about. Don't worry about shampooing the carpets or serving a five-course dinner, just ask someone over and make a few contacts. Whip out your hand-held and make a telephone call on the local autopatch. Chat across town or across the world, but be sure that somebody is there to watch and take part. ARS W2NSD/1 will be on the air from 1500 to 2100 UTC; look for us around 14.255 MHz or drop us a line and we can make a schedule for a contact. Use any mode and band you feel comfortable with, but please don't let your hobby down. Remember: March 24th. Pass it on.

Display Replay

KENWOOD TR-2500 OWNERS: Has your LCD turned a nice shade of black? If it has, Kenwood will mail you a free replacement display. Call the company at (213)-639-9000 The \$10 deposit will be refunded when you return your old PROMs.

Elmer Cited

TEACHING KIDS about ham radio has earned Peter Kemp KA1KD an award from the Connecticut Department of Education. Cited by the Commissioner of Education as "...an outstanding vocational practice, one worthy of emulation by other schools," Pete's course is taught during the school day and offers students the opportunity to learn the fundamentals of electronic communication, culminating in (you guessed it!) a Novice-class license. Pete says that he has Elmered hundreds of new Novices through the course, and that the state is evaluating the program for possible inclusion in the curriculum of every school in the state!

Hiss and Pop

FOR THOSE STALWARTS who still monitor the ten-meter band for signs of life, I have a very nice list of ten-meter beacon stations, compiled by Joe Gumino K2OLG, that can be yours for the price of an SASE. The list seems to be pretty complete, with about sixty stations spanning the range of 28.175 to 28.992 MHz. If you would like a copy, drop an SASE in the mail to 73 Magazine, 80 Pine Street, Peterborough NH 03458, Attn: 10m Beacon.



Peter Kemp KA1KD (right) receives the 1984 VIP Merit Award from Connecticut Commissioner of Education Dr. Gerald Tirozzi.

the Association. The repeater is used exclusively for DX spotting and contest announcements, and anyone within its threestate coverage area (PA, OH, and WV) is welcome to join in.

What's New?

SHAMELESSLY STOLEN from The Ground

and ask for Amateur Parts Supply.

Super Fly!

GOING TO DAYTON this year for the big Hamvention? Fred Maia W5YI reports that Piedmont Airlines is offering a 35% discount to hams flying to Dayton on Piedmont. The offer is good for a ten-day period centered on April 27, 1985, and is 35% off the normal coach rate—about as cheap as you can go without needing a parachute. To make a reservation, call (800)-334-8644 and ask Ellie Goforth for the W5YI Hamvention Special. Fred says that a lot of the credit for this great deal should go to Maurice Booth WD4RGU, who is the Customer Service Manager for Piedmont in Dallas. See you at the show!

GLB Update

PACKETEERS USING GLB TNCs, in particular those using them as digipeaters, should contact GLB for an update of their software. PK-1 software prior to version 3.5 will not digipeat multiple frames with multiple digipeaters; if a PK-1 is specified as part of a multi-repeater link, only the first frame in any transmission will be repeated. To get the update, send your PROMs or a \$10 deposit to GLB Electronics, 1952 Clinton Street, Buffalo NY 14206.

DXtra Special

"QRX" CONGRATULATIONS go out to Don McDaniel KJ3Q, the 1984 Outstanding DXer, as determined by the Western Pennsylvania DX Association. Don is an active member of the club and appears regularly on the 145.37-MHz repeater operated by



An ecstatic Wayne Albert KB3KV (right) presents the WPDXA Outstanding DXer Award to Don McDaniel KJ3Q.

Wave, newsletter of the St. Paul Radio Club, are a few items to round out every ham's shack:

•For those who keep blowing fuses, 30-Amp fuses marked "3 Amps."

•Antenna tower holes, in assorted sizes and depths. Why dig when you can buy a hole ready-made? The design has been improved by threading them—if you move, simply unscrew them and take them along!


•Antenna grease. One application is all that is needed—standing waves are lucky if they hang on lying down!

•Everett Dirksen lozenges. A fine product that makes SSB sound like AM. These lozenges provide a golden voice, as compared with the silver voice of the William Jennings Bryan lozenges sold by competitors.

Supplies are limited, so be sure to send your blank check today!

Big Picture

THE V/UHF ADVISORY COMMITTEE of the ARRL is soliciting comments on a proposed 13-cm band plan. The VUAC is trying to formulate a plan that will accommodate all of the current users of the band, as well as allow for future modes and techniques that may be developed. In addition, the VUAC is investigating the exchanges and procedures used in EME and



meteor-scatter communications, with an eye toward a standard system. Everyone's ideas are important, and you can contact the VUAC by writing Mark Wilson AA2Z, ARRL Headquarters, 225 Main St., Newington CT 06111.

outdone themselves with their latest venture! Engineers from the FCC New York District Office and Special Agents from US Customs raided Granada Electronics in Brooklyn, seizing over 2700 pieces of gear with an estimated value of one-half million dollars! The rigs included CB transceivers capable of operating on unauthorized frequencies and of using excessive transmitter power. The items were manufactured in the Far East and were allegedly imported into the US for illegal sale. In another action, Customs agents arrested Lawrence Wallach of LW Sales, Lynbrook, New York, for allegedly selling non-type-accepted CB transceivers which were illegally brought into the US. LW and Granada were the subject of a two-year Commission investigation into the importation and marketing of illegal equipment.

up in the future. The network, both realtime and store-and-forward, is growing fast." If you are working on a similar system, Hank would like you to get in touch with him at his Callbook address. Hank will also provide copies of MailBox-just mail him an 8" disk with return postage.

Voice From Above

LISTENING FOR THE SHUTTLE? The Goddard Amateur Radio Club at the NASA Goddard Space Flight Center in Greenbelt, Maryland, retransmits live audio from the Space Shuttle on nearly all STS missions. Pat Kilroy WD8LAQ explains that club station WA3NAN transmits on 3860, 7185, and 14295 kHz, starting about one hour before lift-off and ending about one hour after the Shuttle lands. Off times coincide with the astronauts' sleep periods.

Hello, Mr. Chip

MOTOROLA has finally released a longawaited member of its M68000 microprocessor family. The original MC68000, found in several micros currently on the market, uses 32-bit internal data representation but has only 16-bit-wide external buses. Motorola's new MC68020 fills the communications gap by providing full 32-bit-wide data streams, both inside and out. Incredibly, the chip can address up to 4 gigabytes of memory and runs around 3 million instructions per second (MIPs). What's really impressive is that all of this power has been condensed onto a die that's roughly 350 mils square! The processor is object-code-compatible with the rest of the 68000 family. What can you do with such a chip? All sorts of ham applications spring to mind. How about voice-recognizing repeaters? Or automatic phone-contesting stations? The price is reasonable-487 bucks-so be sure to buy a few extra for spares!

Space Aces

NASA SAYS "OK" to the planned ham-inspace flight of Dr. Tony England WOORE and John-David Bartoe W4NYZ coming up on April 17th. It sounds as if the astronauts are packing their entire shack for the tripin addition to the 2-meter rig used by Dr. Owen Garriott W5LFL, Tony and John-David will be carrying HF and SSTV equipment on board. The entire setup will be very flexible, allowing SSTV on ten and two meters, a two-meter to ten-meter repeater (similar to the OSCAR and RS transponders), and of course the 2-meter mode used on the W5LFL mission. The antenna to be used is an unusual design-a form of matching device will be used to excite the entire payload bay. Interestingly, both hams must apply for an FCC waiver for the mission, as only Extra-class licensees are eligible for space operation (both astronauts hold General-class tickets). Watch "QRX" for late-breaking ham-in-space news.

Fuzz Busters!

REMEMBER D&D, Inc., of Shelby, North Carolina? They were raided by Federal Marshals last year and faced fines of up to \$10,000 for distributing illegal CB equipment. The raid netted nearly \$140,000 worth of gear. Well, the Feds have really

8 73 for Radio Amateurs • March, 1985

Hands Off

THE NEXT STEP toward an automatic message-delivery system has been made here in New England. Hank Oredson WORLI has added store-and-forward message handling to his popular Xerox 820-based packet bulletin-board software. The system allows a message left on one mailbox to be passed along until it reaches its intended recipient. According to Hank, "The distributed-message store-and-forward system is growing very rapidly. In the Boston area, K1BC, WØRLI, WB2OSZ, and KA1T are all using auto-forwarding. In Arizona, K7PYK is available, linked to W0RLI via HF. Other EASTNET mailboxes now on the air...include W3IWI and KS3Q in the Washington DC area, WB2MNF in New Jersey, and W1AW-4 in Newington. At least nine other stations should be coming

Oracle

COMING UP IN 73: In April you can take a sneak preview of the Dayton Hamvention, the radio amateur's Mecca. And May brings our annual spring antenna issue, packed with aerials of every shape and size, just in time for that antenna work you've been planning all winter. Of course, every issue is full of the kinds of things you've grown to appreciate in 73, and we'll be bringing in a few surprises during our 25th anniversary year just to keep you on your toes.

Kudos

SO MANY PEOPLE help make "QRX" happen each month, and it's always a pleasure to thank them. This month, help came from the W5YI Report, Westlink, Gateway, and numerous other hams who support this column with their cards and letters.

ICOM VHF Transceiver IC-271H



The Versatile 100 Watt 2 Meter Base System

For the ultimate in 2-meter communications, ICOM presents the IC-271H transceiver with a high dynamic range receiver and a 100 watt transmitter...And all the advanced functions of the latest CPU controlled radios.





Exceptional Standard Features:

- 143.800 148.199MHz, expandable for MARS operation
- 32 full-function Memories with lithium battery backup
- 100 Watts, fully adjustable on all modes
- Variable Tuning Steps, FM 5KHz and 1KHz; SSB 10Hz, 50Hz and 1KHz

- 32 built-in Subaudible Tones
- High Visibility Display
- S-Meter and Center Meter
- Scanning Systems Memories, Modes and Programmable Band
- IC-HM12 Microphone with Up/Down Scan
- 11¼"W x 4%"H x 12%"D

Optional Features. AG-25 switchable preamp, UT-15S CTCSS encoder/decoder (encoder is standard), IC-EX310 voice synthesizer, IC-SM8 two-cable desk mic and IC-SM6 desk mic. PLUS a variety of power supplies... IC-PS30 system power supply, IC-PS15 external or IC-PS35 internal power supplies.

-320

The IC-271A. The 25 watt IC-271A has the same outstanding featues as the IC-271H, including an internal power supply, IC-PS25.



See the IC-271A(H) and other fine ICOM equipment at your local ICOM dealer today.

First in Communications

ICOM

ICOM America, Inc., 2380-116th Ave NE, Bellevue, WA 98004 / 3331 Towerwood Drive, Suite 307, Dallas, TX 75234 All stated specifications are approximate and subject to change without notice or obligation. All ICOM radios significantly exceed FCC regulations limiting spurious emissions. 271H1084





News from the Publisher

Well, whether you call it H-Day or ham D-Day, Sunday, March 24, is shaping up to be quite a time for all hams. As you know, that's the day we're asking YOU PERSONALLY to do your small part to help ensure a strong and vibrant future for amateur radio.

The means, of course, is simple: You invite someone—anyone—into the shack for one hour to watch you operate and to catch the excitement. We're not talking about anything fancy or out of the ordinary on your part as far as preparations go. All it takes is something like, "Say, Chris, the 24th is National Ham-Day, when we invite people into our ham shacks to show them a little about ham radio. Thousands of people all over the country are going to be doing this and I wondered if you'd like to come over and be MY guest for a few minutes. I'd love to have you listen in on the action." That's all there is to it. And if Chris can't make it, try someone else.

By the way, while H-Day is a 73 idea, it's not a 73 project. It's YOUR project. So it doesn't matter whether you're pro-Wayne or anti-Wayne, pro-League or anti-League, pro-73 or anti-73. What matters is that you're PRO-AMATEUR RADIO. Let us and the other publications know how you make out, OK?

On another subject, we'd like to give a special mention to some of the fine, fine people we met or got reacquainted with during our recent trip to the Seattle area. The main event was the opening of ICOM's new headquarters and I'd like to tell you that the only thing we found classier than the opening ceremonies and reception and the building itself was the people who make things work at ICOM. So thanks, Bob Brunkow and Evelyn Garrison, and we'll end it right there. Too many people were too nice to us for me to even dare risking leaving someone out.


Our thanks, too, to Mike Lamb and George Buxton of AEA, Bill Nye of the William Nye Company, and Dale Osterud of C-Comm. They took time out from busy schedules to show us their facilities, show us the town, and show us that they're as dedicated to ham radio as you are. We do apologize to one person, though, whom we didn't have the chance to get together with: Bill Gosney KE7C, 73's great Awards and Contest Coordinator. Sorry, Bill—next time for sure.

Other news notes:

• If you're ever in the Bellevue WA area, stay at the Red Lion. It's not a world-class place—yet—but it's nice. One reason I think it's better than most, aside from the usual restaurants, atrium, and interior exterior elevators, is that I saw someone polishing a bench when it didn't need it. I couldn't believe it—I thought maybe it was showtime, guests—so I did your basic thirty-second sneak-around peek-around. This time, he was on his hands and knees cleaning the bottom side of a coffee-table top. Three stars, Red Lion/Bellevue, for having great people throughout; this guy, whoever he was, was not alone.

Who cares about Prem Krishna Gongaju? He claims to be the best editor/typesetter in the world. He's wrong, but we're lucky to have him anyway. He'll find some way to screw up this paragraph and say that we're prejudiced about Nepalese, but who cares?

Congratulations to Steve Jewett on his promotion from Assistant Managing Editor to Managing Editor. He worked his way up from the ranks, which is about the highest compliment I can give. He also will probably try to sandbag this page in some way—just to show who's boss.
Keep up the great work with all those cards and letters. We really appreciate your comments and suggestions, and we count on your Ideas to help us continue to make 73 better than it has ever been before. 73 isn't ours—it's yours. Tell us what you'd like to see.
Remember, the call is "CQ Ham-Day." Give it your best shot for one hour on one day and, again, let us know how you do!



Four presidents (left to right): Tokuzo Inoue JA3FA (ICOM), Dale Osterud W7GAB (C-Comm), Bill Nye W7DZ (Nye Co.), Mike Lamb N7ML (AEA).



73 for Radio Amateurs is a member of the CW Communications/Inc. group, the world's largest publisher of computer-related information. The group publishes 52 computer publications in 24 major countries. Nine million people read one or more of the group's publications each month. Members of the group include: Argentina's Computerworld/Argentina; Asia's The Asian Computerworld; Australia's Computerworld Australia, Australian Micro Computerworld, Australian PC World and Directories; Brazil's DataNews

and Micro-Mundo; China's China Computerworld; Denmark's Computerworld/Danmark and Micro Verden; Finland's Mikro; France's Le Monde informatique, Golden (Apple) and OPC (IBM); Germany's Computerwoche, Microcomputerwelt, PC Welt, Software Markt, CW Edition/Seminar, Computer Business and Commodore Magazine; Italy's Computerworld Italia; Japan's Computerworld Japan and Perso ComWorld; Mexico's Computerworld/Mexico and CompuMundo; Netherland's CW Benelux and Micro/Info; Norway's Computerworld Norge and MikroData; Saudi Arabia's Saudi Computerworld; Spain's Computerworld/Espana and MicroSistemas; Sweden's ComputerSweden, MikroDatorn, Min Hemdator and Svenska PC World; the UK's Computer Management, Computer News and Computer Business Europe; the US's Computerworld, HOT CoCo, InCider, Infoworld, MacWorld, Micro Marketworld, PC World, RUN, 73 and 80 Micro.

RECEIVE WEATHER CHARTS IN YOUR HOME! SPECIAL! While Supply Lasts-UNIDEN CR-2021 HF General Coverage

Receiver only \$95

plus \$5 s/h when

purchased with Weather

Chart Recorder Kit

You can DX and receive weather charts from around the world.

Tune in on free, worldwide government weather services. Some transmitting sites even send weather satellite cloud cover pictures!

You've heard those curious facsimile sounds while tuning through the bands - now capture these signals on paper!

Assemble ALDEN's new radiofacsimile Weather Chart Recorder Kit, hook it up to a stable HF general-coverage receiver, and you're on your way to enjoying a new hobby activity with many practical applications. Amateurs, pilots, and educators can now receive the same graphic printouts of high-quality, detailed weather charts and oceanographic data used by commercial and government personnel.

Easy to assemble — Backed by the ALDEN name.

For over 40 years, ALDEN has led the way in the design and manufacture of the finest weather facsimile recording systems delivered to customers worldwide. This recorder kit includes pre-assembled and tested circuit boards and mechanical assemblies. All fit together in a durable, attractive case that adds the finishing professional touch.

Buy in kit form and save \$1,000!

You do the final assembly. You save \$1,000. Complete, easy-to-follow illustrated instructions for assembly, checkout, and operation. And ALDEN backs these kits with a one-year limited warranty on all parts.

Easy to order.

Only \$995 for the complete ALDEN Weather Chart Recorder Kit. To order, fill out and mail the coupon below. For cash orders enclose a check or money order for \$995. Add \$5 for shipping and handling in the U.S. and Canada, plus applicable sales tax for CA, CO, CT, IA, MA, NY, WI. (Export price is \$1250 F.O.B. Westborough, MA. Specify 50 or 60 Hz.) To use your MasterCard or Visa by phone, call (617) 366-8851.

ALDENELECTRONICS

Washington Street, Westborough, MA 01581

NAME:	in the second doub at sold the
CALLSIGN:	
ADDRESS:	
CITY:	STATE: ZIP:
	oney order for \$995.00 and lling, plus applicable sales tax.
ACCOUNT # (ALL DIGITS)	
EXPIRATION DATE	
HADRIES - BINGS	and where the second markets on
SIGNATURE REQUIRED	

Spectrum Repeaters A Generation Ahead! Introducing The SCR2000X Microprocessor Controlled Repeater



The SCR2000X Microprocessor controlled repeater is the newest addition to the Spectrum Hi Tech Repeater Line. It combines the latest state of the art digital techniques with the best of Spectrum's highly refined RF technology to yield "The Ultimate Repeater"! Operating convenience and flexibility are emphasized without sacrificing traditional Spectrum reliability and ruggedness. Go with the world leader in Amateur Repeaters! Call or write today for details. Sold Factory Direct or through Export Reps. only. (Other Deluxe & Basic Repeaters Also Available.)

STANDARD FEATURES:

- Autopatch/Reverse Patch, W/0 & 1 Inhibit
- Dial Pulse Converter
- Autodialer
- Phone line & "over the air" command modes. Virtually all functions may be turned on/off remotely.
- Touch Tone Control of 'Timeout', 'Hang Time', Patch Timeout, TX Inhibit/Reset, Patch & Reverse Patch Inhibit/Reset, P.L. On/Off (w/optional P.L. board), etc.
- Up to 6 Auxiliary Functions. More with TTC300.
- Full 16 Digit Decoding with Crystal Controlled Decoder IC
- Touch Tone Mute
- Unique Courtesy tone
- Kerchunk Killer"
- Timeout Warning Tones

SCR77D Desktop/Portable Repeater

APPLICATIONS Ideal for low power local use Portable/Mobile at the scene of an Emergency Increase coverage at parades or other Public Service events "Mountaintopping" with battery pack Full Duplex Computer/Data Links Export Rural Telephone

Compact, Rugged
Self Contained
10W UHF. Built-in Duplexer
15W VHF External Dpxr.
Optional Autopatch & P.L.

1055 W. GERMANTOWN PK., DEPTS3

AC or 12 VDC Input

- Automatic CW ID & ID Command
- Remote Programming of 3 Timers for 2 different timing cycles, or No Time Out
- Microprocessor Memory 'Battery Backup'
- Autopatch AGC for constant levels
- Local Status Indication via 12 Function panel LED Display
- Front Panel Touchtone Pad for Local Control & Phone line access.
- Full Panel Metering: Rcvr. & Xmtr. functions plus Voltages & Currents

Export Orders Welcomed

- New-Improved: RCVR., UHF Xmtr., Power Supply!
- 30-75 Watt VHF & UHF Models
- 100-150 Watt Final Amps Available

SC200X Microprocessor Controller & Interface Boards also available. Same Features as above.

Repeater/Link Boards & Sub-Assemblies

These are professional "Commercial Grade" Units—Designed for Extreme New FL-4 UHF Environments (- 30 to 60° C.) Helical Resonators

All Equipment Assembled & Tested. For 10M, 2M, 220 MHz, & 450 MHz

MPLETE SHIELDED RCVR. ASSY.

/HF & UHF Receiver Boards SCR200A-VHF SCR450A-UHF

Totally Advanced Design!

- B Pole Front End Fltr. + wide dynamic ange-reduces overload, spurious Resp. & intermod.
- Sens. 0.25 µV/12dB SINAD typ.
- Sel -6dB @ ± 6.5 KHz. -130dB @ ± 30KHz. (8 Pole Crystal + 4 Pole Ceramic Fitrs.
- S Meter', Discriminator & Deviation Mtr. Outputs!
- Exc. audio quality! Fast squelch! w/0.0005% Crystal. ("Super Sharp" IF Fitr. also avail.)

Complete Receiver Assemblies

Rcvr. Bd. mounted in shielded housing. Completely asmbid & tested, w/F.T. caps. SO239 conn.



FL-6 Rcvr. Front-End Preselector

- 6 Hi Q Resonators with Lo-Noise Transistor Amp (2M or 220) MHz).
- e Provides tremendous rejection of "out-of-band" signals w/ out the usual loss! Can often be used instead of large expensive cavity filters
- Extremely helpful at sites with many nearby VHF transmiters to "filter-out" these out-of-band signals



IMPROVED SCT410B TRANSMITTER ASSY.

SCT110 VHF Xmtr/Exciter Board

- 10 Wts. Output 100% Duty Cycle!
- Infinite VSWR proof
- True FM for exc. audio quality
- Designed specifically for continuous rptr service. Very low in "white noise."
- Spurious .70 dB. Harmonics 60 dB
- With .0005% xtal.

 BA-30 30 Wt. Amp board & Heat Sink, 3 sec. L.P. filter & rel. pwr. censor.


BA75 75 Wt. unit also available.

SCT110 Transmitter Assembly SCT110 mounted in shielded housing Same as used on SRC1000

- Completely assmbld. w/F.T. caps, SO239 conn.

As used in the SCR1000. Ready to drop into your system!

UHF Rcvr. Assy. Now Available w/Super Sharp FL-4 Helical Resonators. Greatly reduces IM & "out of band" Interference!



SCAP Autopatch Board

Provides all basic autopatch functions Secure 3 Digit Access; 1 Aux On-Off function, Audio AGC; Built-In timers; etc. Beautiful Audio! 0/1 inhibit bd. also available Write/call for details and a data sheet

RPCM Board

Used w/SCAP board to provide "Reverse Patch" and Land Line Control of Repeater Includes land line answering circuitry

ightning Arrester For SCAP

- Gas Discharge Tube shunts phone line surges to ground
- Handles up to 40,000 Amps!
- The Best device available to protect Autopatch equipment from lightning damge. \$17.00 + S/H.

SCR 500 VHF/UHF LINK/CONTROL RCVR.

- SCR200A or SCR450A rack mounted
- Available with or without meters and power supply

D250A CW ID & Audio Mixer Board

- Improved! Now includes "audio mute" circuit and "emergency power" i.d. option.
- 4 Input AF Mixer & Local Mic. amp.
- PROM memory—250 bits/channel.
- Up to 4 different ID channels!
- Many other features. Factory programmed.

CTC100 Rptr. COR Timer/Control Bd.

Complete solid state control for rptr. COR, "Hang" Timer, "Time-Out" Timer, TX Shutdown/Reset, etc. Includes Inputs & Outputs for panel controls & lamps

Repeater Tone & Control Bds.

For SCR1000/4000 & CTC100/ID250 only

- TMR-1 "Kerchunker Killer" or "Time Out Warning Tone" Bd.
- TRA-1 "Courtesy Tone Beeper" Board

COMMUNICATIONS

PSM-1 Power Supply Mod Kit replaces Darlington pass transistor.

INQUIRE ABOUT 'SURPLUS' RX & TX BOARDS. REDUCED PRICE!

Norristown, PA 19403 • (215) 631-1710

• 10, 30, or 75 Wt. unit.

SCT 410B UHF Transmitter Bd. or Assy.

- Similar to SCT110, 10 Wts. nom.
- Now includes "on board" proportional Xtal Osc./Oven circuitry for very high stability!
- · BA-40 40W. UHF AMP. BD. & HEAT SINK



TTC300 TOUCH TONE CONTROLLER

- High performance, Super versatile design
- Uses new high quality Xtal Controlled Decoder IC, w/high immunity to falsing
- Decodes all 16 digits
- 3 ON/OFF Functions per Main Card. Easily expandable to any no. of functions w/ Expansion Cards.
- Field Programmable via plug-in Coded Cards
- Latched or pulsed outputs; many unique 3-digit codes available. Not basically 1-digit as with competitive units.
- Transistor Switch outputs can directly trigger solid state circuitry or relays, etc. for any type of control function.
- Interfaceable to Auxiliary Equipment

- 68

 Low Power Consumption CMOS Technology. 5VDC Input. Gold-plated connectors.

Call, or

Write for

Data Sheets

Robert J. Buckman W6SMJ 7312 Charnwood Drive Huber Heights OH 45424

TVRO Trivia

To those would-be satellite enthusiasts wondering which way is "up," W6SMJ offers the comfort of his years of experience in home satellite TV reception.

have been following the developments in Television-Receive-Only (TVRO) satellite systems since 1975. Five years ago, a few hardy souls were home-brewing systems and developing hardware to make it possible for a hobbyist to afford a TVRO system. Now even your local department store will sell you a system for \$3,000 -less than a good used car. How low can the price go? How good are the kits? How tricky is installation? How critical are antenna adjustments? How good is the picture? I'll try to answer these questions and describe for you my experiences in building a system. I see TVRO systems as the shortwave-listening hobby of the eighties. The frequencies involved (4,000 megahertz) and the reception distances (23,000 miles plus) are greater than shortwave conditions, but the basic attractions of the hobbies are quite similar: the desire to log a new country (transponder), the sense of wonder over the reception of a signal from a distant point ("this is NBC London"), and the constant fight over improving hardware (is a 27-MHz i-f bandwidth better than 35 MHz?).

TVRO systems have three basic components: a directional antenna, a low-noise amplifier (LNA), and a receiver. Cables interconnect the three major components and usually some additional electronics is necessary to make sound and picture appear on your TV. Let's look at what's available in those three major categories.

Antennas

Antennas can be divided into two categories: para-

bolic and spherical. The advantages of a spherical are that once installed the reflective surface does not have to be moved (the feed is moved to select different satellites), and multiple satellites can be received with multiple feeds. Spherical surfaces are also easier to construct. Parabolic antennas must be moved to focus on other satellites, are harder to build precisely, and can be used for only one satellite at a time. The parabolic antenna usually takes less real estate to install since the feed is usually contained within the antenna volume, while the spherical feed is usually twenty to thirty feet in front of the spherical surface. I will discuss only the parabolic antenna systems. There are two general types of mounts for parabolic antennas: the azimuth and elevation (az-el) mount which requires rotation in two axes, and the polar mount which lets you rotate the dish in the plane of the satellites. Several computer programs have been published to allow you to calculate az-el angles based on your latitude and longitude and the satellite longitude (satellite latitude is zero



Photo A. The ADM-11 dish – my niece Dawn is about four feet tall.

14 73 for Radio Amateurs . March, 1985

MFJ'S MOST ADVANCED RTTY/ASCII/AMTOR/CW COMPUTER INTERFACE HAS FM, AM

MODES, LED TUNING ARRAY, RS-232 INTERFACE, VARIABLE SHIFT TUNING, 170/850 Hz TRANSMIT, MARK-SPACE DETECTION. Has front panel sensitivity control.



MFJ RTTY/ASCII/CW software on tape, cables for C-64/VIC-20.

MFJ-1229 95 ance, value and features ced RTTY/ASCII/

Engineering, performsets MFJ's most advan-

AMTOR/CW computer interface apart from others. FM (limiting) mode gives easy, trouble-free operation. Best for general use, off-shift copy, drifting signals, and moderate signal and QRM levels. AM (non-limiting) mode gives superior performance under weak signal conditions or when there are strong nearby stations.

Crosshair mark-space LED tuning array simulates scope ellipse for easy, accurate tuning even under poor signal-to-noise conditions. Mark and space outputs for true scope tuning.

Transmits on both 170 Hz and 850 Hz shift. Built-in RS-232 interface, no extra cost.

Variable shift tuning lets you copy any shift between 100 and 1000 Hz and any speed (5-100 WPM RTTY/CW and up to 300 baud ASCII). Push button for 170 Hz shift.

Sharp multi-pole mark and space filters give true mark-space detection. Ganged pots give space passband tuning with constant bandwidth. Factory adjusted trim pots for optimum filter performance.

Multi-pole active filters are used for prelimiter, mark, space and post detection filtering. Has automatic threshold correction. This advanced design gives good copy under QRM, weak signals and selective fading.

MFJ ELECTRONIC KEYER MET DELCKE FARTTRONIC KSYKH **MFJ-407** \$69.95

Normal/Reverse switch eliminates retuning while checking for inverted RTTY. Speaker jack. + 250 VDC loop output.

Exar 2206 sine wave generator gives phase continuous AFSK tones. Standard 2125 Hz mark and 2295/2975 Hz space. Microphone lines: AFSK out, AFSK ground, PTT out and PTT ground

FSK keying for transceivers with FSK input. Has sharp 800 Hz CW filter, plus and minus CW keying and external CW key jack.

Kantronics software compatible socket.


Exclusive TTL/RS-232 general purpose socket allows interfacing to nearly any personal computer with most appropriate software. Available TTL/RS-232 lines: RTTY demod out, CW demod out (TTL only), CW-ID in, RTTY in, PTT in, key in. All signal lines are buffered and can be inverted using an internal DIP switch.

Metal cabinet. Brushed aluminum front. 121/2x 21/2x6 inches. 18 VDC or 110 VAC with optional AC adapter, MFJ-1312, \$9.95.

Plugs between rig and C-64, VIC-20, Apple, TRS-80C, Atari, TI-99 and other personal computers. Use MFJ, Kantronics, AEA and other RTTY/ ASCII/AMTOR/CW software.

MFJ ANTENNA BRIDGE MFJ-204 \$79.95

Trim your antenna for optimum performance quickly and easily. Read antenna resistance up to 500 ohms. Covers all ham bands below 30 MHz. Measure resonant frequency of antenna. Easy to use, connect antenna, set frequency, adjust bridge for meter null and read antenna resistance. Has frequency counter jack. Use as signal generator. Portable, self-contained. 4x2x2 in. 9 V battery or 110 VAC with adapter, MFJ-1312, \$9.95.





Greatly improve your RTTY copying capabilities. Add a crosshair LED Tuning Indicator that makes tuning quick, easy with pin-point accuracy. Add mark and space outputs for scope tuning. Add LEDs that indicate 170, 425, 850 Hz shifts. Great for copying RTTY outside ham bands. Add sharp mark and space filters to improve copy under crowded/weak conditions. 170, 425, 850 Hz shifts. Add Normal/Reverse switch to check for inverted RTTY without retuning. Add output level control to adjust signal into your terminal unit. Add a limiter to even out signal variation for smoother copy. Unit plugs between your tuner and receiver. Mark is 2125 Hz, space is 2295, 2550 or 2975 Hz. Meas-

ures 10x2x6 in. and uses floating 18 VDC or 110 VAC with AC adapter, MFJ-1312, \$9.95.

24/12 HOUR CLOCK/ID TIMER

Switch to 24 hour UTC or 12 hour format! Battery backup. ID timer alerts every 9 minutes after reset. Red .6 in. LEDs. Synchronizable to WWV. Alarm, Snooze function. PM, alarm on



indicators. Gray/Black cabinet. 110 VAC. 60 Hz.






Greatly improves transmitted SSB speech for maxmum talk power. Evens out speech peaks and valleys due to voice, microphone and room characteristics that make speech hard to understand. Produces cleaner, more intelligible speech on receiving end. Improves mobile operation by reducing bassy peaks due to acoustic resonances. Plugs between mic and rig. 4 pin mic jack, shielded output cable. High, mid, low controls provide ± 12 db boost or cut at 490, 1170, 2800 Hz. Mic gain, on/off/bypass switch. "On" LED. 7x2x6 inches. 9 V battery, 12 VDC or 110 VAC with adapter, MFJ-1312, \$9.95.

MFJ PORTABLE ANTENNA

MFJ's Portable Antenna lets you operate 40. 30, 20, 15, 10 meters from apartments, motels, camp sites, vacation spots, nearly any electrically clear location where space for a full size antenna is a problem.

A telescoping whip (extends to 54 in.) is mounted on self-standing 51/2x61/4x21/4 inch Phenolic case. Built-in antenna tuner. field strenght meter, 50 feet RG-58 coax. Complete multi-band portable antenna system that you can use nearly anywhere. Up to 300 watts PEP





Huge 5/8 inch bold black LCD numerals make these two 24 Hour clocks a must for your shack. Choose from a dual clock that features seperate UTC and local time display or a single clock that displays 24 Hour time. Mounted in a brushed aluminum frame, these clocks feature huge 5/8 inch LCD numerals and a sloped face for across the room viewing. Easy set month, day, hour, minute and second function. Clocks can be operated in an alternating time-date display mode. MFJ-108, 41/2x1x2 inches; MFJ-107, 21/4x1x2 inches. Battery included.



MFJ ENTERPRISES, INC. Box 494, Mississippi State, MS 39762



See List of Advertisers on page 80

for free catalog, over 100 products.

COMMUNICATE-



Bargain Basement Signal Monitor Page 20

Masada!

Microwave Yourself

Mobile

Whiplashes

Inside Dayton

Europe on \$0 a Day

The Saga

April 1984 \$2.50 Issue #283

Amateur Radio's Technical Journal

A Wayne Green Publication

Doing It at Dayton. Discontra al Harry ensue handbook techn attembras and documentalize (WS480) 10

International Edition

Me and My Stopid Old PMOS Converter S At last three care more to get - 12 V terms of a 5 V temply Who and mat sufference - With RUN 74

Watch That Signal! Signal root one off medicatope and that a neto a signal measure. The cost statute is many and the may is height setting. 20

Digital Design: How to Interlace ICs Summer Risks the matche acard som States have been their de autorie of 'Light's Fame 1. Kart's 30

Emulate an EPROM Elephant Ibu perside RAMAian seven tegen. Mad harth, tem Millante 40

Crystal Microwate S Loostingers, in the part of the spectrum of the transition of the second state works that the second state of the second state and the second state of the second state of the second state second state of the second state

Take a Trip to Lampe Unco the test the additional test of make a people. Princip 48

Four Bands, One Whip Chineseste over make spectrum prices and please but meet blaces or a control blaces but meet blaces or





Sun Fun-100

The Conlog Solution What's the bes to seeming control of the on Atac and the property of the better of your tighter and the property of the NGALL 62

Island's Journal Whith Support of 1961 Analysis and port 10 1991 Days for plant Whith 64

The Terminal Terminal Unit Solution cataloguestic Tel As period menoconfitmets analysis (2018) 70

Wheeling and Dealing with Preamps The second free seconds falls of the second free seconds for any second for any second the second free second for any second for any second the second free second for any second for any second for any second the second for any secon

How to Have a Summy Field Day to have the legan flatter formed to other presenting and reine that they beganned to Dave mercene searching? (1990)

Painters Op Amp Filter Design Contents genic disent can be specified techna disc county using poster to a part techna disc county using poster to a part techna disc county using poster to a part techna disc county using poster to a part

	of Ishmod Page 64	S PUT S A REAL PUT S	Nover Sez Dia -8 FCC-125 72 International-82 Latters - 127		
FIRST WITH US	/	Daytan Doings—10	Hamiltonian Or. Digital - 128 115, 116, 122, 133 Review - 128 New Producta - 116 Reader Service - 130 ATTY Loop - 118 Review - 128 OX - 120 Satellites - 133 DX - 120 Satellites - 133 Social Events - 122 Deater Directory - 162 Funt - 128 Propagation - 183		
THEN THE WOR	LD! -				
Better communications			-		
to 73 for Rad	lio An	nateu	rs		
YES! Start my no-risk subscription today and send me 12 issues of 73 for \$19.97. I'll save 33% off the newsstand price!					
CHECK/MO Bill Me (pl	lease make check payable to 73.)		D Day RUON AS LAW		
Name					
Address					
City	State	Zip	Maine to subset to a realiste		
Canada & Mexico \$22.97, 1 year only, US funds drawn on US bank. Foreign Surface \$39.97, 1 year only, US funds drawn on US bank Foreign airmail, please inquire. Please allow 6-8 weeks for delivery.		75 PO Box 93	3 for Radio Amateurs 35306		

degrees for geosynchronous satellites). For my installation, a polar mount, az-el angles are uninteresting; the important angle for a polar mount is the polar angle or inclination angle.

A crude estimate of the polar angle is ninety degrees minus your latitude. A better estimate is to take the elevation angle from an azel chart calculated for your site for the satellite closest to your longitude. (That's the satellite closest to due south of your site.) Expect to rotate the mount up or down a few degrees from that initial polar angle.

Think about your antenna location before committing yourself. Stand on the site and mentally point your antenna south at the initial polar angle while looking for obstructions. All satellites east and west of your location will fall along an arc in the plane of the polar angle. In my case, a neighbor's tree slightly east of my preferred location will grow eventually to block satellites from 75 to 85 degrees west longitude. Since I usually move every three to six years in my profession, I installed the antenna there anyway. After shopping for years (and even attempting to build-but that's another article), I eventually purchased

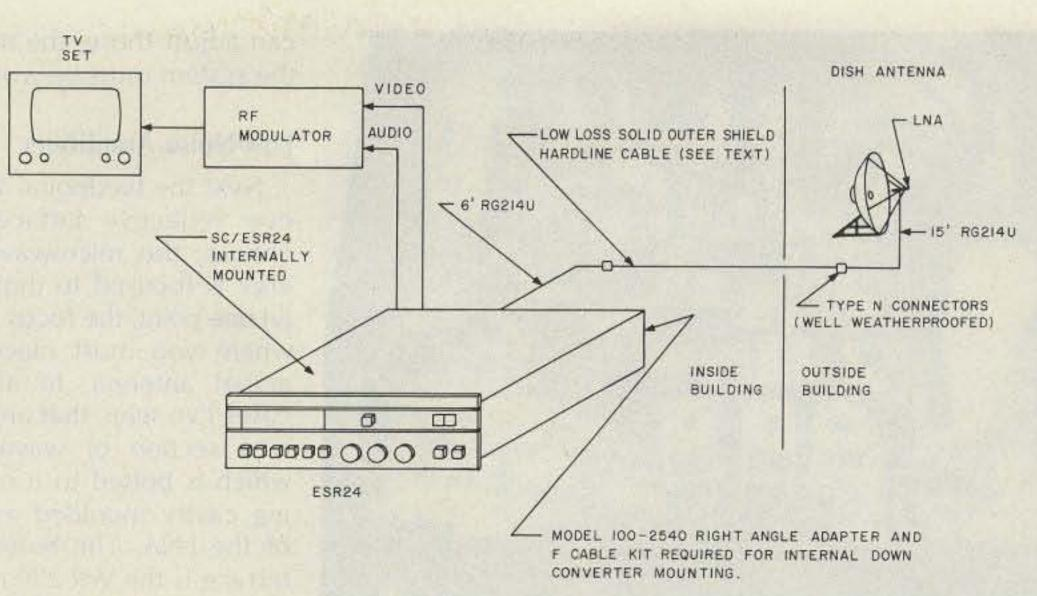


Fig. 1. TVRO system.

an ADM-11 parabolic antenna kit with a polar mount at the Dayton Hamvention from an exhibitor who didn't want to disassemble it and haul it home. I got a good price and, when torn down, the dish fit easily into a station wagon (room for two!).

The ADM-11 is an elevenfoot-diameter parabola built from twenty-four pie-shaped segments of 0.090 aluminum bolted together with five-sixteenths-inch hardware and stiffened with aluminum angle braces to support the shape. Assembly of the segments determines the final antenna gain and sidelobe performance. curve across segment boundaries. No matter how I torque the bolts along the boundary, there is still a gap which will not close completely. How that gap appears to affect performance will be disclosed later.

Of primary importance when installing the polar mount is establishing a true north-south line through the "pole" of the polar mount and a level rotation plane. I'll tell you why that's important later. For my northsouth alignment, I sighted the North Star through the polar tube and used a carpenter's level and an auto jack to level the legs of my mount. I had to wedge some plywood under one leg to hold the mount level.

After the dish shape was finished and the steel tripod polar mount assembled in place, I needed three husky folks to help me lift the 200pound dish onto the "pole" of the polar mount. With the help of three teen-agers from the Explorer post I advise, the dish was placed on the mount in under sixty seconds.

There are at least four variables in parabolic antenna alignment: azimuth and elevation angles, focus depth (the distance from the feedpoint to the center of the dish), and waveguide polarization. Normally, some kind of signal can be received regardless of initial polarization, but you should start with the wide opening of the

The main problem with segmented kit parabolas is maintaining the parabolic




Photo B. An Avantek LNA and the Chaparral feed.



Photo C. The Sat-Tec R2B receiver. 73 for Radio Amateurs • March, 1985 17




Photo D. All on one board except the first mixer and local oscillator.

waveguide parallel to the horizon. Once a signal is found, rotating the polarization for best signal will eliminate that variable. Even the best dishes will allow a signal of some kind within a half inch or so of the manufacturer's specified focal point. In my dish, focus distance could be moved two to three inches with little effect on the picture or signal strength. This effect is the primary result of the dish segmentation; the focus point is blurred (just like a curved mirror distorts your reflection). The remaining variables then, azimuth and elevation, are the only adjustments left. Before we can adjust those, the rest of the system must be working.

Low-Noise Amplifiers

Next the feedpoint. Whatever reflective surface you choose, the microwave energy is focused to (hopefully) one point, the focus point, where you must place the actual antenna. In all the cases I've seen, that antenna is a section of waveguide which is bolted to a matching cavity moulded as part of the LNA. The bolting interface is the WR-229 microwave standard interface.

I suppose you could develop your own antenna cavity, but with the low prices of assembled and tested LNAs today, I chose to buy rather than build. I purchased an Avantek LNA with the 120-degree-Kelvin noise temperature and the nominal fifty-dB gain. Later, I substituted a 100-degree-Kelvin LNA, but observed no significant change in the picture. Unless you are a whiz at 4 GHz or a sucker for punishment, I recommend you buy the three major components from reputable sources-at least until you have an operational system. Then, if you want to experiment with the black art of LNA development, you at least will know where to point the antenna. There's been a lot of talk about feedhorns: Which is better, how do they work, how critical are the adjustments? A Chaparral feed came with the ADM antenna, but while I was still attempting to build a dish, I purchased an Apollo feed and I did compare the performance. The Apollo is slightly larger than the Chaparral, with an adjustable reflecting ring which slides along the circular waveguide. I attempted to see what effect the ring has on signal strength and picture quality. If you put your hand over the waveguide opening, the signal goes away; the signal doesn't penetrate flesh. It's

important, therefore, to avoid body effects in measuring the differences. I moved the ring from the back of the feed to completely off the feed with no significant change in the picture or signal strength. I did find a small peak in signal strength at one position close to where I had started, and I locked the set screw down there. I'm sure I was affecting the sidelobe performance, but it didn't show in the picture. The Apollo also had more signal strength than the Chaparral on all transponders, but I don't know why. I also tested an old brass horn feed-its performance was lower than either of the other feeds by almost two full units on the Drake's signal-strength meter-no matter where I adjusted the focus depth-with significantly more noise in the picture (I considered that picture unwatchable).

Cable Losses

How do you get the amplified 4-GHz signal to your



Photo E. To change satellite, just slide the telescoping tube a few inches and tighten the wing nut.

receiver? If you look at what the booth exhibitors use, you'll find a mixture of hardline, RG-8, RG-214, RG-58, and some unlabelled stuff that looks like it's been through the war. The instructions supplied with most receivers suggest that RG-8, RG-214, and RG-213 have roughly the same losses at 4 GHz and recommend less than eighty-foot runs. I started with a fifty-foot length of RG-213; I had good pictures on some transponders and weak to nonexistent pictures on others. RG-217 has five dB less loss per hundred feet than RG-213, so I ordered fifty feet and then temporarily cut ten feet off the RG-213 to estimate the improvement I could expect (it should be about 1.7 dB). Suddenly I had perfect pictures on transponders which had only noise before!

Then the UPS man delivered the RG-217, and I discovered why so few people use it and vendors don't talk

18 73 for Radio Amateurs • March, 1985



Photo F. The Drake ESR-24 with the downconverter outside the box.

about the cheap price; the cable is larger diameter than the normal N-type connector; the special-order, oversize N-connectors cost \$10.00 each! The stuff is also constructed with a solid center conductor requiring larger-bend radii.

The solution to the 4-GHz cable loss problem is to either use short runs or move the first mixer to the antenna and send lower-frequency signals down to the rest of the receiver. Cable losses are much less at lower frequencies. This approach requires that power and mixertuning voltage be run to the antenna. The mixer design must also handle temperature and other environmental extremes. When the mixer and LNA are combined in one package, the device is known as a Low-Noise Converter (or LNC). The disadvantage of this technique is that if the LNA fails, you also have to change the mixer. Since there doesn't seem to be a standard interface for LNC input-tuning voltage, output i-f frequency, or drive capability, the LNCs are not as interchangeable as LNAs are.

Electronics at the Dayton Hamvention. This receiver has been advertised for several years in full-page color ads. It was showcased in a multi-part article in Radio-Electronics in 1982, and the article is a fairly good summary of the assembly instructions. That series of articles is also the only place that a schematic of the first mixer was published. I suppose you could draw a schematic from the assembly instructions which came with the kit, but one was not provided.




Photo G. The inside of the Drake with space for the downconverter inside.

The Sat-Tec receiver is a double-conversion, superheterodyne, tuneable, singletransponder receiver with a tuneable audio subcarrier demodulator. Passive diode mixers are used for both i-f conversions, and the Signetics NE564 phase-locked loop (PLL) integrated circuit performs the FM to video and audio conversion in the now-classic style. The second intermediate frequency (i-f) is seventy MHz, and to avoid selecting PLL chips which operate at seventy MHz, an emitter-coupled

logic (ECL) flip-flop divides the i-f frequency in half (to 35 MHz) before demodulation. This division requires some tricky biasing of the flip-flop's operating point, but has the bonus of solving the PLL overloading problem; the PLL is now driven by a flip-flop whose output never rises above logic high. Automatic frequency control (afc) is provided to the first i-f oscillator, a Watkins-Johnson monolithic microwave oscillator in a TO-6 case.

Receivers

Let's look inside the house now at receivers. In 1981 I bought a Sat-Tec R2B receiver kit from Ramsey The receiver kit is laid out

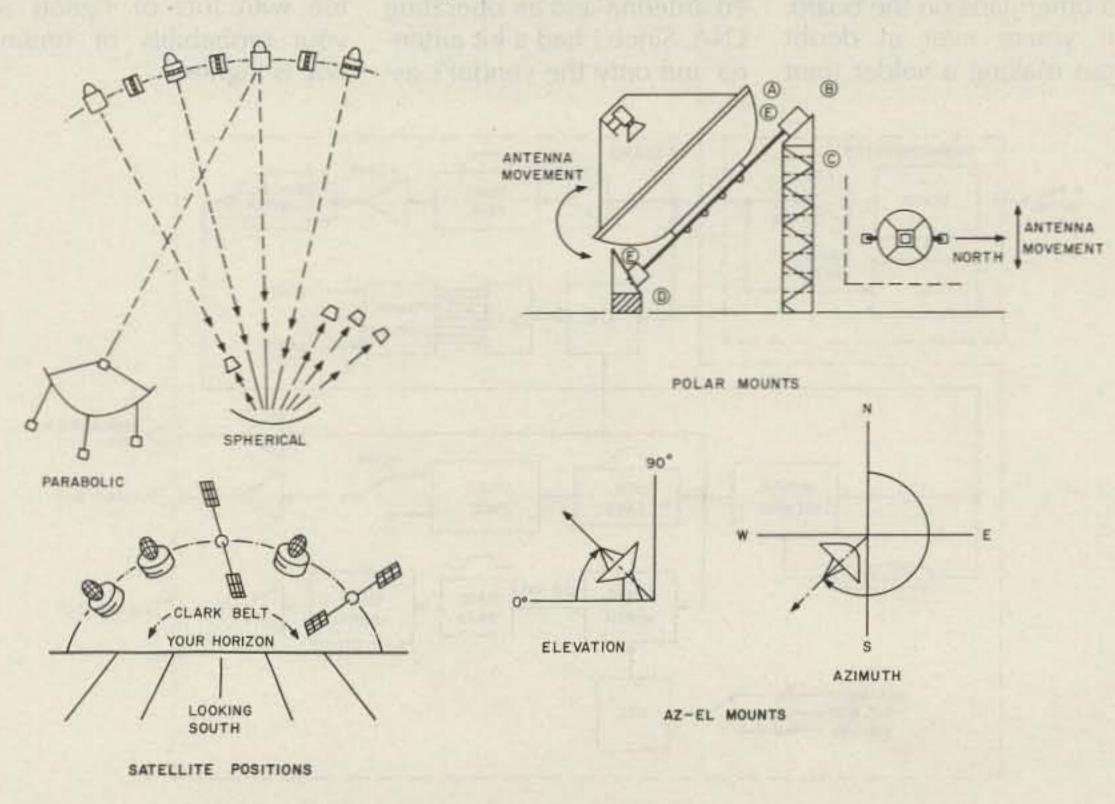


Fig. 2. Parabolic and spherical antennas, polar and az-el mounts.

73 for Radio Amateurs . March, 1985 19

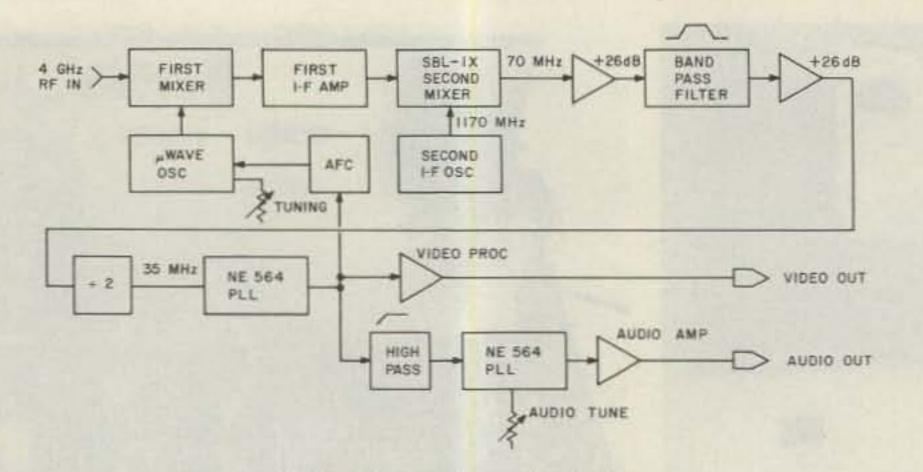


Fig. 3. Sat-Tec receiver block diagram.

on a double-sided circuit board with the second i-f oscillator and second i-f bandpass filter pre-assembled and pre-aligned. The first mixer is constructed as a diode bridge on a separate double-sided circuit board soldered on one edge to the mother board during assembly. The kit instructions are not Heathkit® quality but are sufficient for experienced kit builders. The warning that several capacitors must be soldered on both sides of the mother board cannot be stressed too strongly. This board does not have plated-through holes; soldering on both sides where indicated is the only way to carry ground to several integrated circuits and other parts on the board. If you're ever in doubt about making a solder joint

to a disc capacitor on the component side, take longnosed pliers and crush the dipped insulation from the ground-lead side before inserting the capacitor into the board. Don't be afraid to verify the ground connection with an ohmmeter after soldering.

The pins on the second mixer were much too large to fit the holes provided; I drilled them out with a #55 drill. The rest of the assembly went smoothly, but you have to remember to solder the tin shields in place along all the edges and both sides of the first mixer board to avoid i-f leakage. The kit receiver-alignment instructions assume a properly aligned and pointed antenna and an operating LNA. Since I had a kit antenna and only the vendor's assurance that the LNA was operating, I had many more potential problems.

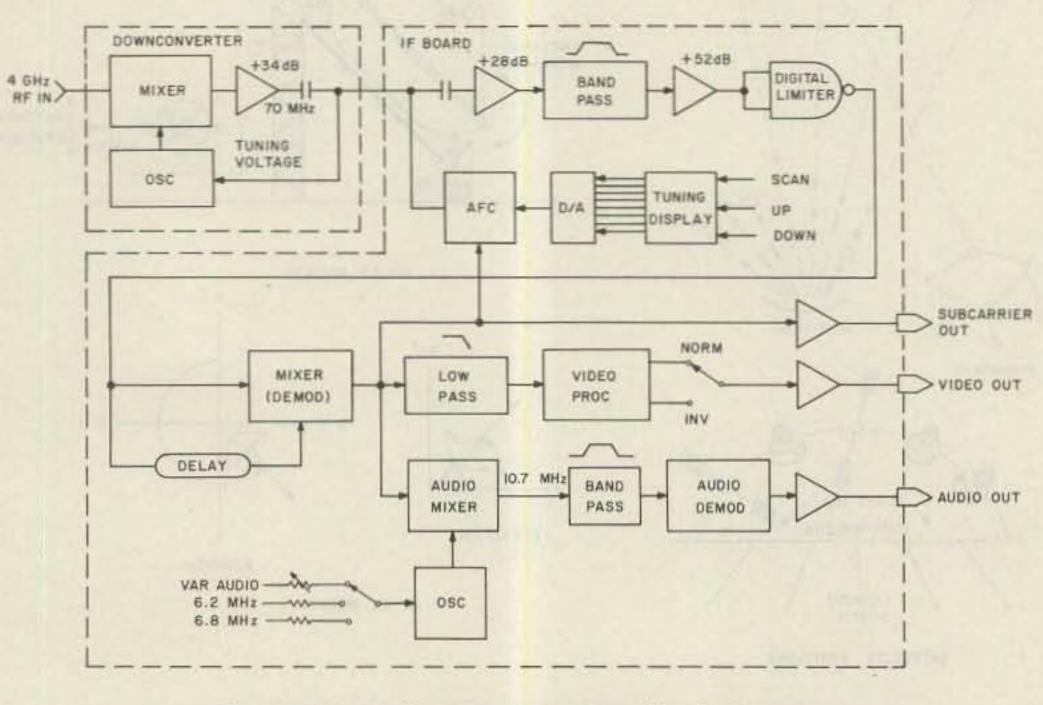
In fact, I did have to impose upon another satellite system owner to align my receiver since I did not realize that the noise I saw on my TV set was, in fact, a satellite as I swept the antenna back and forth.

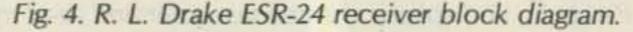
I talked earlier about antenna alignment and selecting the polar angle and then looking for a satellite. The antenna manufacturer recommends using SATCOM 3 for testing since that bird has 24 transponders, most of which have signals all the time. I have to agree that for a receiver like the Sat-Tec (without a scanning capability), it's better to find a satellite with lots of signals so your probability of finding one is higher.

The process I use for finding satellites involves lots of antenna movement. First, pick a polar angle. Then, sweep the sky slowly looking for any signal, even if it looks like noise. If you find something, lock the antenna down and tune the receiver looking for any kind of picture. Rotate polarization, too. The signal you see may not be television but instead a data transmission or a telephone multiplex carrier. If you see nothing in the sweep of the dish, adjust the elevation (or polar angle) and try again.

Once you have found something, the first i-f stages must be aligned. The tuning on the first i-f is sharp; plus or minus half a turn of the piston capacitors makes all the difference in the world. If you didn't start with the pistons five turns out, you may never see a picture.

Tuning of the PLL is sharp too, and it interacts with the front-panel tuning control and the flip-flop bias adjustment. In my receiver, the audio tuning is also sharp and, when tuned below the 6.2-MHz subcarrier frequency, degrades the picture as well (no, I don't know why). In the design of the receiver, pains were taken to attempt a linear front-panel control for transponder selection. But the nominal dc voltage to the tuning circuit is +18 volts; my power supply generates about +20 volts dc. When the tuning pot is minimum, set to transponder one, and the dial-set trimmer control is set to transponder one, not enough dial range is available to tune all twenty-four transponders. The kit instructions say that a dc isolation block (a device to couple power into the coax to supply the LNA) is not required and that a four-inch piece of enameled wire can be connected from the LNA power phono jack to the center pin of the 4-GHz rf input connector. A high enough impedance will





20 73 for Radio Amateurs . March, 1985

UNINTERRUPTED FREQUENCY COVERAGE 100KHz~1.4GHz with **RF CONVERTERS** for SERIES SHOEMEORY INFREME BUGDAROTER

RF-8014 DOWN CONVERTER

SCANNING MONITOR RECEIVER

800 MHz ~ 1.4 GHz RF converter for SX-400

 Bands: MAIN (to cover 26~520 MHz with SX-400) 800 MHz~1.0 GHz 1.0 GHz -1.2 GHz •1.2GHz ~ 1.4GHz • AUTO (Automatic control of RF-8014 with an external computer, etc.) • Frequencies shown in SX-400 display: 500 MHz lower between 800 MHz ~ 1.0 GHz, 700 MHz lower between 1~1.2 GHz, 900 MHz lower between 1.2~1.4 GHz. Individual Band Switches and LED Indicaters. Current Drain: 250mA (approx.) Accessories: 1 BNC/M-adapter, 1 Cable with BNC terminals • Dimensions: W. 148 × H. 51 × D. 225(mm)

RF-5080 DOWN CONVERTER


500 ~ 800 MHz RF converter for SX-400

 Bands: MAIN (to cover 26-520 MHz with SX-400) . 500 ~ 600 MHz . 600 ~ 700 MHz . 700 ~ 800 MHz • AUTO (Automatic control of RF-5080 with an external computer, etc.) • Frequencies shown in SX-400 display: 300 MHz lower between 500 ~ 600 MHz, 400 MHz lower between 600 ~ 700 MHz, 500 MHz lower between 700 ~ 800 MHz. Individual Band Switches and LED Indicaters. Current Drain: 250mA (approx.) Accessories: 1 BNC/M-adapter, 1 Cable with BNC terminals, Dimensions: W 148 × H 51 × D 225(mm)

RF-1030 UP CONVERTER

100 KHz ~ 30 MHz RF converter for SX-400 Bands: (1) 100KHz ~ 1MHz, (2) 1 ~ 2MHz, (3) 2 ~ 4MHz, (4)





MARINE

FIRE

AF CONVERTER

NF CONVERTEN


W-0014

4~8MHz, (5) 8~17MHz, (6) 17~30MHz • AUTO (Automatic conrol of 6 bands of RF-1030 with an external computer, etc.) . Frequencies shown in SX-400 display: 50 MHz higher on all bands than the frequencies received. Individual Mode Switches and LED Indicaters: AM, USB, LSB, CW, AUTO · CW filter (optional) required for CW reception • AUTO - Automatic Control of modes of RF-1030 with an external computer, etc. . Band Switch and LED Band Indicaters, Squelch Control, RF Att., AF Gain Control, Delta Tuning, IF ON/OFF Switch, NB (Noise Blanker) Switch. Current Drain: 1A (approx.)

* Power Supply Unit P-1A (optional) required for RF-1030. Accessories: 1 BNC-M-adapter, 2 Cable with BNC terminals • Dimensions: W.300 × H.90 × D.233(mm)

ACB-300 ANTENNA CONTROL BOX

Manual and Automatic antenna control system for SX-400 series RF converters Individual Band Switches and LED Indicaters: 1030, 5080, 8014, 1.4 GHz UP (for reception of 1.4 GHz above) AUTO (Automatic control of antennas for RF-1030, RF-5080, RF-8014 and for MAIN scanner) Current Drain: 50mA (approx.) Accessories: 1 Cable with BNC terminals Dimensions: W. 148 × H. 51 × D. 225(mm)



SX-400

26 ~ 520 MHz General Coverage Scanner

• Wider Coverage (100 KHz ~ 1.4 GHz or above) with RF converters (optional). Computer controlled memory channel expansion (unlimited), High-Speed reprogramming, Record of Frequencies and Time, and all functions remote controllable with RC-4000 Interface (optional). • 20 memory channels, Momentary recall of any memory channel.

 Continuous normal and limit search without interruptions by birdies. Stop Mode Switch for scan or search of modulated signals. • Quick search of the most important frequency with Priority. Selective FM Narrow/Wide Switch for FM/TV listening. • Variable Delay Control (0~4 Sec.) • Current Drain: 1A (approx.) • Dimensions: W. 300 × H. 90 × D. 233(mm)

RC-4000 DATA INTERFACE Control of SX-400 series Scanner and RF Converters through Computer.

• Direct system for NEC 8801A computer. • High-Speed Reprogramming of 20 channels. • Scan of unlimited channels stored in computer. • Record of Frequencies and Time of signals received. • Automatic Control of Bands and Modes of RF converters and ACB-300.

P-1A REGULATED POWER SUPPLY UNIT . 1A . AC 120V (220V, 240V, 100V available) to DC 13.8V . Dimensions: W. 90 × H. 60 × D. 135(mm)

* Design and specifications subject to change without notice.

J.I.C.L.-L.A. CORPORATION, A subsidiary of Japan Industries Co., Ltd. Tokyo, JAPAN 17120 Edwards Rd., Cerritos, Ca. 90701, USA Tel: (213) 926-6727 Telex: 551588

exist to avoid signal loss. I tested this trick with an external Avantek dc isolation block. It's true: The external block was not needed, but in my receiver the lead dress on the four-inch wire did make a difference in the picture, and by looping one turn of the wire around C71, a ten-microfarad electrolytic capacitor on the first mixer board, the black and white shot noise known as the sparklies went away.

I noticed a similar effect with the tuning control wires, which run from the rear of the circuit board to the front panel. I also found spots along the i-f shields where placing my fingers would reduce the sparklies. That noise was my first clue that I had a receiver problem. When I placed an alligator clip on the edge of the mixer board and all the sparklies went away, I was sure I had a receiver problem.

As time went on, a warmup period became necessary to get any picture. Finally the receiver died and, during troubleshooting, I discovered that the microwave first i-f oscillator had failed. During the disassembly, I found that no connection was made from the shield side of L10 to the mixer diodes junction. During assembly, I neglected to verify this connection with an ohmmeter because it would have involved applying the ohmmeter current source back into the microwave oscillator, a \$100 part. The open shield provided no signal return for the microwave oscillator, and probably caused its failure. I'm impressed it lasted as long as it did. Since that failure and some half-hearted troubleshooting attempts, I purchased a Drake ESR-24 receiver. The Drake has all the features I could ask for. push-button up or down transponder tuning with digital display, center-tuning and signal-strength meters, a scan mode for rough antenna alignment, fixed and vari-



Photo H. The video rack with Drake receiver, Pioneer video tuner, and two Beta video cassette recorders.

able audio subcarrier tun- audio subcarrier demodulaing, and even a front-panel tor. The first mixer, i-f oscilaudio-volume control. The lator, and two stages of 70downconverter is a separate MHz i-f amplification are box which can be remotely mounted in a separate metal mounted near the LNA to box which may be mounted closer to the LNA or inside cut 4-GHz cable losses-recent distributor price cuts the receiver case. Negative have made it affordable. dc tuning voltage from the The clean-cut front-panel receiver is fed back up the i-f coax cable to the first mixer. layout makes the receiver look like a quality piece of A separate pair of wires supstereo equipment. Delivery plies 15 volts dc to power from Hoosier Electronics the mixer and LNA. Inside the main receiver took four days (two were the weekend) and it worked case are two double-sided when I turned it on. printed circuit boards; one is Of course I couldn't wait the i-f amplifier/filter board to get the cover off and comand the other board holds pare designs with the Sateverything else but the Tec. The instruction manual power transformer and the doesn't provide a schematic meters. The i-f circuit board has or even a block diagram, but for \$15.00 Drake will sell two more 14-dB i-f gain you a schematic set which stages before the bandpass filter and three more gain includes all the schematics and a more detailed set of stages (all Motorola MWA alignment instructions. 120s) after the filter. Signal The Drake receiver is a strength is sampled at the output of the first i-f stage single-conversion, superhetafter the bandpass filter. It's erodyne, tuneable, singletransponder receiver with first isolated with a transistor and then converted to a

dc level by a voltage-doubler diode pair for application to the signal-strength meter.

An i-f gain control is provided between i-f stages one and two, before the bandpass filter, to reduce the signal level if required. In my installation, most domestic transponders will pin the signal-strength meter with that control all the way up.

One last component on the i-f board is a digital integrated circuit, a Schottky quad dual-input NAND gate used as a limiter at the output of the i-f chain. Since the information on the 70-MHz i-f is frequency and not amplitude, the signal is applied to the input of the NAND gate where the alternatingcurrent i-f voltage will change the output of the NAND gate from logic high to logic low as the zero-toone input threshold is crossed, effectively amplifying the i-f signal yet clipping the signal between logic high and low to eliminate any amplitude components. The main receiver board contains CMOS digital ICs for transponder selection and digital display. The detector is a simple doubly-balanced mixer which is self-excited by delaying the input signal through a coax delay line. The base band output is low-pass filtered for video processing and for i-f oscillator afc. The base band is also mixed with a voltagecontrolled oscillator (vco) to produce a 10.7-MHz sound i-f which is applied through a ceramic filter to a CA-3089 FM i-f amplifier/detector integrated circuit to recover one channel of audio.

one pre-selected or tuneable

Troubleshooting

After installation and about four weeks service, the displayed signal strength became intermittent with a corresponding drop in picture quality. Since the signal was intermittent and seemed to be affected by the finetuning control, I assumed I had a receiver problem. I took the receiver to the

22 73 for Radio Amateurs . March, 1985



- ★ Giant 3-Day Flea Market **Starting Noon Friday** All Day Saturday and Sunday
- ★ Technical Forums
- ★ ARRL and FCC Forums

- ★ FCC Examinations
- ★ New Products and Exhibits
- ★ Grand Banquet
- ★ Alternative Activities
- ★ Electrical Safety Forum
- * Special Group Meetings

Meet your amateur radio friends from all over the world at the internationally famous Dayton HAMVENTION.

- * YL Forum
- * Personal Computer Forum
- ★ Int'l. VHF/UHF Conference
- ★ CW Proficiency Awards
- * Amateur of Year Award
- * Special Achievement Awards

ADMISSION \$8 in advance, \$10 at door. (Valid for all 3 days)

Seating will be limited for the Grand Banguet and Entertainment on Saturday evening so please make reservations early. Noted humorist Jean P. Sheperd, K2ORS, will return for his third appearance as Banquet Speaker. His presentation promises to be outstanding in an all new banquet program format.

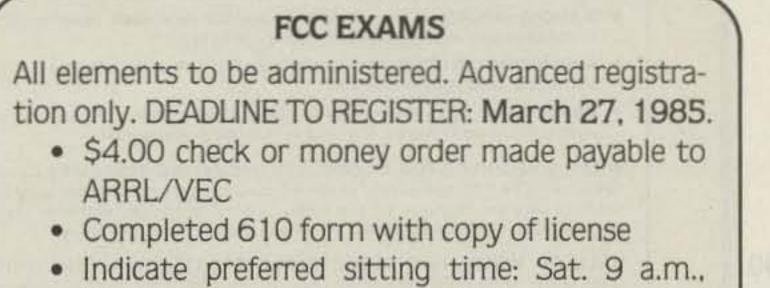
If you have registered within the last 3 years you will receive a brochure in January. If not, write Box 44, Dayton, OH 45401.

Nominations are requested for Radio Amateur of the Year, Special Achievement and Technical Excellence Awards, Nomination forms



are available from Award Chairman, Box 44, Dayton, Ohio 45401 and must be returned by April 1, 1985.

For special motel rates and reservations write to Hamvention Housing, 1980 Kettering Tower, Dayton, OH 45423-1980. NO RESERVATIONS WILL BE ACCEPTED BY TELEPHONE.



Sat. 1 p.m., Sun. 9 a.m.

Mail registration to: FCC Exams, 203 Bellewood St. Dayton, OH 45406

All other inquiries write Box 44, Dayton, OH 45401 or phone (513) 433-7720.

Flea Market spaces will be sold in advance ONLY. NO spaces sold at gate. Entrance for set-up available starting Thursday. Special Flea Market telephone (513) 223-0923.

Bring your family and enjoy a great weekend in Dayton.

Sponsored by The Dayton Amateur Radio Association, Inc.

Piedmont Airlines Hamvention Special Fares — Call 1-800-334-8644 for details and reservations.

Drake factory a few miles south and asked for warranty service. While I watched and waited, the Drake service personnel put the receiver on the bench and fired it up. When, after fifteen minutes, the signal strength never dropped below a four, I conceded the problem was not the receiver. I borrowed an LNA from another TVRO owner and sure enough, signal strength again pinned the meter.

Avantek charges \$50.00 per hour to repair out-ofwarranty LNAs. If the first transistor is zapped, the parts cost starts at \$125. With the recent drop in LNA prices, Avantek will call you when the repair estimate gets close to the price of a new LNA. I sent the LNA back to California by UPS, and three weeks later it was returned with new warranty seals and a calibration chart showing a 100-degree noise figure at the center of the band.

After that repair I had several more weeks of excellent service-1 hadn't missed a football game I wanted to see. But one night after a rain-no picture, no snow, no hiss, nothing. No signal strength or snow implied a bad receiver. I couldn't borrow an LNA this time to check, but most receivers have some snow even with the LNA disconnected. I went back to the factory again, but the efficient service folks again found nothing wrong. Could the LNA have died so soon after repair? I ordered another LNA by telephone (I wanted a spare anyway) and two days later it arrived. After installation there was still no picture, but I had found that the i-f gain control was set too low to show snow before I installed the new LNA. What's left? Coax? Connectors? I took out the L-shaped, N-type adaptor I had originally installed at the rear of the LNA and

found a film of water inside the connector. After blowing it dry and reconnecting the LNA, I had perfect pictures again! Moral: Keep your connectors dry!

Before I had fastened the dish to the ground, a gust of southerly wind had tipped it over. It landed on one side and flattened the edge of three of the segments. I thought I was in big trouble. All the articles I had read said that the parabolic surface must be precise, with any deviation causing almost total lack of signal because of destructive interference within the antenna. So when I stood the dish up again and pointed it in the right direction, I was expecting the noisy, barely-discernible signal I found. But, at the angle the dish fell, one of the feed support legs could have been bent moving the feed from the center of the focus. So I went through the dish alignment steps again and found I was locked on a new sidelobe, a distortion in the antenna pattern. The main lobe, once I found it, was almost as good as before the fall.

Recommendations

Don't attempt to build from scratch unless you have lots of time, test equipment for all the frequencies required, or exceptional skill.


If you buy a kit for any of the three major subsections, don't buy another kit for another subsection unless you fall in one or more of the categories above. Someone with two different subsystem kits and no microwave test equipment will have to be very lucky to get a station up in reasonable time.

If you must experiment, get a system working first, then substitute at the major component level (like receiver, antenna, etc.).

Don't try to get by cheaply-Mother Nature is not kind at 4 GHz, and 22,000 miles is a lot of path loss.

MATEUR TELE Evier

SATELLITE TELEVISION RECEIVER SEMIKIT




with dual conversion downconverter

FEATURES:

- Infrared remote control tuning
- · AFC, SAW filter
- RF or video output
- Stereo output
- Polorator controls
- LED channel & tuning indicators

Install six factory assembled circuit boards to complete.





KPA51 WATT70 CM ATV TRANSMITTER BOARD


- APPLICATIONS: Cordless portable TV camera for races & other public service events, remote VCR, etc. Remote control of R/C airplanes or robots. Show home video tapes, computer programs, repeat SSTV to local ATVers. DX depends on antennas and terrain typ. 1 to 40 miles.
- FULL COLOR VIDEO & SOUND on one small 3.25x4" board.
- RUNS ON EXTERNAL 13.8 VDC at 300 ma supply or battery.
- TUNED WITH ONE CRYSTAL on 426.25, 434.0, or 439.25 mHz.
- 2 AUDIO INPUTS for a low Z dynamic and line level audio input found in most portable color cameras, VCRs, or home computers.
- APPLICATION NOTES & schematic supplied for typical external connections. packaging, and system operation.
- PRICE ONLY \$159 delivered via UPS surface in the USA. Technician class amateur license or higher required for purchase and operation.

WHAT IS REQUIRED FOR A COMPLETE OPERATING SYSTEM? A TV set with a TVC-2 or TVC-4 420-450 mHz to channel 3 downconverter. 70 cm antenna, and coax cable to receive. Package up the KPA5, add 12 to 14 vdc, antenna, and any TV camera, VCR, or computer with a composite video output. Simple, eh?

CALL OR WRITE FOR OUR COMPLETE CATALOG & more into on atv downconverters, antennas, cameras, etc., or who is on in your area.

TERMS: Visa, Mastercard, or cash only UPS COD by telephone or mail. Telephone orders & postal MO usually shipped within 2 days, all other checks must clear before shipment. Transmitting equipment sold only to licensed amateurs verified in 1984 Callbook. Calif. include sales tax.

(818) 447-4565 m-f 8am-6pm pst. P.C. ELECTRONICS Tom W60RG Maryann WB6YSS



2522 Paxson Lane Arcadia CA 91006

HF Equipment Regular SALE 1C-740* 9-band 200w PEP xcvr w/mic3 1099.00 86993 *FREE PS-740 Internal Power Supply & 2D 7.740* 9-band 200w PEP xcvr w/mic3 1099.00 86993 *FREE PS-740 Internal Power Supply & 159.00 14995 *EX-241 Marker unit. 39.00 *EX-242 FM unit. 39.00 *EX-243 Electronic keyer unit. 50.00 *FL-54 270 Hz CW filter (1st IF). 47.50 *FL-54 270 Hz CW filter (2nd IF) 95.00 *FL-54 270 Hz CW filter (2nd IF) 95.00 *FL-54 270 Hz CW filter (2nd IF) 159.00 *FL-54 200 Hz CW filter 159.00 *Grano Scanning mobile microphone 39.00 *FL-55 200 Hz CW filter 39.00 *FL-55 Transverter switching unit 29.00 SM-5 8-pin electret desk microphone 39.00 K-202 10A interface; 730/2KL/AH-1 7.50 FL-35 200 Hz CW filter 39.00 K-202 10A interface; 730/2KL/AH-1 7.50 K-2	Open Electret des microphone Regular SALE C-71 Cooling fan for PS-15. 71.0 39.95 SP-3 External base station speaker 49.50 Speaker/Phone patch - specify radio 39.00 129*5 C-10 Colling fan for PS-15. 71.0 SP-3 External base station speaker 49.50 Speaker/Phone patch - specify radio 39.00 129*5 C-10A Memory back-up 39.00 314*5 AT-500 500w 9-band automatic ant tuner 49.00 39*9 PA-1 5-band mobile antenna w/tuner 29.90 233*5 OPC Optional cord, specify 2 of 4-pin 550 GC-4 World clock 99.95 PC-20 Poinonal cord, specify 2 of 4-pin 550 GC-4 World clock 99.95 State armollier Regular SALE C-251D 80 Watt 6m transceiver \$699.00 599*1 SM-2 Electret desk microphone 30.00 C-271H 100w 2m FM/SSB/CW xcvr 89.00 174*5 PS-15 external power supply 149.00 134*5 C-1 Cooling fan for PS-15 45.00 EA-25 Mast mounted preamp 84.95 C-71H 175w 430-450 SSB/CW/FM xcvr 69.00	Hand-heid Transceivers Regular SALE 1C-02AT for 2m 349.00 299% 1C-0AT for 2m 349.00 299% 1C-0AT for 2m 349.00 299% 1C-0AT for 40 MHz 379.00 339% Shadard models C-2AT with TIP 269.50 199% 1C-3AT 220 MHz, TIP 299.95 239% 1C-4AT 440 MHz, TIP 299.95 239% 1C-4AT 440 MHz, TIP 299.95 239% 1C-4AT 440 MHz, TIP 299.95 239% 1C-6AT 440 metage and a 29.95 2300 Hz 200 Hz 200 Hz 200 Hz 200 Hz 2
	ELECTRONIC ELECTRONIC enue; Milwaukee, WI 53216 RANCH STORES 1. 32803 Ith Ave. 4-3238 4-3238 4-3238 A32-9424 Ron In-State WATS No	1-800-242-5195 CSUPPLY® Inc.

Bob Lockwood W4FXI 3 Eighth Street Radford VA 24141

All This and PCII!

Would you like a fully-programmable Morse keyboard that will balance your checkbook and play Sousa marches? Then read on!

The idea of using the Radio Shack/Sharp pocket computer as a memory keyer has been a goal of mine since Wayne Green, publisher of 73, first suggested it in an editorial several years ago. The original pocket computer proved to be much too slow and lacked a com-

2 C = O:J = O:GOTO 12 4 J = LEN (B\$) plex Basic interpreter. Recently, however, I heard the new PCII playing *The Stars and Stripes Forever* at the local Radio Shack and reasoned that the sound function, a programmably-controlled "beeper," could be the ")" key as an input for a variable memory, and has four fixed memories accessible as keys "*", "+", "=", and "-". When a key is depressed, the character produced is translated into a number in which a dot is a 1 and a dash is a 2. Consequently, A becomes 1-2 and B becomes 2-1-1-1. The MID\$ routine peels off the numbers one at a time and sends the results to the GOSUB routine, where a timed beep is produced.

6 C = C + 18 GOTO 14 12 A\$ = INKEY\$: IF A\$ = "" THEN 12 14 IF A\$ = "A" THEN LET A\$ = "12": GOTO 100 16 IF A\$ = "B" THEN LET A\$ = "2111": GOTO 100 (THE REST OF THE LETTERS AND NUMBERS ARE ENTERED IN THE SAME WAY.) 86 IF A\$ = ")" THEN 120 88 IF A\$ = "/" THEN 124 90 IF A\$ = "*" THEN 126 92 IF A\$ = " + " THEN 128 94 IF A\$ = "-" THEN 130 96 IF A\$ = " = " THEN 132 98 GOTO 12 100 L = LEN(A\$) 102 FOR X = 1 TO L 104 C\$ = MID\$(A\$,X,1) 106 IF C\$ = "1" THEN GOSUB 134 108 IF C\$ = "2" THEN GOSUB 136 112 NEXT X 114 IF C = J THEN 2 116 C<J THEN 6 118 GOTO 12 120 F\$ = " ": INPUT F\$ 122 GOTO 12 124 B\$ = " ":B\$ = F\$: GOTO 4 126 B\$ = " ":B\$ = "DE W4FXI": GOTO 4 128 B\$ = " ":B\$ = "UR RST IS": GOTO 4 130 B\$ = " ":B\$ = "QTH RADFORD VA": GOTO 4 132 B\$ = " ":B\$ = "NAME BOB": GOTO 4 134 BEEP 1,8,100: RETURN 136 BEEP 1,8,300: RETURN 138 END

Fig. 1. Morse program for PCII.

26 73 for Radio Amateurs • March, 1985

employed to turn the PCII into the first truly portable memory keyboard.

At the going price of \$199, I could afford only the computer. Consequently, the memory keyer that evolved does not use a printer or additional memory. As an added bonus, no modifications are made to the computer, and the interface can be built in less than an hour.

The Program

As a CW enthusiast, I wanted a keyer with both fixed and variable memories and an active keyboard for long rag-chewing sessions. The program, adapted from concepts of Allan Joffe,* meets those requirements and is a delight to operate. (See Fig. 1.)

The program uses an INKEY\$ routine to keep the keyboard active, employs

*Joffe, Allan S., "Morse Resource —Part 1," 80 Microcomputing, August, 1981.

Using the Keyer

Carefully type in the program. Be sure to change lines 126, 130, and 132 to your call, QTH, and name. Put the PCII in the run mode, type and enter "run." The keyboard is now "active," and depressing any letter or number key will send the code through the beeper. I would recommend that you practice using the keyboard to develop a feel for the timing before you actually put it on the air. By modifying the length of the beeps, lines 134 and 136, one can send properly-timed code up to about 25 words per minute.

The effective use of the variable and fixed memories

adds immeasurably to real CW enjoyment. Imagine you are listening on 15 meters and hear BY1PK. You immediately depress ")" to access your variable memory and type in and enter his call. When he signs, you hit "/" to send what was in the variable memory-his call. Want to send it again? Simply hit "/" again. Now depress and hold the "*" and your call will hit the airways. Use the active keyboard to enter the proper closing.

Let's assume BY1PK hears you and responds. You're ready! Depress "/" to send his call, and then depress and hold the "*" for yours. Continue the QSO by depressing and holding "-", "+", and "=" in turn. Remember your keyboard is active, so you can add the RST and other comments at the appropriate times.

If you are like me and BY1PK did not respond, you can always load a CQ into the variable memory and then change the CQ to the call of whomever responds.

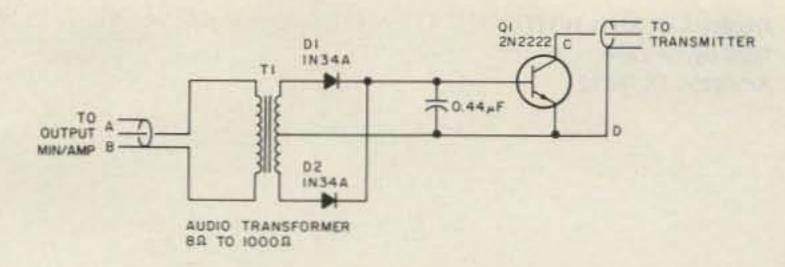
The Interface

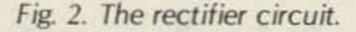
The PCII comes equipped with a 60-pin expansion port. However, Radio Shack does not tell you what the 60 pins are for. I asked myself a simple question, "Would the folks at Radio Shack/Sharp design a pocket computer that enables the programmer to control the number, frequency, and duration of a beep and not access that information to the outside world?" Of course not!

Pick up the PCII, hold it horizontally, and look directly at the expansion port. Use just the top row and count from left to right to pin four. Pin four outputs the beep. Now examine the bottom row of pins. Count from right to left to pin 13. That's your ground.

The beeps are routed from the computer to the in-

DRAKE





terface on a shielded cable. Choose a cable size that will enable you to insert 1/8 inch of the center conductor directly into pin four and braid into pin 13. On the other end of the cable, attach a miniature plug. Once you have inserted the cable into the computer, the beep goes off and the audio signal is routed on the cable to the interface where it will be amplified and converted into dc to key your rig. Sounds complicated, but it's not. The amplifier is pre-assembled for you by Radio Shack. They call it a Mini-Amplifier, and it sells for \$11.95. Attach the cable you just pre-

pared to the input of the Mini-Amplifier. Remember to put in a 9-volt battery.

The rectifier circuit (see Fig. 2) can be built on a piece of 1- by 3-inch perfboard. Attach the Mini-Amplifier output to points A and B. Attach another piece of shielded cable from points C and D to the keyer jack of your rig. Turn on the amplifier/rectifier circuit, your PCII, and rig. Enjoy great CW! After you see how well it works, I would suggest putting the entire interface in a metal case and routing the on/off volume control and jacks to the exterior of the case.

20.50

the HAM S	TATION
220 N. Fulton Ave	Evansville, IN 47710
EQUIP. AT I	OCK OF NEW DISC. PRICES
Orders & Qu	the second se
	1-800-523-7731
	e 812-422-0252 812-422-0231
AEA	HY-GAIN
ARRL	ICOM
ALLIANCE	KLM
AMECO	KANTRONICS
AMERITRON	KENPRO
AVANTI	LARSEN
ASTRON	MFJ
B & W	MIRAGE
BENCHER	NYE VIKING
BUTTERNUT	RADIO CALL BOOK
CONNECT SYST	TEN-TEC
CUSHCRAFT	UNADILLA
DAIWA	VALOR
ENCOMM	WELZ
HAL	YAESU
HUSTLER	LIM TOL
CALL ABOUT O	SCAR EQUIPMENT
PRICES AND A SUBJECT TO	VAILABILITY

T4XC, R4C, AC4, MS4, 3 Filter, NB TR4, AC4, MS4 Marker Luxury 2M	\$639.50 249.50 49.50
ENCOMM ST144 2M H.T HT-1200 2M H.T ST-7T 440 MHZ H.T HC-200 Tuner	\$179.50 139.50 149.50 69.95
HYGAIN HDR-300 Digital Rotator ICOM	\$399.95
751 Xcvr 745 Xcvr 745/P.S 740/Keyer 730 Xcvr 551, FM, Vox, PBT, 6M 402 432 Mhz (Oscar)	\$975.00 629.00 729.00 579.50 449.95 425.00 199.50
2AT 2M H.T. R70 Rcvr 7072 Interface PS20 P.S./SPKR PS 15 KANTRONICS	159.95 459.95 69.95 155.50 99.95
The Interface UTU Interface Various Used Software	\$ 69.50 145.00 CALL
KENWOOD TS130SE, CW TS820S TS520S TS520SE TS520/CW VF0 520 TV502 W/2M	\$499.50 529.50 429.50 429.50 429.50 429.50 99.50 149.50

USED EQUIPMENT . \$639.50 KENWOOD . \$639.50 SP520 . 249.50 DC Module (520/820) . 49.50 SM220/BS-8 TR7950 TR7950

DC Module (520/820)	50.00
SM220/BS-8	299.50
TR7950	299.50
TEN-TEC	
Hercules Qsk Amp	\$899.50
580 Delta	389.50
544 Xcvr, CW, NB	349.50
525 Argosy, NB	349.50
509 Argonaut	239.95
570 Century 21	239.95
263 VFO - Corsair	125.00
283 VFO - Delta	125.00
280 P.S	119.95
252MO P.S	89.95
KR50 Keyer	69.00
670 Keyer	25.00
234 Speech Processor	69.50
2591 2M H.T	199.95
YAESU	
FT901 DM	\$599.95
FT757GX	639.95
FT757AT	199.95
FT107M/DMS/FP107E	589.50
FT101ZD MK 11	525.00
FT101EE, CW	389.50
FT101EX, Fan, DC	389.50
FT101B, Fan	289.50
FT301D, FP301	469.00
FT203R 2M H.T	169.50
FT221 All Mode	269.50
FI110 Amplifier	129.50

Send SASE

for our new & used equipment list. MON-FRI 9AM-6PM • SAT 9AM-3PM Frederick O. Maia W5YI 1020 Byron Lane Arlington TX 76012

Do Volunteer Examiners Work? A 73 Special Report

National VEC W5YI says yes. He should know.

There is much confusion and misinformation about volunteer amateur-radio examinations. The US government is now completely out of the ham testing business. The following is the history of volunteer examinations and how one amateur seeks to make Amateur Radio Service testing readily available nationwide. Texas amateur Fred Maia W5YI is a longtime ham, a QCWA member, and a member of Mensa, the high-IQ group. He publishes the internationally acclaimed W5YI Report, a twice-amonth ham-radio newsletter. He was the first to be appointed a VEC in all regions. The only other national VEC is the ARRL. Here is his story complete with everything you ever wondered about the FCC's volunteer program.

than those of the FCC. He said that government administered tests "do not account for experience and common sense...and were susceptible to 'cramming at the last minute." He said that "the government may be able to remove itself from the testing process without any adverse impact."

Ferris' statement also came at a time when Dick Bash KL7IHP's Final Exam was at its pinnacle. His book listed the verbatim FCC questions and answers to amateur-radio exams. It sold by the thousands. Bash got much of his material from amateurs, who after taking FCC tests, returned the "feedback" cards that he inserted in his book. In all fairness to Bash, his book wasn't that much different from the League's previously published red-and-black License Manual. It was just more accurate. Every year, it seems, the FCC runs out of money and issues its now classic "interim guidelines statement" declaring that routine services will stop until Congress acts on appropriations. Fiscal 1981 (which started in October, 1980) was no exception. With serious FCC budgetary problems and personnel cutbacks, amateur-radio testing was beginning to look like an expensive and unnecessary exercise in futility to them.

Putting two and two together, I wrote a front-page article in my September 1, 1980, W5YI Report about the FCC getting out of the testing business. It was an obvious and logical conclusion to me. Few amateurs put stock in my observations.

Volunteer Testing Becomes a Reality

Senator Barry Goldwater

Goldwater picked up on this theme and proposed as a saving to taxpayers that all amateur-radio operator examinations be prepared, administered, and graded by ham volunteers. Congress approved volunteer testing as part of the "Communications Technical Amendments Act of 1982." It was signed into law by President Reagan on September 13, 1982. On October 22, 1982, the ARRL filed a petition seeking to implement the volunteer testing portion of Public Law 97-259. The following year, a Report and Order was adopted by the FCC authorizing volunteer ham testing. A system of regional VECs (Volunteer Examiner Coordinators) was established to act as a liaison beween the FCC's licensing facility and each team of three volunteer examiners who would administer the tests. The American Radio Relay League had wanted a single national non-profit organization to be appointed as amateurradio operator test administrator. Instead, the FCC embarked on the regional VEC concept "to generate sufficient interest in the VEC function and to get a significant amount of participation in the program."

urning ham-radio testing over to the amateur community really didn't come as a surprise to us. I predicted it nearly four years before it happened. The handwriting was on the wall when the FCC started abolishing its commercial radiotelephone license program. The Third Class Permit was the first to go. As far back as 1980, FCC Chairman Charles Ferris was on record as supporting broadcast industry testing procedures rather K7UGA, politically the nation's highest-ranking amateur-radio operator, played the major role in what was to become Public Law 97-259. Legislation covering volunteer examinations actually had its start, however, in the spring of 1981, when William E. Dannemeyer (R-California) proposed a Communications Act Amendment that would allow volunteers to legally administer the Novice examination. Even though Novice exams had been administered by volunteers for decades, Dannemeyer said: "Government rules forbid volunteer help by a private citizen." Dannemeyer added that: "This practice saves the FCC money...and is more convenient for the amateur community by eliminating the need to travel to an FCC field office, which is often a good distance away." He felt that the law should provide for volunteer amateurradio operator testing.

League Balks at Becoming a VEC

Everyone thought that

once volunteer testing was approved, the ARRL would immediately apply to become a VEC in all regions. Such was not the case. The League said that they wouldn't apply to become a VEC unless out-of-pocket expense reimbursement was authorized. At the League's urging, on November 3, 1983, Goldwater authored a bill (S.1045) to permit volunteers to be reimbursed by applicants up to \$4.00 for ham examinations above the Novice level. A provision was made for increases in the expense reimbursement based on inflation.

Meanwhile, the FCC said that 1984 would be the last year that they would administer amateur-radio operator examinations, and even then only on a quarterly basis. Amateurs began to feel uneasy because it was beginning to appear that future amateur testing would be very scarce...and possibly nonexistent. On December 8, 1983, President Reagan signed FCC budgetary legislation which had ham-test-expense reimbursement tagged to it. It still had to be implemented by the FCC. By the spring of 1984, about a half dozen VECs had been approved by the Commission and they began to accredit volunteer examiners and give ham tests. There were many complaints among VECs about lack of cooperation from the League. It got the volunteer examination program off to a rocky start. The ARRL still had not applied to become a VEC, stating that they were waiting for the Commission to establish amateur-radio-operator exam reimbursement. The FCC issued a Notice of Proposed Rulemaking on March 9, 1984, asking the amateur community how expense reimbursement should be handled. The last year of FCC testing was half over when we filed our proposal with the Commission to become a VEC in all regions. Even though expense reimbursement had not been approved, we agreed to become a VEC based on a unique concept. Instead of amateur-radio-operator testing materials being provided by the VEC, our VEs would be allowed to purchase them in the independent publishing marketplace.

Even though the League said a volunteer testing program without expense recoupment would bankrupt them, it didn't appear to us that being a national VEC would be that expensive a proposition, particularly if the needed materials were commercially available. On June 12, 1984, the FCC approved our proposal and appointed us a VEC in all regions-the first VEC to be so authorized. The Commission issued us instructions shortly thereafter. Our program accredits only Extraclass amateurs as volunteer examiners, since only they can administer all written exams and any of the code tests. It also appeared to us that amateur radio was entering the doldrums again. Ham radio showed great growth in the 50s. Amateur radio didn't move forward again until the mid-1970s, when the FCC discontinued charging fees for its ham tests. There has been basically no growth in the number of amateur-radio operators during the past two years.

If a volunteer licensing program was to work, we reasoned that it would require the following elements:

 Simple and streamlined procedures

Wide availability

 A minimum of waiting to administer the tests

Easy administration

An inexpensive cost

Well-publicized availability

We kept these points in mind when making decisions regarding our program.

Volunteer Examiner Coordinator

The VEC does not give tests. A VEC merely coordinates the testing and licensing function and acts as the link between the government and the volunteer examining team. A VEC also:

1) Recruits and accredits volunteer examiners and issues accreditation docuforms, test reports, Certificates of Successful Completion, etc.

5) Collects successful candidates' application forms, answer sheets, and test results.

 6) Prepares and maintains records of testing sessions.

7) Screens and forwards successful applications for amateur-radio operator licenses to the FCC in Gettysburg PA.

8) Resolves defects in FCC Form 610 made by applicants.

9) Evaluates test questions to ensure clarity and accuracy and forwards recommendations to the FCC.

10) Determines amount of out-of-pocket reimbursable expenses and ensures that annual expense certification documents are forwarded to the FCC.

The Volunteer Examiner

The FCC requires that three volunteers administer amateur-radio operator examinations above the Novice level. The volunteer testing program rules require that the written exams be administered by amateurs holding higher class licenses than those tested. Only Extra-class volunteer examiners can administer the 13and 20-wpm code tests. In view of this, we only accredit Extra-class amateurs in our program. To be a VE under our program, you simply must send us the following signed statement along with a photocopy of your current FCC amateur Extra-class license: "I am a currently licensed Extra-class amateurradio operator and wish to be a volunteer examiner. I have never had my station or operator license revoked or suspended. I do not own a significant interest in nor am an employee of any company or entity engaged in making, preparing, or distributing amateur-radio equipment or license-preparation materials. My age is at least 18 years old." There are no

ments.

2) Keeps volunteer examiners aware of additions and amendments to program rules.

3) Provides for or approves amateur testing materials.

4) Provides for necessary test-session forms such as FCC Form 610, application



Fig. 1. Volunteer examiner certificate.

73 for Radio Amateurs . March, 1985 29

other requirements and the accreditation is for an indefinite period of time. (Send to: W5YI-VEC, PO Box 10101, Dallas TX 75207.) We also have a volunteer examiner certificate (see Fig. 1) available for \$1.00, but it is not necessary that a VE have this.

Since it takes a three-man accredited VE team to give ham tests, it is important that you recruit at least two additional (and preferably more) Extra-class amateurs in your area to assist with test administration. No examinations can be given without three fully accredited VEs. Both large-scale and small test sessions (as few as a single applicant) can be conducted.

So You Want To Give A Test

Until recently, a VEC had to notify the FCC 30 days in advance of an amateur-radio operator testing session. This required that we be notified a minimum of six weeks in advance. We wrote the FCC last November asking for a modification of this rule. The purpose of this notification was to provide local FCC field offices with testing information so that they can properly respond to amateur-radio operator test inquiries. We felt that the letter writing was burdensome, required excessive advance planning on the part of the VE, and we noted that some testing sessions (such as those involving ham-radio graduating classes or handicapped individuals) are not open to the public. Effective January, 1985, the FCC notification requirements have been eliminated. This has greatly speeded up test administration. VEs

now only have to advise the VEC that a test session will be held and request appropriate testing information. This can even be done by telephone! The test session can then be held immediately. All we require now in the way of advance information is the city and state that the test will take place in, the date of examination, and the name, callsign, address, and telephone number of the volunteer examiner.

The VEs must make a public announcement before each examination session. The announcement must show the amount of reimbursement fee required from each candidate and where and how it is to be paid. This public announcement can be in any form, including an announcement at a club meeting, club bulletin release, posted handbill at the local ham equipment supplier, or an announcement on your local amateur repeater.

Testing Materials

the correct answer. The ARRL and Dayton Amateur Radio Association contributed the most questions and it took over a year to come up with all of the needed questions. Many left a lot to be desired.

The FCC released the questions to the public in various PR bulletins. Many amateurs not familiar with the volunteer examining program were shocked to learn that the actual questions were now publicly available from the Commission. Only the questions and not the answers were released. Many questions had more than one right answer. We filed a Freedom of Information Act request with the FCC for the answers. This was approved and I sent the FCC's contract copying service to the Personal Radio Branch in Washington DC to get them. We later forwarded the answers to all known amateur-radio operator license-preparation material publishers.

The ARRL went on record as stating that, in their opinion, not only the questions, but the multiple-choice answer and distractors (wrong answers) should be part of the question pool as well. The FCC said that any amateur that memorizes all questions in the pool would have to have knowledge of the subject since the number of questions was so vast (see Fig. 2). The Advanced questions were due for revision in February and may have been already revised by the time you read this. Our understanding is that very few questions will be changed, however. The FCC revises the question pools once a year on a staggered quarterly basis. Volunteer examiners submit their recommendations for question changes, deletions, and additions, according to the schedule in Fig. 2, to their VECs, who in turn forward them to the FCC.

On June 27, 1984, the ARRL applied for VEC status in all regions to take effect upon implementation of expense reimbursement. It was the first instance that a license-preparation material publisher had applied to coordinate tests. As a prerequisite to the ARRL becoming a VEC in all regions, the League was required to release their multiple-choice questions to the public and place them in the public domain so as not to gain a publishing advantage. The League sent their multiplechoice questions and answers to all other VECs and known license-preparation publishers. They were advised that they could republish them if they wished. At least two of them did (West Radio School and AMECO) and more are sure to. The ARRL was approved as a national VEC on July 21st.

The enabling legislation not only authorized volunteer ham-test administration, but preparation by amateurs as well. During 1982 and 1983, the FCC mounted a campaign to develop banks of questions which would form the various amateur-radio examination pools. It was decided that ten times the number of questions as needed in any one test would be generated.

The amateur community was invited to submit questions for use in the examinations-one question to a sheet of paper complete with the proper answer and reference source confirming

License Class	Written Element	Question Pool	FCC Bulletin	Current Version	Questions Reviewed
Novice	Element 2	200 questions	PR-1035A	August, 1984	July 1
Technician/ General	Element 3	500 questions	PR-1035B	November, 1984	October 1
Advanced	Element 4A	500 questions	PR-1035C	April, 1984	January 1
Extra	Element 4B	400 questions	PR-1035D	April, 1984	April 1

Fig. 2. The FCC question pool.

30 73 for Radio Amateurs . March, 1985

License-Preparation Materials

Widespread availability of adequate testing and license-preparation materials must occur if volunteer testing in the Amateur Radio Service is to succeed. We have approved the tests of the West Radio School (Gordon West WB6NOA, 2414 College Drive, Costa Mesa CA 92626; (714)-549-5000) for use by our VEs. Gordon has ten different versions of every written and code test. We merely advise VEs which versions should be administered. In the interest of making volunteer amateur testing more readily available, Gordon has reduced the price of his testing series to only \$10.00 for all of his testing materials.

The West Radio School VE Test Set contains ten dif-

Challenger Terminal Unit MARK SPACE POWER

Kantronics Quality at a Knockout Price

The new Kantronics Challenger makes you the winner with superior performance at a knockout price. The Challenger terminal unit is designed for RTTY/ASCII/ AMTOR operation with any of the Kantronics software programs. Compare our specifications with the competition, then check the price. Challenger's four pole switched capacitance filter gives sensitivity and selectivity found in units costing much more. And with only 5mvRMS of audio required to drive Challenger, you can really chase the weak signals. With features like Scope Outputs, Direct FSK or Crystal Controlled AFSK, and an Extruded Aluminum Case, you know this is Kantronics quality.

\$99.95

If you really want to work RTTY/ASCII/AMTOR without breaking the budget, get **Challenger** and a Kantronics software program. Kantronics currently offers programs for Apple, Atari, TRS-80C, VIC-20, TI-99, and Commodore 64 computers. Editing * Receive Message Storage * Variable Buffer sizes * Diddle * Word Wraparound * Time and Text Transmission.

Hamsoft/Amtor - Includes all

features of Hamsoft plus

modes of AMTOR.

Hamtext/Amtorsoft

baud rate measure.

combination.

communication in all three

Amtorsoft - Includes all the

features of Hamtext but is for use

with AMTOR ONLY. The Apple

program is available only as a

Supertap - Receive Only CW.

inverted, bit inverted, and

RTTY, ASCII, AMTOR * Decode

unusual bit order * Multiple line

display * "SCOPE" feature for

"NEW KID" ON BLOCK

Kantronics Software

Hamsoft — Send/Receive CW, RTTY, ASCII * Split Screen Display * Message Ports * Type-Ahead Buffer * Printer compatibility.

Hamtext — Includes all features of Hamsoft plus Text

Specifications

Input Filter — Four pole Switched Capacitance Filter with 170Hz Shift RTTY bandwidth of 260Hz nominal. Copies any shift.

Audio Input — Minimum level 5mvRMS. Input impedance is 600 ohms unbalanced. Accepts baudot or ASCII code up to 300 baud. Max input level is 12VRMS.

AFSK Output — Crystal controlled. Mark-2125Hz; Space-2295Hz (170 shift). Level 100mvpp (35mvRMS) standard. Optional 500mvpp (175mvRMS). Output impedance 600 ohm unbalanced.

FSK Output — Open Collector +40 VDC Max. Polarity can be reversed.

Scope Output - 10K ohm output impedance.

PTT Output - Open Collector +40 VDC Max.

Computer Connection — TTL Compatible. Inputs also RS232 level compatible.

Power Requirements — 11 to 15 VDC (12VDC nominal) 75ma

Construction — Precision Extruded Aluminum Alloy Case

Dimensions - 1.9"H x 5.9"W x 7"D

Weight $-1\frac{3}{4}$ lbs.

1202 E. 23rd Street Lawrence, Kansas 66044

ferent versions of the Element 3, Element 4A, and Element 4B written examinations and ten versions each of the 5-wpm, 13-wpm, and 20-wpm code tests on three cassette tapes. You can photocopy as many blank test sheets as you need once we tell you which one to administer. The code tests are excellent. You don't have to say a thing. All of the testing instructions-even a practice copying session-is right on the tape. The test set includes all of the answer sheets for the VE team. The \$10.00 price is actually under his cost, but he wants this as his contribution to the volunteer testing program.

Once the test questions and answers are known, the pass rate should dramatically increase. Gordon West, owner of the West Radio School, is a nationally recognized writer and educator. He teaches his ham classes based on the actual questions in the pool. While the VE program is currently averaging a 48% success rate nationally, a recent West graduating class had an 87% pass rate. (172 students out of 197 administered Element 3 passed!) Clubs that plan license upgrade classes would do well to use West Radio School's manuals, which are based on the VE question pools. Actually, we will approve any credible amateur-radio operator tests for use in our VE program. Effective January 12, 1987, the volunteer examiner as well as the VEC may select the test questions/answers and design the examinations. Marty Schwartz KB2LO of AMECO is in the process of releasing revised test manuals which not only have the approved questions, but also multiplechoice questions, answers, and distractors to be used for testing. AMECO's tests, like those of West Radio, use the ARRL multiplechoice questions. Dick Bash also advises he will have

testing materials available eventually. A serious problem facing ham-licensepreparation publishers is that test questions are sometimes changed, making previous manuals and tests obsolete.

The Paperwork

No one likes paperwork, least of all us. We keep it to an absolute minimum. If the FCC doesn't require it, we don't. And there isn't much that is required. We basically only have four forms:

The FCC Form 610 (Application for Amateur Radio Station and/or Operator License) is, by far, the most important. The other required forms are the Certificate of Successful Completion of Examination, the Manifest of Applicants, and the Examination Test Report.

Only the current version (June, 1984) of Form 610 is suitable for the volunteer testing program and it is very important that it be properly filled out. Our instructions to the VE team cover this. Defective applications cause delays and unbelievable time-consuming work and expense for us. We issue every volunteer examiner an accreditation card and a distinctive accreditation number. The Manifest of Applicants merely lists the examinees that were tested and their pass/ fail results by license class. The Examination Test Report reports the number of applicants that upgraded (or failed to upgrade) and the pass/fail results for each element administered in the examination session. A Certificate of Successful Completion of Examination has a dual purpose. It is issued to each candidate who scores a passing grade. When the applicant passes a required telegraphy examination for a higher class operator license but fails the required written examination, it serves as evidence for credit for the telegraphy examination at a subsequent examination session held within 365 days of the date of issue.

When the candidate already has an FCC-issued amateur-radio license and scores a passing grade on all examination elements required for a higher class operator license, it serves as evidence that the candidate is authorized to operate on a temporary basis with the rights and privileges of the higher operating class up to 365 days.

Universal "identifiers" are temporarily appended to an applicant's callsign after he upgrades while awaiting receipt of his new license from the FCC. This is so the applicant may immediately begin using newly obtained privileges. On CW, the applicant signs his callsign followed by the slant bar (/) and the designator. On voice, the word "temporary" followed by the identifier is used. The temporary identifiers are:

KT—Technician AG—General AA—Advanced examination sessions scheduled, our area of VEC jurisdiction is worldwide. Frequently, we have to advise the applicant to contact our nearest volunteer examiner. If an accredited VE is not nearby, we ask the applicant to locate the closest amateur-radio club or Extra-class amateur and have them get in touch with us so that we can possibly schedule a testing session. For those of you who want to upgrade, we suggest that approach. There really is not examination shortage, merely a shortage of volunteers to administer them.

Be the Testing Authority in Your Area

Amateur-radio operators have always volunteered their services in time of need. Now it is time to help ourselves. Volunteer examiners will have a profound influence on the "health" of the Amateur Radio Service. There was no growth in the service last year—about a third less amateurs upgrad-

AE-Extra

Temporary operating authority—the so-called "instant-upgrade" privileges has been extended from 90 days to one year to coincide with the terms of a code credit certificate.

The VE must return the paperwork to the VEC within ten days of test administration, and the VEC must, in turn, return it to the FCC's Gettysburg, Pennsylvania, licensing facility. The paperwork consists of the completed FCC Form 610, a photocopy of the applicant's license, and their answer sheets. (Only the answer sheets. It is not necessary to return the test itself to the VEC.)

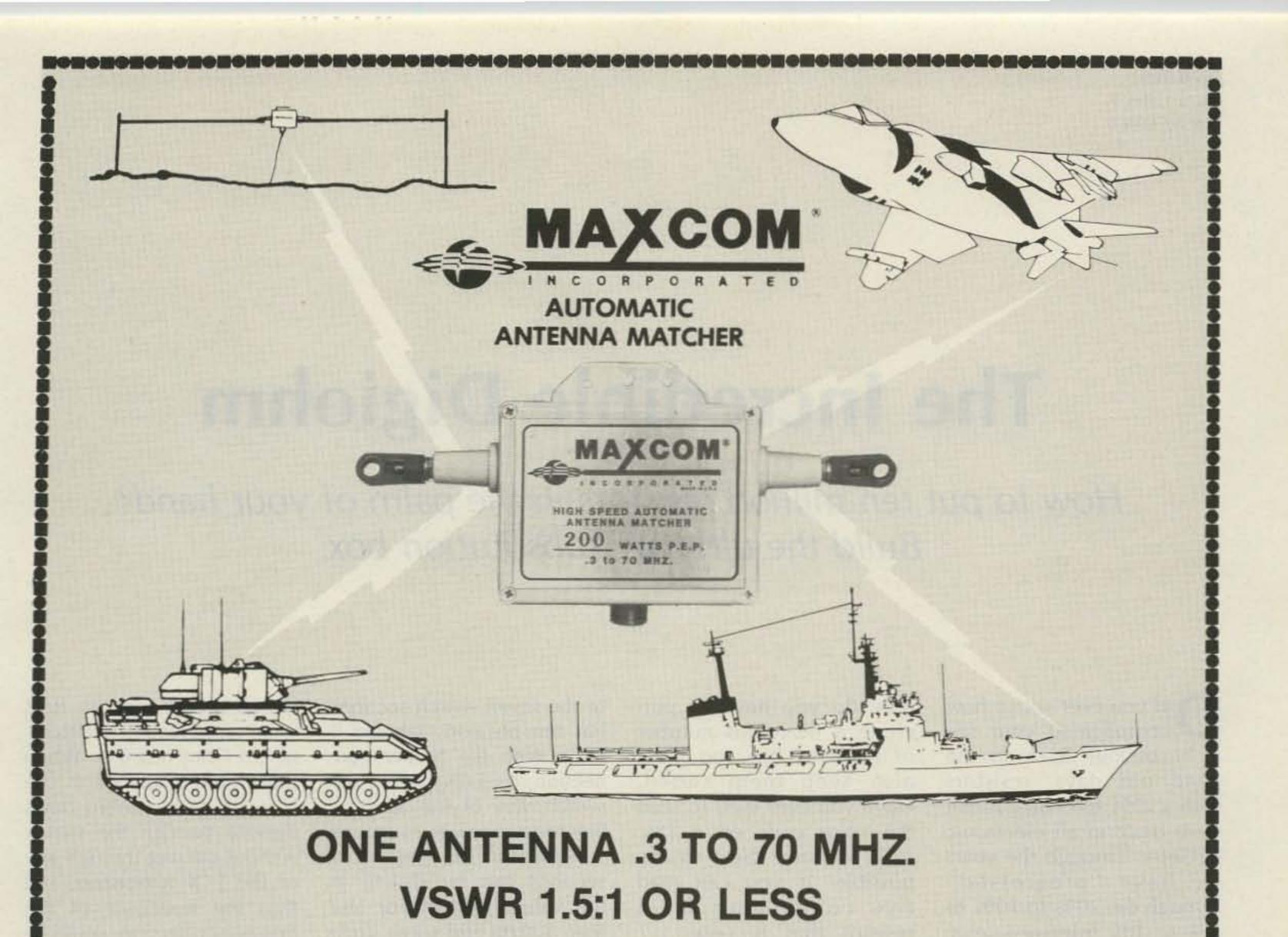
Where's the Nearest Exam?

We get several inquiries weekly from amateurs that would like to upgrade and want to know where we are coordinating amateur-radio operator examinations nearby. While we have dozens of ed. Growth is important to our future...and our country's future.

The VE plays an important role in maintaining the integrity of the volunteer examiner program. Amateur radio can only be as good as its operators, and it is the VE that largely determines who they will be. VEs also bear an important public relations burden. They are expected to be the amateur testing and licensing expert in their area.

If you are an Extra-class amateur-radio operator and would like to participate in the volunteer examiner program, just send us a photocopy of your license and the required signed statement and we will set you up in the amateur testing business at once. Send to: W5YI-VEC, PO Box 10101, Dallas TX 75207. Many VEs give tests on a monthly basis-some before each club meeting. It's really quite easy! Let us hear from you.

32 73 for Radio Amateurs • March, 1985



UNEXCELLED FOR "FREQUENCY HOPPING"

- * NO MOVING PARTS !
- * 5 YEAR WARRANTY !
- * INSTANT MATCHING !
- * 50 OHM INPUT !
- * LOW NOISE !
- * DIPOLE !
- * MARINE !
- * AMATEUR !

- * 100% SOLID STATE !
- * NO CONTROL LEADS !
- * LIGHT WEIGHT !
- * HIGH EFFICIENCY !
- * 200 TO 2KW. P.E.P. !
- * LONG WIRE !
- * MILITARY !
- * AVIONICS !

★ MADE IN AMERICA, BY AMERICANS. ★ Over 2,000 Satisfied Users

"NEW R.F. GROUNDLESS LONGWIRE MODELS NOW AVAILABLE"

CONTACT

MAGNUM DISTRIBUTORS INC.

1831 South Dixie Highway, Pompano Beach, Florida 33060 305-785-2002 • Telex 514365 (English FTL) David Rich Route 1, Box 9 York NE 68467

The Incredible Digiohm

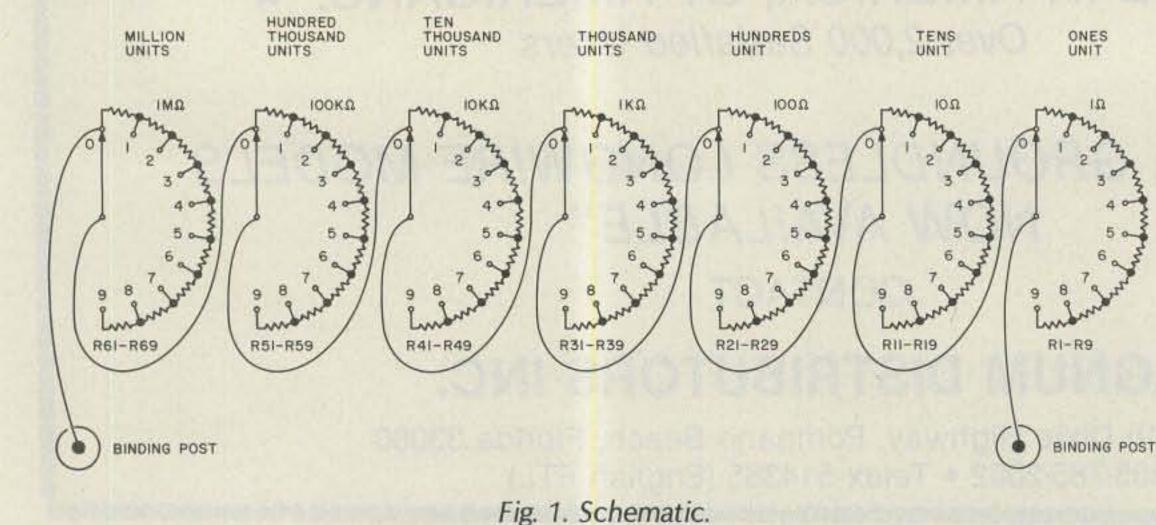
How to put ten million resistors in the palm of your hand? Build the ultimate substitution box.

id you ever notice how complicated your life is becoming? Back in the good old days, resistors with a 20% tolerance rating were basic in all electronic circuitry. Through the years we have "progressed" through the 20% to 10% to 5% to 1% tolerance resistors. Granted there are many circuits where the 20% resistors are still used quite extensively, but as we strive for higher precision, lower noise, higher speed, lower cost, etc., we are seeing an increasing use of 1% resistors.

only do you have to purchase a ridiculous number of resistors, but you must also keep them sorted. Have you ever tried to read the color code on a 1%, 1/4-W resistor? Next to impossible! If you can read five color bands on a resistor that is only 1/4" long, you're in the wrong hobby, you should be a stamp collector. What's the answer to this problem? Read on. Digiohm, the portable resistance box, was designed to make life simple again. Digiohm is capable of any of ten million resistance values from 0 to 9,999,999 Ohms. Digiohm uses a leveroperated switch to dial in any resistance value. Each of the seven switch sections has ten positions labeled 0 to 9. With the proper connection of 63 resistors to the switch, any of the ten million resistance values can be selected in a matter of seconds just by dialing in the value needed. For less than \$20.00 and some junkbox parts (and a little time), you can build Digiohm. Digiohm's theory of operation is simple: When resistors are connected in series, the total resistance equals the sum of the individual resistances. Fig. 1 shows the schematic diagram of Digiohm. As you can see, there are seven identical decade (10-position) switch sections. Each switch section contains nine resistors. The

switch section on the right (ones-unit switch) contains nine 1-Ohm resistors. When the switch is placed in the zero position, current flows directly through the switch without passing through any of the 1-Ohm resistors, and thus the resistance of the first switch section would be

A listing of standard 1% resistor values for values from ten to one million Ohms contains over 480 different resistor values. Not



e time), zero Ohms. m. When the right switch is of operplaced on any value 1

placed on any value 1 through 9, the corresponding number of 1-Ohm resistors are switched into the circuit to provide the appropriate resistance value.

The switch section second from the right is called the tens-unit switch. The tens-unit switch has nine 10-Ohm resistors connected in series and is capable of the following resistances: 0, 10, 20, 30, 40, 50, 60, 70, 80, and 90 Ohms. The other five

Dial	Common Connection to:
0	0
1	1
2	2
2 3	3
4	4
5	5
6	6
7	7
8	8
9	9

Fig. 2. Truth table.

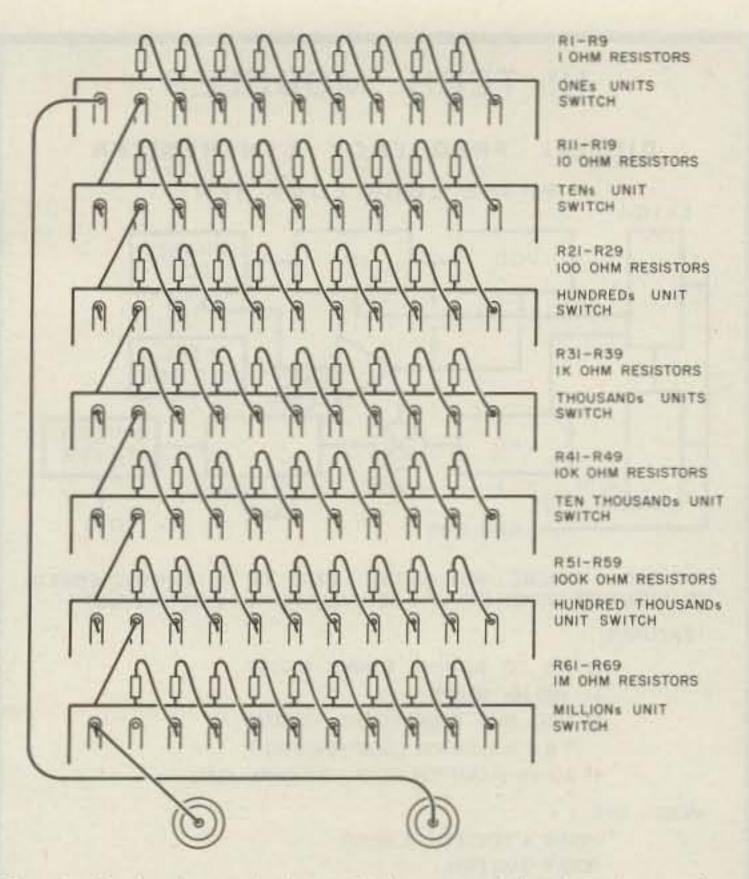
switches are similar. Each consists of nine resistors connected in series. See Fig. 1.

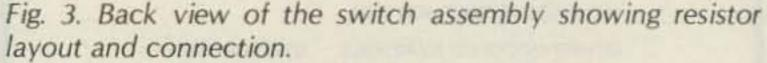
Before construction can begin, it will be necessary to purchase or locate the switch assembly, resistors, binding posts, and box. The binding posts and box are not critical and can be purchased locally if you do not have them in your junk box. The resistors are all 1/4 Watt, 1% tolerance except for the 1-Ohm resistors, which are 5% tolerance. I used 5% for the 1-Ohm resistors because I had difficulty purchasing 1-Ohm resistors with a 1% tolerance rating at a reasonable price. Nine resistors of each of the values shown in the parts list are required; however, for the small extra cost, it is recommended that ten resistors of each value be purchased. The extra resistor may be necessary to replace a resistor which was damaged during construction.


The switch assembly is

model 28531-7 switch assembly is similar to a thumbwheel switch except that it has miniature levers which are used to operate the switch. The lever-operated switch has a couple of benefits over a thumbwheel switch. First, the switch can be reset to zero with a sweep of the hand, permitting instant reset. Second, the lever operation permits rapid switch setting when compared to the standard thumbwheel switch. Although I have discussed the thumbwheel-type switch, any ten-position switch can be used as long as it matches the truth table shown in Fig. 2.

If you purchase the switch assembly from Electronic Design and Sales, it is likely that it will appear as in Photo A. The switch assembly was originally planned to be installed in medical equipment before being purchased as surplus equipment. As Digiohm does not use multiplexer circuitry in conjunction with the decade switch, it will be necessary to remove the bus wiring. This can be done by cutting the wires between switch sections and using a soldering iron and needlenose pliers to remove the short wire segments. It is a good idea to pull the short wire segments from the side opposite the conductor so that the conductor is not accidentally pulled from the







the most critical part of Digiohm. The basic switch section is a single-pole ten-position switch with the numbers 0 through 9 indicated. Fig. 2 shows the truth table for the switch. The switch assembly used to build Digiohm is a Digitran model 28531-7. This switch assembly is available from Electronic Design and Sales, as shown in the parts list. The




Fig. 4. Cutout dimensions.

board. After the wires have been removed, it will be necessary to remove the excess solder from the holes.

After the switch has been prepared, the resistors can be inserted and soldered to the switch. Fig. 3 shows the resistor connection. During construction you will dis-

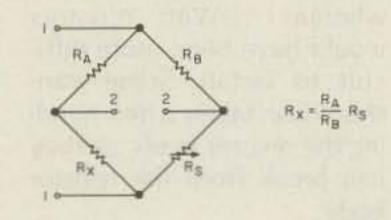


Fig. 5. Digiohm can be used as Rs in a Wheatstone-bridge circuit.


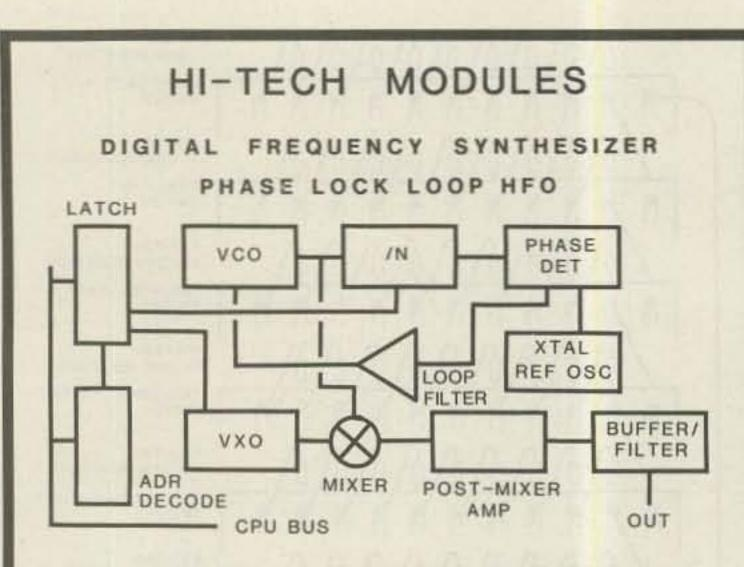


Photo A. Switch assembly with bus wiring.

Photo B. Switch assembly with resistors and wiring installed. 73 for Radio Amateurs • March, 1985 35



THE DFS-1 CAN BE USED AS THE HEART OF A HF SYNTHESIZED TRANSCEIVER DESIGN OR AS A SECOND VFO FOR EXISTING RIGS

FEATURES:

1) 5.0 TO 5.5 MHz TUNING RANGE
 2) 100 Hz STEPS
 3) STD BUS PLUG BOARD FORMAT

 (6 x 4.5, 56 PIN EDGE FINGERS)
 4) 3.0 Vp-p OUTPUT INTO A 50 OHM LOAD

 MODEL DFS-1

WIRED & TESTED \$ 98.00 ADD \$ 3.00 P&H NYS ADDRESSES ADD 7.5%

OTHER MODULES AVAILABLE CALL OR WRITE:

Electronic Systems Consultants, Inc.

P.O. Box 1105, Smithtown, N.Y. 11787 (516) 361-8142

The next step is to mount the switch assembly and the binding posts. After you have mounted the switch assembly and binding posts, you will need to solder the two wires as shown in Photo B.

You are now ready to check out Digiohm. Connect an ohmmeter to the binding posts and set the ohmmeter to the lowest resistance range. With all the switches on Digiohm set to zero, the ohmmeter should read zero Ohms. Next, move the rightmost switch (onesunit switch) through every position while watching the ohmmeter reading. The ohmmeter should correspond to the value set on Digiohm. After you have checked out the ones-unit switch, return it to zero and check the remaining switches in a similar manner. It will be necessary to set the ohmmeter to the appropriate range and zero it before checking each section.

If you run across a problem, it will most likely be a problem without much difficulty.

After you have completed the checkout and have made any required corrections, the front panel can be mounted. I used 1/2 " rub-on vinyl letters to write the word Digiohm on the front panel. Photo C shows the finished product.

In addition to using it as a resistance substitution box, Digiohm can be used as Rs in the Wheatstone bridge shown in Fig. 5.

Whenever using Digiohm, you must be aware of its electrical specifications. Since 1/4-Watt resistors are used, care must be taken not to exceed their rating. The Digitran model 28531-7 switch is rated for maximum switching of 28 volts ac or dc and 50 milliamps of resistive current. In the nonswitching mode, the switch is rated at 1 Amp. The switch has a dielectric rating of 500 volts rms. These ratings are typical for thumbwheeltype switches.

cover why ¼-Watt resistors were specified: ¼-Watt resistors fit quite nicely, whereas ½-Watt resistors would have been more difficult to install. Some care should be taken when bending the resistor leads, as they can break from the resistor body.

After you have finished

soldering the 63 resistors, you'll be ready for a change. The next step is to cut out the front panel for the mounting of the switch assembly and the binding posts. Fig. 4 shows the cutout dimensions. Layout is not critical. Before drilling holes for the binding posts, check their diameter.



poor solder joint or the installation of a resistor with the wrong value. By using the above checkout, you should be able to locate the If you build the Digiohm, you will find that it is a welcome addition to any hobbyist's bench. Good luck and happy switching.

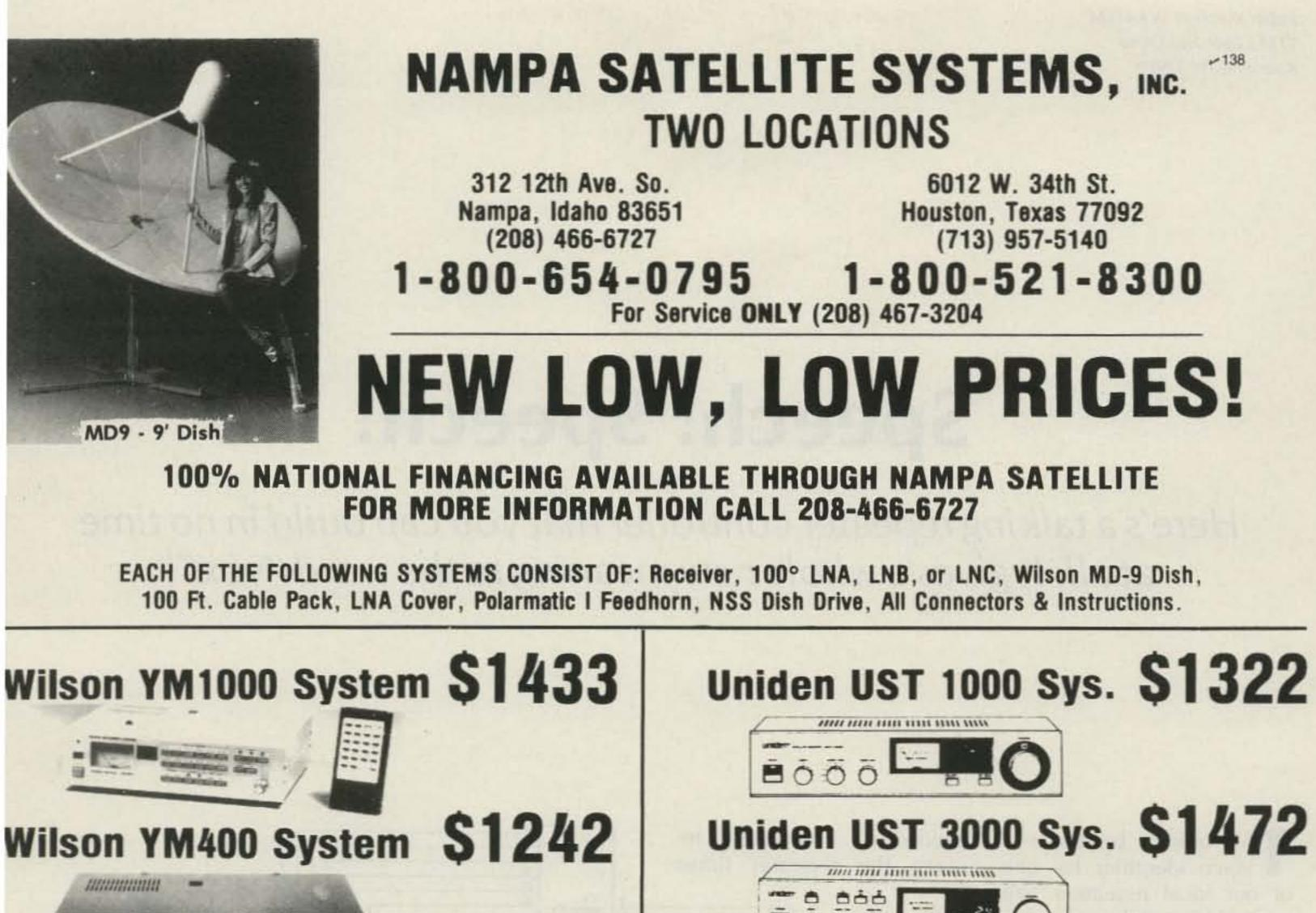
	Parts List
All resisto	rs are 1/4 Watt
R1 -R10	1 Ohm, 5%
R11-R20	10 Ohms, 1%
R21-R30	100 Ohms, 1%
R31-R40	1000 Ohms, 1%
R41-R50	10,000 Ohms, 1%
R51-R60	100,000 Ohms, 1%
R61-R70	1,000,000 Ohms, 1%
Note: Only ect (see te	nine resistors of each value are required for the proj- ext).

J1-J2-binding posts, Radio Shack #274-662 or equivalent

S1—switch assembly, ten position, seven sections. Digitran switch model 28531-7 or equivalent (see text)


Box—Radio Shack #270-627 or equivalent size, $6\frac{1}{4} \times 3\frac{3}{4} \times 2^{"}$

The following is available from Electronic Design and Sales, PO Box 502, Columbus NE 68601: Digitran model 28531-7— \$13.00, ten resistors of each value—\$4.00, complete Digiohm assembled—\$59.95; Nebraska residents add 31/2 % sales tax. Please include \$2.50 for postage and handling.



600	so his seconder owner.		1000		
1	Real and	1	And.	100	
-	1 mart		6.9	-	
		-	-	U	
				Careful Control of the second s	5.1

\$1542 **Drake ESR 240 System S1392 Drake ESR 324 System S1908** Luxor Mark II System \$1692 **Maspro SRS System** Dexcel 1300-01 System \$1543 Dexcel 1200-01 System S1293 Dexcel 900-01 System \$1178



S1233 **Boman SR1500 System STS MBS-SR System** M/A Com H1 System M/A Com T1 System **Toki TR 110S System Toki TR 220 System** Boman SR2500 System S2233 **S1440**

Fansat 3500 System

S1512 S2082 S1982 **S1333 S1462**

OPTIONS with system

PM 9' Dish				 							•		.\$ 60
PM 10' Dish													
Prodelin 10' Dish		-				•		•	•	•			.\$400
Ranger 11' Mesh	D	is	h					•					.\$300
Magnum 12' Dish		-		 					•	*			.\$400

85° LNA			•2								4			4	-	.\$ 8
NSS Memory Track	er		•	•				+						+		. \$10
MTI 2100						•			+				×	*		. \$22
MTI 4100			•		 						53	÷				.\$34
Houston Tracker IV		,			 			+ :								.\$32
Houston Tracker IV	+				 					21		1				\$42

73 for Radio Amateurs • March, 1985 37 Robin Rumbolt WA4TEM 1134 Glade Hill Drive Knoxville TN 37919

Speech! Speech!

Here's a talking repeater controller that you can build in no time at all. It gives a whole new meaning to the word "vox"!

voice identifier for one	needed to completely re- place the repeater timer		20 21 18 19 22	+12V
f our local repeaters. We	10	1C3 MM52164	23	+CI3 100μF 15V

wanted the ability to have several voice ID messages given at proper times during repeater operation.

After the ID software had been written, I noticed that only a little additional hardware and software would be

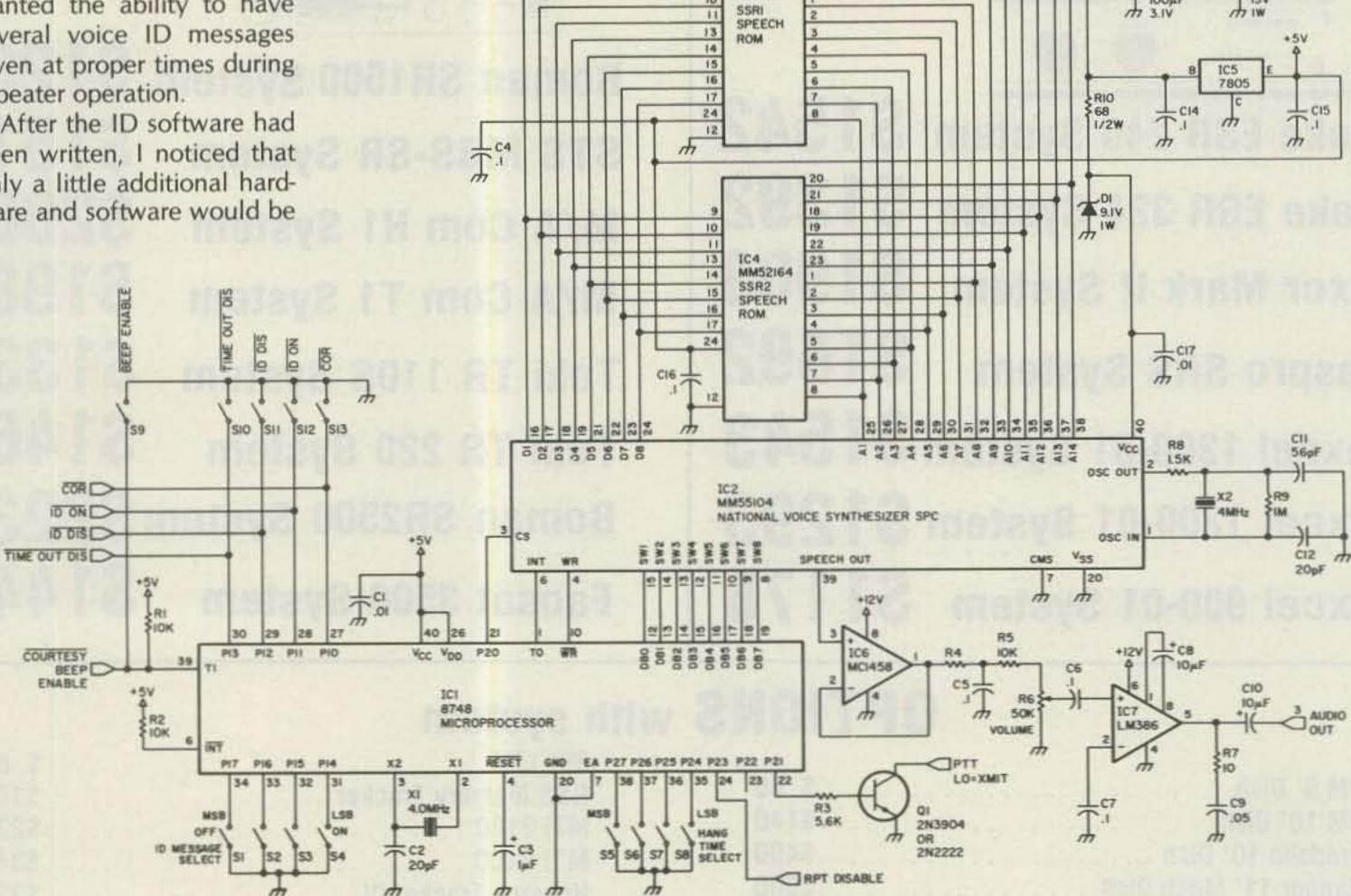


Fig. 1. Microprocessor repeater interface and identifier.

73 for Radio Amateurs . March, 1985 38

board in the all-Motorola repeater. I added what was needed to fully implement the repeater timer and squelch-tail timer functions, and the circuit ended up with the following features:

1) Voice ID with up to 15 switch-selectable messages. Each message can be individually selected or the messages will automatically cycle through, giving a different ID each ID period.

2) ID interval set in software. Ours is set to 9 minutes 45 seconds, but the period can be set to any length up to 255 seconds in 1-second increments.

3) Repeater time-out timer. Time-out time set in software. We set ours to 2 minutes, but any length up to 255 minutes may be specified in 1-second increments.

4) Time-out messages. Ours says "Time out is near" at 15 seconds before time out. Then at 2 seconds before time out, it says "Over and out!" Times and messages may be changed in software.

5) Adjustable hang timer. DIP switches allow selection of hang times in 0.5-second increments from 0 to 7.5 seconds.

6) Courtesy beep at the end of the hang time.

7) Independent disable lines brought out for all functions.

8) Single-supply +12-volt operation.

The Circuit

The circuit shown in Fig. 1 is built around just two major components, the Intel 8748 microprocessor and the National Digitalker chip set. The microprocessor handles all the timing and message-storage jobs while the Digitalker does the actual voice synthesis.

The Digitalker chip set contains a voice-synthesizer

chip, the MM55104, and two speech ROMS which contain the data necessary to generate 143 different words and phrases. A word list showing the words available in the basic chip set is shown in Fig. 2. Two op amps are connected to the output of the voice synthesizer to provide for speech filtering and audio amplification to speaker-level audio. Since speech is digitally constructed in the Digitalker, the output needs to be low-pass filtered to remove extraneous digital noise and high-frequency by-products. This filtering helps the speech to sound more natural. Without it, the speech tends to sound somewhat garbled.

The 8748 microprocessor has attached to it three sets of DIP switches. The first set, S1-S4, is used to select the ID message to be sent at ID time. The second set, S5–S8, is used to select the hang-time length. The last set, S9–S13, is used for function controls. The micro has internal pull-up resistors for most of the lines going to the switches, so only one line, pin 39, needs external pull-up, provided by resistor R1. All lines going to the micro are TTL-compatible, so standard negative-true logic was adopted. That is, grounding a line causes its function to occur.

The function lines out of the processor allow you to control what it does. The COR line is the most important. It connects, with proper interface, to your repeater receiver. Bringing it low triggers all functions done by this circuit. The ID ON line enables you to have the micro continuously send the ID message you have selected with DIP switches S1–S4. The ID DISABLE line prevents ID generation

Word Hex Address	D	23	320 MS SILENCE	47	MILLI-	6C
THIS IS DIGITALKER 00	E	24	CENTI-	48	MINUS	6D
ONE 01	F	25	CHECK	49	MINUTE	6E

TWO	02	G	26	COMMA	4A	NEAR	6F
THREE	03	Н	27	CONTROL	4B	NUMBER	70
FOUR	04	1	28	DANGER	4C	OF	71
FIVE	05	J	29	DEGREE	4D	OFF	72
SIX	06	К	2A	DOLLAR	4E	ON	73
SEVEN	07	L	2B	DOWN	4F	OUT	74
EIGHT	08	Μ	2C	EQUAL	50	OVER	75
NINE	09	N	2D	ERROR	51	PARENTHESIS	76
TEN	0A	0	2E	FEET	52	PERCENT	77
ELEVEN	OB	P	2F	FLOW	53	PLEASE	78
TWELVE	OC	Q	30	FUEL	54	PLUS	79
THIRTEEN	OD	R	31	GALLON	55	POINT	7A
FOURTEEN	0E	S	32	GO	56	POUND	7B
FIFTEEN	OF	Т	33	GRAM	57	PULSES	7C
SIXTEEN	10	U	34	GREAT	58	RATE	7D
SEVENTEEN	11	V	35	GREATER	59	RE-	7E
EIGHTEEN	12	W	36	HAVE	5A	READY	7F
NINETEEN	13	X	37	HIGH	5B	RIGHT	80
TWENTY	14	Y	38	HIGHER	5C	-SS (makes plurals)	81
THIRTY	15	Z	39	HOUR	5D	SECOND	82
FORTY	16			IN	5E	SET	83
FIFTY	17	AGAIN	3A	INCHES	5F	SPACE	84
SIXTY	18	AMPERE	3B	IS	60	SPEED	85
SEVENTY	19	AND	3C	IT	61	STAR	86
EIGHTY	1A	AT	3D	KILO	62	START	87
NINETY	1B	CANCEL	3E	LEFT	63	STOP	88
HUNDRED	10	CASE	3F	LESS	64	THAN	89
THOUSAND	1D	CENT	40	LESSER	65	THE	8A
MILLION	1E	400 Hz TONE	41	LIMIT	66	TIME	8B
ZERO	1F	80 Hz TONE	42	LOW	67	TRY	8C
Territoria de la companya de la comp		20 MS SILENCE	43	LOWER	68	UP	8D
A	20	40 MS SILENCE	44	MARK	69	VOLT	8E
В	21	80 MS SILENCE	45	METER	6A	WEIGHT	8F
C	22	160 MS SILENCE	46	MILE	6B		

Fig. 2. Digitalker master word list.

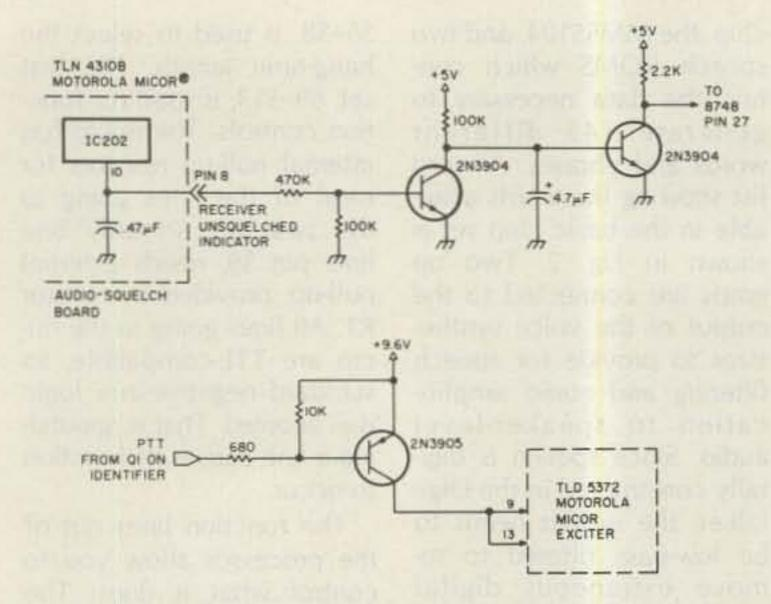


Fig. 3. The Motorola Micor receiver-to-microprocessor interface (top) and the identifier-exciter PTT interface.

whenever it is grounded. The TIME-OUT DISABLE line will defeat the internal time-out countdown and enable Q1 to stay enabled for as long as the COR line is held low.

The RPT DISABLE line is really powerful, as it should be. Whenever it is brought low, Q1 is immediately turned off and all functions are disabled. This line may also be used as a system reset. The BEEP ENABLE line, when grounded, allows the courtesy beep to occur at the end of the hang-time period. Remember that with exception of the PTT line from Q1, all of these lines are limited to a maximum voltage of 5 volts, so be careful when interfacing this circuit into your repeater system. Although all of these lines are connected to on-board DIP switches for local control, they may also be connected to external, opencollector, TTL-level devices for remote control. When using external control, make sure that all on-board DIP switches are set to their open, or off, positions.

ed for all ICs. Since the circuit draws about 200 mA at 12 volts, a small TO-220style heat sink was provided for the 5-volt regulator, IC7. Also note the 15-volt, 1-Watt zener across the 12-volt bus. That little diode, placed on each board in the repeater system, has saved my backside several times when lightning hit or when the main-supply pass transistor in the repeater shorted out. I highly recommend its use. work as advertised. You're ready to interface the circuit into your repeater.

Obviously, I can't show you how to interface to all equipment, but Fig. 3 shows the interface we used between the circuit and the Motorola Micor[®] audiosquelch and transmitter-exciter boards in our system.

Once interfaced into your system, all you'll need to do now is set the HANG-TIME SELECT switches. They are set in binary. First, determine the number of half-seconds of time desired. Then consult the chart in Fig. 4 for the proper switches to close. If all switches are open, there will be no squelch tail. The PTT will follow the COR signal immediately.

Here's how the system operates once successfully interfaced. When the receiver senses an incoming signal, it pulls the COR line low. Two events then occur. First, the PTT transistor is turned on to enable the repeater transmitter. Second, the ID interval timer is started and will continue to run until it times out. Voice ID is then certain to occur unless disabled by the ID DISABLE line, regardless of the state of the COR line.

When the COR line is released, or brought high again, the hang-time countdown is begun. When this countdown is complete (at a time set by the HANG-TIME SELECT switches), the processor turns off Q1, thereby turning off the transmitter. If the courtesy-beep line has been tied low, the processor will also command the voice synthesizer to send a short beep of 400-Hz tone. If the COR line is held low, about 15 seconds before

	Parts List	
Resistors		
R1, R2, R4, R5	10k, 1/4 W, 10%	\$.24
R3	5.6k, 1/4 W, 10%	.06
R6	Potentiometer, 50k	.59
R7	10 Ohm, 1/4 W, 10%	.06
R8	1.5k, 1/4 W, 10%	.06
R9	1 M, 1/4 W, 10%	.06
R10	68 Ohm, 1/2 W, 10%	.06
Capacitors		
C1, C17	.01 uF, disc ceramic, 50 V	.40
C2, C12	20 pF, disc ceramic, 50 V	.40
C3	1.0 uF, electrolytic, 15 V	.59
C4-7, C14-16	0.1 uF, disc ceramic, 50 V	1.40
C8, C10	10 uF, electrolytic, 15 V	1.18
C9	.05 uF, disc ceramic, 50 V	.20
C11	56 pF, disc ceramic, 50 V	.20
C13	100 uF, electrolytic, 15 V	.69
IC1	Microprocessor, Intel 8748	
IC2-4	National Digitalker chip set	35.00
IC5	LM7805 voltage regulator, 5 V	.79
IC6	MC1458 dual op amp	.59
IC7	LM386 power op amp	.89
D1	Zener diode, 9.1 V, 1 W	.25
D2	Zener diode, 15 V, 1 W	.25
Q1	Transistor, NPN 2N3904 or	
	equivalent	.25
X1, X2	Crystal, 4.0 MHz	7.90
S1-S4, S5-S8	DIP switch, SPST, 4 position	2.38
S9-S13	DIP switch, SPST, 8 position	1.49
	PC board	*
	Socket, 40-pin DIP (two)	.98
	Socket, 24-pin DIP (two)	.66
	Socket, 8-pin DIP (two)	.32
	Heat sink, TO-220 style	.25
* Available from	author	

Construction and Operation

Our prototype circuit was built on a Vector 3677-2 DIP plugboard for ease of mounting in our repeater. I highly recommend building the circuit on plug-in boards. It surely makes debugging easier! Sockets were providAfter the circuit is wired, check it over carefully several times. If possible, have a friend check it too. There isn't much to it, but the ICs are expensive, so don't take a chance.

After checking the wiring and before you insert the ICs in their sockets, check the power-supply voltages. Once you're satisfied that all is in readiness, set all DIP switches to their open position, plug in the ICs, attach a speaker, and apply power. The circuit should wake up with a short burst of unintelligible speech followed by silence.

Next, close all of the ID MESSAGE SELECT switches. Then close the ID ON switch. The circuit should then cycle through the ID messages that have been preprogrammed into the processor. If all is OK thus far, congratulations! The rest of the functions should now also

40 73 for Radio Amateurs • March, 1985

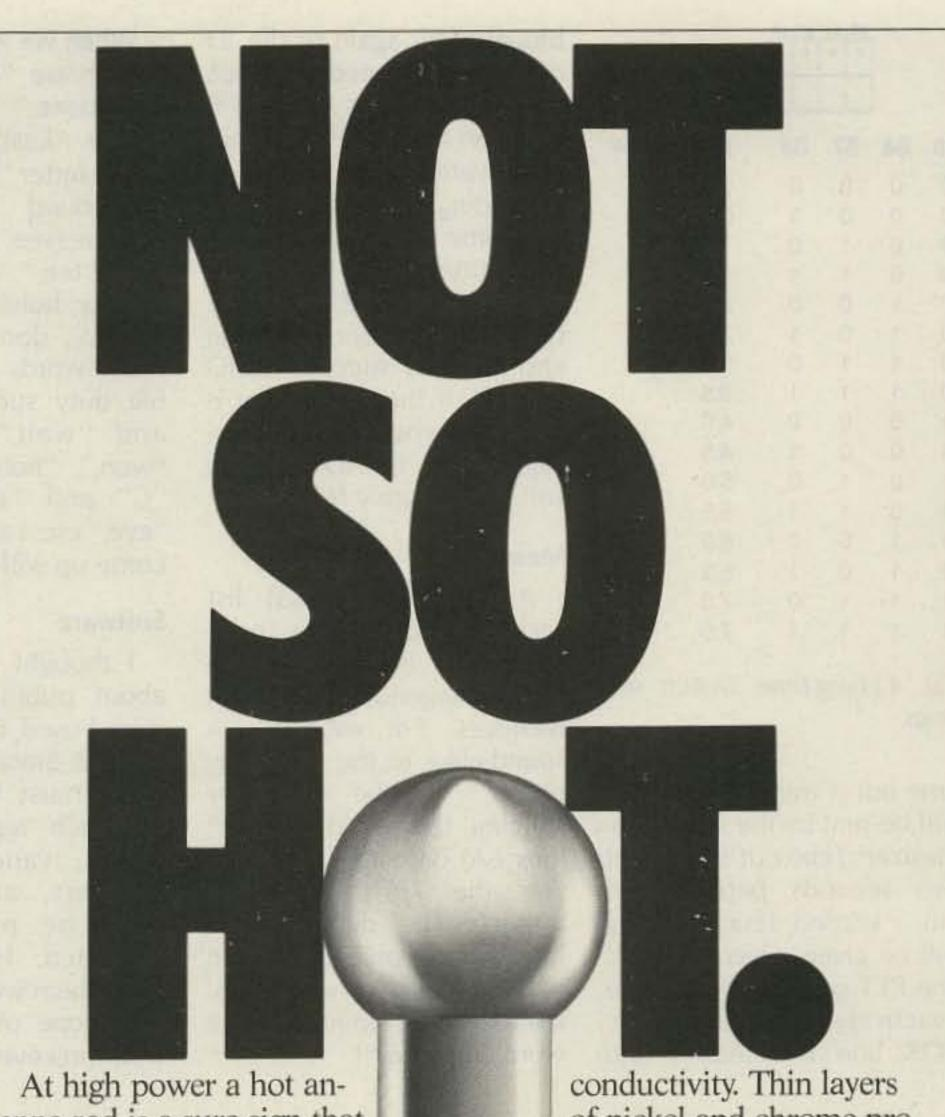
RF TRANSISTORS

FRESH STOCK - NOT SURPLUS TESTED — FULLY GUARANTEED

2-30MHz 12 Rating 20W 80W 80W 100W 110W	Ea. \$14.50 18.00 18.00 25.00	Match Pr \$32.00 40.00 40.00 54.00
20W 80W 80W 100W 110W	\$14.50 18.00 18.00 25.00	\$32.00 40.00 40.00
80W 100W 110W	18.00 25.00	40.00
100W 110W	25.00	
110W	and the second se	54.00
		Track 0 7 973
	27.00	58.00
150W	38.00	82.00
25W	17.00	40.00
25W 13W	17.00 14.50	32.00
150W	42.00	90.00
		27.00
	11.00	25.00
	12.00	27.00
50W	12.00	27.00
60W	15.00	33.00
		33.00
		35.00
		35.00
1.21.21.11.22		27.00
and the second se		40.00
	16.50	36.00
12W	3.00	9.00
3W	2.50	8.00
40W	13.00	29.00
15W	10.00	23.00
15W	6.00	15.00
		39.00 33.00
	1.007.0005	55.00
	and the second se	C. S. Marca
	the second se	Match/Pr
		\$32.00
	A DATE OF A DATE	
		39.00
		_
30W	12.00	-
30W	15.00	-
40W	16.00	
80W		59.00
		59.00
	0.5.6.5.5.	-
		39.00
		39.00
		1 - 1
	18.00	_
25W	23.00	-
40W	24.00	59.00
60W	29.50	69.00
80W	29.50	-
125W	37.00	-
1W	1.25	-
		-
		=
		_
		-
		_
40W	12.00	29.00
	FET	and the second design of the s
30W	\$22.50	-
30W	35.00	-
150W	92.00	-
	and the second se	T
		-
	and a second	
n on CD, PT	. RF. SRF.	SD P/Ns
eering Dept	(619)	744-0728
and the second second		
EM & Quanti	ity Discounts	\$
Order \$20	Add \$3.50	Shipping
		VISA/MC
IS ONLY:	800-854	-1927
		AA
1111		
1320 Grand /	Ave San	Marcos
	60W 60W 80W 60W 60W 80W 60W 12W 30W 40W 15W 15W 90W 75W 50W High Gain Mat 75W 15W 12W 40W 3.5W 25W 1W 30W 30W 40W 80W 80W 80W 80W 5W 30W 70W 1.8W 0.5W 15W 25W 40W 80W 80W 125W 1.8W 0.5W 15W 15W 25W 40W 60W 80W 125W 1.8W 0.5W 15W 15W 25W 30W 70W 1.8W 0.5W 15W 15W 25W 30W 40W 50W 15W 15W 25W 30W 70W 1.8W 0.5W 15W 15W 15W 15W 15W 15W 15W 15W 15W 1	30W 11.00 50W 12.00 60W 15.00 60W 15.00 80W 16.00 80W 16.00 60W 12.00 60W 12.00 60W 12.00 80W 18.00 60W 16.00 30W 2.50 40W 13.00 15W 10.00 15W 10.00 15W 10.00 15W 15.00 50W 24.00 High Gain Matched Ouads A VHF TRANSISTORS Rating Ea 15W 10.00 12W 12.00 40W 13.50 3.5W 10.00 12W 12.00 40W 12.00 40W 15.00 1W 2.50 30W 12.00 5W 6.00 30W 13.00 70W 18

At high power a hot antenna rod is a sure sign that power is going to waste. At lower power you're losing the same percentage of energy, but the dissipation is so rapid you can't feel the heat. That's why it's important to know the cold facts about Larsen antennas. Our exclusive Kulrod® whip minimizes RF loss regardless of the watts applied, so you can talk farther. It stays cool to the touch even at high power. The stainless steel rod is first plated with nickel, then with copper for high

conductivity. Thin layers of nickel and chrome protect the copper from corrosion and provide a sleek finish, without hindering performance. So whether you're calling for fun, or calling for help, you can depend on Larsen antennas and our nononsense warranty to deliver a strong, clear signal... instead of a lot of hot air.



Shown in cutaway: Top plating of chrome. Inner platings of nickel, copper and nickel over stainless steel rod. (Layers not drawn to scale.)

Lorsen Antennos The Amateur's Professional[™]

See your favorite amateur dealer or write for a free amateur catalog.

IN USA: Larsen Electronics, Inc. 11611 N.E. 50th Ave. P.O. Box 1799 Vancouver, WA 98668 206-573-2722 IN CANADA: Canadian Larsen Electronics, Ltd. 283 E. 11th Ave. Unit 101 Vancouver, B.C. V5T 2C4 604-872-8517

LARSEN," KÜLROD" AND KÜLDUCKIE" ARE REGISTERED TRADEMARKS OF LARSEN ELECTRONICS, INC.

See List of Advertisers on page 80

73 for Radio Amateurs . March, 1985 41

	55	56	\$7	80	
1	_	1	-	-	
		_			

- CLOSED

S 5	S6	S 7	S 8	Hang Tim
0	0	0	0	0.0 sec.
0	0	0	1	0.5
0	0	1	0	1.0
0	0	1	1	1.5
0	1	0	0	2.0
0	1	0	1	2.5
0	1	1	0	3.0
0	1	1	1	3.5
0 1 1	0	0	0	4.0
1	0	0	1	4.5
1	0	1	0	5.0
1	0	1	1	5.5
1	1	0	0	6.0
1	1	0	1	6.5
1	1	1	0	7.0
1	1	1	1	7.5

Fig. 4 Hang-time switch settings.

time out a warning message will be sent by the voice synthesizer: *Time out is near*. At two seconds before time out, a second, final warning will be given: *Over and out!* The PTT output will then be deactivated until either the COR line is released and brought low again or the ID cycle is completed, at which time a voice ID message will be given and the PTT output deactivated again.

Holding the COR line low past time out will keep the transmitter off, but automatic ID with PTT activation will still occur at the end of every succeeding ID interval. If the synthesizer is speaking when the ID message is due, the ID message will immediately follow.

Messages

Although the word list seems at first glance to be somewhat limited, a little applied ingenuity can work wonders. For example, a sound-alike to the word "repeater" can be made by splicing the word "meter" (hex 6A) onto the utterance "re-" (hex 7E) to form "remeter." The difference is hardly noticeable on the air, especially if your users' minds are listening for the word "repeater"! When we wanted to put in the phrase "high over East Tennessee," we used two splices. "East" was made up of the letter "E" spliced with the sound "SS" (hex 81). "Tennessee" was formed with "ten," "SS," and "C." Sneaky, huh?

Also, don't forget that many words can serve double duty such as "weight" and "wait," "one" and "won," "hour" and "our," "C" and "sea," "I" and "eye," etc. I am sure you can come up with many more.

Software

I thought long and hard about publishing the software I used, but decided not to do it. Since messages and times must be customized for each repeater owner's wishes, various addresses, pointers, and constants must be precisely programmed. How to determine them would be beyond the scope of this article. I will, however, furnish preprogrammed and customized microprocessors for a modest sum.

A version of software is also available for ID-only operation with no timers except those needed for identifier operation.

Conclusion

Voice synthesizers are becoming increasingly popular on repeaters across the country. This circuit provides an inexpensive way to add voice to your repeater, to demonstrate the claim that your repeater is "microprocessor controlled," and to eliminate those old and sometimes unreliable 555 timer circuits. For those who are interested, PC boards and microprocessors are available from the author.

I would like to thank Sam Kirby WB4HAP for building the prototype of this circuit and offering his repeater as the proving ground for its operation.

TUBES FOR SALE


			CAL CLARK	
	2C39A	29.00	5AR4	4.95
	2K25 RAY	75.00	5U4GB	4.95
	3B24WB	7.00	EL-34/6CA7	5.95
-	3B28	9.00	35T	60.00 -
-	3-4002	85.00	KT-88 Gold L.	29.50
	3-5002	85.00	811A RCA	13.50
-	3CX2500F3	549.00	813	30.00 🥌
-	4-65A	68.00	1619	5.00 -
-	4-125A	69.00	5881	8.00
	4-250A	69.00	5894	45.00
	4-400A	80.00	6161	150.00 <
-	4-500B	182.00	6248	195.00 -
-	4-1000A	505.00	6550A	7.50
	4CX2507/G	69.00	7025	3.80
-	4CX300A	170.00	7027A	7.95
-	4CX350A	120.00	7094	195.00 -
-	4CX1000A	395.00	7247	7,00
	4CX1500B	495.00	7581	8.00
	4PR60C	295.00	7851AL	60.00
-	4X150A	55.00	7843	89.00 -
	5CX1500B	775.00	For types not li inquire	isted please

CCTV Camera

ITC 46²/₃ * Vidicon (20PE13A) 600 lines Resolution power: 100-120VAC 60 cycles ± 10% \$125.00 less lense 18-24VAC 60 cycles ± 10% \$120.00 ITC 44³/₃ * Vidicon (20PE11) 500 lines Resolution Power: 18-24VAC 60 cycles ± 10% \$100.00 less lense

ARS ELECTRONICS 7110 DeCelis Pl. VanNuys, CA 91406 818-997-6279, 800-752-4700 CA. only Telex-21506 ARSE,

PORTABLE ANTENNA



MODEL AP-10

Designed for APARTMENTS MOTELS VACATIONS

PRICE

\$46.75

Add \$3.00 Shipping and Handling

Quick Simple Installation. Operates on 2, 6, 10, 15, 20, 30 and 40 meters. All coils supplied. Only 22-1/2 inches long. Weighs less than 2 lbs. Supplied with 10 ft. RG 58 coax and counter poise. Whip extends to 57 inches. Handles up to 300 watts.

VSWR-1.1:1 when tuned Write for more details and other B&W products



42 73 for Radio Amateurs . March, 1985

TUBES and IC's FAST DELIVERY LOWEST PRICES call Toll Free (800) 221-5802

In-depth Inventory - Industrial & Receiving Tubes Here are 2 dozen examples.

3-400Z \$85.00	MRF455 \$19.95
3-500Z 85.00	M2057 15.00
4CX250B 60.00	872A 24.00
572B 53.00	4X150A 35.00
811A 12.00	6DJ8 2.75
813 35.00	6550A 7.50
6146B 7.75	8072 95.00
6360 5.75	8121 95.00
6883B 7.50	8874 215.00
7360 12.95	8877 520.00
8122 110.00	807 6.75
MRF454/A 19.95	8950 11.50
Sylvania ECG Replace	ement Semiconductors
TRANSLET	Allow S3 UPS charge
WEAT C	1 manufactures


1365 39th STREET, BROOKLYN, NY 11218 Tel. 718-633-2800/Watts Line 800-221-5802 TWX710-584-2460 ALPHA NYK.

NUTS & VOLTS The Best Place HAM GEAR **To Find** COMPUTERS SOFTWARE SCANNERS . OPTICS New & Used TEST EQUIPMENT MICROWAVE Electronic SATELLITE AUDIO VISUAL NEW PRODUCTS COMPONENTS + KITS ANTIQUE ELECT. Equipment **Buy-Sell-Trade** PUBLICATIONS PLANS + SERVICES **Our 5th Year** NUTS & VO GAZINE MA PO BOX IIII-G . PLACENTIA, CA 92670 714-632-7721 IOIN 1000s OF READERS NATIONWIDE U.S.A. SUBSCRIPTIONS (MONTHLY) 1 Yr - \$15.00 1st Class; \$10.00 3rd Class LIFETIME - \$35.00 - 3rd Class Mail Only Wish Free Classified Ad

TOUCH TONE® CONTROL

NEVER BEFORE HAS SO MUCH CONTROL... COST SO LITTLE!!


MODEL CS-16 \$164 Amateur net | MODEL CS-1688 \$189 Amateur net



Two independent user programmable three digit passwords permit hierarchy control.

The secondary (user) password can only access 8 of the 16 latched (ON/OFF) functions.

However full 16 function control is available to control operators using the primary password. Additionally secondary password access can be enabled/disabled with a special primary password command.



Our new CS-1688 is the most powerful touch tone controller in the industry! **DIP** switch programmability allows you to choose any of these ten mode/function combinations...

OUTPUT FUNCTIONS D 1 2 3 4 5 6 7 8 9 0 * # A B C

D-7 GROUP

8-C GROUP

INTRODUCING THE MOST POWERFUL LOGGING PROGRAM EVER FOR THE C-64

"Contender Plus II"

FEATURES: 2000 Entries per single sided disk (9 items per entry): Two or dual disk option: Auto or manual time/date logging: Auto or manual band/ mode logging: Edit/update features: forward/reverse scan fully menu driven: complete log review: Print complete log to printer: pring dup sheet to the screen or printer: Print QSL labels auto/manual: Print QSL cards auto/manual: WAS summary and report to screen or printer: DXCC summary and report to screen or printer. Faster than basic. Detailed user manual.

Contender Plus II ONLY \$34.95

CONTENDER PLUS (without DXCC) \$29.95 CONTENDER \$19.95 (without WAS DXCC and two drive option) DEMO Disk \$3.50. SUMTRONIC.

-314

for FREE Fact Sheet or to order write:

CRUMTRONICS SOFTWARE DIVISION P.O. BOX 6187 FT. WAYNE, IN 46896

See List of Advertisers on page 80

Our CS-16 puts repeater control ops...IN CONTROL.

B LATCHED B MOMENTARY and 8 LATCHED 1 OF 8 SELECT and 2. 8 LATCHED **B MOMENTARY** 3. and 1 OF 8 SELECT 8 MOMENTARY and 8 MOMENTARY 1 OF 8 SELECT and 1 OF 8 SELECT 1 OF 8 SELECT and **8 LATCHED** 1 OF 8 SELECT and -16 LATCHED 16 MOMENTARY 1 OF 16 SELECT

COMMON FEATURES

- · Open collector (can drive relays directly) and logic outputs for each of the 16 functions
- SSI-202 central office quality XTAL controlled tone decoder
- Adjustable pre-amp accommodates 10MV-2 volt input
- Retransmission of control tones can be eliminated by use of either

open collector or data strobe logic outputs

- · Operates from 10-25 volts DC. Reverse polarity protected
- 41/2" × 61/2" glass board with 44 pin gold plated edge connector
- · Comes complete with manual and mating connector

Add \$3.00 P&H California residents add sales tax

Call or write for information on these signaling products also: Model CS-10 DIP relay board ... packages 10 DIP relays. Model CS-100... A 19" rack mount that houses a control card and two CS-10's. All inputs and outputs available on convenient barrier strips.

TYPICAL REPEATER CONTROL APPLICATIONS

HI/LO POWER - PL/COF - TIGHT/LOOSE SQUELCH - OPEN/CLOSED SQUELCH -REPEATER ON/OFF - AUTOPATCH ON/OFF - TOLL RESTRICT ON/OFF - RINGBACK ON/OFF -LONG/SHORT HANGTIME - ANTENNA 1/ANTENNA 2 - REMOTE BASE ON/OFF - F1/F2 -AUX LINK ON/OFF - TONE MUTING ON/OFF - SPARE TRANSMITTER IN/OUT - ETC. ETC.

SELECTOR MODE APPLICATIONS

1 OF N FREQUENCIES - 1 OF N PHONE LINES - 1 OF N ANTENNAS - 1 OF N REPEATERS ETC.



Philip Schmitt WA8JXE 1940 Howard Street, #455 Kalamazoo MI 49008

So Why Do They Call It Wireless?

One easy antenna. Five hot bands. Need we say more?

The centerfed multiband antenna—a favorite with amateurs in the 30s, 40s, and 50s—is enjoying a rebirth in the 80s. The need for frequency versatility (given today's crowded band conditions, especially on 80 and 40 meters) and a modern, simpler design approach to antenna couplers have been the two predominant factors responsible for the renewed popularity of this antenna.

outdated. Few amateurs today, for example, couple their balanced-line antennas inductively to the transmitter tank coil or use antennamatching systems that require changing coils or coupling configurations when changing bands. In addition, many of the suppliers of open-wire feedline cited in past literature are no longer in business. Therefore, I have attempted to share in this article a modern design approach to the centerfed multiband antenna which 1 have gleaned from a review of literature, catalog inquiries, experimentation, and discussions with other amateurs.

pear as 1 wavelength on 40 meters, 2 wavelengths on 20 meters, 3 wavelengths on 15 meters, and 4 wavelengths on 10 meters. Cutting for 1/2 wavelength at the lowest operating frequency has become accepted practice because the voltage and current distribution, and hence the impedance and radiation patterns, are more easily predicted at multiples of a half wavelength. See Fig. 1 for construction practices and Fig. 2 for radiation pat-

It is unfortunate, however, that most technical literature on this antenna is

Antenna Design and Characteristics

Traditionally, the centerfed multiband antenna is cut at 1/2 wavelength for the lowest desired band. Operation on all higher bands thus will be on multiples of 1/2 wavelength. For example, an antenna cut for 1/2 wavelength on 80 meters will ap-

Fig. 2. Characteristics of the antenna.

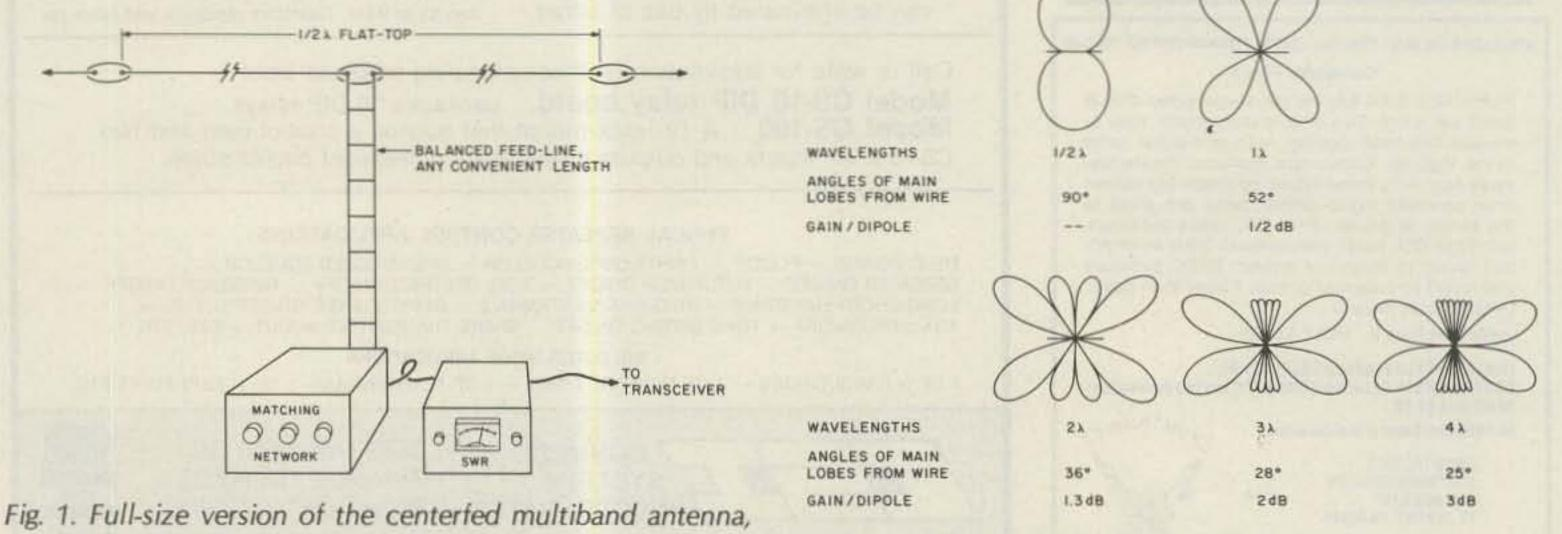


Fig. 1. Full-size version of the centerfed multiband antenna, cut for the lowest band of operation.

44 73 for Radio Amateurs . March, 1985

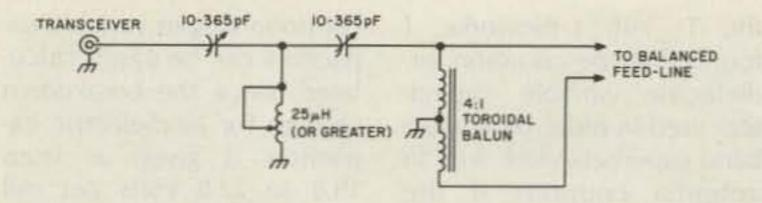


Fig. 3. A T-network with a 4:1 toroidal balun for use in coupling modern transceivers to balanced feedlines.

terns and gain characteristics of this antenna for the 80-10-meter amateur bands.^{1,2}

In limited-space situations where it is not feasible to erect a full 1/2-wavelength antenna, the antenna can be shortened and still be effective as long as the total length of half the antenna plus one feeder wire add up to at least 1/4 wavelength at the lowest frequency.3 In the case of a shortened antenna, a field-strength meter can be used to obtain an approximation of the radiation pattern. The impedance, of course, need not be calculated as long as the antennacoupling network presents a satisfactory (resistive) load to the transmitter. Turning to the subject of balanced feedlines for this antenna, there are two popular alternatives. One is to use open-wire line, the other is to use plastic-jacketed twinlead cable. Open-wire line is just that-two parallel exposed wires held apart by ceramic or plastic spacers. It is available in 300- and 450-Ohm impedances. Four current suppliers of open-wire line are: Radiokit, Box 411, Greenville, New Hampshire; Kilo-tec, Box 1001, Oak View, California; Madison Electronics, 1508 McKinney, Houston, Texas; and Texas Towers, 1108 Summit Avenue, Suite 4, Plano, Texas.⁴ Plastic-jacketed television twinlead is readily available in almost all electronics stores and is generally acceptable for transmitters with outputs of 250 Watts or less. Belden makes a heavier-duty twinlead specifically for transmission purposes which is rated at 1 kW. Their product

number for this twinlead is 8235.

The decision to employ open-wire line or twinlead should be made after considering the relative advantages and disadvantages of each. Open-wire line has the lowest loss but is less rugged and more difficult to support than twinlead. In addition, since the wires are not insulated, care should be taken not to route open-wire line where people could inadvertently come in contact with it. Twinlead, on the other hand, has greater loss, especially when wet. It is easier to route, however, as high-quality, TV-type standoffs can be used. Also, the heavy-duty twinlead is exceptionally rugged. (I have used the same heavy-duty twinlead at my Michigan QTH for ten years, where it has been exposed to ice, high winds, and low temperatures.)

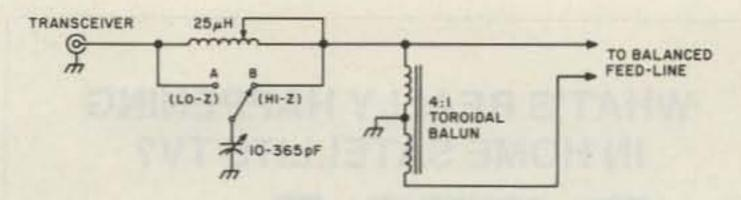


Fig. 4. An L-network coupler for use with balanced feeders.

in the antenna-coupler chassis box, that led to the wide acceptance of this design by amateurs.) An experimental T-network coupler that I assembled from surplus parts is shown in Fig. 3.5 Various modifications of this design are used in most kit or assembled "antenna tuners." (The term "antenna tuner" was not used in this article as it is actually a misnomer. A more accurate term for this device would be an "antenna-coupling network," since its primary purpose is to couple or match the line/antenna to the nominal 50-Ohm load requirements of the transceiver.)

To use the T-network coupler, first set both variable capacitors to a half-open position. Then, using low transmit power (5 or 10 Watts in the "tune" position), tap the inductor a winding at a time until a dip in swr is indicated. After the proper coil winding is tapped, alternately adjust the two capacitors for the lowest swr. If the swr is less than 1.5:1, apply full power to the coupler since the tuning process is now complete.

transceivers marketed in 1979 or later generally have sufficient harmonic attenuation, as federal law mandated stricter emission and radiation standards about this time.) An experimental L-network that I built is shown in Fig. 4.

To use the L-network, select tap A for low impedances and tap B for high impedances. Next, select the coil tap that indicates minimum swr; then fine-tune the variable capacitor for the lowest swr. If the swr is less than 1.5:1, switch the transceiver from tune to full power since the tuning process is now complete.

Antenna-Coupler Construction Practices

For the amateur who has not constructed antennacoupling units before, a few words about the subject are in order. First of all, it might be helpful to know that complete information on winding toroidal baluns (along with a list of parts suppliers) can be found in almost any late edition of the ARRL handbook.6 The appropriate section of the book will be listed in the index under "baluns." To construct the airwound coils required by the two antenna couplers, it is important to know the required coil radius, the coil length, and the number of coil turns for a given inductance. A formula to approximate the inductance of aircore coils is: $L = a^2 n^2 / (9a + 10b)$ where L = inductance in microhenrys, a = coil radius ininches, b = coil length in inches, and n = number of turns.7

The Antenna-Coupling Network

Prior to about 1970, most amateurs either coupled their transmitters to balanced lines through pi-network output stages and airwound coil baluns or used various switchable series and parallel antenna-coupling networks. Today, with the advent of solid-state transceivers which require a nominal 50-Ohm resistive load for the antenna, an external antenna-coupling network is necessary to couple to 300- or 450-Ohm balanced lines.

The matching network almost universally used today is the T-match with a 4:1 toroidal balun. (It was largely the availability of the compact toroidal balun, which can easily be enclosed

An Alternate Coupling Network

The reversible L-network, with the addition of a 4:1 toroidal balun, can also be used to match 300- or 450-Ohm balanced lines. The L-network requires only one variable capacitor, unlike the T-network which requires two. The trade-off in using the L-network over the T-network is that the Q of the L-network is less uniform over the coupling range. This presents little problem, however, if harmonic attenuation of the transmitter is sufficient. (Transmitters and

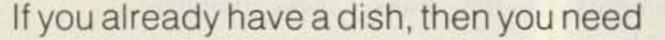
ers and of variable capacitors for 73 for Radio Amateurs • March, 1985 45



A monthly of 100-plus pages, has all you need to know about where to find equipment, how it performs, how to install it, legal viewpoint, & industry insights.

- \$19.95 per yr. (12 monthly issues)
- \$ 2.00 for Sample Issue

MONEY BACK GUARANTEE if not satisfied (subsription orders only). Keep first issue with our compliments.





the T- and L-networks, I found that the common airdielectric variable capacitors used in older broadcastband superhets work well in antenna couplers if the transmitter power output is less than 50 Watts. For higher-power transmitting applications, air variables with wider plate spacings are needed. These transmittertype variables usually can be found at hamfests or can be purchased from larger amateur-radio supply houses.

A formula that can be used to calculate the capacitance of an unknown variable capacitor is:

 $C = .224KA/d \times (n-1)$ where C = capacitance in pF, K = dielectric constantof material between plates (use 1.0 for air), A = area ofone side of one plate in square inches, d = separation of plate surfaces in inches, and n = number of plates.7

Breakdown ratings for

common air-gap variable capacitors can be easily calculated, since the breakdown voltage for air-dielectric capacitors is given as from 19.8 to 22.8 volts per mil (.001 inch).8 This information is obviously useful when tube-type linears are used ahead of the antenna tuner.

References

1. Sentz, Robert E., Modern Communications Electronics, San Francisco, Rinehart Press, 1971, Chapter 8.

2. The ARRL Antenna Book, Thirteenth Edition, American Radio Relay League, 1977, Chapter 2. 3. Understanding Amateur Radio, Second Edition, American Radio Relay League, 1976, Chapter 15.

4. Welsh, Bill, "Novice," CQ, March, 1983.

5. Schultz, John, "Using a T-Network," CQ, May, 1968.

6. The Radio Amateur's Handbook, Fifty-third Edition, American Radio Relay League, 1976, p. 581.

7. Ibid., p. 26. 8. Ibid., p. 24.

	WORK THE U.H.F. BANDS
	Add a transverter or converter to your existing 10m, 6m or 2m equipments.
-the best in satellite TV programming.	Choose from the largest selection of modules available for DX, OSCAR,
-the best in satenite i v programming.	EME. ATV TDANSVEDTEDS MMT 50-28 \$189.95
★ Weekly Updated Listings	TRANSVERTERS MM1 50-28 \$189.95 MMT 144-28 \$169.95
	MMT 432–28 (S) \$259f.95
★ All Scheduled Channels	MMT 439-ATV \$339.95
★ Complete Movie Listing	MMT 1296-144 \$299.95
★ All Sports Specials	** 💭 🐨 🔍 OTHER MODELS AVAILABLE
	write for details
★ Prime Time Highlights	POWER AMPLIFIERS
	all models include RF VOX & Low Noise RX Pre-Ampl.
 \$39.00 per yr. (52 weekly issues) 	(no pre-amp in MML432-100) 2 Meters: 100W output MML144-100-LS 1W or 3W in \$239.95
	2 Meters: 100W output MML144-100-LS 1W or 3W in \$239.95 100W output MML144-100-S 10W input \$199.95
 \$ 1.00 for Sample Copy 	50W output MML144-50-S 10W input \$149.95
and the second	30W output MML144-30-LS IW or 3W in \$109.95
The second de la seconde " ageneral rous pressient les	432 MHz: 100W output MML432-100 10W input \$369.95
Visa® MasterCard® accepted (sub-	50W output MML432-50 10W input \$199.95 30W output MML432-30-LS 1W or 3W in \$209.95
	1268-1296 MHz: Coming soon. Watch for details.
scription orders only). All prices in US	ANTENNAS
funds only. Write for foreign rates.	D8-2M \$63.40
	1296-LY \$47.95
O and this and also and the second and a lar	10XY-9M \$69.95
Send this ad along with your order to:	70 cm/MBM 48 \$59.95
	70 cm/MBM 88 \$89.95 Send 40¢ stamps for full details
STV [™] /OnSat [™]	of our VHF/UHF items.
	Pre-selector filters Pre-amplifiers Antennas
P.O. Box 2384 - Dept. PS	Low-pass filters Transverters Crystal Filters
Shelby, NC 28151-2384	Varactor triplers Converters
	Spectrum International, Inc. VISA
Subscription calls only	Post Office Box 1084S
Toll Free 1-800-438-2020	Concord, Mass. 01742 USA -436
section and "formations. Standards and in a count	

GUIDE TO UTILITY STATIONS 1985 (3rd Edition) now including GUIDE TO RADIOTELETYPE STATIONS (11TH Edition) 427 pages. \$ 22.00

ISBN 3-924509-84-0

This book covers the complete shortwave range from 3 to 30 MHz, plus the adjacent frequency range from 1.6 to 3 MHz, and includes details on all types of utility stations including radioteletype stations. Besides CW, FAX, SSB and standard RTTY with its derivates in the Arabic, Cyrillic and third-shift Cyrillic alphabets, sophisticated modulation systems are represented by hundreds of frequencies of stations using VFT (Voice-Frequency Telegraphy), FEC (Forward Error Correction) and SITOR (Simplex Teleprinting Over Radio) / AMTOR.

The numerical frequency list covers 14746 frequencies of stations which have been monitored during 1984, thereof 2896 RTTY. Frequency, call sign, name of the station, ITU country/ geographical symbol, type(s) of modulation and corresponding return frequency, or times of reception and details, are listed. All frequencies have been measured exact to the nearest 100 Hz. The list includes the new distress and safety frequencies as well as the channelling plan for the new Maritime Mobile Service frequency allocations around 4 and 8 MHz which will come into force at 0001 UTC 15 January 1985. Radio Regulations on frequency allocations, including the complete Table of Frequency Allocations from 9 kHz to 150 MHz with all footnotes, are included. With reference to the previous (2nd and 10th) editions, 2328 new frequencies are listed, 1559 frequencies have been deleted, and 3080 entries have been modified.

The alphabetical call sign list covers 3194 call signs, with name of the station, ITU country/geographical symbol, and corresponding frequency (-ies). An additional section-arranged in country order-covers 611 stations operating without complete official call sign, and co-channel stations. The formation of call signs is explained in the Radio Regulations on the identification of stations. The table of allocations of international call sign series is also included.

78 RTTY press services are listed on 489 frequencies-not only in the numerical frequency list, but also chronologically in a comprehensive list for easy access around the clock; . alphabetically in country order with frequency, call sign and schedule. Additional alphabetical indices cover • 85 meteorological RTTY stations on 255 frequencies. • 836 mnemonic abbreviations, including all utility station name abbreviations, all abbreviations for regional states in Australia, Canada, USA and USSR, all ITU symbols designating countries or geographical areas, and all traffic abbreviations and signals. • 142 service codes and abbreviations used in GENTEX and TELEX operation. Schedule of NAVTEX meteorological transmissions on 518.0 kHz. • All Q-code groups including all special air/maritime groups from the QA-QO series. • 320 Z-code groups for civil and military use. • Phonetic alphabet and figure code. • SINPO and definitions. . Reverse list-in area order-of the Aeronautical Mobile Service (AMS) frequency allocation plan, with the corresponding Radio Regulations. . Maritime Mobile Service frequency allocation scheme. . Regulations on technical characteristics of facsimile equipment. . Addresses of 621 utility stations in 172 countries, in country and category order.

Three AMS network allotment area world maps (size 465 x 225 mm each) showing the situation effective since 01 February 1983 are attached, covering MWARAS, RDARAS and VOLMET Allotment and Reception Areas.

SUPPLEMENT SERVICE to the Guide to Utility Stations

\$ 8.00

Straight from the source, the subscription of the Supplement Service keeps you fully informed about the latest monitoring results. It comprises two recapitulatory supplements to be issued at regular intervals before the publication of the 4th edition of the GUIDE TO UTILITY STATIONS. Each supplement will include several hundred new frequencies and call signs of stations monitored until that date, in the same format and quality as the reference book itself.

	RECENT REFE	RENCES	
V. A. Davies GW30CD, Great Britain-04 November 1984 "Many chanks for the books that you have like 7 have found excellent and 7 cannot	sent in the understand Dzer The traditional Klingenfus	for the serious ate	
V. A. Davies GW30CD. Great "Many thanks for the books that you have past which I have found excellent and I cannot past which I have found excellent and I cannot have you find the time to do it all."	Alex Wellner, SCDXC Utility Editor. Australia-02 December "I am personally finding your publications inva- a reference to my work as the Editor."	1984 wable as	valuable reference book for anglody interested in what bands."
Further publications available are Radioteletype All manuals are offset printed and softbound in	Code Manual, Air and Meteo Code Manual, etc. Write the handy 6.7* x 9.5* format, and of course writte	e for detailed catalogue of p	ublications on commercial telecommunication on shortwave.
on request. Please order from	he world. Payment can be by check, cash, or internet, Panoramastrasse 81, D-7400 Tr		r inquiries welcome—discount rates and pro forma invoices rmany Tel. 01149 07071 62830

NOW AT LAST !! A VERY AFFORDABLE COMPUTER AT A VERY AFFORDABLE PRICE

POWERFUL FULLY PROGRAMMABLE WITH 2K OF MEMORY-PORTA-BLE-B-7/8 x 1-3/8 INCH MODULE SINGLE-KEY ENTRY COMMANDS-DURABLE 40 KEY MEMBRANE TYPE KEYBOARD-280A BASED FOUR CHIP DESIGN-EDUCATIONAL-UNIQUE SYNTAX-CHECK REPORT CODES FOR ERROR IDENTITY-GRAPH DRAWING AND ANIMATED DIS-PLAY-ACCURATE TO 9-1/2 DECIMAL PLACES FOR FULL RANGE MATH AND SCIENTIFIC FUNCTIONS-AT AN AFFORDABLE PRICE.

00 02 08 08 00 08 02 02 08 08 08

WE CANNOT TELL YOU THE MAKE OF THE COMPUTER BUT IT WAS MADE BY A FAMOUS WATCH COMPANY. THEY USED TO SELL FOR \$99.95

WE BOUGHT OUT WHAT THE FACTORY HAD LEFT IN STOCK AND HAD TO REMOVE THE LABELS. THESE UNITS ARE UNPACKAGED. LESS THE BV WALL ADAPTER AND MANUAL. BECAUSE THIS IS A DISCONTINUED ITEM THERE IS NO WARRANTY.

GET THEM WHILE THEY LAST

LIMITED SUPPLY

\$4.95

\$2.95

See September 1984 issue of 73 for TIMEX/RTTY article

BUY 1st UNIT FOR \$19.95 BUY 2nd FOR \$16.95 9V DC WALL ADAPTOR

BUY THE 3rd UNIT NON OPERATING FOR PARTS \$10.95 MANUAL OVER INPAGES

20

UNIP DUNANZA DAT THESE P	RICES THEY ARE A STEAL)	16K RAM MODULES	NEW 120 0
2708 BK EPROMS (REG. \$4.95)	\$1.50 EA OR 10 FOR \$12.50	MODULED	BACH.M
2708 BK EPROMS (REG. \$4.95) 2718 16K EPROMS (REG. \$5.95)	\$3.00 EA OR 10 FOR \$25.00	DAME	CALL
2732 32K EPROMS	\$4.95 EA OR 10 FOR \$45.00	CASSETTES	OR
2764 64K EPROMS (REG. \$6.96)	\$5.50 EA OR 10 FOR \$50.00	& CORDS AVAIL	WRITE
7128 128K EPROMS	\$19.95 EA OR 10 FOR \$195.00	a control Athen	
1502	\$4.95 EA OR 10 FOR \$45.00		
1810 (REG \$3.95)	\$1.95 EA OR 10 FOR \$18.00		
(REG. \$19.95)	\$5.95 EA OR 10 FOR \$50.00	SWITCHI	NG
8A21	\$2.95 EA OR 10 for \$25.00	POWER SU	
4116 AMD 9016EPC 200 ns	\$1.25 EA OR 8 FOR \$ 8.00	POWER SU	FFLT
TMS 9900NL MICRO-P 64 PIN 8 BIT D/B	+ 16 BIT CPU \$ 4.95	MODEL 4A/PS (99/4	4) 3 DC
TMS 9901NL MICRO-P PSI		OUTPUT VOLTAGE	S
TIM DOMANI, MICHOLP CLOCK CEN AND		10 11 17 10 11100	
	DRIVER \$ 5.95	12 V AT 40 AMPS	
TMS 9918ANL MICRO-P COLOR GRAPHIC	S AND DISPLAY \$ 9.95	+5 V AT 1.1 AMP	
TMS 9918ANL MICRO-P COLOR GRAPHIC	S AND DISPLAY \$ 9.95	+5 V AT 11 AMP -5 V AT 2 AMP	
TMS 9918ANL MICRO-P COLOR GRAPHIC	S AND DISPLAY \$ 9.95	+5 V AT 11 AMP -5 V AT 2 AMP HIGHLY FILTERED	
MS 2918ANL MICRO-P COLOR GRAPHIC (EYBOARD (99/4) 48 KEYS MEASURE 4	S AND DISPLAY \$ 9.95	+5 V AT 11 AMP -5 V AT 2 AMP	40
APPLE II and APPLE II + COMPUTER	S AND DISPLAY \$ 9.95 (10 (HI-TEK) \$ 9.95	+5 V AT 11 AMP -5 V AT 2 AMP HIGHLY FILTERED REQUIRES 24 V AT	40 MER
APPLE II and APPLE II + COMPUTER MAINFRAMES (fully populated)	(HOT ITEM)) IF YOU'RE TRYING TO	+5 V AT 11 AMP -5 V AT 2 AMP HIGHLY FILTERED REQUIRES 24 V AT WATT TRANSFORM	140 MER 199
APPLE II and APPLE II + COMPUTER MAINFRAMES (fully populated) \$150."	(HOT (TEM)) IF YOU'RE TRYING TO BUILD THE CABLE DECODER AS FEA-	+5 V AT 1 1 AMP -5 V AT 2 AMP HIGHLY FILTERED REQUIRES 24 V AT WATT TRANSFORM AS USED IN THE T SUGGESTED LIST	40 MER 199 OF \$39.95
TMS 9918ANL MICRO-P COLOR GRAPHIC KEYBOARD (99/4) 48 KEYS MEASURE 4 APPLE II and APPLE II + COMPUTER MAINFRAMES (fully populated)	(HOT ITEM)) IF YOU'RE TRYING TO BUILD THE CABLE DECODER AS FEA- TURED IN THE FEB. ISSUE OF RADIO	+5 V AT 11 AMP -5 V AT 2 AMP HIGHLY FILTERED REQUIRES 24 V AT WATT TRANSFORM AS USED IN THE T SUGGESTED LIST HAL-TRONIX	40 MER 199 OF \$39 95 PRICE
TMS 9918ANL MICRO-P COLOR GRAPHIC KEYBOARD (99/4) 48 KEYS MEASURE 4 APPLE II and APPLE II + COMPUTER MAINFRAMES (fully populated)	(HOT (TEM)) IF YOU'RE TRYING TO BUILD THE CABLE DECODER AS FEA- TURED IN THE FEB. ISSUE OF RADIO ELECTRONICS, WE HAVE THE HARD TO GET COILS AND MOST OF THE PARTS.	+5 V AT 1 1 AMP -5 V AT 2 AMP HIGHLY FILTERED REQUIRES 24 V AT WATT TRANSFORM AS USED IN THE T SUGGESTED LIST	40 MER 199 OF \$39 95 PRICE
APPLE II and APPLE II + COMPUTER MAINFRAMES (fully populated) \$150.* Power supply, case and keyboard; sepa- tably available Call or Write Unit as described above, fully assem- bled & tested \$350 plus shipping	(HOT (TEM)) IF YOU'RE TRYING TO BUILD THE CABLE DECODER AS FEA- TURED IN THE FEB. ISSUE OF RADIO ELECTRONICS, WE HAVE THE HARD TO GET COILS AND MOST OF THE PARTS. FSK DEMODULATOR/TONE DECODER	+5 V AT 11 AMP -5 V AT 2 AMP HIGHLY FILTERED REQUIRES 24 V AT WATT TRANSFORM AS USED IN THE T SUGGESTED LIST HAL-TRONIX	40 MER 199 OF \$39 95 PRICE
TMS 9918ANL MICRO-P COLOR GRAPHIC KEYBOARD (99/4) 48 KEYS MEASURE 4 A APPLE II and APPLE II + COMPUTER MAINFRAMES (fully populated) \$150.* Power supply, case and keyboard; sepa- rately available Call or Write Unit as described above, fully assem-	(HOT (TEM)) IF YOU'RE TRYING TO BUILD THE CABLE DECODER AS FEA- TURED IN THE FEB. ISSUE OF RADIO ELECTRONICS, WE HAVE THE HARD TO GET COILS AND MOST OF THE PARTS.	+5 V AT 1 1 AMP -5 V AT 2 AMP HIGHLY FILTERED REQUIRES 24 V AT WATT TRANSFORM AS USED IN THE T SUGGESTED LIST HAL-TRONIX \$12.95	140 MER 199 OF \$39 96 PRICE 0.00

SHIPPING INFORMATION: ORDERS OVER \$25 WILL BE SHIPPED POST-PAID EXCEPT ON ITEMS WHERE ADDITIONAL CHARGES ARE REQUESTED ON ORDERS LESS THAN \$25 PLEASE INCLUDE ADDITIONAL \$2.50 FOR HANDLING AND MAILING CHARGES. MICHIGAN RESIDENTS ADD 4% SALES TAX, SEND 20+ STAMP OR SASE FOR FREE FLYER CANADIAN ORDERS ADD \$5.00 POSTAGE IN U.S. FUNDS.

HAL-TRONIX, INC. P.O. BOX 1101 - DEPT. N SOUTHGATE, MICH. 48195 PHONE (313) 285-1782



-31

"HAL" HAROLD C. NOWLAND W8ZXH

THE EXERCISER IS ALL YOU EVER NEED **EFFECTIVE BATTERY MANAGEMENT**

ARE YOU EXPERIENCING BATTERY PROBLEMS WITH YOUR PORTA-BLE RADIOS?

DO YOU REPLACE YOUR BATTERIES IN LESS THAN 3 YEARS?

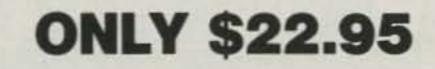
DO YOU CHARGE YOUR BATTERIES EVERY DAY?

DO YOU LET YOUR RADIO GO DEAD BEFORE RECHARGING?

IF YOU ANSWERED 'YES' TO ANY OR ALL OF THE ABOVE QUES-TIONS, YOU NEED THE BATTERY EXERCISER.

REGULAR EXERCISING OF YOUR BATTERIES EXTENDS THEIR LIFE, PREVENTS EXCESSIVE CAPACITY LOSS FROM OVERCHARGING, AND REMOVES THE MEMORY EFFECT.

The EXERCISER fits inside your charger (only 3 solder connections required). Simply press a button and the EXERCISER will discharge your battery down to the recommended voltage, then automatically turn on your charger and recharge your battery to full efficiency, without any effort on your part.



FOR MORE INFORMATION WRITE OR CALL

DEISENROTH MANUFACTURING

575 Montgomery Pike S. Williamsport, PA 17701 PHONE 717-322-3311

See List of Advertisers on page 80

John Abbott K6YB PO Box 66 Newhall CA 91322

Cheap Heath Help

Is your HW-101's offset off? Try this four-dollar fix. Without it, you're being cheated out of QSOs.

The original HW-100 transceiver (Photo A) and its cousin, the HW-101, both use a 1-kHz "transmit offset" for CW operation. This of course means that you will transmit on the same frequency (zero beat) as the CW station you are receiving only if you tune the transceiver so as to hear the incoming station with a 1-kHz audio CW note or "offset," as shown in Fig. 1. However, CW operation is generally carried on with a receiver bandpass of 750 Hz or less, which is one of the reasons you can enjoy less QRM and QRN on CW than on SSB. However, if you tune your receiver so as to hear a tone of less than 1 kHz, you may transmit outside the receiver bandpass of most stations that you call, since you using a 1-kHz offset, he will be trying to receive you at 1.5 kHz, which may be far outside his audio bandpass if he is using a 750-Hz bandpass CW filter for receiving. The result will be very few QSOs!



Photo A. The HW-100 with added Swan dial and audio-response control on the upper right. The small toggle switch on the lower right controls an external antenna relay.

48 73 for Radio Amateurs • March, 1985

will be transmitting 1 kHz above where you are listening. Thus, if you add an external audio CW filter to your transceiver so that you listen to incoming CW signals at approximately 500 Hz, then with a 1-kHz offset you will transmit 500 Hz higher in frequency than the station you are receiving, as shown in Fig. 2. If this station is also

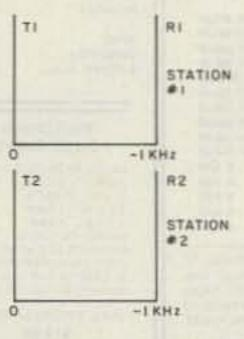


Fig. 1. Two CW stations both using a 1-kHz transmit offset with transmitters T1 and T2 zero beat in frequency. There is no difficulty in communication unless one station reduces his received bandwidth to less than 1 kHz using an audio CW filter.

Reducing the Transmit Offset

The solution to this prob-

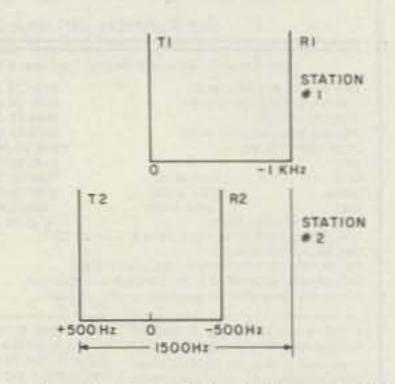


Fig. 2. Two CW stations, both using a 1-kHz transmit offset but with station #2 listening to a 500-Hz tone which places his transmit frequency so that station #1 must listen to a 1500-Hz tone. If station #1 is using a 750-Hz bandpass audio filter, he may not hear station #2.

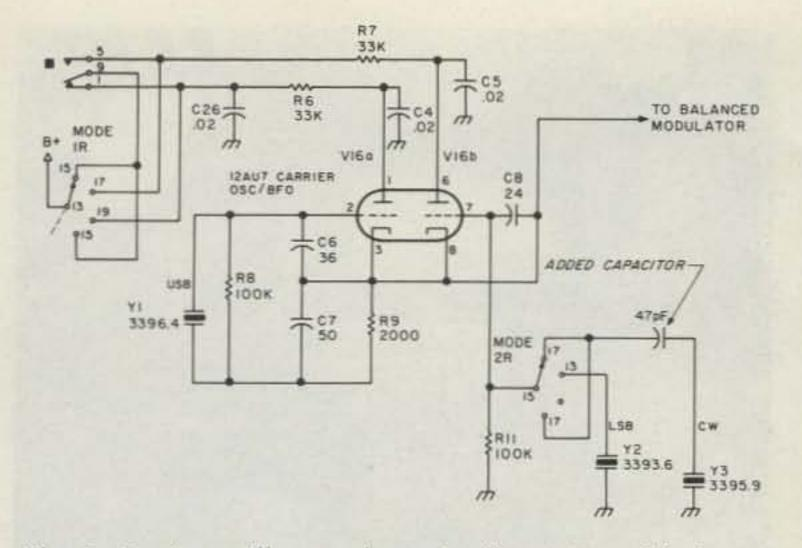


Fig. 3. Carrier-oscillator schematic illustrating added 47-pF capacitor.

lem is to change the CW transmit offset from 1 kHz to 500 Hz. I did this very cheaply and easily by inserting a 47-pF capacitor (Radio Shack #272-121) between the front-panel Mode switch and CW transmit crystal Y3 on the modulator circuit board next to V16, as shown in Photo B. I did this by removing the wire to Y3 from the Mode switch and by soldering one lead of the 47-pF capacitor to the Mode switch where the wire to Y3 was formerly located, using a short spaghetti-covered lead. I then soldered the wire from Y3 to the other shortened lead of the capacitor and covered the joint with spaghetti. Fig. 3 illustrates the circuit change schematically. What I did with this modification was to retune Y3 upward 500 Hz, from 3395.4 kHz to 3395.9 kHz. The transmit offset is the difference between the frequency of USB crystal Y1 used for receiving on CW at 3396.4 kHz and the frequency of Y3 which is now 3395.9 kHz, or 500 Hz. After this simple

modification, I had much better luck raising another CW station. Also, I could now go ahead and use a 750-Hz audio bandpass filter for improved CW reception without any problem.

Additional Modification

An additional modification that I made was to change the frequency of the 1-kHz tone oscillator used for CW monitoring and VOX keying to 500 Hz. This modification is a little more difficult. I had to remove the PEC (printed electronic circuit) board (Heath #84-22) on the audio circuit board near V15 and replace it with a homemade PEC. I obtained a printed-circuit experimenters' board (Radio Shack #276-158) and cut a piece of


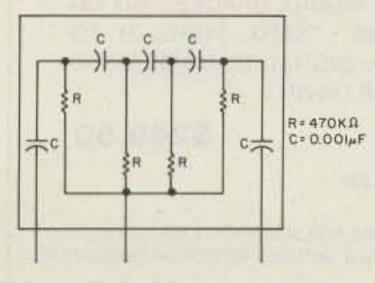


Photo B. The location of the 47-pF capacitor between point "22" on the circuit board near Y3 and the Mode switch.

it to the same size as the original PEC. I also obtained five 0.001-uF capacitors (Radio Shack #272-126) and four 470,000-Ohm, 1/4-Watt resistors (Radio Shack #271-1354). I mounted them as shown in Fig. 4 on the small board, being careful to locate the three pigtails in the same location as the old PEC pigtails. I then replaced the old PEC with the new one shown in Photo C. Note that V15 is removed so you can see the board clearly. What I did with this modification, shown schematically in Fig. 5, was to retune the frequency of the audio phase-shift oscillator, V15A,

from 1 kHz to approximately 500 Hz so that now when I transmit on CW, the monitor tone I hear is at approximately the same frequency as the CW station I am listening to. This helps me to make sure that I am transmitting at the correct frequency, so I can be zero beat with the received CW signal.



Results

The total cost of these two modifications was approximately \$3.90, excluding sales tax. The CW operating benefit, as far as answers to my calls, has been greater than adding a kW

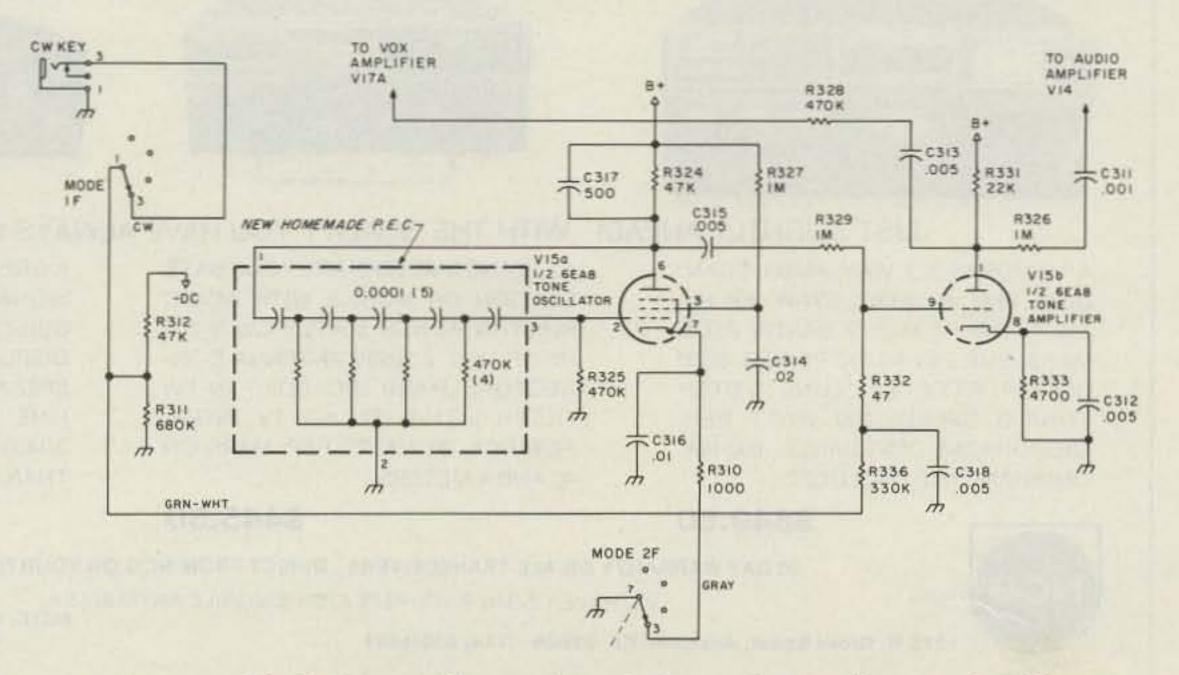


Fig. 5. Tone-oscillator schematic illustrating new homemade PEC.

Fig. 4. Homemade PEC.

73 for Radio Amateurs • March, 1985 49






Photo C. The location of the homemade PEC board behind the socket for V15 (V15 being removed).

linear to the transceiverwhich would have cost much more than \$3.90!

A modification to the audio response of the HW-100 that I made several years ago that is also applicable to the HW-101 is described in an article entitled "Variable A.F. Bandwidth for the

HW-100," in the June, 1970, issue of CQ. The knob on the upper-right portion of the front panel to the left of the meter, as seen in Photo A, is part of this modification. I will accommodate anyone desiring a copy of this article upon receipt of an SASE.

NCG CO. NEW-TECHNOLOGY HIGH-QUALITY

AFFORDABLE TRANSCEIVERS FOR ALL. WINNERS IN COMPARISON HANDS DOWN!

10/160 M HF TRANSCEIVER

40-15-6 M NEW TRI-BANDER

15 M **15 METER MOBILE**







JUST SLIGHTLY AHEAD! WITH THE QUALITY YOU HAVE ALWAYS LOOKED FOR!

4 MEMORYS - 3 WAY AUTO SCAN, DUAL VFO, IF SHIFT, CW-W, 400 Hz. CW.-N 200 Hz. ALL 9 BANDS PLUS MARS. BUILT IN AC/DC POWER, SSB. CW OR RTTY. I.F. TUNE 3-STEP TUNING SPEED, 200 WATT PEP, MICROPHONE IMPEDANCE 600-50K OHM HAND MIC. INCLUDED.

40, 15 AND 6 METERS ARE YOUR BASE STATION OR MOBILE WITH AC/DC BUILT IN POWER SUPPLY CW-N 200 Hz OR USB, 2.S0239 ANTENNA CON-NECTORS, HAND MIC. BUILT IN TVI FILTER LITTLE TO NO TV INTER-FERENCE, 20 WATTS PEP, MARS ON 40 AND 6 METERS.

A GREAT ORP RIG WITH THE BIG RIG SIGNAL, 2 WATTS OR 10 WATTS OUT, BUILT IN CW SIDE TONE, DIGITAL DISPLAY, HAND MIC. TOP MOUNTED SPEAKER. MOBILE BRACKET, RIT OR FINE TUNE TX&RX. +4KHz, 21 TO 21.450 MHz SIGNAL TO NOISE MORE THAN 10dB DOWN.

\$849.50

\$445.50

\$249.50



90 DAY WARRANTY ON ALL TRANSCEIVERS - DIRECT FROM NCG OR YOUR DEALER

-254

WE HAVE 1.2 GHz BASE/REPEATER & MOBILE ANTENNAS

NOTE: PRICES AND SPECIFICATIONS SUBJECT TO CHANGE WITHOUT NOTICE OR OBLIGATION.

1275 N. Grove Street, Anaheim, CA 92806 (714) 630-4541

CIRCUIT ANALYSIS and DESIGN for the COMMODORE 64

CIRCUIT ANALYSIS PACKAGE INCLUDES:

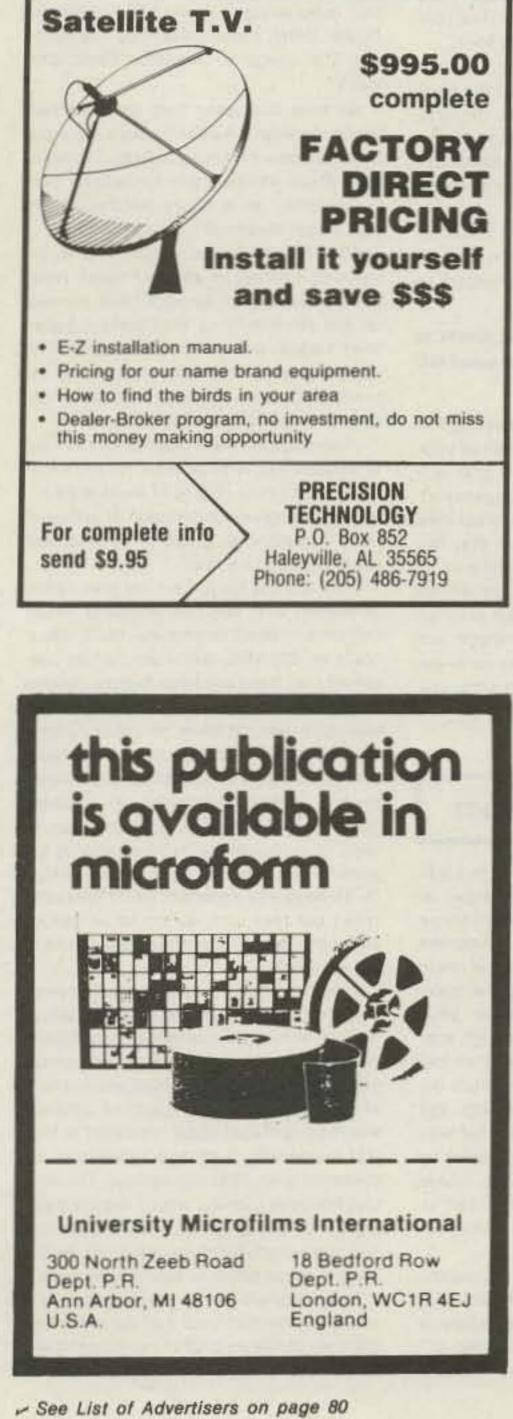
Two powerful programs to analyze the frequency and phase response of almost any circuit configuration. Analyzes ladder circuits of up to 200 elements, general circuits of up to 25 nodes and 40 branches. Allows resistors, capacitors, inductors, op-amps, NPN's and FET's ... \$34.95

CIRCUIT DESIGN PACKAGE INCLUDES:

13 programs to solve many design problems; active filters, passive filters, attenuators, ohm's law, resonance, resistor valves, decibels, rectangular-polar, and more \$24.95

Postpaid. On disk only for C-64. California residents add 6% sales tax.







NEMAL ELECTRONICS INTL., INC.



Only Nemal offers the quality construction RG59/U copper shielding made to mil spec JAN C-17. al polyethylene jacke

burial jacket. 12-gauge conductors, tinned, copper drain	wires, and a true direct buri
HARDLINE Two styles, two sizes for all installation needs • Aluminum Outer Conductor with Polyethylene Jacket 1/2 inch loss 48 dB/100 ft. @ 30 MHz 3.68 dB/100 ft. @ 1000 MHz \$1.25/ft. 7/8 inch loss 28 dB/100 ft. @ 30 MHz 2.54 dB/100 ft. @ 1000 MHz \$3.25/ft.	COAXIA POLYETH RG-8/U 96% shield M RG11U 96% shield M RG11U 96% shield 75 RG-55B/U double shiel RG58U mil spec 96% RG62A/U 96% shield RG174/U min 50 Ω m RG213 noncontaminati RG214/U double silver RG214/U tinned coppe RG217/U double shield
1/2 inch loss 38 dB/100 ft @ 30 MHz (FLC12-50J) 2.78 dB/100 ft @ 1000 MHz \$1.59/ft. 7/8 inch loss 13 dB/100 ft @ 1000 MHz \$3.92/ft. COMPARE RG 213 1.25 dB/100 @ 30 MHz 8.5 dB/100 @ 1000 MHz ! COMPARE RG 213 1.25 dB/100 @ 30 MHz 8.5 dB/100 @ 1000 MHz ! COMPARE RG 213 1.25 dB/100 @ 1000 MHz ! COMPARE RG 213 0.0 For compare ! COMPARE RG 213 0.0 For compare ! COMPARE RG 213 0.0 For compare ! COMPARE RG 210 . Florida Residents add 5%.	LOW LOSS RG-8X (Mini 8) 95% s RG8U 80% shield RG-8/U 97% shield 11 RG58U 80% shield RG58U 95% shield RG59/U 100% foil shie RG59/U 100% foil shie RG59/U 70% copper s HEAVY DUTY ROTOR Rotor cable 2-18 ga 6 Complete line of multi CCONNECT Amphenol PL 259 PL-259 and/or SO-239 Double Male Connecto PL-258 Double Female PL-259 Silver-Teflon K Reducer UG-175 or 17 UG-255 (PL-259 to BN Elbow (M359) UHF Elb
FACTORY AUTHORIZED DISTRIBUTOR AMPHENOL, CABLEWAVE, COLUMBIA, KINGS BLONDER-TONGUE, TYTON, B&K • COAXIAL CABLE • MULTICONDUCTOR CABLE • CONNECTORS-ADAPTERS • HARDLINE • CABLE TIES	F59A (TV type) UG 21 D/U Type N Ma UG-88C/U BNC Male for UG 273 BNC-PL259 Ar 3/16 inch Mike Plug for shipping Cable — \$3.00 per Connectors — add Orders under \$20 a Charge card — ord COD add \$2.00. Fil
VISA	. 14th Ave. i, FL 33161 305) 893-39

AL CABLE SALE IYLENE DIELECTRIC

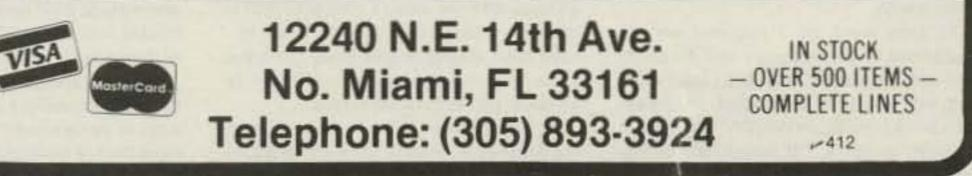
RG-8/U 96% shield Mil Spec	or 314/ft.
RG11U 96% shield 75 ohm mil spec	
RG-55B/U double shield (RG-58 size) 50 ohm	
RG58U mil spec 96% shield(\$10.00/100)	or 11*/ft.
RG62A/U 96% shield mil spec 93 ohm	
RG174/U min. 50 Ω mil spec	
RG213 noncontaminating 96% shield mil spec	
RG214/U double silver shield 50 ohm	\$1.65/ft
RG214/U tinned copper	
RG217/U double shield 500 5/8" OD	

S FOAM DIELECTRIC

RG-8X (Mini 8) 95% shield	or 174/ft.
RG8U 80% shield	or 224/ft
RG-8/U 97% shield 11 gu. (eq. Belden 8214)	
RG58U 80% shield	
RG58U 95% shield	104/ft.
RG59/U 100% foil shield TV type	10¢/ft.
RG59/U 70% copper shield	.094/11
HEAVY DUTY ROTOR CABLE 2-16 ga 6-20 ga	
Rotor cable 2-18 ga 6-22 ga Poly burial Jkt	
Complete line of multiconductor cables available	

TORS MADE IN USA

Amphenol PL 259	•
PL-259 and/or SO-239	
Double Male Connector	
PL-258 Double Female Connector	¢
PL-259 Silver-Teflon Kings	
Reducer UG-175 or 176	
UG-255 (PL-259 to BNC) \$2.95	5
Elbow (M359) UHF Elbow	3
F59A (TV type))
UG 21 D/U Type N Male for RG8, Amphenol\$3.00	
UG-88C/U BNC Male for RG-58, Amphenol \$1.25	j.
UG 273 BNC-PL259 Amphenol \$3.00	1
3/16 inch Mike Plug for Collins etc. (cutoff)\$1.25	5
shipping	
Cable - \$3.00 per 100 ft.	
Connectors - add 10%, \$3.00 minimum.	
Orders under \$20 add \$2 additional plus shipping.	
Charge card — orders over \$30 only.	
COD add \$2.00. Florida Residents add 5%.	



ETTERS

RIG HR IS...

Just thought I'd drop you a line and let you know I thought your December editorial was right on target. I spend quite a few enjoyable hours every week SW DXing and, while I'm not a ham, I do read 73 from time to time and enjoy your editorials and some of the articles that can be applied to the SWL.

The most important reason I've never felt the urge to get into amateur radio is precisely because of what I hear on the ham bands (or rather I should say because of what I don't hear). I hear a lot of nice folks doing a lot of talking, but hardly any of them have anything at all to say! I would say 90% or better of what I've heard has been solely about equipment, equipment, and more equipment.

Wayne, this might come as a surprise to a lot of hams out there, but amateur radio is about *expanding* communication. It's not an end in itself. I'd certainly defend their right to yak about their equipment until the cows come home, but I can't see spending a lot of money and time on ham stuff, knowing there won't be any interesting people to talk to.

> Wm. Burke Richmond VA

NO ENCOURAGEMENT

It was with more than a little interest

meters (so far, I've worked thirty-six states).

I do not regret for a moment the fact that I received no encouragement or support from my local radio club, as I have learned a great deal, mostly the hard way. I do, however, feel a lack in my amateur experience, which brings me, now, to the point of my letter. New hams need all the help and encouragement they can get. Without It, It can be rough going at times (as probably most any ham can tell you), and if the clubs have the kind of attitude I encountered, they'll need a pretty strong motivation to stay in the hobby instead of just chucking it in disgust.

I do wonder if my experience is unique, and I hope it is, because otherwise amateur radio has problems.

> Jon Danford KA@SOV Joplin MO

PR GAMBIT

The convincing reason to learn, know, and use International Morse code is to defeat the language barrier in the international hobby/service of amateur radio.

It is one of the few ways you can communicate with the average Japanese technician. There must surely be others who have been to Japan and carried on an eyeball QSO almost entirely in Q signals because of the language barrier.

Electronics in Japan is not as rosy a picture as you have been painting for the past several months in the pages of 73. tising. There is less than 100 pages of ARRL-type station news. Technical stuff is pretty slim, maybe 12 pages. Is that a good deal for amateur radio? I think not.

This letter does, however, reflect my nature with regard to amateur radio; that is, I am arrogant, cynical, and skeptical.

> Frank Jerome W5AT Midwest City OK

CW ONLY

I am a Novice license holder and a subscriber to 73. I enjoy reading it cover to cover and enjoy your editorials. In the December, 1984, issue, I believe you stated that the FCC has washed its hands of policing the ham bands. If this is so, please let me and the rest of the Novice license holders know who to turn to for help in cleaning up the 15- and 40-meter Novice bands that are supposed to be used for CW only.

On Wednesday, November 11, 1984, I was sending CQ on 21.146 MHz when I was drowned out at 7:20 am by ZF2BD in contact with KA9KDS using voice. This is the middle of the Novice (CW only) band. I don't have a *Callbook*, so I don't know where they are located. Before they signed off, they made plans to make contact again on 40 meters at 7.125 MHz.

It seems to me that these two amateur CB operators have much more of the amateur bands to use voice on than the Novices have for CW. I, for one, would like to see the Novice or CW bands used for CW only, as this is the way they were intended to be used.

I hope this letter will help to clean up the misuse of the Novice or CW bands and remind the higher class license holders to use the bands properly. nuts...", that their pursuit is an avocation that accommodates the communicator and the experimenter, gives hope to the disabled and the confined, serves the public in times of special events and local disasters, plays an important and vital part in the defensive posture and economic structure of our nation and could, if a nuclear holocaust engulfed the world, provide the only link to a sane survival through the innovativeness and creativeness of the experienced amateur.

And they believe that, with firm, constructive ledership, the winds of "fury and frenzy" can be calmed, the bickering of "tired old men" can be quieted, the aid of the general public can be enlisted to help increase interest in amateur radio, and finally, the attitude of the FCC might even be changed. But none of this can be accomplished unless all concerned amateurs recongnize that the cure for our ills is not to compound the blame with more denigration, but only through a renewed spirit of cooperation and compromise.

And I would plead with every individual concerned with the protection of our beloved fraternity, whether or not he concedes that his operating habits make him suspect for indictment, that he rationalize his feelings, measure his sensibilities, and concede that we are in deep trouble.

We have discussed the extent of amateur radio being over and above a simple hobby. What about enhancing the name and the image to Amateur Radio Services?

We have discussed firm and constructive leadership. If we can't have a separate Commissioner of Amateur Radio Services, what about campaigning for Senator Barry Goldwater as a future member of the FCC upon retirement from the Senate?

We have discussed public help in increasing interest in amateur radio. Have the Boy Scouts of America been queried on the possibility of establishing super merit badges earned by the acquisition of various grades of amateur licenses as extensions of their present merit badge obtained for learning the Morse code? Have colleges been gueried on the idea of establishing scholarships for technical merit based on a degree of excellence acquired through a combination of amateurradio experiences, grade of license, and value of public service? Last, but not least, I am not completely convinced that no-code licensing would increase interest in amateur radio, especially on 220 MHz. And I am just as concerned that there are other factors besides no-code licensing that encourage amateur-radio participation in Japan. Therefore, I propose a change in amateur-radio operating regulations that I believe would greatly stimulate interest in amateur radio. It would certainly open the door. In fact, its potential for national service beyond helping amateur radio is only limited by its degree of expansion. And take note "tired old men...", we could be talking about the security, welfare, and future of our grandkids. In essence, the proposal would permit certain qualified amateurs and certain Special Privileged licensees to communicate solely with each other on prescribed frequencies; all units owned, maintained, and controlled by the qualified amateur would be operated under his direct or indirect supervision and responsibility in accordance with FCC regulations. The Special Privilege License would require passing an examination on FCC regulations and some knob-twisting questions on the level of those taken in auto driving tests.

that I read "Never Say Die" in the November, 1984, issue, and I feel compelled to offer my two cents worth.

I received my Novice license after first seeing a flyer advertising ham radio and then attending a Novice class sponsored by the local radio club. I enjoyed the classes and had little difficulty with CW (unlike some others). I guess it was exasperating to most: "I'm going to toss that key as far as I can as soon as I upgrade" was often heard.

The fact that I have grown to like CW and think it's great is not the reason for this letter, though. I don't really know if the hobby would gain or lose with no-code licensing. What prompted me to write was reading that amateur radio seems to be having a hard time attracting newcomers. This doesn't surprise me in the least. If it were not for my own strong interest in radio and electronics, I would have dropped out of hamming months ago. The reason?

After I acquired my Novice license, I began attending the meetings at the local radio club. I even paid the \$10.00 membership dues; I was eager to learn about my newly-acquired hobby and eager to get on the air. Financial limitations necessitated acquisition of my equipment piecemeal.

I quickly learned that: (1) Anyone inquiring about a *receiver* was odd, at best; (2) anyone expressing a desire to build his own equipment was probably a bit addled; (3) definitely don't remain a Novice any longer than necessary—maybe two or three weeks.

As time went on, I acquired enough equipment to get on the air and did so. At this point it wasn't easy, but I read a lot, and with plenty of anecdotes and television parts from Doyle W@SOM, I built what I needed (antenna, T/R switch, power supply, etc.) and got a reliable rig going on 40 I became well acquainted with a technical school teacher and ham during my tour there, 1960–1964. The Senior Class of 1962 had about 25 young men in the electronics courses and nearly all were hams. Only one of these 25 is working in electronics, and he is with the local telephone company, in the microwave section.

I was a judge in their science fair. I talked to nearly all of the young men at least once a week. A recent visit, however, finds one of the "highly qualified" technicians operating a nearly bankrupt franchise camera shop. Another highly qualified technician worked for the Voice of America for a few years and now operates a coffee shop where coffee is \$2.00 a cup. Another is selling real estate. These smart guys of the 60s that were heavily into electronics are no longer in the field in 1984.

My occupation allows one to meet current Japanese technicians who are in the US on temporary duty. I have yet to meet any 1964 technician who is a ham. I have yet to meet any who are graduates of a technical high school similar to the one I was acquainted with in the 60s.

I think what the Japanese have is a public relations gambit. There are many imposters out there in JA-land. Perhaps you have been taken in, Wayne.

As for Japanese research and development, they are not doing it. I have corresponded at great length about developing robotics (electronics), some in breakthrough areas, but there are no takers in JA-land, with the excuse similar to that in USA—no development money. That is, I have been willing to give away the basic ideas and provide testing and other resources free, but still no takers.

As for amateur radio in Japan, I have the September issue of CQ Ham Radio, all 537 pages of it. It is almost entirely adver-

J. R. Russell KA0FCM Lockwood MO

Alas, one can't be sure who is wearing the CB shoes these days! In the case of your QRM from ZF2BD on voice, if you will check the international ham frequency allocations, you'll find that this chap had every right to be using voice on that frequency—Cayman Islands are not part of the US, so they don't have to use American subbands. If KA9KDS was also on voice on the channel—well, that's not legal. But I'll bet KDS was safely up in the American phone band, working cross-frequency to the ZF2.—Wayne.

CONCEDE OR DESTRUCT

Regarding Wayne Green's last two editorials in the November and December issues of 73, I would like to present these sentiments on behalf of all the concerned amateurs standing just outside the circle of fury and frenzy generated by the code/ no-code confrontation relative to amateur-radio licensing. It's bad enough that they must accept the inevitability of losing certain frequencies to the future demands of commercial requirements, but there is also the matter of pride that was once so great, now being demeaned by the influences and the attitudes inside and outside their ranks. Influences and attitudes that run the gamut of human frailty from apathy to willfulness.

Despite allegations to the contrary, there are thousands of amateurs who still want it remembered that their hobby is more than "a small group of aging men..." or "entertainment for a few technical

Revolutionary as this concept may be, I would not be surprised that for every negative response we might find ten positives by the objective thinkers. Let's see what the readers say. Here is some food for thought:

1) No additional QRM.

 Every household with a qualified amateur could automatically extend the blanket of family security and welfare.
 Amateur ingenuity and application would be a manufacturer's delight.

 Immediately interest in amateur radio would be increased. Properly supported and publicized, it could be like honey to the fly.

4) Operating procedures are dictated by the FCC. Amateur radio sorely needs more operating ethics. Women participants could provide more of that in proportion to the degree that we encourage their participation. And let's admit it, technical exams are also a roadblock to the mother and the housewife. Why not whet her appetite and see what happens after that. How come just answering a few simple questions gets a driver's license to drive a lethal machine instead of questions on automotive engineering or first aid?

5) Boy Scout leaders in their patrols and high school teachers in their radio clubs could greatly stimulate participation in communications through actual example.

 For the antenna experimenter, a field strength meter, a Privileged assistant, and an HT would be paradise.

7) For the FEMA, a giant step towards ultimate national emergency communications. Possibly some sort of a tie-in with police facilities could eventually be developed through scanners, etc.

Well, that's it and if it's heresy, then let it be. Much water has passed over the dam since the days of my first spark coil. The fascination and excitement of those pioneer days are gone. But for us "tired old men...", the nostalgia still remains.

Dealers

Shouldn't each new generation have the same right to this same opportunity, too?

Wherever there is controversy and turmoil, there must be a cause. For those who will look beyond the horizon of this cause, they will find the hope of cooperation and compromise. For the skeptic there is only the bottom line, Concede Or Destruct.

> Larry Amann K5TQN Holiday FL

COAX CONNECTIONS

I thoroughly enjoyed Fred Cook's article, "The End of the Line," in your November, 1984, issue. Proper PL-259 coaxial connector installation is something that most amateurs, I believe, have misunderstood. Having installed and repaired literally hundreds of mobile telephones, twoway radios, and repeaters has really helped me appreciate this science.

Here are some additional suggestions that I find helpful and hopefully will aid those who find this task still a bit difficult. • Unless you use silver-plated connectors, soldering to the four shield holes can be quite difficult. Scraping the inside of these holes with a small knife or reamer roughens the plating for better solder adhesion.

• It is advisable to screw at least 3/8" of the barrel over the outer insulation, providing superior mechanical strength.

 I would suggest checking the connector for shorts before and after soldering the connector.

 When soldering the shield, I lay solder over the hole and place an already heated 550-Watt soldering gun tip to the top of the solder. The solder flux runs into the hole, cleaning things up, and the hot gun quickly heats the materials. Usually a 550-Watt gun will heat the connection in about a second. The guicker you can heat the connection and remove the gun, the less chance you have to melt the center insulation. It is amazing how many "professionally installed" connectors I have replaced that have melted insulation due to too much heat from soldering the shield. Bravo to the layered Scotch brand tape and Scotchkote! There are no finer connector-weatherizing materials. Do not use cheap tape. It is miserable climbing a 100-foot tower in a Michigan snowstorm to repair a wet coaxial connector.

Please continue publishing these invaluable "basic" articles. They are always needed.

Dean A. Alger WD8ONL Grandville MI

I HATE CODE

First, let me say that I am not even a ham yet. I went to take the test (Novice) from a VEC at the Chattanooga Hamfest and didn't pass it because of the code. But I do know enough about electronics to be at least General class. I took it in high school and got all A's.

The reason I didn't pass the code test is I hate code. It is awkward and stupid to use. Now, don't get me wrong—I am not just crying because I didn't pass, but I know that code is not more reliable than voice or digital.

I am now a CBer. I know that hams look down on CBers as being uncivilized and ignorant with the use of the bands, but have you listened to some of the ham bands lately? Two meters around here seems like CB because of the way some of the hams hog the band. But that is like anything else—there are good and bad hams and CBers.

When I failed the test, by the way, a ham friend of mine told me that most amateurs don't want any more hams because of the QRM it would create on the bands. I can see that point, but what happens when all of the old hams die? Trouble, huh!

Since I have been in CB (about 11 years) I have almost always obeyed every rule (I still use my call letters because I like to), but I have seen a drop in CBers in the last few years.

Since the FCC dropped the license on CB, there has been a drop in popularity because anyone can do it now. The CBers I know all use linears, overmodulate, and use unallotted channels to keep any interest in the hobby. (I don't do those things.) I think a hobby should be fun and challenging, not a pain in the rear like the code.

If the FCC drops the code, in my opinion, it will go like CB. A lot of people would lose interest in it and leave it for the dedicated ones—like the CBers who are left (the illegal ones).

I will take the test again and again until I pass it. I just hope that there is a hobby for me to get into by the time I pass the code test.

Keep up the good work—you run a great mag. I read it all the way through every month.

Thanks for all of your dedication. I hope to talk to you sometime maybe on 20 meters, if you aren't dead of old age by the time I get my General.

> Rick C. Wilson Chattanooga TN

Selling 73 for Radio Amateurs will make money for you. Consider the facts: Fact #1: Selling 73 for Radio Amateurs increases store traffic—our dealers tell us that 73 for Radio Amateurs is the hottest-selling amateur radio magazine on the newsstands.

Fact #2: There is a direct correlation between store traffic and sales—increase the number of people coming through your door and you'll increase sales.

Fact #3: Fact #1 + Fact #2 = INCREASED \$ALE\$, which means more money for you. And that's a fact.

For information on selling 73 for Radio Amateurs, call 800-343-0728 and speak with our direct sales manager. Or write to 73 for Radio Amateurs, 80 Pine St., Peterborough, NH 03458.





We offer a complete line of transmitters and receivers, strips, preselector preamps, CWID'ers & synthesizers for amateur & commercial use. Request our FREE catalog. MC & Visa welcome.



73 for Radio Amateurs • March, 1985 53

-269

ARTER 'N' BUY

Individual (noncommercial)	 word
Commercial	 word

Prepayment by check or money order is required with your ad. No discounts or commissions are available. Please make your payment to 73. Rates for multiple insertions are available on request.

Advertising must pertain to amateur radio products or services. No special layouts or positions are possible. All advertising copy must be submitted typewritten (double-spaced) and must include full name and address. Copy limited to 100 words, maximum. Count only words in text. Address, free.

73 cannot verify advertising claims and cannot be held responsible for claims made by the advertiser. Liability will be limited to making any necessary corrections in the next available issue.

Copy must be received in Peterborough by the 5th of the second month preceding the cover date.

Send to Barter 'N' Buy, c/o Nancy Ciampa, Advertising Department, 73, Elm Street, Peterborough NH 03458.

MILITARY TECHNICAL MANUALS for old and obsolete equipment. 60-page catalog, \$3.00. Military Technical Manual Service, 2266 Senasac Ave., Long Beach CA 90815. BNB045

REPAIR, alignment, calibration. Collins written estimates, \$25; non-Collins, \$50. K1MAN, (207)-495-2215. BNB117

IMRA—International Mission Radio Association helps missionaries by supplying equipment and running a net for them daily except Sunday, 14.280 MHz, 1900–2000 GMT. Br. Bernard Frey, 1 Pryer Manor Rd., Larchmont NY 10538. BNB123

NEW HAM-SWL SOCIETY for unity of thought & learning. Open to all. Many topIcs, awards, free ad space in periodical, society net, museum participation. Shack pics & QSLs welcome. Writers needed. SASE for info to RCSW, 32 Applegate, Bennington VT 05201. BNB197

CHESS PLAYERS—Radio-chess schedules, matches, tournaments. Details. K2VJ, Box 682, Cologne NJ 08213. BNB207

CX7 REPAIRS. Mark Mandelkern, 2315 Derby St., Berkeley CA 94705; (415)-549-9210. BNB213

SCHEMATICS: Radio receivers 1920s/60s. Send name, brand, model no., SASE. Scaramella, PO Box 1, Woonsocket RI 02895-0001. BNB214 HAM RADIO REPAIR, tube through solid state. Robert Hall Electronics, PO Box 8363, San Francisco CA 94128; (408)-729-8200. BNB219

HAM TRADER YELLOW SHEETS, in our 23rd year. Buy, swap, sell ham-radio gear. Published twice a month. Ads quickly circulate—no long wait for results. SASE for sample copy. \$9 for one year (24 issues). POB 356, Wheaton IL 60189. BNB220

DX HEADING MAPS for Boston, NYC, Phila., Baltimore, Detroit, Atlanta, Chicago, New Orleans, Saint Louis, Dallas, LA. 11 × 17 \$1.75 pp. 22 × 34 \$5.95 pp. Specify city. Bill Massey W2HOJ, PO Box 397, Hainesport NJ 08036. BNB221

QSLS on wood grain, glossy, and brightlycolored card stocks. Samples 40¢, QOF Press, Dept. 2, 505 S. Barstow #212, Eau Claire WI 54701. BNB250

QSLS to order. Variety of styles, colors, card stock. W4BPD QSLs, PO Drawer DX, Cordova SC 29039. BNB260

THE DX'ERS MAGAZINE. Up-to-date, informative, interesting. Compiled and edited by Gus Browning W4BPD, DXCC Honor Roll Certificate #4. Send for free sample and subscription information today. PO Drawer DX, Cordova SC 29039. BNB261

COCO OWNERS—Free software and hardware brochure. CoCoNuts, POB 9866, San Jose CA 95157-0866. BNB265

COMPREHENSIVE RTTY, ASCII, CW software package for TRS-80 models I/III/4. Free brochure. KCQ Software, 6319 Boeuf Trace, Alexandria LA 71301. BNB270 CASH PAID for traffic/speed radar equipment. Write or call: Brian R. Esterman, PO Box 8141, Northfield IL 60093; (312)-251-8901. BNB271

SCIENCE SOFTWARE for the Commodore 64 and VIC-20. Amateur satellites, moonbounce, radio astronomy, and more. For a disk or tape with five sample programs, send \$5.00 to David Eagle, 7952 W. Quarto Dr., Littleton CO 80123; (303)-972-4020. BNB272

REPEATER VOTER: Four-channel expandable signal-to-noise voter card. The voter selects the best signal from the audio. Just give it COR and audio and it returns the best signal. All multiple-receiver repeaters should have one. Commercial design. For more information write: Voter, Hall Electronics, 815 E. Hudson St., Columbus OH 43211. BNB274

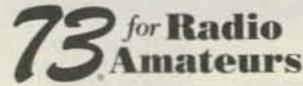
KENWOOD 430S owners only! Stop Scanwhen the squeich breaks, the scan stops! Adjustable resume scan delay. No modifications! Kit \$25, assembled \$35. JABCO, R1 Box 386, Alexandria IN 46001. BNB275

WHY SELL IT? You can donate that unwanted equipment, get the tax break, and feel like a million. Contact the kids learning English via amateur radio at Junior High 22 on Manhattan's Lower East Side. WB2JKJ, Junior High School 22 ARC, 111 Columbia Street, New York, NY 10002. BNB276

COPY SATELLITE PHOTOGRAPHS, weather maps, and press on our military-surplus facsimile recorders. Recorders are solidstate, dual-speed, and fully automatic. Catalog available. Atlantic Sales, 3730

Let us know 8 weeks in advance so that you won't miss a single issue of 73.

Attach old label where indicated and print new address in space provided. Also include your mailing label whenever you write concerning your subscription. It helps us serve you promptly. Write to:



Subscription Department P.O. Box 931 Farmingdale NY 11737

Extend my subscription one additional year for only \$19.97
 Payment enclosed
 Bill me

Canada and Mexico \$22.97/1 yr. only US funds drawn on US bank. Foreign Surface \$39.97/1 yr. only US funds drawn on US bank. Foreign Airmail, please inquire.

If you have no label handy, print OLD address here.

Address		
City	State	Zip
F	print NEW address	here:
Name	orint NEW address	here:
	orint NEW address	here:

54 73 for Radio Amateurs • March, 1985



We occasionally make our mailing list available to other companies or organizations with products or services which we feel might be of interest to you. If you prefer that your name be deleted from such a list, please fill out the coupon below or affix a copy of your mailing label and mail it to:

C.W. Communications/Peterborough 73 for Radio Amateurs P.O. Box 931 Farmingdale, NY 11737

Please delete my name from mailing lists sent to other companies or organizations.

Name		
Address	COLUMN TO THE	
City	State	Zip
		73 for Radio Amateurs

Nautilus Ave., Brooklyn NY 11224; (718)-372-0349. BNB280

FANTASTIC DISCOUNTS on ICOM, Kenwood, Yaesu, Sony, MFJ, Panasonic, Uniden, Bearcat, Regency, antennas, coax, CW/RTTY decoders, marine, more! Free UPS shipping & insurance to 48 states. 25page picture catalog \$1.00 (refundable). Galaxy Electronics, Box 1202, 67 Eber Ave., Akron OH 44309; (216)-376-2402 9 am to 5 pm EST. BNB281

DIGITAL AUTOMATIC DISPLAYS for FT-101s, TS-520s, Collins, Swan, and all others. Six 1/2" digits in a 5" wide by 1-1/2" high and 9" deep metal cabinet. Send \$1.00 for information. Grand Systems Dept. A, PO Box 3377, Blaine WA 98230. Canadians contact VE7LB. BNB282

HOLD IT...STOP...THINK...Burgiar alarm business easily learned. Excellent employment business opportunities. Starting information \$2.00. Security Electronics International, PO Box 1456-WS, Grand Rapids MI 49501. BNB283

COMMODORE-64 5-Band DXCC Log includes custom beam headings, distances to DX, plus continent, country, zones QSOd/QSLd on any band, phone or CW, upon country name or callsign entry. Diskette and instructions \$18.99 ppd. Sondor Software, PO Box 416, Sarnia, Ontario, Canada N7T 7J2. BNB284

HIGH QUALITY courtesy beepers for transmitters and transceivers. Kit \$14.00, built \$18.00. Write for free information. YBM Enterprises, 8502 N. Oketo Ave., Niles IL 60648. BNB285

ATTENTION ATV AND TVRO BUFFS— Proc-Amp1 board regenerates sync and gives total control of video/sync ratio; \$36, kit \$26. DA-4 board has one video input and provides four buffered outputs; \$31, kit \$21. Griffin Enterprises, PO Box 6104, Sumter SC 29150-6104. BNB286

COLLECTOR needs Signal Corps tubes with VT numbers. Tell me what you have and your price. SASE for my want list. Hart York, PO Box 365, Fontana CA 92335. BNB287

ON MARCH 10, 1985, the Morgan County Repeater Association Club will sponsor the Indiana Hamfest at the Indiana State Fairgrounds Pavilion Building in Indianapolis. Dealers, vendors, forums, and free paved parking. Doors open to the public at 8 am. For table reservations, contact Alleen Scales, 3142 Market Place, Bloomington IN 47401. BNB288

\$\$\$\$\$ SUPER SAVINGS on electronic parts, components, supplies, and computer accessories. Free 40-page catalog for SASE. Get on our mailing list. BCD Electro, PO Box 830119, Richardson TX 75083; (214)-690-1102. BNB289

TRADE: Atlas 210-X, Clegg FM-28, or IC-2AT for Decibel Products, Wacom, or TX-RX duplexer for 440–450 MHz. Will purchase if reasonable. Blaine Hamrick WB5LSJ, PO Box 610173, DFW Airport TX 75261. BNB290

ATLAS 350XL OWNERS GROUP. Free newsletter. Send QSL with rig s/n and SASE. Know people who repair them? Information to share? Questions? Rod N5NM, Box 2169A, Santa Fe NM 87501. BNB291

TS-530S with 1.8-kHz SSB filter, matching Kenwood SP-230 speaker, AT-230 tuner, MC-50 mike, KB-1, manuals, cartons; mint condition, \$535. Sean Gillaspy N5ETR; (806)-792-0591 nights. BNB292

ROHN TOWERS—Wholesale direct to users. 23% to 34% discount from dealer price. All products available. Write or call for price list. Also, we are wholesale distributor for Heliax antenna cable. Hill Radio, 2503 G.E. Road, PO Box 1405, Bloomington IL 61701-0887; (309)-663-2141. BNB293

KNOW FIRST! You need the W5YI Report, a twice-monthly award-winning hot insider ham-radio newsletter. Acclaimed best! Confidential facts, ideas, insights, nationwide news, technology, predictions, alerts! Quoted coast-to-coast! We print what you don't get elsewhere! \$21.00 annually w/money-back guarantee! SASE (2 stamps) brings free sample. W5YI Report, PO Box #10101, Dallas TX 75207. BNB294

NEW VE PROGRAM QUESTIONS—booklet contains the current FCC Amateur Radio Operator Study Guide and all 1600 actual test questions for all ham classes (Novice through Extra class). \$3.00 postpaid. W5YI Report, PO Box #10101, Dallas TX 75207. BNB295



STOP PLAYING AROUND

I had a really nice chat with Sanplo XZ5A the other day. It went something like this: "R TU 5NN NH 73." And now I have some new pasteboard on the wall of the shack. Guest Editorial by Perry Donham KW10

is, "Oh, I've worked 304 countries" when asked what we do with our hobby. It's time that we stop destroying ham radio and take a close look at the image we project to the world outside. tors left really were interested in their lives. As it is now, these fellows get so disgusted with the continual pileups that they just leave the air and take up philately. But what they *really* want is someone to talk to.

Finally, we would do away with all the bickering and hatred involved in hard-core DXing. I think sometimes we forget that amateur radio is more than a hobby—it's a *service*, unlike photography or riding horseback. Working DX is just one tiny part of the hobby, but it seems to be a breeding ground for greed and ill will. Here are three steps that we can take right now. We've got to do *something*, or we might as well all pitch our rigs into the dumpster: We simply must inject a little more idle chit-chat into ham radio.

Ham-Day '85

Now that your circulation is going, I want to remind you about Ham-Day '85. H-Day is March 24th, and it's the day that every ham in the United States is going to invite one person into his or her shack for a live demonstration of amateur radio. H-Day is a very simple way to get a whole passel of people interested in our hobby. The idea is not to teach your guest(s) radio theory or (heaven forbid!) Morse code, but just to give them a little taste of the fun that can be had on the bands. You could even let them take the mike for a while. A really sneaky thing to do would be to find out (secretly, of course) some part of the country where your guest has friends or family, then set up a schedule to that location! The thing to remember is this: We hams have a whopping good time, and it shows. All you have to do is get someone into your shack for one hour, make a few contacts, and BINGO-a seed is planted. Don't worry if the person doesn't immediately sign up for a Novice class. Someday, maybe ten years from now, they will think back on that time spent in your shack and the seed will start to grow. Don't you remember how you became interested?

Even as I was sending the exchange, I felt a flush of anger and resentment. I resented the fact that there was no way on Earth I could have a casual conversation with this fellow, and I was angry at myself for playing the DX game. Playing so hard, In fact, that I felt it would be a cardinal sin to ask Sanplo any question at all regarding the shack, or the weather, or any pets he might have. You know the feeling. And even if I could have overcome the guilt of establishing a conversation, I can't imagine a few hundred greedy DXers standing by on frequency while we chatted. That's not playing the game.

What is the force behind DXing? What drives otherwise normal hams to screaming obscenities and using "a little extra" power? Something is very wrong with amateur radio if all we can say of ourselves Here's the key: Let's do away with DXing. Let's get rid of all the silly pins and certificates and Honor Roll listings. I can see some really positive things coming out of such a plan.

First, there would be a drastic reduction in the amount of stations on the air at any given time, with an attendant increase in the rate of information exchange. This is because we would with one blow eliminate thousands of hams who can't carry a conversation beyond the "5NN NH QSL SURE" stage. These people would just wander back to the TV and switch on "Family Feud."

Second, an enormous quantity of rare DX would appear on the bands, since they wouldn't be hounded off the air by 3-kW stations demanding to be acknowledged. They would be shy and elusive at first, remembering past hurts, but soon they would realize that the true communica Eliminate the DXCC Honor Roll. The basic DXCC award should be retained it's still an accomplishment to work 100 countries. And we'll maintain some sort of shrine for those who've already received their HR stickers.

 Require the QSL cards for any DX award to document that a conversation of not less than ten minutes took place. The "5NN NH" folks will just have to send r-e-a-l slow.

 Create a special category of awards specifically for the contest-style DXer in which the contacts can only be made during a contest or DXpedition.

Some of these suggestions may be impractical, but I think you can get the point. Perry Donham KW1O is 73's Technical/ International Editor.

W2NSD/1 NEVER SAY DIE

editorial by Wayne Green

from page 4

itors. Give 'em a taste of what it's like.

Clubs-please make a club

project out of this. Organize visitors to club-member ham shacks or even set up demonstration stations in malls, but set them up so the visitors will be able to talk over the stations and others around will be able to hear what is going on.

March 24th is D-Day—ham Demonstration Day. Let's get every ham we can on every band to demonstrate amateur radio and to talk with visitors to ham shacks.

CES

The Winter Consumer Electronics Show in Las Vegas drew nearly 100,000 attendees again—mostly hi-fi and electronics dealers from all over the country. And again virtually all of the products were from Asia. The new and exciting products, almost without exception, were from Japan. The biggest hits of the show were the new compact discs and players. They were the fad of this season just as low-end computers were the fad a year ago, video games the year before, and hand-held electronic games the year before.

Someone asked me why there were virtually no Ameri-

73 for Radio Amateurs . March, 1985 55

can-made products at the show. I explained that Japan has left our country in the dust in electronics. They're graduating more engineers than we are and their best and brightest are going into creating new consumer electronics products. Engineers we've developed in the US-and the number hasn't grown in over twenty years despite the incredible growth in electronics-are going into military electronics, where the unlimited money is. Japan has no military projects, so their top people are working on consumer electronics.

So I wandered around the show looking over the latest stuff from Hitachi, Mitsubishi, Panasonic, Toshiba, Casio, Seiko, Epson, NEC, Sansui, Nakamichi, Kyocera, Quasar, JVC, Sony, and so on. The good old American brands such as RCA and GE were Japanesemade, too.

The way to change this, if it isn't already too late, is to get kids interested in hamming so they'll be attracted to high-tech careers later on. In that way we'll eventually have some engineers, technicians, and scientists. You can bet that there isn't a single kid in Japan who isn't familiar with amateur radio. Every high school has a ham club-many with hundreds of members. Perhaps we can get started with D-Dayham Demonstration Day-and begin to get the word out. We have about 100,000 hams in America who are reasonably active-who have stations which might help demonstrate our hobby. If every active ham were to show just five friends and neighbors how amateur radio works, we'd have a half million Americans acquainted with our hobby. That's a start.

Japan, with over a half million active hams and nearly 1.4 million licenses issued, will still be way ahead of us-and with only half our population! But if this idea works, perhaps we can gear up and do this two or three times a year and gradually get the word around. It sure would be nice if every American had an understanding of our hobby and realized that he/she could join in the fun if he/she wanted.

For those hams who haven't read the rules, there are certain restrictions against visitors talking over your station. A friend can talk to hams in any country that the US has a thirdparty agreement with.

I'll be on twenty looking to talk with your visitors on D-Day, so look for me.

Writing about CES, my main reason for getting to the show involved my new Digital Audio magazine-about the compact discs. I've managed again to be in the right place at the right time with a new magazinejust as I was with Byte when the microcomputer revolution got started. Our address is WGE Center, Peterborough NH 03458.

But in addition to the excitement of compact discs for listening-and by the way, once you hear one you'll have a terrible time not buying a playertheir potential for computer applications is awesome. One 4-3/4" disc can hold around 600 megabytes of data. That's about 300,000 pages. Indeed, about twenty of these discs could hold the name, address, and phone number of every person in the world with a phone.

What few hams we have left in our hobby seemed to be at CES and many of them stopped by the Digital Audio booth to say hello. My thanks!

Okay, so where do compact discs fit into amateur radio? It's really too early to tell yet, but one good possibility might be to combine sound and pictures on a disc and thus be able to have everything needed to teach our license classes on a single disc. Several firms are already mixing pictures with sound and/or data on these laser discs.

A world Callbook on disc would be duck soup, making it possible for us to search for anyone by name, call, location, and possibly other parameters such as special interests like satellite communications, packet radio, repeaters, RTTY, and so on. An index to every ham article ever published along with reprints of everything published in the last few years might take a couple discs.

be best if I skipped haranguing everyone at Dayton again this year. The role of being the bearer of bad news isn't my forte. I much prefer to be upbeat. If I do have bad news, I at least want to have some good positive suggestions for solving the problems. But I honestly don't see any real salvation for our hobby-unless this D-Day concept takes hold and we start getting newcomers interested. So, lacking any positive ideas, I decided that the need for another nagging session wasn't there, so I should skip my yearly talk.

Jack Burnett suggested that, well, if I didn't want to talk about amateur radio, perhaps I would just talk about what Wayne Green is doing these days. I don't know why that would be of interest, but I'm game-so I agreed. I'll bring some slides so you can see the new WGE headquarters, the Green Publishing Institute, the new magazines I've started, and so on. No one will come, I know.

After being one of the more unknown people in the worldat least outside of amateur radio-I've been enjoying the recent publicity I've gotten. The February issue of Folio, the publishing magazine, had a nice article on me. And the February issue of Venture likewise. Venture is a great magazine, by the way, and I'd say that even if they didn't do a Wayne Green article. There are some more in the works and who knows, all this PR may eventually convince one of the consumer magazines to do a bit on me.

Digital Audio is particular fun for me because I've been a hi-fi hobbyist for almost as long as I've been into hamming. And back in the early 50s, when LPs and hi-fi really got started, I was a major manufacturer of speaker enclosures. Larry Le-Kashman, who'd been an editor of CQ before me, was the driving force at Electro-Voice. The electronics industry was smaller then, with radio and audio as its main components.

DAYTON

Since amateur radio has gone from bad to worse in the last year-as I predicted, unfortunately-I'd decided it might

So, get your station cranked up for D-Day-and look for me at Dayton, okay?



56 73 for Radio Amateurs . March, 1985



Listings in this column are provided free of charge on a space-available basis. The following information should be included in every announcement: sponsor, event, date, time, place, city, state, admission charge (if any), features, talk-in frequencies, and the name of whom to contact for further information. Announcements must be received by 73 Magazine by the first of the month, two months prior to the month in which the event takes place. Mall to Editorial Offices, 73 Magazine, Pine St., Peterborough NH 03458.

MILWAUKEE WI MAR 2

The Milwaukee School of Engineering ARC will sponsor its second annual swapfest on Saturday, March 2, 1985, beginning at 8:00 am, at the MSOE cafeteria, downtown Milwaukee. Admission is \$2.00 and tables are \$3.00. Setup is at 7:30 am. Food will be available. Talk-in on 146.19/.79 (W9HHX). For tickets or more information, send an 81/2 × 11 SASE to MSOE ARC W9HHX, 1025 N. Milwaukee Street, Room C-6, Milwaukee WI 53201, or call Pete or Paul at (414)-347-1099.

CIRCLEVILLE OH MAR 3

The Teays Amateur Radio Club will hold its seventh annual hamfest on March 3, 1985, beginning at 8:00 am, at the K. C. Lodge, two miles north of Circleville OH on County Road #51 (old #23). Sellers' setup begins at 6:00 am. Tables (8-foot) are \$4.00 in advance and \$5.00 at the door. Tickets are \$2.00 in advance and \$3.00 at the door. Talk-in on the Circleville repeater (147.18). Refreshments will be available. For table reservations, send an SASE to Joe Subich AD8I, 7825 State Route #188, Circleville OH 43113. For additional information, contact Len Campbell WB8PPH, 8951 State Route #188, Circleville OH 43113.

open at 7:00 pm), at VFW Post 3401, Tabor Road (Route 53), Morris Plains NJ. Free parking will be available. For more information, write to SARA, PO Box 3, Whippany NJ 07981, or check the K2RF repeater on 146.385/.985.

HUDSONVILLE MI MAR 9

The Holland Amateur Radio Club will sponsor its second annual Amateur Radio Auction on Saturday, March 9, 1985, from 9:00 am to 1:00 pm, at the Hudsonville High School auditorium, 5051 32nd Ave., Hudsonville MI (6 miles north of I-196, Exit 62). Equipment can be checked in from 8:00 am to noon. A 10% donation will be received from each item sold. Talk-in on 146.06 and .52. For more information, contact Dan Ruiter KC8KN, 7106 Michael Drive, Hudsonville MI 49426.

LAFAYETTE LA MAR 9-10

The Acadiana Amateur Radio Association will hold its 25th annual hamfest on

INGITAL .

March 9-10, 1985, in conjunction with the American Radio Relay League Louisiana State Convention, at the Holiday Inn Central Holidome, just south of Interstate 10 on Highway 167, Lafayette LA. For further information, contact the Acadiana Amateur Radio Association, PO Box 51174, Lafayette LA 70505.

INDIANAPOLIS IN **MAR 10**

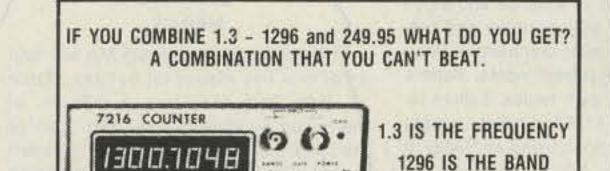
The Morgan County Repeater Association will sponsor the Indiana Hamfest (formerly the Martinsville Hamfest) on March 10, 1985, starting at 8:00 am, at the Indiana State Fairgrounds Pavilion Building, Indianapolis IN. Admission is \$5.00. A premium table is \$40.00, a flea-market table is \$8.00, and a flea-market space without a table is \$3.00. All tables must be reserved in advance. Setup for reserved tables will be available Saturday, March 9, from 3:00 pm to 9:00 pm. Setup on Sunday, March 10, is from 6:00 am to 8:00 am. No cars will be let inside after 8:00 on Sunday.

There is free parking. Talk-in on 145.25. For table reservations or information, send an SASE before March 1 to Aileen Scales KC9YA, 3142 Market Place, Bloomington IN 47401; (812)-339-4446.

STERLING IL **MAR 10**

The Sterling-Rock Falls Amateur Radio Society will hold its Silver Anniversary Hamfest on March 10, 1985, beginning at 7:30 am, at the Sterling High School Fieldhouse, 1608 4th Avenue, Sterling IL. Admission is \$2.00 in advance and \$3.00 at the door. There will be commercial distributors, dealers, and a large flea market. There will be free parking and space to accommodate self-contained campers overnight. Food will be available. Commercial tables and tables requiring electricity are \$5.00; other tables are \$3.00. Talk-in on 146.25/.85 (W9MEP). For tickets, table reservations, or information, contact Sue Peters KA9GNR, PO Box 521, Sterling IL 61081; (815)-625-9262.





VOICE OPERATED SQUELCH

- Fits inside most HF-SSB transceivers.
- Requires human voice to activate.
- Ignores static, noise and heterodynes.
- Connects to audio leads and 9/12 VDC.

SPRINGFIELD MA MAR 3

The Mount Tom Amateur Repeater Association, Inc. (MTARA) will host its first annual indoor flea market on March 3, 1985, from 9:00 am to 4:00 pm, at the Knights of Columbus Hall, Elder Council 69, Granby Road, Chicopee MA (easy access from I-90, I-91, and I-391). Admission is \$1.00; tables are \$7.00 in advance and \$8.00 at the door. Power is available for vendors. Setup begins at 8:00 am. There will be food available. For table reservations or more information, contact Mickey Yale N1CDR, 6 Laurel Terrace, Westfield MA 01085; (413)-562-1027.

ST. LOUIS MO MAR 8

The Jefferson Barracks Amateur Radio Club will hold its 25th annual Amateur Radio Auction on Friday, March 8, 1985, beginning at 7:30 pm, at the St. Louis Firefighters Hall, 5856 Gravois at Christy, South St. Louis City.

MORRIS PLAINS NJ MAR 8

The Split Rock Amateur Radio Association will hold its annual ham auction on March 8, 1985, beginning at 8:00 pm (doors

A REPORT OF FRAME	A REAL AND CARDON A DAY TO MARK THE REAL AND	
		• F
Frequency Range 10Hz to 1.3Ghz	Accuracy ± 1 ppm (.0001)	te
 .4" 8 Digit LED Display Automatic decimal point 	Reads 1296 Mhz Band Stability ±1 ppm/hour	.0
 5½"×6"×2" all metal case 	 Stability ± 1ppm/Mo. 	he
 Built in pre-scaler 1 year warranty 	115v operation Temp ± 3ppm 20 to 50 C.	• U
Input impedance 1M ohm/20 pf to	100 Mhz - 50 ohm above 100 Mhz	CC
MASTER CARD OR VISA ACCEPTE CALL 716-874-5848 or WRITE:	D 15 DAY - NO HASSLE RETURN GUARANTEE	ta
-328		GR
DICITO	636 Sheridan Drive, Tonawanda, New York 14150	CO
DIGITAL Instruments Inc.	(716) 874-5848	5479

\$249.95 IS THE PRICE



\$15 DTMF DECODER \$15

The LJM2RK decoder kit converts your receiver into a special receiver or control. When a user-selected timetone combination is received, the output provides a relay control for activating speakers or other devices.

INPUT: Audio from transceiver, scanner, etc. OUTPUT: SPST (N.O.) relay.

FEATURES: Single or dual tones adjustable over the 16 digit Touch Tone range . Adjustable response time . Relay output . Manual or auto reset . Single tone ON latching with different single tone reset OFF . Operates on 12VDC • Interfacing of multiple boards for multi-digit sequential activation and reset.

APPLICATIONS: Call-up system • Repeater or commercial controls . Etc. limited only to your imagination

LJM2RK decoder kit includes all component, relay, and P.C. Board. . . . \$15 plus \$1.50 shipping.

LJM2RC enclosure kit includes molded case, speaker, input cable. . . . \$5 plus \$1.50 shipping.

For information and to order write:

THE METHENY CORPORATION -205 204 Sunrise Drive, Madison, IN 47250

TRADER MAGAZINE \star \star \star LIMITED TIME OFFER \star \star \star

COMPUTER[®]

~280

BAKER'S DOZEN SPECIAL!

\$12.00 for 13 Issues

Regular Subscription \$15.00 Year Foreign Subscription: \$55.00 (air mail) \$35.00 (surface)

Articles on MOST Home Computers, HAM Radio, hardware & software reviews, programs, computer languages and construction, plus much more!!!

Classified Ads for Computer & Ham Radio Equipment

FREE CLASSIFIED ADS for subscribers Excellent Display and Classified Ad Rates Full National Coverage

CHET LAMBERT, W4WDR 1704 Sam Drive . Birmingham, AL 35235 (205) 854-0271 Sample Copy \$2.50

BLACKSBURG VA MAR 14-16

Virginia Polytechnic Institute and State University will hold a workshop, Personal Computer and STD Computer Interfacing for Scientific Instrument Automation, on March 14–16, 1985, at Virginia Tech, Blacksburg VA. The hands-on workshop, directed by Mr. David E. Larsen and Dr. Paul E. Field, is \$450.00 for three days. Participants will be wiring and testing interfaces. For more information, write Dr. Linda Leffel, CEC, Virginia Tech, Blacksburg VA 24061, or phone (703)-961-4848.

NORTH AMERICAN OPEN SLED DOG RACE MAR 15-17

During March, 1985, contacts with the Arctic Amateur Radio Club will be confirmed with special QSL cards picturing Fairbanks' three major winter events: the Yukon Quest sled dog race, the Winter Ice Festival, and the North American Open sled dog race. The AARC will also mount a 48-hour contest-style operation during the North American Open, from 0000 UTC on March 15 through 0000 UTC on March 17, on 80 meters through 70 cm, using the club callsign KL7KC. To qualify for an award certificate, submit a QSL from KL7KC dated March 15, 16, or 17, 1985, and cards from any two members of the AARC dated March, 1985 (or a list of contacts certified by an official radio club or two other amateurs). Endorsements for working 25 additional AARC members during March are available. Please send \$5.00 (to cover the cost of certificate printing and handling) to: Arctic Amateur Radio Club, PO Box 81389, Fairbanks AK 99708.

HUDSON NH

WEST HARTFORD CT MAR 17

The Insurance City Repeater Club will hold its third annual ham-radio/electronics flea market on March 17, 1985, from 9:00 am to 4:00 pm, at the American School for the Deaf, North Main Street, West Hartford CT. Admission is \$1.00 and tables are \$8.00. For more information, contact Charles I. Motes, Jr. K1DFS, Treasurer, 22 Woodside Lane, Plainville CT 06062; (203)-747-6377.

CONEMAUGH VALLEY PA

The Conemaugh Valley Amateur Radio Club will hold its eighth annual hamfest on Sunday, March 17, 1985, from 8:00 am to 4:00 pm, at the East Taylor Fire Hall, on Route 271, five miles south of Route 22 (4 miles north of Johnstown PA). Food will be available. Talk-in on 146.34/.94. For more information, write to the Conemaugh Valley Amateur Radio Club, 2829 Bedford Street, Johnstown PA 15904.

TRENTON NJ MAR 17

The Delaware Valley Radio Association will hold its 13th annual flea market of amateur-radio and computer equipment on March 17, 1985, from 8:00 am to 4:00 pm, at the New Jersey National Guard 112th Field Artillery Armory, Eggerts Crossing Road, Lawrence Township, Trenton NJ. Admission is \$2.50 in advance and \$3.00 at the door. There will be indoor and outdoor flea-market areas, commercial dealers, and plenty of refreshments. Sellers must provide their own tables. Talk-in on 146.52 and 146.07/.67. For advance tickets and space reservations, send an SASE to KB2ZY, Box 441B, RD #1, Stockton NJ 08559.

God. WA6AGD will be using the low end of the General phone bands of 75, 40, and 20 meters and also 147.450 simplex. For a certificate suitable for framing, send a QSL and an SASE to WA6AGD, c/o BOK KAI, Marysville CA 95901.

H-DAY MAR 24

Sunday, March 24, 1985, is H-Day: 73's attempt to help attract more people into amateur radio. We want YOU to PERSON-ALLY invite someone to watch you operate. Share ham radio for only one hour with ANYONE who you think might be interested. Stop worrying about ham radio's future—do something about it. ARS W2NSD/1 will be on the air most of the day and KW1O will have dragged some unsuspecting passer-by into the shack. Help us help you—on H-Day.

GROSSE POINTE MI MAR 24

The Southeastern Michigan ARA (SEMARA) will sponsor its annual Swap and Shop on March 24, 1985, from 8:00 am to 3:00 pm, at Grosse Pointe North High School, 707 Vernier Rd., Grosse Pointe MI. Admission is \$3.00 and tables are \$8.00. Talk-in on 147.150 repeater and 146.52. To reserve tables, call George Berg KB8SS at (313)-446-1804, or write to PO Box 646, St. Clair Shores MI 48080.

LYNN MA MAR 24

HE 19/79 ARA of Chelsea MA will hold its annual flea market on Sunday, March 24, 1985, from 11:00 am to 3:00 pm, at the Ireson building in Ryan Hall (part of he Lynn Hospital complex), 493 Western Avenue (Route 107), Lynn MA. Admission is \$1.00 and tables are \$6.00 in advance will hold its annual spring auction on Saturday, March 30, 1985, beginning at 11:00 am, at the Wellesley Hills First Congregational Church, 207 Washington Street, Wellesley Hills MA (on Route 16 at the intersection of Route 9). There is no admission charge. Check-in will start at 10:00 am. Commission is 15%, with a \$1.00 minimum and a \$30.00 maximum. There will be free parking and food available. Talk-in on 147.63/.03. For more information, contact Nels Anderson K1UR at (617)-872-5259.

UPPER SADDLE RIVER NJ MAR 30

The Chestnut Ridge Radio Club will hold a ham-radio flea market on March 30, 1985, at the Saddle River Reformed Church Education Building, East Saddle River Road and Weiss Road, Upper Saddle River NJ. There is no admission fee. Tables are \$10.00 for the first one and \$5.00 for each additional table. There is a \$5.00 fee for tailgating. Food will be available. For more information, call Jack Meagher W2EHD at (201)-768-8360 or Roger Soderman KW2U at (201)-666-2430.

EGG HARBOR CITY NJ MAR 30

The Shore Points Amateur Radio Club, Inc., will sponsor Springfest 85 on Saturday, March 30, 1985, from 9:00 am to 2:00 pm, at the Atlantic County 4-H Center, Egg Harbor City NJ (about 15 miles west of Atlantic City). There will be 8000 square feet of heated indoor space; covered tailgating will be available, weather permitting. Admission is \$5.00 for sellers (bring your own table) and \$3.00 for general admission (\$2.50 in advance). There is a limited amount of ac in the indoor space. For more information, contact SPARC, Box

MAR 16

The Interstate Repeater Society will hold its annual flea market on Saturday, March 16, 1985, at the Lions Club, Lions Avenue, Hudson NH. Talk-in on 146.25/.85 and 146.52 simplex. For complete information or to reserve a table, write the Interstate Repeater Society, PO Box 693, Derry NH 03038, or call Dick WB8YGR at (603)-889-3479.

FT. WALTON BEACH FL MAR 16-17

The Playground Amateur Radio Club (PARC) will sponsor the fifteenth annual North Florida Swapfest on Saturday, March 16, 1985, from 8:00 am to 4:00 pm, and Sunday, March 17, 1985, from 8:00 am to 3:00 pm, at the Ft. Walton Beach Fairgrounds, Ft. Walton Beach FL. For further information, contact the Playground Amateur Radio Club, PO Box 3075, Ft. Walton Beach FL 32548.

MIDLAND TX MAR 16-17

The Midland Amateur Radio Club will hold its annual St. Patrick's Swapfest on Saturday and Sunday, March 16-17, 1985, at the Midland County Exhibit Building, located east of Midland on the north side of Highway 80. The hours on Saturday are 10:00 am to 5:00 pm and on Sunday, 8:00 am to 2:30 pm. Registration is \$5.00 in advance and \$6.00 at the door. Tables are \$6.00 each. Volunteer examiner tests for all categories will be given and refreshments will be available. For reservations and further information, please contact the Midland Amateur Radio Club, PO Box 4401, Midland TX 79704.

JEFFERSON WI MAR 17

The Tri-County Amateur Radio Club will hold its annual hamfest on March 17, 1985, from 8:00 am to 3:00 pm, at the Jefferson County Fairgrounds, Jefferson WI. Tickets are \$2.50 in advance and \$3.00 at the door. Tables are \$3.00 in advance and \$4.00 at the door. There will be plenty of food and free parking. Doors open at 7:00 am for sellers only. Talk-in on 144.89/ 145.49, 146.22/146.82, 146.52/.52. For more information, advance tickets, or table reservation, send an SASE to Bob Barker K9RIJ, 724 Burdick, Milton WI 53563.

MAUMEE OH MAR 17

The Toledo Mobile Radio Association, Inc., will hold its 30th annual Ham/Computer Fest and Auction on Sunday, March 17, 1985, from 8:00 am to 5:00 pm, at the Lucas County Recreation Center, Key Street, Maumee OH. Admission is \$2.50 in advance and \$3.00 at the door. Tables will be available. Alternate activities will be held in the 4-H room, starting at 11:00 am. Free parking and refreshments will be available. Talk-in on 146.52, 147.87/.27, and 447.850/442.850. For tickets or more information, contact Joseph Nyitray W8LNV, 3950 Drummond Road, Toledo OH 43613; (419)-472-7935.

CHINESE WATER GOD MAR 23-24

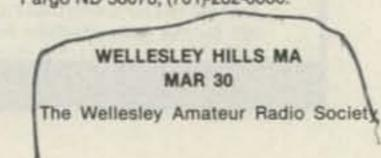
The Yuba-Sutter ARC will operate WA6AGD from 1600 UTC on March 23 to 0400 UTC on March 24 to commemorate the 105th annual parade and festival in honor of BOK KAI, the Chinese Water and \$8.00 at the door. Talk-in on 146.19/ .19 and 146.52. For table reservations, send checks to 17/79, PO Box 171, Chelsea MA 02150.

WINCHESTER IN MAR 24

The Randolf Amateur Radio Association will hold its 6th hamfest on Sunday. March 24, 1985, from 8:00 am to 5:00 pm, in the Winchester National Guard Armory. Ticket donations are \$3.00 and children under 12 will be admitted free. Table space (by reservation only) is \$5.00 with a table and \$2.50 without. On Saturday, setup is from 6:00 pm to 8:00 pm and on Sunday, 6:00 am to 8:00 am. Features will include dealers, a flea market, programs, food, and drinks (all inside). Talk-in on 147.90/ .30 and 224.90/223.30. For reservations and more information, contact RARA, Box 162, Winchester IN 47394, or call Herb James WB9UZZ at (317)-584-4995.

FARGO ND MAR 30

The Red River Valley and NDSU Amateur Radio Clubs will sponsor a ham-radio/ computer show and swapmeet on March 30, 1985, from 8:00 am to 5:00 pm, at the Army National Guard Armory at Hector Field. Commercial tables are \$20.00 and noncommercial tables are \$5.00 (\$3.00 for a half table). Talk-in on 146.16/.76. For table reservations or more information, contact Tim Gooding WD0GUR, Event Chairman, 1006 Sheyenne Street, West Fargo ND 58078; (701)-282-6630.



142, Absecon NJ 08201.

COLUMBUS GA MAR 30-31

The Columbus, Georgia, ARC will sponsor a hamfest on Saturday, March 30, 1985, from 9:00 am to 5:00 pm, and Sunday, March 31, 1985, from 9:00 am to 3:30 pm, at the Columbus Municipal Auditorium, Columbus GA. There will be ARES and MARS forums, an open-air flea market, free coffee, and free parking for selfcontained RVs (no hookups). Indoor tables are \$6.50 per day. Tickets are \$1.00 each, 6 for \$5.00, and 13 for \$10.00. Talk in on 146.01/.61. FCC exams will be given on Saturday morning. For more information, contact George M. Reitz N4AGO, RR2, Box 22D, Seale AL 36875; (205)-855-2204.

DIXON IL MAR 31

The 19th annual Rock River ARC Hamfest will be held on Sunday, March 31, 1985, beginning at 8:00 am, at the Lee County 4-H Center, one mile east of the junction of Routes 52 and 30. Tickets are \$2.00 in advance and \$3.00 at the door. 8-foot tables are \$5.00 and inside space for the flea market is \$3.00. There will be food available. Talk-in on 146.37/.97 and 444.700/449.700. For advance tickets (available until March 15) or further information, contact Shirley Webb KA9HGZ, 618 Orchard Street, Dixon IL 61021; (815)-284-3811.

TIMONIUM MD MAR 31

The Baltimore Amateur Radio Club, Inc., will hold the ARRL-approved 1985 Greater Baltimore Hamboree and Computerfest

on Sunday, March 31, 1985, from 8:00 am to 4:00 pm, at the Maryland State Fairgrounds Exhibition Complex, east of I-83, Exit 17, just north of Baltimore, in Timonium MD. Admission is \$4.00 and children under 12 will be admitted free. There will be a special commercial exhibitors' and dealers' area, a giant indoor flea market, a large hard-surface tailgating area, an ARRL forum, FCC license exams, and guest speakers. Talk-in on 146.07/.67 and 146.52 simplex. For additional information, contact GBH&C, PO Box 95, Timonium MD 21093-0095, or phone (301)-561-1282.

MADISON OH **MAR 31**

The Lake County Amateur Radio Association will hold its seventh annual Lake County Hamfest and Computer Fest on Sunday, March 31, 1985, from 8:00 am to 4:00 pm, at Madison High School, Madison OH (40 miles east of Cleveland). Admission is \$3.00 in advance and \$3.50 at the door. A 6-foot table is \$5.00 and an 8foot table is \$6.50. Setup begins at 5:30 am. All display space is indoors and there will be plenty of free parking. Talk-in on 147.81/.21. For information or reservations, send an SASE to Lake County Hamfest Committee, 713 W. Jackson, Painesville OH 44077; (216)-953-9784.

GRAYSLAKE IL MAR 31

The Libertyville and Mundelein Amateur Radio Society (LAMARS) will host LA-MARSfest 1985 on March 31, 1985, beginning at 8:00 am, at the Lake County Fairgrounds, Grayslake IL. Setup begins at 6:00 am. Admission is \$2.00 in advance and \$3.00 at the door. There will be a large indoor electronics and radio swapfest, commercial exhibits, code-speed efficiency testing, food, and free parking. Talk-in on 146.94 and 147.63/.03. For more information or for reservations, contact LAMARS, PO Box 751, Libertyville IL 60048; (312)-255-8717.

WOOD COUNTY WV **APR 14**

The second annual NWWVRA Hamfest will be held on April 14, 1985, from 8:00 am to 4:00 pm, at the Wood County 4-H Grounds. There will be an all-indoor flea market and dealers are welcome. Admission is \$3.00 and flea-market spaces are \$3.00 each. There will be food and XYL activities. Talkin on 147.360/.960. For further information, send an SASE to Jim Whitlatch, 5007 Elmwood Avenue, Parkersburg WV 26101, or call (304)-422-7157.

BEDFORD PA APR 14

The Bedford PA, Altoona PA, Somerset PA, and Cumberland MD Amateur Radio Clubs and the Blue Knob Repeater Association will sponsor the third annual Southern Alleghenies Hamfest on Sunday, April 14, 1985, from 7:00 am to 4:00 pm, at the Bedford County Fairgrounds, one mile west of Bedford on Route 30 and one half mile west of the Route 220 Bypass (close to the Bedford Exit of the PA Turnpike). Admission is \$3.00, tables are \$5.00, and outside tailgate spaces are \$2.00. Dealers can set up the day before. Talk-in on 145.49/.89, 444.2 + 5 MHz, and 146.52. For more information, contact Joel Cunard KB3TR, RD 6, Box 104, Bedford PA 15522; (814)-623-9697.

FRAMINGHAM MA **APR 14**

The Framingham Amateur Radio Association, Inc., will hold its annual spring flea market on April 14, 1985, beginning at 10:00 am, at the Framingham Civic League Building, 214 Concord Street (Route 126), Framingham MA. Sellers can set up at 8:30 am. Admission is \$2.00 and tables are \$10.00 (which includes one free admission) and preregistration is required. Food will be available. Talk-in on .75/.15. For more information, contact Joe Weiner K1VVC, 52 Overlook Drive, Framingham, MA 01701; (617)-877-7166.

ROCHESTER MN **APR 20**

The Rochester Amateur Radio Club, Inc., will sponsor the eighth annual Rochester Area Hamfest on Saturday, April 20, 1985, starting at 8:30 am. Tables are \$8.00 each. Setup is on Friday, April 19, from 4:30 pm to 6:30 pm. For more information, contact the Rochester Amateur Radio Club, 2253 Nordic Ct. NW, Rochester MN 55901; (507)-288-7688.

SOMERSWORTH NH APR 20

The Great Bay Radio Association will sponsor the Springfest 85 flea market/ hamfest on Saturday, April 20, 1985, from 9:00 am to 3:00 pm, at the Somersworth Armory, Blackwater Road, Somersworth NH. Admission is \$1.00 and tables are \$8.00 (includes one admission). There will be food and free parking. Talk-in on 146.40/ 147.00. For table reservations or more information, write to Great Bay Radio Association, PO Box 911, Dover NH 03820.

GRAND JUNCTION CO APR 20

The Grand Mesa Repeater Society will hold the sixth annual Western Slope Amateur Radio and Computer Swapfest on Saturday, April 20, 1985, from 10:00 am to 4:00 pm, at a location to be disclosed later, in Grand Junction CO. Admission is free and tables are \$5.00 each. Features include an indoor swapfest, exams, an auction, and refreshments. Talk-in on 146.82 and 449.200. For further information or to reserve a table, send an SASE to Larry Brooks WØECV, 3185 Bunting Avenue, Grand Junction CO 81504; (303)-434-5603.

FITCHBURG MA APR 27

tric Avenue, Fitchburg MA. Admission is \$1.00 and tables are \$8.00 each. Sellers can set up at 8:00 am. Talk-in on 144.85/ 145.45 and 146.52. For table reservations or more information (make check payable to M.A.R.A.), contact Jim Beauregard, 7 Mountain Avenue, Fitchburg MA 01424.

SULLIVAN IL MAY 5

The Moultrie Amateur Radio Klub (MARK) will hold a hamfest on Sunday, May 5, 1985, from 8:00 am to 3:00 pm, at the Moultrie County 4-H Fairgrounds, five miles east of Sullivan IL. There will be a heated indoor and large covered outdoor flea market. There is no charge to vendors, and space is available on a firstcome, first-served basis. Vendors can set up on Saturday, May 4, but there are no overnight hookups. Talk-in on .655/.055 and .52. For more information, write MARK, PO Box 79, Sullivan IL 61951, or call Vernon Jack K9SWY at (217)-728-7596.

150TH ANNIVERSARY SPECIAL EVENT VICTORIA, AUSTRALIA

A special commemorative callsign, VI3WI, part of the 150th anniversary celebration of the European settlement in Victoria, will be on the DX bands until at least April 30, 1985. VI3WI will be activated on a roster basis by selected members of the Wireless Institute of Australia and its affiliated clubs. All DX bands and all modes will be used and a commemorative QSL is available, either direct or via the VK3 QSL Bureau. A special award certificate is also available for radio contact with Victoria between November, 1984, and April 30, 1985. Contact (SWLs log) one station in VK3 during the award period to qualify. A QSL card for the qualifying contact, endorsed with a congratulatory message on Victoria's 150th anniversary, plus \$2.00 or equivalent, should be sent to Victoria 150 Award, Wireless Institute of Australia, 412 Brunswick Street, Fitzroy 3065, Victoria, Australia.

The Montachusett Amateur Radio Association will hold a flea market on Saturday, April 27, 1985, from 9:00 am to 3:00 pm, at the Knights of Columbus Hall, Elec-

TI-BAND SLOPERS ALSO: DIPOLES & LIMITED-SPACE ANTENNAS Outstanding performance of W9INN antennas is well known! Now en-joy multi-band BIG-SIGNAL reports! Automatic bandswitching • Very low SWR • Coax feed • 3kw power • Compact • FULLY ASSEMBLED to your specified center frequency each band • Easy to install • Very low profile · Complete Instructions · Your personal check accepted

4-BAND SLOPER - 160, 80, 40, 30, or 20M 3	60 ft. long \$ 48 ppd 60 ft \$ 43 40 ft \$ 35 113 ft. long \$ 71 85 ft \$ 55 <u>46 ft. long</u> \$ 85 ppd bout tuper					
SEND SASE for complete details of these and other unique antennas						
W9INN ANTENNAS BOX 393-S MT. PROSPECT,						






7 MILLION TUBES FREE CATALOG Includes all Current, Obsolete, Antique, Hard To Find Receiving, Broadcast, Industrial, Radio/TV types LOWEST PRICES, Major Brands, In Stock. **UNITY Electronics Dept. S** P.O. Box 213, Elizabeth, NJ 07206



& INFO





•UP YOUR ERP•

MAGNET MOUNTS

For HT owners operating inside a vehicle and wanting increased T/R range, RF PRODUCTS has the low cost solution.

Remove your BNC antenna from the HT and mount on the RF PRODUCTS BNC magnet mount. Install the magnet mount on the roof top and connect the BNC co-ax connector.

The magnet mount (part no. 199-445) has 10 feet of small (5/32") co-ax with BNC conector attached. PRICE \$15.95 M.O. or cashiers ck., via UPS gnd. Fla. residents add 5% tax, for air UPS add \$3.25

The RF PRODUCTS Magnet Mounts are one of the few mounts available that can be repaired should the co-ax cable be damaged. The large surface area capacitance disc provides proper ground plane coupling for 1/4 and 5/8 wavelength VHF and UHF antennas. MODELS AVAILABLE WITH THE FOLLOWING CONNECTORS & CO-AX TYPES. ANTENNA CONNECTORS: BNC, TNC, 1 1/8" (MOT.), 5/16-24 STUD, 3/8-24 SOCKET. CO-AX CABLE: RG-122/U, RG-58A/U, mini 8X. TRANSCEIVER CONNECTORS: BNC, TNC, PL-259, type N.

RF PRODUCTS P.O. Box 33, Rockledge, FL 32955, U.S.A. (305) 631-0775

277

See List of Advertisers on page 80

WI 53561

VISA

EVIEW

THE MICRO HTs

It used to be said that bigger was better, but in this day of "state-of-the-art" electronics, smaller is better. Well, if that's really the case, then the new Kenwood TH-21A two-meter HT (hand-held) must be the best.

History

It was only a few short years ago, in the early 70s, that the typical ham using an HT on 2-meter FM was found holding a radio with one- or two-channel capability, an 18-inch pullout antenna, and a weight of better than two pounds. I always referred to these HTs as "bricks." The size and weight was about the same as a brick.

With the advent of phase-locked loop (PLL) and central processor unit (CPU) usage in the typical HT of today, the operator is no longer "rock-bound" to only a few repeater or simplex frequencies.

The current crop of 2-meter HTs is hot with feature-loaded units, having hundreds of possible frequency pairs, memory and scanning capabilities, and some even tell the time. However, as with everything, they all have drawbacks. All require considerable dexterity to completely utilize their many features, and all are a real handful in the size and weight department. The typical weight exceeds one pound and is even more if a large-capacity battery is installed. But these units are state of the art, feature-wise.

How about something that is state of the art, size-wise? How about something that is small and simple to operate?

thought so and kindly introduced the TH-21A (TH-21AT with DTMF keypad).

The new TH-21A is so small that my first impression left me wondering if it was a child's toy, or if someone from the USS Enterprise had left their communicator behind. It's really size impressive.

The little unit readily fits into a shirt or jacket pocket yet is so light that it will not pull your clothing askew. The size is comparable to a pack of 120mm cigarettes, and the weight is about 10 ounces.

Operation

I found that the TH-21A was quite simple to operate and displayed no bad habits.

All controls, except repeater offset (-600/simplex/+600) and power selection (hi/low), are on the top of the case. Although small, I found none to be cumbersome to operate.

The available audio is more than enough for comfortable listening-actually considerably more than my full-featured monster-and is very intelligible. Frequency selection is made by use of thumbwheels.

The battery slides onto the back of the TH-21A for use and is removed for recharging. It is not possible to recharge the battery while it is on the radio.

In actual use I was very skeptical of the small battery. It only has a 180-milliampere-hour rating. Yet I worked the radio all evening, on several repeaters, and did not kill the battery. However, in all fairness, I must admit to using low power on the closer machines.

SPECIFICATIONS FOR THE TH-21A AND TH-21AT

144 MHz to 148 MHz

General

Frequency range Signal type Antenna impedance Power requirements Voltage

Consumption

Dimensions

Weight Transmitter

Output power

Modulation system Max. deviation Receiver I-fs Sensitivity Selectivity

F3 50 Ohms 5.8 to 10.0 V dc (nominal 7.2 V dc) standby-less than 28 mA XMIT (high)-600 mA (low)-300 mA width 2-1/4 inches height 4-3/4 inches depth 1-1/8 inches 9.8 ounces (with antenna and battery)

(high) 1.0 W (low) 150 mW reactance ±5 kHz

first 16.3 MHz second 455 kHz S/N more than 28 dB at .5 microvolts 12 dB SINAD at .25 microvolts – 6 dB at more than 12 kHz - 40 dB at less than 28 kHz more than 250 mW

 rf output power (hi): 1.5 W (low): 250 mW

receiver sensitivity open squelch at: .05 microvolts 12 dB SINAD at: .15 microvolts

Af output

- transmitter frequency found to be 95 cycles high
- deviation

+5 kHz to -5 kHz

The measurements were made by use of Wavetech, Cushman, and Bird Instruments.

Remarks

after-market people will take care of this shortcoming in a hurry.

Accessories Available

PB-21 rechargeable nicad battery pack BT-2 battery pack for AAA alkaline bat-

teries

EB-2 external battery pack for on the belt

DC-21 dc-to-dc power supply for mobile operation

- SMC-30 speaker/mike
- HMC-1 headset with VOX
- SC-8 carrying case
- AJ-3 antenna-to-BNC adapter

The Kenwood TH-21As

Apparently, I'm not the only one to think that a smaller, simpler-to-operate HT would be nice. The folks at Kenwood

During my QSOs, I asked of course about the quality of my audio and apparent signal strength (am I full quieting into the repeater?). I made no mention of the fact I was testing a new rig until after signal reports were exchanged. No negative comments about the audio were heard; in fact all reports were good to excellent. Regarding power, on the close-in repeaters I was full quieting on low power. For the others I needed high power.

In making an autopatch I didn't have to hold the PTT switch after pushing the first number. The rig stays keyed for 1-1/2 seconds after the last digit is depressed. This is not unique but is a handy feature.

I made a few quick measurements to check the specifications:

Operationally I have to give high grades to the new TH-21A. It is everything I would expect of a good HT. For handiness I'd have to rave on and on. The diminutive size and bantam weight of this micro HT are its strongest points. It is approximately one half the size and weight of my trusty ICOM 2A, yet has the same features and similar specifications.

I can make only two negative comments. First, the operator must remember that the battery life is rather limited. Installing a larger battery would only negate the size value of this radio. I recommend the purchase of an extra battery. Second, the antenna should have been made in the "short duck" style. This would be better for shirt-pocket operation. I'm sure the



The largest thing about the TH-21AT is the antenna.

With its cover off, the TH-21A reveals a well laid out transceiver. On the left is the slide-on battery.

TU-6 tone unit

For additional information, contact Trio-Kenwood Communications, 1111 West Walnut Street, Compton CA 90220. Reader Service number 488.

> **Bill Clarke WA4BLC Falls Church VA**

VIC MSO-A MODERN MAILBOX

I have always loved getting mail! From as early as I can remember I have carefully tracked my postal carriers, knowing just what time I can expect them to deliver mail to my address.

Amateur radio seems to have strengthened my obsession with the mail. Even as a teenager I was always waiting for an envelope from the QSL bureau, or the latest issue of 73.

Now I've been thrown a curve. Oh, I can still count on my regular mail to be there when I expect it, but somebody came up with "electronic mail." It comes whenever it feels like it!

An outgrowth of the computer revolution has been the implementation of message-storage operations, or MSOs for short. The first ones required a lot of dedicated hardware. Now it's possible to have your own MSO that will run on a VIC-20. The computer must be expanded by at least 8K of memory. The Commodore 64 will work equally well.

Mark Mumaw NU6X of Vid-Com Communications, 3131 Foothill Blvd., #H, La Crescenta, California 91214, has written VIC MSO. It's a very powerful program for Commodore computer owners interested in having their own MSO.

In operation, VIC MSO lies in waiting,

73 for Radio Amateurs . March, 1985 60

continually looking for its "turn-on" code. Something like MSOKA9XYZ is usually used. Once activated, it responds with a log-on message and awaits instructions.

Most MSOs operate in a similar fashion, and VIC MSO emulates its big brothers and sisters. A simple ".HELP" command will return the full set of user commands, so even the first-time user can navigate around the system.

The list of commands is fairly extensive, too. You can read, write, and delete messages. The DIR option returns a directory of everything in the system, or an SDIR followed by a keyword like your callsign scans the directory for any messages containing the keyword you are looking for.

VIC MSO is very versatile. It will speak and listen in 60-, 75-, and 100-wpm Baudot (Teletype®) code or at 110-baud ASCII. The mode is selectable by the user.

A system-operator (that's you) mode allows local control of the program without actually going on the air. Additionally, VIC MSO can be used for regular RTTY and ASCII work in the direct mode. There are few features in the direct mode, but it's handy if you want to do a little real-time communicating without crashing the MSO program.

Besides the program, you will need a VIC-20 or C-64 computer, a terminal unit, and a cord to connect from the computer to the TU. Full instructions are included on how to do this.

Kantronics Interface owners can for an additional fee purchase a cable "ready to fly." The cost is \$5.00. VIC MSO communicates through the user port (RS-232 port) on the computer, so the regular cord supplied with Kantronics and AEA software that connects to the joystick port will not work.

The design on VIC MSO allows even am-

ateurs without a disk drive to participate in MSO operation. The program itself is available on disk or tape and will run without a disk drive.

Disk drive owners will find that storage capability is increased since messages are stored and retrieved from disk when it is available.

The timekeeper program in VIC MSO keeps track of the time, time zone, and date and logs them on each operation. Part of the same routine will deactivate the MSO in the absence of input after several minutes.

From a programming standpoint, VIC MSO is broken into three major segments. A loader program calls the other two programs, so the second and third parts are invisible to the user.

A machine-language program is used to help speed the operations of VIC MSO, and a Basic language main program rounds out the picture.

My criticisms of VIC MSO are few, and some of them were being addressed before I even mentioned them. Currently, no provision is made for text editing. Mark indicates that improvement is "under construction."

Due to the copy-protection scheme employed, modifications to the program, such as the MSO activation code, are not intended to be user changeable. A simple addition to the program could leave the copy protection intact and still allow a user-selectable activation code.

Finally, I'm a bit nervous about the delete command. Any user can delete any message. I'd like to see the program allow for some protection, at least on systemoperator-generated messages.

Now when I get up and go to work in the morning, my electronic mailbox works all day for me, ready to receive correspon-

dence on a moment's notice. Now I have two mailboxes to check. That's great until I start receiving junk mail electronically!

VIC MSO is available from Vid-Com for \$59.95 plus \$1.90 postage and handling. Owners requiring the Kantronics Interface cord should include an additional \$8.95. For those in a hurry, the telephone number is (818)-957-7550.

For more information, contact Vid-Com Communications, 3131 Foothill Blvd., #H, La Crescenta CA 91214. Reader Service number 486.

> Jim Grubbs K9EI Springfield IL

THE HIDDEN SIGNALS ON SATELLITE TV

Everyone by now is familiar with the enormous quantity of television signals available from geosynchronous satellites. Across America, home satellite dishes are springing up in backyards, all pointing skyward to glean the ripe harvest of information being beamed to earth. The range of programming runs from 24-hour news to rock-music videos to educational and religious features. But few know of the "secret" side of the satellites, the everpresent non-video information broadcasts.

The Hidden Signals on Satellite TV is about this less frequently understood function of the satellite service. Written by Thomas Harrington and Bob "Coop" Cooper, the book is a complete guide to non-video satellite transmissions. Both authors bring their specialized knowledge to the effort, and their names have become well known in TVRO circles. Tom Harrington, a member of the Board of Directors of SPACE, has worked in the TVRO

field for many years, dealing almost exclusively with satellite data transmission and reception. Bob Cooper is probably best known as the Publisher and Editor of the very popular Coop's Satellite Digest and CSD/2. Bob has 22 satellite antennas at his test range in the Turks and Caicos Islands, where he also provides commercial television service to the island residents.

Hidden Signals is divided into eight major sections, covering every type of nonvideo signal that is available on the satellites. The book begins with a concise explanation of satellite transmission formats and techniques. The following chapters explore audio subcarriers and where to find them, telephone systems, narrowband FM and digital services, satellite networking, various teletext formats, and news services. Handy appendices include a complete list of satellites and their transponders and a table giving each satellite's name and position. In addition, Chapter 1 provides an exhaustive look at each satellite transponder (there are hundreds!) and details what you might expect to hear on each one.

One of the things I liked best about this book is the clarity of its presentation. Bob and Tom don't assume that you know everything about satellite systems, and each important concept is given the careful explanation that so many references of this type lack. Vivid Illustrations drive each point home. And they've set Hidden Signals up in a way that allows the more knowledgeable reader to skip the basics and get on to the main course. One slight drawback is the lack of a complete index, but if you know generally what you are looking for, a quick scan of the table of contents will net the appropriate chapter.

There is a great wealth of information

THE HIDDEN SIGNALS ON SATELLITE TV "THE SECRET SIGNALS ON THE BIRDS"

A Technical Book Covering the Reception of:

- Stereo Subcarriers Telephone Channels World News Services Audio Subcarriers Teleprinter News — Press Commodity News Services Radio Channels — Networks
- Stock Market Reports
- Teletext (VBI)
- All Single Channel Per Carrier Services (SCPC)
- Multiplex Data Channels **Plus Many Other "Hidden** Services"

NEW "SECRET SIGNALS" BOOK

A complete work covering the Hidden Services, the systems, the equipment, how these services are used, how these services can be utilized, what they mean to our field. This book for information use only. Not to be used for the reception of unauthorized signals or pay services.

Visa and MasterCard Welcome \$14.95 plus \$1.75 for shipping & handling.

UNIVERSAL ELECTRONICS, INC. 4555 Groves Rd., Suite 3, Columbus, Ohio 43232 (614) 866-4605 DEALERS IN CUSTOM TVRO INSTALLATIONS AND DATA SYSTEMS -179

Dealer Inquiries Invited

Dealer Member *LISPACE*

TUNE THE

ON SATELLITE TV

Hidden Signals

CRET SIGNALS ON THE SATELLITES

BY THOMAS P. HARRINGTON AND PORENT & COOPER IN

73 for Radio Amateurs • March, 1985 61 packed into this 180-page book. If you are a newcomer to TVRO, you'll find the first few chapters invaluable in helping you understand just what goes on 22,000 miles up in space. The more advanced hobbyist will welcome the challenge of new modes to receive. And, for the experimenter, Chapter 4 details a method of receiving data transmissions from the birds that costs under \$100. And the book as a whole will find a place as a complete reference work on any TVRO enthusiast's shelf, a book that will be turned to again and again. *Hidden Signals* is priced at \$14.95 plus \$2.00 shipping and handling.

For more details about The Hidden Signais on Satellite TV, contact Universal Electronics, Inc., 4555 Groves Road, Suite 3, Columbus OH 43232. Reader Service number 485.

> Perry Donham KW10 73 Staff

AEA'S MICROAMTOR PATCHTM

I suppose the basic question is whether or not you can teach an old dog new tricks...and, believe it or not, Mike Lamb N7ML has proven that you can. Let me explain.

I grew up in amateur radio during the 1950s, when Teletype[®] meant clanking, heavy, noisy, and sometimes balky Model 15s or, if you were really lucky, a Model 19. Your shack sounded just like the newsroom of the *Daily Planet*...and your family, if any remained after the first operating session, lived with Mother.

Then, things became smaller and smaller, TUs became solid state, and Models 28ASK and 28FSK machines appeared. Still, none of this was for me; I was not into mechanical monstrosities at the time, nor am I today. If RTTY was ever to appear in my shack, the drawbacks would have to go. As a consequence, I missed all of the fun and charm of old-time RTTY and the weird, clackety-clack machines, the tape reperforators, and all of the reams of yellow, coarse paper piled up on the floor. Yes, and the oak rolltop desks and Collins 75A1s, too. Ah...those were the days! Still, I didn't bite and the RTTY mystique passed me by. Too late, I thought, for an old dog like myself to update now-to learn a ham's lifetime of new lingo-and to get into the funny world of Baudot, 5-bit codes, and (ugh!) typing. I'd better explain. A good share of my life is spent typing: columns, newsletters, correspondence, and the like...but you must realize it's not "touch" typing. My version is two-fingered sight typing, and if I can't look at the keys, I don't know where I am or what I am doing. So, take that as a starting point and tell me how or, for that matter, why someone like me would even be interested in this new/old mode. Well, I'll save you the trouble: curiosity. Frankly, I am just plain curious about what goes on in the world of auto diddle, chirp-chirp, and quick brown fox. But, as Churchill was supposed to have said, "Oh, how I love to learn, but how I hate to be taught!" I'm something like him in at least that one way-I didn't want to make the effort. Shame on me! Now we get to the best part: Mike Lamb, President of Advanced Electronic Applications, changed all that by telling me that what I really needed, and what my life up until now was lacking, was the new MAP-64/2 MicroAMTOR Patch, a RTTY TU and interface that is plugged in between your Commodore 64 microcomputer and your station transceiver. That, the manual, plus the tiniest bit of reading was all I would need to become a new member of that fraternity of RTTY buffs.

TUNE THE Hidden Signals on satellite TV

The Hidden Signals on Satellite TV from Universal Electronics.

"THE SECRET SIGNALS ON THE SATELLITES"

BY THOMAS P. HARRINGTON AND ROBERT B. COOPER JR.

all and that I might even enjoy it. "C'mon, Jim, you get the C-64, and I'll send the patch, okay?" Somewhat reluctantly I agreed, even then realizing that the two worn index fingers on my hands would be taking a double beating—pounding the C-64's keyboard and this typewriter for the review. see what it is supposed to do. This is going to be nontechnical, so relax.

AARKET REPORTS

IULTIPLEX DATA CHANNELS

31.1.4.

LDIO CHANNI

BLETEXT (VBI)

NGLE CHANNEL PER

PLUS MANY OTHER

HIDDEN" SERVICES

Imagine a thin black box about the thickness of a paperback novel and just a little larger in width and length. On one side there is a protruding edge connector that fits into the expansion port on the right rear apron of the C-64. There is also a five-conductor cable that connects between the interface and the user port on the left rear apron of the C-64. The cable is all prepared with proper connectors on both ends. The MAP-64/2 does not come with a source of dc power (12 volts at 200 mA), so you will have to borrow some from the rig or from an ac adapter (which you probably have already). On the rear top of the box, in plain view, are three red LEDs and a green LED. The three red ones are to assist you in properly tuning Morse, RTTY, ASCII, and AMTOR signals, and the green one is to tell you when power has been applied to the patch-it lights up green for "go." On the rear apron of the patch are some RCA-type jacks and 3.5mm speaker/audio jacks. These are labeled FSK, Key Line, Audio In, Audio Out, and 12 V dc. The lights are labeled, too-the left one is Mark and the right one is Space...and I forget what the center one is labeled, but when properly tuned to any of the signals capable of being decoded by the patch, it will be lit all the time ... so I don't worry about it. Three push-button switches on the rear panel select CW, RTTY narrow

(170 Hz), or RTTY wide (850 Hz). Micro-AMTOR Patch is a software/hardware interface package that incorporates MBA-TEXT and AMTORTEXT software for the Commodore 64 computer. It uses active filters to provide the necessary filtering for 170-cycle and 800-cycle shifts for wide and narrow RTTY and for CW. The software is built into ROM, that is, IC chips which guide the transmit/receive operations and provide a full multimode capability.

A shielded interface cable is provided to carry AFSK and PTT signals to the transceiver. You have to provide the appropriate connectors, and the manual suggests using the microphone connector. However, the little Yaesu FT-757GX transceiver that I am using has AFSK input and PTT input on the back of the rig, using RCA-type connectors, so I didn't have to wire a microphone plug. The cable is fully shielded to reduce EMI problems.

Being one to try to "wing it" wherever possible, I uncharacteristically decided to read the manual first. I hope that this doesn't cause any of you hard-core types to lose respect for me. I'd suggest you read it, too, as there is a lot of good information that you'll need to know. The manual is in three parts: a description of the MAP-64/2 including wiring diagrams and pinout information, a complete set of hookup instructions (with checkout procedure), and a list of possible problems and their cures. In addition, there is a portion on AMTOR theory, with instructions on how to operate your computer/interface/transceiver in all of the possible modes: AMTOR, RTTY ASCII, and Morse. For those of you with transceivers capable of frequency-shift keying (FSK), there is an FSK output from the patch that will permit you to use this mode as well.

Now, let's talk about what you can do with this little gem. Being very familiar with CW, and not at all with RTTY, ASCII, or AMTOR, I decided to familiarize myself with the interface by using it to communicate on CW at first, perhaps to get courage to face the unknown...after all, it's easier to defeat fears a few at a time.

Mike promised that it wouldn't hurt at

First things first: I had no microcomputer, so I went to the good folks next door at *RUN* magazine (a sister publication, devoted to the Commodore computers and their owners) and gently twisted the arms of Hal Stephens, the Advertising Sales Manager, and Guy Wright, the Editor, for the Ioan of a machine. I promised them anything and everything within my power, including bribery, and went home carrying a C-64 terminal and a matching color monitor. There, the AEA MicroAMTOR Patch (MAP-64/2) awaited me, having been delivered a few days before.

You might want to know that I am definitely computer-untutored—unfriendly, if you will—an analog man in a digital world, a fish out of water! Get the picture? Right! So it was with some amount of trepidation that my shaking fingers dug into the boxes as I wondered which piece of apparatus would byte (oh, no!) first.

Maybe you would like to know what you get for your money before you decide to plunk down \$199.95 for this latest means of communicating with the world. Fair enough—let's have a peek at the Micro-AMTOR Patch, find out what's inside, and

WHAT DO YOU THINK?

Have you recently purchased a new product that has been reviewed in 73? If you have, write and tell us what you think about it. 73 will publish your comments so you can share them with other hams, as part of our continuing effort to bring you the best in new product information and reviews. Send your thoughts to Review Editor, 73 Magazine, Peterborough NH 03458.

I connected things according to the book but couldn't get it to print alphanumerics to the screen. Checking the "Problems-Solutions" table, I found that the most likely problem area was the five-conductor cable that runs between the patch and the computer. The troubleshooting guide suggested that the plug was reversed (it was not), but it really pointed to the fact that I should peek into the socket to see what was happening, if anything. Aha! Somehow the pins had become misaligned with the hole, and the plug was not mating properly. A quick tweak with my fingers brought everything into line, and the plug was reinserted. Voila! We got good copy on the screen. Morse characters flowed smoothly from left to right just like the book said. You know something? I've always suspected that those highspeed guys were sending gibberish instead of real Morse, and I wanted to prove it. I tuned into a station that was going faster than I can copy-lots faster. The screen said the speed was 60 wpm, and by Jove, it printed out that Morse as pretty as can be! What's more, they were actually saying something ... and I could read it just as nice as can be. True, they weren't saying anything bad about me (or anyone else for that matter-another unfounded suspicion laid to rest) and the stuff it printed was not gibberish. It was about as common as most of us receive at 20 per. Oh well...

Next, I tried sending Morse. The top left of the screen shows you what speed you are sending, and you can select any speed you want just by punching the right func-

tion key on your computer. The default speed is 20 wpm, so I used that to start and called a CQ. You load the buffer first (if you wish) and when the message is all ready, press f3 and let it go. The transceiver springs to life, and all the meters read properly...just like some little guy inside there was doing all the work. It was the first time I had ever sent CW with my arms folded, leaning back in the chair. End of message and-PANIC! Bloomin' thing didn't shut off by itself...oops, quickwhere's the book? Oh yes, here it is. Punch f1 to shut it down. Things went back to receive, and-wonder of wonders -here comes a station back to the CQ. We had a nice chat . . . and you know what he told me? He said, "You sound just like all that other machine-sent Morse-perfect copy, and absolutely nothing to complain about...but it doesn't sound like you Jim," (implying, of course, all my faults)! So far, so good; everything going according to plan.

Am I brave, I wondered? Really brave? Aw shucks, the inside guy said, c'mon, give RTTY a try. Back to MENU, select R, check to see that 60 baud shows in the upper left, and the receive section is lit up. Tuning across 80 meters, I found a nice strong signal and discovered the little RYRYRYRYRYRY figures marching across the screen followed by a CQ, CQ, CQ and a station identification, and ending with PSE K K K. Summoning up the courage and typing madly, I managed to get something into the QSO buffer before he signed, then I hit f3 and waited. Would he come back? After depressing f1 (listen), I heard nothing. Shucks, what have I done wrong? Then, magically, the screen sprang to life with my call: W1XU, W1XU, de...and it was as big a thrill, I tell you, as my first-ever QSO way back in 1950!

To tune in the RTTY signals, you make sure the switch on the rear panel is de-

I've not learned them all yet, but before telling you about getting my own station on AMTOR, receive and transmit, I'd like to mention a funny thing that happened last summer. The shack windows were open, and the weather was hot and humid. My wife had been listening to the AMTOR chirp-chirp for a while and-since I wasn't in the shack at the time-asked me to turn off the station...which I did (well, I turned it down, anyway). A little while later, she asked me why I hadn't turned off the AMTOR. I replied a bit testily that I had, indeed, turned if off-to which she replied, "Well, you just go look!" So, I went and found a cricket just outside the shack window chirping in sympathy with the AM-TOR signal which must have attracted him (or her?). I wonder what AMTOR says in cricketese?

There are two basic AMTOR modes: mode A (ARQ) and mode B (FEC). Mode A is the automatic-request mode which is used for most middle-distance QSOs and is the "handshake" mode whereby the stations' signals are interspersed with each other, and phase-locking takes place. The FEC mode is the forward-errorcorrecting mode. It is used for very short or very long distance QSOs, for calling CQ, for bulletin transmissions, and for net operation. This mode sends each letter or number twice and goes on without waiting to see if the material has been received correctly. This is much like ordinary transmission. FEC is not intended to provide error-free copy.

The status panel in the upper left of the screen always tells you what's going on: listening, standby, phasing, idling, transmitting, or receiving—by your own station or by a station you are listening to.

When you use AMTOR, you will be using your Selcal, a convention that has been adopted for operation in the AMTOR ARQ mode. A Selcal is a four-letter code block recognized by your station's software and by the other station's software. It contains four letters from your call and is made up as follows: W1XU becomes WWXU, N7ML becomes NNML, KA1GAV becomes KAGA, and KK2Y becomes KKKY. Actually, you could choose what you want, like CQCQ, but it is considered better form to use the Selcal made up from your own callsign. The Selcal permits phasing lock between stations and initiates the message-transmitting/receiving process.

the judge, of course, but for me it works mighty well indeed. My biggest delight was calling up NNML, leaving a message for Mike in the Auto AMTOR mode, and having his machine respond by acknowledging the message and then shutting down. One could easily visualize two AMTOR-equipped machines in the auto mode talking to each other without an operator present at either station! I think I read a fiction article like that a few years back, but it's now apparent that yesterday's fiction is today's fact.

For further reading, you might wish to check Mike Lamb's article about AMTOR in the November, 1983, issue of CQ. It is clear, concise, and helpful, as is the manual which comes with the interface.

AMTOR has been approved for amateur-radio use since January 27, 1983, yet there seem to be surprisingly few stations that I can hear at my location that are using this relatively new mode.

For sure, it's not as fast as RTTY under ideal conditions, but in spite of its seeming slowness, it appears to be immune to fading and interference, guaranteeing essentially error-free reception and transmission.

Occasionally, you will find word bursts that appear garbled, but you can soon see that they are made up of three-letter repeats where perhaps one, two, or all three characters of the previous group had not been received properly. The print would stop, a request for repeat was automatically transmitted, and the retransmitted characters completed the word, adding the letters onto those that had been properly received before.

Well, you can imagine what a thrill it was to get my first AMTOR QSO, Mark Hald K2KI (KIKI). I met Mark on RTTY (oldfashioned kind) and we talked about AMTOR. Mark mentioned that he, too, had problems at first in trying to figure out how to use AMTOR. work each other properly? No? Well, I didn't either, and I couldn't find it explained anywhere. Oh, yes...they explain the Selcal and they explain the reason for it, but they fail to tell you that if it's your Selcal that both stations use, then you are the "master" and the other is the "slave." If you use the other guy's Selcal, then he's the master and you're the slave... at least to start.

Now, where does it say that you can type information into the program while you are in the automatic chirping mode (mode A)? When the other station is accessed and types in your Selcal, and the two are synchronized, the information you have typed in will then be transmitted by you and received by the other.

It's all very easy after you have done it once or twice, but it's that first step that gets you every time. Maybe all of the manufacturers of interfaces should include a helpful ham with each package!

In any event, Mark led me by the hand through the first painful get-acquainted steps by patient suggestions and advice. After about ten minutes we were chirping away happily, with each station able to "break in" merely by using the +? code.

I was quite amazed that I broke in once, managed to get my information across, and then Mark's station continued right where he had left off, without missing a beat.

The copy was nearly perfect; I say nearly because whatever errors were in it were input errors and not machine or program errors. The MicroAMTOR Patch worked flawlessly. Next, we try the *big time* on 20 meters!

You'll find that it is convenient at first to use mode B, which is not the chirp mode but instead a steady transmission of data, much like ordinary RTTY, except that the characters are sent and acknowledged in groups of three, each group being sent twice.

pressed in the 170-cycle position, and that the "wide" or "CW" switches are not depressed. This selects the proper Chebyshev filter for proper demodulation. Then, tune across the signal and watch the little red LEDs. When the center one is on steadily, the right-hand one (space) is blinking on and off, and the left one is blinking occasionally, you have it pretty well tuned and should see readable print. If not, you could try a couple of other things, such as selecting another speed (from a choice of 67-, 75-, 110-, and 132baud rates). If undecided, you can ask your AMTOR Patch to "guess" what the received speed may be. Then select the one it guesses. I found through a lot of listening that there are a lot of stations sending at the 110-baud rate-electronic bulletin boards (MSO stations) for example.

Once or twice I checked the ASCII mode and found signals that were copyable. Other times, no matter what I did, I couldn't find any variation of filters and tuning that would produce readable copy. Then, by chance, I tried the "Invert" mode; Io and behold, there were a couple of stations talking to each other and complaining that they couldn't get any contacts. Obviously, they were newcomers like myself, who may not have read the book! Or, maybe they wanted to carry on in secret, but I don't think so. *Read the book!*

Finally, I want to comment about AMTOR—the "new" mode that has been around for years, commercially. Frankly, that really shook me up, because there are so many things to learn: how to call up a station or answer a calling station, what keys to use for various commands and options, an edit feature, a chance to use up those 10 empty message buffers, and all kinds of unexpected goodies that take a while to learn and really understand. No, At first, I was quite successful in transmitting and receiving AMTOR messages in the FEC mode and in receiving AMTOR in the ARQ mode. But I was having a very bad time trying to synch my ARQ transmissions with the other station's chirps. This should have been done automatically but was not.

After reading everything I could find on the subject and looking over all of the equipment (including making some simple checks), I concluded that the computer's clock was not keeping time accurately. Just to check, I compared UTC with onboard time after setting the time into the program and waiting about an hour. I found the difference almost 2:1! ARQ permits up to a .3% difference in computer clocks for proper phasing (about 0.2 seconds per minute), but this was ridiculous!

The only answer would be to obtain another C-64. Thanks again to Guy Wright, I got one quickly. Taking it back to the station and plugging it in set things right; the program clock could now be set and would hold reasonable time over a period of several hours (within a second or two) and certainly within the limits of tolerance permitted.

Well, how does it work? Or should I say, how well does it work? Only you can be

Most of the manuals and articles tell you all about what it is, what it does, and why you need it, but very few tell you exactly how to use it or what to expect. For instance: Did you know that both stations in mode A will be going all the time? That is, they will be chirping continuously as long as you are in contact with the other station in that mode? Sure, it's easy to see after the fact (and after you have been through the procedure once), but not beforehand. Here's another thing: Did you know that both stations have to insert the same Selcal into the program in order to

So, whether you use the Morse program, the standard RTTY program, AMTOR, or ASCII, AEA's interface will do it all for you: no strain, no pain.

Listen for me around 14.075 MHz some evening or on a weekend. I'll be happy to let you see for yourself what the AEA MicroAMTOR Patch can do.

For further details, contact AEA, PO Box C-2160, Lynnwood WA 98036. Reader Service number 487.

> Jim Gray W1XU 73 Staff



Help! I need a service manual for a Boonton sweep signal generator model 240-A. I will gladly pay copying and mailing costs.

Gordon Fulp W6FBH 4740 Scratch Pine Lane Placerville CA 95667

I am in desperate need of a schematic (and any instructions) pertaining to an E. H. Scott Radio, 15-tube model L-322, vintage 1933/34. I will gladly bear any cost incurred.

J. Fred Belles 8563 Peebles Road Pittsburgh PA 15237

I need a service manual for each of the following scanners: Electra Bearcat 210XL, Tennelec MCP-1 Memoryscan, Tennelec MS-2 Memoryscan. I also would like info on using my TRS-80 Color Computer on RTTY.

Please advise me of any cost involved.

Peter J. St. Arnaud PO Box 8066 Lowell MA 01853

I'm looking for a photocopy of the manual or circuit diagram for a CREI model 255 scope, a Sonar Monitor Receiver model FR-102, the W9TO tube-type keyer, and a Geloso model 4/102-V vfo which was made in Milano, Italy and uses a 6L6, a 6AU6, and a 6J5. I will reimburse copying costs or can photocopy and return the originals.

> Robert Ross VE3LPJ 4 Meadowland Drive Brampton, Ontario Canada L6W 2R4

73 for Radio Amateurs • March, 1985 63

ONTESTS

Robert Baker WB2GFE 15 Windsor Dr. Atco NJ 08004

VIRGINIA OSO PARTY Starts: 1800 UTC March 9 Ends: 0200 UTC March 11

The 1985 QSO Party is again sponsored by the Sterling Park Amateur Radio Club. The same station may be worked on each band, once on each mode. VA stations may contact in-state stations for QSO and multiplier credit. VA mobile stations must sign as mobile and may be worked in each new county they operate from for new QSO and multiplier credit, even if previously worked on the same band and mode In another county. Stations on county line borders count for only one QSO. QRP stations must run 5 Watts or less for their entire operating time.

EXCHANGE:

QSO number starting with 001 and QTH consisting of state, province, DX country, or VA county. VA stations note that the reference for valid counties is the CQ "Counties Award Record Book," which lists a total of 95 counties.

FREQUENCIES:

Phone-3930, 7230, 14285, 21375, 28575, and anywhere on the 160-meter band except the DX windows; CW-60 kHz up from the low end of each HF band, and anywhere in 160-meter band or Novice subbands.

SCORING:

Canadian provinces, DX countries, and VA counties worked. Others multiply QSOs by the number of VA counties worked.

AWARDS:

Engraved plaques to the top-scoring stations in the following categories: VA Single Operator (fixed location); VA CW Only; VA Mobile; Out of State (including DX); VA QRP. Certificates will be awarded to winners of each VA county, state, Canadian province, and DX country.

ENTRIES:

Follow ARRL standard contest guidelines for logs. Indicate each new multiplier as worked and include a summary sheet with your log. Indicate on summary sheet if you are operating mobile, QRP, or CW only. Entries must be mailed by April 1, 1985, and should be addressed to: Virginia QSO Party, c/o Barry Pybas KW4I, 313 W. Derby Ave., Sterling Park VA 22170.

WISCONSIN QSO PARTY Starts: 1800 UTC March 10 Ends: 0100 UTC March 11

Use both CW and phone. Stations may be worked once per mode on each band. Mobiles may be worked again when changing counties. No repeater QSOs!

EXCHANGE:

RS(T) and state, province, or Wisconsin county.

FREQUENCIES:

Phone- 3890, 7290, 14290; CW-3550, 3725, 7050, 7125, 14050, 21150.

Wisconsin stations multiply QSO points by total number of states, provinces, and Wisconsin counties. DX countries count for QSO points but not multipliers. Non-Wisconsin stations multiply QSO points by number of Wisconsin counties (72 maximum). As a bonus, Wisconsin mobiles can add 500 bonus points for each county that they operate from outside of their home county, with a minimum of 15 QSOs per county to qualify.

AWARDS:

Awards will be presented to the highest scorers in each state and province. Wisconsin awards to 10 highest single-operator entries, plus the highest multi-single and multi-multi entries, the highest Novice/Technician, and the highest aggregate club score. Each club member's station must be located within 50 miles of the club (except for mobiles).

ENTRIES:

All entries must contain a log consisting of: time in UTC, call, RS(T), state, Wisconsin county, mode, and a score summary. Summary must include your name, address, and callsign. Circle new multipliers as worked. Logs containing more than 100 QSOs must be accompanied by a dupe sheet, with a separate dupe sheet for each mode. Mobile entries must indicate county changes in log and submit a separate dupe sheet for each county. Entries must be postmarked by April 15, 1985, and sent to: Wisconsin QSO Party, c/o West Allis Radio Amateur Club, PO Box 1072, Milwaukee WI 53201.

BERMUDA AMATEUR RADIO CONTEST Starts: 0001 UTC March 16 Ends: 2400 UTC March 17

This is the contest's 27th year, and

your total operating time cannot exceed 36 hours, with off periods clearly logged. Each off period must not be less than three consecutive hours. All stations must be single-operator only and must be operating from their own private residence or property. Use all bands, 80 through 10 meters. No crossband or crossmode contacts are permitted.

EXCHANGE:

All stations will send RS(T) reports and give the following: Canadians add province, UK stations add county, US stations add state, West German stations add DOK#, and Bermuda stations add parish (see Fig. 1). US and Canadian stations may exchange reports with West German, UK, and Bermuda stations only. UK and West German stations may exchange reports with US, Canadian, and Bermuda stations only. Bermuda stations may work stations in the UK, US, West Germany, and Canada only.

SCORING:

Each completed contact, on each band, counts 5 points. A phone and a CW contact with the same station on the same band will count if they are made at least 30 minutes apart. For all stations outside Bermuda the multiplier is the total number of Bermuda stations worked on each band. For Bermuda stations the multiplier is the total number of states, provinces, countries, and DOK#s worked on each band. A multiplier may be counted only once per band.

AWARDS:

Printed awards to the top scorer in each state, province, country, and DOK area. The top scorer in Canada, US, UK, and West Germany shall receive a trophy, to be awarded at the Society's annual dinner held in October of each year. Round-trip air transportation plus accommodation

Count one point per voice QSO, two points per non-voice QSO (RTTY, CW, SSTV). No crossmode QSOs. VA stations multiply total QSOs by the sum of states.

SCORING:

Phone contacts count 1 QSO point while CW contacts count 2 QSO points.

CALENDAR

Mar 2-3	ARRL DX Contest—Phone
Mar 9-11	Virginia QSO Party
Mar 10-11	Wisconsin QSO Party
Mar 16-17	YL-ISSB Commo System QSO Party-CW
Mar 16-17	Spring QRP CW Activity Weekend
Mar 16-17	Bermuda Amateur Radio Contest
Mar 16-17	DARC International SSTV Contest
Mar 16-17	Kentucky QSO Party
Mar 23-24	Tennessee QSO Party
Mar 30-31	Rio CW DX Party
Apr 20-21	World Fishing Contest-VIGO 85
Apr 20-21	QRP ARCI Spring SSB Contest
Apr 27-28	Helvetia Contest
Jun 8-9	Worldwide South America CW Contest
Jun 8-9	ARRL VHF QSO Party
Jun 22-23	ARRL Field Day
Jul 1	CARF Canada Day Contest
Jul 13-14	IARU Radiosport Championship
Jul 20-22	CQ VHF WPX Contest
Aug 3-4	ARRL UHF Contest
Aug 17-18	New Jersey QSO Party
Sep 14-15	ARRL VHF QSO Party
Sep 14-16	Washington QSO Party
Sep 28-29	Late Summer QRP CW Activity Weekend
Oct 5-6	ARRL QSO Party-CW
Oct 12-13	Rio CW DX Contest
Oct 12-13	ARRL QSO Party—Phone
Oct 19-20	ARRL Simulated Emergency Test
Nov 2-3	ARRL Sweepstakes—CW
Nov 16-17	ARRL Sweepstakes—Phone
Dec 7-8	ARRL 160-Meter Contest
Dec 14-15	ARRL 10-Meter Contest

again it is sponsored by the Radio Society of Bermuda. The contest is open to all licensed amateurs in Canada, USA, United Kingdom, and the Federal Republic of Germany. Of the 48-hour contest period,

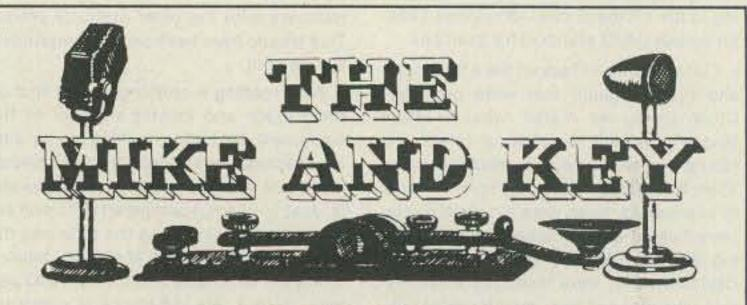
> SAN-Sandys PEM-Pembroke SOU-Southampton HAM-Hamilton STG-St. George DFV-Devonshire WAR-Warwick SMI-Smiths PAG-Paget

Fig. 1. Bermuda parish abbreviations.

will be provided to overseas winners to enable them to receive their awards.

ENTRIES:

Logs must show all dates and times in UTC. A separate sheet must be used for each band. All contestants must compute their own scores and check for duplicate contacts. Dupe sheets must be submitted with logs to cover each band where more than 200 contacts are logged. For every duplicate contact for which points are claimed, a penalty of three contacts will be deducted by the Contest Committee. An excess of claimed duplicates may result in disqualification. No penalty will be exacted against duplicates for which no



NEWSLETTER OF THE MONTH

Congratulations this month to Editor Hal Gruber W8MGP of The Mike and Key, official publication of the Greater Cincinnati Amateur Radio Association (GCARA).

Hal puts together a very interesting newsletter filled not only with club news, but also with features such as hints and kinks, reports on current happenings in amateur radio, and operating tips. Like most successful club publications, The Mike and Key includes paid commercial advertising.

Club President Rick Burdick K8WWA and the entire GCARA membership have good reason to feel proud!

To enter your club's newsletter in 73's Newsletter of the Month Contest, send it to 73, Pine Street, Peterborough NH 03458, Attn: Newsletter of the Month.

points are claimed. Each page must be clearly numbered and marked with contestant's call, year, and band to which it refers. All contestants must sign a statement that they have complied with the rules and terms of their license. All logs must be received by the Contest Committee, Radio Society of Bermuda, Box HM275, Hamilton, Bermuda, not later than May 31, 1985. Overseas contestants are recommended to forward their logs via air mail. All decisions of the Contest Committee are final.

YL-ISSB COMMO SYSTEM CW QSO PARTY Starts: 0001 UTC March 16 Ends: 2359 UTC March 17

Use General portions on HF bands, simplex only on VHF bands, 160 meters through VHF. Individuals needing applications and instruction forms, send a 4 × 9 SASE to Rick and Minnie Connolly K0RDJ/ NA0V, Star Route 1, Crocker MO 65452. Send logs, summary sheets, and comments to the same address no later than April 30, 1985.

G-QRP-CLUB SPRING CW ACTIVITY WEEKEND Daily from 0900 to 2300 UTC March 16 and 17

All amateur-radio operators interested in QRP are invited to take part in the club's activity. No special exchange information was mentioned in the information provided by the club. The operating schedule for each day is as follows (times are UTC): 0900-1100 14060/21060/28060 1100-1300 3560/7030 1300-1400 10106 1400-1700 14060/21060/28060 1700-1900 3560/7030 1900-2100 14060 2100-2300 3560/7030

Reports should be sent to Fred Garratt G4HOM, 47 Tilshead Close, Druids Heath, Birmingham, B14 5LT, England.

DARC INTERNATIONAL SSTV CONTEST Starts: 1200 UTC March 16 Ends: 1200 UTC March 17

Use all bands with authorized SSTV subbands. Entry classes include: Class I: shortwave bands; Class II: VHF and UHF bands; Class III: receiving stations. All transmitting categories are single-transmitter only. All contacts shall be worked from one location, and only one callsign shall be used during the contest. The same station can be worked just once per band.

EXCHANGE:

Exchange callsign, signal report, and serial QSO number on video. Only twoway video exchanges count. However, it is explicitly permitted to call CQ SSTV Contest on phone.

SCORING:

Class I and III stations count one point per contact on 80 and 10 meters. Class II and III stations count five points per contact on all VHF and UHF bands. Classes I and III count each contacted continent and each different country according to DXCC and WAE lists on each band for multiplier. Multiply QSO points from all bands operated by multipliers from all bands operated for final score. For Class II stations, the multipliers are graded as follows: 2m times 2, 70 cm times 4, 23 cm times 6, and 13 cm and higher times 10. In this class, multiply QSO points from each band by its band-related multiplier and add up the results of all bands operated for final score.

AWARDS:

Trophy to top three scorers of each class. Printed certificates to top scorer of each country.

ENTRIES:

Entries must indicate date and time in UTC, callsign of station worked, complete exchange for each valid QSO, and name and address of entrant. Submit separate logs for each band. Multipliers must be clearly marked in the logs. Cross-check list and summary sheet are mandatory. All submitted papers become the property of the DARC. Disqualification for manipulation of results or excessive duplicate QSOs. Results will be published in *CQ-DL*, the DAR Club magazine. Contest logs must be postmarked by May 2, 1985, and addressed to: Heinz MoestI DE8BUS, PO Box 1123, D6473 Gedern 1, West Germany.

KENTUCKY QSO PARTY 2100 UTC March 16 to 0700 UTC March 17 1400 to 2200 UTC March 17

This is the third annual KY QSO Party sponsored by the Western Kentucky DX Association. Stations may work the same station on different bands, modes, or counties. Mobiles compete against mobiles, portables against portables, and fixed against fixed. Portable stations must set up per Field Day antenna rules. Single-transmitter entries only, and single operator for KY fixed stations. Single or multi-operators OK for portable or mobile stations.

EXCHANGE:

RS(T) and state, province, country, or KY county.

FREQUENCIES:

Phone—1840, 3985, 7285, 14285, 21385, 28585; Novice—3725, 7125, 21125, 28125; CW—1815 and approximately 60 kHz from the bottom of each band. KY stations must operate a minimum of 10 minutes for each change of band or mode.

SCORING:

Count 2 points for each 160-meter QSO, phone or CW, 2 points per CW QSO on all other bands, and 1 point per phone QSO on 80, 40, 20, 15, and 10 meters. Combine phone and CW score as one contest.

KY stations multiply QSO points by the sum of the number of states (50), KY counties (120), plus VO and VE1-7 and VY1/VE8 (9). DX stations count only in point totals, not as multipliers. Non-KY stations multiply QSO points by the total number of KY counties worked (120 maximum).

Portable and mobile KY stations add to total score a bonus of 1000 points for each county you operated in outside of your home county. A minimum of 10 contacts must be made in each county to qualify for the bonus.

AWARDS:

Plaques will be awarded to the highestscoring KY fixed, KY CW and phone mobile, KY portable, and out-of-state station. First-place certificates will go to the highest-scoring Novice, Canadian, and DX station, as well as to the high scorer in each state. Participation certificates to all sta-

Your Ham Tube Headquarters !

TUBES BOUGHT, SOLD AND TRADED SAVE \$\$\$-HIGH \$\$\$ FOR YOUR TUBES

Call Toll Free 800-221-0860 Tubes

Minimum Order \$25.00 min. for UPS charges
Minimum Order \$25.00
111110/111 .04 / 11 Pd
Type "N" Twist on (RG8/u)\$4.75 ea.
M3591.75 ea.
M3582.50 ea.
nectors
2N6084 12.50
2N3055
SD1088 19.95
MRF 644 \$23.95
8908
8877
8874
8873
8844
864382.50
8156 12.50
8122 110.00
7735A 27.50
7360\$10.00

Call CECO For Your CCTV Security And Color Production Requirements

The micro soldering station that's temperature adjustable

- compact station is adjustable between 500° and 700°F
- perfect production tool for micro circuits and fine manufacturing
- grounded tip; 3-wire grounded power cord
- includes 1/2-oz.
 iron, tip, sponge and stand
- replacement tips available in a wide range of sizes, styles and materials

ISOATIP

-310

WAHL CLIPPER CORPORATION 2902 Locust Street • Sterling, IL 61081 • (815) 625-6525

7470

tions submitting logs with at least 10 contacts.

ENTRIES:

Logs should show date/time in UTC, station worked, band, mode, exchange, and score. Logs must be legible and neat to avoid disgualification. Submit a crosscheck sheet (similar to ARRL form CD-77) for each band and mode with over 50 contacts. KY stations must show the counties they worked from as part of their log entry. Logs must be postmarked no later than May 5, 1985, to be eligible for award consideration. Send a large (9 × 12) SASE with \$.40 postage to ensure receiving complete contest results plus any awards you may win. No logs will be returned. Entries should be addressed to: Western Kentucky DX Association, William D. Shipe WM4N, Route 1, Adairville KY 42202.

TENNESSEE QSO PARTY 2100 UTC March 23 to 0500 UTC March 24 1400 to 2200 UTC March 24

The fifteenth annual Tennessee QSO Party is sponsored by the Tennessee Council of Amateur Radio Clubs and directed by the Radio Amateurs Transmitting Society of Nashville.

EXCHANGE:

Tennessee stations give a signal report and county; out-of-state stations send a signal report and state, province, or country.

FREQUENCIES:

CW-1815 kHz and about 50 kHz from the bottom of the other HF CW bands; phone-1860, 3980, 7280, 14280, 21380, and 28580 kHz; Novice/Technician-3725, 7125, 21125, and 28125 kHz.

SCORING:

1.5 points per CW contact; 1 point for each phone contact. Combine phone and CW score, unless you wish to compete for phone-only or CW-only awards. Out-of-state stations multiply QSO points by the total number of Tennessee counties worked. Tennessee stations multiply QSO points by the sum of the following: states (50), Tennessee counties (95), and VO and VE1-7 (7). DX stations count only for points-not as multipliers. For portable and mobile operation, add to total score a bonus of 500 points for each county you operated in outside of your home county. A minimum of 10 contacts must be made in each county to qualify for bonus points.

AWARDS:

Plaques will go to the highest-scoring stations in the following categories: Tennessee home, Tennessee mobile, Tennessee portable, and out-of-state. First-place certificates will go to the highest-scoring stations in the following categories: Tennessee phone-only, Tennessee CW-only, Tennessee Novice/Technician, each state, Canada, DX entry, out-of-state Novice/Technician.

ENTRIES:

Logs must contain date/time (UTC), station worked, band, mode, exchange, and score. Logs must be legible to avoid disqualification. Submit cross-check sheets (similar to ARRL Form CD-77) for each band and mode which has over 100 contacts.

Mobiles compete against mobiles, portables against portables. No county-line operation for multiple contacts. Portable stations must set up as per Field Day rules. Single-transmitter entries only are allowed. Repeater contacts are not allowed. No list operation permitted. Contestants may work the same station on different bands, modes, and counties in Tennessee. Logs must be postmarked no later than May 1, 1985. Send a business-size SASE to ensure return of your log and receipt of results and certificates. Mail to TN QSO, Attn. Jack Byrd KF4VL, PO Box 65, Pleasant View TN 37146.

RIO CW DX PARTY Starts: 1500 UTC March 30 Ends: 1500 UTC March 31

Sponsored by the Pica-Pau Carioca (Rio Woodpeckers CW Group), PO Box 2673, 20001 Rio de Janeiro, RJ, Brazil, with the cooperation of all other Brazilian CW groups. The purpose is to promote 2-way CW contacts between Brazilian and DX stations, enabling DX stations to obtain QSLs valid for several Brazilian awards. The event is held twice each year on the last full weekend in March and the second full weekend in October.

The general call is "CQ RIO DX PTY." Use all HF amateur bands within your own license authority. Exchange RST, name, and QTH. There are no logs, but quick QSLing (via bureau or direct) is essential.


Reference frequencies are as follows: 3510/3520, 7020/7030, 14030/14050, 21030/ 21050, 21130/21150, 28030/28050.



Marc I. Leavey, M.D. WA3AJR 6 Jenny Lane Pikesville MD 21208

Spring is coming, and in another month

comes up with the port set at a speed of 600 baud. This can be changed to the teleprinter's 110 baud with a POKE to the correct memory address. Next, the CoCo is programmed to check for a character-received signal after every character is sent. With a bit of programming, this feature can also be defeated so that you won't have to hard-wire a high signal on the input pin.



or so, it will be time to climb up on that tower and clean up the antenna connections. For now, let's just satisfy ourselves with cleaning up some of the mess around the shack, OK?

One local ham who is trying to do just that by putting a piece of equipment to good use is Fred Wood WB3JKC, from here in Baltimore MD. Fred would like to use a Teletype® Model 35 teleprinter as an output device for his Radio Shack TRS-80 Color Computer®. Well, Fred, you've really got only two problems. First of all, you need to get a signal out of the CoCo that can drive the teleprinter. Then you have to get the signal into the teleprinter at suitable levels. Let's deal with the second problem first.

The signal coming out of the CoCo serial port is at RS-232 levels, whereas the teleprinter expects a "current-loop" signal of 20 mA or 60 mA, switched on for mark and off for space. There have been several schemes published for converting these; you might look back at this column, in the May, 1984, issue of 73 for one such circuit. This is specifically designed for interfacing an RS-232 signal to a Model 33 or Model 35 teleprinter.

As to the CoCo itself, there are two changes that need to be effected before you can print to the port. First, the CoCo The completed program is shown in Fig. 1, and I think you will find that it sends the data out to the serial port just as you like. For those interested, I have also included alternate POKEs for some other popular baud rates (Fig. 3).

Another ham trying to hook up a teleprinter is Emil Kalar W0DXV, from South International Falls MN. Emil asks some basic questions regarding a, you will pardon the expression, RTTY loop. It's been a while since we covered this basic bit of RTTY information. Emil asks:

What is the dc voltage and current used in the signal loop? Teleprinters have been run on voltage levels as low as twelve volts (and maybe lower than that) and as high as three hundred volts. Although the exact voltage is not critical, I guess the average is around one hundred to one hundred fifty volts. The reasons for the higher voltage have to do with the collapse and reestablishment of the magnetic field around the selector magnets during the mark-space and space-mark transitions. The higher the voltage, the quicker the transition, thus, the less chance for errors

10 ' 110 BAUD OUTPUT THROUGH 20 ' COCO SERIAL PORT 30 ' RTTY LOOP-MARCH 1985 40 ' MARC I. LEAVEY, M.D. 50 POKE &H95,&H01:POKE &H96,&HF6:' 110 BAUD 60 POKE &HFF23,&H30:' THESE POKES 70 POKE &HFF22,&HF9:' DISABLE THE 80 POKE &HFF22,&H34:' PRINTER HIGH 90 POKE &HFF22,&H00:' SIGNAL REQUIREMENT

Fig. 1. CoCo RTTY output program.

----+ | Key | | board | +----+ | | | +----+ Resistor Fig. 2. A simple RTTY loop.

in decoding. Nonetheless, portable RTTY stations have used twelve-volt batteries as loop supplies. Now, current is another matter. Older RTTY machines, such as the venerable Model 15, were designed to operate on a current loop of 60 mA. Newer ones, such as the Model 33, run on a loop of 20 mA. However, some Model 33s have been set up to run on 60 mA, and that should be printed on the printed circuit card on the right side of the machine. With the 33, when in doubt, assume 20 mA. Since the resistance of the selector magnets is on the order of 100 Ohms or so, this means that at a voltage level of, say, 150 volts, the loop would draw (remembering Ohm's Law) 150 volts divided by 100 Ohms, or 1.5 Amps! Therefore, in order to keep this current in line, a series resistance of 150 volts divided by 0.020 Amps, 7500 Ohms, would be needed. By the way, this needs to be a big resistor, as the dissipation would be 150 volts times 0.020 Amps, or 3 Watts, minimum. Make it at least six Watts to be sure.

Baud Rate	POKE &H95	POKE & H96
45.45	&H04	&HC7
75	&H02	&HE3
300	&H00	&HB4
1200	&H00	&H28

Fig. 3. Baud rate POKE values.

Is the loop out from TU connected in series with the dc power? The loop, as its name implies, is a series circuit which encompasses the terminal unit, loop supply, printer, keyboard, and whatever accessories are to be keyed by the loop. Since terminal units often include a loop supply, this may not be a separate item. Fig. 2 is a diagram of a very basic RTTY loop.

Does the dc and signal loop connect to terminals 6 and 7? Emil is referencing the "RTTY Loop" column of October, 1984, where a diagram of a Model 33 terminal strip is given. Yes, these two connections would feed the printer.

Is the loop switched to terminals 3 and 4 to send from the 33 keyboard? No. You don't switch the loop, but rather include in it all that is to be included. So, if you wanted the keyboard to be active at all times, echo on the printer, and key the same loop as keys the printer, you would use only terminals 3 and 7, putting the printer and keyboard in series. If, on the other hand, you wanted to separate the keyboard and printer, relying on the receiving device to echo the sent character back to the printer, then you would remove the "common" between terminals 4 and 6 and connect the keyboard to the sending terminals, and the printer to the receiving terminals, of the equipment.

I hope this information is useful and

wish you well in your endeavors. Let me know how things work out.

Regards to George Francis, PhD, W3ASE, in Millersville, Pennsylvania. George wrote me a letter saying that a former student of his is looking to put a vintage 6800 computer onto RTTY and wonders where he could find some programming help. Well, I published several programs for the 6800 here back in June and July of 1977 and 1978. Copies of these have been sent to George, and I recommend them as good references to anyone

attempting to write machine-language RTTY programs on a microcomputer.

Speaking of microcomputers, it is time for what has become a monthly question. This month, and I shudder at the response, I would like to hear from all the Commodore owners out there. Tell me what kind of RTTY programming you are using on your VIC-20 or C-64. What do you like about it, and what don't you like about it? How easy, or hard, was it to get on the air? You get the idea. For those who came in late, the past two months have asked

about TI-99/4A and Apple II/II + /IIe/IIc computers. The purpose of all this is to try to compile some sort of order out of the chaos of available RTTY programming, which I shall present here when completed. No need to write anything elaborate, a postcard will do quite nicely. And yes, manufacturers are welcome to respond to this survey as well, although I will categorize their responses differently than those of users.

Interest in the "RTTY Loop" reprint series continues unabated. To recap, there are

several compiled reprints of information presented years ago in this column. For a list of what is available, send a self-addressed, stamped envelope to me at the above address, requesting the list of reprints available. Of course, I am always happy to hear from you on any RTTY or computer-related topic, and the questions you ask provide me with the sense of direction I take here. Be sure to enclose that self-addressed, stamped envelope if you desire a personal reply; otherwise, watch for the answer here, in "RTTY Loop."

UN!

John Edwards KI2U PO Box 73 Middle Village NY 11379

HOW HAMS VIEW THEMSELVES

It's that time of year again. The temperature is rising, the birds are singing, the sun is shining, and the Fun! Poll has again returned.

This year we mark the poll's fifth anniversary. Since our first survey ran back in 1981, our hobby has experienced a full spectrum of changes, including volunteer licensing, new bands, hams in space, and the advent of microcomputers. The poll, over the years, has kept tabs on these trends and noted the hobby's gradually changing character. We've seen good changes-such as an increase in the ranks of Advanced- and Extra-class licenseesand some disturbing trends-such as the gradual aging of the overall ham population. But, overall, the poll has helped us to understand our hobby a little better. This year, as in previous Fun! Polls, we're retaining many old questions to track developing trends in our hobby and adding some new ones to keep up with the times. Whatever your views, send your responses to PO Box 73, Middle Village NY 11379. Or, if you've given up on the US Mule, you can transmit your answers electronically. My CompuServe ID is 70007,412 (CIS) or 76004,174 (EIS). My Source ID, if you prefer that system, is TCU335. You may also contact me via MCI Mail; just type my name at the "To:" prompt.

A) Male B) Female 2) Age: A) 15 or below B) 16-21 C) 22-39

- D) 40-59
- E) 60 or above
- 3) License class:

- , C) General
- E) Extra
- Number of years licensed:
- B) 1-5 years
- C) 6-10 years

- 5) Do you have a new (post-March '78) call?

- A) Novice
- B) Technician
- D) Advanced

- A) 1 year or less

- D) 11-20 years
- E) 21 years and up
- A) Yes
- B) No

- D) 420 MHz and/or up E) Don't operate VHF-UHF 9) Which mode do you use most? A) SSB
- B) CW C) FM
- D) RTTY
- E) Other

10) How much money have you spent on amateur radio within the past year? (Include QSL expenses, magazine subscriptions, club dues, and other incidental expenses.)

A) 0-\$250 B) \$251-500 C) \$501-\$1,000 D) \$1,001-\$2,500 E) \$2,501 and up

ELEMENT 2 SOCIAL CHARACTERISTICS

11) On the whole, hams are: A) too young B) too old C) just the right age 12) Do you wear a pocket saver? A) Yes

B) No

17) Do you own a home computer? A) Yes B) No 18) If you answered "yes" to question 17, which brand? A) Apple B) IBM C) Radio Shack D) Commodore E) Other Do you think that home computing is siphoning people (including youngsters) away from amateur radio? A) Yes B) No

20) Do you think the volunteer exam system has increased cheating?

A) Yes B) No

B) No

21) Do business interests deserve some of our virtually abandoned bands?

A) Yes B) No

22) Should ham licenses have a minimum age requirement?

A) Yes

B) No

23) Should ham licenses have a maxi-

ELEMENT 1 BACKGROUND

1) Sex:

 6) How many hours a week do you devote to amateur radio? A) 0-1 hour B) 2-5 hours C) 6-10 hours D) 11-20 hours E) 21 hours or more 7) Which HF band do you use most? 	 13) Politically, how would you define yourself? A) Conservative B) Middle-of-the-road C) Liberal 14) Should we get rid of the ARRL? A) Yes B) No 	 23) Should ham licenses have a maximum age requirement? A) Yes B) No 24) Should hams be subject to periodic retesting? A) Yes B) No
 A) 80-75 meters B) 40 meters C) 20 meters D) 15 and/or 10 meters E) Don't operate HF 	 15) How old were you when you first became a ham? A) 15 or below B) 16-21 C) 22-39 	ELEMENT 3 OPERATING HABITS
 8) Which VHF-UHF band do you use most? A) 6 meters B) 2 meters C) 220 MHz 	 D) 40-59 E) 60 or above 16) Should the FCC increase the speeds on amateur CW examinations? A) Yes 	25) If the users were restricted to data communication only (no phone or CW op- eration), would you be in favor of a no- code 220-MHz Digital-class license? A) Yes B) No

RESPONSE FORM

Instructions: Read each question and mark your response by circling the appropriate letter next to the number of the question.

Element 1:	Element 2:	21) A B	30) A B	41) A B
1) A B	11) A B C	22) A B	31) A B	42) A B
2) A B C D E	12) A B	23) A B	32) A B	43) A B
3) A B C D E	13) A B C	24) A B	33) A B C D E	44) A B
4) A B C D E	14) A B		34) A B C D E	45) A B C D E
5) A B	15) A B C D E	Element 3:	35) A B	46) A B C D E
6) A B C D E	16) A B	25) A B	36) A B	47) A B C D E
7) A B C D E	17) A B	26) A B	37) A B	48) A B C D E
8) A B C D E	18) A B C D E	27) A B	38) A B	49) A B
9) A B C D E	19) A B	28) A B	39) A B C D E	50) A B
10) A B C D E	20) A B	29) A B	40) A B	

Comments:

26) Would you be in favor of a no-code 220-MHz Digital-class ticket if it permitted phone operation in addition to data transmission?

- A) Yes
- B) No

27) Have you ever used a personal computer in connection with your amateurradio activities?

A) Yes

B) No

28) Is it time to completely deregulate amateur radio by having the FCC turn over all responsibility for ham operation to the amateur community?

A) Yes

B) No

29) What do you think of people who view pay television services with MDS converters and satellite dishes that are not approved by broadcasters?

A) They're skunks

B) They're within their rights

30) Should we get rid of, or reduce in size, the CW subbands?

- A) Yes
- B) No.

31) Do you think DX nets have a place in ham radio?

A) Yes

B) No

- 32) Do you think nets in general have a place in ham radio?
 - A) Yes
 - B) No

33) The next time a ham operates from space, which band should he/she use?

- A) 2 meters
- B) 220 MHz
- C) 450 MHz
- D) An even higher band
- E) Shouldn't bother to operate

 34) If, while tuning across a band, you heard a net called "Jammers Internation-al" in progress, would you: A) Jam it 	4
 B) Ignore it C) Complain to the FCC or some other organization D) Listen E) Join it 	4 3
35) If required, could you solidly copy CW at the speed at which you were licensed?A) YesB) No	t
36) If required, could you pass the FCC theory test for your license class?A) YesB) No	
 37) Have you ever purposely operated in an amateur subband you weren't licensed to use? A) Yes B) No 	
38) Are you fluent in any computer language?A) YesB) No	
 39) If you answered "yes" to question 38, which language? A) Basic B) Pascal C) Assembler D) Machine 	
 E) Other 40) Do you feel yourself competent to write a short Basic program? A) Yes B) No 	
41) Do you feel yourself competent to re-	3

place the finals in a transistor-type rig? A) Yes B) No

Do you solder together your own coax onnectors? A) Yes B) No 3) Is your antenna system mounted on our house or a tower? A) House B) Tower Have you ever designed your own anenna? A) Yes B) No 15) What do you think of contesting? A) Great B) Good C) Okay D) Don't like it E) Despise it 46) What do you think of DXing? A) Great B) Good C) Okay D) Don't like it E) Despise it

47) What do you think of repeaters? A) Great B) Good C) Okay D) Don't like them E) Despise them 48) What do you think of traffic handling? A) Great B) Good

- C) Okay
- D) Don't like it
- E) Despise it

49) If you heard an emergency net in progress, would you immediately join in and offer your services?

- A) Yes
- B) No

50) Have you ever secretly hoped for a minor disaster to strike your community just so you could demonstrate your radio skills?

A) Yes B) No

ATELLITES

USING THE AO-10 APOGEE PREDICTIONS

Apogee predictions for the month of March are provided for three sections of the United States: Washington DC at 39N 77W, Kansas at 39N 95W, and California at 38N 122W. Times are in UTC and apogee in this case is mean anomaly 128 rounded to the nearest whole hour. Use the chart as a guide in aiming your antenna, then fine-tune the azimuth and elevation values to peak the satellite's beacon signal. If you require more accurate orbital predictions, contact AMSAT at PO Box 27, Washington DC 20044.

MADOU 1005

MOVING? SUBSCRIPTION **PROBLEM?**

Get help with your subscription by calling our new toll free number:

1-800-645-9559*

between 9 a.m. and 5 p.m. EST, Monday-Friday.

If possible, please have your mailing label in front of you as well as your cancelled check or credit card statement if you are having problems with payment.

> If moving, please give both your old address and new address.

* New York State residents call 1-800-732-9119.

			MARC	H 198	35			
			W A	SH	KAN	SAS	CALI	ΓF
ORBIT	DAY	TIME	AZ	EL	AZ	EL	AZ	EL
		. Index						
				V. V.R.				
1291	1	2000	255	17	241	30	209	48
1293	2	2000	249	18	233	31	199	46
1295	3	1900	241	28	221	40	180	49
1297	4	1800	230	37	206	46	160	49
1299	5	1800	222	37	197	45	154	44
1301	6	1700	208	44	179	48	138	40
1303	7	1600	190	49	160	47	124	33
1305	8	1600	181	46	154	42	122	27
1307	9	1500	163	46	138	38	111	20
1309	10	1400	145	43	124	32	102	11
1311	11	1300	130	37	113	24	94	3
1313	12	1300	127	31	112	18		
1315	13	1200	116	24	102	10		
1317	14	1100	106	16	94	2	1.54 40.000	
1318	14	2300		1 hours			260	7
1319	15	1100	105	10				
1320	15	2200		- 11. T			253	17
1321	16	1000	96	2				
1322	16	2200					247	19
1324	17	2100	-		259	8	238	29
1326	18	2000	264	3	252	17	228	37
1328	19	2000	258	5	245	19	219	38
1330	20	1900	251	15	236	28	205	44
1332	21	1800	243	24	225	37	187	48
1334	22	1800	236	26	217	37	178	45
1336	23	1700	226	34	203	43	160	45
1338	24	1600	213	41	185	47	143	41
1340	25	1600	204	40	177	43	139	35
1342	26	1500	187	44	159	43	126	29
1344	27	1400	169	46	143	39	115	22
1346	28	1400	162	41	139	34	113	16
1348	29	1300	146	38	126	28	104	8
1350	30	1200	132	33	115	20	96	0
1352	31	1100	120	26	106	12		





SCOPE MEMORY

Turn your oscilloscope into a digital stor-

age scope. Store analog & digital signals

in a single sweep. An economical way to





C.W. TUTORSOFT teaches Character, Word, Callsign, and QSO Phrase recognition.

FEATURES: Randomized, Interactive routines, Programmed learning, Automated Menus, Automatic grading, Variable speed and pitch. C.W. TUTORSOFT, diskette and

Study Guide, \$30 dollars, postpaid. C.W. TESTMASTER generates FCC-Type QSO paragraph with 13 random, or user-programmable, variables, i.e, callsign, RST, QTH, rig, etc.. Automated quiz scores user comprehension. C.W. TESTMASTER, diskette and Study Guide, 30 dollars, postpaid.

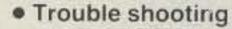


1977 to June 1980 ... \$3.00 ea July 1980 to present .. \$3.50 ea

Add \$1.00 per magazine for shipping. 10 or more back issues add \$7.50 per order for shipping.

Write for your copy today!

73 for Radio Amateurs Back Issue Order Dept. 80 Pine Street Peterborough, NH 03458



increase your capabilities of

- Electronic development
- Wave form & pulse analyis
- Analysis of low frequency signals.

Send for information package

~335

Sibex, Inc.

2340 State Road 580 Suite 241 Clearwater, FL 33515 (813) 797-9589




73 does not keep subscription records on the premises, therefore calling us only adds time and doesn't solve the problem.

Please send a description of the problem and your most recent address label to:

73 for Radio Amateurs

Subscription Dept. PO Box 931 Farmingdale, NY 11737 Rt. 5, Box 37, Knoxville, IOWA 50138 Ph. (515) 842-6256 IN OAKS ASSOCIATES

SPECTRUM ANALYZER



Prices F.O.B. Lima, O. • VISA, MASTERCARD Accepted. Allow for Shipping • Send for New FREE CATALOG '85 Address Dept. 73 • Phone: 419/227-6573

FAIR RADIO SALES -22 1016 E. EUREKA · Box 1105 · LIMA, OHIO · 45802

CRYSTAL FILTER SALE Top-quality 8-pole CW/SSB/AM FOX TANGO filters	
For most	
KENWOOD · YAESU · HEATHKIT	
Also DRAKE R-4C/7-Line, COLLINS 75S-3B/C, and ICOM (FL44A Type)	
All Regular \$60 filters	
All Filter-Cascading Kits NOW Only \$75 each	
Quantity discounts when sent to one address (excluding matched-pair kits)	
Any two units (filters, cascading kits,	
or combos)	
Sale Prices offered for a limited time. Order Today!	
FOX TANGO filter bandwidths range from 125 to 6000 Hz with center frequencies to match your rig. Most filters are drop-in or plug-in type; some patch-in. Matched-pair filter kits are available for R820, TS830/ 930 and FT-980; filter cascading kits for TS430/520/ 820, FT-101/101ZD/107/901-2, Heath SB-104A. For com- plete details send us a business-size SASE marked "FT Filter Sale" and your rig's Make and Model Number. Or to save time, phone for information and order directly. We accept VISA/MC or ship C.O.D. in US.	
FOX TANGO FILTERS contain eight specially treated and aged discrete crystals, unlike ceramic or mono- lithic corner-cutting designs. An implant or transplant with a time-tested FT filter or cascading kit will give your rig new life. Our best advertisements are thousands of satisfied users — check out our claims over the air — you'll learn that FOX TANGO is best! Our filters cost less and are guaranteed longer — ONE YEAR — order with confidence. Why risk disappoint- ment with some unknown or unproven brand? GO FOX TANGO-TO BE SURE!	
FOX TANGO CORP. P.O. Box 15944, Dept. S W. Palm Beach, FL 33416 Telephone: (305) 683-9587	

2300 MHZ MICROWAVE DOWNCONVERTER

* Complete Downconverter

* One year Warranty

- * Surge voltage protected
- * Choice of two RF Preamps
- * Model RP... \$65 (15 miles)
- * Model RP + . . \$75 (25 miles)

Send check or money order to: K&S ENTERPRISES Box 741 ~165 Mansfield, MA 02048



ATTENTION

Foreign Computer Stores/ Magazine Dealers

You have a large technical audience that speaks English and is in need of the kind of microcomputer information that CW/Peterborough provides.

Provide your audience with the magazine they need and make money at the same time. For details on selling 80 MICRO, inCider, HOT CoCo and RUN contact:

SANDRA JOSEPH WORLD WIDE MEDIA 386 PARK AVE., SOUTH NEW YORK, NY 10016 PHONE (212) 686-1520 TELEX-620430

A Classic Beauty!

Treat yourself to the D-104 Silver Eagle.

The world renowned D-104 stands alone as the performance

leader in base station amateur microphones. The T-UP9-D104 Silver Eagle is also recognized for its outstanding beauty.

A bright, vibrant appearance reflects elegance and style. All exterior parts plus the base and

handle are chrome plated to a jewellike finish.



As a result of Astatic's 50 years of technology, this microphone is

> also extremely versatile. Factory wired, it can be easily converted to electronic or relay operation. Adjustable gain provides optimum modulation.

> The D-104 Silver Eagle will make any rig look as good as it sounds. For

more information, see your Astatic dealer or write.

Astatic Corporation

ASTATIC P. O. Box 120 • Conneaut, OH 44030-0210 • (216) 593-1111 In Canada: Canadian Astatic, LTD.

1220 Ellesmere Rd., Unit 2 Scarborough, Ontario MIP 2X5 • (416) 293-2222 333

AM HELP

We are happy to provide Ham Help listings free, on a space-available basis. We are not happy when we have to take time from other duties to decipher cryptic notes scrawled illegibly on dog-eared postcards and odd-sized scraps of paper. Please type or print your request (neatly!), double spaced, on an 81/2" x 11" sheet of paper and use upper- and lowercase letters where appropriate. Also, please make a "1" look like a "1," not an "l," which could be an "el" or an "eye." and so on. Hard as it may be to believe, we are not familiar with every piece of equipment manufactured on Earth for the last 50 years! Thanks for your cooperation.

Does anyone have any information on modifying the Kenwood TS-180S agc circuit to allow faster recovery time and improved performance on AMTOR?

> L. E. Rhodes K8RRB 550 York St. Bad Axe MI 48413

Wanted: Schematic for a Dynamic Communications (DyComm) mobile/repeater system.

> Keith Kerchner KC9IH Rte 1 Box 91 Edelstein IL 61526

I need a schematic and a transformer for an Eico model 751 power supply. Also, I need a switch for an Eico 753 transceiver; it's marked "S3D" on the schematic for the tank circuit. Has anyone successfully

modified the 753 to eliminate its drift problem?

> Patrick Benesch KB4EGJ **PO Box 459** Loyall KY 40854

I need an instruction manual and circuit diagram for a Code-A-Phone 700 telephone answering system. Can anyone help?

M. Garey W6RNE 24771 Kay Ave. Hayward CA 94545

I need volume 9 of the CREI Advanced Electronic Engineering Technology homestudy course to make the set useful. A photocopy is fine, and I will pay the charges.

> **Clem Small KR6A** 26530 Parkside Dr. Hayward CA 94542

I have a Midland 13-893 AM/SSB CB. Does anyone have information on how to convert this to 15 or 10 meters? I will gladly pay for copying costs and postage.

> Stephen Rehberg N6KZU 322 E. Mayfair Ave. Stockton CA 95207

I would like the schematic and service or operation manual for the following equipment: model 84-R signal generator manufactured by Measurements Corporation, model 1604 multimeter manufactured by Stark, and model 1606A RF Bridge manufactured by General Radio. I will gladly pay copying and postage charges.

> Robert Sondack VE2ASL **260 Rue Bellerive** St. Luc Quebec Canada J0J 2A0

Does anybody have information on how to build a ferrite-bead antenna?

> Marvin Rosen N3BQA 20 W. Madison Street Baltimore MD 21201

BEEPERS **IF YOU HAVEN'T HEARD OUR BEEPERS** YOU'RE NOT LISTENING!

Faxscan BP-3 Beepers add a gentle tone burst at the beginning (optional) and end of your transmission to prevent 'doubling.' The BP-4 models add an automatic, adjustable I.D. timer to keep you in the repeater OK for 10-minute identification. All CMOS circuitry for long battery life (battery not included). Beepers are available as an assembled and tested circuit board measuring less than 21/2 "x2" (-C versions); enclosed in a small cast-aluminum box with no mike connectors-supply your own (-B versions); or complete with 4-pin mike connectors (-A4 versions); or with 8pin connectors (- A8 versions). All units shipped prepaid in the U.S. Pennsylvania residents add 6% sales tax. (See table below).

NEW: AD-3 plug-in card compatible with Apple II® and Apple II+* computers. Includes two 3-foot, double-ended ribbon cables, detailed instruction manual, and demo-diskette in* DOS 3.3. Requires 48K, Applesoft firmware. Features A/D, D/A conversions and 16 I/Os with any user-selectable I/O combinations desired. Can be used for burglar alarms, weather collection, voice synthesis, solar energy monitoring, RTTY, computer control, digital storage, and many other

8 POLE CRYSTAL FILTERS FOR KENWOOD ICOM AND YAESU RADIOS

KENWOOD

2.1 kHz SSB for TS-930 or TS-830 matched set . \$149.99 400 Hz CW for TS-930 or TS-830 matched set ... \$149.99 2.1 kHz SSB tail end IF cascade kit (8 extra poles) for the TS-430, TS-120 and TS-130 \$79.00 2.1 kHz 8 pole xtal filter for the R-1000 \$129.00 2.1 kHz 8 pole xtal filter for the R-2000 \$139.00 400 Hz CW (8 pole) xtal filter for the R-2000 \$99.00 TS-930 FM KIT True fm, xmit & rcv. 30 watts, rx better than .2 uv sensitivity. Wired and tested. \$139.00

ICOM

2.1 kHz SSB and 400 Hz CW 8 pole xtal filter for the IC-730, 740, 745, R70 and R71 radios \$99.00

YAESU

2.1 kHz SSB 8 pole xtal filter for the FT-980 \$99.00 Filter for FT-757 available soon

ICOM and Kenwood newsletters 1 year \$10.00 US (\$12 first class mail) \$14 elsewhere. SASE for details.

TEST EQUIPMENT RE-CONDITIONED AND LAB CALIBRATED

HP606A SIGNAL GENERATOR 50 KHZ TO 65 MHZ 0.1 MV TO 3V INTO 50 OHMS, 400/1000 HZ MODULA-TION, CRYSTAL CALIBRATOR\$375.00 HP608C SIGNAL GENERATOR 10 MHZ TO 480 MHZ 0.1 MV TO 1V INTO 50 OHMS, AM/CW OR PULSE HP614A SIGNAL GENERATOR 900 TO 2100 MHZ 0.5 MV TO 1V INTO 50 OHMS. INTERNAL OR EXTERNAL PULSE OR FM MODULATION CALIBRATED

applications. \$99.00 prepaid in U.S. Pennsylvania residents add 6% sales tax.

BEEPERS ARE A FAXSCAN EXCLUSIVE!



When ordering please specify radio and crystal filter ordered. Please add \$3 for shipping and handling USA. \$5 air mail, COD and \$1.75, \$10 overseas. FL residents add 5% sales tax.

INTERNATIONAL RADIO, INC.



1532 SE Village Green Drive Suite "L" Port St. Lucie, FL 33452 (305) 335-5545

TOP SECRET **ONITORING TIMES**

"...the BEST communications news source." (T. Harbaugh)

"Your publication has helped monitoring grow and brought" the thrill of listening back." (P. Steckbeck)

"Your magazine transcends simply listening to the powerful shortwave stations to include both interesting frequency listings and fascinating technical articles." (S. Westerman)

"My hobby could not be complete without MT's information-filled pages every month." (J. Henault)

SEND FOR YOUR FREE SAMPLE TODAY! Grove Enterprises P. O. Box 98, Brasstown, NC 28902 704-837-9200 -352

年期には、「「「「「「「」」」

	HP618B SIGNAL GENERATOR 3.8 GHZ TO 7.6 GHZ
	0.1 MW TO .1 V INTO 50 OHMS, CALIBRATED OUT-
	PUT, INTERNAL OR EXTERNAL PULSE OR FM MODU-
	LATION AND SQUARE WAVE MODULATION .375.00
	URM-25 SIGNAL GENERATOR 10 KHZ TO 50 MHZ.
	AM/CW MODULATION, 400 & 1 KHZ, RF OUTPUT 0-2
	V OR 0-1 V PRECISION 50 OHM STOP ATTENUATOR.
	SMALL PORTABLE UNIT
	URM-26 SIGNAL GENERATOR 4 MHZ to 405 MHZ
	CALIBRATED OUTPUT 0 TO 2 V. MODULATION
	400/1000 HZ, CALIBRATED OUTPUT ATTENUATOR.
	SMALL COMPACT SIZE
	TS-510A/U SIGNAL GENERATOR 10 MHZ to 420 MHZ.
	AM/CW OR PULSE EMISSION OUTPUT VOLTAGE 0 TO
	5 V CALIBRATED OUTPUT ATTENUATOR, 400/1000
	HZ MODULATION. MILITARY MODEL OF HP608D
	295.00
	TS-418/URM-49 SIGNAL GENERATOR, 400 MHZ TO
	1000 MHZ AM, CW OR PULSE, CALIBRATED OUTPUT
	AND ATTENUATOR POWER RANGE 0 TO - 120
	DBM
	TS-419/URM-64 SIGNAL GENERATOR 900 THRU 2100
	MHZ, AM, CW OR PULSE EMISSION. CALIBRATED
	OUTPUT AND ATTENUATOR
	TS-497/URR SIGNAL GENERATOR 2 MHZ THRU 400
	MHZ, CALIBRATED OUTPUT .1 TO 1 V INTO 50 OHMS
	400/1000 HZ MODULATION, AM/CW MILITARY VER-
	SION OF MEASURMENTS MODEL 80
	SG-66/ARM-5 SIGNAL GENERATOR USED FOR AIR-
	CRAFT VOROMNI RADIO REPAIR, RANGE 108 MHZ
	THRU 132 MHZ, MILITARY VERSION ARC H-14285.00
	SG-1/ARN SIGNAL GENERATOR WITH PP-348 POWER
	SUPPLY 88 MHZ TO 140 MHZ, CALIBRATED OUTPUT
	.1 MV to 1 V. MILITARY VERSION OF BOONTON
	211A
	SG-2/ARN AIRCRAFT GLIDE-SLOPE SIGNAL GENER-
	ATOR 329.3 TO 335 MHZ IF FREQ 15 to 30 MHZ.
	METERED OUTPUT .1 V to 2 V MODULATIONS VARI-
	ABLE 0-100% 90 to 150 HZ, SAME AS BOONTON 232A
	245.00
	WE ACCEPT VISA M/C OR CHECK, ADD SHIPPING, WE
	SHIP BEST WAY. SATISFACTION GUARANTEED.
	IMMEDIATE SHIPMENT, PHONE BILL SLEP
	704-524-7519.
-	LEP ELECTRONICS CO
-	
	- 154 HIGHWAY 441
	OTTO NORTH CAROLINA 28763

OTTO, NORTH CAROLINA 28763





COMPUTERWARE INTRODUCES INVENTORY SYSTEM

Computerware has introduced their Manufacturer's Inventory System which is now available for CP/M and MSDOS computer systems. This comprehensive system is specifically designed to meet the special needs of the small- or medium-sized manufacturer.

Going beyond the usual tracking of inventory items and costs, this system includes features like bills-of-materials, parts projections for "what-if" production planning, where-used lists, reorder reports, sales analysis, component shortage reports, and much more. It helps keep a healthy level of inventory—having the right inventory when you need it to keep production flowing without tying up valuable capital in excesses. The projection features are invaluable for planning production and purchasing.

The new visibility provided will increase management's decision-making abillity and help reduce material costs. You will always know what you have on hand, what is on order from your vendors, how much is committed to current production, and the value of your inventory. The system automatically adjusts inventory levels and will recalculate assembly costs with new component prices upon your request. You will be able to recognize fast sellers, slow movers, dead inventory, cyclical sales trends, and components eligible for volume purchases. The system's interactive purchase-order system creates and tracks all purchases, increasing the effectiveness and efficiency of purchasing personnel. For complete details, contact Computerware, Box 668, 4403 Manchester Ave. Suite 102, Encinitas CA 92024; (619)-436-3212. Reader Service number 484.

MFD uses Sony media and a standard IBM format.

The unit is mounted on a compact chassis with a height of 32 mm, a width 104 mm, and a depth of 162 mm and weighs only 600 grams. An ultra-thin hybrid stepping motor is used along with a steel-belt drive system to ensure high precision during head positioning. In the disk tracking mechanism, a highly reliable spindle hub is used which incorporates a direct-drive brushless motor.

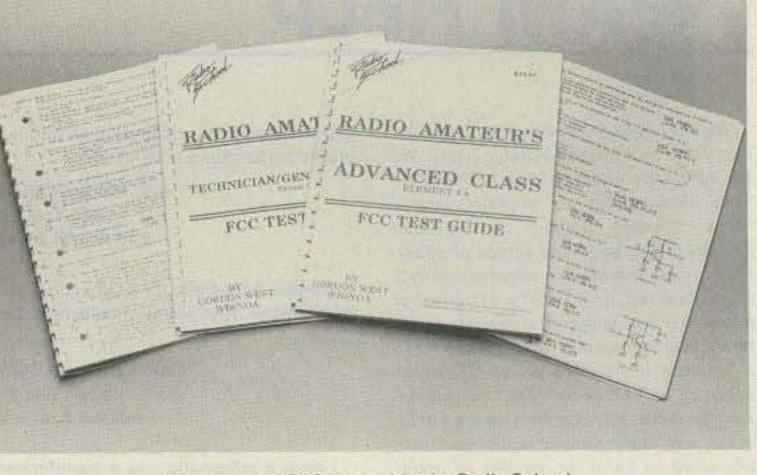
The model F353-MFD also features an automatic power-down control. If no commands are sent to the stepping motor during a given period of time, the drive will automatically enter a "power-save" mode.

For further information, contact Everett/Charles Marketing Services, Inc., 6101 Cherry Ave., Fontana CA 92335; (800)-443-1860. Reader Service number 476.

RADIO SCHOOL TEST GUIDES

Gordon West's Radio School has announced the availability of their test guides for every amateur-radio class of license. Originally developed solely for Gordon West's own ham-radio classes in southern California, the test guides have been used by amateur-radio operators throughout the country to successfully pass the new volunteer-administered examinations.

The Radio School test guides list all 500 test questions plus the multiplechoice answers in an 81/2" × 11" manual. The exact questions plus the exact distractors (wrong answers) and the exact correct answer are listed as they will be found on ARRL or W5YI volunteer examinations. The General- and Advancedclass test guides list 500 questions, the Extra-class test guide has 400 guestions, and the Novice-class test guide covers 200 questions. Each test guide also lists study notes that reflect reference material on where the questions are derived and where to find out more information about the answers. Formulas for solving the problems are also incorporated in each test guide. Included in all test guides are several pages of instructions to the applicant on where to locate a Volunteer Exam Coordinator and how to sign up for a local



New series of FCC test guides by Radio School.

volunteer-administered examination. Also included are the necessary test forms that applicants must fill out ahead of time, including the new FCC Form 610.

For more information on study guides, code and theory training tapes, and a colorful catalog of amateur-radio instruction material, write Gordon West's Radio School, 2414 College Drive, Costa Mesa CA 92626; (714)-549-5000. Reader Service number 479.

RBBS/64 MAILBOX

Computerstuff has announced the release of RBBS/64 amateur-radio mailbox software for Commodore computers.

RBBS/64 is a full-featured radio-bulletin-board program for use with the Commodore 64 and 1541 disk drive. Thirty user commands are available to allow the calling station to create, review, save, and read messages. Advanced capabilities include: automatic logging of user callsign, time and date of access, automatic clock/calendar updates for weeks of unattended use, automatic system shutdown in the event of a component failure, a file-protect option for read-only messages, serial printer support, baud/ mode change, expert-user mode, and full directory and storage for up to 100 messages. A break-in mode allows the sysop to modify system parameters, set the Beacon mode, and directly communicate with other stations without stopping the program.

rate (60–132-wpm Murray or 110–1200-baud ASCII), eliminating the need for manually reentering the information each time the system is loaded. A third program included with the RBBS/64 system is a powerful file editor which allows the operator to examine, print, update, edit, or delete messages, convert programs to RBBS/64 format, and view or print the user log.

Detailed information and order forms for RBBS/64 may be obtained by writing to Computerstuff, 3081/2 Green St., Yankton SD 57078; (605)-665-2833. Reader Service number 481.

HOW TO SELL SOFTWARE

Associated Technology has announced a new book for the success-oriented professional titled, "How to Sell Your Radio Applications Software."

The manual tells how to obtain national directory listings, how to price a new software product, how to locate and qualify a new advertiser, how to write a user's manual, and how to operate a successful mail-order fulfillment service. The manual guides budding entrepreneurs through the maze of problems which can limit the exposure of innovative software products.

500K-BYTE MICRO FLOPPY DRIVE

Everett/Charles Marketing Services, Inc., is offering a new 500K-byte, 3½" micro floppy disk drive. The model F353-MFD is a Shugart-compatible, doubledensity, single-sided disk drive with a formatted capacity of 327.6K bytes employing 80 tracks per inch. Compatible with 5¼" floppy drive controllers, the F353-

A special configuration program is included which will automatically format and prepare a disk and encode it with the owners call, QTH, and system baud For further details, contact ATC, Rt. 2 Box 448, Estill Springs TN 37330. Reader Service number 483.

ADTECH SWITCHING SUPPLIES

Adtech Power has announced the latest addition to their line of switching power supplies. Model 4KS-150-IBM is a



Adtech's switching power supply.

and a state of the state

500K micro floppy drive from Everett/Charles.

72 73 for Radio Amateurs • March, 1985





Antenna Specialists' line of VHF/UHF amplifiers.

fit, form, and function replacement for IBM's PC and XT power supplies.

The 4KS-150-IBM is a four-output, 150-Watt supply that allows PC and XT users to upgrade their computers by taking advantage of the increased power over the 63.5 Watts of the PC and the 130 Watts of the XT. Since the 4KS-150-IBM fits the exact form and has the exact pinout of the less powerful PC and XT supplies, it is a simple matter to add a color-graphics card, hard-disk controller, etc. 75-Watt unit are available for 35 to 50 MHz, with similar models for mid-band operation. Four amplifiers, ranging from 25 to 100 Watts output power, are available in VHF frequencies from 144 to 174 MHz. An additional four models cover the UHF band from 432 to 512 MHz with output power from 25 to 80 Watts. The new line is offered at prices lower than the company's previous amplifier products, despite engineering improvements leading to greater reliability. A new package design and construction improve heat dissipation while increasing duty cycle.

Ten-foot mesh dish from Kaul-Tronics.

1 volt per cell, then automatically turns on the charger.

Two major nicad problems can be solved by the Exerciser. The Exerciser eliminates excessive cell-capacity loss caused by overcharging—with a deep discharge. And cell reversal, which occurs when portable radios are left on until the battery is completely discharged, will be prevented. duction. A patent has been applied for on the rib design.

The antenna package, which includes the Nova polar mount with self-alligning bearings and a buttonhook feed, weighs just 155 pounds and is UPS-shippable anywhere in the US. The new antenna

For further information, contact Adtech Sales, 1620 South Sunkist Street, Anaheim CA 92806; (714)-634-9211. Reader Service number 480.

RF AMPLIFIERS BY ANTENNA SPECIALISTS

The Antenna Specialists Co. has introduced a newly designed, greatly expanded line of rf power amplifiers to accommodate virtually any needed landmobile application. Twelve new models, from low band through UHF, were introduced simultaneously. A 50-Watt and a For complete information and specifications, contact The Antenna Specialists Co., Marketing Department, 12435 Euclid Ave., Cleveland OH 44106. Reader Service number 482.

NICAD EXERCISER

Deisenroth Manufacturing has introduced the Nicad Battery Exerciser, a PC board that can be wired into a battery charger. By just pressing a switch, the Exerciser discharges the battery down to The Exerciser will work on batteries from 5 volts to 20 volts. Its small dimensions ($1\frac{1}{4}$ " \times $1\frac{1}{4}$ ") and 3 simple connections make installation in most chargers easy.

For further details, contact Deisenroth Manufacturing, 575 Montgomery Pike, S. Williamsport PA 17701. Reader Service number 478.

KAUL-TRONICS TVRO ANTENNA

Kaul-Tronics, Inc., has introduced a 10foot mesh antenna featuring a completely redesigned rib, permitting productioncost savings and a 30-percent price rehas an f/D ratio of .375.

Engineered for maximum durability and performance by Kaul-Tronics, the Trans-10 features ribs of tubular 16-gauge steel encased in poly-trans vinyl. The ribs have unobstructed mesh-retaining channels for snug positioning.

Other dish components are also heavy duty. It has a 14½ " parabolically formed prime steel hub that is ¾₁₆" thick. Its outer rim is made of rigid extruded aluminum and the mesh panels are made of expanded flattened aluminum. The Trans-10 has optional stainless-steel mesh. All antenna hardware is plated for weather protection.

For more information, contact Kaul-Tronics, Inc., Rte. 2 Box 637, Richland Center WI 53581. Reader Service number 477.



73 for Radio Amateurs . March, 1985 73



THE FIRST NAME IN ELECTRONIC TEST GEAR




20 MHz DUAL TRACE OSCILLOSCOPE

Unsurpassed quality at an unbeatable price, the Ramsey oscilloscope compares to others costing hundreds more. Features include a component testing circuit for resistor, capacitor, digital circuit and diode testing. . TV video sync filter . wide bandwidth & high sensi- high quality hook on livity . internal graticule . front panel trace rotator . Z axis . high sensitivity x-y mode . regulated power supply . built-in calibrator rock solid triggering * USA-Add \$10.00 per unit for postage, overseas orders

add 15% of total order for Insured Surface Mail

probes included

99⁹⁵*




45 MHz DUAL SWEEP OSCILLOSCOPE

The Ramsey 625 is a dual time base, delayed sweep unit that includes a built-in signal delay line to permit clear viewing during very short rise times of high frequency waveforms. Other features include, variable trigger holdoff • 20 cali-brated sweep time ranges from 0.5 s/div to 0.2 µ5/div • fully adjustable sweep time • X5 sweep magnification • five trigger sources. CH1, CH2, LINE EXTernal and INTernal (V mode) • front panel x-y operation, Z axis input • sum difference of CH1, and CH2 waveforms displayed as single trace * sweep gate and

95* high quality hook on probes included

sweep output . auto focus . single sweep . USA-Add \$10.00 per unit for postage, overseas orders


add 15% of total order for Insured Surface Mail.



RAMSEY D-1100 **VOM MULTITESTER**

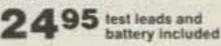
Compact and reliable, designed to service a wide variety of equipment. Features include . mirror back scale . double-jeweled precision moving coil . double overload protection · an ideal low cost unit for the beginner or as a spare back-up istrit.

> 95 test leads and battery included



NEW RAMSEY 1200 VOM MULTITESTER

Check transistors, diodes and LEDs with this professional quality meter. Other features include: decibel scale · 20K volt metering system # 3%" mirrored scale * polarity switch . 20 measuring ranges · safety probes · high impact plastic case





RAMSEY D-3100 DIGITAL MULTIMETER

Reliable, accurate digital measurements at an amazingly low cost . in-line color coded push buttons, speeds range selection · abs plastic tilt stand · recessed input jacks . overload protection on all ranges . 3% digit LCD display with auto zero, auto polarity & low BAT, indicator

5 test leads and

battery included



CT-70 7 DIGIT 525 MHz COUNTER

Lab quality at a breakthrough price. Features · 3 frequency ranges each with pre amp · dual selectable gate times . gate activity indicator 50mV ⊕ 150 MHz typical sensitivity ■ wide frequency range • 1 ppm accuracy

\$1	1	9	95	wired includes AC adapter
PT. 70	i hi le			



CT-90 9 DIGIT 600 MHz COUNTER

The most versatile for less than \$300. Features 3 selectable gate times . 9 digits . gate indicator · display hold · 25mV @ 150 MHz typical sensitivity . 10 MHz timebase for WWV calibration · 1 ppm accuracy

Q95 wired includes AC adapter

\$129.95 CT-90 kit



CT-125 9 DIGIT 1.2 GHz COUNTER

A 9 digit counter that will outperform units costing hundreds more. . gate indicator . 24mV @ 150 MHz typical sensitivity . 9 digit display · 1 ppm accuracy · display hold · dual inputs

with preamps 69 wired includes AC adapter



CT-50 8 DIGIT 600 MHz COUNTER

A versatile lab bench counter with optional receive frequency adapter, which turns the CT-50 into a digital readout for most any receiver 25 mV @ 150 MHz typical sensitivity
 8 digit display . 1 ppm accuracy

995 wired

CT-50 kit \$139.95




DM-700 DIGITAL MULTIMETER

Professional guality at a hobbyist price. Features include 26 different ranges and 5 functions . 3% digit, % inch LED display . automatic decimal placement · automatic polarity

\$1.	19	95	wired includes AC adapter	

DM-700 kit \$99.95



PS-2 AUDIO MULTIPLIER

The PS-2 is handy for high resolution audio resolution measurements, multiplies UP in frequency . great for PL tone measurements multiplies by 10 or 100 • 0.01 Hz resolution & built-in signal preamp/conditioner

wired PS-2 kit \$39.95



PR-2 COUNTER PREAMP

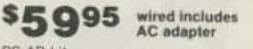
The PR-2 is ideal for measuring weak signals. from 10 to 1,000 MHz . flat 25 db gain . BNC connectors . great for shifting RF . ideal receiver/TV preamp

495 wired includes AC adapter PR-2 kit..... \$34.95



PS-1B 600 MHz PRESCALER

Extends the range of your present counter to 600 MHz · 2 stage preamp · divide by 10 circuitry . sensitivity: 25mV @ 150 MHz . BNC connectors . drives any counter



PS-1B kit \$49.95

ACCESSORIES FOR RAMSEY COUNTERS

Telescopic whip antenna—BNC plug ... \$ 8.95 High impedance probe, light loading . . . 16.95 Low pass probe, audio use 16.95 Direct probe, general purpose use 13.95 Till bail, for CT-70, 90, 125 3.95



TERMS: • satisfaction guaranteed • examine for 10 days; if not pleased, return in original form for refund . add 6% for shipping and insurance to a maximum of \$10.00 • overseas add 15% for surface mail • COD add \$2.50 (COD in USA only) orders under \$15.00 add \$1.50
 NY residents add 7% sales tax
 90 day parts warranty on all kits . 1 year parts & labor warranty on all wired units.



RAMSEY ELECTRONICS, INC. 2575 Baird Rd. Penfield, N.Y. 14626 268

		TUBE	S		
TYPE	PRICE	TYPE	PRICE	TYPE	PRICE
2C39/7289	\$ 34.00	1182/4600A	\$500.00	ML7815AL	\$ 60.00
2E26	7.95	4600A	500.00	7843	107.00
2K28	200.00	4624	310.00	7854	130.00
3-500Z	102.00	4657	84.00	ML7855KAL	125.00
3-1000Z/8164	400.00	4662	100.00	7984	14.95
3B28/866A	9.50	4665	500.00	8072	84.00
3CX400U7/8961	255.00	4687	P.O.R.	8106	5.00
3CX1000A7/8283	526.00	5675	42.00	8117A	225.00
3CX3000F1/8239	567.00	5721	250.00	8121	110.00
3CW30000H7	1700.00	5768	125.00	8122	110.00
3X2500A3	473.00	5819	119.00	8134	470.00
3X3000F1	567.00	5836	232.50	8156	12.00
4-65A/8165	69.00	5837	232.50	8233	60.00
4-125A/4D21	79.00	5861	140.00	8236	35.00
4-250A/5D22	98.00	5867A	185.00	8295/PL172	500.00
4-400A/8438	98.00	5868/AX9902	270.00	8458	35.00
4-400B/7527	110.00	5876/A	42.00	8462	130.00
4-400C/6775	110.00	5881/6L6	8.00	8505A	95.00
4-1000A/8166	444.00	5893	60.00	8533W	136.00
4CX250B/7203	54.00	5894/A	54.00	8560/A	75.00
4CX250FG/8621	75.00	5894B/8737	54.00	8560AS	100.00
4CX250K/8245	125.00	5946	395.00	8608	38.00
4CX250R/7580W	90.00	6083/AZ9909	95.00	8624	100.00
4CX300A/8167	170.00	6146/6146A	8.50	8637	70.00
4CX350A/8321	110.00	6146B/8298	10.50	8643	83.00
4CX350F/8322	115.00	6146W/7212	17.95	8647	168.00
4CX350FJ/8904	140.00	6156	110.00	8683	95.00
4CX600J/8809	835.00	6159	13.85	8877	465.00
4CX1000A/8168	242.50*	6159B	23.50	8908	13.00
4CX1000A/8168	485.00	6161	325.00	8950	13.00
101100001 0100	100.00	0.0A			107 00

4CX10000D/8171	1255.00	6293	24.00	6L6GC	5.03
4CX15000A/8281	1500.00	6326	P.O.R.	6CA7/EL34	5.38
4CW800F	710.00	6360/A	5.75	6CL6	3.50
4D32	240.00	6399	540.00	6DJ8	2.50
4E27A/5-125B	240.00	6550A	10.00	6DQ5	6.58
4PR60A	200.00	6883B/8032A/8552	10.00	6GF5	5.85
4PR60B	345.00	6897	160.00	6GJ5A	6.20
4PR65A/8187	175.00	6907	79.00	6GK6	6.00
4PR1000A/8189	590.00	6922/6DJ8	5.00	6HB5	6.00
4X150A/7034	60.00	6939	22.00	6HF5	8.73
4X150D/7609	95.00	7094	250.00	6JG6A	6.28
4X250B	45.00	7117	38.50	6JM6	6.00
4X250F	45.00	7203	P.O.R.	6JN6	6.00
4X500A	412.00	7211	100.00	6JS6C	7.25
5CX1500A	660.00	7213	300.00*	6KN6	5.05
KT88	27.50	7214	300.00*	6KD6	8.25
416B	45.00	7271	135.00	6LF6	7.00
416C	62.50	7289/2C39	34.00	6LQ6 G.E.	7.00
572B/T160L		7325	P.O.R.	6LQ6/6MJ6 Sylvania	9.00
592/3-200A3	211.00	7360	13.50	6ME6	8.90
807	8.50	7377	85.00	12AT7	3.50
811A	15.00	7408	2.50	12AX7	3.00
812A	29.00	7609	95.00	12BY7	5.00
813	. 50.00	7735	36.00	12JB6A	6.50

4CX1500B/8660

4CX5000A/8170

555.00

1100.00

6280

6291

NOTE * = USED TUBE NOTE P.O.R. = PRICE ON REQUEST

"ALL PARTS MAY BE NEW, USED, OR SURPLUS. PARTS MAY BE SUBSTITUTED WITH COMPARABLE PARTS IF WE ARE OUT OF STOCK OF AN ITEM.

NOTICE: ALL PRICES ARE SUBJECT TO CHANGE WITHOUT NOTICE.

For information call: (602) 242-3037

137.00

25.00

Toll Free Number 800-528-0180 (For orders only)

"All parts may be new or surplus, and parts may be substituted with comparable parts if we are out of stock of an item."

z electronics

8930

6L6 Metal

42.50

180.00

PRICES SUBJECT TO CHANGE WITHOUT NOTICE

"FILTERS"

COLLINS Mechanical Filter #526-9724-010 MODEL F455Z32F

455KHZ at 3.2KHz wide. May be other models but equivalent. May be used or new, \$15,99 ATLAS Crystal Filters

	2.7/8/LSB, 5.595-2		9,99
5.595-3	2.7/8/0, 5.595-2.7	/USB	9.99
5.595-	.500/4, 5.595500)/4/CW	
4 pole 9.0USB		W. Impedance 800ohms 15pf In/800ohms Opf out. 1	9.99
		B. Impedance 680ohms 7pf In/300ohms 8pf out. CW-1599Hz 1	9.99
		Mechanical Filter #MF-455-ZL/ZU-21H ancy of 453.5KC. Carrier Frequency of 455KHz 2.36KC Bandwidt	h
Upper	sideband. (ZU)	1	9,99
******	sideband. (ZL)	***************************************	9.99
CRYSTAL FI	FX-07800C	7.8MHz	\$10.00
TEW		10.6935MHz	10.00
SDK		11.2735MHz	10.00
TAMA	TF-31H250	CF 3179.3KHz	19.99
TYCO/CD	001019880	10.7MHz 2pole 15KHz bandwidth	5.00
MOTOROLA	4884863B01	11.7MHz 2pole 15KHz bandwidth	5.00
PTI	5350C	12MHz 2pole 15KHz bandwidth	5.00
PTI	5426C	21.4MHz 2pole 15KHz bandwidth	5.00
PTI	1479	10.7MHz Spole bandwidth 7.5KHz at 3dB, 5KHz at 6dB	20.00
COMTECH	A10300	45MHz 2pole 15KHz bandwidth	6.00
FRC	ERXF-15700		10.00
FILTECH		CF 7.825MHz	10.00
*****	***********	***************************************	*****
CERAMIC FI			10.00
AXEL	4F449	12.6KC Bandpass Filter 3dB bandwidth 1.6KHz from 11.8-13.4H	
CLEVITE	TO-01A	455KHz+2KHz bandwidth 4-7% at 3dB	5.00
and a state of the	TCF4-12D36A	455KHz+1KHz bandwidth 6dB min 12KHz, 60dB max 36KHz	10.00
MURATA	BFB455B	455KHz	2.50
	BFB455L	455KHz	3.50
	CFM455E	455KHz +-5.5KHz at 3dB , +-8KHz at 6dB , +-16KHz at 50dB	6.65
	CFM455D	455KHz +-7KHz at 3dB , +-10KHz at 6dB , +-20KHz at 50dB	6.65
	CFR455E	455KHz +-5.5KHz at 3dB , +-8KHz at 6dB , +-16KHz at 60dB	8.00
	CFU455B	455KHz +-2KHz bandwidth +-15KHz at 6dB, +-30KHz at 40dB	2.90
	CFU455C	455KHz +-2KHz bandwidth +-12.5KHz at 6dB , +-24KHz at 40dB	2.90
	CFU455G	455KHz +-1KHz bandwidth +-4.5KHz at 6dB , +-10KHz at 40dB	
	CFU455H	455KHz +-1KHz bandwidth +-3KHz at 6dB , +-9KHz at 40dB	2.90
	CFU4551	455KHz +1KHz bandwidth +2KHz at 6dB , +6KHz at 40dB	2.90
			2.90
	CFW455D	455KHz +-10KHz at 6dB , +-20KHz at 40dB	
	CFW455H	455KHz +3KHz at 6dB , +9KHz at 40dB	2.90
	SFB455D	455KHz	2.50
	SFD455D	455KHz + 2KHz , 3dB bandwidth 4.5KHz + 1KHz	5.00
	SFE10.7MA	10.7MHz 280KHz +- 50KHz at 3dB , 650KHz at 20dB	2.50
	SFE10.7MS	10,7MHz 230KHz +-50KHz at 3dB , 570KHz at 20dB	2.50
	SFG10.7MA		10.00
NIPPON	LF-B4/CFU455I	455KHz +-1KHz	2,90
	LF-B6/CFU455H	455KHz +-1KHz	2.90
	LF-B8	455KHz	2.90
	LF-C18		10.00
TOKIN	CF455A/BFU455K		5.00
	EFC-L455K		7.00
SPECTRA DU	VCICC INC Mod	el 088 Hene LASER TUBES	*******
the second s	And Post of Lord Division of Lord Divisi	M DIA, .75MM BEAM DIR, 2,7MR 8KV STARTING	VOLTACE DC
68K OHM 1WAT	T BALLAST 100	OVDC +-100VDC At 3.7MA	\$59.99
States and the second second	and the second second second second	MARK4/MU2A1	
110 175.0	14WATTS 50/ CPS THESE	60CPS IMPEDENCE PROTECTED-F 88CFM at 50CPS ARF NFW	\$ 7.99
	Incor /	Toll Free Number	parts may be new is, and parts may
105CFM at 60	1		
105CFM at 60	z elect	ronics 800-528-0180 substit	uted with comparable pa
105CFM at 60	z electi	ronics 800-528-0180 substit (For orders only)	

CLEVITE TO-01A 455Kitz-LXHz bandwidth 4-78 at 34B 5.00 TCF4-12D36A 455Kitz 155Kitz 2.50 BFP445EL 455Kitz 3.50 CFW455E 455Kitz 3.50 CFW455E 455Kitz 3.50 CFW455E 455Kitz 5.5Kitz 3.50 CFW455E 455Kitz 5.5Kitz 455Kitz 3.50 CFW455E 455Kitz 5.5Kitz 455Kitz 455Kitz 400B 2.90 CFW455C 455Kitz 2.5Kitz 455Kitz 2.90 <th>AXEL</th> <th>4F449</th> <th>12.6KC Bandpass Filter 3dB bandwidth 1.6KHz from 11.8-13.4KHz</th> <th></th>	AXEL	4F449	12.6KC Bandpass Filter 3dB bandwidth 1.6KHz from 11.8-13.4KHz	
MURATA BEP455B 455KHz 2.50 BEP455L 455KHz 455KHz 3.50 CTM455D 455KHz +7.KHz at 3dB, ++0.KHz at 6dB, ++0.KHz at 50dB 6.65 CTM455D 455KHz +7.KHz at 3dB, ++0.KHz at 6dB, ++0.KHz at 60dB 6.00 CTV455B 455KHz +5.KHz at 3dB, +-4.KHz at 6dB, +-20.KHz at 40dB 2.90 CTV455C 455KHz +2.KHz bandwidth +15.KHz at 6dB, +-20.KHz at 40dB 2.90 CTV455C 455KHz +1.KHz bandwidth +4.5.KHz at 6dB, +-20.KHz at 40dB 2.90 CTV455H 455KHz +1.KHz bandwidth +2.KHz at 6dB, +-20.KHz at 40dB 2.90 CTV455D 455KHz +1.KHz bandwidth +2.KHz at 6dB, +-20.KHz at 40dB 2.90 CTV455D 455KHz +1.KHz bandwidth +2.KHz +1.KHz 2.90 CTV455D 455KHz +1.KHz bandwidth +2.KHz 4.00B 2.90 CTV455D 455KHz +1.KHz bandwidth +2.KHz 4.00B 2.90 CTV455D 455KHz +1.KHz bandwidth +2.KHz 4.00B 2.90 STP455D 455KHz +3.KHz at 6dB , +20.KHz 4.00B 2.90 STP455D 455KHz +3.KHz at 6dB , 55	CLEVITE	TO-01A	455KHz+-2KHz bandwidth 4-7% at 3dB	5.00
BFB455L 455KHz 5.5KHz at 3dB , +-8KHz at 6dB , +-16KHz at 50dB 6.65 CTM455E 455KHz +-7KHz at 3dB , +-8KHz at 6dB , +-20KHz at 50dB 6.65 CTM455E 455KHz +-7KHz at 3dB , +-8KHz at 6dB , +-20KHz at 50dB 6.65 CTM455E 455KHz +-2KHz bandwidth +-15KHz at 6dB , +-20KHz at 60dB 8.00 CTU455G 455KHz +-2KHz bandwidth +-15KHz at 6dB , +-20KHz at 40dB 2.90 CTU455G 455KHz +-2KHz bandwidth +-15KHz at 6dB , +-20KHz at 40dB 2.90 CTU455G 455KHz +-1KHz bandwidth +-45KHz at 6dB , +-20KHz at 40dB 2.90 CTU455G 455KHz +-1KHz bandwidth +-2KHz at 6dB , +-20KHz at 40dB 2.90 CTU455H 455KHz +-1KHz bandwidth +-2KHz at 6dB , +-20KHz at 40dB 2.90 CTU455D 455KHz +-1KHz bandwidth +-2KHz at 6dB , +-20KHz at 40dB 2.90 CTW455D 455KHz +-2KHz , 3dB bandwidth 4.5KHz +-1KHz 5.00 SFF2455D 455KHz +-2KHz , 3dB bandwidth 4.5KHz +-1KHz 5.00 SFF210.7NA 10.7MHz 280KHz +-5KHz at 3dB , 550KHz at 20dB 2.50 SFF210.7NA 10.7MHz 280KHz +-1KHz 2.90 LF-B6/CTU455H 455KHz +-1KHz 2.00 SF910.7NA 10.7MHz 280KHz +-1KHz 2.00 LF-C10 MATSUSHHA 2.90 LF-C10 MATSUSHHA 10.000 KF2-04/55K 455KHz +-1KHz 2.00		TCF4-12D36A	455KHz+-1KHz bandwidth 6dB min 12KHz, 60dB max 36KHz	
CTM455E 455KHz +55KHz +-8KHz at 6dB +-16KHz at 50dB 6.65 CTM455D 455KHz +7KHz at 3dB , +=0KHz at 6dB , +=2KHz at 5dB 6.65 CTM455B 455KHz +5KHz at 3dB , +=8KHz at 6dB , +=16KHz at 50dB 6.65 CTM455C 455KHz +5KHz at 6dB , +=16KHz at 6dB , +=16KHz at 40dB 2.90 CTM455G 455KHz +1KHz bandwidth +15KHz at 6dB , +=10KHz at 40dB 2.90 CTM455D 455KHz +1KHz bandwidth +2KHz at 6dB , +=0KHz at 40dB 2.90 CTM455D 455KHz +3KHz at 6dB , +=0KHz at 40dB 2.90 CTM455D 455KHz +3KHz at 6dB , +=0KHz 40dB 2.90 CTM455D 455KHz +3KHz at 6dB , +50KHz at 3dB , 550KHz 2.90 SFP455D 455KHz	MURATA	BFB455B	455KHz	
CFW455D 455KHz +-7KHz at 3dB , +-10KHz at 6dB , +-20KHz at 50dB 6.65 CFW455E 455KHz +-2KHz bandwidth +-15KHz at 6dB , +-30KHz at 40dB 2.90 CFV455C 455KHz +-2KHz bandwidth +-12,5KHz at 6dB , +-24KHz at 40dB 2.90 CFV455G 455KHz +-1KHz bandwidth +-12,5KHz at 6dB , +-24KHz at 40dB 2.90 CFV455G 455KHz +-1KHz bandwidth +-25KHz at 6dB , +-24KHz at 40dB 2.90 CFV455H 455KHz +-1KHz bandwidth +-2KHz at 6dB , +-9KHz at 40dB 2.90 CFV455D 455KHz +-1KHz bandwidth +-2KHz at 6dB , +-9KHz at 40dB 2.90 CFV455D 455KHz +-1KHz bandwidth +-2KHz at 6dB , +-9KHz at 40dB 2.90 CFV455D 455KHz +-1KHz bandwidth +-2KHz at 6dB , +-9KHz at 40dB 2.90 CFV455D 455KHz +-1KHz bandwidth +-2KHz at 40dB 2.90 CFV455D 455KHz +-1KHz bandwidth +2KHz at 6dB , +-9KHz at 40dB 2.90 CFV455D 455KHz +-1KHz at 6dB , +-9KHz at 40dB 2.90 CFV455D 455KHz +-2KHz , 3dB bandwidth 4.5KHz +-1KHz 5.00 SFP45D 455KHz +-2KHz , 3dB bandwidth 4.5KHz +-1KHz 5.00 SFE10.7MA 10.7MHz 230KHz +-50KHz at 3dB , 570KHz at 20dB 2.50 SFE10.7MA 10.7MHz 230KHz +-50KHz at 3dB , 570KHz at 20dB 2.50 SFE10.7MA 10.7MHz 230KHz +-50KHz at 3dB , 570KHz at 20dB 2.50 SFE10.7MA 10.7MHz 230KHz +-50KHz at 3dB , 570KHz at 20dB 2.50 SFE10.7MA 10.7MHz 230KHz +-50KHz at 3dB , 570KHz at 20dB 2.50 SFE10.7MA 10.7MHz 230KHz +-50KHz at 3dB , 570KHz at 20dB 2.50 SFE10.7MA 10.7MHz 230KHz +-50KHz at 3dB , 570KHz at 20dB 2.50 SFE10.7MA 10.7MHz 230KHz +-2KHz 5.00 NIPPON IF-B4/CFU455H 455KHz +-1KHz 2.90 IF-B8 455KHz1KHz 5.00 SFECTRA PHYSICS INC, Model 088 HeNe LASER TUBES POXER COTPUT 1.6MX, BEAM DIA., 75MM BEAM DIR. 2.7MR 6KV STARTING VOLTAGE DC 66K CMH IVART BALLAST 1000VDC + 100VDC At 3.7MA 559.99 NOTROM MUFFIN FANS Model MARK4/MUZAI 115 VAC 14WATT 50/60CFS IMPEDENCE PROTECTED-F 8CM at 50CFS \$ 7.99 "All parts may be new of suplus, and parts may be new of s		BFB455L		
CFR455E 455KHz +5.5KHz at 3db ++8KHz at 6db +-16KHz at 6ddb 2.00 CFU455C 455KHz +2KHz bandwidth +12,5KHz at 6db ,+30KHz at 40db 2.00 CFU455C 455KHz +2KHz bandwidth +12,5KHz at 6db ,+30KHz at 40db 2.00 CFU455H 455KHz +1KHz bandwidth +3KHz at 6db ,+9KHz at 40db 2.00 CFU455H 455KHz +1KHz bandwidth +2KHz at 6db ,+9KHz at 40db 2.00 CFW455H 455KHz +1KHz bandwidth +2KHz at 6db ,+9KHz at 40db 2.00 CFW455H 455KHz +3KHz at 6db ,+9KHz at 40db 2.00 CFW455D 455KHz +3KHz at 6db ,5KHz 2.00 SFD45D 455KHz +3KHz at 3db ,570KHz at 20db 2.50 SFE10.7MA 10.7MHz 20KHz +50KHz at 3db ,570KHz at 20db 2.50 SFE10.7M		CFM455E		
CTU455B 455KHz +=2KHz bandwidth +=12.5KHz at 6dB, +=20KHz at 40dB 2.90 CTU455C 455KHz +=2KHz bandwidth +=12.5KHz at 6dB, +=24KHz at 40dB 2.90 CTU455G 455KHz +=1KHz bandwidth +=4.5KHz at 6dB, +=2(KHz at 40dB 2.90 CTU455H 455KHz +=1KHz bandwidth +=2KHz at 6dB, +=9(KHz at 40dB 2.90 CTU455D 455KHz +=1KHz bandwidth +=2KHz at 6dB, +=6(Hz at 40dB 2.90 CTW455D 455KHz +=1KHz bandwidth +=2KHz at 40dB 2.90 CTW455D 455KHz +=2KHz at 6dB, +=9(Hz at 40dB 2.90 CTW455D 455KHz +=2KHz at 6dB, +=9(Hz at 40dB 2.90 CTW455D 455KHz +=2KHz at 6dB, +=9(Hz at 40dB 2.90 CTW455D 455KHz +=2KHz at 6dB, +=9(Hz at 40dB 2.90 STED0.7NA 10.7MHz 280(Hz +=50(Hz at 3dB, 650(Hz at 20dB 2.50 STE10.7NS 10.7MHz 280(Hz +=50(Hz at 3dB, 570(Hz at 20dB 2.50 STG10.7NA 10.7MHz 280(Hz +=50(Hz at 3dB, 570(Hz at 20dB 2.50 STG10.7NA 10.7MHz 280(Hz +=1KHz 2.90 IF=Bd 455(Hz +=1KHz 2.90 IF=Bd 455(Hz +=1KHz 2.90 IF=Bd 455(Hz +=1KHz 2.90 IF=Bd 455(Hz +=1KH				
CTU455C 455KHz +-2KHz bandwidth +-12.5KHz at 6dB , +-24KHz at 40dB 2.90 CTU455G 455KHz +-1KHz bandwidth ++3,5Hz at 6dB , +-10KHz at 40dB 2.90 CTU455H 455KHz +-1KHz bandwidth ++3KHz at 6dB , +-9KHz at 40dB 2.90 CTU455H 455KHz +-1KHz bandwidth ++2KHz at 6dB , +-0KHz at 40dB 2.90 CTW455H 455KHz +-1KHz bandwidth +-2KHz at 6dB , +-0KHz at 40dB 2.90 CTW455H 455KHz +-1KHz bandwidth +5KHz at 6dB , +-0KHz at 40dB 2.90 CTW455H 455KHz +-2KHz , 3dB bandwidth 4.5KHz +1KHz 2.50 SFD455D 455KHz +-2KHz , 3dB bandwidth 4.5KHz +1KHz 5.00 SFD10.7NA 10.7NHz 230KHz +-50KHz at 3dB , 570KHz at 20dB 2.50 SFD10.7NA 10.7NHz 230KHz +-50KHz at 3dB , 570KHz at 20dB 2.50 SFD10.7NA 10.7NHz 230KHz +-50KHz at 3dB , 570KHz at 20dB 2.50 SFD10.7NA 10.7NHz 20KHz +-1KHz 2.90 IF-B4/CTU455I 455KHz +-1KHz 2.90 10.00 IF-B4/CTU455I 455KHz +-1KHz 2.90 10.00 IF-CH4 455KHz +-2KHz 5.00 7.00 MATSUSHTRA EEAM DIA, 75MH BEAM DIA, 2.7MR 6KV STARTING VOLTAGE DC		CFR455E	455KHz +-5.5KHz at 3dB , +-8KHz at 6dB , +-16KHz at 60dB	
CFU45SG455KHz +-1KHz bandwidth +-4,5KHz at 6dB , +-10KHz at 40dB2.90CFU45SH455KHz +-1KHz bandwidth +-2KHz at 6dB , +-9KHz at 40dB2.90CFU45SD455KHz +-10KHz at 6dB , +20KHz at 6dB , +-9KHz at 40dB2.90CFW45SD455KHz +-10KHz at 6dB , +20KHz at 40dB2.90CFW45SD455KHz +-2KHz , 3dB bandwidth 4.5KHz +-1KHz5.00SFE45SD455KHz +2KHz , 3dB bandwidth 4.5KHz +-1KHz5.00SFE10.7Ma10.7MHz 280KHz +-50KHz at 3dB , 650KHz at 20dB2.50SFE10.7Ma10.7MHz200KHz +50KHz at 3dB , 570KHz at 20dB2.50SFE10.7Ma10.7MHz200KHz +50KHz at 3dB , 570KHz at 20dB2.50SFG10.7MA10.7MHz200KHz +50KHz at 3dB , 570KHz at 20dB2.90IF-88455KHz +1KHz2.902.90IF-86/CFU455H455KHz +1KHz2.90IF-88455KHz +1KHz2.90IF-88455KHz +1KHz2.90IF-88455KHz +1KHz2.90IF-88455KHz +2KHz10.00NTPRONIF-86/CFU455H455KHz +2KHzIF-88455KHz7.00SPECIRA PHYSICS INC, Model 088 HeNe LASER TUBESPOWER OUTPUT 1.6W.BEAM DIA.75MOKER OUTPUT 1.6W.BEAM DIA.75MBEAM DIR.2.7MR6KV STARTING VOLTAGE DC6KV CHM IWATT BALLAST50/60CPSIDSOTM at 60CPSTHESE ARE NEWTHESE ARE NEWTOIL Free Number 800-528-0180COSTM at 60CPSTHESE ARE NEWCALL AND ALLASTS0/60CPSCHI For Orders only)"All parts may be				
CPU455H 455KHz +1KHz bandwidth +-3KHz at 6dB ,+9KHz at 40dB 2,90 CPU455D 455KHz +1KHz bandwidth +-2KHz at 6dB ,+9KHz at 40dB 2,90 CFW455D 455KHz +10KHz at 6dB ,+9KHz at 40dB 2,90 CFW455H 455KHz +3KHz at 6dB ,+9KHz at 40dB 2,90 SFD455D 455KHz +3KHz at 6dB ,+9KHz at 40dB 2,90 SFD455D 455KHz +2KHz ,3dB bandwidth 4.5KHz +1KHz 5,00 SFD455D 455KHz +20KHz at 3dB 650KHz at 20dB 2,50 SFD455D 10.7MHz 230KHz +50KHz at 3dB 570KHz at 20dB 2,50 SFC10.7NA 10.7MHz 230KHz +1KHz 2,90 10.00 IF-B4/CEU455H 455KHz +1KHz 2,90 10.00 IF-B3 455KHz +1KHz 2,90 10.00 IF-B4/CEU455K 455KHz +2KHz 5.00 7.00 SPECTRA PHYSICS INC,				
CPU455I 455KHz +1KHz bandwidth +2KHz at 6dB , +6KHz at 40dB 2.90 CPW455D 455KHz +10KHz at 6dB , +20KHz at 40dB 2.90 CPW455D 455KHz +3KHz at 6dB , +20KHz at 40dB 2.90 SFD455D 455KHz +3KHz at 6dB , +9KHz at 40dB 2.90 SFD455D 455KHz -2KHz at 6dB , +9KHz at 40dB 2.90 SFD455D 455KHz -2KHz at 6dB , +9KHz at 40dB 2.90 SFD455D 455KHz -2KHz at 6dB , +9KHz at 40dB 2.90 SFD455D 455KHz -2KHz at 6dB , +9KHz at 40dB 2.90 SFD455D 455KHz -2KHz at 3dB bandwidth 4.5KHz +1KHz 5.00 SFD10.7MA 10.7MHz 230KHz +50KHz at 3dB b , 570KHz at 20dB 2.50 SFC10.7MA 10.7MHz 20KHz +50KHz at 3dB b , 570KHz at 20dB 2.50 SFC10.7MA 10.7MHz 20KHz +0KHz 2.90 IF-B6/CT0455H 455KHz +1KHz 2.90 4.50 IF-B8 455KHz 455KHz 2.90 IF-C18 455KHz 2.90 4.90 IF-C18 455KHz 5.00 7.00 SPECTRA PHYSICS INC.				
CFW455D 455KHz +10KHz at 6dB , +20KHz at 40dB 2.90 CFW455H 455KHz +3KHz at 6dB , +9KHz at 40dB 2.90 SFB455D 455KHz 2.50 SFB455D 455KHz 2.50 SFB455D 455KHz 2.50 SFB455D 455KHz 2.50 SFB10.7MA 10.7MHz 280KHz +50KHz at 3dB , 650KHz at 20dB 2.50 SFE10.7MA 10.7MHz 230KHz +50KHz at 3dB , 570KHz at 20dB 2.50 SFG10.7MA 10.7MHz 230KHz +50KHz at 3dB , 570KHz at 20dB 2.50 SFG10.7MA 10.7MHz 230KHz +50KHz at 3dB , 570KHz at 20dB 2.50 SFG10.7MA 10.7MHz 230KHz +50KHz at 3dB , 570KHz at 20dB 2.90 IF-86/CFU455I 455KHz +1KHz 2.90 IF-86/CFU455H 455KHz +1KHz 2.90 IF-68 455KHz 10.00 TOKIN CF455A/BFU455K 455KHz 5.00 MATSUSHIRA EFC-14.55K 455KHz 5.00 MATSUSHIRA EFC-14.55K 455KHz 5.00 SPECIRA PHYSICS Model 088 HeNe LASER TUBES 66K CMM 1/WATT BALLAST 1000VDC +100VDC At 3.7MA S59.99 ROTRON				
CFW455H 455KHz +3KHz at 6dB , +9KHz at 40dB 2.90 SFP455D 455KHz 2.50 SFP455D 455KHz +2KHz , 3dB bandwidth 4.5KHz +1KHz 5.00 SFP10.7NA 10.7MHz 280KHz +50KHz at 3dB , 650KHz at 20dB 2.50 SFP10.7NA 10.7MHz 230KHz +50KHz at 3dB , 650KHz at 20dB 2.50 SFP10.7NA 10.7MHz 230KHz +50KHz at 3dB , 570KHz at 20dB 2.50 SFP10.7NA 10.7MHz 230KHz +50KHz at 3dB , 570KHz at 20dB 2.50 SFP10.7NA 10.7MHz 230KHz +50KHz at 3dB , 570KHz at 20dB 2.50 SFP10.7NA 10.7MHz 230KHz +1KHz 2.90 LF-86/CFU455H 455KHz +1KHz 2.90 LF-86 455KHz +1KHz 2.90 LF-86 455KHz +1KHz 2.90 LF-88 455KHz +2KHz 5.00 MATSUSHLRA EFC-1455K 455KHz +2KHz SPECTRA PHYSICS INC, Model 088 HeNe LASER TUBES 90 POWER OUTPUT 1.6MW, BEAM DIA, .75MM BEAM DIR, 2.7MR 6KV STARTING VOLTAGE DC 68K GRM INATT BALLAST 1000VDC +100VDC At 3.7MA \$59.99 \$59.99 ROTRON MUFFIN FANS Model MARK4/MU2A1 115 VAC 14WATTS				
SFB455D 455KHz 2.50 SFD455D 455KHz +2KHz 3dB bandwidth 4.5KHz 5.00 SFD455D 455KHz +2KHz 3dB bandwidth 4.5KHz 5.00 SFE10.7MA 10.7MHz 230KHz +50KHz at 3dB 650KHz at 20dB 2.50 SFE10.7MA 10.7MHz 230KHz +50KHz at 3dB 650KHz at 20dB 2.50 SFG10.7MA 10.7MHz 230KHz +50KHz at 3dB 570KHz at 20dB 2.50 SFG10.7MA 10.7MHz 10.7MHz 10.00 10.00 10.00 IF-B4 455KHz 2.90 12-90 12-91 10.00 IF-B8 455KHz 2.90 12-018 10.00 IF-C18 455KHz 2.90 14-018 10.00 MATSUSHTRA CF455K/455KHz +2KHz 5.00 MATSUSHTRA EFC-IA55K 455KHz 5.00 SPECIRA PHYSICS INC, Model 088 HeNe LASER TUBES 7.00 SPECIRA PHYSICS INC, Model 088 HeNe LASER TUBES 5.00 POWER OUTPUT 1.6MW. EEAM DIA75MM BEAM DIR. 2.7MR 6KV STARTING VOLTAGE DC				
SFD455D 455KHz +-2KHz , 3dB bandwidth 4.5KHz +-1KHz 5.00 SFE10.7MA 10.7MHz 280KHz +-50KHz at 3dB , 650KHz at 20dB 2.50 SFE10.7MA 10.7MHz 280KHz +-50KHz at 3dB , 570KHz at 20dB 2.50 SFE10.7MA 10.7MHz 230KHz +-50KHz at 3dB , 570KHz at 20dB 2.50 SFE10.7MA 10.7MHz 230KHz +-50KHz at 3dB , 570KHz at 20dB 2.50 SFE10.7MA 10.7MHz 230KHz +-50KHz at 3dB , 570KHz at 20dB 2.50 SFE10.7MA 10.7MHz 230KHz +-50KHz at 3dB , 570KHz at 20dB 2.50 SFE10.7MA 10.7MHz 230KHz +-50KHz at 3dB , 570KHz at 20dB 2.90 IF-B6/CFU455H 455KHz +-1KHz 2.90 IF-B6/CFU455K 455KHz +-1KHz 2.90 IF-C18 455KHz +-1KHz 2.90 IF-C18 455KHz +-2KHz 2.90 IF-C18 455KHz +-2KHz 5.00 TOKIN CF455A/BFU455K 455KHz +-2KHz 5.00 SPECTRA PHYSICS INC, Model 088 HeNe LASER TUBES 5.00 7.00 POKE OM IVATT BALLAST 1000VDC +-100VDC At 3.7MA 6KV STARTING VOLTAGE DC 68K OM IVATT BALLAST 50/60CPS IMPEDENCE PROTECTED-F 88CFM at 50CPS \$7.99				
SFE10.7MA 10.7MHz 280KHz +-50KHz at 3dB , 650KHz at 20dB 2.50 SFE10.7MS 10,7MHz 230KHz +-50KHz at 3dB , 570KHz at 20dB 2.50 SFG10.7MA 10.7MHz 230KHz +-50KHz at 3dB , 570KHz at 20dB 2.50 SFG10.7MA 10.7MHz 230KHz +-50KHz at 3dB , 570KHz at 20dB 2.50 SFG10.7MA 10.7MHz 230KHz +-50KHz at 3dB , 570KHz at 20dB 2.50 NIPPON IF-B4/CFU455I 455KHz +-1KHz 2.90 IF-B8 455KHz +-1KHz 2.90 IF-C18 455KHz +-1KHz 2.90 IF-C18 455KHz +-2KHz 2.90 IF-C18 455KHz +-2KHz 2.90 IF-C18 455KHz +-2KHz 5.00 TOKIN CF455A/BFU455K 455KHz SPECTRA PHYSICS INC, Model 088 HeNe LASER TUBES 7.00 POWER OUTPUT 1.6MW. BEAM DIA, .75MM BEAM DIR, 2.7MR 6KV STARTING VOLTAGE DC 66K OM IWATT BALAST 1000VDC +-100VDC At 3.7MA \$59,99 \$59,99 ROTRON MUFFIN FANS Model MARK4/MU2A1 115 VAC 14WATTS 50/60CFS FPEDENCE PROTECTED-F 88CFM at 50CPS \$7.99 SOFTM at 60CFS THESE ARE NEW TOIl Free Number 800-52				
SFELO. 7NS 10, 7NHiz 230KHz +-50KHz at 3dB , 570KHz at 20dB 2.50 SFGIO. 7NA 10, 7NHiz 10, 00 NIPPON LF-B4/CFU4551 455KHz +-1KHz 2.90 LF-B8 455KHz +-1KHz 2.90 LF-B8 455KHz 2.90 LF-C18 455KHz +-2KHz 5.00 TOKIN CF455A/BFU455K 455KHz +-2KHz 5.00 MATSUSHIRA EFC-L455K 455KHz +-2KHz 5.00 SPECTRA PHYSICS INC, Model 088 HeNe LASER TUBES 7.00 7.00 SPECTRA PHYSICS INC, Model 088 HeNe LASER TUBES BEAM DIR, 2.7MR 6KV STARTING VOLTAGE DC 68K OHM IWATT BALLAST 1000VDC +-100VDC At 3.7MA \$59.99 ROTRON MUFFIN FANS Model MARK4/MU2A1 115 VAC 14WATTS 50/60CPS IMPEDENCE PROTECTED-F 88CFM at 50CFS \$7.99 105CFM at 60CPS THESE ARE NEW TOIl Free Number 800-528-0180 (For orders only) "All parts may be new of surplus, and parts may be substituted with comparable parts if we are out of stock of an item."				
SFG10.7MA 10.7MHz 10.00 NIPPON LF-B4/CFU455I 455KHz +-1KHz 2.90 LF-B6/CFU455H 455KHz +-1KHz 2.90 LF-B8 455KHz 2.90 LF-C18 455KHz 2.90 TOKIN CF455A/BFU455K 455KHz VATSUSHIRA EFC-1455K 455KHz POWER OUTPUT 1.6MW. BEAM DIA75MM BEAM DIR. 2.7MR 68K OHM IWATT BALLAST 1000VDC +-100VDC At 3.7MA FOIRON MUFFIN FANS Model MARK4/MU2A1 S50/60CPS IMPEDENCE PROTECTED-F 88CFM at 50CPS \$7.99 INSCH at 60CPS THESE ARE NEW Toll Free Number 800-528-0180 (For orders only) "All parts may be new or surplus, and parts may be substituted with comparable parts if we are out of stock of an item."				
NIPPON IF-B4/CFU4551 455KHz +1KHz 2.90 IF-B6/CFU455H 455KHz +1KHz 2.90 IF-B8 455KHz 2.90 IF-C18 455KHz 2.90 TOKIN CF455A/EFU455K 455KHz 10.00 MATSUSHIRA EFC-1455K 455KHz 7.00 SPECTRA PHYSICS INC, Model 088 Hene LASER TUBES 5.00 7.00 SPECTRA PHYSICS INC, Model 0.88 Hene LASER TUBES EAM DIR, 2.7MR 6KV STARTING VOLTAGE DC FOWER OUTPUT 1.6MW. BEAM DIA, .75MM BEAM DIR, 2.7MR 6KV STARTING VOLTAGE DC 68K OHM IWATT BALLAST 1000VDC +-100VDC At 3.7MA \$59.99 ROTRON MUFFIN FANS Model MARK4/MU2A1 115 VAC 14WATTS 50/60CPS IMPEDENCE PROTECTED-F 88CFM at 50CFS \$7.99 IDSCFM at 60CPS THESE ARE NEW Toll Free Number %10 parts may be new or surplus, and parts may be substituted with comparable parts if we are out of stock of an item."	S. M. Walker			
IF-B6/CFU455H 455KHz 2.90 IF-B8 455KHz 2.90 IF-C18 455KHz 10.00 TOKIN CF455A/BFU455K 455KHz 5.00 MATSUSHIRA EFC-1455K 455KHz 7.00 SPECTRA PHYSICS INC, Model 088 HeNe LASER TUBES 7.00 7.00 SPECTRA PHYSICS INC, Model 088 HeNe LASER TUBES 8KV STARTING VOLTAGE DC 68K OHM IWATT BALLAST POWER OUTPUT 1.6MW, BEAM DIA, .75MM BEAM DIR, 2.7MR 8KV STARTING VOLTAGE DC 68K OHM IWATT BALLAST 1000VDC +-100VDC At 3.7MA \$59.99 ROTRON MUFFIN FANS Model MARK4/MU2A1 115 VAC 14WATTS 50/60CPS IMPEDENCE PROTECTED-F 88CFM at 50CPS \$ 7.99 I15 VAC 14WATTS 50/60CPS IMPEDENCE PROTECTED-F 88CFM at 50CPS \$ 7.99 I05CFM at 60CPS THESE ARE NEW TOIl Free Number "All parts may be new or surplus, and parts may be substituted with comparable parts if we are out of stock of an item." MATSUSHIRA EPCCTROPICES TOIL Free Number "All parts may be substituted with comparable parts if we are out of stock of an item."	1000			
IF-B8 455KHz 2.90 IF-C18 455KHz 10.00 TOKIN CF455A/BFU455K 455KHz 5.00 MATSUSHIRA EFC-IA55K 455KHz 7.00 SPECIRA PHYSICS INC, Model 088 HeNe LASER TUBES 7.00 POWER OUTPUT 1.6MW, BEAM DIA, .75MM BEAM DIR, 2.7MR 6KV STARTING VOLITAGE DC 68K OHM 1WATT BALLAST 1000VDC +-100VDC At 3.7MA \$59.99 ROTRON MUFFIN FANS Model MARK4/MU2A1 115 VAC 14WATTS 50/60CPS IMPEDENCE PROTECTED-F 88CFM at 50CPS \$ 7.99 105CFM at 60CPS THESE ARE NEW TOIL Free Number Supplies, and parts may be substituted with comparable parts if we are out of stock of an item."	NIPPON			
IF-C18 455KHz 10.00 TOKIN CF455A/BFU455K 455KHz 5.00 MATSUSHIRA EFC-L455K 455KHz 7.00 SPECTRA PHYSICS INC. Model 088 Hene LASER TUBES 6KV STARTING VOLTAGE DC POWER OUTPUT 1.6W. BEAM DIA. 75M BEAM DIR. 2.7MR 6KV STARTING VOLTAGE DC 68K OHM IWATT BALLAST 1000VDC +-100VDC At 3.7MA 6KV STARTING VOLTAGE DC 115 VAC 14WATTS 50/60CPS IMPEDENCE PROTECTED-F 88CFM at 50CPS \$7.99 NOSCFM at 60CPS THESE ARE NEW Toll Free Number Surplus, and parts may be new or surplus, and parts may be substituted with comparable parts if we are out of stock of an item."	1000			
TOKIN CF455A/BFU455K 455KHz 5.00 MATSUSHIRA EFC-L455K 455KHz 7.00 SPECTRA PHYSICS INC, Model 088 Hene LASER TUBES POWER OUTPUT 1.6MW, BEAM DIA, .75MM 68K OHM 1WATT BALLAST BEAM DIA, .75MM 1000VDC +-100VDC BEAM DIR, 2.7MR At 3.7MA 559.99 ROTRON MUFFIN FANS Model MARK4/MU2A1 1000VDC +-100VDC BEAM DIR, 2.7MR At 3.7MA 559.99 BEAM DIR, 2.7MR At 3.7MA 559.99 NOTRON MUFFIN FANS Model MARK4/MU2A1 115 VAC 14WATTS 50/60CPS THESE ARE NEW 50/60CPS THESE ARE NEW S0.60CPS 57.99 NOTICOM At 60CPS THESE ARE NEW Toll Free Number 800-528-0180 (For orders only) "All parts may be new or surplus, and				
MATSUSHIRA EFC-L455K 455KHz 7.00 SPECTRA PHYSICS INC, Model 088 HeNe LASER TUBES POWER OUTPUT 1.6MW, BEAM DIA, .75MM BEAM DIR, 2.7MR 6KV STARTING VOLTAGE DC 68K OHM IWATT BALLAST 1000VDC +-100VDC At 3.7MA 6KV STARTING VOLTAGE DC ROTRON MUFFIN FANS Model MARK4/MU2A1 1000VDC +-100VDC At 3.7MA 559.99 115 VAC 14WATTS 50/60CPS IMPEDENCE PROTECTED-F 88CFM at 50CPS \$ 7.99 105CFM at 60CPS THESE ARE NEW TOIl Free Number ************************************				
SPECTRA PHYSICS INC, Model 088 Hene LASER TUBES POWER OUTPUT 1.6MW. BEAM DIA, .75MM BEAM DIR, 2,7MR 6KV STARTING VOLTAGE DC 68K OHM IWATT BALLAST 1000VDC +-100VDC At 3,7MA 6KV STARTING VOLTAGE DC 105 VAC 14WATTS 50/60CPS IMPEDENCE PROTECTED-F 88CFM at 50CPS \$7.99 105 CFM at 60CPS THESE ARE NEW TOIl Free Number \$7.99 MORE CORPORTS TOIL Free Number 800-528-0180 "All parts may be new or surplus, and parts may be substituted with comparable parts if we are out of stock of an item."	A REAL PROPERTY AND A REAL			
POWER OUTPUT 1.6MW. BEAM DIA75MM BEAM DIA75MM BEAM DIR. 2.7MR At 3.7MA Style <	MATSUSHIRA	EFC-L455K	455KHz	7.00
POWER OUTPUT 1.6MW. BEAM DIA75MM BEAM DIA75MM BEAM DIR. 2.7MR At 3.7MA Style <	COFCTON D			***
68k OHM IWATT BALLAST 1000VDC +-100VDC At 3,7MA \$59.99 ROTRON MUFFIN FANS Model MARK4/MU2A1 115 VAC 14WATTS 50/60CPS IMPEDENCE PROTECTED-F 88CFM at 50CPS \$7.99 105CFM at 60CPS THESE ARE NEW Toll Free Number \$7.99 MPEDENCE PROTECTED-F 88CFM at 50CPS \$7.99 OMAGE COCPS THESE ARE NEW MEDENCE PROTECTED-F 88CFM at 50CPS \$7.99 MEDENCE PROTECTED-F 88CFM at 50CPS \$10 parts may be new or surplus, and parts may be substituted with comparable parts if we are out of stock of an item."	SPECIRA P	HYSICS INC, MODE	ET USS HENE LASER TUBES	
ROTRON MUFFIN FANS Model MARK4/MU2A1 115 VAC 14WATTS 50/60CPS IMPEDENCE PROTECTED-F 88CFM at 50CPS \$ 7.99 105CFM at 60CPS THESE ARE NEW TOIL Free Number \$ 7.99 MPEDENCE PROTECTED-F 88CFM at 50CPS \$ 7.99 MESE ARE NEW Toil Free Number Monto Socres Toil Free Number Monto Socres Mese are new Mese are new Market for orders only	POWER OUTPU	T 1.6MW. BEAM	M DIA75MM BEAM DIR. 2.7MR 8KV STARTING VOLTA	VGE DC
115 VAC 14WATTS 50/60CPS IMPEDENCE PROTECTED-F 88CFM at 50CPS \$ 7.99 105CFM at 60CPS THESE ARE NEW TOIL Free Number "All parts may be new or surplus, and parts may be new or substituted with comparable parts if we are out of stock of an item."	68K OHM 1WA	TT BALLAST 1000	OVDC +-100VDC At 3.7MA	\$59.99
105CFM at 60CPS THESE ARE NEW MHZ electronics Toll Free Number 800-528-0180 (For orders only) (For orders only) (For orders only)	ROTRON MUL	FFIN FANS Model	MARK4/MU2A1	
105CFM at 60CPS THESE ARE NEW MHz electronics (For orders only) Toll Free Number 800-528-0180 (For orders only) "All parts may be new or substituted with comparable parts if we are out of stock of an item."	115 VAC	14WATTS 50/	50CPS IMPEDENCE PROTECTED-F 88CFM at 50CPS	\$ 7.99
MHz electronics (For orders only)	105CFM at 6	OCPS THESE A	ARE NEW	
MLZ electronics (For orders only)			Tell Free Number "All parts	
(For orders only)	ON OH	Z electi	ronics and substituted wit	A CONTRACTOR OF
PRICES SUBJECT TO CHANGE WITHOUT NOTICE (For orders only) For information call: (602) 242-3037		- CICCCI		the second se
PRICES SUBJECT TO CHANGE WITHOUT NOTICE * For information call: (602) 242-3037			(For orders only)	
	PRI	CES SUBJECT TO CH	ANGE WITHOUT NOTICE . For information call	1: (602) 242-3037

RF TRANSPORT TATE		-				-			
1 1 1 0	RF TRANSISTORS								
21562 25.00 23521 90.00 4003 BEA 1.00 Buskics 1.5.00 228237AB 1.5.0 23524 40.00 4003 BEA 1.00 MAXDO 22.23 228237AB 1.5.0 23544 1.0.0 4004 State 1.00 MAXDO 22.23 22847 1.5.0 23544 1.0.0 4004 State 1.00 MAXDO 22.23 22847 1.5.0 23544 1.0.0 4004 State 4000 MAXDO 22.23 22848 1.5.0 23545 1.0.0 122685-7 BEA 2.00 MAXDO 22.23 23134 1.0 23567 9.0 122685-7 BEA 2.00 MAXDO 20.00 12351 1.00 23134 1.0 23607 9.0 123657 4.00 20.00 12361 1.00 12361 1.00 12361 1.00 12361 1.00 12361 1.00 12361 1.00 12361 1.00 12361 1.00 12361<			TYPE	PRICE	TYPE	PRICE			
21697 22.00 23321 10.00 4094 EG. 1.00 EXX7 12.23 22837/30 1.30 23342 1.0.00 4007 EG. 1.00 EXX7 12.23 22837/30 1.30 23354 10.00 4007 EG. 1.00 EXX7 1.30 22837 11.30 23354 10.00 4007 EG. 1.00 EXX8 1.00 22837 11.30 23354 10.00 4007 EG. 1.00 EXX8 1.00 23131 1.00 23554 10.00 4007 EG. 1.00 EXX8 1.00 23131 1.00 25660 1.00 172201-2 EG. 200 EXX8 1.00 23131 1.00 25660 1.00 12007 EG. 200 EXX8 1.00 23131 1.01 26660 1.00 25756 1.20 EXX8 1.00 23131 1.01 26660 1.10 25756 1.20 EXX8-20 EXX8 2.00 23131 1.00 28667 2.00 EXX8-20				Fr and a second s					
228837/ABT 4.10 23941 23.00 4205 EEA 10.00 MUSPCI 22.21 22930 13.53 23542 10.00 4205 EEA 6000 MUSPCI 13.68 22930 13.53 23542 10.00 4205 EEA 6000 MUSPCI 13.69 22949 13.60 23545 12.00 122665-7 EEA 20.00 MUSPCI 13.69 22013 1.15 2000 MS 5.00 2000 MS 5.00 MUSPCI 13.69 20137 1.15 2000 MS 12.00 MUSPCI 13.69 13.00 20138 1.00 2000 MS 12.00 MUSPCI 10.00 MUSPCI 10.00 20139 1.00 2000 MS 12.00 2000 MS 10.00 2000 MS 2000	2N1692	25.00		10.00		1.00			
222337/1 1.50 233942 40.00 22000 RCA 60.00 RTSRC 7.50 22345 13.00 233946 12.00 233926 12.00 233926 12.00 813867 13.00 233926 13.00 233926 13.00 233926 13.00 233926 13.00 233926 13.00 233926 13.00 233926 13.00 233926 13.00 233926 81396 13.00 233926 13.00 233926 13.00 233926 13.00 233927 13.00 233927 13.00 233927 13.00 233927 13.00 233927 13.00 233927 13.00 233927 13.00 233928 13.00 233928 13.00 233928 13.00 233928 13.00 233928 13.00 233928 13.00 233928 13.00 233928 13.00 230128 14.00 123928 13.00 230128 14.00 123928 14.00 123928 14.00 123928 14.00 123928	Contraction of the second s								
22376 13.50 23944 10.35 4200 BCA 100.00 NT3862 13.50 22349 13.50 23947 13.50 23947 13.50 23947 13.50 23118 5.00 25008 10.00 NT3862 13.50 23947 13.50 23119 4.00 25008 10.00 NT3862 10.00 NT3862 10.00 23131 4.00 25068 10.00 NT3862 NT386 10.00 NT3862 NT3862 10.00 NT3862 NT3862 10.00 NT3862 10.00 NT3862 10.00 NT3862 NT3862 10.00 NT3862 10.00 NT3862 NT3862 NT3862 NT3862 10.00									
22386 13.00 23986 12.00 357139 ECA 82.00 N172 53.00 23319 4.00 235061 4.00 233081 A.00 N1726 13.00 23319 4.00 250601 4.00 233081 A.00 N1736 10.00 23337 4.00 250601 1.00 250764 7.00 N1736 10.00 23337 17.10 286073 12.00 250754 7.50 C125-23 7.00 23331 1.00 256073 12.00 250754 7.50 C125-33 7.00 23331 1.00 256073 12.00 250754 7.50 C125-33 7.00 23331 1.00 256697 12.00 250107 2.00 C125-33 7.00 2.00 250107 2.00 C125-33 7.00 C125-33 7.00 C125-33 7.00 C125-33 7.00 C125-33 7.00 C125-33 7.00 C125-33 7.00 <t< td=""><td>and the second se</td><td></td><td></td><td></td><td></td><td></td><td></td><td></td></t<>	and the second se								
22349 15.00 22947 9.20 727965-2 R.A. 5.00 N1794 5.00 N1794 5.00 23113 1.13 220681 1.00 727965-2 R.A. 5.00 N1794 5.00 23134 1.13 220681 1.00 722967-2 R.A. 5.00 N1794 5.00 23138 4.40 220681 1.00 22150 8.10 C210-2 R.B. 5.00 23138 4.40 220695 1.10 22150 8.10 C210-2 R.B. 5.00 23131 1.13 220695 1.10 22151 2.40 C210-2 R.B. 5.00 23131 1.10 22151 2.40 C2134 1.00 22152 1.00 23131 1.00 22151 2.40 C2134 1.00 22152 1.00 22152 1.00 22152 1.00 22152 1.00 22152 1.00 22152 1.00 22152 1.00 22152 1.00 1.00 1.00 1.00 1.00 1.00 1.00 1.00	A Design of the second s								
23318 5.00 256000 6.00 772701-2 RA: 5.00 NT351 0.00 NT351 0.00 23327 1.40 256033 9.50 61545-7603 24.00 RT351 70.00 77.00 7.00 77.00									
23319 4.00 280801 7.00 273889 Exc 50.00 BU336 0.00 23389 4.40 280804 12.00 22556 2.30 BU3366 7.00 23339 4.40 280804 12.00 22556 2.30 Choose BU3366 2.30 23337 17.13 28099 12.00 225781 2.40 Choose BU396 2.00 23333 17.01 28099 12.00 225781 7.00 Choose 2.00 23333 17.00 280105 21.00 2201042 44.00 C1199 20.00 23333 11.00 280169 40.24 2201110 2.30 CC2454 44.00 C23131 24.00 C23131 24.00 C3333 25.00 233664 17.00 280169 13.30 280110 2.30 CC2457									
233287 4.90 280683 9.50 615467-65 4.0.00 C27-28 97.00 23375 4.6.0 280695 11.00 227781 2.80 0.00 2.50 23375 1.53 280695 11.00 227781 2.80 0.00 2.50 23353 1.53 280697 20.70 250108 1.00 0.00 23533 1.50 28070 25000 1.00 23513 1.50 20.00 20.00 23513 1.50 20.00 23513 1.50 20.00 23513 1.50 235108 1.00 10220 10.00 23353 1.50 236104 1.40 235104 2.40 1533 4.50 23354 1.50 235134 2.40 235134 2.40 1533 4.50 23354 1.50 235134 2.40 1533 2.50 22134 2.40 1533 4.50 23354 1.50 235134 2.40 1533 2.50 22134 1.40 1533 4.50 1533 4.50 1533									
23328 4.40 28084 12.00 28058 2.30 C25-28 57.00 23375 12.10 28099 12.00 22734 7.30 C1639 20.00 23375 12.10 28099 12.00 22734 7.30 C1639 20.00 23353 12.00 28009 12.00 280100 2.30 C2004 44.00 C1219 20.00 23353 2.30 28065 1.00 280100 2.30 C22355 24.00 233665 1.00 280304 16.30 280100 2.30 C22454 16.00 238665 1.00 280304 16.30 280100 2.30 C2355 24.00 238665 1.00 28049 55.11 251100 5.20 C2355 24.00 238665 1.03 28049 15.30 251179 12.40 C2129 20.00 23986 1.03 28049 15.30 251179 12.40 C21295									
23399 4.85 28094 11.00 226733 96.00 COS 2.50 23333 1.13 28097 16.00 227784 7.30 COS 2.50 23333 1.13 28097 16.00 227784 7.30 COS 2.50 23333 1.13 28097 16.00 227784 7.30 COS 2.50 23432 1.50 280164 40.24 221116 2.30 CO24644 16.00 28365 1.00 281051 2.00 CO2644 16.00 22000 152.95 28366.ANT 3.80 286439 15.00 221051 5.30 CO2644 16.00 28386 1.00 281041 1.30 281041 1.30 281041 2.00 0433 65.30 28386 1.00 281041 1.30 281041 1.30 281040 12.10 12.00 28386 1.00 281040 1.30 281040 10.01 12.00 12.00 12.00 12.00 12.00 12.00 12.00 12.00									
28378 2.13 280096 16.10 220781 2.26 1.00 21000 233333 2.00 281015 21.00 280104 24.00 20108 14.00 233333 1.00 280104 24.00 280104 24.00 20188 14.00 23333 1.00 280104 1.50 280104 24.00 20133 24.00 23356.0 1.00 280104 1.50 280104 2.00 20133 25.00 23356.0 1.00 280108 30.00 280109 2.00 20133 25.00 23356.0 1.00 280109 2.00 20133 25.00 25.00 233526 1.10 286607 10.06 280109 4.00 280109 4.00 233529 1.50 28677 2.00 280109 4.00 280109 4.00 233529 1.50 280607 1.50 280109 4.00 280109 4.00 233529 1.50 280109 4.00 280109 4.00 280.00 280.00	Address and a state of the stat						C4005		
233553 1.55 286097 20.70 2820108 1.00 10205 10.00 23353 1.50 286136 21.80 280107 2.40 D1205 14.00 23353 1.50 286136 21.80 280107 2.40 D1205 24.00 23355 1.50 28634 1.50 280104 2.400 D1333 25.00 233565 1.50 286439 1.50 280129 2.400 D3333 25.00 233565 1.50 280603 1.50 280143 2.400 D3900 12.52 2.400 23359 2.50 286003 1.50 280147 1.20 D1205 5.00 23359 2.50 21.00 281129 4.00 280149 4.00 C12031 4.00 23359 2.60 21.10 35.00 280149 1.00 P1205 5.00 23359 2.60 281147 1.00 28007 1.90 28007 1.90 28007 23359 2.60 281127 2.20 2800	and the second se								
231353.M 2,00 22100 220042 24,00 D238 16,00 23133 11,00 246165 40,24 20111 2.30 D2366,4 16,00 231386 11,00 246364 14,00 220131 2.40 D2345,3 24,00 23386,4 13,00 280130 4.20 D2345,3 24,00 D333,3 26,10 23386,4,4 1,30 280140 13,00 280140 4.20 D333,3 26,10 23386,4,4 1,30 280140 13,00 280140 2.00 D343,3 26,10 23386,4,4 1,75 286604 13,00 280140 14,00 280147,3 1,30 CTC200,5 51,00 23394 1,75 286604 14,00 280149,4 14,00 CTC200,5 70,00 233950 2,50 00 11,4 15,00 280149,4 14,00 CTC200,5 70,00 233959 3,83 01-807,0374 65,00 280147,4 14,00 14,00 280147,4 14,00 14,00 280,00 11,00	Contraction of the second s								
231733 11,00 286166 40.24 2801216 2.30 003133 95.00 231866 1.30 280344 1.30 2801331 24.00 003133 95.00 231866 1.30 280344 1.30 2801331 24.00 003133 95.00 231856 1.30 286439 18.00 280134 2.40 003131 25.00 231826 1.61 286603 13.50 280142 2.40 0045-12 30.00 231827 1.10 286604 13.50 280179 1.40 004-28 55.90 231827 1.10 386604 11.00 280179 1.40 004-28 25.00 231827 1.10 386603 13.50 280179 1.40 004-28 25.00 231827 1.40 0305 1.50 280179 1.40 000 77.00 231827 1.40 103-1 28.00 280197 1.40 27.00 27.00 234037 2.40 102-1 28.00 280197 2.40 11						24.00	CD2188		
2N388 5.00 2N627 142.00 220123 2.00 C03167 92.70 2N3866.JAR 2.20 2N364 1.50 220125 2.00 C0313 92.00 153.00 2N3866.JAR 2.20 2N3643 30.00 220130 2.90 C0313 92.00 153.00 2N3866.JAR 1.80 2N4499 13.10 220130 2.90 C0313 92.00 153.00 2N3956 16.10 2N6603 13.50 220176 4.00 C0200 40.00 C0200 20.00 20.00 20.00 20.00 20.00 20.00 20.00 20.00 20.00 20.00 20.00 20.00 20.00 20.00 20.00 20.00 20.00 20.00 <td>A THE REPORT OF A THE REPORT O</td> <td></td> <td></td> <td></td> <td></td> <td></td> <td></td> <td></td>	A THE REPORT OF A THE REPORT O								
2N3866 1.30 200 20136 2.00 20136 2.00 20133 95.00 2N3866JANTX 3.20 2N438 30.00 220136 2.00 00333 95.00 2N3866JANTX 3.20 2N439 13.00 220136 2.00 00390 152.93 2N3866JANTX 5.10 2N603 15.90 220142 2.00 0040-12 27.90 2N3966JANTX 5.10 2N603 15.90 220170 1.20 0040-12 27.90 2N3926 1.72 2N6079 44.00 220170 1.50 0000 70.00 2N3930 25.00 021-1 15.00 220191 1.00 00000 70.00 2N401 1.00 100-1 28.00 220197 1.20 0010170 19.00 2N4027 1.80 100-2 28.00 220197 12.00 DE12002770 14.00 2N4027 1.80 100-4 28.00 220197 14.00 24.00 220197 14.00 2N4157 21.00 16871 10.00 <td></td> <td></td> <td></td> <td></td> <td></td> <td></td> <td></td> <td></td>									
PR3866.JATYX 3.80 200 201307 5.30 201307 5.20 000 PR3866.JATYX 5.30 201657 10.06 201400 5.00 0240-12 27.90 PR3866.JATXX 5.33 201603 1.50 201676 2.00 0440-12 27.90 PR3924 16.10 201663 2.00 0440-12 27.90 PR3935 16.10 201673 1.50 201790 1.50 000 PR3936 15.10 201914 1.00 000 201919 1.00 000 PR3935 15.00 201914 1.00 201917 1.00 7.00 7.00 PR4037 1.00 100-1 2.00 201917 1.00 7.00 1000 201917 1.00 PR4037 1.00 100-2 2.00 201914 1.00 201417 2.00 1000 201417 2.00 1000 201417 2.00 1000 201417 2.00 1000 201417 2.00 2010017 2.00 1000 201417 2.00 201017	1 1 1 1 1 1 1 1 1 1 1 1 1 1 1 1 1 1 1		2N6304		2SC1251				
PN3866.JATTY 4.70 200459 16.00 250164 2.80 CH25-12 20.00 2N3924 3.33 2N603 13.50 2501678 2.00 CH40-28 56.00 2N3927 17.23 2N664 41.50 250179 1.20 CH20-12 27.00 2N3930 15.00 250179 1.20 CH2005 77.00 250.00 2N4012 1.100 35055 15.00 250194 4.00 CH2005 77.00 2N4012 1.100 35055 15.00 250197 2.50 DK1002970 19.00 2N4012 1.400 100-1 26.00 250197 2.50 DK1002970 14.00 2N4012 1.400 100-2 26.00 250197 2.50 DK1002970 14.00 2N417 2.123 101-2 26.00 250197 2.400 DK10029770 14.00 2N417 1.232 210-2 10.00 A312 4.00 DK10029770 14.00	THE PERSON AND A DESCRIPTION OF THE PERSON AND A DESCRIPTION AND A DESCRIPTI							and the second se	
2233664_ANTEX 5.35 286603 13.50 2801600 4.00 2801673 3.00 CRA0-28 5.90 283924 16,10 286603 13.50 2801729 32.40 CRESO-12 30.00 283924 1.23 286679 44.00 2801729 32.40 CRESO-12 30.00 283929 1.23 286679 44.00 280174 1.00 CR2030 55.00 284037 1.00 1500 280174 1.00 PR2808 25.00 284037 1.00 10505 15.00 280174 1.00 PR2808 25.00 284047 1.80 105-2 28.00 2801974 1.00 PR2808 25.00 284080 4.33 10491 18.00 280221973 2.00 PR13000 74.00 284081 1.40 1050 280196 4.00 PR14017 24.00 284072 1.80 4.71 1.400 PR14017 24.00 24.00									
219926 16,10 286679 44,00 2801769 84,00 CRESO-12 30,00 281948 1.75 286669 80,00 280199 4.00 CRE2001 42,00 281950 25,00 021-1 15,00 2801945 10,00 CRE2005 55,00 281950 25,00 021-1 28,00 2801970 22,00 CRE305 50,00 284012 11,00 35005 15,00 2801970 22,00 CRE30-12 20,00 284012 14,00 10,01 28,000 2801970 22,00 CRE30-12 20,00 284012 14,00 10,01 28,000 2801970 22,00 CRE30-12 24,00 284012 14,01 11,00 280295 4,00 RE300170 24,00 284427 13,00 282-1 10,00 AX1698 FU4015 12,00 284438 1,80 281-1 15,00 AX269 FU4026 35,00 284430	Territolis and the second s								
219927 17.25 286679 44.00 28C1760 1.30 CTC2001 42.00 283936 1.75 286680 80.00 28C1945 16.00 CTC3005 70.00 283939 3.65 01-8070374 55.00 28C1945 16.00 CTC3005 70.00 284017 12.00 102-11 28.00 28C1947 10.00 DV28205 25.00 284017 21.00 103-1 28.00 28C1947 10.00 DV28205 25.00 284017 21.00 103-1 28.00 28C1970 10.00 DV28205 25.00 284017 21.00 16.91 10.00 28C1970 10.00 DV28205 25.00 284167 21.53 118-0 15.00 A2012 24.00 EV4015 12.00 284416 12.53 210-2 10.00 A3-12 24.00 EV4015 24.00 284427 1.53 0.00 A3-12 24.00 EV4015 20.00	1402-03020-030								
23996 1.75 286680 80.00 280199 4.00 CTC2005 55.00 23999 3.85 01-8070374 65.00 2801945 14.00 CTC3005 70.00 244037 2.00 102-1 28.00 2801974 4.00 CTC3005 70.00 244037 2.00 102-1 28.00 2801974 4.00 DEL0019770 19.00 244072 1.80 103-2 28.00 2801974 4.00 DEL0019770 19.00 244072 1.80 103-2 28.00 2801974 4.00 DEL0019770 19.00 24407 1.23 210-2 10.00 A31-12 14.45 14.00 24.00 284.17 24.00 284423 1.85 269-1 18.00 A50-12 24.00 EFJ4021 24.00 284423 1.85 269-1 18.00 A50-12 44.00 EFJ4021 24.00 284423 1.85 269-1 18.00 A50-12 44.00 EFJ4021 24.00 28450 1.80 A51-12 <td< td=""><td></td><td></td><td></td><td></td><td></td><td></td><td></td><td></td></td<>									
229999 3.85 01-8070374 65.00 250194 40.00 CTC3460 20.00 284037 2.00 102-1 28.00 2501974 4.00 DRL0019770 22.00 284037 2.00 103-1 28.00 2501974 4.00 DRL0019770 14.00 284072 1.80 103-2 28.00 2502166 5.50 DRL0019770 14.00 284172 21.00 16391 10.00 2502265 47.00 EFJ4017 24.00 284428 1.25 210-2 10.00 A3-12 24.00 EFJ4017 24.00 284427 1.25 210-2 10.00 A3-12 24.00 EFJ4017 24.00 28437 3.43 482 7.50 A4293 6.00 EFJ4015 2.00 28437 3.43 482 7.50 A4283 6.00 EFJ4017 2.00 28497 3.43 482 7.50 A4283 6.00 EFJ4017 2.00 28497 3.43 482 7.50 AF115 2.50 E	2 2 3 4 7 3 6 7 4 1 4 1 4 1 4 1 4 1 4 1 4 1 4 1 4 1 4								
2N4012 11.00 35005 15.00 28C1947 10.00 PV28205 25.00 2N4041 14.00 103-1 28.00 2SC1970 4.00 DXL100770 14.00 2N4072 1.80 103-2 28.00 2SC1974 4.00 DXL2001770 14.00 2N4072 1.80 103-2 28.00 2SC1974 4.00 DXL2001770 14.00 2N4072 1.80 103-2 28.00 2SC2337 32.00 DXL3001770 14.00 2N4127 1.23 12.10-2 10.00 AZL698 PRB EF14017 24.00 2N4427 1.81 24.01 AL00 AZS1993 PRB EF14017 24.00 2N4427 1.45 24.01 EF14017 24.00 EF14017 24.00 EF14017 24.00 2N437 1.43 44.45 EF14017 24.00 EF14017 24.00 EF14017 24.00 EF14017 24.00 EF14017 24.00 EF14017 24.00 EF14017 25.00 EF14017 EF14017 EF14017 EF14017									
284037 2.00 102-1 28.00 2801370 2.50 DXL1003F70 22.00 284041 14.00 103-1 28.00 2502166 5.50 DXL2002F70 14.00 284127 21.00 163F1 10.00 25021674 4.00 DXL2002F70 14.00 284127 21.00 163F1 10.00 2502465 5.50 DXL2002F70 14.00 284427 1.25 210-2 10.00 A3-12 24.00 EF44015 12.00 284428 1.80 281-1 15.00 A209 10.00 EF4021 24.00 284437 3.43 482 7.50 A233 6.00 F33540 16.00 284437 3.43 482 7.50 A233 6.00 F33540 16.00 284957 3.44 482 7.50 A2336 6.00 F33540 16.00 284957 3.44 704 4.20 7.50 A2336 6.00 F33547 38.00 284957 14.00 704 4.20 7.50 A2336 </td <td>A CONTRACTOR OF A CONTRACTOR OF</td> <td></td> <td></td> <td></td> <td></td> <td></td> <td></td> <td></td>	A CONTRACTOR OF								
284072 1.80 103-2 28.00 25C2166 5.50 DXL2002P70 14.00 284127 21.00 163P1 10.00 25C2875 32.00 DXL3001100F 47.00 284416 2.25 181-3 15.00 A25C2875 47.00 PE14015 12.00 284427 1.25 210-2 10.00 A3-12 14.45 PE14012 24.00 284428 1.85 269-1 18.00 A21 14.45 PE14012 24.00 284427 1.25 210-2 10.00 A3-12 14.45 PE14021 24.00 284957 3.45 482 7.50 A2838 6.00 PE750 16.00 284957 3.45 482 7.50 A2838 6.00 PE759 25.00 285016 18.40 698-3 15.00 AF102 2.50 C65366 25.00 285026 15.00 703-1 15.00 AF102 2.50 C65366 25.00 285027 18.40 798-2 25.00 B41011 15.00 <td< td=""><td>and the second se</td><td></td><td></td><td></td><td></td><td></td><td></td><td></td></td<>	and the second se								
2N0080 4.53 104P1 18.00 250237 32.00 DRL3501AF100F 47.00 2N4127 21.00 183P1 10.00 AZX1698 POR EFJ4017 24.00 2N4427 1.85 269-1 18.00 AS0-12 24.00 EFJ4017 24.00 2N4428 1.85 269-1 18.00 AS0-12 24.00 EFJ4026 35.00 2N4430 1.85 281-1 15.00 AS0-12 24.00 EFJ4026 35.00 2N4937 3.90 282-1 30.00 A283 6.00 FEJ550 16.00 2N9959 2.30 564-1 25.00 AI610 19.00 C65739 25.00 2N5026 15.00 703-1 15.00 AF115 20.00 HEP3002 11.40 2N5030 18.40 709-2 11.00 AF115 20.00 HEP3003 30.00 2N5100 1.70 733-2 15.00 B3-12 10.85 HEP3005 10.00 2N5109 1.70 733-2 15.00 B7-12 10.85H	a second state of the seco								
2N4127 21.00 163P1 10.00 2802695 47.00 EFJ4015 12.00 2N4427 1.25 210-2 10.00 A3-12 14.45 EFJ4017 24.00 2N4428 1.85 269-1 18.00 A3-12 14.45 EFJ4021 24.00 2N4428 1.85 269-1 15.00 A293 6.00 FJ9540 16.00 2N4957 3.45 482 7.50 A2838 6.00 FJ9540 16.00 2N9595 15.00 703-1 15.00 AF102 2.50 665386 25.00 2N5026 15.00 703-1 15.00 AF112 2.50 660390 2.50 2N5030 18.40 704 4.00 A82115 20.00 HEF3002 11.40 2N5030 18.40 709-2 11.00 A741435-5 6.35 HEF3002 11.40 2N5109 1.60 345 798-2 25.00 B12-12 HEF3003 30.00 2N517 21.62 3421 26.00 B72-35 56.25 HEF35									
284427 1.23 210-2 10.00 A3-12 14.45 EF3021 24.00 284428 1.80 28-1 15.00 A293 10.00 EN15745 20.00 284927 3.45 482 7.50 A2838 6.00 FP3540 16.00 284957 3.45 482 7.50 A2838 6.00 FP3540 16.00 284957 3.45 482 7.50 A2838 6.00 FP3520F 16.00 285076 18.40 698-3 15.00 AF112 2.50 C65386 25.00 285070 18.40 709-2 11.00 AF11435-5 6.35 HETS3002 11.40 28108 3.45 729-2 25.00 B1-12 10.50 HETS3003 10.00 281109 1.70 739-2 25.00 B40-12 15.70 HETS3003 10.00 281177 21.62 3421 15.00 B70-12 15.20 HETS2001 11.44 285470 75.00 3922 25.00 B40-12 19.25 HETS204									
284428 1.85 269-1 18.00 A50-12 24.00 EF4026 35.00 284927 3.90 282-1 30.00 A283 6.00 F19540 16.00 284957 3.45 482 7.50 A283 6.00 F19540 16.00 284959 2.30 564-1 25.00 A1610 19.00 C5739 25.00 281026 15.00 703-1 15.00 AF112 2.50 G63386 25.00 281026 15.00 704-4 4.00 A87115 20.00 HE76 4.95 281020 18.40 704-4 4.00 A2242 10.70 HE753002 11.40 281030 1.40 704-2 15.00 B1-12 10.85 HE73003 30.00 28117 21.62 3421 28.00 B2-22 5.00 B12-12 15.70 HE783002 11.40 28117 21.60 3922 25.00 B2-12 15.25 HE78300 10.00 281547 75.00 4164P1 15.00 B7272A	The second se								
284430 11,80 281-1 15.00 A29 10.00 ENTSTAS 20.00 284927 3.45 482 7.50 A283 6.00 FX9540 16.00 284959 2.30 564-1 25.00 A1610 19.00 65739 25.00 285016 18.40 698-3 15.00 AFV12 2.50 66536 25.00 285070 18.40 704-4 4.00 ARV12 2.50 66536 2.5.00 285090 13.80 709-2 11.00 AFV12 10.70 16.00 2.5.00 285108 3.45 711 4.00 A8742 10.70 1889300 10.00 285109 1.46 744 798-2 25.00 B12-12 15.70 HEP33005 10.00 285117 21.62 3421 24.00 B42-42 15.00 B72-24 15.00 B42-24 10.50 B42-12 15.50 HEP33005 10.00 11.40 285117 21.60 B42-12 15.25 HEP33007 25.00 25.00 25.00	2 FOLDARDED INF								
284927 3.90 282-1 30.00 A283 6.00 FJ9540 16.00 284957 3.45 482 7.50 A2838 6.00 FSX52W 58.00 285016 18.40 698-3 15.00 A1610 19.00 G65739 25.00 285070 18.40 704 4.00 AFV12 2.50 GM0290A 2.50 285070 18.40 704-2 11.00 AFV12 2.50 GM0290A 2.50 285070 18.40 704-2 11.00 AFV12 2.50 GM0290A 2.50 285070 18.45 711-2 1.00 AFV12 1.50 BEP3003 30.00 285104 1.47 733-2 15.00 B3-12 10.85 BEP3005 11.40 285166 3.45 798-2 25.00 B42-21 12.50 BEP3007 25.00 285179 1.04 368381 15.00 B727A 15.00 BF27A 2.50 HEP35002 11.34 285589 9.77 4340P3 18.00 BF961									
284959 2.30 564-1 25.00 AFI02 2.50 65739 25.00 285016 15.00 703-1 15.00 AFI02 2.50 665386 25.00 285070 18.60 704 4.00 AR7115 20.00 HEP5002 11.40 285080 13.80 709-2 11.00 AR7115 20.00 HEP53002 11.40 285108 3.43 711 4.00 B2-42 10.70 HEP53003 30.00 285109 1.70 733-2 15.00 B3-12 10.65 HEP53003 10.00 285100 3.45 798-2 25.00 BL22024125 152.95 HEP53003 10.00 285179 1.04 36321 25.00 BL2212 15.20 HEP53003 10.00 285379 57.00 416421 15.00 B70-12 55.00 HF82303 10.00 285589 9.77 4340P3 18.00 B7272A 2.50 HF35831E 30.00 285591 13.80 7104-1 28.00 BFR91 1.66 <td>CONCENTRATION AND A CONCENTRATION AND A CONCENTRATICA A CONCENTRAT</td> <td></td> <td></td> <td></td> <td></td> <td></td> <td>FJ9540</td> <td>16.00</td>	CONCENTRATION AND A CONCENTRATICA A CONCENTRAT						FJ9540	16.00	
285016 18.40 698-3 15.00 AF102 2.50 65386 25.00 285070 18.40 704 4.00 AF712 2.50 665386 25.00 285070 18.40 704 4.00 AF712 2.50 676390 2.50 285070 18.40 709-2 11.00 AF712 2.50 675386 2.50 285070 18.40 709-2 11.00 AF7115 20.00 HEP3002 11.40 285109 1.70 733-2 15.00 B3-12 10.85 HEP3005 10.00 285177 21.62 3421 28.00 B426-12 15.70 HEP3007 25.00 285177 1.64 3633P1 15.00 B725-35 56.25 HEP3301 10.00 285470 75.00 440P3 18.00 B727-43 15.00 HP35826 32.00 285589 10.92 4887P1 28.00 BF721 2.50 HP35826 32.00 285590 10.92 4887P1 25.00 BF801 1.66	Port of Apple Apple								
285026 15,00 703-1 15,00 AFY12 2.50 CM0290A 2.50 285070 18,40 704 4.00 AFY12 2.50 CM0290A 2.50 285090 13,80 709-2 11,00 AT41435-5 6.35 HEFS3002 11,40 285108 3,45 711 4.00 B2-82 10,70 HEFS3005 10,00 285107 21,62 3421 28,00 B12-12 15,70 HEFS3005 10,00 285177 1,64 363911 15,00 B40-12 19,25 HEFS3007 25,00 285179 1,04 363911 15,00 B40-12 19,25 HEFS3007 11,34 28526 56,00 3992 25,00 B40-12 19,55 HEFS3007 11,30 285581 3,45 42391 28,00 BF25-35 56,25 HEF3503 10,00 285580 10,92 436971 28,00 BF25-35 50,01 HEF3503 30,00 285591 15,80 7104-1 28,00 BF70-12 10,									
INS090 13.80 709-2 11.00 AT41435-5 6.35 HEPS3002 11.40 2NS108 3.45 711 4.00 B3-12 10.70 HEPS3003 30.00 2NS109 1.70 733-2 15.00 B3-12 10.70 HEPS3005 10.00 2NS107 21.62 3421 28.00 BAL0204125 152.95 HEPS3005 19.90 2NS177 1.04 3883P1 15.00 B725-35 56.25 HEPS3010 11.34 2NS160 75.00 4164P1 15.00 B70-12 55.00 HEPT2204 112.00 2N5583 3.45 4243P1 28.00 B727A 2.50 HEPS8010 11.34 2N5589 9.77 4340P3 18.00 BFR21 2.50 HEPS8268 32.00 2N5589 10.92 43871 28.00 BFR25 2.50 HEPS8018 30.00 2N5589 9.77 4340P3 18.00 BFR91 1.65 HEPS8218 30.00 2N5581 13.80 7104-1 28.00 BFR91	Construction of the second sec						GM0290A	2.50	
205108 3.45 711 4.00 B2-82 10.70 HEPS3005 30.00 205109 1.70 732-2 15.00 B3-12 10.85 HEPS3005 10.00 205100 3.45 798-2 25.00 B12-12 15.70 HEPS3005 19.90 205177 21.62 3421 28.00 BAL0204125 152.95 HEPS3007 25.00 205179 1.04 3683P1 15.00 B72-35 56.25 HEPS3010 11.34 20528 3.45 4243P1 28.00 B7274 2.50 H7803 10.00 205589 9.77 4340P3 18.00 BPR05 2.50 H73826E 32.00 205589 10.92 4387P1 27.50 BFR21 2.50 H73822E 30.00 205591 13.80 7104-1 28.00 BFR91 1.65 H73831E 30.00 2055591 13.80 7104-1 28.00 BFR91 1.65 H73832E 50.00 205563 12.00 7283-1 30.00 BFR91 1.65 </td <td></td> <td></td> <td></td> <td></td> <td></td> <td></td> <td></td> <td></td>									
2N3160 3.45 798-2 25.00 B12-12 15.70 HEPS3006 19.90 2N5177 21.62 3421 28.00 BAL0204125 152.95 HEPS3007 25.00 2N5179 1.04 3683P1 15.00 B72-33 56.25 HEPS3007 25.00 2N5170 75.00 4164P1 15.00 B40-12 19.25 HF8003 10.00 2N5389 9.77 4340P3 18.00 B7272A 2.50 HP3582E8 32.00 2N5590 10.92 4387P1 27.50 BFR91 1.65 HP3582E8 32.00 2N5596 19.00 7249-2 10.50 BFR91 1.65 HP35831E 30.00 2N5566 12.00 723-1 37.50 BFR99 1.00 HP35832E 50.00 2N5641 12.42 7794-1 10.50 BFN17 2.50 HR35832E 50.00 2N5642 14.03 7795 15.00 BFN17 2.50 HXTR2101 44.00 2N5645 13.80 7766-1 2.00 BFX44	and the second se								
2NS177 21.62 3421 28.00 BAL0204125 152.95 HEPS3007 25.00 2NS179 1.04 3683P1 15.00 BF25-35 56.25 HEPS3010 11.34 2NS170 75.00 4164P1 15.00 BF27-35 56.25 HEPS3010 11.34 2NS170 75.00 4164P1 15.00 B70-12 55.00 HF27204 112.00 2NS589 9.77 4340P3 18.00 BF272A 2.50 HF3852E 32.00 2NS590 10.92 4387P1 27.50 BFR91 1.65 HF3582E 32.00 2NS591 13.80 7104-1 28.00 BFR90 1.00 HF3583E 50.00 2NS596 99.00 7249-2 10.50 BFR91 1.65 HF3583E 50.00 2NS641 12.42 7794-1 10.50 BFN17 2.50 HY383E 50.00 2NS642 14.03 7795-1 15.00 BFW17 2.50 HXTR3101 7.00 2NS643 25.50 7795-1 15.00 BFW44	1 1 1 1 1 1 1 1 1 1 1 1 1 1 1 1 1 1 1								
285179 1.04 3683P1 15.00 BF25-35 56.25 HEPS3010 11.34 285216 56.00 3992 25.00 B40-12 19.25 HF8003 10.00 285470 75.00 4164P1 15.00 B70-12 55.00 HF87204 112.00 285583 3.45 4243P1 28.00 BF272A 2.50 HP35826B 32.00 285590 10.92 4340P3 18.00 BF271 2.50 HP35826B 32.00 285590 10.92 434P1 28.00 BFR91 1.65 HP35826E 32.00 285591 13.80 7104-1 28.00 BFR91 1.65 HP35831E 50.00 285645 12.00 7283-1 37.50 BFR99 2.50 HP35832E 50.00 285643 25.50 7795-1 15.00 BFW17 2.50 HP35866E 44.00 285645 13.80 7796-1 24.00 BFW17 2.50 HR78101 31.00 285645 15.80 7795-1 15.00 BFW17 <t< td=""><td>THE REPORT OF THE REPORT OF</td><td></td><td></td><td></td><td></td><td></td><td></td><td></td></t<>	THE REPORT OF THE REPORT OF								
2N5216 56.00 3992 25.00 B40-12 19.25 HF8003 10.00 2N5470 75.00 4164P1 15.00 B70-12 55.00 HFET2204 112.00 2N5583 3.45 4243P1 28.00 BF272A 2.50 HF35826B 32.00 2N5590 10.92 4387P1 27.50 BFR21 2.50 HP35826B 32.00 2N5595 13.80 7104-1 28.00 BFR91 1.65 HP35831E 30.00 2N5596 99.00 7249-2 10.50 BFR91 1.65 HP35833E 50.00 2N5636 12.00 7283-1 37.50 BFR91 2.50 HP35832E 50.00 2N5641 12.42 7794-1 10.50 BFW17 2.50 HP3583E 50.00 2N5642 14.03 7795-1 15.00 BFW17 2.50 HNTR3101 7.00 2N5643 25.50 7797-1 36.00 BFX44 2.50 HNTR6104 68.00 2N5651 11.05 40081 RCA 5.00 BFX65 <	A ST								
2N5583 3.45 4243P1 28.00 BF272A 2.50 HP35821 38.00 2N5589 9.77 4340P3 18.00 BFQ5 2.50 HP35826B 32.00 2N5590 10.92 4387P1 27.50 BFR21 2.50 HP35826E 32.00 2N5591 13.80 7104-1 28.00 BFR90 1.00 HP35831E 30.00 2N5564 12.00 7283-1 37.50 BFR99 2.50 HP35832E 50.00 2N5636 12.00 7283-1 37.50 BFR99 2.50 HP35832E 50.00 2N5641 12.42 7794-1 10.50 BFW17 2.50 HP35832E 50.00 2N5643 25.50 7795-1 15.00 BFW17 2.50 HXTR3101 7.00 2N5645 13.80 7796-1 24.00 BFX44 2.50 HXTR6104 66.00 2N5645 13.80 7796-1 24.00 BFX85 2.50 HXTR6105 31.00 2N5645 13.80 7796-1 24.00 BFX84 2.	and the second se								
2N5589 9,77 4340P3 18.00 BFQ85 2.50 HP35826B 32.00 2N5590 10,92 4387P1 27,50 BFR21 2.50 HP35826E 32.00 2N5591 13.80 7104-1 28.00 BFR90 1.06 HP35831E 30.00 2N5596 99.00 7249-2 10.50 BFR91 1.65 HP35832E 50.00 2N5636 12.00 7283-1 37,50 BFR99 2.50 HP35832E 50.00 2N5641 12.42 7794-1 10.50 BFW16A 2.50 HP35866E 44.00 2N5643 25.50 7795-1 15.00 BFW92 1.50 HXTR3101 7.00 2N5645 13.80 7796-1 24.00 BFX44 2.50 HXTR1014 68.00 2N5646 20.70 7797-1 36.00 BFX45 2.50 HXTR6105 31.00 2N5646 10.00 M2794A 10.00 BFX85 2.50 HXTR6105 31.00 2N5646 3.45 40281 RCA 10.00 BFX85 <	and the second se								
2N5591 13.80 7104-1 28.00 BFR90 1.00 HP35831E 30.00 2N5596 99.00 7249-2 10.50 BFR91 1.65 HP35832E 50.00 2N5636 12.00 7283-1 37.50 BFR99 2.50 HP35833E 50.00 2N5637 15.50 7336-1 30.00 BFT12 2.50 HP35859E 75.00 2N5641 12.42 7794-1 10.50 BFW17 2.50 HP3586EE 44.00 2N5642 14.03 7795 15.00 BFW17 2.50 HNTR101 7.00 2N5643 25.50 7795-1 15.00 BFX44 2.50 HXTR6104 68.00 2N5645 13.80 7796-1 24.00 BFX44 2.50 HXTR6105 31.00 2N5646 20.70 7797-1 36.00 BFX65 2.50 HXTR6104 68.00 2N5647 18.00 40279 RCA 10.00 BFX85 2.50 J310 1.00 2N5846 3.45 40280 RCA 4.62 BFX85 2.5	1 St All Shows and a second seco								
2N5596 99.00 7249-2 10.50 BFR91 1.65 HP35832E 50.00 2N5636 12.00 7283-1 37.50 BFR99 2.50 HP35833E 50.00 2N5637 15.50 736-1 30.00 BFT12 2.50 HP35859E 75.00 2N5641 12.42 7794-1 10.50 BFN16A 2.50 HP35866E 44.00 2N5642 14.03 7795 15.00 BFW17 2.50 HXTR2101 44.00 2N5643 25.50 7795-1 15.00 BFW44 2.50 HXTR5101 31.00 2N5645 13.80 7796-1 24.00 BFX44 2.50 HXTR5101 31.00 2N5646 0.70 7797-1 36.00 BFX44 2.50 HXTR6104 68.00 2N5641 11.05 40081 RCA 5.00 BFX85 2.50 HXTR6105 31.00 2N5645 14.00 40279 RCA 10.00 BFX86 2.50 HXTR6106 33.00 2N5846 3.45 40281 RCA 10.00 BFX86									
2N5636 12.00 7283-1 37.50 BFR99 2.50 HP35833E 50.00 2N5637 15.50 736-1 30.00 BFT12 2.50 HP35859E 75.00 2N5641 12.42 7794-1 10.50 BFW16A 2.50 HP35866E 44.00 2N5642 14.03 7795 15.00 BFW17 2.50 HXTR3101 7.00 2N5643 25.50 7795-1 15.00 BFW92 1.50 HXTR3101 7.00 2N5645 13.80 7796-1 24.00 BFX44 2.50 HXTR6104 68.00 2N5646 20.70 7977-1 36.00 BFX84 2.50 HXTR6105 31.00 2N5641 11.05 40081 RCA 5.00 BFX85 2.50 J310 1.00 2N5645 14.00 40279 RCA 4.62 BFX85 2.50 J310 1.00 2N5764 27.00 40281 RCA 10.00 BFX86 2.50 J300 1.00 2N5842 8.45 40282 RCA 2.80 BFY11 2.50	20123 12222								
2N5637 15.50 7536-1 30.00 BFT12 2.50 HP35859E 75.00 2N5641 12.42 7794-1 10.50 BFW16A 2.50 HP35866E 44.00 2N5642 14.03 7795 15.00 BFW17 2.50 HXTR3101 7.00 2N5643 25.50 7795-1 15.00 BFW92 1.50 HXTR3101 7.00 2N5645 13.80 7796-1 24.00 BFX48 2.50 HXTR5101 31.00 2N5651 11.05 40081 RCA 5.00 BFX48 2.50 HXTR6104 68.00 2N5651 11.05 40081 RCA 10.00 BFX84 2.50 HXTR6105 33.00 2N5654 2.700 40280 RCA 4.62 BFX85 2.50 J310 1.00 2N5842 8.45 40281 RCA 10.00 BFX86 2.50 J02000 10.00 2N5842 8.45 40282 RCA 2.80 BFY11 2.50 J04045 24.00 2N5849 20.00	120007271578								
2N5642 14.03 7795 15.00 BFW17 2.50 HXTR2101 44.00 2N5643 25.50 7795-1 15.00 BFW92 1.50 HXTR3101 7.00 2N5645 13.80 7796-1 24.00 BFX44 2.50 HXTR5101 31.00 2N5645 0.70 7797-1 36.00 BFX44 2.50 HXTR6104 68.00 2N5651 11.05 40081 RCA 5.00 BFX45 2.50 HXTR6105 31.00 2N5646 27.00 40280 RCA 10.00 BFX85 2.50 HXTR6106 33.00 2N5842 8.45 40281 RCA 10.00 BFX86 2.50 J310 1.00 2N5842 8.45 40282 RCA 20.00 BFX89 1.00 J02001 25.00 2N5847 19.90 40290 RCA 2.80 BFY11 2.50 Kb5522 25.00 2N5849 20.00 40292 RCA 13.05 BFY18 2.50 KJ5522 25.00 2N5913	2009-21-25-25-26-26-26-26-26-26-26-26-26-26-26-26-26-	15.50							
2N5643 25.50 7795-1 15.00 BFW92 1.50 HXTR3101 7.00 2N5645 13.80 7796-1 24.00 BFX44 2.50 HXTR5101 31.00 2N5646 20.70 7797-1 36.00 BFX48 2.50 HXTR6104 68.00 2N5651 11.05 40081 RCA 5.00 BFX65 2.50 HXTR6104 68.00 2N5691 18.00 40279 RCA 10.00 BFX85 2.50 HXTR6106 33.00 2N5764 27.00 40280 RCA 4.62 BFX85 2.50 J310 1.00 2N5836 3.45 40281 RCA 10.00 BFX86 2.50 J02000 10.00 2N5842 8.45 40282 RCA 20.00 BFX89 1.00 J02001 25.00 2N5847 19.90 40290 RCA 2.80 BFY11 2.50 J04045 24.00 2N5849 20.00 40292 RCA 2.50 BFY19 2.50 KJ5522 25.00 2N5916 36.00 40341 RCA 21.00 BFY39									
2N5645 13,80 7796-1 24,00 BFX44 2.50 HXTR5101 31,00 2N5646 20.70 7797-1 36.00 BFX48 2.50 HXTR6105 31,00 2N5651 11.05 40081 RCA 5.00 BFX65 2.50 HXTR6105 31,00 2N5691 18.00 40279 RCA 10.00 BFX85 2.50 HXTR6105 33,00 2N5764 27.00 40280 RCA 4.62 BFX85 2.50 JX16106 33,00 2N5836 3.45 40281 RCA 10.00 BFX86 2.50 J02000 10.00 2N5842 8.45 40282 RCA 20.00 BFX89 1.00 J02001 25.00 2N5847 19.90 40290 RCA 2.80 BFY11 2.50 J04045 24.00 2N5849 20.00 40292 RCA 13.05 BFY18 2.50 KJ5522 25.00 2N5916 36.00 40341 RCA 21.00 BFY39 2.50 M106 13.75 TOIL Free Number "All parts may be new or subtifuted with comparable parts if we are	The second s								
2N5651 11.05 40081 RCA 5.00 BFX65 2.50 HXTR6105 31.00 2N5691 18.00 40279 RCA 10.00 BFX84 2.50 HXTR6106 33.00 2N5764 27.00 40280 RCA 4.62 BFX85 2.50 J310 1.00 2N5836 3.45 40281 RCA 10.00 BFX86 2.50 J02000 10.00 2N5842 8.45 40282 RCA 20.00 BFX89 1.00 J02001 25.00 2N5847 19.90 40290 RCA 2.80 BFY11 2.50 J04045 24.00 2N5849 20.00 40292 RCA 13.05 BFY18 2.50 KJ5522 25.00 2N5913 3.25 40294 RCA 2.50 BFY19 2.50 KJ5522 25.00 2N5916 36.00 40341 RCA 21.00 BFY39 2.50 M1106 13.75 PRICES SUBJECT TO CHANGE WITHOUT NOTICE 800-528-0180 "All parts may be new of substituted with comparable parts if we are out of stock of an item." All parts may be new of stock of an item." PRICES SUBJE	2N5645	13.80		24.00			HXTR5101	31.00	
2N5691 18.00 40279 RCA 10.00 BFX84 2.50 HXTR6106 33.00 2N5764 27.00 40280 RCA 4.62 BFX85 2.50 J310 1.00 2N5836 3.45 40281 RCA 10.00 BFX86 2.50 J02000 10.00 2N5842 8.45 40282 RCA 20.00 BFX89 1.00 J02001 25.00 2N5847 19.90 40290 RCA 2.80 BFY11 2.50 J04045 24.00 2N5849 20.00 40292 RCA 13.05 BFY18 2.50 KD5522 25.00 2N5913 3.25 40294 RCA 21.00 BFY39 2.50 M1106 13.75 TOII Free Number 800-528-0180 (For orders only) "All parts may be new or substituted with comparable parts if we are out of stock of an item." "All parts may be new or substituted with comparable parts if we are out of stock of an item." BFY39 2.50 M1106 13.75									
2N5764 27.00 40280 RCA 4.62 BFX85 2.50 J310 1.00 2N5836 3.45 40281 RCA 10.00 BFX86 2.50 J02000 10.00 2N5842 8.45 40282 RCA 20.00 BFX89 1.00 J02001 25.00 2N5847 19.90 40290 RCA 2.80 BFY11 2.50 J04045 24.00 2N5849 20.00 40292 RCA 13.05 BFY18 2.50 KD5522 25.00 2N5913 3.25 40294 RCA 2.50 BFY19 2.50 KJ5522 25.00 2N5916 36.00 40341 RCA 21.00 BFY39 2.50 M1106 13.75 FRICES SUBJECT TO CHANGE WITHOUT NOTICE 800-528-0180 "All parts may be new or surplus, and parts may be substituted with comparable parts if we are out of stock of an item." PRICES SUBJECT TO CHANGE WITHOUT NOTICE SUBJECT TO CHANGE WITHOUT NOTICE	1216 State State State								
2N5842 8.45 40282 RCA 20.00 BFX89 1.00 J02001 25.00 2N5847 19.90 40290 RCA 2.80 BFY11 2.50 J04045 24.00 2N5849 20.00 40292 RCA 13.05 BFY18 2.50 KD5522 25.00 2N5913 3.25 40294 RCA 2.50 BFY19 2.50 KJ5522 25.00 2N5916 36.00 40341 RCA 21.00 BFY39 2.50 M106 13.75 TOIL Free Number 800-528-0180 "All parts may be new or surplus, and parts may be substituted with comparable parts if we are out of stock of an item." "All parts may be new or substituted with comparable parts if we are out of stock of an item." PRICES SUBJECT TO CHANGE WITHOUT NOTICE								1.00	
2N5847 19.90 40290 RCA 2.80 BFY11 2.50 J04045 24.00 2N5849 20.00 40292 RCA 13.05 BFY18 2.50 KD5522 25.00 2N5913 3.25 40294 RCA 2.50 BFY19 2.50 KJ5522 25.00 2N5916 36.00 40341 RCA 21.00 BFY39 2.50 M1106 13.75 TOIL Free Number 800-528-0180 "All parts may be new or substituted with comparable parts if we are out of stock of an item." "All parts may be new or substituted with comparable parts if we are out of stock of an item." PRICES SUBJECT TO CHANGE WITHOUT NOTICE									
2N5849 20.00 40292 RCA 13.05 BFY18 2.50 KD5522 25.00 2N5913 3.25 40294 RCA 2.50 BFY19 2.50 KJ5522 25.00 2N5916 36.00 40341 RCA 21.00 BFY39 2.50 M106 13.75 TOIL Free Number 800-528-0180 (For orders only) "All parts may be new or surplus, and parts may be substituted with comparable parts if we are out of stock of an item." BFY18 2.50 KD5522 25.00 BFY19 2.50 M106 13.75 PRICES SUBJECT TO CHANGE WITHOUT NOTICE Substituted with comparable parts if we are out of stock of an item."									
2N 591636.0040341 RCA21.00BFY 392.50M110613.75Toll Free Number 800-528-0180 (For orders only)"All parts may be new or substituted with comparable parts if we are out of stock of an item."BFY 392.50M110613.75OBMIN 2.00	2N5849	20.00	40292 RCA	13.05	BFY18	2.50	KD5522	25.00	
Toll Free Number 800-528-0180 (For orders only) "All parts may be new or substituted with comparable parts if we are out of stock of an item." PRICES SUBJECT TO CHANGE WITHOUT NOTICE SUBJECT TO CHANGE WITHOUT NOTICE SUBJECT TO CHANGE WITHOUT NOTICE									
800-528-0180 (For orders only) substituted with comparable parts if we are out of stock of an item."		•							
(For orders only) substituted with comparable parts if we are out of stock of an item."	All parts may be new be								
		substit	tuted with compara	able parts	ON OH	7.	electr	201100	
	(For orders only)	if we a				-		6-0	

	M1107	\$16.75	RF TRANSI MRF458	\$20.70	NEO2160ER	\$100.00	SD1009	\$15.00
H114 13.40 HE722 1.50 HE2189 43.00 D0102-3 10.00 H916 24.00 HE7275 3.10 HE2189 43.00 D0103-7 10.00 H937 2.00 HE7276 3.11 HE4380 2.00 HE73722 10.00 D0103-7 10.00 H938 2.00 HE7372 2.00 HE73622 10.00 D0104-5 15.00 H938 5.23 HE7303 6.00 PHT6637 25.00 D016-5 15.00 H930 14.00 HE73127 20.00 D016-5 15.00 H930 HE7317 2.00 PHT6637 25.00 D0108-15 13.00 H930 HE7317 1.00 PHT6377 1.00 PHT6377 1.00 B13278 1.00 B13278 1.00 B13078 2.00 B1064-2 1.00 H930 1.50 HE73177 2.00 B10143 1.00 B13077 1.00 B13077 1.00 B13077					PACTO ENERTY AND			
99146 29.10 NEP475 3.10 NES7835 5.70 D0102-5 10.00 99389 7.23 NE4767 3.16 NE643602-4 0.00 D0113-3 10.00 99380 7.23 NE4777 20.00 NE643602-4 0.00 D0113-3 10.00 99230 7.33 NE503 6.00 PT3127A 5.00 D0114-5 15.00 99240 1.53 NE503 6.00 PT3127A 5.00 D0104-5 15.00 99240 1.54 NE5131 2.00 PT3127A 5.00 D0104-5 1.00 99740 2.490 NE5131 2.00 PT3127A 5.00 D0104-5 1.00 99753 1.60 NE533 3.45 PT3127A 2.00 D0104-2 1.00 99754 1.50 NE6353 1.76 PT3127A 2.00 D0104-2 1.00 99754 1.50 NE6353 1.60 PT3127A 2.00 D0103 1.00								
M9380 7.45 MEVA71 20.00 NE64480 (2) 94.00 SUD15-3 10.00 M9381 2.20 MEVA91 2.3.00 NE773456 2.30 SUD15-3 10.00 M9381 2.23 MEVA91 2.3.00 NE773456 2.30 SUD15-4 13.00 M9524 9.35 MES03 7.00 PT122A 2.00 SUD18-4 13.00 M9524 9.35 MES09 5.00 PT122A 2.00 SUD18-4 13.00 M9524 1.30 MES11 4.06 PT3127L 2.00 SUD18-5 13.00 M9530 1.40 MES31 1.40 PT3127L 2.00 SUD30-2 12.00 M9531 1.30 MES39 1.60 PT3127L 2.00 SUD40-2 2.00 M9531 1.00 MES39 1.60 PT3193 2.00 SUD40-2 2.00 M9531 1.00 MES436 1.00 PT3193 2.00 SUD4-2 2.00 <			Carl State of State o					
M9587 7.00 MERA92 23.00 ME7362E 100.00 BID164 15.00 M9223 5.39 ME7302 1.04 ME9230EE 100.00 BID164 15.00 M9223 7.39 ME7302 1.04 ME9230EE 100.00 BID164 15.00 M9235 1.40 ME9301 1.04 ME9230EE 100.00 BID164 15.00 M9235 1.40 ME9311 2.00 FT11270 20.00 BID164 11.00 M9440 27.90 ME7313 2.00 FT11270 20.00 BID265 11.00 M9440 27.90 ME7357 11.02 FT3197 7.80 BID4662 22.00 M9453 13.50 ME7643 25.00 FT4165E 25.00 BID466-2 10.00 M9513 20.00 ME7643 25.00 FT4165E 25.00 BID46-2 10.00 M9514 20.00 ME7643 25.00 FT41889 3.00 BID46-1								
M938 5.20 NEF502 1.60 NEF302 1.60 NEF302 1.60 M9323 7.33 NEF502 1.60 NEF302 2.300 NEF301 5.30 M933 7.33 NEF501 6.00 PET6637 2.300 SD1016-5 1.500 M933 7.30 NEF311 0.60 PT11270 3.00 SD1018-5 1.300 M933 1.60 MEF317 2.00 PT31270 3.00 SD1038-1 1.00 M933 1.60 MEF337 1.76 PT31270 3.00 SD1038-1 1.00 M9350 1.5.00 MEF357 1.76 PT3137 7.00 SD1042-2 1.00 M9351 2.00 MEF635 1.00 SD1042-1 1.00 NEF635 1.00 NEF635 1.00 M9352 2.00 MEF635 1.00 MEF635 2.00 SD1042-1 1.00 M9353 2.00 MEF635 3.03 PT41760 2.00 SD1042-1 1.00 M9353 0.00 MEF645 2.00 PT41750					the state of the second st			
M9623 7.95 NETSO3 6.00 FR1637 22.00 DD101+6 13.00 M9625 1.5.95 NETSO4 7.00 FT1127A 5.00 DD101+6 13.00 M9630 1.2.95 NETSO4 5.00 FT1127A 5.00 DD101+6 13.00 M9741 2.7.90 NETS15 2.00 FT1127A 5.00 DD102+1 10.00 M9755 1.60 NEF235 1.7.6 FT3194 20.00 DD102+1 10.00 M9780 5.5.0 NEF235 1.7.6 FT3194 20.00 DD104-6 10.00 M9861 1.2.00 NEF263 8.6.5 FT4176B 3.00 DD163-1 10.00 M9865 1.2.00 NEF263 8.6.5 FT4209 2.00 DD163-1 10.00 M9865 1.2.00 NEF263 1.5.00 FT4209 2.00 DD163-1 10.00 M9865 1.2.00 NEF263 1.5.00 DD163-1 10.00 10.00						A CONTRACTOR OF		
M9624 9-95 MEFS00 7.00 FT3127A 5.00 DD1018-7 13.00 M9630 14.00 MEFS01 10.66 FT3127A 5.00 DD1018-7 13.00 M9730 27.30 MEFS01 20.00 FT3127A 5.00 BD108-5 13.00 M9730 27.30 MEFS02 2.00 FT3127 20.00 BD1028-5 13.00 M9730 5.00 MEFS02 1.00 FT3127 20.00 BD1040-5 5.00 M9842 3.00 MEFS02 20.00 FT3127 7.00 BD1040-2 20.00 BD1040-2					E-202221452012511	Contract Contract		
M9623 14.09 MEFS1 10.00 PT31272 5.00 D1018-7 13.00 M9740 27.90 MEFS1 2.00 PT31272 20.00 D1018-75 13.00 M9741 27.90 MEFS1 2.00 PT31270 20.00 D1028 13.00 M9741 27.90 MEFS1 1.00 PT31270 20.00 D1028 13.00 M9743 1.00 MEFS3 1.00 PT31270 20.00 D10367 12.00 M9845 33.50 MEFS3 1.00 PT3137 7.80 D1040-4 1.00 M9845 1.3.00 MEFS4 2.00 PT41656 2.00 D1040-4 1.00 M9850 1.3.00 MEFS4 2.3.00 PT41576 2.00 D1043-1 1.00 M9851 2.0.00 MEFS4 3.3.51 PT41860 3.00 D1043-1 1.00 M9851 2.0.00 MEFS4 3.3.51 PT41860 3.00 D1037 1.00 M1500 1.00 MEFS4 3.3.50 PT41870 7.00							Part of the second s	
9930 14.00 ME7511 10.67 FT1127C 20.00 SD108-5 10.00 89741 27.90 ME7513 2.00 FT1127C 20.00 SD1030-5 10.00 89751 16.00 ME7537 11.00 FT1127C 20.00 SD1030-12 12.00 89337 11.00 ME7537 11.00 FT11373 20.00 SD1040-2 20.00 89348 35.00 ME7635 20.00 FT11577 7.80 SD1040-2 20.00 89350 12.50 ME7626 12.00 FT11570 25.00 SD1040-4 12.00 89351 20.00 ME7626 12.00 FT13570 20.00 SD1031-1 12.00 99363 4.50 ME7614 25.30 FT13277 20.00 SD1031-1 12.00 99365 10.00 ME7646 13.33 FT13277 20.00 SD1035-1 12.00 99365 10.00 ME7644 13.33 FT13277 20.00 SD1036-1 12.00 99365 10.00 ME7644 13.33 FT13								
MP741 27.90 NMF523 2.00 FT13272 2.00 ST0237 1.00 MP780 5.30 NMF533 1.76 PT134 20.00 ST0330 12.00 M9227 11.00 NMF537 11.00 PT1345 20.00 ST0330-2 12.00 M9243 33.00 NMF505 22.00 PT1317 24.00 ST0404-4 10.00 M9345 33.00 NMF528 24.00 PT1450 24.00 ST0404-4 10.00 M9365 4.25 NMF528 8.65 PT14160 25.00 ST0404-1 10.00 M9365 12.00 NMF641 25.00 PT4550 24.60 ST0437-1 10.00 M1500 12.00 NMF644 25.00 PT4512 20.00 ST0104-1 2.00 M1510 15.00 NMF644 25.00 ST047-1 2.00 ST0104-1 2.00 M1510 15.00 NMF644 4.60 PT4570 7.50 ST0570								
M9755 16-00 NB7523 3.43 PT1190 20.00 SD1030-2 12.00 M9327 11.00 NB7537 11.00 PT1313 20.00 SD1030-2 12.00 M9343 3.00 NB7635 20.00 PT1317 7.80 SD1040-2 20.00 M9351 20.00 NB7635 12.00 PT14166 23.00 SD1040-6 3.00 M9353 20.01 NB7645 12.00 PT141768 23.00 SD1040-6 3.00 M9365 6.23 MB7641 23.33 PT4209 23.00 SD1045-1 1.75 M9365 12.00 MB7646 27.60 PT3557 24.00 SD1033 4.00 M1550 10.00 MB7646 13.33 PT4577 20.00 SD1035 4.73 M1533 50.00 MB7641 13.00 PT4577 25.00 SD1074-1 18.00 M1530 10.00 MB7914 Lead 1.00 PT4577 25.00 SD1075-1 18.00 M1531 10.00 MB7914 Lead 1.								
M9780 5.50 NHESS3 1.76 PT1194 20.00 SD1030-2 1.20 M9848 35.00 NHEF05 20.00 PT3137 7.80 SD1040-4 5.00 M9850 13.50 NHEF018 25.00 PT41565 20.00 SD1040-4 10.00 M9851 20.00 NHEF018 25.00 PT414780 3.00 SD1041-4 10.00 M9850 4.33 NHEF041 25.30 PT41290 3.00 SD1041-1 12.00 M9950 15.00 NHEF041 25.30 PT4570 7.50 SD1037 10.00 M1550 10.00 NHEF044 27.60 PT4570 7.50 SD1037 10.00 M1550 10.00 NHEF043 15.00 PT4570 7.50 SD10366 15.50 M1551 15.00 NHEF043 25.00 SD1074-4 28.00 M15151 15.00 NHEF043 20.00 SD1074-6 4.00 M1617 8.43								
99846 35.00 MEPC05 20.00 PT3537 7.80 SD1040-4 10.00 99851 20.00 MEPC25 12.00 PT416b 25.00 SD1040-4 10.00 99850 8.50 MEPC23 8.65 12.00 PT417bb 25.00 SD1040-4 10.00 99867 2.80 MEFC23 3.45 PT4209 25.00 SD1043-1 12.00 M9968 4.90 MEFC44 27.60 PT4356 24.00 SD1043-1 12.00 M1500 10.00 MEF646 29.90 PT4577 20.00 SD1033 4.00 M15101 10.00 MEF646 24.90 PT4577 20.00 SD107-4 10.00 M15101 15.00 MEF643 31.33 PT4577 20.00 SD107-4 4.00 M18101 15.00 MEF944 4.600 PT4622 2.00 SD107-4 4.00 M18101 15.00 MEF9024 1.ad 1.00 PT579 25.00 SD107-4 4.00 M19433 1.80 MEF9024 2						20.00		
M9850 13.50 MRF618 25.00 PT4166E 20.00 BD100-6 5.00 M9850 8.23 MRF628 6.65 PT4186B 5.00 BD100-6 5.00 M9887 2.80 MRF628 6.65 PT4209(7565 25.00 BD1043-1 10.00 M9908 6.95 MRF641 27.60 PT550 7.60 BD1043-1 10.00 M1300 25.00 MRF646 29.90 PT4570 7.50 BD1033 4.00 M1301 16.00 MRF846 44.65 PT4612 5.00 BD1049-1 2.00 M11513 50.00 MRF831 10.00 PT6122 5.00 BD1074-5 28.00 M11614 10.00 MRF8914 46.00 PT6412 2.00 BD1074-5 28.00 M18101 15.00 MRF9013 1.ead 1.00 PT5512 4.70 BD1074-5 28.00 M18101 15.00 MRF9013 2.30 PT6708 2.50 <								
M9851 20.00 MRF626 12.00 PF4176b 23.00 BID434 12.00 M9887 2.80 MRF629 3.45 FY4209 23.00 BID43-1 10.00 M9987 2.80 MRF644 27.60 FY4556 24.60 BID43-1 10.00 M1500 12.00 MRF646 29.90 FY557 7.50 BID43-1 10.00 M1500 10.00 MRF646 29.90 FY557 7.50 BID43-1 10.00 M1510 10.00 MRF646 13.00 FY6572 7.50 BID43-1 10.00 M1511 10.00 MRF846 13.00 FY6572 3.00 BID74-2 18.00 M1111 15.00 MRF9914 46.00 FY7642 20.00 BID74-5 20.00 M11810 15.00 MRF9014 Lead 2.00 FY7642 25.00 BID77-6 4.00 M12375A 17.10 MRF90266 2.55 FY7670 25.00 BI								
M9987 2.80 MR7629 3.43 T*1209 25.00 SD104-1 10.00 M9955 12.00 MR7644 27.60 FT4556 27.60 SD104-1 20.00 M1550 15.00 MR7644 37.50 FT4577 20.00 SD104-1 20.00 M1552 50.00 MR7646 15.00 FT4577 20.00 SD1057 10.00 M1532 50.00 MR7816 15.00 FT4612 20.00 SD1074-4 28.00 M1614 10.00 MR7891 14.04 1.00 FT5512 4.70 SD1076 18.50 M1810 15.00 MR7901 14.04 2.00 FT5712 5.00 SD107-4 4.00 M1943 1.80 MR7901 14.04 7.60 FT612 25.00 SD107-4 4.00 M8000 1.15 MR7901/24.023.05 SD107-4 4.00 MR6012 25.00 SD108-7 7.50 M8000 1.50 MR7913 1		20.00	MRF626					
M9908 6.95 MR7641 25.00 PT4209C/5645 25.00 SD1045 2.70 MM1500 25.00 MR7646 29.90 FT4570 7.50 SD1033 4.00 MM1550 10.00 MR7646 29.90 FT4570 7.50 SD1053 4.00 MM1551 50.00 MR7641 25.00 PT4590 5.00 SD1054 4.75 MM1533 50.00 MR7623 20.00 PT4648 20.00 SD1074-2 18.00 MR1607 8.43 MR7824 45.00 PT4642 20.00 SD1074-2 28.00 MR1611 10.00 MR7904 14.00 PT6422 20.00 SD1074-4 4.00 MR2608 5.00 MR7904 2.30 PT6708 25.00 SD1074-4 4.00 MR4223 10.00 MR7905 2.55 PT6709 25.00 SD1080-8 4.00 MR423 1.01 MR7965 3.55 PT8510 15.00 SD1080-8							SD1043	12,00
M9965 12.00 MRF644 27.60 PT4556 24.60 SD1049-1 2.00 M1550 10.00 MRF648 33.35 PT4570 7.50 SD1057 10.00 M1552 50.00 MRF816 15.00 PT4512 20.00 SD1065 4.75 M1533 50.00 MRF823 20.00 PT4612 20.00 SD107A-2 18.00 M1614 10.00 MRF904 4.60 PT4642 20.00 SD107A-5 28.00 M1410 15.00 MRF901 A Lead 1.00 PT5532 4.70 SD107A 4.00 M14208 5.00 MRF901 A Lead 1.00 PT6708 22.00 SD107A-6 4.00 M13733 17.10 MRF904 2.30 PT6708 22.00 SD107A-6 4.00 M13733 17.10 MRF904 2.30 PT6708 22.00 SD108A-7 7.30 M14000 1.15 MRF904 2.30 PT6708 22.00 SD108A-7								
MN1500 25.00 MRF646 29.90 PT4570 7.50 SD1037 1.00 MN1552 50.00 MRF816 15.00 PT4590 5.00 SD1057 10.00 MN1552 50.00 MRF816 15.00 PT4590 5.00 SD1074-2 18.00 MN1607 8.43 MRF846 44.85 PT4628 20.00 SD107A-4 28.00 MN1610 15.00 MRF8914 46.00 PT542 25.00 SD107A-4 28.00 MN1810 15.00 MRF9013 Lead 2.00 PT5749 25.00 SD107A-4 4.00 MN2375A 17.10 MRF9028 18.40 PT6619 20.00 SD108A-7 7.50 MM6006 2.30 MRF903 2.35 PT810 13.00 SD108A-8 6.00 MM6006 2.30 MRF904 3.35 PT810 13.00 SD108A-8 6.00 MM6006 2.30 MRF904 3.2.35 PT830 2.00 <t< td=""><td></td><td></td><td></td><td></td><td></td><td></td><td></td><td></td></t<>								
MN1552 50.00 MKP816 15.00 PT4590 5.00 SD1065 4.75 MN1607 8.45 MKF846 44.85 PT4628 20.00 SD107A-2 28.00 MN1611 15.00 MKF894 46.00 PT4642 20.00 SD107A-4 28.00 MN1810 15.00 MKF9013 Lead 1.00 PT5532 4.70 SD107A-4 4.00 MN1943 1.80 MKF9014 Lead 2.00 SD107A-4 4.00 MN2028 5.00 MKF9027058 2.50 SD107A-6 4.00 MN3375A 17.10 MKF9028 18.40 PT6512 2.00 SD108A-7 7.50 MN8006 1.33 MKF905 2.55 PT6708 2.500 SD108A-8 6.00 MN8006 1.30 MKF905 2.55 PT6708 2.00 SD108A-8 6.00 MN8011 2.50 MKR104 3.5 PT8718 1.500 SD108A-8 6.00 MK				29.90	PT4570	7.50	SD1053	4,00
MM1553 50.00 MKPE23 20.00 PT4612 20.00 SD1078-2 15.00 MM1614 10.00 MKP892 35.50 PT4640 20.00 SD1078-2 15.00 MM1810 15.00 MKP892 35.50 PT4640 20.00 SD1078-2 25.00 MM1943 1.80 MKP901 3 Lead 1.00 PT5532 4.70 SD1078-6 4.00 MM2608 5.00 MKP902/2N6603AN 15.00 PT6712 25.00 SD1077-6 4.00 MM4429 10.00 MKP904 2.30 PT6708 25.00 SD1078-6 24.00 MM6006 2.30 MKP111 2.50 PT6720 25.00 SD1080-7 7.50 MM6001 2.50 MKP1665 2.55 PT6720 25.00 SD1080-7 7.50 MM6011 25.00 MKP164 31.05 FT8543 25.00 SD1080-7 7.50 MK6114 10.50 MKP104 31.05 FT6720 25.0								
MNIGO7 8.45 MEREA6 44.85 PT4628 20.00 SD107-2-4 28.00 MNIB10 15.00 MERE94 46.00 PT4640 20.00 SD107-4-4 28.00 MNIB10 15.00 MERE901 1.ead 2.00 PT5632 4.70 SD107-4 4.00 MM2508 5.00 MERE901 1.ead 2.00 PT5612 25.00 SD1077-4 4.00 MM3375A 17.10 MERP901 2.30 PT6708 25.00 SD1077-6 4.00 MM4000 1.15 MEP905 2.55 PT6709 25.00 SD1080-7 6.00 MM8000 1.15 MEP905 2.55 PT8124 25.00 SD1080-7 6.00 MM8011 25.00 MEP905 2.55 PT8124 5.00 SD1080-7 6.00 MM8011 25.00 MEP905 2.50 SD1080-7 6.00 MM8011 25.00 MEP100MA 32.77 PT8633 25.00 SD1080-7								
MH1810 15.00 MKF894 46.00 PT4642 20.00 SD1074-5 22.00 MH1943 1.80 MKF9014 1.40 PT5743 25.00 SD1077-4 4.00 MM23058 17.10 MKF9014 12.00 PT5749 25.00 SD1077-4 4.00 MM3375A 17.10 MKF9028 18.40 PT6612 25.00 SD1077-6 4.00 MM4000 1.15 MKF905 2.35 PT6708 25.00 SD1087-6 2.00 MM8006 1.30 MKF9018 2.50 PT6709 25.00 SD1088-7 6.00 MM8011 25.00 MKF905 2.55 PT8124 25.00 SD1088-8 2.00 MK2023-1.5 0.50 MKF100MA 32.77 PT8633 25.00 SD1088-2 2.00 MK7134 10.50 MKF100MA 32.77 PT8639 25.00 SD1089-5 1.00 MK7228 16.00 MKF2001 41.74 PT8633 25.00 SD	MM1607	8.45	MRF846	44.85	PT4628	20.00	SD1074-2	
MH1810 15.00 NEF901 3 Lead 1.00 PT532 4.70 SD107 4.60 MH2608 5.00 NEF902/2N6603JAN 15.00 PT6612 25.00 SD107-4 4.00 MH4429 10.00 MEF902 18.40 PT6619 25.00 SD107-4 4.00 MH4429 10.00 MEF901 2.55 PT6709 25.00 SD107-6 4.00 MH8006 2.30 MEF911 2.55 PT6709 25.00 SD108-6 6.00 MH8011 1.01 MEF965 2.55 PT8324 15.00 SD108-8 6.00 MER134 16.50 MEF100A4 31.77 PT8609 25.00 SD108-5 15.00 MER144 10.50 MEF100A4 31.77 PT8609 25.00 SD108-5 15.00 MER124 10.50 MEF2001 41.74 PT8633 25.00 SD108-5 15.00 MER212 16.10 MEF2001 42.10 PT8703 25.00 SD10								
MM1943 1.80 MRF901 4 Lead 2.00 PT5719 25.00 SD1077- 4.00 MM3375A 17.10 MRF902B 18.40 PT6619 20.00 SD1077-6 4.00 MM4020 1.10 MRF902B 2.30 PT6708 25.00 SD1078-6 24.00 MM8000 1.15 MRF905 2.55 PT6709 25.00 SD1080-7 7.50 MM8011 25.00 MRF911 2.55 PT6720 25.00 SD1080-9 3.00 MRF013 1.6.00 MRF9201 4.1.74 PT8549 25.00 SD1081-8 6.00 MR2023-1.5 42.50 MRF1004M 31.05 PT8549 25.00 SD1088-8 22.00 MR714 15.00 MRF104 31.05 PT8549 25.00 SD1088-8 22.00 MRF121 15.00 MRF201 4.74 PT8659 25.00 SD1088-8 22.00 MRF212 16.10 MRF2017 24.00 PT8679 25.00								
NH3375A 17.10 MRP902B 18.40 PT619 20.00 SD1075 4.00 NH8000 1.15 MRP905 2.30 PT6708 25.00 SD1076 24.00 NH8000 1.15 MRP905 2.35 PT6709 25.00 SD1080-7 7.30 NH8011 25.00 MRP966 3.35 PT8510 15.00 SD1080-9 3.00 NR20223-1.5 42.50 MRP100MA 32.77 PT8609 25.00 SD1084 8.00 MR2136 16.05 MRP104M 31.05 PT8533 25.00 SD1084-8 22.00 MRP134 10.50 MRP104M 31.05 PT8579 25.00 SD1084-5 15.00 MRP124 10.50 MRP1776 24.00 PT8799 25.00 SD1084-5 15.00 MR7223 13.00 MSC1821-3 125.00 PT87979 25.00 SD1094-15.00 15.00 MR7231 10.00 MSC22301 39.00 PT8772 25.00			MRF901 4 Lead					
NN4429 10.00 NRF904 2.30 PT6708 25.00 BD1078-0 24.00 NM8006 2.30 NRF905 2.35 PT6709 25.00 BD1078-0 24.00 MM8006 2.30 NRF901 2.50 SD1080-9 3.00 MR12023-1.5 42.50 NRF966 2.55 PT8510 15.00 SD1080-9 3.00 MR1214 1.00 NRF9064 3.25 PT8509 25.00 SD1088 822.00 MR136 16.00 NRF2001 41.74 PT8639 25.00 SD1088-8 22.00 MRF110 Stoo MRF2001 41.74 PT8639 25.00 SD1089-5 15.00 MRF208 11.50 MRF2005 54.97 PT8639 25.00 SD1089-5 15.00 MRF224 13.00 MSC1821-3 125.00 PT8792 20.00 SD1095 15.00 MRF223 13.00 MSC1821-3 125.00 PT8792 25.00 SD1109-5 15.00								
NM8000 1.15 MRF905 2.55 PT6769 25.00 BD180-7 7.50 MM8011 25.00 MRF911 2.50 PT6720 25.00 SD1880-8 6.00 MF9U31 1.01 MRF965 2.55 PT8510 15.00 SD1880-8 6.00 MR7131 1.01 MRF966 3.55 PT8524 25.00 SD1884 8.00 MR7134 10.50 MRF1000MA 32.77 PT8633 25.00 SD1888 22.00 MR7134 10.50 MRF2005 54.97 PT8659 25.00 SD1088-5 15.00 MR7212 16.10 MRF2001 41.74 PT8659 25.00 SD1099-5 15.00 MR7212 16.10 MRF2001 24.00 PT8708 20.00 SD1099-5 15.00 MR7223 13.00 MSC1821-10 225.00 PT877 29.00 SD1099-5 15.00 MR7231 10.00 MSC2170-12 225.00 SD1110 5.00 SD1								
MM8006 2.30 MEP911 2.50 PT6720 25.00 SD1080-8 6.00 MPSU31 1.01 MRP655 2.55 PT8510 15.00 SD1080-8 6.00 MR2023-1.5 4.2.50 MRF1000MA 32.77 PT8603 25.00 SD1087 15.00 MR7134 10.50 MRF2001 41.74 PT8639 25.00 SD1088-8 22.00 MR7136 16.00 MRF2001 41.74 PT8639 25.00 SD1088-5 15.00 MR7228 11.50 MRF716 24.00 PT879 25.00 SD1090 15.00 MR7221 10.00 MSC1720-12 225.00 PT879 20.00 SD1094 15.00 MR7223 13.00 MSC1821-3 125.00 PT8727 29.00 SD1094 15.00 MR7232 12.00 MSC2010 30.00 PT8727 29.00 SD1109-1 16.00 MR7233 13.50 MSC2010 30.00 PT8727 2.00 <	MM8000	1.15						
MFSU31 1.01 MRF966 3.55 FT8524 25.00 SD1084 8.00 MR2136 10.50 MRF1000MA 32.77 FT8609 25.00 SD1084 8.00 MRF134 10.50 MRF1004H 31.03 FT8633 25.00 SD1088 22.00 MRF136 16.00 MRF2001 41.74 FT8659 25.00 SD1089-5 15.00 MRF2171 35.00 MRF2005 54.97 FT8659 25.00 SD1099-5 15.00 MRF221 10.00 MRF2005 24.00 PT8679 20.00 SD1094 15.00 MRF221 10.00 MSC1720-12 225.00 PT8708 20.00 SD1095 15.00 MRF223 3.45 MSC201 30.00 PT8727 20.00 SD1096-1 30.00 MRF230 2.00 MSC1821-3 125.00 PT8727 25.00 SD1115-3 7.50 MRF231 10.00 MSC2010 39.00 PT8742 25.00 SD1115-3 7.50 MRF232 1.27 MSC3001 35.00 <t< td=""><td></td><td></td><td></td><td></td><td></td><td></td><td></td><td>6.00</td></t<>								6.00
MR22023-1.5 42.50 MRF1000MA 32.77 PT8603 25.00 SD1087 15.00 MRF136 16.00 MRF2001 41.74 PT8633 25.00 SD1088-8 22.00 MRF171 35.00 MRF2005 54.97 PT8659 25.00 SD1089-5 15.00 MRF212 16.10 MRF8004 2.10 PT8709 20.00 SD1094 15.00 MRF221 16.10 MRF8004 2.10 PT8709 20.00 SD1095 15.00 MRF223 13.00 MSC1821-3 125.00 PT8717 29.00 SD1096-1 30.00 MRF231 10.00 MSC1821-10 22.00 PT8712 29.00 SD1098-1 30.00 MRF231 10.00 MSC2011 30.00 PT8742 19.10 SD1115-2 7.50 MRF232 12.07 MSC2021 93.00 PT8783 25.00 SD1115-2 7.50 MRF231 10.00 MSC2202 POR PT9702 25.00 SD1115-7 7.10 MRF233 17.25 MSC3001 38.00 <td></td> <td></td> <td></td> <td></td> <td></td> <td></td> <td></td> <td></td>								
MRF134 10.50 MRF2001 41.74 PT8633 25.00 SD1088 22.00 MRF171 35.00 MRF2005 54.97 PT8659 25.00 SD1088-8 22.00 MRF171 35.00 MRF2064 2.10 PT8679 25.00 SD1089-5 15.00 MRF212 16.10 MRF8004 2.10 PT8708 20.00 SD1094 15.00 MRF223 13.00 MSC1821-3 125.00 PT8709 20.00 SD1098-1 30.00 MRF230 2.00 MSC1821-3 125.00 PT8712 29.00 SD1109 18.00 MRF231 10.00 MSC221-10 245.00 PT8742 19.10 SD1115-7 7.50 MRF337 3.15 MSC3001 36.00 PT9702 25.00 SD1115-7 7.10 MRF238 13.60 MSC3001 36.00 PT9703 16.50 SD1114 5.00 MRF239 17.25 MSC3001 36.00 PT9793 16.50 SD1114 5.00 MRF239 17.25 MSC3001 700 <td< td=""><td>MRA2023-1.5</td><td>42.50</td><td></td><td></td><td></td><td></td><td></td><td></td></td<>	MRA2023-1.5	42.50						
NRF171 35.00 MRF2005 54.97 PT8659 25.00 SD1089-5 15.00 NRF208 11.50 MRF2044 24.00 PT8679 25.00 SD1090 15.00 NRF212 16.10 MRF2044 2.10 PT8708 20.00 SD1094 15.00 NRF223 13.00 MSC1821-3 125.00 PT877 29.00 SD1098-1 30.00 NRF230 2.00 MSC2010 30.00 PT8747 25.00 SD1115-2 7.50 NRF231 10.00 MSC2302 POR PT9700 25.00 SD1115-7 7.50 NRF233 12.07 MSC3001 38.00 PT9783 16.50 SD1118 22.00 NRF234 13.80 MSC3001 38.00 PT9783 16.50 SD1118 22.00 NRF245 35.65 MSC7002 POR PT9790 25.00 SD1118 22.00 NRF245 35.65 MSC7001 POR PT9793 56.00 SD1114 <td></td> <td></td> <td></td> <td></td> <td></td> <td>25.00</td> <td></td> <td></td>						25.00		
MRF208 11.50 MRF5176 24.00 PT8679 25.00 SD1090 15.00 MRF212 16.10 MRF8004 2.10 PT8708 20.00 SD1091 15.00 MRF213 10.00 MSC1720-12 225.00 PT8709 20.00 SD1095 15.00 MRF213 13.00 MSC1821-3 125.00 PT8727 29.00 SD1098-1 30.00 MRF230 2.00 MSC1821-3 125.00 PT8742 19.10 SD1109 18.00 MRF231 10.00 MSC22010 93.00 PT8747 25.00 SD1115-3 7.50 MRF231 10.00 MSC2021 POR PT9702 25.00 SD1115-7 2.10 MRF237 3.15 MSC3001 36.00 PT9783 16.50 SD1118 22.00 MRF247 31.00 MSC3001 36.00 PT9783 16.00 SD1118-3 2.10 MRF245 35.65 MSC3001 10.00 PT3183 20.00 <t< td=""><td></td><td></td><td></td><td></td><td></td><td></td><td></td><td></td></t<>								
MKF212 16.10 MRF8004 2.10 PT8708 20.00 SD1094 15.00 MKF223 13.00 MSC1720-12 225.00 PT8709 20.00 SD1095 15.00 MKF224 13.50 MSC1720-12 225.00 PT8727 29.00 SD1098-1 30.00 MKF224 13.50 MSC1821-10 225.00 PT8742 19.10 SD1109 5.00 MKF230 2.00 MSC2010 93.00 PT8742 25.00 SD1115-2 7.50 MKF231 10.00 MSC2302 POR PT9700 25.00 SD1115 7.50 MKF239 17.25 MSC3001 36.00 PT9783 16.50 SD1118 22.00 MKF247 31.00 MSC3001 70R PT9790 56.00 SD1132-1 15.00 MKF243 15.65 MSC73001 POR PT9790 56.00 SD1132-1 15.00 MKF313 11.15 MSC80064 35.00 PT31083 20.00 SD1132-1 15.00 MKF315 28.66 MSC80099 3.00								
MRF223 13.00 MSC1821-3 125.00 PT8727 29.00 SD1096-1 30.00 MRF224 13.50 MSC1821-10 225.00 PT8731 25.00 SD1096-1 30.00 MRF230 2.00 MSC2010 93.00 PT8742 19.10 SD1096-1 30.00 MRF231 10.00 MSC2223-10 245.00 PT8828 25.00 SD1115-3 7.50 MRF232 12.07 MSC3001 38.00 PT9700 25.00 SD1116 5.00 MRF233 13.80 MSC3001 38.00 PT9783 16.50 SD1118 22.00 MRF239 17.25 MSC7202 POR PT9784 32.70 SD1118 22.00 MRF247 31.00 MSC80064 35.00 PT31083 20.00 SD1132-4 12.00 MRF304 36.00 MSC80091 10.00 PT31083 20.00 SD1132-4 12.00 MRF313 11.15 MSC80758 POR RE3754 25.00 SD1134-1 2.50 MRF314 29.21 MSC80758 POR <td></td> <td></td> <td>1 PM/SERIES/FERIES/F</td> <td></td> <td></td> <td></td> <td>SD1094</td> <td></td>			1 PM/SERIES/FERIES/F				SD1094	
MRF224 13.50 MSC1821-10 225.00 PT8731 25.00 SD1100 5.00 MRF227 3.45 MSC2001 30.00 PT8742 19.10 SD1109 18.00 MRF231 10.00 MSC2210 93.00 PT8787 25.00 SD1115-7 7.50 MRF231 10.00 MSC2223-10 245.00 PT8783 25.00 SD1115-7 2.10 MRF232 12.07 MSC3000 35.00 PT9700 25.00 SD1115 3.500 MRF233 15.80 MSC3001 38.00 PT9783 16.50 SD1118 22.00 MRF245 35.65 MSC73001 POR PT9790 56.00 SD1124 50.00 MRF247 31.00 MSC80064 35.00 PT31083 20.00 SD1132-1 15.00 MRF306 50.00 MSC80091 10.00 PT31083 20.00 SD1133-1 15.00 MRF314 29.21 MSC80053 POR RE3754 25.00 SD1134-1 2.50 MRF315 28.46 MSC82011 33.00				10.07.2.7.2.15				
MRT227 3.45 MSC2001 30.00 PT8742 19.10 SD1109 18.00 MRT230 2.00 MSC2010 93.00 PT8787 25.00 SD1115-2 7.50 MRT231 10.00 MSC2202-10 245.00 PT8828 25.00 SD1115-7 7.10 MRT232 12.07 MSC2000 35.00 PT9700 25.00 SD1116 5.00 MRT238 13.80 MSC3001 36.00 PT9702 25.00 SD1118 22.00 MRT239 17.25 MSC7001 POR PT9784 32.70 SD1119 5.00 MRT247 31.00 MSC80064 35.00 PT9780 26.00 SD1132-1 15.00 MR7304 36.00 MSC80091 10.00 PT31682 20.00 SD1132-1 15.00 MR7313 11.15 MSC80593 POR RE3754 25.00 SD1134-1 25.00 MR7314 29.21 MSC80758 POR RE3759 25.00 SD1134-1 2.00 MR7315 28.86 MSC8201 33.00								
MRF231 10.00 MSC2223-10 245.00 PT8828 25.00 SD1115-3 7.50 MR7232 12.07 MSC2302 POR PT9700 25.00 SD1115-7 2.10 MR7237 3.15 MSC3000 35.00 PT9702 25.00 SD1116 5.00 MR7238 13.80 MSC3001 38.00 PT9783 16.50 SD1118 22.00 MR7239 17.25 MSC72002 POR PT9784 32.70 SD1113-1 15.00 MR7245 35.65 MSC73001 POR PT97904 56.00 SD1132-1 15.00 MR7304 36.00 MSC80064 35.00 PT31083 20.00 SD1132-1 15.00 MR7313 11.15 MSC80064 35.00 PT31083 20.00 SD1132-1 15.00 MR7313 11.15 MSC80758 POR RB3789 25.00 SD1134-1 2.50 MR7316 55.43 MSC82014 33.00 RF85 17.50 SD1134-1 12.00 MR7412 18.00 MSC82030 33.00								
MRF232 12.07 MSC2302 POR PT9700 25.00 SD1115-7 2.10 MR7237 3.15 MSC3000 35.00 PT9702 25.00 SD1116 5.00 MR7238 13.80 MSC3001 38.00 PT9783 16.50 SD1118 22.00 MR7239 17.25 MSC72002 POR PT9784 32.70 SD1119 5.00 MR7247 31.00 MSC80064 35.00 PT31083 20.00 SD1132-4 15.00 MR7304 36.00 MSC80064 35.00 PT31083 20.00 SD1132-4 12.00 MR7313 11.15 MSC80099 3.00 PTX6680 20.00 SD1132-4 12.00 MR7314 29.21 MSC80758 POR RE3754 25.00 SD1134-1 2.00 MR7315 28.66 MSC2001 33.00 R785 17.50 SD1134-1 12.00 MR7317 63.94 MSC82014 33.00 S00-12 23.80 SD1135-1 10.25 MR7412 18.00 MSC83003 82.00 <t< td=""><td></td><td></td><td></td><td></td><td></td><td></td><td></td><td></td></t<>								
MRF237 3.15 MSC3000 35.00 PT9702 25.00 SD1116 5.00 MRF238 13.80 MSC3001 38.00 PT9783 16.50 SD1118 22.00 MRF239 17.25 MSC72002 POR PT9784 32.70 SD1119 5.00 MRF245 35.65 MSC73001 POR PT9790 56.00 SD1124 50.00 MRF304 36.00 MSC80064 35.00 PT3162 20.00 SD1132-1 15.00 MRF304 36.00 MSC80091 10.00 PT3162 20.00 SD1132-1 15.00 MRF315 11.15 MSC800593 POR RE3754 25.00 SD1134-1 10.00 MRF314 29.21 MSC80758 POR RE3789 25.00 SD1134-1 12.00 MRF316 55.43 MSC82014 33.00 RF85 17.50 SD1134-17 12.00 MRF317 63.94 MSC82030 33.00 SD0-12 23.80 SD1135-3 12.00 MRF412 18.00 MSC83005 70.00 <t< td=""><td></td><td></td><td></td><td></td><td></td><td></td><td></td><td></td></t<>								
MRF239 17.25 MSC72002 POR PT9784 32.70 SD1119 5.00 MRF245 35.65 MSC73001 POR PT9790 56.00 SD1124 50.00 MRF347 31.00 MSC80064 35.00 PT31083 20.00 SD1132-1 15.00 MRF306 50.00 MSC80091 10.00 PT31962 20.00 SD1132-4 12.00 MRF313 11.15 MSC80593 POR RE3754 25.00 SD1134-1 2.50 MRF314 29.21 MSC80758 POR RE3789 25.00 SD1134-1 2.50 MRF315 28.86 MSC8201 33.00 RF85 16.00 SD1134-4 12.00 MRF317 63.94 MSC82020M 130.00 RF110 21.00 SD1135-3 12.00 MRF412 18.00 MSC82030 33.00 S50-12 23.80 SD1135-3 12.00 MRF421 25.00 MSC83005 70.00 S3031 22.00 SD1144-4 12.00 MRF422 38.00 MSC83003 82.00						25.00		
MRF245 35.65 MSC73001 POR PT9790 56.00 SD1124 50.00 MRF247 31.00 MSC80064 35.00 PT31083 20.00 SD1132-1 15.00 MRF304 36.00 MSC80099 3.00 PT31962 20.00 SD1132-4 12.00 MRF315 11.15 MSC80593 POR RE3754 25.00 SD1134-1 2.50 MRF315 28.66 MSC82011 33.00 RF35 16.00 SD1134-1 2.50 MRF316 55.43 MSC82014 33.00 RF85 17.50 SD1134-1 12.00 MRF317 63.94 MSC82020M 130.00 RF85 17.50 SD1134-1 12.00 MRF412 18.00 MSC82030 33.00 S50-12 23.80 SD1135-3 12.00 MRF420 20.12 MSC83003 82.00 S3006 15.00 SD1136-2 12.50 MRF421 25.00 MSC83003 82.00 S3007 10.00 SD1136-2 12.50 MRF421 25.00 MSC8303 POR					1 1 2 9 2 5 2 5 3 5 4 0			
MRF247 31.00 MSC80064 35.00 PT31083 20.00 SD1132-1 15.00 MRF304 36.00 MSC80091 10.00 PT31962 20.00 SD1132-4 12.00 MRF305 50.00 MSC80099 3.00 PTX1682 20.00 SD1132-4 12.00 MRF313 11.15 MSC80593 POR RE3754 25.00 SD1134-1 2.50 MRF314 29.21 MSC80758 POR RE3789 25.00 SD1134-1 2.50 MRF315 28.86 MSC82014 33.00 RF35 16.00 SD1135-1 12.00 MRF317 63.94 MSC82014 33.00 RF85 17.50 SD1134-17 12.00 MRF412 18.00 MSC82030 33.00 S50-12 23.80 SD1135-3 12.00 MRF420 20.12 MSC83001 40.00 S3006 15.00 SD1134-1 10.00 MRF428 63.00 MSC83003 82.00 S3007 10.00 SD1136-2 12.50 MRF429 A12.50 MSC83005 70.00<								
MRF306 50.00 MSC80091 10.00 PT31962 20.00 SD1132-4 12.00 MRF306 50.00 MSC80099 3.00 PTX6680 20.00 SD1133 9.50 MRF313 11.15 MSC80593 POR RE3754 25.00 SD1134-1 2.50 MRF314 29.21 MSC80758 POR RE3789 25.00 SD1134-1 2.50 MRF316 55.43 MSC82001 33.00 RF35 16.00 SD1134-1 12.00 MRF316 55.43 MSC82014 33.00 RF85 17.50 SD1134-17 12.00 MRF317 63.94 MSC82030 33.00 S50-12 23.80 SD1135-3 12.00 MRF422 18.00 MSC82030 33.00 S50-12 23.80 SD1136-2 12.50 MRF421 25.00 MSC83003 82.00 S3006 15.00 SD1146 12.50 MRF422 38.00 MSC83003 82.00 S3031 22.00 SD1143-3 17.00 MRF427 17.25 MSC83003 POR	MRF247	31,00	MSC80064	35.00	PT31083			
MRF313 11.15 MSC80593 POR RE3754 25.00 SD1133-1 10.00 MRF314 29.21 MSC80758 POR RE3789 25.00 SD1134-1 2.50 MRF315 28.86 MSC82001 33.00 RF35 16.00 SD1134-1 2.50 MRF316 55.43 MSC82014 33.00 RF85 17.50 SD1134-17 12.00 MRF317 63.94 MSC82020M 130.00 RF110 21.00 SD1135-3 12.00 MRF412 18.00 MSC82030 33.00 S50-12 23.80 SD1136-2 12.50 MRF420 20.12 MSC83003 82.00 S3006 15.00 SD1136-2 12.50 MRF421 25.00 MSC83003 82.00 S3007 10.00 SD1143-1 10.00 MRF423 12.07 MSC83005 70.00 S3031 22.00 SD1143-1 10.00 MRF424 17.25 MSC83005 POR SCA3523 5.00 SD1143-1 10.00 MRF427 17.25 MSC8300 60.00			CONTRACTOR CONTRACTOR STATE				SD1132-4	12.00
MRF314 29.21 MSC80758 POR RE3789 25.00 SD1134-1 2.50 MRF315 28.86 MSC82001 33.00 RF35 16.00 SD1134-1 2.50 MRF316 55.43 MSC82014 33.00 RF85 17.50 SD1134-17 12.00 MRF317 63.94 MSC82020M 130.00 RF10 21.00 SD1134-17 12.00 MRF412 18.00 MSC82020M 130.00 RF110 21.00 SD1135-3 12.20 MRF420 20.12 MSC83001 40.00 S306 15.00 SD1136-12 12.50 MRF421 25.00 MSC83003 82.00 S3007 10.00 SD1136-12 12.50 MRF422 38.00 MSC83005 70.00 S3031 22.00 SD1143-1 10.00 MRF423 12.07 MSC83005 70.00 S3031 22.00 SD1143-3 17.00 MRF424 63.00 MSC8303 POR SCA3523 5.00 SD1144-4 4.00 MRF433 12.07 MSC84900 60.00								
MRF315 28.86 MSC82001 33.00 RF35 16.00 SD1134-4 12.00 MRF316 55.43 MSC82014 33.00 RF85 17.50 SD1134-17 12.00 MRF317 63.94 MSC82020M 130.00 RF110 21.00 SD1135 10.25 MRF412 18.00 MSC82030 33.00 S50-12 23.80 SD1135-3 12.00 MRF420 20.12 MSC83001 40.00 S3006 15.00 SD1136-2 12.50 MRF421 25.00 MSC83003 82.00 S3007 10.00 SD1143-1 10.00 MRF422 38.00 MSC83005 70.00 S3031 22.00 SD1143-1 10.00 MRF423 17.25 MSC83026 POR SCA3522 5.00 SD1143-3 17.00 MRF433 12.07 MSC83003 POR SCA3523 5.00 SD1144-4 4.00 MRF450/A 14.37 MT5126 25.00 SD1007 15.00 SD1145-5 15.00 MRF452/A 17.00 MT596(2N) 99.00 </td <td>MRF314</td> <td>29.21</td> <td></td> <td></td> <td></td> <td></td> <td></td> <td></td>	MRF314	29.21						
MRF317 63.94 MSC82020M 130.00 RF110 21.00 SD11357 10.25 MRF412 18.00 MSC82030 33.00 S50-12 23.80 SD1135-3 12.00 MRF420 20.12 MSC83001 40.00 S3006 15.00 SD1136-2 12.50 MRF421 25.00 MSC83003 82.00 S3007 10.00 SD1146-2 12.50 MRF422 38.00 MSC83005 70.00 S3031 22.00 SD1143-1 10.00 MRF427 17.25 MSC83026 POR SCA3522 5.00 SD1144-3 17.00 MRF433 12.07 MSC84900 60.00 SD45 5.00 SD1144 4.00 MRF450/A 14.37 MT5126 25.00 SD1004 15.00 SD1146 15.00 MRF452/A 17.00 MT596(2N) 99.00 SD1007 15.00 SD1145 15.00 MRF453/A 18.40 MT5768(2N) 95.00 SD1007-2 15.00 SD1200 1.50 MRF455/A 16.00 NE02136 2.00 </td <td></td> <td></td> <td></td> <td>100 X 11 X 20 X 20</td> <td></td> <td>16.00</td> <td>SD1134-4</td> <td>12.00</td>				100 X 11 X 20 X 20		16.00	SD1134-4	12.00
MRF412 18.00 MSC82030 33.00 S50-12 23.80 SD1135-3 12.00 MRF420 20.12 MSC83001 40.00 S3006 15.00 SD1136-2 12.50 MRF421 25.00 MSC83003 82.00 S3007 10.00 SD1136-2 12.50 MRF422 38.00 MSC83005 70.00 S3031 22.00 SD1143-1 10.00 MRF427 17.25 MSC83026 POR SCA3522 5.00 SD1143-3 17.00 MRF428 63.00 MSC8303 POR SCA3523 5.00 SD1144 4.00 MRF433 12.07 MSC84900 60.00 SD345 5.00 SD1145-5 15.00 MRF443 12.07 MSC84900 60.00 SD104 15.00 SD1145-5 15.00 MRF450/A 14.37 MT5126 25.00 SD1007 15.00 SD1147 15.00 MRF453/A 18.40 MT5768(2N) 95.00 SD1007-2 15.00 SD1189 24.00 MRF455/A 16.00 NE02136 2.00								
MRF420 20.12 MSC83001 40.00 \$3006 15.00 SD1136 12.50 MRF421 25.00 MSC83003 82.00 \$3007 10.00 SD1136-2 12.50 MRF422 38.00 MSC83005 70.00 \$3031 22.00 SD1143-1 10.00 MRF427 17.25 MSC83026 POR SCA3522 5.00 SD1143-3 17.00 MRF428 63.00 MSC8303 POR SCA3523 5.00 SD1144 4.00 MRF433 12.07 MSC84900 60.00 SD345 5.00 SD1145-5 15.00 MRF450/A 12.65 MT4150 14.40 SD445 5.00 SD1146 15.00 MRF450/A 14.37 MT5126 25.00 SD1004 15.00 SD1188 10.00 MRF453/A 18.40 MT5768(2N) 99.00 SD1007-2 15.00 SD1189 24.00 MRF453/A 18.40 MT5768(2N) 95.00 SD1007-2 15.00 SD1200 1.50 MRF455/A 16.00 NE02136 2.00	MRF412	18.00						
MRF421 25.00 MSC83003 82.00 S3007 10.00 SD1136-2 12.50 MRF422 38.00 MSC83005 70.00 S3031 22.00 SD1143-1 10.00 MRF427 17.25 MSC83026 POR SCA3522 5.00 SD1143-3 17.00 MRF428 63.00 MSC83303 POR SCA3523 5.00 SD1144 4.00 MRF433 12.07 MSC84900 60.00 SD345 5.00 SD1145-5 15.00 MRF449/A 12.65 MT4150 14.40 SD445 5.00 SD1146 15.00 MRF450/A 14.37 MT5126 25.00 SD1004 15.00 SD1147 15.00 MRF452/A 17.00 MT5596(2N) 99.00 SD1007 15.00 SD1188 10.00 MRF453/A 18.40 MT5768(2N) 95.00 SD1007-2 15.00 SD1200 1.50 MRF455/A 16.00 NE02136 2.00 SD1007-5 15.00 SD1201-2 15.00 MRF455/A 16.00 NE02136 2.00 <td></td> <td></td> <td>MSC83001</td> <td>40.00</td> <td>S3006</td> <td>15.00</td> <td></td> <td></td>			MSC83001	40.00	S3006	15.00		
MRF427 17.25 MSC83026 POR SCA3522 5.00 SD1143-3 17.00 MRF428 63.00 MSC83303 POR SCA3523 5.00 SD1143-3 17.00 MRF433 12.07 MSC84900 60.00 SD345 5.00 SD1145-5 15.00 MRF449/A 12.65 MT4150 14.40 SD445 5.00 SD1146 15.00 MRF450/A 14.37 MT5126 25.00 SD1004 15.00 SD1147 15.00 MRF452/A 17.00 MT5596(2N) 99.00 SD1007 15.00 SD1147 15.00 MRF453/A 18.40 MT5768(2N) 95.00 SD1007-2 15.00 SD1188 10.00 MRF455/A 16.00 NE02136 2.00 SD1007-4 15.00 SD1200 1.50 MRF455/A 16.00 NE02136 2.00 SD1007-5 15.00 SD1201-2 15.00 MRF455/A 16.00 NE02136 2.00 SD1007-5 15.00 SD1201-2 15.00 MRF455/A 16.00 NE02136								12.50
MRF428 63.00 MSC83303 POR SCA3523 5.00 SD1144 4.00 MRF433 12.07 MSC84900 60.00 SD345 5.00 SD1145-5 15.00 MRF449/A 12.65 MT4150 14.40 SD445 5.00 SD1146 15.00 MRF450/A 14.37 MT5126 25.00 SD1004 15.00 SD1147 15.00 MRF452/A 17.00 MT5596(2N) 99.00 SD1007 15.00 SD1147 15.00 MRF453/A 18.40 MT5768(2N) 95.00 SD1007-2 15.00 SD1188 10.00 MRF455/A 16.00 NE02136 2.00 SD1007-4 15.00 SD1200 1.50 MRF455/A 16.00 NE02136 2.00 SD1007-5 15.00 SD1201-2 15.00 MRF455/A 16.00 NE02136 2.00 SD1007-5 15.00 SD1201-2 15.00 MRF455/A 16.00 NE02136 2.00 SD1007-5 15.00 SD1201-2 15.00 MRF458/A MRF459/A MRF459/A								
MRF433 12.07 MSC84900 60.00 SD345 5.00 SD1145-5 15.00 MRF449/A 12.65 MT4150 14.40 SD445 5.00 SD1146 15.00 MRF450/A 14.37 MT5126 25.00 SD1004 15.00 SD1147 15.00 MRF452/A 17.00 MT5596(2N) 99.00 SD1007 15.00 SD1188 10.00 MRF453/A 18.40 MT5768(2N) 95.00 SD1007-2 15.00 SD1189 24.00 MRF455/A 16.00 NE02136 2.00 SD1007-4 15.00 SD1200 1.50 MRF455/A 16.00 NE02136 2.00 SD1007-5 15.00 SD1201-2 15.00 MRF455/A 16.00 NE02136 2.00 SD1007-5 15.00 SD1201-2 15.00 MRF455/A 16.00 NE02136 2.00 SD1007-5 15.00 SD1201-2 15.00 MSD1201-2 15.00 SD1007-5 15.00 SD1201-2 15.00 MSUBUS, and parts may be substituted with comparable parts MSACH Z CCCCCCCC	MRF428	63.00	MSC83303	POR	SCA3523			
MRF450/A 14.37 MT5126 25.00 SD1004 15.00 SD1147 15.00 MRF452/A 17.00 MT5596(2N) 99.00 SD1007 15.00 SD1188 10.00 MRF453/A 18.40 MT5768(2N) 95.00 SD1007-2 15.00 SD1189 24.00 MRF454/A 20.12 MT8762 25.00 SD1007-4 15.00 SD1200 1.50 MRF455/A 16.00 NE02136 2.00 SD1007-5 15.00 SD1201-2 15.00 MRF450/A 16.00 NE02136 2.00 SD1007-5 15.00 SD1201-2 15.00 MRF450/A 16.00 NE02136 2.00 SD1007-5 15.00 SD1201-2 15.00 MRF450/A 16.00 NE021	SALE FOR THE STORE		· · · · · · · · · · · · · · · · · · ·				SD1145-5	15.00
MRF452/A 17.00 MT5596(2N) 99.00 SD1007 15.00 SD1188 10.00 MRF453/A 18.40 MT5768(2N) 95.00 SD1007-2 15.00 SD1189 24.00 MRF454/A 20.12 MT8762 25.00 SD1007-4 15.00 SD1200 1.50 MRF455/A 16.00 NE02136 2.00 SD1007-5 15.00 SD1200 1.50 MRF455/A 16.00 NE02136 2.00 SD1007-5 15.00 SD1201-2 15.00 IFree Number "All parts may be new or surplus, and parts may be substituted with comparable parts "All parts may be new or surplus, and parts may be substituted with comparable parts MT40 SD1007-5 15.00 SD1201-2 15.00								
MRF453/A 18.40 MT5768(2N) 95.00 SD1007-2 15.00 SD1189 24.00 MRF454/A 20.12 MT8762 25.00 SD1007-4 15.00 SD1200 1.50 MRF455/A 16.00 NE02136 2.00 SD1007-5 15.00 SD1201-2 15.00 IFree Number "All parts may be new or surplus, and parts may be substituted with comparable parts "All parts may be new or substituted with comparable parts MRF455/A SD1201-2 15.00								
MRF455/A 16.00 NEO2136 2.00 SD1007-5 15.00 SD1201-2 15.00 I Free Number -528-0180 "All parts may be new of surplus, and parts may be substituted with comparable parts	MRF453/A	18.40	MT5768(2N)	95.00	SD1007-2	15.00		
I Free Number -528-0180 "All parts may be new or surplus, and parts may be substituted with comparable parts								
0-528-0180 substituted with comparable parts OVL L CECCLEOIG			ME02130	2.00	501007-5			
substituted with comparable parts					SM GH	7. 6	electi	roni
if we are out of stock of an item."	0-528-0180	SU	bstituted with comparable	parts				-6

-

RF Transistors (continued)


SD1202	\$10.00	5D1304-8	\$ 2.50	SD1451-2	\$15.00	SRF1427	\$50.00	SD1244H12	25.00	5D1410-8	21.00	SD1536-1	41.00	SRF2917	15.00
SD1212-	4.95	5D1305	3.00	SB1452	20,00	SRF1431	40,00	501262	15,00	SD1413-1	18,00	5015396	100.00	58F2918	15.00
SD1212-	11 4.95	5D1307	3.00	SD1452-4	24.00	SRF1834	40.00	SD1263	15.00	SD1416	28.00	SD1542H1	170.00	SRF2919	15.00
SD1212-		501308	3.00	SD145381	20.00	SRF2053-3	60.00	5D1263-1	15.00	SD1422-2	24.00	3D1544	26.00	SRF3071PF	50.00
SD1214-		SD1311	1.00	501454-1	48.00	SRF2092	50.00	30127Z	10,95	SD1428	24.00	SD1545	33,00	SS4006	25.00
501214-		501317	8,00	501477	35.00	SRF2147	22.00	SD1272-1	10.95	SD1428- 6084	12.00	SD1546#1	55.00	\$\$4152	15,00
SD1216	12.00	501319	2.50	501478	21.00	SRF2225	15.00	SD1272-2	10,95	501429-2	15,00	SD1561	79.00	TA7686	15.00
501219-		SD1345-6	5.00	\$01480	53,00	SRF2264	25.00	SD1272-4	10.95	SD1429-3	14,90	SD1574-1	6.95	TA8559	15.00
\$01219-		SD1347-1	1.00	501484	1.50	SRF2265	100.00	SD1278	13,75	581429-5	15.00	SD1575	6.95	TA8561	15.00
SD1219-		SD1365-1	2.50	SD1484+5	1.50	SRF2281	5.00	501278-1	13.75	501430	12,00	S¥4557	25.00	TA8562	15.00
SD1720	8.00	S01365-5	2,50	\$01484-6	1.50	SRF2371	15,00	SD1278-5	13.75	SD1430-7	18.00	SK3048	5,00	TA8563	15.00
SD1220-		501375	7.50	501484-7	1,50	SRF2347	50,00	SD1279+1	18,00	501434	28,00	\$1,501-59	15.00	TA8564	15.00
\$01220-	12-1-1-1-1-1-1-1-1-1-1-1-1-1-1-1-1-1-1-	501375-6	7.50	SD1488	22.85	SRF2356	38,00	SD1279-3	18.00	SD1434-5	28,00	SL501-173	15,00	TA8894	15.00
sb1222-		SD1379	15.00	5D1488-1	28.00	SRF2378	16.00	\$01281-2	8.00	SD1434-9	28,00	SM7714	5.00	TIS189	3.55
\$01222~		501380-1	1.00	SD1488-7	27,00	S8F2572	25.00	ED1283	10,00	SD1438	26.00	SEF117	15.00	TP312	2.50
SD1224-		SD1380-3	1.00	\$01488~8	28,00	SRF2584	40.00	501283-2	10.60	SD1441	56.00	SRF395	50.00	TF1014	5.00
S01225	18.00	501380-7	1.00	501499-1	36,00	SBF2597	25,00	SD1283-3	10.00	501442	15,00	SRF750	36.00	TP1028	15.00
SD1225-		501405	21.00	SD151183	75.00	SRF2741	40.00	SD1283+4	10.00	SD1444	3,25	SRF76/98	20.00	TRW3	5.00
5D1229-		SD1408	25,00	501520-2	18.00	SRF2747	40.00	501289-1	15,00	SD1444-8	3.25	SRF887K3	2.50	TXVF2201/HP	450.00
SD1229-		SD1409	18,00	SDI522-4	33.00	SRF2767H	40.00	SD1290-4	15,00	SD1444-9	3.25	SRF989K	15.00	V222-2	25.00
SD1232	4.00	SD1410	18,00	SD1528-1	24.00	SRF2821	25,00	501290-7	15.00	SD1446	4.03	SRF1005	50.00	VATOLE	20,00
501240-		SD1410-3	21.00	501528-3	34.00	SRF2822/2N6603	13.50	SD1300	1.25	SD1450-1	28,00	SRF1018	5.00	V415	5.00
SD1264-		SD1410-6	21.00	SD1530-2	38.00	SRF2857	20.00	SD1301-7	3.00	SD1451	15.00	SRF1074	50.00	1995	
STATES -	1. 1. 1. 1. 1. 1. 1. 1. 1. 1. 1. 1. 1. 1	and a reading of	- A. + 50 M			Here energy	P.44 8 6760	State and a line	11+ 114	and the second s		- manual of the state of the			


Relays

BNC To Banana Plug Coax Cable RG-58 36 inch or BNC to N Coax Cable RG-58 36 inch.

\$7.99 or 2 For \$13.99 or 10 For \$50.00

\$8.99 or 2 For \$15.99 or 10 For \$60.00





COAXIAL RELAY SWITCHES SPDT FXR Part # 300-11182

FXR Part # 300-11173

120Vac Type BNC DC to 4 GHz. FSN 5985-543-1225

\$39.99

120Vac Type BNC Same FSN 5985-543-1850

\$39.99

TERMS: DOMESTIC: Prepaid, C.O.D. or Credit Card FOREIGN Prepaid only, U.S. Funds, Money Order, or Cashier's Check Only.

C.O.D.' Acceptable by telephone or mail. Payment from customer will be by Cash, Money Order, or Cashier's Check. We are sorry but we cannot accept personal checks for C.O.D.'s. C.O.D.'s are shipped by air only and thru United Parcel Service.

CONFIRMING ORDERS: We would prefer that confirming orders not be sent after a telephone order has been placed. If company policy necessitates a confirming order, please mark "CONFIRMING" boldly on the order. If problems or duplicate shipments occur due to an order which is not properly marked, the customer will be held responsible for any charges incurred, plus a 15% restock charge on the returned parts.

CREDIT CARDS: We are now accepting MASTERCARD, VISA, AND AMERICAN EXPRESS

DATA SHEETS: When we have data sheets in stock on devices we will supply them with the order.

DEFECTIVE MATERIALS: All claims for detective materials must be made within 30 DAYS after receipt of the parcel. All claims must include the defective material (for testing purposes), a copy of our invoice, and a return authorization number which must be obtained prior to shipping the merchandise back to us. This can be obtained by calling (602) 242-8916 or sending us a postcard. Due to Manufacturer warranties we are unable to replace or issue credit on items which have been soldered to or have been altered in any way. All return items must be packed properly or it will void all warranties. We do not assume responsibility for shipping and handling charges incurred.

DELIVERY: Orders are usually shipped the same day they are placed or the next business day, unless we are out of stock on an item. The customer will be notified by post card if we are going to backorder the item. Our normal shipping method is UPS or U.S. Mail depending on size or the weight of the package. Test Equipment is shipped only by air and is freight collect, unless prior arrangements have been made and approved.

FOREIGN ORDERS: All foreign orders must be prepaid with a Cashier's Check, or Money Order made out in U.S. FUNDS ONLY. We are sorry but C.O.D. is not available to foreign countries and letters of oredit are unacceptable as a form of payment. Further information is available on request.

HOURS: Monday thru Friday 8:30 a.m. to 5:00 p.m. Saturdays 8:30 a.m. to 4:00 p.m.

INSURANCE: Please include 25¢ for each additional \$100.00 over \$100.00, UPS ONLY. All insured packages are shipped thru UPS only. If you wish to have it shipped through the post office there is a \$5.00 fee which is additional to the shipping, handling and insurance.

OPEN ACCOUNTS: We regret that we do not issue open accounts.

GH

2111 W. CAMELBACK ROAD

PHOENIX, ARIZONA 85015

ORDER FORMS: New order forms are included with each order for your convenience. Additional order forms are available on request

-48

electronics

PARTS: We reserve the right to substitute or replace any item with a part of equal or comparable specification.

POSTAGE: Minimum shipping and handling in the U.S., Canada, and Mexico is \$3.00 for ground ship-ments, all other countries is \$5.50. Air rates are available at the time of your order. All foreign orders please include 25% of the ordered amount for shipping and handling. C.O.D.'s are shipped AIR ONLY.

PREPAID ORDERS: Orders must be accompanied by a check.

PRICES: Prices are subject to change without notice.


PURCHASE ORDERS: We accept purchase orders only when they are accompanied by a check.

RESTOCK CHARGES: If parts are returned to MHZ ELECTRONICS, INC. due to customer error, the customer will be held responsible for all fees incurred and will be charged a 15% RESTOCK CHARGE with the remainder in CREDIT ONLY. The following must accompany any return; A copy of our invoice, return authorization number which must be obtained prior to shipping the merchandise back. Returns must be done within 10 DAYS of receipt of parcel. Return authorization numbers can be obtained by calling (602) 242-8916 or notifying us by post card. Return authorizations will not be given out on our 800 number.

SALES TAX: ARIZONA residents must add 6% sales tax, unless a signed ARIZONA resale tax card is currently on file with us. All orders placed by persons outside of ARIZONA, but delivered to per-sons in ARIZONA are subject to the 6% sales tax.

SHORTAGE OR DAMAGE: All claims for shortages or damages must be made within 5 DAYS of receipt of parcel. Claims must include a copy of our invoice, along with a return authorization number which can be obtained by contacting us at (602) 242-8916 or sending a post card. Authoriza-tions cannot be on our 800 number. All items must be properly packed. If items are not properly packed make sure to contact the carrier so that they can come out and inspect the package before It is returned to us. Customers which do not notify us within this time period will be held responsible for the entire order as we will consider the order complete.

OUR 800 NUMBER IS STRICTLY FOR ORDERS ONLY (800) 528-0180. INFORMATION CALLS ARE TAKEN ON (602) 242-8916 or (602) 242-3037.



"All parts may be new or surplus, and parts may be substituted with comparable parts if we are out of stock of an item."

For information call: (602) 242-3037

Toll Free Number 800-528-0180 (For orders only)

PRICES SUBJECT TO CHANGE WITHOUT NOTICE

See List of Advertisers on page 80

73 for Radio Amateurs . March, 1985 79

ADVERTISERS

*Please contact these advertisers directly. To receive full information from our advertisers please complete the postage-paid card.

R.S	No.	Page	R. 5
+	AEA/Advanced Electronic		99
	Applications		308
2	A5 ATV Magazine		304
*	ARS Electronics		269
20	All Electronics		352
*	Alden Electronics		*
*	Amateur Electronic Supply	25	31
333	Astatic Corp	and the second se	
*	Barker & Williamson		33
305	Barry Electronics		303
298	Bilal Co		123
*	Bill Ashby & Son		274
462			320
290	CMC Communications		*
111	CeCo Communications	65	*
•	Certified International		337
332	Coaxial Dynamics		273
14	Communications Concepts, Inc		•
15	Communications Specialists,		165
	Inc		*
280	Computer Trader		
*	Connect Systems, Inc		322
314			9
*	dataLOG		48
*	Dayton Hamvention		45
*	Deisenroth Mfg		*
328	Digital Instruments, Inc		54
*	EGE, Inc		*
*	Electronic Systems Consultants,		49
	Inc		51
325	Engineering Consulting		*
326	Engineering Consulting		
327	Engineering Consulting		138
22	Fair Radio Sales		254
a second			

R. S	. No.	Page
99	Faxscan	71
808	Flesher Corp	
304	Fox-Tango Corp	
269	GLB Electronics	
352	Grove Enterprises	71
	Hal Communications	
31	Hal-Tronix	
	Ham Radio Outlet	1
33	Hamtronics, NY	92, 93
303	Heath Co	81
123	Hustler, Inc	82
274	ICOM	Cov. II
320	ICOM	9
	International Radio, Inc	
	J.I.L. (J.I.C.LL.A. Corp.)	21
337	James Walter Satellite	24
273	Jan Crystals	
۰.	Joerg Klingenfuss Publications	
165		
١.	Kantronics	
к; 	Kenwood5,6	, Cov. IV
322	Larsen Antennas	
9	MFJ Enterprises	
48	MHz Electronics	
45	Madison Electronic Supply	
*	Maggiore Electronic Labs	
54	Magnum Distributors, Inc.	
*	Merrimac Satellite	
49	Micro Control Specialties	
51	Microlog Corp	
•	NCN Electronics	
•	Nth Digit Solutions	
138	Nampa Satellite Systems, Inc	
254	National Comm. Group	50

R.S	. No.	Page
412	Nemal Electronics	51
137	Nuts & Volts	43
*	P.C. Electronics	24
*	Precision Technology	51
277	RF Products	
61	Radio Amateur Callbook, Inc	
397	Radio World	
268	Ramsey Electronics	
338	Robot Research	83
500	73	
	Back Issues	
	Dealer Ad	
	Mailing List	
	Moving	
	Subscriptions1	
65	S-F Amateur Radio	
*	Satellite Television Magazine	
335	Sibex, Inc.	
154	Slep Electronics	
	Snobird Software	
68	Spectrum Communications	the second second
436	Spectrum International	
*	The Ham Station	
	The Metheny Corporation	
*	Transleteronic, Inc	
1	Twin Oaks Associates	
	Unity Electronics	
	Universal Electronics, Inc	
	University Micros	
	W9INN Antennas	
310		
	Westcom Engineering	41
83	Yaesu Electronics	. Cov. III

BOOKS, etc.

AMATEUR RADIO/ELECTRONIC TITLES

Catalog #	Item	Price
BK7307	Behind the Dial	\$4.95
CT7305	5 WPM Code Tape	4.95
CT7306	6 + WPM Code Tape	4.95
CT7313	13 + WPM Code Tape	
CT7320	20 + WPM Code Tape	4.95
CT7325	25 + WPM Code Tape	4.95
CT7394	Code Tapes (any four above)	15.95
BK7308	Contest Cookbook	5.95
BK7321	A Guide to Ham Radio	4.95
BK7322	Hobby Computers Are Here	2.49
BK7393	Living on a Shoestring	
BK7312	The Magic of Ham Radio	
BK7340	The New Hobby Computers	2.49
BK7383	The New Weather Satellite Handbook	
BK7310	Owner Repair of Radio Equipment	7.95
BK7302	Propagation Wizard's Handbook	6.95
BK7351	SSBThe Misunderstood Mode	5.50
BK7388	VHF Antenna Handbook	5.95
SG7357	Study Guide-Novice Class	
SG7358	Study Guide-General Class	6.95
CT7300	Novice Study Tapes (Set of 3)	
LB7360	Test Equip. Lib. V2—Audio Tester	1.95
BL7361	Test Equip. Lib. V3—Radio Equip	
LB7362	Test Equip. Lib. V4-IC Test Equip	1.95
LB7365	Test Equip. Lib. V0—Vols. 2,3,&4	4.95
BK7315	World Repeater Atlas	2.00

MICROCOMPUTER TITLES

Catalog #	Item	Price
BK7384	Annotated BASIC Vol. 1	\$10.95
BK7385	Annotated BASIC Vol. 2	10.95
BK7390	Inside Your Computer	12.97
BK7398	Introduction to TRS-80 Data Files	
BK7386	Kilobaud Klassroom	14.95
BK7404	Mach. Lang. Subroutines for CoCo	29.97
BK7400	Prog. for Electronic Circuit Design	14.95
CC740011	BK7400 with Apple disk	24.97
CC740012	BK7400 with IBM PC disk	
CC740013	BK7400 with TRS-80 disk	24.97
BK7388	The Selectric [™] Interface	12.97
BK7311	Some of the Best from Kilobaud	10.95
BK7394	TRS-80 as a Controller	
BK7395	TRS-80/Z80 Assembly Lang. Library	34.97
BK7382	Understanding & Prog. Microcomputers	

SHELF BOXES

Catalog #	Item	Price
BX1000	Shelf box-1	. \$2.00
BX1001	Shelf boxes—2-7 1	1.50 ea.
BX1002	Shelf boxes—8 and up 1	1.25 ea.

To Order:

SHIPPING AND HANDLING: \$1.50 for the first book. \$1.00 for each additional book for US delivery and foreign surface. \$10.00 per book for foreign airmail. Orders payable in US dollars only.

Itemize your order with payment or complete credit card information (include postage and handling) to: WG Books, ATTN. Retail Sales, Rte. 101 and Elm St., Peterborough, NH 03458.



October 1983 Fall antenna issue, packet hardware November 1983 Computers in the shack **December 1983** TVRO tips, repeater controller, easy

PC boards January 1984

Crosslink system, Apple drafting, coil winding

February 1984 Allband HF antenna, op-amp primer, FT-101 digital display

March 1984 Space Shuttle extravaganza

April 1984 Inside Dayton, easy signal monitor, four-band mobile whip

May 1984 Spring antenna issue-9 projects!

June 1984 Transistor tester, frequency counter, VIC-20 Morse July 1984

Dayton photo-journey, cordless phones, construction methods



August 1984 Two-tone tester, HW-101 mods, kW for 160

September 1984 V/UHF wattmeter, Timex RTTY system

October 1984 Fall antenna issue-9 skyhooks!

November 1984 Color Computer SSTV, TVI cure

December 1984 Touchtone data display, transistor tutor, line conditioner

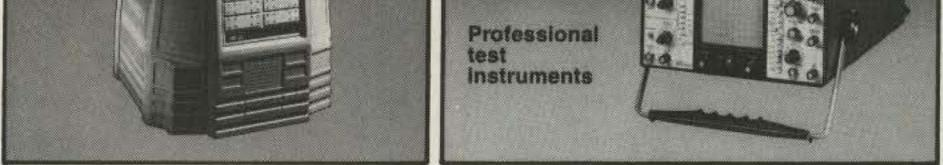
In each back issue, you'll also find our regular features as well as reviews and new product announcements.

Each back issue costs \$3.50 plus \$1.00 shipping and handling. On orders of 10 or more back issues, there is a flat \$7.50 shipping and handling fee. Send your check or money order to 73, Attn: Back Issue Orders, 80 Pine St., Peterborough, NH 03458.

Heathk

Hea





A trustworthy guide to what's new in electronics and computers.

For many years the illustrated Heathkit Catalog has been a guide to new and exciting kit products for people like you to build. To enjoy and learn from them, while saving money in the process. What sets the Heathkit Catalog apart is its range of high quality products and accurate information to help make your buying decisions easy. If you've never tried kitbuilding, you have an absorbing new experience in store as you create products you'll take pride in.

> Send for free catalog If coupon is missing, write Heath Company, Dept. 011-272, Benton Harbor, Michigan 49022

and l	Mail to: Heat Bent	th Company, De ton Harbor, Micl	pt. 011-272 higan 49022	
	Please send	me my FREE H	EATHKIT CAT	ALOG.
	Name			
	Address			
hkit	City	State	Zip	
Heath	Centers nationwide. C	also displayed, sold and sonsult telephone directory	white pages for location	on Operated
Company	by Veritechnology Electronics Corporation	ectronics Corporation, a w	white pages for location holly-owned subsidiated holly-owned subsidiated holly-owned holly	ry of Z CL-7

HUSTLER DELIVERS RELIABLE ALL BAND HF PERFORMANCE

Hustler's new 6-BTV sixband trap vertical fixed station antenna offers all band operation with unmatched convenience. The 6-BTV offers 10, 15, 20, 30, 40, and 75/80 meter coverage with excellent bandwidth and low VSWR. Its durable heavy gauge aluminum construction with fiberglass trap forms and stainless steel hardware ensures long reliability. Thirty meter kits (30-MTK) for 4-BTV and 5-BTV are also available.

SEMICONDUCTORS:

MRF-208	12.00	MHW-252	
MRF-240		MHW-710-1	61.00
MRF-247		MPSH-81	
MRF-309		MV2205	
MRF-422	41.40	78L08CP	
MRF-454	20.00	2N4401	
MRF-901	1.75	2N5190	
THE REPORT OF A DESCRIPTION OF A DESCRIP		Mixer	6.50
11			

P.C. BOARDS FOR MOTOROLA BULLETINS

AN-762	14.00		
EB-27A			
EB-63	14.00	EB-67	
KEMET CHIP	CAPACIT	ORS: 56 pf, 8	32 pf,
100 pf, 390 p	of, 470 pf		50 ea.
680 pf, 1000			
5600 pf, 680			
.33 µt	1.90 ea.	.68 µf	3.90 ea.

BROADBAND TRANSFORMERS PER MOTOROLA BULLETINS: AN-762, EB-27A, EB-63 UNDERWOOD/SEMCO METAL-CLAD MICA CAPACITORS: 5pf, 10pf, 15pf, 25pf, 30pf, 40pf, 56pf, 60pf, 68pf, 80pf, 91pf, 100pf, 200pf, 250pf, 390pf, 470pf, 1000pf We also carry a line of VHF, UHF amplifiers and ATV equipment. Call or write for our free catalog.







Cushcraft





82 73 for Radio Amateurs • March, 1985



YOU ALREADY OWN 75% OF A **COLOR VIDEO STATION**

It's true. With your transceiver, antenna, television set and audio tape recorder, you already have 75% of what's required to receive and send color video world-wide!



Add a ROBOT "Video Transceiver and your station is complete.

Thousands of amateur video operators around the world are exchanging beautiful color images every day. Whether your favorite mode is SSB or FM or AM-direct, via repeater or

satellite-you can join in the high-tech fun without modifying your present equipment. Just add a Robot to your station!

1		disatisfied for any reason, I can
	ROBOT	 1200C high resolution video 450C standard resolution \$7 400C upgrade kit \$395 More Information
		Name
	ROBOT RESEARCH, INC.	Address
	7591 Convoy Court	City
	San Diego, California 92111 Phone (619) 279-9430	
	-338	

Please send me the following Robot equipment. I understand that if I am return the unit and receive a full refund.

transceiver \$1295

Name	Call	
Address		_
City	Zip	_
Enclosed check or money	order \$	
	Exp. Date:	
	Exp. Date:	

NTERNATIONAL 73

Each month, 73 brings you ham-radio news from around the world. In this collection of reports from our foreign correspondents, we present the latest news in DX, contests, and events, as well as keep you abreast of the technical achievements of hams in other countries.

If you would like to contribute to your country's column, write to your country's correspondent or to 73 Magazine, Pine Street, Peterborough NH 03458, USA, Attn: Perry Donham KW1O.



AUSTRALIA

J. E. Joyce VK3YJ 44 Wren Street Altona 3018 Victoria Australia

After sending out some twenty-five letters to Division and Club Secretaries throughout Australia over the last twelve months, asking for information for this column, I was disappointed, to say the least, at receiving only five replies of which only two gave any information of use to this column.

teur Radio Group, shows how a small dedicated group of amateurs can assist the local community and, in turn, be assisted by that same community. There should be more of this type of community involvement in amateur radio as it can only benefit our hobby in the future.

A HISTORY OF THE GOLDFIELDS AMATEUR RADIO GROUP (Western Australia)

Originally known as the Kalgoorlie Repeater Group, the inaugural meeting was held on the 14th June, 1977, and the group was formed to maintain the previously established 2m repeater-VK6RAK-which was, and still is, located at the Hainault Gold Mine. The original office bearers were Lewis VK6ZGO, president, Doug VK6OR, secretary, and Tony VK6BV, treasurer. The decision to affiliate with the Western Australia Repeater Group was the first item on the agenda. There were approximately 10 members at this time, which was 100% of the amateur population.

The group was inactive between July, 1978, and June, 1981, due to work transfers. In June, 1981, the group was reformed, and the name was changed to the Goldfields Amateur Radio Group. The Kalgoorlie Repeater Group ceased to exist. The introduction of the Novice license resulted in an influx of new amateurs and a broadening spectrum of interests.

The office bearers at this time included two of the original group, Lewis VK6ZGO was reelected president and Bruce VK6ZKB, treasurer, and a relatively new amateur, Diana VK6KYL, was elected sec-



GARG, In October, 1984. Left to right: front row-Herb VK6KHC, Phil W60370 (SWL), Diane VK6KYL. Noel VK6ZAK; center row-Jim VK6ZMR, Warren (SWL), Martin (SWL), Bill VK6ZX, Roy VK6ET; back row—Rob VK6ZMB and Peter VK6PK.

ness of the increased tourist traffic in the Eastern Goldfields. At this time, the now aging beacon began to misbehave. The unit has proven to be unreliable and was taken off the air pending redesign or replacement when the time and funds are available. JOTA, 1981, saw the full complement of Scout and Guide groups in the area having a total of 5 stations operated by members of the group.


July, 1982, saw a difference of opinion with the local newspaper and a clarification over the misuse of the word ham, which resulted in a half-page article on the group and amateur radio with accompanying photographs. During this period, the idea for a local award was put forward. Members endorsed the idea wholeheartedly, and the name Hainault's Reward was chosen. In the forthcoming months, this idea was borne to fruition. Representatives of the group attended the A.G.M. of the Kalgoorlie "Boulder Tourist Bureau" to present our proposal for an award exemplifying the attractions of the Goldfields. A subtle suggestion for monetary assistance was made and proved more than successful. We now have one of the most sought-after local certificates available in Australia. Details of our certificate are included to whet your appetite.

Contacts to be 2-way SSB, CW, FM, or other recognized mode of transmission, no crossmode or crossband contacts except via satellite. All contacts endorsed mobile or portable to be made from the same call area.

1983 was a vintage year. VK6AGF (Australian Gold Fields) became a reality and the group commenced having its monthly meetings in the Theatrette at the Hainault Gold Mine. Our ungualified thanks to lan Moffatt, the owner of the mine (and now inaugural life member of the Tourist Bureau), for his complete support and cooperation in the establishment of the original repeater, the award, and permanent meeting place. VK6AGF was first activated at the annual Community Fair where we manned the Tourist Bureau stand and publicized the Goldfields on air and amateur radio to the general public. Fund-raising became a priority and the group made an exceptional effort to accomplish its aim of financial independence. Methods used included a battery drive and club T-shirts screenprinted with the club logo, courtesy of Gina, the wife of Barry VK6NBM (now VK6KIT). Our major money-raising effort was a weekend litter drive around the Kambalda (Western Mining) mine lease. The total monies raised from this effort alone exceeded \$400! Safety and security communications have been provided on some occasions for the local motorcycle club. The Kambalda 2m repeater (VK6RKB) is now close to being fully operational. The first site chosen was a hill overlooking the town of Kambalda where Western Mining had recently vacated a tower and radio hut. Unfortunately, this was later resumed by the company for exploration purposes. Nevertheless, this was a blessing in disguise, as the company then said we could choose any site we liked. Naturally, we looked for a high spot. The ideal site stood out like a sore thumb, or to be more preclse, a 30m (100 ft.) disused drilling rig. Power was the next problem. We noticed that the local TV translator, which was close by, had 3-phase power connected to it. With due disregard for the realities of life, we proceeded to write a letter to Western Mining requesting their cooperation in the erection and supply of singlephase power to the site. We were duly surprised and elated to discover that our request had been complied with and not only at no initial cost to us, but also all future power would be free.

The following letter from Diana Main VK6KYL, secretary of the Goldfields Amaretary.

1981 was a busy year for the group. The first inkling of a new repeater at Kambalda emerged with the growing aware-



VK6RKB Kambalda. The repeater is in the "thunderbox."

84 73 for Radio Amateurs • March, 1985

Hainault's Reward

From the Goldfields Amateur Radio Group of Western Australia. This award is available to all licensed amateurs and SWLs. All contacts made on or after January 1st, 1982, are valid.

Requirements: (a) VK/ZL-Work 5 resident Goldfields amateurs, including 2 GARG members within the 250-km radius of Kalgoorlie. This includes the town of Windarra. (b) Overseas-Work 3 resident Goldfields amateurs, including 1 GARG member within the 250-km radius of Kalgoorlie. This includes the town of Windarra. (c) Any one contact with the club station, VK6AGF, is an instant qualifier for the award.

Cost: (a) VK/ZL--\$3.00 (Australian) or equivalent, or 8 IRCs; (b) Overseas-\$4.00 (Australian) or equivalent, or 10 IRCs.

Application: QSLs are not needed, but a certified extract of your log signed by 2 other amateurs is necessary. Send your application to: The Award Manager, PO Box 463, Kalgoorlie, Western Australia, 6430.

All contacts to be made in accordance with the applicant's license requirements. No official GARG net contacts count.

At Last.

A microthin, synthesized, programmable, sub-audible tone encoder that fits inside the ICOM IC-2AT.

Need we say more?

\$2995




426 West Taft Avenue, Orange, CA 92667 800/854-0547 California: 714/998-3021 Is this the only repeater in the world to be housed in a thunderbox 30 meters above the ground? (To the uninitiated, a thunderbox is an outdoor toilet.)

The membership today includes satellite enthusiasts VK6ZMR and VK6ZMB, slow-scan from VK6ET, AMTOR from VK6PK and VK6ZX, low-band DX from VK6AS and VK6ZX, computing from VK6AKO, VK6NWS, and others, and, until recently, VK6ACF was our aeronautical medic (Royal Flying Doctor Service).

At present, the Goldfields boasts approximately 30 licensed Amateurs of whom about one third take an active interest in the group's activities.

POINT OF INTEREST

The West Australians (VK6) are now driving around with car number plates stating "W.A.—The Home of the America's Cup."



COLOMBIA

Abelardo (Lalo) Santos V. HK3EQJ PO Box 88937 Bogota 8 Colombia

NATIONAL VACCINATION CRUSADE

"A first step for Colombia, for its children, a giant step for children everywhere," said James P. Grant, UNICEF Executive Director.

The first of three massive national vaccination journeys in Colombia, with repercussions all over the world, took place June 23 (the second on July 28 and the third of this special health program on August 25, 1984). The Emergency Operations Committee of the LCRA was entrusted with this task, and its coordination was assigned to Armando Vargas HK3DPG, who gathered some forty volunteer colleagues provided with 2-meter hand-helds for mobile operation and two base stations, one manned by Oliverio HK3CQG and Atanacio HK3BBJ (located at the Santa Clara Hospital) and the second by Lalo HK3EQJ, at the Bosa Municipal Hospital.

Teams of doctors plus one coordinator (Dr. Hans Naihaus) were visiting from 0700 to 1700 all the vaccination posts in the wide area, providing advice, keeping the vaccine stocks replenished, supervising the statistical work, and, of course, giving the food and soft-drinks logistic support for everybody involved in the operation.

The 7390 Bogota District LCRA repeater was permanently manned and extremely busy during the whole day on the vaccination journeys. Spare sets and replacement batteries were provided on demand, and rotation of the operators took place without any difficulties.

Previous day meetings were held at the LCRA Headquarters and last-minute instructions were exchanged under the coordinator's scrutiny and in the light of suggestions made by the health authority's liaison officer, Dr. Jaime Rosas—who was so pleased and impressed with the radio amateurs' effective and smooth performance that he decided to become an amateur himself.

Dalia HK3JI also was there, working with the coordinator, and was immediately contacted by all the team communications officers (including Humberto HK3DHM, Alberto HK3FXE, German HK3HDT, and Gilberto HK3GRB when two boxes of sandwiches mysteriously disappeared precisely at the lunch time, and calm was returned to the hungry crowd when Jaime HK3GWM and Carlos HK3BFU relayed the orders given by the Supply Officer whereby chicken and hamburgers would replace the lost rations. The action went on and on all over the country; problems were unavoidable but promptly solved when the news was given to the proper authorities. An almost lost village in the jungles of Choco Province did not have any vaccination shots for its children due to not having received the supplies sent from Bogota. Well, the Co-Iombian President, Mr. Belisario Betancourt himself, ordered his personal helicopter to be immediately rushed to the spot.

with a wide smile, saying: "Sorry, I missed a turning!"



CYPRUS Aris Kaponides 5B4JE

PO Box 1723 Limassol Cyprus

With the coming of autumn and winter, quite a few Cyprus amateurs, both 5B4s and ZC4s, have been active on any band which had reasonable propagation. Some Cypriot amateurs are very active on RTTY, usually during the afternoons on 20m. On RTTY can be heard 5B4MC, 5B4IT, 5B4MD, 5B4OP, 5B4NG, 5B4CV, 5B4EP, and very soon 5B4OJ, 5B4OV, and 5B4JE hopefully will be also active on this mode with home-brew interfaces and terminal units.

Very recently a group of amateurs from the southern part of Cyprus formed a net on 28.500 MHz which meets on Mondays, Wednesdays, and Saturdays at 1800 UTC. The net was named by OM Andy ZC4HA the "Aphrodite Net," Cyprus having been known in ancient times as the birthplace of Aphrodite, goddess of love. On the net come up regularly Andy 5B4DN, Lucas 5B4BS, Nicos 5B4CV, Aris 5B4JE, and from the ZC4 side, Andy ZC4HA, Allan ZC4AB, and Jim ZC4JE. The whole group will welcome any breakers when the band opens from any part of the world. All the stations are equipped with beams, most of them home-brew, and if the band will open for the winter period we are sure that old Aphrodite will put up a fine show.

At the end of September we had the annual International Rothmanns Cyprus Rally. Many drivers from many countries took part, and the friends of this sport were focused on Cyprus for three days. Every year Cyprus radio amateurs help with the communications, using 2m, providing a very efficient service. The fellow in charge for the rally communications was Chris 5B4EI, a broadcast engineer, who did an excellent job. The club stations in Cyprus are operated once a week, and more members and friends are using them. The Limassol club obtained recently an FT-757GX transceiver by Yaesu, almost half-price through Telectronics Communications, Ltd., in Limassol, and all club members would like to thank them for their most generous gesture. We do hope that other firms will

follow their example. Club stations in small places like Cyprus need all the help they can get.

Another repeater was activated in October. This is a UHF repeater set up on Troodos mountain, and it covers most of the island. Neighboring countries should also be able to open it during summertime on tropo. It receives on 434.6 MHz and transmits on 439.6 MHz. Cyprus now has four VHF repeaters, R2, R4, R5, and R6 and the recent UHF one. Lots of visitors as well as local amateurs are keeping them very busy.

Christmas is coming soon—as I write this—and most of the amateurs and their friends will meet in Nicosia at their annual Christmas dance. New friendships and new acquaintances will be made and everybody will have an excellent time, thus showing amateur radio at its best.



FEDERAL REPUBLIC OF GERMANY

Hans J. Schalk DJ8BT Hammarskjold-Ring 174 D 6000 Frankfurt 50 Federal Republic of Germany

Up to now the facsimile mode in the Amateur Radio Service could be of little use. This is due to a small supply of those facsimile (FAX) machines and unreasonable prices. In the past two years, however, amateurs were able to obtain several surplus Telecopy machines. This situation caused an increased activity on all amateur bands.

Presently, there are over 30 FAX stations from eight European countries (DL, EA, F, G, HB, LA, LX, and OE) QRV and active on the shortwave bands. After the weekly FAX Bulletins or on the activity day (Wednesday 1600 to 2000 UTC), the FAX friends meet together on 80 or 20 meters. The FAX Bulletin schedules are Saturday, 1600 UTC, 3600 kHz, and Sunday, 0900 UTC, 14100 kHz (beaming USA). Additionally, the FAX Bulletin is transmitted on VHF and UHF in several regions of the Federal Republic of Germany, Transmissions contain the DL broadcast from DARC (Deutscher Amateur Radio Club) and the actual weather forecast chart (by DL5EJ) as well as the FAX Bulletin by DJ8BT. The FAX Bulletin is published monthly and contains news from the

This extraordinary event (with the economic help of UNICEF, WHO/PAHO, and UNDP) was organized by the Colombian Health Ministry based on a decision taken only on April 18 of this year. One can easily imagine the efforts made by all involved in order to meet the goals within the given dates. Eight hundred thousand Colombian children below four years old were immunized against five deadly diseases, namely, diptheria, polio, tetanus, pertussis, and measles.

To be present for the second vaccination journey, James P. Grant, the UNICEF executive director, came to Bogota the 27th of July. On arrival at El Dorado Airport, he commented to the world press waiting for his arrival: "The eyes of many around the world are on Colombia this summer—for example, 18 health experts from Upper Volta arrived here yesterday to observe your experience in Colombia." (Teams of observers from Ecuador, El Salvador, Haiti, and the Dominican Republic also were present.)

"In many ways, if you are as successful on the second and third of these national immunization days as the first, it is equal in importance to the first step that was taken on the moon, 15 years ago. You will remember when that first astronaut went to the moon, when he took his first step. This immunization program in Colombia is a first step for Colombia, for its children, a giant step for children everywhere."

The Colombian Radio Amateur League was requested by the Bogota D.E. Health Authorities to provide essential radio communications for the vaccination team covering the most needy, poverty-ridden inhabitants of the southwestern part of the capital city, where not even public telephones exist. The order was so hastily executed that when the team had landed with the vaccine and therefore the mission was accomplished—oops!! The pilot noticed that there was not enough fuel for the return flight. For this, a second flight was organized and the problem solved.

For the third vaccination journey, there were six hundred thousand more polio vaccine doses needed; the Argentine government came to the rescue, and their Health Ministry proceeded to air-ship the badly needed vaccine.

For the three vaccination dates, alphabetization teams from exclusive Northern Bogota's schools were assigned to help as vaccination assistants. The meeting place at dawn was at The Heroes Monument Square, with a short stopover at Santa Clara's Hospital for final instructions and delivery of health supplies entrusted to them. The transport arrangements were made for specially-hired intermunicipal buses. One of the drivers from the Boyaca Province was not at all familiar with the Bogota daredevil driving habits; he was stranded with his precious 50 pupil passengers and everybody at Santa Clara was panic stricken. After an extremely long hour of waiting, he finally showed up

Don't Miss HAM-DAY '85 March 24th!

86 73 for Radio Amateurs • March, 1985

Microlog Corp. has many different digital communication systems for commercial, maritime, military as well as amateur



radio service. We were the first to advertise an AMTOR terminal and we are one of the few ham radio manufacturers to supply "SITOR" equipment for the critical Maritime Telex System.

In testing various available AMTOR programs, we have found in some of them a very low tolerance for bit-rate timing error. Some programs "bomb" on as little as 2 parts in 10000 (0.02%) timing difference which is possible with computer crystal variations. This indicates an inability to adequately perform "bit synchronization"* in their decoding algorithms. This is totally apart from the necessary master/slave timing lock in AMTOR and operates to "fine tune" the individual 10 millisecond bit timing. In a non-synchronous code such as Baudot or ASCII, this bit sync occurs naturally with each stop bit. But with the synchronous ARQ code as used in AMTOR, which has no start/stop bit, a very sophisticated decoding algorithm is required so that minor timing differences between two terminals can be quickly compensated for. Without this, synchronous code operation is eventually lost as the two

clocks "lose" each other. Our new high sample rate "bit sync" AMTOR algorithm can follow timing errors far in excess of ex-

pected system clock variations. It is of course, compatible with all known SITOR/AMTOR protocols and will allow operation with systems previously impossible because of clock deviations. This tracking is fully automatic and does not require typing control commands to manually alter system timing as required in some programs.

If you own an Air-1 with AMTOR, we will supply you with an updated set of "high rate bit sync AMTOR +" ROMS plus as a bonus, a disk which contains the real-time disk communicator and ASCII Tokenizer programs for sending programs over the air. Just send in your present ROMS (two 2764's with their labels intact) and \$35. We'll rush you the new ones.

If you have an Airdisk, send it with \$10 for the update. Send to Microlog Corporation, 18713 Mooney Drive, Gaithersburg, MD 20879. Tel: 301 258-8400.



mahanhanhan

The Problem Solver...

-51

The RF Wattmeter Model 81000-A from Coaxial Dynamics, Inc. does more than provide accurate rf measurements. Testing of transmission lines, antennas, connectors, filters and related components can reveal unknown problems and assure optimum equipment performance.

The 81000-AK Wattkit features this easy-to-read RF Wattmeter (pictured here), with its optional carrying case and



COAXIAL

YNAMICS, INC.

Outside Ohio, WATS: (800) Coaxial, Telex: 980-630


15210 Industrial Parkway, Cleveland, OH 44135 • (216) 267-2233

an array of elements and accessories. Coaxial Dynamics elements can be purchased separately for use in other manufacturer's Wattmeters. For more information on the 81000-A Wattmeter or any of the complete line of Coaxial Dynamics RF products and OEM components please contact Coaxial Dynamics, Inc.

Special elements available for cellular radio. Call factory for name of your local

distributor.

See List of Advertisers on page 80



^{*}A digital communications technique of continually adjusting an internal clock to match the received signal's bit rate.

scene of facsimile as it is used by radio amateurs.

Once in the year, on the third weekend in October, an international FAX contest takes place. One purpose of this contest is the testing of one's own station and operational abilities under difficult conditions. The FAX contest is sponsored by the DARC and was a great success last year. The D-F-D award (Deutsches FAX Diplom), sponsored by the GARTG (German Amateur Radio Teleprinter Group), is also supporting these activities.

A FAX QSO can be established on the shortwave bands as an independent mode of operation. For arrangements of transmissions, occasionally the SSB mode will be used. On the shortwave bands, FAX traffic takes place on 3600 kHz, 7040 kHz, 14100 kHz, 21150 kHz, and 28200 kHz, plus/minus 5-kHz variation.

Transmissions will be handled in F1C/ F3C respective J2C/J3C with a shift from 400 Hz. According to CCITT (Committee Consultative International Telegraphique et Telephonique) recommendation T16, white in HF position should be the higher frequency. Depending on the volume of transmitted messages (small or large pixels), the bandwidth varies from 1500 up to 3000 Hz.

The Amateur Radio Service uses, as do commercial radio services, a drum speed of 120 rpm, corresponding to 120 lines per minute. All transmissions will be operated with an IOC (Index of Cooperation) of 288 and/or 264. The transmission of a message upon a 13" standard page size takes almost 10 minutes.

As a rule, a CQ call will be helpful prior to the start of a FAX QSO. For this purpose, each FAX station has created his own special CQ card. This card contains the request for a QSO, references for linearity and aperture distortion, as well as other information concerning the transmitting station. (An ATV test chart is comparable.) To reduce the transmitting time, the CQ card should use a smaller format then any standard pages. If the CQ call is successful, a short personal introduction will be given. For this purpose, the name and the QTH are already prepared on a chart, ready for transmission. On all charts the own call and the call of the QSO partner are reported. Any ID in another mode is, according to DVO (operation directives for the Amateur Radio Service Laws in DL), not necessary.

EUROPA FAKSIMILE DIPLOMA, "EU-FAX-D"

The Deutscher Amateur Radio Club (DARC) issues the "Europa Faksimile Diploma (EU-FAX-D)" to promote amateur FAX activities. The award is available to all radio amateurs, club stations, and SWLs. It is based on two-way FAX contacts with different European countries and their prefixes.

 The EU-FAX-D will be issued in 3 classes: EU-FAX-D 3, EU-FAX-D 2, and EU-FAX-D 1.

 EU-FAX-D 3: Written confirmations (QSL or FAX prints) from at least 5 different countries (regardless of the band used) and a minimum of 10 prefix points are required. (a) The European countries are determined by the European countries list (WAE list), see below. (b) Each official European prefix counts for one prefix point per each band.

EU-FAX-D 2: 20 prefix points in 10 countries.

EU-FAX-D 1: 40 prefix points in 20 countries.

 All amateur bands where FAX as a mode of communication is permitted (including VHF) may be used. Only two-way FAX contacts are valid.

 All QSLs must confirm "two-way FAX" (Faksimile). QSLs shall be dated on or after January, 1980. Any altered or forged confirmation will result in disqualification of the applicant.

 FAX contacts during the "DARC-FAX Contest" can be used for EU-FAX-D endorsements, provided the log of the requested station has also been received. Therefore, claims should not be made before the publication of the annual contest results. Requests must be stated within two years after the respective contest.

6. The fees for each certificate are DM 10 or 15 IRCs.

 Send both a list confirmed by your official radio club and the fees to: DARC FAX Manager, Hans-Juergen Schalk DJ8BT, Hammarskjoeld-Ring 174, D 6000 Frankfurt 50, Federal Republic of Germany.

WAE Countries List

C31, CT1, CT2, DL, EA, EA6, EI, F, FC, G, GD, GI, GJ, GM, GM Shetland, GU, GW, HA, HB, HBØ, HV, I, IS, IT, JW Bear, JW Spitsbergen, JX, LA, LX LZ, OE OH, OHØ, OJØ, OK, ON, OY, OZ, PA, SM, SP, SV, SV5 Rhodes, SV9 Crete, SV Athos, T77/M1, TA European part, TF, UA1346, UA2, UA Franz Josefs Land, UB, UC, UN/UK1N, UO, UP, UQ, UR, Y22-99/DM, YO, YU, ZA, ZB2, 1AØ, 3A, 4U1 Geneva, 4U1 Vienna, 9H1.

will be in FAX mode, using only a marker pencil and a piece of paper. For "QSL direct" this is the ultimate mode!

Depending on its bandwidth, facsimile is an operating mode which is relatively susceptible to disturbances. This means documents with a high resolution (small size pixels) require a channel free of disturbance for a fault-free transmission. Since at the start of a FAX transmission a synchronization (phasing in) between the machines is being established, short disturbances don't influence the contents of the whole transmission too much. With QRM, however, the transmission of highresolution documents must be dropped. Each FAXer holds an assortment of marker pencils with various line thicknesses to adjust the transmission conditions. For example, a callsign which is written with a line thickness of 5 mm or more comes through the highest QRM with proper reading. With selection of a slower drum speed than 120 rpm and an IOC of 576, disturbances also can be bypassed.

A FAX QSO is a very attractive matter. A communication frequently takes longer than an hour. While waiting patiently for the next picture, there is also time for midition with respect to VHF and UHF activities taking place in this part of Europe. For some years now, quite a few SV amateurs have supported the European VHF Contest during the first weekend of September. This contest is organized by DARC and offers an excellent opportunity to all VHF enthusiasts to meet again with the challenge of long-distance communications on the high frequencies. The only problem with this kind of contest is that the normal QTH isn't any good; you have to choose another one!

With that in mind, five SV amateurs decided to participate in this year's contest and they chose a location promising good traffic, a spot on a mountain in the northeast part of Peloponnese, 1700 meters above sea level, some 200 km west of Athens (European QTH-locator LY 15 B). So, on the afternoon of August 31, SV1DC, SV1JG, SV1PL, SV1RC, and SV1RL headed up to the new QTH.

Now, since this is not a detailed description of their trip and stay there, I'm going to point out only a few interesting things about this mini-DXpedition. The equipment they carried was an ICOM IC-271, a Yaesu FT-480R, and a Mirage B-1016 P.A. There was also a generator to power up the radios through Yaesu's FP-107 power supply. Antennas were a 19 el and a 9 el made by F9FT. The propagation was not at its best, but within the 24-hour period of the contest they managed to work quite a few stations in every part of Greece and in Bulgaria, Yugoslavia, and Italy.

Some interesting experiments also were carried out on UHF, where contact with Athens was possible even with 100 milliwatts and a rubber ducky from their side. I also would like to mention a test between the preamplifier fitted into the IC-271 and the one inside the B-1016. Though ICOM's preamplifier utilizes a GaAsFET transistor and Mirage's a JFET type, the difference between the two is surprisingly big. The signal-to-noise ratio in weak-signal reception was rather annoying when ICOM's preamp was switched on, and it did not help at all. On the contrary, when the Mirage preamp was switched on, a great improvement in signal-to-noise ratio was obvious, which in effect pulled the weak ones out of the noise. So, hats off to Mirage...

However, a CW ID will be very useful to notify other hams that an amateur-radio transmission is taking place. All other arrangements regarding the transmission of cards, pictures, schematics, or photos

88

nor repairs or any improvements to the station.

		10-5	- 14		
		1.1	02	P.F.I	-
		-	_	-	-
		4112		4.00	
-	-		-		-
1000	1000		2.4.4	1000	0.000
	1.00		1 1 km	1100	1.00

GREECE Manos Darkadakis SV1IW Box 23051 Athens 11210 Greece


As you probably don't know (but you can take my word for it), Greece has a traFinally, the team would like to pay a tribute to SV1RC, who was responsible for the food supplies. Spyros at his best loaded his car with 45 steaks and 72 cans of beer. He was responsible for cooking, serving, etc., and he also made sure that the team consumed everything. After the DXpedition was over, the team elected



Left to right: SV1RL, SV1DC, SV1PL, and SV1RC. 73 for Radio Amateurs • March, 1985




The QTH in "Steakland."



also lists the amateurs in Canada and Mexico!

PACKET RADIO



ASCII—USA/AX.25 HDLC CONVERTER

USA/AX.25 is the AMRAD approved digital format STANDARD used on amateur packet radio networks.

\$80.00 PAC/NET board only Assembled/Tested, NoICs. 90day warranty

Package of all ICs except 2-2716 **EPROMs**

PAC/NET SYSTEM

PAC/NET SYSTEM

\$240.00

System Tested 4.5 × 6" board complete with all ICs and programmed EPROMs personalized for each purchaser. Requires only single 8-10 volt 1/2 amp power. year guarantee of hardware/software/AX.25 standard RS232 serial ASCII at any user baud rate.RS232 HDLC for 202 modem used for AFSK or direct to RF equipment for FSK.

Custom Systems Custom Programming **B**ILL A SHBY AND SON K2TKN-KA2OEG 201-658-3087 **BOX 332 PLUCKEMIN N.J. 07978**

VE RTTY-WILL TRA

\$80.00

You get the complete and accurate U.S. listings (prepared by our own editorial staff), all the usual up-to-date Callbook charts and tables, PLUS Canada and Mexico. Now that's real value!

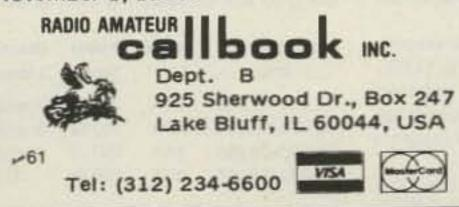
The best just got better!

Of course, Canadian and Mexican amateurs are also listed in the 1985 Foreign Callbook. Don't delay! The great new 1985 Callbooks were published December 1, 1984.

Order your copies now!

Each Shipping Total \$21.95 \$3.05 \$25.00 U.S. Callbook 20.95 3.05 24.00 D Foreign Callbook Order both books at the same time for \$45.00 including shipping within the USA. Order from your dealer or directly from the publisher. Foreign residents add \$4.55 for shipping. Illinois residents add 6% sales tax. Keep your 1985 Callbooks up to date. The U.S. and Foreign Supplements contain all activity for the previous three months including new licenses. Available from the

publisher in sets of three (March 1, June 1, and September 1) for only \$15.00 per set including shipping. Specify U.S. or Foreign Supplements when ordering. Illinois res-Idents add 6% sales tax. Offer void after November 1, 1985.

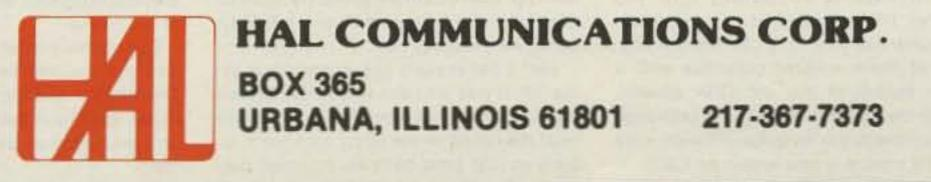


Yes, now you can take it with you! The new HAL CWR-6850 Telereader is the smallest RTTY and CW terminal available, complete with CRT display screen. Stay active with your RTTY and CW friends even while traveling. Some of the outstanding features of the CWR-6850 are:

Send and receive ASCII, Baudot, and Morse code

- RTTY and Morse demodulators are built-in
- ^e RTTY speeds of 45, 50, 57, 74, 110, and 300 baud
- High or Low RTTY tones
- Send and receive CW at 3 to 40 wpm
- Built-in 5 inch green CRT display
- · Four page video screen display
- Six programmable HERE IS messages
- Pretype up to 15 lines of text
- External keyboard included
- Runs on +12 VDC @ 1.7 Amperes
- Small size (12.75" × 5" × 11.5")

Write or call for more details. See the CWR-6850 at your favorite HAL dealer.



Spyros as the king of the new countrynamed "Steakland." They even intended to send paperwork to ARRL for approval of Steakland as a new DXCC country. What do you think of that?



GREAT BRITAIN

Jeff Maynard G4EJA 10 Churchfields Widnes WA8 9RP Cheshire England

THE UK SCENE

For some time now, European VHF enthusiasts have used a QTH locator system called QRA as a ready means of identifying their station position. It is based on a grid system that arbitrarily divides Europe into a series of major squares.

Each major square is identified by a pair of letters from the horizontal and vertical axis. Each major square is subdivided into one hundred minor squares. Each minor square is further subdivided into 9 final squares. A particular QTH is identified by reference to the final square in which it resides.

My own QTH in Widnes can be identified as QRA YN 47b which locates it to within a few hundred meters. The QRA system has become very popular for two reasons.

First, it enables a ready computation of the distance between any two given stations. Given a QRA locator during a QSO, and knowing your own QRA, it is easy to calculate the direct distance between the stations using a home computer or calculator. Since most VHF/UHF contests award points based on distance worked, this is clearly most useful. Second, a number of awards are based on "squares worked." In all cases these refer to the major squares. Since some of these contain large areas of sea or little population, it is not easy to collect the quantity required. DXpeditions regularly advertise their impending activation of particularly rare or desirable squares. The system has worked well for many years. Unfortunately, it suffers from a particular disadvantage. This is that it cannot be extended on a worldwide basis. Indeed, it has proved difficult to extend the system into East Europe as VHF distances worked have increased. A new system is to be used with effect from 1st January 1985. This is applicable worldwide and, therefore, overcomes the major limitation of the original QRA system. The new locator has a degree of compatibility with QRA from which existing references can be translated. Of particular importance to award hunters is the ready transcription of major squares from one system to the other. The hunter with only one square to collect for a particular wall decoration will not have to start again (much to his relief, I guess).



King Hussein JY1 and Rune SM@COP.

longitude by 2.5' of latitude. The subsquares are labeled AA through XX. A full locator is therefore of the form IN79DC.


To enable individuals to calculate their new locator readily, the RSGB has produced a locator map for \$2.00. This covers only Western Europe, but the instructions for determining a locator reference are given in no fewer than 17 languages. Clearly, somebody thinks the system will find wide acceptance!

A recent sign of the times is the introduction in the Radio Society of Great Britain's magazine, Radio Communication, of a computing column. I think this is basically a good idea. I am very much in favor of expanding general awareness and knowledge of computing (which is my with its TA-33 on the roof. The transceiver was an HW-101.

With the change in government, the amateurs lost access to those facilities and to date have not been relocated. The new government did tolerate amateur activities and to my knowledge there was no time when those privileges were denied. For a period of about a year, however, no new calls were issued and no one was quite sure of the future. Over the years the amateurs of Liberia have behaved themselves and have observed the law, and I think that it was in view of this fact that the new government saw fit to allow continued amateur-radio operation.

In any case, life has gone on, and since the association has not been able to find a place to reestablish its headquarters, it has had to hold its meetings wherever space and facilities could be found. Many of the meetings were held in one of the recreation rooms at the Firestone Rubber Plantation, forty miles out of town. Some meetings were held in private homes, and at least one was held at the social center of the American Embassy. The Liberia Radio Amateur Association was fortunate to be in the hands of strong and capable leadership during those difficult times, and it has not only held its own but has gained strength. Right now we have seventy-five amateurs in Liberia (plus or minus a few). In Tappita City, we have six students who are ready for their tests in Morse code and radio theory, and in Buchanan we have a class of 31 in progress. All this time we have been without a central location from which to operate, but now it is possible that within a year we will be given the use of a room in one of the telecom buildings. The Telecommunications people maintain classroom facilities in order to prepare candidates to work for them. At the present time, they are in the process of relocating their classrooms and the rooms presently in use will be vacated. The building in which these classrooms are located is an ideal site for an amateur-radio headquarters. As one might expect, the space that is becoming available is in great demand, but there is a good chance that the amateurs will get the use of one of the rooms. During this period of time, the association has retained its call letters, EL2RL. The HW-101 and the TA-33 are still functional. Both have been farmed out for use until such time as we find a new place for them.

ber/November, having washed our antennas with 196.5 inches of rain. These gleaming antennas had not served us well for three months. Communication was very poor, probably the fault of the ionosphere. Then signal strength improved. As the dry season came in (with no rain at all), the harmatan would blow in, coat the antennas with dust and, for those of us along the ocean, also a little salt. This kind of conditioning does not contribute to well-functioning antennas!



SWEDEN

Rune Wande SMØCOP Frejavagen 10 S-150 22 Nykvarn Sweden

JY1 VISITS SWEDEN

His Majesty, King Hussein of Jordan, holder of the well-known amateur-radio call JY1, visited Sweden, together with his family, during three days in October. It was a private visit on invitation by Swedish King Carl XI Gustaf and Queen Silvia. King Hussein also met with representatives for the Swedish government, visited Saab-Scania in Linkoping, manufacturer of automobiles and aircraft, and did some sight-seeing in Stockholm.

Knowing that King Hussein is genuinely interested in ham radio, Ulf SM5BBC and I tried to reach him in the Royal Palace in Stockholm in order to arrange for a greeting from the Swedish hams. Ulf had previously been in contact with JY2RZ, Prince Raad, who together with his Swedish wife also was on this trip. On Friday night, the day before the Royal Family returned to Amman, we were invited to see them in the Royal Palace for what turned out to be a very pleasant and Informal meeting among hams. During the hour and a half Ulf, Stig SM@CWC, Ake SM4EAC, and I met with King Hussein, Prince Raad, and All JY3AK. We found that our experiences from the DX bands were very much the same. On the question why JY was so rare now compared to a few years ago, the King jokingly told Prince Raad to close down the Amman 2-meter FM repeater for some time when they returned home. The King had a QSO with Erik SMØAGD on one of the local Stockholm repeaters using Ulf's call as "second operator" JY1/ SM5BBC.

The new system is based on the division of the world into fields. Each field covers 20° of longitude and 100° of latitude. This gives a total of 324 fields, labeled AA through RR.

Each field is subdivided into 100 squares, 1° in latitude and 2° in longitude, and numbered 00 through 99. Incidentally, each of these squares coincides with a major square of the old QRA system. Hence the basic compatibility (although the nomenclature is quite different—my own YN square is now known as IO83).

The squares are finally subdivided into a 24 \times 24 grid of subsquares, each of 5'

own professional discipline).

However, I do find that some of the programming examples are so simple as to be tedious. It's like a constructional article including comments that components be soldered by introducing a hot iron and solder at the wire/board junction. I worry that too much space will be taken up with coding printouts, when all that should be necessary is a note of the principle or basic algorithm.



LIBERIA

Brother Donard Steffes, C.S.C. EL2AL/WB8HFY Brothers of the Holy Cross St. Patrick High School PO Box 1005 Monrovia Republic of Liberia

AMATEUR RADIO IN LIBERIA

The Liberia Radio Amateur Association may locate its headquarters in one of the Liberia Telecommunications buildings. That would be somewhat like an American amateur-radio club setting up in an FCC building. In the States, such a move might develop severe complications because of the multitude of amateur clubs. Here in Liberia, we have only one.

Half a dozen years ago, our amateur association was well situated in the Justice Building, at a very convenient location near the center of the city. I was not in Liberia at that time, but I am told that they had a sizeable room with adequate furniture and an operational amateur station

An added note of interest: The rainy season wound down to an end OctoBefore we left, the charming Queen Noor JY1NH returned from her shopping tour and joined us. She confirmed that although the King has much too little time for ham radio, he really tries to get on the air as often as he has the chance to.

WARC BANDS NOW OPENED

Sweden, together with neighboring Finland and the USSR, has been among the very few countries that have not authorized the WARC bands for amateur use. Early 1984 we got the word from the National Swedish Telecommunication Administration that during the CEPT conference in Madrid, Spain, in April, they were going to ask participating nations about

Frequency kHz	Mode	Power Input	Class of License
10,100-10,150	ATA	150 W	A and B
18,068-18,168	A1A	150 W	A and B
24,890-24,990	A1A	150 W	A and B
24,890-24,990	A1A	100 W	С
	12201	5	

Fig. 1.

their experience on the new WARC bands. In October, 1984 we finally got the longdesired information that as of December 1, 1984, the 10-, 18-, and 24-MHz amateur bands would open for Swedish radio amateurs (see Fig. 1).

In accordance with the restrictions put on the Swedish hams on the 160m band, also on these new bands, the following have to be complied with:

amateur traffic is permitted on a secondary non-interfering basis

amateurs are required to listen on the frequency before and during transmissions in order not to interfere with priority traffic



I need a diagram for a Sansui model 400 AM/FM stereo. Can anyone help?

> M. McDaniel W6FGE 940 Temple St. San Diego CA 92106

Would someone please help me find a manual for a Hammarlund HQ-170 receiver? I will gladly pay any costs incurred.

> Fred Wood WB3JKC 1020 West Lanvale St. Baltimore MD 21217

Can anyone provide assistance or information in converting the HyGain 3750 to using the 6146 tube?

Also, I desperately need a 19-kHz crystal for the RCA stereo FM signal simulator

model WR-52A. I will pay any reasonable price for the information.

participation in contests on the WARC

permission to use the WARC bands

can be withdrawn with immediate effect if

We are extremely happy being allowed

to join the many amateurs already on these new bands. Although the tough win-

ter weather was upon us, I am sure that

very many Swedish hams planned to be

out there working on WARC band antenna

projects. By the time you read this, you

certainly have worked many SM stations

on these interesting bands, and I hope to

bands is not permitted

objections are filed

meet you there too.

Connie Mercer NG4C 403 Pershing Drive **WSMR NM 88002**

I am looking for technical data, especially the schematic, covering a Meditron model 302 electromyograph, manufactured by Meditron, a division of Crescent Engineering and Research Co., El Monte CA, which is apparently out of business. I will gladly pay for copying expense and postage. Any MDs out there that can help?

> Doug Lyon 11905 Cresson Norwalk CA 90650



A STEP FORWARD IN HE COMMUNICATIONS **NO TUNERS!** NO RADIALS! **NO COMPROMISE!**

> Models From 160-10 Meters

*"Comparing antennas, Frank mentioned to me that the Isotron was S9 + 10 dB, whereas the outside antenna was only S9+5 dB! Here, the Isotron actually put out a better signal than the regular antenna! Probably skip angle, ect., but who cares? The performance of the Isotron 40 is just plain phenomenal." See review in October 73, 1984.

Finally, a full size Antenna in a 3-dimensional package. Perfect for limited space, RV's, Marine and more.

The Isotrons offer you excellent transmitting performance along with low noise reception and a sensitive receiving quality.

> 80-METER - \$63.95 plus \$4.75 Shipping *40 -METER - \$52.95 plus \$3.75 Shipping 80-40 Combination - \$110.00 plus 8 50 Shipping ASK FOR PRICES ON OTHER MODELS



LCR REPEATES

BILAL COMPANY ~298 S.R. 2, Box 62, Dept. 91 Eucha, Ok. 74342 PH: 918-253-4094



here is the next generation Repeater

MARK 4CR

The only repeaters and controllers with REAL SPEECH!

No other repeaters or controllers match Mark 4 in capability and features. That's why Mark 4 is the performance leader at amateur and commercial repeater sites around the world. Only Mark 4 gives you Message MasterTM real speech · voice readout of received signal strength, deviation, and frequency error • 4channel receiver voting . clock time announcements and function control • 7helical filter receiver · extensive phone patch functions. Unlike others, Mark 4 even includes power supply and a handsome cabinet.

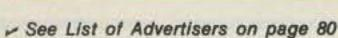
Call or write for specifications on the repeater, controller, and receiver winners.

MICRO CONTROL SPECIALTIES -49

Division of Kendecom Inc.

23 Elm Park, Groveland, MA 01834 (617) 372-3442

Create messages just by talking. Speak any phrases or words in any languages or dialect and your own voice is stored instantly in solid-state memory. Perfect for emergency warnings, club news bulletins, and DX alerts. Create unique ID and tail messages, and the ultimate in a real speech user mailbox - only with a Mark 4.



THE MOST AFFORDABLE REPEATER

ALSO HAS THE MOST IMPRESSIVE PERFORMANCE FEATURES

(AND GIVES THEM TO YOU AS STANDARD EQUIPMENT!)

JUST LOOK AT THESE PRICES!

Band	Kit	Wired/Tested	
10M,6M,2M,220	\$680	\$880	
440	\$780	\$980	

Both kit and wired units are complete with all parts, modules, hardware, and crystals.

CALL OR WRITE FOR COMPLETE DETAILS.

Also available for remote site linking, crossband, and remote base.




FEATURES:

- SENSITIVITY SECOND TO NONE; TYPICALLY 0.15 uV ON VHF, 0.3 uV ON UHF.
- SELECTIVITY THAT CAN'T BE BEAT! BOTH 8 POLE CRYSTAL FILTER & CERAMIC FILTER FOR GREATER THAN 100 dB AT ± 12KHZ. HELICAL RESONATOR FRONT ENDS. SEE R144, R220, AND R451 SPECS IN RECEIVER AD BELOW.
- OTHER GREAT RECEIVER FEATURES: FLUTTER-PROOF SQUELCH, AFC TO COMPENSATE FOR OFF-FREQ TRANSMITTERS, SEPARATE LOCAL SPEAKER AMPLIFIER & CONTROL.
- CLEAN, EASY TUNE TRANSMITTER; UP TO 20 WATTS OUT (UP TO 50W WITH OPTIONAL PA).

HIGH QUALITY MODULES FOR REPEATERS, LINKS, TELEMETRY, ETC.

HIGH-PERFORMANCE RECEIVER MODULES TRANSMITTERS

ACCESSORIES




R144 Shown

- R144/R220 FM RCVRS for 2M or 220 MHz.
 0.15uV sens.; 8 pole xtal filter & ceramic filter in i-f, helical resonator front end for exceptional selectivity, more than -100 dB at ±12 kHz, best available today. Flutter-proof squelch. AFC tracks drifting xmtrs. Xtal oven avail. Kit only \$138.
- R451 FM RCVR Same but for uhf. Tuned line front end, 0.3 uV sens. Kit only \$138.
- R76 FM RCVR for 10M, 6M, 2M, 220, or commercial bands. As above, but w/o AFC or hel. res. Kits only \$118. Also avail w/4 pole filter, only \$98/kit.
- R110 VHF AM RECEIVER kit for VHF aircraft band or ham bands. Only \$98.
- R110-259 SPACE SHUTTLE RECEIVER, kit only \$98.







 T51 VHF FM EXCITER for 10M, 6M, 2M, 220 MHz or adjacent bands. 2 Watts continuous, up to 2½ W intermittent. \$68/kit.



- T451 UHF FM EXCITER 2 to 3 Watts on 450 ham band or adjacent freq. Kit only \$78.
- VHF & UHF LINEAR AMPLIFIERS. Use on either FM or SSB. Power levels from 10 to 45 Watts to go with exciters & xmtg converters. Several models. Kits from \$78.
- A16 RF TIGHT BOX Deep drawn alum. case with tight cover and no seams. 7 x 8 x 2 inches. Designed especially for repeaters. \$20.





 HELICAL RESONATOR FILTERS available separately on pcb w/connectors.

HRF-144 for 143-150 MHz \$38 HRF-220 for 213-233 MHz \$38 HRF-432 for 420-450 MHz \$48

- COR-2 KIT With audio mixer, local speaker amplifier, tail & time-out timers. Only \$38.
- COR-3 KIT as above, but with "courtesy beep". Only \$58.
- CWID KITS 158 bits, field programmable, clean audio, rugged TTL logic. Kit only \$68.
- DTMF DECODER/CONTROLLER KITS. Control 2 separate on/off functions with touchtones[®], e.g., repeater and autopatch. Use with main or aux. receiver or with Autopatch. Only \$90
- AUTOPATCH KITS. Provide repeater autopatch, reverse patch, phone line remote control of repeater, secondary control via repeater receiver. Many other features. Only \$90. Requires DTMF Module.
- NEW SIMPLEX AUTOPATCH Use with any transceiver. System includes DTMF & Autopatch modules above and new Timing module to provide simplex autopatch and reverse autopatch. Complete patch system only \$200/kit. Call or write for details.

RECEIVING CONVERTERS TRANSMIT CONVERTERS NEW LOW-NOISE PREAMPS



Hamtronics Breaks the Price Barrier!

No Need to Pay\$80 to \$125 for a GaAs FET Preamp.

FEATURES:

- Very Low Noise: 0.7 dB VHF, 0.8 dB UHF
- High Gain: 18 to 28 dB, Depending on Freq.
- Wide Dynamic Range for Overload Resistance
- Latest Dual-gate GaAs FET, Stable Over Wide **Range of Conditions**
- Rugged, Diode-protected Transistors
- Easy to Tune
- Operates on Standard 12 to 14 Vdc Supply

Can be Tower Mounted

MODEL	TUNES RANGE	PRICE
LNG-28	26-30 MHz	\$49
LNG-50	46-56 MHz	\$49
LNG-144	137-150 MHz	\$49
LNG-220	210-230 MHz	\$49
LNG-432	400-470 MHz	\$49
LNG-40	30-46 MHz	\$64
LNG-160	150-172 MHz	\$64

ECONOMY PREAMPS

Our traditional preamps, proven in years of service. Over 20,000 in use throughout the world. Tuneable over narrow range. Specify exact freq. band needed. Gain 16-20 dB. NF = 2 dB or less. VHF units available 27 to 300 MHz. UHF units available 300 to 650 MHz.

 P30K, VHF Kit less case P30W, VHF Wired/Tested P432K, UHF Kit less case P432W, UHF Wired/Tested




Models to cover every practical rf & if range to listen to SSB, FM, ATV, etc. NF = 2 dB or less.

	Antenna Input Range	Receiver Output	
/HF MODELS Kit with Case \$49 Less Case \$39 Wired \$69	28-32 50-52 50-54 144-146 145-147 144-144.4 146-148 144-148 220-222 220-224 220-224 222-226 220-224 222-224	144-148 28-30 144-148 28-30 28-30 27-27.4 28-30 50-54 28-30 144-148 144-148 50-54 28-30	
HF MODELS (it with Case \$59 Less Case \$49 Wired \$75	432-434 435-437 432-436 432-436 439.25	28-30 28-30 144-148 50-54 61.25	

SCANNER CONVERTERS Copy 72-76, 135-144, 240-270, 400-420, or 806-894 MHz bands on any scanner. Wired/tested Only \$88.

For SSB, CW, ATV, FM, etc. Why pay big bucks for a multi mode rig for each band? Can be linked with receive converters for transceive. 2 Watts output vhf, 1 Watt uhf.

	Exciter Input Range	Antenna Output
For VHF.	28-30	144-146
	28-29	145-146
Model XV2	28-30	50-52
Kit \$79	27-27.4	144-144.4
Wired \$149	28-30	220-222*
(Specify band)	50-54	220-224
(openi) being	144-146	50-52
	50-54	144-148
	144-146	28-30
	28-30	432-434
For UHF,	28-30	435-437
Model XV4	50-54	432-436
Kit \$99	61.25	439.25
Wired \$169	144-148	432-436*
	*Add \$20 fo	or 2M input




VHF & UHF LINEAR AMPLIFIERS. Use with above. Power levels from 10 to 45 Watts. Several models, kits from \$78.

LOOK AT THESE **ATTRACTIVE CURVES!**



HELICAL RESONATOR PREAMPS



Our lab has developed a new line of low-noise receiver preamps with helical resonator filters built in. The combination of a low noise amplifier and the sharp selectivity of a 3 or 4 section helical resonator provides increased sensitivity while reducing intermod and cross-band interference in critical applications. See selectivity curves at right. Gain = approx.12 dB.

\$49
\$49
\$59
\$69
\$79

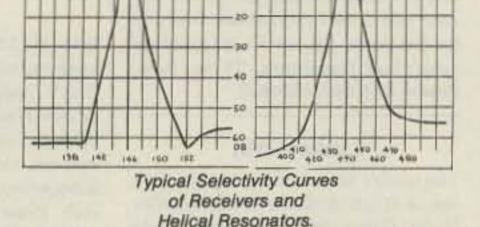
SAVE A BUNDLE ON VHF FM TRANSCEIVERS!

FM-5 PC Board Kit - ONLY \$178 complete with controls, heatsink, etc. 10 Watts, 5 Channels, for 2M or 220 MHz.



Cabinet Kit, complete with speaker, knobs, connectors, hardware. Only \$60.

REPEAT OF A SELLOUT! While supply lasts, get \$60 cabinet kit free when you buy an FM-5 Transceiver kit. Where else can you get a complete transceiver for only \$178



IMPORTANT REASONS WHY YOU SHOULD BUY FROM THE VALUE LEADER:

- 1. Largest selection of vhf and uhf kits in the world.
- 2. Exceptional quality and low prices due to large volume.
- 3. Fast delivery; most kits shipped same day.
- 4. Complete, professional instruction manuals.
- 5. Prompt factory service available and free phone consultation.
- 6. In business 21 years.
- 7. Sell more repeater modules than all other mfrs. and have for years. Can give quality features for much lower cost.
- Call or Write for FREE CATALOG

\$18

\$33

\$21

\$36

- (Send \$1.00 or 4 IRC'c for overseas mailing)
- Order by phone or mail
 Add \$3 S & H per order (Electronic answering service evenings & weekends) Use VISA, MASTERCARD, Check, or UPS COD.

hamlronics, inc. 65-D MOUL RD. • HILTON NY 14468 Phone: 716-392-9430 Hamtronics [®] is a registered trademark

DEALER DIRECTORY

Culver City CA

Jun's Electronics, 3919 Sepulveda Blvd., Culver City CA 90230, 390-8003. Trades 463-1886 San Diego, 827-5732 (Reno NV).

Fontana CA

Complete lines ICOM, DenTron, Ten-Tec, Mirage, Cubic, Lunar, over 4000 electronic products for hobbyist, technician, experimenter. Also CB radio, landmobile. Fontana Electronics, 8628 Sierra Ave., Fontana CA 92335, 822-7710.

San Jose CA

Bay area's newest amateur radio store. New & used amateur radio sales & service. We feature Kenwood, ICOM, Azden, Yaesu, Ten-Tec, Santec & many more. Shaver Radio, Inc., 1775A S. Winchester Blvd., Campbell CA 95008, 370-6665.

New Castle DE

Factory Authorized Dealer! Yaesu, ICOM, Ten-Tec, KDK, Kenwood, AEA, Kantronics, Santec. Full line of accessories. No sales tax in Delaware. One mile off I-95. Delaware Amateur Supply, 71 Meadow Road, New Castle DE 19720, 328-7728.

Preston ID

Ross WB7BYZ has the largest stock of am-

Derry NH

Serving the ham community with new and used equipment. We stock and service most major lines: AEA, Astron, Azden, B&W, Cushcraft, Hy-Gain, Hustler, ICOM, Kenwood, KLM, Larsen, Mirage, Mosley; books, rotors, cable and connectors, Business hours 9–7 Monday through Thursday, and 9–5 Friday and Saturday. Rivendell, 68 Warner Hill Road, Derry NH 03038; 434-5371.

Albany, New York UPSTATE NEW YORK

Kenwood, ICOM, Ten-Tec, Belden, Cushcraft, Larsen, Hustler, ARRL, Hy-Gain, B&W, MFJ, Mirage. New and used equipment. Serving the amateur community since 1942. Adirondack Electronics, Inc., 1991 Central Avenue, Albany NY 12205, 456-0203 (one mile west of Northway exit 2W).

Columbus OH

The biggest and best ham store in the Midwest featuring Kenwood and other quality products with working displays. We sell only the best. Authorized Kenwood service. Universal Amateur Radio, Inc., 1280 Aida Dr., Reynoldsburg (Columbus) OH 43068, 866-4267.

JROPAGATION

Jim Gray W1XU 73 Staff

EASTERN UNITED STATES TO:

GMT:	00	02	04	06	80	10	12	14	16	18	20	22
ALASKA							20	20				
ARGENTINA	20	20						15	15	15	15	15
AUSTRALIA		-	1000			40	20	20			15	15
CANAL ZONE	20	40	40	40	40		20	15	15	15	15	20
ENGLAND	40	40	40				20	20	20	20		
HAWAII		20			40	40	20	20				15
INDIA							20	20				
JAPAN							20	20				
MEXICO		40	40	40	40		20	15	15	15	15	
PHILIPPINES							20	20				
PUERTO RICO		40	.40	40	40		20	15	15	15	15	
SOUTH AFRICA									15	15	15	
U. S. S. R.							20	20				
WEST COAST			80	80	40	40	40	20	20	20		
CENTR	AI 20	20	Ur		EI	J	5	15	I E	5	T	:נ
ARGENTINA							-			15	15	15
AUSTRALIA	15	20				40	20	20				15
CANAL ZONE	20	20	40	40	40	40	1		15	15	15	20
ENGLAND		40	40		11			20	20	20	20	
HAWAII	15	20	20	20	40	40	40					15
INDIA								20	20			
JAPAN								20	20			
MEXICO	20	20	40	40	40	40		1.	15	15	15	20
PHILIPPINES	1							20	20			
									and the second second			
PUERTO RICO	20	20	40	40	40	40			-	15	15	
PUERTO RICO SOUTH AFRICA	20	20	40	40	40	40			15	15	15	20 20

ateur gear in the Intermountain West and the best prices. Call me for all your ham needs. Ross Distributing, 78 So. State, Preston ID 83263, 852-0830.

Littleton MA

The reliable ham store serving NE. Full line of ICOM & Kenwood. Yaesu HTs, Drake, Daiwa, B&W accessories. Curtis & Trac keyers. Larsen, Hustler, Telex/ Hy-Gain products. Mirage amps., Astron P.S., Alpha Delta protectors, ARRL & Kantronics instruction aids. Whistler radar detectors. Full line of coax fittings. TEL-COM Electronic Communications, 675 Great Rd. (Rt. 119), Littleton MA 01460, 486-3400/3040.

Dallas TX

IBM PC/XT kits, supplies, expansion products; video restorer kits for pay TV, CATV, satellite hobbyists' electronic project kits/appnotes. More than 9000 parts in stock: semiconductors, ICs, discretes, video accessories, tools, audio, automotive, cabinets, computer peripherals. Please write for your free 60-page catalog: Sabet Electronics, 13650 Floyd Rd., Ste. 104, Dallas TX 75243; 783-4950 (formerly I.E.).

DEALERS

Your company name and message can contain up to 25 words for as little as \$150 yearly (prepaid), or \$15 per month (prepaid quarterly). No mention of mailorder business or area code permitted. Directory text and payment must reach us 60 days in advance of publication. For example, advertising for the June '85 issue must be in our hands by April 1st. Mail to 73 Magazine, Peterborough NH 03458. ATTN: Nancy Ciampa.

TO: WESTERN 20 20 40 40 ALASKA 20 40 40 15 ARGENTINA 40 15 20 40 40 15 15 20 15 20 40 40 AUSTRALIA CANAL ZONE 20 20 20 20 20 20 15 ENGLAND 20 20 15 20 20 40 40 40 40 HAWAII 15 INDIA 20 20 40 40 40 20 20 JAPAN 20 20 20 20 20 15 20 20 MEXICO 20 20 40 20 PHILIPPINES 15 20 20 20 20 20 20 15 PUERTO RICO 15 15 SOUTH AFRICA 20. U.S.S.R. 20 40 40 40 20 EAST COAST 80 80 40 20

A = Next higher frequency may also be useful. B = Difficult circuit this period.

G = Good, F = Fair, P = Poor.





TUNE IN THE WORLD OF HAM-TV!

Hams should be "seen" as well as heard! Thousands of ATV operators across the country are sending great looking color TV pictures (with sound) to each other. FSTV-DX can go hundreds of miles. There are now over 80 Ham Television "Repeaters" relaying these video signals over rough terrain.

Ham Radio UHF-TV is as simple as hooking up a 2 meter rig and antenna. Our "Everything You Always Wanted To Know About ATV" 112-page manual will teach you how to do it (\$9.95). Under the guidance of the "United States ATV Society," Amateur TV (FSTV-SSTV-FAX) is growing in activity. And, we've been promoting it now for over 18 years!

Sample Issue - Just \$2.50 ppd.

Special Trial Subscription - \$10.00.



(Published Monthly) A5 ATV Magazine P.O. Box H, Lowden, Iowa 52255

> A Division of QCD Publications, Inc.

Electronics Supply

1508 McKinney Houston, Texas 77010 Call for Quotes 713-658-0268

EQUIPMENT

KENWOOD R-11SPECIAL	
KENWOOD - We have all the KENWOOD) line in stock.
including the NEW RIGS: TS-711A 2 r	ntr. all mode.
TR-2600A HT, TH-21AJ mini HT, TH-41AT 7	0 cm mini HT,
TS-811A 70cm all mode, TM-211A mobile	TS-411A 70cm
mobile, TS-670 40, 15, 10 and 6 mtrs CA	
KENWOOD SWL R-2000, R-1000, R-600 and	the R-11CALL
KENWOOD TS-430S and TS-930S	CALL
KENWOOD TS-530SP and TS-830S	CALL
1COM 02AT	
YAESU FT203R	CALL
TENTEC 2591	
MIRAGE AMPS	less 12%
DENTRON GLT1000 1KW PEP tuner	174.95
WM. NYE MB-V 3KW tuner / switch	
BEARCAT DX-1000	
ICOM R-71A	CALL
CES 510SA SMART PATCH	
ACCESSORIES	11.0.0
FLUKE 77 auto digital multimeter	
BENCHER	less 10%
VIBROPLEX	
HEIL SOUND	less 10%
DAIWA NEW METERS	CALL
TRIPPLITE PR-25 reg. PS	
TRIPPLITE PR-35	149.95
GORDON WEST code tapes great	
TUBES	
GE 6146B	
GE 5728	
GE 128Y7A	
EIMAC 3-500Z	
AMPHENOL	100
831-Tcoax tee	
PL-259, 831-SP.	

HOT ROD ANTENNA

Achieve 1 or 2 db gain over ANY % wave two meter telescopic antenna. The AEA model HR-1 Hot Rod[™] antenna was designed by Dr. D.K. Reynolds (designer of the IsoPole) to deliver maximum performance for any hand-held transceiver with a BNC fitting.

The factory-tuned HR-1 is 20% shorter, lighter and places far less stress on your hand-held connector and case. It will easily handle over 25 watts of power, making it an excellent emergency base or mobile antenna. In the collapsed position, the Hot Rod antenna will perform like a helical guarter wave.

The Hot Rod antennas can be expected to make the same improvement to hand-held communications that the IsoPole brand antennas have made to base station operations. Why pay more when the best costs less?

Prices and Specifications subject to change without notice or obligation.

ADVANCED ELECTRONIC APPLICATIONS, INC.

P.O. Box C-2160, Lynnwood, WA 98036 (206) 775-7373 Telex: 152571 AEA INTL





PL-259, 831-SP
UG-176 reducer, RG8X/RG59
4400 N male to \$0-239
2900 BNC male to SO-239
8261 N male
83-10 RCA to SO-239
82-97 N female chassis
Other AMPHENOL products STOCKCALL
ANTENNAS
BARKER & WILLIAMSON
BUTTERNUT HF-2V
BUTTERNUT HF-2V
BUTTERNUT HF-6V
BUTTERNUT accessories stockCALL
AEA ISOPOLE 144
HYGAINCALL
MOSLEY TA-33M
MOSLEY PRO-37
MOSLEY TA-33JR
We stock MOSLEY CALL
LARSEN
CDE 45-2 Rotator
CUSHCRAFT A147-11
A147-4
AOP1 complete OSCAR Antenna
we have a large CUSHCRAFT inventory
HUSTLER
ANTENCO 2mtr 5/8 mag mount
ANTENCO 2mir do may mount
KLM KT34A
JV2X 2 meter vertical
435-40X
432-20LBX
432-16LBX
40M-2 2 el. 40 mtr
2M-13LBA
2M-22C
2M-14C
KLM is always in stock, large selection of HF, VHF, UHF,
& WORLD CLASS
SURPLUS
CDE DPDT RELAY 10 amp. NEW
2.5A/1000 PIV epoxy diode
RITY
We stock AEA, HAL, KANTRONICS & MFJ
Call with your requirements.
POLICIES: MASTERCARD - VISA - COD
All prices FOB Houston, TX. except as noted. Prices sub-
ject to change without notice, subject to prior sale. Used
pect to change without notice, subject to prior sale used
gear sale price refunded if not satisfied. Texas residents
subject to sales tax.
1-800-231-3057
1-000-231-3037

-45

What To Look For In A Phone Patch

The best way to decide what patch is right for you is to first decide what a patch should do. A patch should:

- Give complete control to the mobile, allowing full break in operation.
- Not interfere with the normal operation of your base station. It should not require you to connect and disconnect cables (or flip switches!) every time you wish to use your radio as a normal base station.
- Not depend on volume or squelch settings of your radio. It should work the same regardless of what you do with these controls.
- You should be able to hear your base station speaker with the patch installed. Remember, you have a base station because there are mobiles. ONE OF THEM MIGHT NEED HELP.
- The patch should have standard features at no extra cost. These should include program-



With CES 510SA Simplex Autopatch, there's no waiting for VOX circuits to drop. Simply key your transmitter to take control.



SMART PATCH is all you need to turn your base station into a personal autopatch. SMART PATCH uses the only operating system that gives the mobile complete control. Full break-in capability allows the mobile user to actually interrupt the telephone party. SMART PATCH does not interfere with the normal use of your base station. SMART PATCH works well with any FM transceiver and provides switch selectable tone or rotary dialing, toll restrict, programmable control codes, CW ID and much more.

How To Use SMART PATCH

Placing a call is simple. Send your access code from your mobile (example: "73). This brings up the Patch and you will hear dial tone transmitted from your base station. Since SMART PATCH is checking about once per second to see if you want to dial, all you have to do is key your transmitter, then dial the phone number. You will now hear the phone ring and someone answer. Since the enhanced control system of SMART PATCH is constantly checking to see if you wish to talk, you need to simply key your transmitter and then talk. That's right, you simply key your transmitter to interrupt the phone line. The base station automatically stops transmitting after you key your mic. SMART PATCH does not require any special tone equipment to contro your base station. It samples very high frequency noise present at you receivers discriminator to determine if a mobile is present. No words or sylla bles are ever lost.

mable toll restrict (dip switches), tone or rotary dialing, programmable patch and activity timers, and front panel indicators of channel and patch status.

ONLY SMART PATCH HAS ALL OF THE ABOVE.

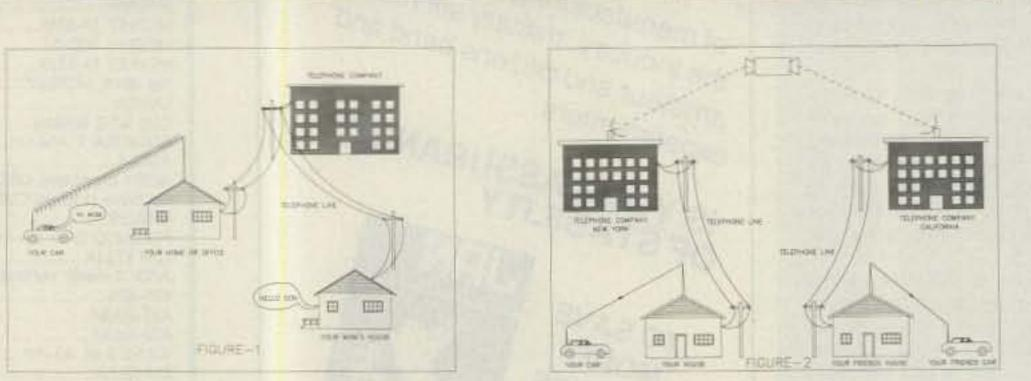
Now Mobile Operators Can Enjoy An Affordable Personal Phone Patch...

- Without an expensive repeater.
- Using any FM tranceiver as a base station.
- The secret is a SIMPLEX autopatch, The SMART PATCH.

SMART PATCH Is Easy To Install

To install SMART PATCH, connect the multicolored computer style ribbon cable to mic audio, receiver discriminator, PTT, and power. A modular phone cord is provided for connection to your phone system. Sound simple? ... IT IS!

To Take CONTROL with Smart Patch - Call 800-327-9956 Ext. 101 today.





Communications Electronics Specialties, Inc.

P.O. Box 2930, Winter Park, Florida 32790 Telephone: (305) 645-0474 Or call toll-free (800)327-9956

SMART PATCH Is All You Need To Automatically Patch Your Base Station To Your Phone Line.

Use SMART PATCH for:

- Mobile (or remote base to phone line via Simple base. (see fig 1.)
- Mobile to Mobile via in terconnected base sta tions for extended range (see fig. 2.)
- Telephone line to mobi (or remote base).
- SMART PATCH us SIMPLEX BASE STA TION EQUIPMENT. U your ordinary base sta tion. SMART PATC does this without inte fering with the norm use of your radio.

WARRANTY?

YES, 180 days of warra ty protection. You simp can't go wrong. An FCC type accept coupler is available f SMART PATCH.



Presenting two small cases for a lot of mobile power.

You won't find a 45-watt, 2-meter FM mobile rig that's built smaller than the Yaesu FT-270RH.

Nor will you find a dual-band FM mobile that offers the crossband full-duplex capability found in the 25-watt Yaesu FT-2700RH.

It shouldn't be surprising. We've been coming up with a lot of innovative concepts lately. transmit and receive in true telephone style.

Once installed, you'll find the FT-270RH and the FT-2700RH equally simple to operate. Just turn the rig on, dial up a frequency, select offset or duplex split, and you're on the air.

Each rig gives you 10 memories for storing your favorite frequencies. Dual VFO capability: A clean, uncluttered LCD display for easy readout. Push-button jumps through the band in 1 MHz steps. Band scanning with programmable upper and lower limits. And priority channel operation. You don't even have to take your eyes off the road to determine your operating frequency and memory channel. An optional voice synthesizer announces them both at the push of a button on the microphone. The FT-2700RH announces both your 2-meter and 440 MHz operating frequencies.

Also, tone encode and encode/ decode capability is programmable from the front panel, using an optional plug-in board.

So when you need a lot of power in a compact mobile radio, discover Yaesu's FT-270RH and FT-2700RH. There's nothing else like them on the road.

The FT-270RH measures just 2 x 6 x 7 inches. Conveniently fitting its high-power punch into many small spaces of your car. Places where other 45-watt mobiles just won't fit.

The FT-2700RH is small too. Smaller than other dual-banders. But with one big difference: a "DUP" button. Push it, and you're operating full duplex, 2 meters on one VFO, 440 MHz on the other. Each at 25 watts. So you can simultaneously






Yaesu Electronics Corporation 6851 Walthall Way, Paramount, CA 90723 (213) 633-4007

Yaesu Cincinnati Service Center

9070 Gold Park Drive, Hamilton, OH 45011 (513) 874-3100

Prices and specifications subject to change without notice.



KENWOOD

pacesetter in amateur radio

Scan the World. R-2000

Kenwood's R-2000 receiver has opened the doors to a new world in the 150-kHz to 30-MHz HF bands, with microprocessor controlled operating features and an UP conversion PLL circuit for maximum flexibility and to enhance the excitement of listening to stations from east to west, and from pole to pole. An optional VC-10 VHF converter, for 118 to 174-MHz, allows access to police, aviation, marine, commercial, and two meter Amateur frequencies. With dual digital VFO's, ten memories that store frequency, band and mode information, memory scan, programmable band scan, fluorescent tube digital display, and dual 24-hour clock with timer, this outstanding radio has the versatility needed to reach out and catch those distant and elusive stations in the most remote areas of the world. The R-2000 receives in the USB, LSB, CW, AM, and FM modes, and its ten memories allow moving from band to band without concern for mode of operation. The programmable band scan feature permits. scanning over operator selected

limits, reducing scan cycle time. Memory scan allows the operator to scan all, or only specific memories. Lithium battery memory backup (Estimated 5 year life) is built-in.

With the sensitive R-2000, only the best in selectivity will do. It has three built-in IF filters, with NARROW/WIDE selector switch, and an optional 500-Hz narrow CW filter is available. A noise blanker, and an all-mode squelch circuit further enhance the operators control of his listening environment. An AGC switch, and an RF attenuator switch allow selection of the best signal-to-noise ratio. It has a large, front mounted speaker, a tone control, an "S" meter, high and low impedance antenna terminals, and operates on 100/120/220/240 VAC, or on 13.8 VDC, with an optional DCK-1 DC cable kit. Other features include a record output jack, an audible "beeper," a carrying handle, a headphone jack, and an external speaker jack. The R-2000 places the world at your finger tips.



 R-1000 High performance receiver
 200 kHz - 30 MHz • digital display/ clock/timer • 3 IF filters • PLL UP conversion • noise blanker • RF step attenuator • 120-240 VAC (Optional 13.8 VDC).



R-2000 optional accessories:

VC-10 VHF converter • HS-4, HS-5, and HS-6 headphones • DCK-1 DC cable kit • YG-455C 500-Hz CW filter. 150 kHz - 30 MHz • digital display
2 IF filters • PLL UP conversion • noise blanker • RF attenuator • front speaker
100-240 VAC (Optional 13.8 VDC).

More information on these products is available from authorized dealers of Trio-Kenwood Communications, 1111 West Walnut Street, Compton, California 90220.

Specifications and prices are subject to change without notice or obligation.

