No-Doze Contesting The 48-Hour CQ p.

R

44

26

Maximize Your Talk Power!

Easy Add-on WARC

SSB World

Table of Contents

Radio

Amateur

Make The Switch

A VOX In A Box

This is the SSBer's answer to memory keyers—a tape-loop CQer! K1NYK 34

Split That Audio!

Nobody Died

Three courageous amateurs battle

Everybody Equalize!

Get more talk power out of your rig by

tailoring its audio response. K9EID 44

Dec. 1986

Issue#315

USA \$2.95

A WGE Publication

CAN \$3.95

This Pileup's For You!

Narrow-Minded Filtering


This single-chip switched-cap filter goes together in a snap...and has skirts so tight that you'll only hear the dits! WA3IAC 48

1987 World SSB Championships

Results of the 1986 160- and 75-meter

Champions 160- and 75-mete	
results	p. 50
The Fight Against Murphy	p. 40
How To Create A	
Pileup	p. 46
Super-Sharp	
CW Filters	p. 48
1986 Index	p. 90

the	contesting	masses	on	six and	tests, plus rules for 1967's cultion.	
					KE7C	50



Reviews

Vox contesti: The DVK-100 digital voice memory keyer	B8BTH	20
Multi-mode marvel: AEA's PK-232 PAKRATT.	KW10	22
Every ham's computer: Heathkit's HS-148 PC-compatible	KW10	22

Departments

bove and Beyond				•	•					•		76
ATV												
Barter 'N' Buy				•		•			•			54
Dealer Directory				•								94
Feedback												
Fun!				•	•	•	•	•		•	•	70

ett	
ist	Advertisers 64
.00	g West 56
Vev	Say Die
	roducts
98	ndex
	K6K>Packet
	Propagation
5)RP
	RX
	SL of the Month 10
2	RTTY Loop 72
	73 International 82
	Special Events 80
	WEATHERSAT 58

CAN YOU HANDLE THIS MUCH TRANSCEIVER?





- All HF Band Transceiver/ General Coverage Receiver
- New Design
- I00% Duty Cycle Transmitter
- 105dB Dynamic Range
- All Modes Built-In USB, LSB, AM, FM, CW, RTTY
- I2 Volt Operation

The new IC-751A top-of-the-line HF base station transceiver is designed for the ham operator who demands high performance. Whether contesting or QSO'ing for pleasure, the 100 watt IC-751A incorporates the best features of the IC-751, plus brings you to the forefront with the following most-asked for additions.

More CW Control. For the CW enthusiast, the new IC-751A includes an electronic keyer unit, QSK rated at up to 40WPM, standard FL-32A 9MHz/ 500Hz CW filter and CW sidetone to monitor your code in RX or TX modes... great for practice!

All Amateur Band Coverage.

Plus general coverage reception from 100kHz to 30MHz. May be easily modified for MARS operation.

Improved Smooth Tuning. The IC-751A features a newly designed tuning knob for velvet smooth tuning.

Added LED Annunciator. For easily identifying if you're using the tuning speed, dial, or band switching functions.

32 Memories. Mode and frequency may be stored in any of 32 memories...all the memory capability that you'll ever need.

More Stable. Even in the receive mode, the IC-751A has a sophisticated thermal sensor to monitor the internal temperature. The sensor automatically activates the cooling fan which gives maximum stabilitycritical for contesting. Newly Designed Features. The IC-751A boasts a number of newly designed features for better performance ...new 9MHz notch filter to drastically reduce QRM, new AGC system, new compressor for better audio and a new AF gain control system to improve control of the CW sidetone volume.

Options Available. Options for the IC-751A include the IC-PS30 external AC system power supply, IC-PS35 internal AC power supply, IC-AT500 antenna tuner, IC-EX309 microprocessor interface connector, SM-8 or SM-10 desk mics, IC-2KL linear amplifier, RC-10 remote controller, SP-7 or IC-SP3 external speakers, IC-EX310 voice synthesizer, CR-64 high stability 30.72MHz crystal and GC-5 world clock.

Optional Filters. FL-52A CW 455kHz at 500Hz, FL-53A CW-N 455kHz at 250Hz, FL-63A CW-N 9.0106MHz at 250Hz, and FL-33 AM 9.010MHz at 6000Hz filter.





ICOM America, Inc., 2380-116th Ave NE, Bellevue, WA 98004 / 3150 Premier Drive, Suite 126, Irving, TX 75063 All stated specifications are approximate and subject to change without notice or obligation. All ICOM radios significantly exceed FCC regulations limiting spurious emissions. 751A486

MODEL 8000 DUPLEX

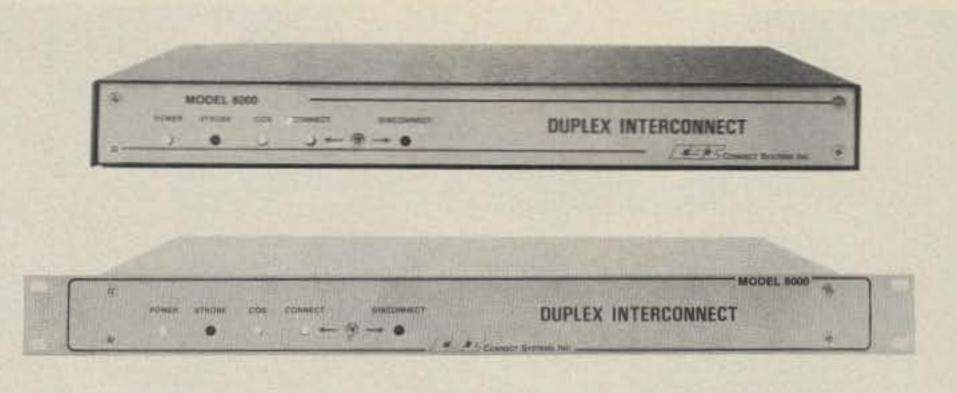
- Desk top or rack mounted versions
- · Pulse or fully regenerated tone dialing
- Full and half duplex operation
- Half duplex privacy mode
- Internally squelched audio
- Powerful toll call protection
- Secret toll override code
- # up # down or multi-digit access
- Ringout
- End to end signalling (DTMF standard)
- Auto answer on 1st, 2nd, 4th or 8th incoming ring
- Mobile to mobile signalling
- Telephone initiated control mode
- · Dip switch selectable hybrid compensation capacitance.
- Programmable timout and mobile activity timers with unique beeps
- Disconnect beep
- Separate repeat level control
- Lightning protection
- Connectors for options
- 10-16VDC powered

28 dip switches make all features user programmable and selectable.

OPTIONS

8001 ANI code validator (up to 1024 access codes)

- 8002 1000 call two tone signalling
- 8003 32 call CTCSS signalling
- 8004 FCC registered coupler
- 8005 Centralized computer billing system



NOW ANYONE CAN ENJOY FULL DUPLEX!

Merely connect a CSI Model 8000 to any duplex base (such as the Yaesu FT-2700RH) and presto...you have an instant full duplex mobile telephone system!

Or, the 8000 can be connected to any repeater for shared use. A landline caller can selectively call any mobile on the system with (end to end) regenerated DTMF (standard), CTCSS (optional) or two tone sequential (optional). Mobiles can even selectively call each other!

Knowing the correct code, a caller can **take control** of the 8000 from any touch phone and **voice communicate** with mobiles that are not equipped with touch dialers.

No other duplex patch offers so much for so little.

FIRST CLASS FEATURES and PERFORMANCE ...COACH FARE!


MAKE YOUR MOBILE TELEPHONE SYSTEM FLY WITH A PATCH FROM CSI



A high performance VOX based patch for simplex systems and for operation through remotely located repeaters.

Thousands of Private Patch III's are in both amateur and commercial use worldwide. Private Patch III enjoys a reputation that is second to none.

CW ID and other powerful features make Private Patch III the best deal going in Vox Simplex phone patches!



MODEL CS-9500

For exemplary simplex performance, the CS-9500 control station interconnect incorporates a full 1/2 second of landline to mobile electronic voice delay. Voice delay assures compatibility with the slowest CTCSS or trunked repeater systems.

Attractively styled to complement any decor.

STANDARD FEATURES (Both models)

- Three simple connections to base radio
- Simplex operation (VOX, of course)
- Digital "fast VOX"
- Toll restrict
- Secret toll disable code
- Selectable tone or pulse dialing
- Automatic busy signal disconnect
- Control interrupt timer
- (maintains positive control in simplex mode)
- Three digit access code (eg. + 73)
- Ringout (reverse patch)
- Ringout inhibit if channel is in use
- Lightning protectors
- Spare relay position
- 110VAC supply
- And much more

OPTIONS: 12 VDC or 230 VAC power FCC registered coupler

DEALERS

AMATEUR ELECTRONIC SUPPLY Milwaukee WI, Wickliffe OH, Orlando FL, Clearawater FL, Las Vegas NV BARRY ELECTRONICS CORP. New York, NY EGE, INC. Woodbridge, VA ERICKSON COMMUNICATIONS Chicago IL HAM RADIO OUTLET Anaheim CA, Burlingame CA, Oakland CA, Phoenix AZ, San Diego CA, Van Nuys CA

HENRY RADIO Los Angeles CA INTERNATIONAL RADIO SYSTEMS Miami, FL JUNS ELECTRONICS Guiver City CA MADISON ELECTRONICS SUPPLY Houston, TX MIAMI RADIO CENTER CORP. Miami FL MIKES ELECTRONICS Ft. Lauderdale, Miami FL N&G DISTRIBUTING CORP. Miami FL

-12

PACE ENGINEERING Tucson AZ

THE HAM STATION Evansville IN


WESTCOM San Marcos, CA

CANADA: CARTEL ELECTRONIC DISTRIBUTORS Surrey B.C.

SKYWAVE RADIO SYSTEMS, LTD. Burnaby, B.C.

CONNECT SYSTEMS INC. 23731 Madison St.

Z3731 Madison St. Torrance CA 90505 Phone: (213) 373-6803



Eureka!

We just struck gold with a miniature, high quality and very reliable DTMF decoder at a rock bottom price of \$59.95. Our DTD-1 will decode 5040, 4 digit codes with the security of wrong digit reset. It contains a crystal controlled, single chip DTMF decoder that works great in bad signal to noise environments and provides latched and momentary outputs. Why carry that heavy gear when its size is only 1.25 x 2.0 x .4 inches and it comes with our etched in stone, legendary, one year warranty.

Instead of sifting through the field...searching, use our super quick one day delivery and cash in on a rare find.

<image>Above



AEA ALINCO ALPHA-DELTA AMECO PUBLICATIONS AMPHENOL CONNECTORS ARRL PUBLICATIONS ARRL PUBLICATIONS BAW BENCHER BUTTERNUT CALLBOOK COAX SUSHCRAFT ANTENNA DAIWA

HUSTLER ANTENNAS ICOM KDK KENPRO KENWOOD LARSEN ANTENNAS

MIRAGE NYE-TUNERS & KEYS SANTEC SPI-RO ANTENNAS TOKYO HY-POWER WELZ



"When You Buy, Say 73"

EVER SAY DIE

Number 18 on your Feedback card

D'JA SEE THE NATIONAL GEOGRAPHIC?

The October issue of National Geographic got me all excited three new republics about to be formed in the Pacific! In case you're not an NG reader, the three new republics which are being made from U.S. trust territories which have been under the auspices of the U.N. are the Republic of Palau (Bilau), the Republic of the Marshall Islands, and the Federated States of Micronesia.

Presumably these three new countries will have to form their own FCCs to regulate communications and issue licenses. Presumably they'll have new call prefixes to go along with their new status. Presumably there will be the usual panic to get these worked and confirmed. be about as separate a country as Puerto Rico. It'll be the same in country status as before—probably with no call prefix change.

The article in National Geographic was vague on just when these trust territories would assume republic status—this hinges on a U.N. confirming vote. The countries have their new flags and are getting ready to be in business.

For the last two years I've been trying to work some time into my schedule to get to some of these islands—to do some DXing—take pictures and skin dive. I had in mind visiting Palau, Truk, Ponape, Majuro, and possibly Yap. It's a long time since I've been to any of those places. During the war I got to Majuro for a couple of short vacations. Majuro is a large atoll made up of a ring of islands around a beautiful lagoon. Each of the islands had been given a girl's name—the submarine rest camp was on Myrna and the submarine tender there was the *Bushnell*, named after a great-great-grandfather of mine who invented one of the first submarines.

It was in the Majuro lagoon that I did my first skin diving, using a Momsen Lung which I'd converted. I was unable to convince anyone else to even try it. It was also on Majuro that I heard about Amelia Earhart and Fred Noonan crashing in the lagoon on their illfated flight to Howland Island they and their plane were removed by the Japanese, who owned the islands at that time.

The submarine rest camp at Majuro was fine—you couldn't



Editorial Offices WGE Center Peterborough NH 03458-1194 phone: 603-525-4201

Advertising Offices

WGE Center Peterborough NH 03458-1194 phone: 800-225-5083

Circulation Offices

WGE Center Peterborough NH 03458-1194 phone : 603-525-4201

Manuscripts


Contributions in the form of manuscripts with drawings and/or photographs are welcome and will be considered for possible publication. We can assume no responsibility for loss or damage to any material. Please enclose a stamped, self-addressed envelope with each submission. Payment for the use of any unsolicited material will be made upon acceptance. All contributions should be directed to the 73 editorial offices. "How to Write for 73" guidelines are available upon request. US citizens must include their social security number with submitted manuscripts.

Subscription Information

Rates: in the United States and Possessions: One Year (12 issues) \$24.97; Two Years (24 issues) \$45.47. Elsewhere: Canada and Mexico-\$39.00/1 year only, US funds. Foreign surface mail-\$45.00/1 year only, US funds drawn on US bank. Foreign air mail-please inquire. To subscribe, renew or change an address: Write to Subscription Department, PO Box 931, Farmingdale NY 11737. Send Canadian changes of address to: 73, PO Box 1051, Fort Erie, Ontario CANADA L2A 5N8. Return postage guaranteed. For renewals and changes of address, include the address label from your most recent issue of 73. For gift subscriptions, include your name and address as well as those of gift recipients. For questions concerning your subscription and to place subscription orders, please call us toll free at 1-800-645-9559 between 9 am and 5 pm or write to 73, Subscription Department, PO Box 931, Farmingdale NY 11737. 73 Amateur Radio (ISSN 0745-080X) is published monthly by WGE Publishing, WGE Center, Peterborough NH 03458-1194. Second class postage paid at Peterborough NH 03458 and at additional mailing offices. Canadian second class mail registration number 9566. Entire contents copyright © 1986, WGE Publishing. All rights reserved. No part of this publication may be reprinted or otherwise reproduced without written permission from the publisher. Microfilm Edition-University Microfilm, Ann Arbor MI 48106. Postmaster: Send address changes to 73 Amateur Radio, Subscription Services, PO Box 931, Farmingdale NY 11737. Nationally distributed by International Circulation Distributors. Contract: The mere reading of this hereby constitutes a legal contract between you and the 73 publisher. Under Penalty Of Law and the terms of this contract, you are to immediately fill out the Reader Service card, circling the numbers of the ads in which you have an interest, and mail the card post-haste (what else?) to The Publisher. You have further agreed as part of this contract to purchase at least one of the products indicated on the card-to enjoy the use of said product and mention it frequently to your ham friends-being sure they are well aware that you found this extraordinary item in the pages of 73. You are to provide a complete report on this, listing the calls of hams contacted, to The Publisher. Then you can rest.

Also being formed is the Commonwealth of the Northern Mariana Islands, but I suspect this will

4



"Are you the handsome one who advertised for 'Ham Help'?" 73 Amateur Radio • December, 1986

ask for a more beautiful spot with white sand beaches, an incredible lagoon, palm trees, and a perfect climate. We went there twice in 1944 for two-week rests while the tender repaired and updated our boat. Our barracks were in Quonset huts-there were movies every night-followed by gedunks (ice cream). When we arrived, the first order of the day was to get our mail-then our pay. This was followed closely by a flurry of poker games which moved most of the money into the more skillful hands. Those were some of the highest stakes poker games I've ever seen-except in the movies.

I remember when we arrived at Majuro for the second visit. Normally gambling wasn't allowed on the boat, but once we were tied up at Majuro the taboo seemed to be off and a 25c limit poker game sprang up in the crew's mess. Being normally a very lucky card player, I sat in. I've never had such a run of bad luck in my life we played for about four hours and I didn't win one single hand. The only winnings I had were on side bets on who would have the worst hand—I did pretty well with

Continued on page 10

KENWOOD

... pacesetter in Amateur radio

HearitAll



High performance receiver

THE high performance receiver is here from the leader in communications technology-the Kenwood R-5000. This all-band, all mode receiver has superior interference reduction circuits, and has been designed with the highest performance standards in mind. Listen to foreign music, news, and commentary. Tune in local police, fire, aircraft, weather, and other public service channels with the VC-20 VHF converter. All this excitement and more is yours with a Kenwood R-5000 receiver!

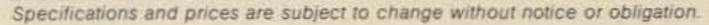
- Covers 100 kHz-30 MHz in 30 bands, with additional coverage from 108-174 MHz (with VC-20 converter installed).
- Superior dynamic range. Exclusive Kenwood DynaMix[™] system ensures an honest 102 dB dynamic range. (14 MHz, 500 Hz bandwidth, 50 kHz spacing.)





- 100 memory channels. Store mode, frequency, antenna selection.
- Voice synthesizer option.
- Computer control option.
- Extremely stable, dual digital VFOs. Accurate to ±10 ppm over a wide temperature range.
- Kenwood's superb interference reduction. Optional filters further enhance selectivity. Dual noise blankers built-in.
- Direct keyboard frequency entry.

R-2000 150 kHz-30 MHz in 30 bands All modes
 Digital VFOs tune in 50 Hz, 500 Hz, or 5 kHz steps • 10 memory channels Programmable scanning
 Dual 24-hour digital clocks, with timer . 3 built-in IF filters (CW filter optional) . All mode squelch, noise blanker, RF attenuator, AGC switch, S meter • 100/120/ 220/240 VAC operation · Record, phone jacks Muting terminals
 VC-10 optional VHF converter (118-174 MHz)





 Choice of either high or low impedance antenna connections.

- Kenwood non-volatile operating system. Lithium battery backs up memories; all functions remain intact even after lithium cell expires.
- Power supply built-in. Optional DCK-2 allows DC operation.
- Selectable AGC, RF attenuator, record and headphone jacks, dual 24-hour clocks with timer, muting terminals, 120/220/240 VAC operation.

Optional Accessories:

- VC-20 VHF converter for 108-174 MHz operation • YK-88A-1 6 kHz AM filter
- YK-88S 2.4 kHz SSB filter YK-88SN 1.8 kHz narrow SSB filter • YK-88C 500 Hz CW filter • YK-88CN 270 Hz narrow filter
- DCK-2 DC power cable
 HS-5, HS-6, HS-7 headphones • MB-430 mobile bracket
- SP-430 external speaker
 VS-1 voice synthesizer • IF-232C/IC-10 computer interface.

More information on the R-5000 and R-2000 is available from Authorized Kenwood Dealers.

KENWOOD

TRIO-KENWOOD COMMUNICATIONS 1111 West Walnut Street Compton, California 90220

KENWOOD

... pacesetter in Amateur radio

"DX-citing!"

TS-440S Compact high performance HF transceiver with general coverage receiver

Kenwood's advanced digital know-how brings Amateurs world-wide "big-rig" performance in a compact package. We call it "Digital DX-citement"-that special feeling you get every time you turn the power on!

Covers All Amateur bands

General coverage receiver tunes from 100 kHz-30 MHz. Easily modified for HF MARS operation.

- Direct keyboard entry of frequency
- All modes built-in USB, LSB, CW, AM, FM, and AFSK. Mode selection is verified in Morse Code.
- Built-in automatic antenna tuner (optional) Covers 80-10 meters.
- VS-1 voice synthesizer (optional)

Superior receiver dynamic range

Kenwood DynaMix[™] high sensitivity direct mixing system ensures true 102 dB receiver dynamic range. (500 Hz bandwidth on 20 m)

• 100% duty cycle transmitter Super efficient cooling permits continuous key-down for periods exceeding one hour. RF input power is rated at 200 W PEP on SSB, 200 W DC on CW, AFSK, FM, and 110 W DC AM. (The PS-50 power supply is needed for continuous duty.)

10

weren 1111

- Adjustable dial torque
- 100 memory channels

留在4400公共用111

Frequency and mode may be stored in 10 groups of 10 channels each. Split frequencies may be stored in 10 channels for repeater operation.

- TU-8 CTCSS unit (optional) Subtone is memorized when TU-8 is installed.
- Superb interference reduction

IF shift, tuneable notch filter, noise blanker, all-mode squelch, RF attenuator, RIT/XIT, and optional filters fight QRM.

- MC-43S UP/DOWN mic. included Computer interface port
 - 5 IF filter functions

Construction of the second

Dual SSB IF filtering

A built-in SSB filter is standard. When an optional SSB filter (YK-88S or YK-88SN) is installed, dual filtering is provided.

- · VOX, full or semi break-in CW
- AMTOR compatible





Optional accessories:

 AT-440 internal auto, antenna tuner (80 m-10 m) AT-250 external auto. tuner (160 m-10 m) AT-130 compact mobile antenna tuner (160 m – 10 m) IF-232C/IC-10 level translator and modem IC kit . PS-50 heavy duty power supply . PS-430/ PS-30 DC power supply • SP-430 external speaker . MB-430 mobile mounting bracket YK-88C/88CN 500 Hz/270 Hz CW filters
 YK-88S/ 88SN 2.4 kHz/1.8 kHz SSB filters MC-60A/80/85 desk microphones . MC-55 (8P) mobile microphone HS-5/6/7 headphones SP-40/50B mobile speakers • MA-5/VP-1 HF 5 band mobile helical antenna and bumper mount • TL-922A 2 kw PEP linear amplifier . SM-220 station monitor VS-1 voice synthesizer SW-100A/200A/2000 SWR/power meters • TU-8 CTCSS tone unit PG-2S extra DC cable.

Kenwood takes you from HF to OSCAR!



Complete service manuals are available for all Trio-Kenwood transceivers and most accessories. Specifications and prices are subject to change without notice or obligation.

TRIO-KENWOOD COMMUNICATIONS 1111 West Walnut Street Compton, California 90220

QRX...

EDITED BY PERRY DONHAM KW10

In Orbit

AMATEUR RADIO may soon have a permanent presence in space! Roy Neal K6DUE, Vern Riportella WA2LQQ, Bill Tynan W3XO, Larry Price W4RA, Dave Sumner K1ZZ, and NASA's Dr. Tony England WØORE met recently to discuss the possibility of including a ham shack on board the U.S. manned space station due to fly in 1995. Three main functions will be stressed in a proposal to be submitted to NASA early next year: recreation, utilization, and education. The station will be used to give astronauts something to do in their spare time during their long months in space, and an "autopilot" mode is planned to allow the equipment to be used as a flying repeater (that way the system could be utilized when the astronauts are not using it, instead of just sitting idle on the shelf). The most exciting aspect of the project is education. One idea is to have a set of roving vans outfitted with communications gear which would periodically visit school classrooms. The students would get a chance to talk one-on-one with the scientists aboard the spacecraft; a one-way fast-scan downlink is also being considered so that the children can also see who they are talking to. The space station program is a result of President Reagan's 1984 directive to place a permanently manned platform in space.



Kids at Camp Kern crowd around the operating position.

Novice license in one week! The result? Seven new Novices in the first one-week session. with 13 more licensed in the remaining five sessions. The sixteen boys and four girls ranged in age from nine to fourteen years old. John says that the biggest problem was answering the children's questions ("What's a hernia operation?") and finding interesting people to talk to on the air. It was also a bit difficult, he says, to explain to the kids that they had to learn Morse code ... especially when the packet station across the room was spewing out error-free data at 1200 baud. Would he do it again? Yes! In fact, next year's plans include expanding the program to two more camps.

Number 23 on your Feedback card

depicting the student's impression of ham radio in a photograph, drawing, painting, or illustration. Artwork should be no larger than 11 x 14 inches, and must be accompanied by an official entry form. Each entrant must be sponsored by an ARRL member—a list of sponsors and copies of the entry form are available by writing to the ARRL, Department Y, 225 Main Street, Newington CT 06111. The deadline for entries is February 1, 1987.

Stoner Stoned

THE FCC has said "no" to Don Stoner's Public Digital Radio Service. Stoner wanted to put a no-code, low-power packet service on a portion of the amateur six-meter band (52-54 MHz). Don's system went to great extremes to avoid interference to television reception, including smart controllers that would automatically reduce the transmitter's power to the minimum level necessary for communication (we need that on 20 meters!). The biggest stumbling block to Don's request is an agreement at WARC-79 that the spectrum from 50 to 54 MHz would be exclusively allocated to hams in Region 2. In dismissing the petition, the commission suggested that another home be found for the PDRS, possibly at 900 MHz. Our 902-928-MHz allocation is not exclusively amateur. I think that the FCC is being very positive about the creation of this new service, and a PDRS should become a reality once the technical details can be worked out.

Youngster

THE WESTLINK REPORT has announced the winner of the 1986 Young Ham of the Year competition. Shawn Alan Wakefield WK5P received the honor at the Ham/West convention in Las Vegas (thanks to Yaesu for picking up Shawn's air fare and hotel bill). At the banquet, Westlink Editor Bill Pasternak WA6ITF cited Shawn's outstanding contributions to the hobby, including the formation of a ham radio Explorer's Post and the creation of a ham club at his high school. Shawn is 16 years old; with a record like his, the future looks bright.

Camp Kudos

THE DAYTON AMATEUR RADIO ASSOCIA-TION went to camp this summer. John McCoy NS8A, backed by DARA, spent six weeks at Camp Kern, a branch of the Dayton YMCA, introducing youngsters to the excitement of ham radio. Equipment was donated by ICOM, Moseley, and Butternut, and a complete HF/VHF/packet station was set up in an old bath house. The original DARA plan was to demonstrate ham radio to the campers, then contact them after the summer to enroll them in classes. John, however, decided to go full bore and encouraged the kids to earn their

Rumor Or Fact?

WE MIGHT AS WELL confirm the rumors that have been floating around concerning a new DX award...look for an official announcement and rules for 73's version of DXCC in the January, 1987, issue! Here are a few tidbits to whet your palate: Nearly 400 countries are on the list (ARRL's DXCC has just over 300); everybody starts at zero on January 1st; there won't be a big headache with card-checking; about twenty special endorsements are available. This award is the one to shoot for!

Is It Art?

THE ARRL is sponsoring a national art contest for students. First, second, and third prizes will be awarded in three age categories (8–12, 13–15, and 16–18), and the winning entries will be sent along to a worldwide competition sponsored by the ITU in Geneva. The theme of the contest is "Youth In Amateur Radio." The judges are looking for original art

Exams Examined

NOW THAT the volunteer examiner system has proven itself, the FCC is looking toward getting out of the examination business completely. In a recent Notice of Inquiry (FCC 86-400), the commission proposes handing over commercial radio operator examinations to the private sector. This would save the FCC money and provide more testing opportunities. Comments are being solicited regarding whether handing over commercial testing is a good idea, and if so, how examiners should be picked and funded; send your comments to the FCC, 1919 M Street NW, Washington DC 20554.

Test Tip

IT'S NEARLY TIME for another edition of the popular 73 World SSB Championships, scheduled for January. Now is the time to send off for your official log sheets—drop an SASE in the mail to Bill Gosney KE7C, World Championship Contests, 2665 North Busby Road, Oak Harbor WA 98277. You'll find the results of the 1986 160- and 75-meter contests starting on page 50 of this issue.

73 Amateur Radio • December, 1986 7

House Hams

AN INTERESTING CONCEPT has been put forth by Jim McNalley in a working paper released by the FCC's Office of Plans and Policy. Jim suggests that it would be nice to allow members of a household to use ham equipment to communicate with the station licensee when he or she is mobile or portable. In other words, you could chat with your wife on two meters while you were driving home, even if she doesn't have a license. Communications would be identified by the station call. Jim feels that such a modification to amateur radio would increase the value and popularity of the service, and that the ham community could exercise enough discipline to keep the operation clean. This isn't an NPRM or NOI or anything official; it's just someone at the OPP blue-skying. We certainly should give it some thought, though, and we'd like you to drop 73 a note telling us whether or not you think it is a good idea. The address is 73 Magazine, WGE Center, Peterborough NH 03458, Att: OPP.

Culled Calls

HERE'S SOME MORE INFORMATION on the proposal to allow hams to choose their own callsigns. Basically, the FCC has decided that it would be no trouble at all to let an outside organization issue "special" calls. The commission would still issue a callsign to each licensed amateur; you then would have the choice of using that call or applying for a special one. There haven't been any firm proposals submitted yet, but tentative plans have calls costing between \$20 and \$30. Priority would be given to requests for calls that were lost due to a move into a different area (remember when you had to do that?), and requests for calls of Silent Keys by a family member or memorial station. One hitch in the idea is that the FCC would like to spread the responsibility among several groups (similar to the VEC program). This certainly complicates record keeping-all of the organizations would have to share a data base. Also, the League has indicated that they are interested in issuing callsigns only if they have exclusive authority, something that may not be legal under antitrust law.

ECPA Passes

AMIDST A BIT OF CONFUSION, the Senate has passed the Electronic Communications Privacy Act. The ECPA was tacked on to a drug-abuse program bill that passed easily. However, there is some concern about the method used to get the ECPA through Congress—specifically, a report must be issued by the House Judiciary Committee before it can be sent to President Reagan for his signature. The Act is much different from the version first proposed, which sought to make illegal reception of just about every commoncarrier radio service. The ECPA passed by the Senate makes legal the reception of cordless telephones, pagers, marine and aeronautical communication, ham, CB, GMRS, government, law enforcement, police, and fire transmissions. About the only thing that it is illegal to listen to is cellular telephones. It's nice to see the Act toned down, but I still think that any restriction on reception of radio signals is a violation of a fundamental right. Is it time for a bit of civil disobedience?

Found, Fined

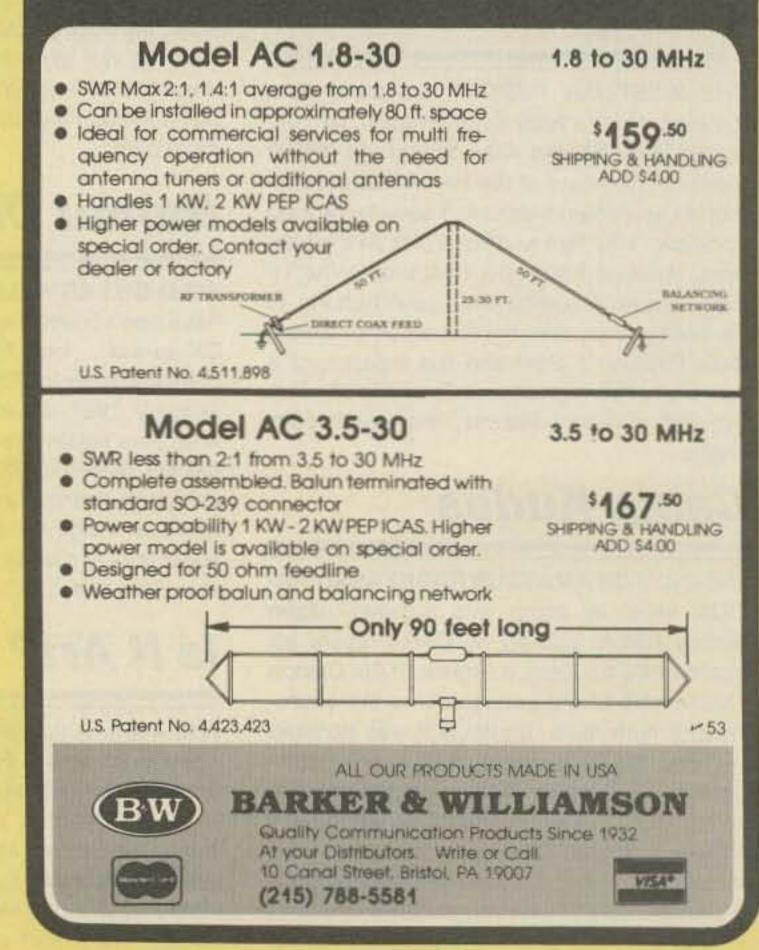
I KNOW I PROMISED not to mention Herb Schoenbohm KV4FZ for a while, but his name popped up in connection with a recent FCC raid in the Caribbean. Acting on several complaints from hams, engineers from the San Juan field office tracked down **David Ackley W4UWH** on St. Thomas, who was intentionally interfering with a net on 40 meters (doubly bad since David has a Technician-class license). Herb's name comes up because Ackley was retransmitting taped recordings of KV4FZ. W4UWH was fined \$1,450 for his violations.

Aloha

THANKS to our friends at The Westlink Report, Amateur Satellite Report, and The W5YI Report for help with this month's QRX. Also, since it's that time of year (again!), best wishes for a safe and happy holiday season.



CONTINUOUS COVERAGE ANTENNAS FOR COMMERCIAL & AMATEUR SERVICE



KENWOOD

... pacesetter in Amateur radio

45 Affordable Watts! TM-201B/401B SP-50B deluxe mobile speaker

Super-compact mobile transceivers

The TM-201B boasts a powerful 45 watts output, easy-to-operate front panel controls, and ultra-compact size. The GaAsFET receiver front end provides high sensitivity and wide dynamic range. Receive and transmit characteristics are tailored for minimum distortion and excellent audio quality. Both the TM-201B and the TM-401B are supplied with a high-quality external speaker, 16-key **DTMF** microphone and mounting bracket.


 45 watt output, with HI/LO power switch (TM-401B has 25 watts output.)5 W low.



- Programmable, multi-function scanning
- High quality external speaker supplied
- Audible beeper confirms operation

Optional accessories:

- SW-100A/B SWR/power meters
- SW-200A/B SWR/power meters
- SWT-1 2 m antenna tuner
- SWT-2 70 cm antenna tuner
- PG-2N extra DC cable
- PG-3B DC line noise filter
- MB-201 extra mobile bracket



Optional FC-10 frequency controller

Convenient control keys for frequency UP/DOWN, MHz shift, VFO A/B, and MR (memory recall or change memory channel).

- Dual digital VFOs TM-201B covers 142-149 MHz, includes certain MARS and CAP frequencies TM-401B covers 440-450 MHz
- 5 memories plus "COM" channel, with lithium battery back-up

DWN

PS-430 power supply

REV

REV

- TU-3 or TU-3A two frequency tone encoder
- FC-10 frequency controller
- MC-55 (8-pin) mobile microphone
- SP-40 compact mobile speaker

2m FM TRANSCEIVER

UHF FM TRANSCEIVER

OFF KENWOOD

TM-2018

ALCET

More information on the TM-201B/401B is available from authorized dealers.


TM-401B is similar to the TM-201B, but covers 440-450 MHz and is 25 watts. Specifications and prices subject to change without notice or obligation. Complete service manuals are available for all Trio-Kenwood transceivers and most accessories.

KENWOOD

KENWOOD

LOW

TRIO-KENWOOD COMMUNICATIONS 1111 West Walnut Street Compton, California 90220



from page 4

that. So, even with the quarter limit, I found myself out a couple hundred dollars—a month's pay. I went to the next table where a crap game was going and won it all back (and more) in about two minutes.

You can tell me all you want about there not being any luck in gambling—it's statistically impossible to lose for four hours. No, no one was cheating.

Another sport at Majuro was making Gilly. When our crew went ashore they took along the coffee urn, complete with the special insides made by our machinists so it would distill torpedo (denatured) alcohol into a slightly less deadly fluid we called Gilly, which was mixed with canned grapefruit juice. Soon we had drunken sailors staggering around throwing huge chunks of coral on the tin Quonset hut roofs, yelling "depth charge!"

It'd be fun to get back and see Majuro again. I'm sure nothing is left of the rest camp on Myrna, just as there wasn't a sign of Camp Dealey on Guam—only a gas station with the name. attacking Yap, left them alone and took their frustration out on us, a safer target. They strafed us and then bombed us, forcing us to dive. One bullet hit the hull right above my head where I was sitting in the crew's mess just before we dove.

We spent a good deal of time circling Palau, so I'd like to get there and see what I missed 42 years ago. I don't know just what it'll cost to visit these islands, but I'm sure it won't be very expensive. Are there any of you who have some time and can afford a short island-hopping trip like that with me? It'd be a lot more fun with two or three fellow hams than alone. It'd be a trip you'd never forget.

Micronesian Airlines gets to all these islands, so it's not difficult to get around. Most of 'em have at least a small hotel, so there's a place to stay. I'll bet we can find some local hams who will be delighted to help make our visit fun. Heck, we might not even have to carry hundreds of pounds of ham gear and take the time and work to just want a new country confirmation. It's a royal pain in the ass for most hams in rare spots.

QSL managers help some, but that doesn't get you out of pileups and breakers frantic to get your card. It's almost impossible to have a normal contact with anyone, a factor which often drives operators in rare countries off the air entirely. Imagine if all you could ever make were contest type contacts! Imagine if every time you tried to actually talk with someone you got breakers who were increasingly nasty about getting a contact before the band conditions changed. Is it any wonder ops in rare countries get fed up in short order? Perhaps you can understand why ops in rare spots are so anxious to have visitors come in and work the bands to take off some of the heat.

Of course, as DXers know, the heat doesn't stay off for long. We seem to be able to generate more DXers spontaneously, so no matter how worked out a rare country may be, a few months later there are pileups again.

Until you've worked the business end of the pileups you don't really get the excitement of amateur radio. Sure, it gets old after a while, as does almost any excitement, but for the short run there's PUBLISHER Wayne Green W2NSD/1 ASSOCIATE PUBLISHER Stuart Norwood

AFF

EDITOR Perry Donham KW10

MANAGING EDITOR Chris Schmidt KA1MPL

PRODUCTION EDITOR Steve Jewett KA1MPM

Richard Phenix

COPY EDITOR Robin Florence

ASSOCIATES Mike Bryce WB8VGE John Edwards KI2U Bill Gosney KE7C Jim Gray W1XU Dr. Marc Leavey WA3AJR Bill Pasternak WA6ITF Harold Price NK6K Peter Putman KT2B Mike Stone WB0QCD Dr. Ralph Taggart WB8DQT

ART DIRECTOR/ PRODUCTION SUPERVISOR Dianne Ritson

> PHOTOGRAPHER David Leifer N2ESS

> > ADVERTISING 1-603-525-4201 1-800-225-5083

SALES MANAGER Nancy Ciampa-Mallette

I'd enjoy visiting Palau and Yap, too. The last time I was there we had to stay about a mile offshore in our submarine. We did lifeguard duty at Yap when Navy aircraft raided it. We chugged around on the surface watching for any downed American planes. The Japanese planes, frustrated by the number of American planes get it all set up.

Amateurs in rare spots are always delighted when someone comes in and works the pileups for them—as long as they handle the QSLs too and don't cause the local hams the trouble and expense of cleaning up after 'em with QSL cards. Many hams in rare spots do all they can to avoid the QSL chores brought on by the thousands of hams who have no interest in them personally, but



QSL OF THE MONTH

To enter your QSL, mail it in an envelope to 73, WGE Center, 70 Rte. 202 N., Peterborough NH 03458, Attn: QSL of the Month. Winners receive a one-year subscription (or extension) to 73. Entries not in envelopes cannot be accepted. little in amateur radio to compare with the kick of operating from some really wanted country. Heady stuff.

My first experience with this was back in 1958 when six of us went to Navassa Island and put KC4AF on the air. We operated around the clock for a few days and had the time of our lives. Half of the chaps on the trip smoked, so they're no longer alive. Navassa was a tiny, uninhabited island off the coast of Haiti—belonged to the U.S., hence the KC4 call.

We all drove to Miami, took our rigs, generators, antennas and towers on a cargo ship to Nassau in the Bahamas, where we hired a motor-sailer ship which took us down to Navassa. It was one hell of a trip down, with us going through the edges of a hurricane. Navassa has no beaches—the only way you can get on the island is by climbing up the sheer cliff using a hanging ladder put there for occasional Coast Guard visits. It's a trip of a lifetime.

One trip to Navassa is enough for even the most dedicated DXpedition fanatic—it's one of the tougher places to get to in the world. Naturally, I went there again in 1973 with another group ADVERTISING SALES Jim Godron N1EJF SALES SERVICES MANAGER Hope Currier

WGE PUBLISHING, INC.

VICE PRESIDENT, PUBLISHING Jim Connell

VICE PRESIDENT, DEVELOPMENT James S. Kendrick

CHIEF FINANCIAL OFFICER Richard Yee

BUSINESS MANAGER David P. Raether

Bill Heydolph

SYSTEMS MANAGER Sara B. Philbin

TYPESETTING/PAGINATION Bob Dukette, Linda Drew, Susan Allen

GRAPHICS SERVICES Richard Clarke, Manager; Sue B. Flanagan, Dan Croteau, Deborah Smith

Editorial Offices WGE Center Peterborough, NH 03458-1194 603-525-4201

Wayne Green Enterprises is a division of International Data Group.

73 Amateur Radio (ISSN 0745-080X) is published monthly by WGE Publishing, Inc., a division of Wayne Green Enterprises, Inc., WGE Center, Peterborough NH 03458-1194. Entire contents © 1986 by WGE Publishing, Inc. No part of this publication may be reproduced without written permission from the publisher.

10 73 Amateur Radio • December, 1986

Uncle Ben says ... "I give you much more than just the lowest price...

When you get that exciting new piece of equipment from me, you know you are going to be completely happy I see to it, personally! I also give you earliest delivery, greatest trade-in allowances, my friendly assistance in every possible way.

Just ask any of the many thousands of hams all over the world who have been enjoying my friendly good service

"Uncle Ben" Snyder, W2SOH the head man of "HAM HEADQUARTERS, USA®" ... Since 1925!

for over a half a century. 73, Uncle Ben, W2SOH

• CALL ME (516) 293-7995 • WRITE ME ... • SEE ME ... For my prompt, personal reply.

At one of the world's largest Ham Supply Centers!




"When You Buy, Say 73"

73 Amateur Radio • December, 1986 11

and operated as KC4DX. I'm a sucker for adventure.

Operating from the new Pacific republics won't be quite as adventurous as Navassa, but I know the pileups will be record breaking. If you don't know how to handle 'em when you go there, you'll be an expert when you get back. Perhaps I should give some lessons. I've operated from a lot of rare spots-let's see, some of the rarer places I've activated were Kenya, Lebanon, Syria, Iran, India, Nepal, New Caledonia, Fiji, Wake Island, Philippines, Sabah, Sarawak, Western Samoa, American Samoa, Tahiti, Jordan, Thailand, South Korea, Swaziland, and Lesotho.

If there are some of you readers interested in visiting the new republics and putting them on the air for a while, let me know and I'll start putting together a DXpedition. Of course, I suppose some group will want to grab "the glory" and go there first. How glory has any real meaning in the small world of amateur radio, I'm not sure. To me it's the fun of going there and working the pileups. I really don't care if I'm first or fifth, so if there are some fanatics to whom this is really important—



Would you buy a used Wouff-Hong from this man?


first I suggest investing in a psychological evaluation of your sanity...which I know you will fail. There's no glory in amateur radio, just fun to be had.

The hams who sit around anxiously waiting for emergencies so they will have a crack at becoming famous by winning an award for their emergency work have things all out of balance. We should set up to handle emergencies because we enjoy doing it. We should work DX because we enjoy it—and not be willing to kill in order to move up one line in a listing in *QST*. St. Peter does not read *QST*—I hope that doesn't shatter your whole world. I'd even suggest that God doesn't read *QST*, but I know a lot of DXers who place *QST* way above the Bible wouldn't believe me.

So, are you going to face up to

your responsibilities as a ham? Are you going to stop taking all the time and start giving for a change? Isn't it time you started making amateur radio more fun for others instead of making so many other DXers miserable with your incessant breaking in and calling in pileups? You know as well as I that you are illegal when you're doing that. You know it's against the LAW to intentionally interfere with other radio signals-and that is precisely what you are doing in a pileup. Don't you try and weasel with that wide-eyed innocence of yours telling me you didn't know anyone else was on the frequency. You did so know and you maliciously stomped all of 'em. That's deliberate and malicious interference.

You say you haven't the time for a trip? Hogwash! Of course you have. You have the time to do anything you really want to. If you've gotten yourself tied to a job where you can't get away now and then when you want, you should start thinking in terms of going into business for yourself. Hey, you only get one run through this life and the years are going by faster and faster. If you don't get horsed around to where you can get away





prop In


9 -

10

Charge-Rite.

rapidcharger for ICOM rapidcharge batteries; BP2, BP5, BP7, BP8





include \$3.00 shipping &hdlg

Fla. residents include 5% tax

* Charges a BP5 in 1 hr. from 110 vac or 12 vdc
* Complete with mobile cord and ac transformer

available from Charge-Hite

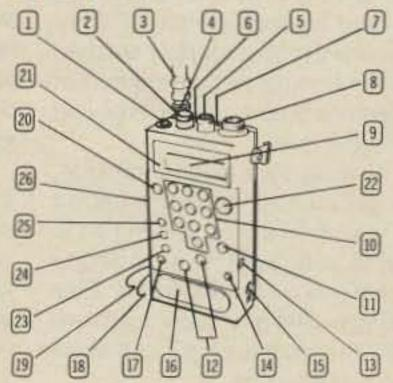
P.O. Box 17015 Plantation, Fl. 33318 305-476-8580

-171



PACKED WITH SONY STATE-OF-THE-ART TECHNOLOGY

(1) POWER Switch (2) Volume Control (3) 11" Helical Antenna (4) BNC Antenna Connector (5) Squeich Control. Features both manual and automatic modes. (6) Earphone Jack (7) AM External Ant Jack (8) Band Selector. Selects Air, PSB, AM, or FM. (9) LCD Display (See detailed illustration above) (10) Counter Keys. Used to program frequencies for direct tuning and memories, and also to recall memories. (11) EXECUTE Key (12) SCAN Keys. Used for scan tuning and manual tuning. (13) LIGHT Switch (14) KEY PROTECT. Locks out all keys on front face. (15) EXTERNAL DC INPUT (16) High Quality Speaker (17) ENTER Key. Used to memorize frequencies. (18) Battery Compartment (rear) (19) 9kHZ/10 kHZ Selector (Inside battery compartment). Used to change MW tuning interval. (20) DIRECT Key. Used for direct tuning. (21) LED Receive Indicator (22) MEMORY Scan Key. Used for scan tuning each memory bank. (23) PROGRAM Key. Used to initiate the program function. (24) DELAY Key (25) PRIORITY Key. Used for sampling a priority channel every 3 seconds. (26) Heavy Duty Body. Rugged military/industrial grade construction. AND DON'T FORGET... IT'S A SONY!





"When You Buy, Say 73"

for a week or two to get to Palau or some place with me, it's time to start getting your...er...stuff together.

I guarantee you don't know many people (any, actually) who are busier than me. Yet I can get away when I make up my mind to do it. I manage to go on the twoweek Asian electronic show tour every October. I get away for a few days of skiing every January (and you're welcome to join me if you've got an HT and the time). I get away for a skin diving trip in the summer. I also have been getting to a lot of hamfests and conventions-and still I've managed to run my businesses-perhaps not as well as I could if I didn't do anything else, but the trade-off is fine.

I tried to get you to come with me this October on a DXpedition to Korea, Taiwan, Hong Kong, Sabah, Brunei, and Sarawak. After writing about it for months I had maybe a half dozen hams who felt they could afford the time and money for the trip-not enough to make it feasible. That's pitiful. I should have had a hundred or more queued up wanting to go. I guarantee you that if I proposed anything like that in Japan I'd have a hundredprobably more like 500-anxious to go. We're not going to get amateur radio back to life and fun unless we're all having fun. Right now the hobby is dying-which is no news flash. There are a number of things you can do to help-as I've written-like get on the air and work Novices-make hamming fun for them by giving them some entertaining contacts. Getting your ham club to sponsor a school radio club in your community is another big winner. Getting on the air and making life fun for other hams with your cheerful personality isn't going to hurt either. Let everyone know you're enjoying amateur radio. Working DX is a whole lot of fun, so get yourself into gear-get out of your damned rut and hie off to some rare spot and generate some pileups to whip down. Take along packet gear, slow scan, and RTTY-make it even more exciting for these ops.

computer printout photos. It's not a new dodge, but this is the first system I've seen which spurts out full-color pictures (see my photo, page 12). They've had black and whites for around ten years now.

The first computer photo printing systems were quite expensive, requiring a minicomputer for power. They did a land office business. Then it got so you could do the same work with a microcomputer at a fraction of the investment, so systems proliferated, killing the market.

"There are hundreds of hams whose perspective is so incredibly distorted that they actually believe it makes a difference whether they've worked 320 or 321 countries."

Around three or four years ago I remember Tuft's Electronics using an Apple II at Dayton to print stuff on hats-that's where the hat you've seen me wearing on the cover and in subscription ads was made. They did T-shirts with the same system. It's possible this business can be revived with color pictures. Like the black and white printouts, these can be imprinted on Tshirts... or whatever. It's too bad we don't use handkerchiefs any more-you could send one with your picture on it to your friends so they could wipe their nose on you. Maybe there's a market for photo toilet paper? I'll bet I could sell tons of Kaddafi's pictures this way. And never mind what picture would sell best at ARRL HQ. At any rate, if you live where you think you might be able to keep something like this going-in a busy mall-at exhibitions-hamfests-the whole outfit costs about \$15,000. That includes the Apple II, disk drive, color monitor, video camera, photoflash and parasol, color printer, control unit, and heated shirt press. If business gets out of hand, the system is expandable to two printers, a tape storage system for the freeze-frame pictures, and so on.

es are minimal, so mostly you have to make enough to pay for your hardware investment. If you put \$3,000 down and borrow \$12,000 from the bank at 10% you've got an overhead of around \$600 a month for two years to pay off the works. Thus, if you clear \$3 per picture, including your time, you've got to sell about 200 pictures a month to break even. If you only work 20 evenings a month the first ten pictures a day will pay off the system...the rest is gravy.

Whoa! I'm not suggesting you rush out and buy a computerized color printing outfit and make a bundle, though that isn't a bad idea. I'm more pointing out that there are a thousand ways to make money if you keep your eyes open for 'em. Keep your imagination honed. I spotted this system at the Consumer Electronic Show in Chicago in June. Maybe, if it isn't too tough a trip for you, it would be worth your while to get to the next one in Las Vegas, January 8–11.

Right after CES I usually stop off in Colorado for a few days of skiing with a group of ham industry people...if you've got an HT and would like to, join us the 13– 18. This January ham industry conference has been going on for over ten years now. call of a brand new country— Spratly Island, as I recall—where he purposely couldn't hear the top guns who hadn't paid his demands, thereby shuffling the top end of the Honor Roll and generating enormous consternation. Some DXers called him solid for a week, 24-hours a day, without connecting. Later investigations seemed to put him as actually operating from northern Thailand, but the League accepted the Spratly QSLs anyway.

His best DXpedition was from Heard Island in the South Indian Ocean. It appears as if he actually operated this one from just north of Vancouver.

Hmmm, I digress—wonder how that happened? Oh, I was making a point about the cosmic uselessness of getting emotionally involved with DXCC and other such awards. If they're fun—fine. If you start finding you are hooked—are staying home from work to get a new country or some such nonsense, hey...this is a hobby! Fun, not desperation, is the name of the game.

Now, in order to make things even more fun, I've decided to solve once and for all the problem of deciding what is or what is not a country. I've figured out how to make this a non-problem. How would you like a country award where there are 396 countries? I'm not talking about my deciding what is or what is not a countrynot even establishing a DX Country Committee with an Awards Chairman to flog. I'm talking 396 actual legitimate countries for you to chase. It's this way. First we start with the 320 or so the ARRL accepts...and no rude remarks about them being tight-assed about accepting new countries. That's a fine start, but it leaves out a lot of countries which other International Amateur Radio Union (IARU) national amateur radio societies accept. I don't see why the League should have all the votes in the IARU on country counts. So I set our Perry Donham KW10 loose on getting lists of accepted countries from all of the IARU member societies. These are all national amateur radio societies, so presumably each has the intelligence and the resources to know about such things. When we looked into it we found that the REF (France) had some territories which they accepted as countries,

Now, are we going to the Pacific and have a ball or are you going to just sit there and grumble?

PICTURE THIS!

If you're looking for a way to get into business on the semi-cheap, I ran across a nice scam-making

This looks like a nice spare-time business. The operating expens-

If you'd like more information on the computer color printing stuff, drop me a line and I'll point you in the right direction.

COUNTRY HEAVEN IN '87

One of the biggest beefs I get about the ARRL has to do with their autocratic decisions on what is or what is not a country for their DXCC award. I'm afraid I have a problem with getting uptight over this obviously major difficulty.

Yes, I know, there are hundreds of hams whose perspective is so incredibly distorted that they actually believe it makes a difference whether they've worked 320 or 321 countries. I've known fanatic DXers to spend a thousand dollars in order to make sure they could keep up with their brethern on the Honor Roll when they get a new one.

Indeed, one of the brighter DXpeditioners charged whatever the market would bear to provide contacts for the top guns on the Honor Roll. He bragged he was making over \$50,000 a year—with no taxes since it was all in "donations" and there was no way for the IRS to find out how much he was making.

I remember when he signed a

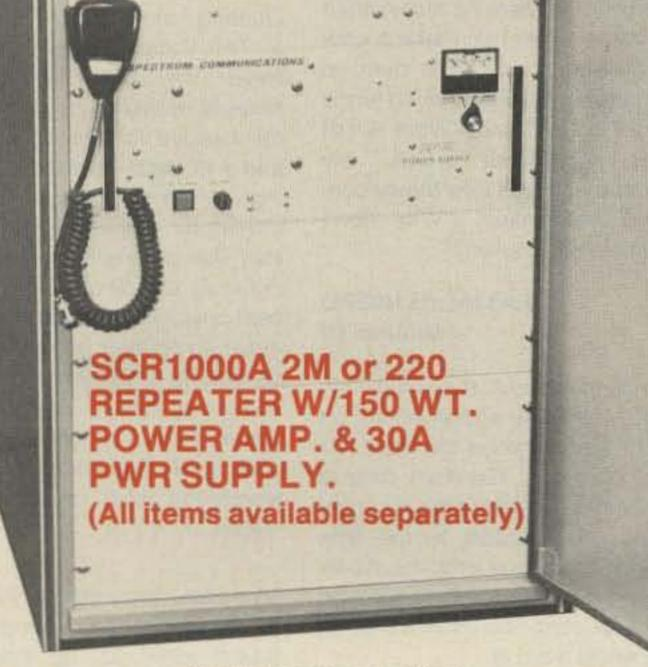
Continued on page 78

For the Finest in Repeaters, Go with the Leader— SPECTRUM COMMUNICATIONS EXT TH REPEATER

We've got the greatest design/performance "Know-how"—12 years in the business—with constant improvements in our Repeaters/Link Units!

Spectrum now makes 3 lines of Repeaters the world famous 'Super Deluxe' SCR1000A/ 4000 A, the Low Cost line of SCR77s, and the State of the Art Microprocessor Controlled SCR2000X Line of Repeaters!

The SCR77 Repeaters maintain the quality of design, components and construction which have made Spectrum gear famous throughout the world for years. However, all of the "bells & whistles" which you may not need or want have been eliminated—at a large cost savings to you! The SCR77 is a real "workhorse" basic machine designed for those who want excellent, super-reliable performance year after year-but no frills! Of course, if you do want a full featured/Super Deluxe Repeater, and a full list of 'built-in' option's, then you want our SCR1000A, or the new SCR2000X—The Ultimate in Repeaters. All three available with: Full Autopatch/ Reverse Patch/LandLine Control; Touch Tone Control of various repeater functions; 'PL'; "Emergency Pwr.ID"; various Tone & Timer Units, etc.



SCR77 BASIC REPEATER

Shown in optional cabinet.

Complete Line of VHF/UHF Rcvr. & Xmtr. Boards & Assys. also available. Plus ID, COR, DTMF Control Bds., Antennas, Duplexers, Cabinets, etc. Inquire.

Call or write today for details and prices! Sold Factory Direct or through Export Sales Reps. only. Get your order in A.S.A.P.!



SPECTRUM COMMUNICATIONS CORP

1055 W. Germantown Pk, S12 • Norristown, PA 19403 • (215) 631-1710 • TELEX: 846-211

"When You Buy, Say 73"

73 Amateur Radio • December, 1986 15



Number 16 on your Feedback card

HAVE A NICE DAY

I must respond to the "Thumbs Down" letter by "Name withheld" in the October, 1986, issue. As soon as I read it, it hit me that people like this guy are a big reason that I am not a ham.

For the last 20 years I have been listening to the ham bands on my shortwave radio. When I was younger I found it very interesting to listen in on two old-timers talking about the good old days. Now that I am older I can go sit in any bar and listen to old-timers talking about how great it was to buy gas for 15¢ a gallon (they forget that they made \$2 a day at the time).

In the last five years I have noticed that ham conversations are more like this:

Ham 1: "Gotta go, I'm at work now."

Ham 2: "Yea, Ham 1, you get to work so you can pay Social Security so I can get my check."

Ham 3: "Yep, we've got to get our check."

We are going to take away your bands. Not just 220, but any band we want. We are going to use the ham bands mainly for computer use and for personal communications. Who is going to stop us? Certainly not a lot of fat old farts with high blood pressure who still think that there is such a thing as a pre-Novice, implying that you don't know anything about electronics if you're not a ham.

What's to stop me from buying a radio and transmitting with my computer right now? I can say with confidence that 99% of you hams pose no threat to us nonhams who ARE going to take away your bands and put them to good use. We will let you bitch and moan about your problems over the CB.

You hams are a disgrace to the human race. I have gone to many hamfests around the state and can honestly say that I have never seen a bunch of bigger slobs anywhere. Most of you are fat, smoke cigarettes, use no deodorant, and are just a plain bunch of nerds.

I am also into motorcycles; at swap meets for bikes we have fun. There are lots of good-looking women into bikes. How many foxes were at your last hamfest?

no big deal-quite a few folks I know started their ham career with a bogus call (including W2NSD). I used to bootleg as K9TNV very successfully, except for the time I ended up in the Canadian phone band. You can have great fun if you choose a call from a rare DX spot and run about 5 Watts into a dipole. You could even have some QSL cards printed up (see our ad on page 65).

It's obvious that ham radio scares you-otherwise you'd be on the air instead of writing juvenile letters like this one. Or maybe it's hams that scare you-are you afraid that if you're found out they'll make you stop bathing? Be sure to write when you get your computer hooked up...-KW1O.

LANGUAGE BARRIER

KW10's With regard to response to the criticism of the August packet issue ("Trust me, they understand every word"): I was recently showing my packet station to a young man who now runs a telephone BBS. He seemed to understand 1200 baud, checksum, RS-232 interface, and serial port and appeared interested in learning more about packet. So I let him make a connection on packet. The ham on the other end started using terms like "FB OM" and "What is UR QTH TX FR QSO 73 CUL." My young friend was now totally confused and asked, "Why don't hams speak English?"

MUSEUM OR MORGUE?

I'm certain that you didn't miss the editorials in CQ and Ham Radio blasting the ARRL about their "monument to the past." The League is spending several million dollars on it, plus diverting manpower to a project that is ludicrous in the light of a decreasing ham population.

Maybe the ARRL does see the handwriting on the wall and wants to get the project completed before amateur radio dies and it can be buried in a mausoleum. Frankly, I had expected to see about six pages in Never Say Die on this subject, but I guess you have selected a more appropriate time for an exclusive issue.

Your August issue on packet was the best yet-and I feel there is a need to devote more space to packet projects. Amateurs are buying TNCs fast and furious and they are generating lots of questions on operation that are not answered in NK6K's column.

Until I move back to New Hampshire-keep fighting.

John J. Mitchell W1GSM South Bend IN

Quoting from "Throw Yourself Into The Volcano" in November's Never Say Die: "I'll bet you thought I was going to be critical of the League for putting so much into a museum instead of investing it in promoting the growth of the hobby. Nope, not me. I think they see amateur radio about to crash in the near future, so the best possible investment will be a museum so later generations will be able to know there once was something called amateur radio. Good move. I've got some firstclass stuff I might donate . . . been wondering what to do with it." -Eds.

Ham 4: "73, Ham 1, I've got to scrub my dentures and then go to the doctor again for my bad back."

Then I read this letter in your magazine from some old coot who calls himself a dumb bastard. He says, "Do you really think a Novice or pre-Novice could understand one single word?"

This guy is obviously in the denture crowd. I have friends I have been trying to talk into getting their ham ticket for years. Almost every time I bring up the subject of ham radio, these people don't want to know anything about it or they ask, "Is that like CB?" They ask why you should talk around the world on a noisy radio when a phone call will get through every time. Good question. Why would you?

Nobody wants to learn the Morse code; my computer friends laugh when I suggest it. Do the hams out there really think anybody wants to build crystal radio sets and sit around drinking coffee all day, waiting for some guy to come on from DX-land?

People have money to spend; not everyone is on a fixed income like you hams. This is what people outside ham radio are planning:

We non-hams are not going to sit back and watch a bunch of fat old nerds sit back and hide from life in their radio rooms much longer. We were willing to give the no-code license a try, but now that's out and we're mad and tired of waiting around for you guys to die off.

We have the money, the vast numbers of people, our health, and energy to devote to the cause of using the airwaves for the public good.

This is America, where the majority rules! Hams are old news and have stayed on the air too long, cluttering up useful frequency space that can and will be put to good use.

Mad in Madison WI

If you're going to hamfests solely to pick up "foxes," you're definitely going to be disappointed. Try a personal ad: "Healthy, prosperous SWM with lots of energy seeks fox for public good." That will take care of your fox problem.

Why don't you pick a callsign and get on the air as a pirate. It's

Earl Morris N8ERO Midland MI

I've often asked that question myself! Using CW abbreviations on RTTY and packet is the mark of a poor operator. The crazy thing is that it ends up taking longer to get a message across; by the time you've figured out what the abbreviation is and found the letters on the keyboard, you could've typed the whole word in.

Q signals I can tolerate, since they have become words in our vocabulary (yes, you can use them on phone, too). But if I hear you using "MX ES HNY" on packet when you mean "Merry Christmas and Happy New Year," I will personally come and stick a pin in your coax.

You should, however, continue to use "73" whenever possible during your conversations. -KW10.

Nice idea, lousy timing. You have to wonder what's going on at Board meetings; do they even consider what the implications of their actions are? Or do the Directors just vote for something because it sounds neat, or because their friend is backing it? It certainly seems that way this time. Perhaps there should be a mandatory cooling-off period, say 30 days, between the introduction of a proposal and the vote on it. That should be plenty of time for the Directors to come up with an original thought or two. . . --KW1O.

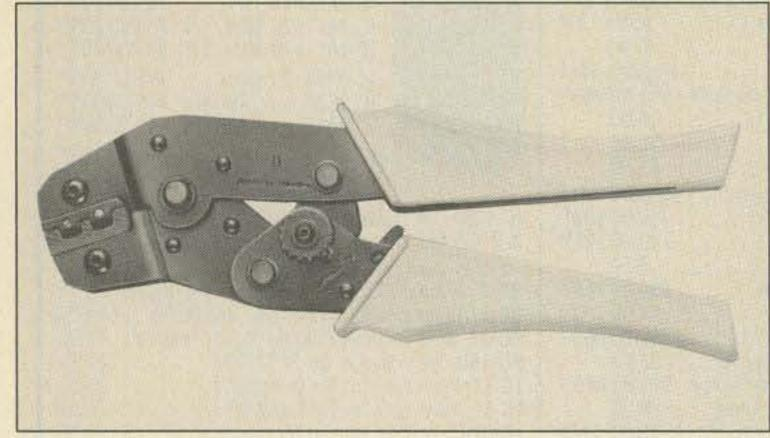
Image: state stat	1-000-330-0411	Image: Construction Image: Construction Image: Construction Image: Construction Image: Construction Image: Construction Image: Construction Image: Construction Image: Construction Image: Construction Image: Construction <td< td=""></td<>
AMATFUR	ELECTRONI	G SUPPLY [®]
	nue; Milwaukee, WI 53216	the second se
	BRANCH STORES	Associate Store
WICKLIFFE, Ohio 44092 ORLANDO, Fla	. 32803 CLEARWATER, Fla. 33575 LAS VEG	the and a second - the second of the product
28940 Euclid Avenue 621 Commonwea Phone (216) 585-7388 Phone (305) 89 Ohio WATS 1-800-362-0290 Fla. WATS 1-800-	4-3238 Phone (813) 461-4267 Phone (702) 647-3114 5456 N. Milwaukee Avenue I-State WATS Phone (312) 631-5181
Outside 1-800-321-3594 Outside 1-800-32 Ohio 1-800-321-3594 Florida 1-800-32		00-634-6227 Outside 1-800-621-5802
When You Buy, Say 73''		73 Amateur Radio • December, 1986 1

	ELECTRONI	
AMATEIIR	FLFCTRONI	G SUPPLY [®]
	nue; Milwaukee, WI 53216	
	BRANCH STORES	Associate Store
WICKLIFFE, Ohio 44092 28940 Euclid Avenue Phone (216) 585-7388 Ohio WATS 1-800-362-0290 Outside	alth Ave. 1898 Drew Street 1072 N 04-3238 Phone (813) 461-4267 Phone (432-9424 No In-State WATS No In	Rancho DriveERICKSON COMMUNICATIONS702) 647-31145456 N. Milwaukee Avenue-State WATSPhone (312) 631-5181
Outside 1-800-321-3594 Outside 1-800-32 Ohio Versida 1-800-32	27-1917 No Nationwide WATS Nevada 1-8	00-634-6227 Outside 1-800-621-5802 73 Amateur Radio • December, 1986 1

Image: state in the s	1-000-330-0411	MosterCard Kuster Image: Control of the second secon
Order Toll Free:	1-800-558-0411 "" ^w	isconsin (outside Milwaukee Metro Area) 1-800-242-5195
AMATEUR 4828 W. Fond du Lac Ave	ELECTRONI nue; Milwaukee, WI 53216	 Phone (414) 442-4200
	BRANCH STORES	Associate Store
WICKLIFFE, Ohio 44092 ORLANDO, Fla 28940 Euclid Avenue 621 Commonwea Phone (216) 585-7388 Phone (305) Ohio WATS 1-800-362-0290 Fla. Outside 1 000-362 0utside 1 000-362	alth Ave. 1898 Drew Street 1072 N 4-3238 Phone (813) 461-4267 Phone (432-9424 No In-State WATS No In	. Rancho DriveERICKSON COMMUNICATIONS702) 647-31145456 N. Milwaukee Avenue-State WATSPhone (312) 631-5181
Outside 1-800-321-3594 Outside 1-800-32	27-1917 No Nationwide WATS Nevada 1-8	00-634-6227 Outside 1-800-621-5802
When You Buy, Say 73"		73 Amateur Radio • December, 1986 1

"When You Buy, Say 73"






Xcelite's one-handed crimping tool.

XCELITE CRIMPER


Crimping tools designed for one-handed operation are available from the Xcelite division of the Cooper Group. The force needed for crimping is 36 pounds, compared to the 70 pounds required in most other tools. The crimpers are made of high-quality steel and they have been life tested to 50,000 operations. The tools feature a ratchet which guarantees consistent crimping force and a one-finger release mechanism. discharge tubes to suppress telephone line spikes caused by lightning, electrical noise, or central switching systems. An isolated ground is provided to protect equipment even further. The PDS-11 is set up for a standard 4-pin modular telephone connector; suppression is on the red and green line, with the yellow and black line run straight through.

For complete details on the Kleen Line series, please check Reader Service number 202.



Antenna Specialists' ASPE963 800-MHz antenna.

tennas are ruggedly constructed with extensive welding of connections to minimize noise and provide maximum reliability. Rated at 500 Watts, the antennas exhibit a 25-dB front-to-back ratio with a vertical beamwidth of 7.5°. Model ASPE963 covers 825–880 MHz, and model ASPF963 covers 835–890 MHz.



Mercer's model 9340 pocket DMM.

ranges), and 2 Amps dc (five ranges). An audible continuity checker and a diode-test position are also included. The 9340 comes with a 9-V battery, colorcoded test leads, and an operator's manual.

For more information about the model 9340 pocket DMM, check Reader Service number 210.

STANDARD RP70K

Standard Communications is now marketing an 800-MHz version of their RP70 desktop repeater/base station. The RP70K features full-duplex operation in either base station or repeater mode with power output adjustable from 5 to 15 Watts. Up to two CTCSS encoder/decoders may be added as options, providing the user with two private channels. Other features include a time-out timer, phone patch capability, and a backup 13.8-V-dc battery with automatic power-failure switch-over.

For more information, please check Reader Service number 201.


ESP MODEM PROTECTION

Electronic Specialists has added modem protection to their Kleen Line series of transient suppressors. The PDS-11 uses gas

18

CELLULAR SECTOR ANTENNAS

Two new 800-MHz 60° sector antennas designed for both wireline and non-wireline systems are now available from Antenna Specialists. The 17-dB gain antennas provide a 55-MHz bandwidth, allowing full duplex operation in sector-to-sector cell sites. The an-




Kleen Line modern protection from ESP. 73 Amateur Radio • December, 1986 For detailed specifications, check Reader Service number 203.

MERCER MINI DMM

Mercer Electronics, a division of Simpson Electric, has announced a pocket digital multimeter that weighs less than half a pound. The model 9340 (\$44) is housed in a high-impact, high-visibility yellow case and measures up to 1,000 V dc (five ranges), 750 V ac (two ranges), 20 megohms (six

For more information, please check Reader Service number 205.



Standard's RP70K base station/repeater.



Sony's ICF-2010 general-coverage receiver.

SONY ICF-2010

Sony's feature-packed ICF-2010 PLL synthesized receiver includes dual PLL quartz frequency synthesis, synchronous detection circuitry, a switchable i-f bandwidth, 32 memories with memory scanning, automatic scan tuning, direct keyboard entry, and a built-in quartz clock with a timer. The ICF-2010 covers 150 kHz to 29.999 MHz (AM), 76–108 MHz (FM), and 116–136 MHz (air For more details, please check Reader Service number 211.

COMMUNICATIONS SATELLITES

The expanded second edition of Communications Satellites is now available from Grove Enterprises. Chapters cover spy and surveillance satellites, U.S. and Soviet manned space missions, military tactical and scientific satellites, oceanographic and weather orbiters, deep space probes, navigational and communication satellites, and private and direct broadcast satellites. Also covered are international satellites, band plans, transponder identification, and a history of satellite development.



The QSYer from Stone Mountain Engineering.

FT-757GX QSYer

Stone Mountain Engineering has announced the 757 QSYer, an accessory for the Yaesu FT-757GX which allows direct keypad entry of frequencies anywhere in the transceiver's range. The QSYer is a tiny computer terminal that interfaces directly with the 757's rear-panel data port; the QSYer draws power from the 757's accessory jack. For more information, please check Reader Service number 208. MHz range. Cross-referenced lists include over 200 cities worldwide plus weather and airline company channels.

For more information, check Reader Service number 212.

COMMANDER II VHF AMP

band).

For complete details, check Reader Service number 206.

TRIO CODE-PRO

PC Code-Pro and Mac Code-Pro are two new products available from Trio Technology. The programs help you to learn Morse code or improve your code proficiency. Code is sent in continuous or five-character random groups from 5 to 40 wpm with selectable character spacing. PC Code-Pro runs on any IBM PC-compatible, and Mac Code-Pro is the Macintosh version.

For more details, please check Reader Service number 204.

SAMS HAM SOFTWARE

Howard Sams books has published Commodore 64* & 128* Programs for Amateur Radio & Electronics by Joseph Carr. The book includes 42 programs covering antenna calculations, swr, transmission lines, impedancematching networks, dish antennas, capacitors, resistors, and inductors in series and parallel, RLC networks, and operational amplifier circuits. A diskette is available from the author for those who don't want to type it all in. For more information on this new edition, check Reader Service number 209.

WORLDWIDE AIR TRAFFIC GUIDE

Cambridge Airadio has introduced a directory of HF air traffic control frequencies in the 2-22-

The Commander II VHF amplifier from CCIE Manufacturing uses a 3CX800A7 for 650 Watts out with only 15 Watts of drive. Stripline circuits are employed on the input for maximum efficiency. The amp comes with a 155/240-Vac power supply and weighs only 55 pounds. Precision ball drives with a 6:1 turn ratio are used on all tuning controls.

For complete details, check Reader Service number 207.



The Commander II VHF amp.

73 Amateur Radio • December, 1986 19



Commodore programs from Sams.

Digital Voice Keyer Model DVK-100

by Jeff DeTray WB8BTH

Nel-Tech Labs, Inc. 28 Devonshire Lane Londonderry NH 03053 Price class: \$349

Number 9 on your Feedback card

t's the 40th hour of the *CQ* World Wide Phone DX Contest. By the best estimate, you've already called "CQ Contest" at least 5,000 times (no kidding!). And since the log already shows 1,000 contacts, chalk up another 1,000 deliveries of the contest exchange, "five-nine, oh-five." Frankly, the ol' voice has just about had it, but there are still 8 HOURS to go! As your attention begins to wander, it wanders to the phone contester's eternal favorite fantasy: When will someone invent a device that does for phone contesting what the memory keyer does for CW? Tape loops are fine, but contesters want the real thing, a true voice keyer. Enter the Nel-Tech Labs DVK-100.

Voice Keyer Basics

2 Review

The DVK-100 is a Digital Voice Keyer. It records and plays back spoken messages in much the same way that a CW memory keyer second slot, while the 16-second message is appropriate for long CQs, the kind you might use when contest rates are low and shorter calls are ineffective.

The microphone audio passes through the DVK-100 circuitry at all times. This means you can record while transmitting, then immediately play back what you've just said. It also means that if the keyer is turned off, the mike becomes inoperative. The keyer works equally well with dynamic and electret microphones.

Built into the DVK-100 is an audio compressor designed to increase the average audio level going to the transceiver. The processor may be selected at any time for compressing "live" audio from the microphone. To use the processor for recorded messages, it must be selected at the time the message is recorded. If you record a message without compression short cable to connect the DVK-100 to your rig and for putting one of the DIN plugs on your microphone. The manual gives wiring instructions for most popular transceivers. Nel-Tech plans to offer cables already assembled as well.

As is so often the case with electronic products today, the manual that accompanies the DVK-100 is disappointing. For instance, it contains no discussion about such basic topics as setting the output level of the keyer or how to use the built-in audio compressor to maximum advantage in conjunction with your rig's speech processor. No schematic is supplied, either. While Nel-Tech should not be required to reveal all its secrets, buyers of accessories in this price range have every right to expect more complete documentation. Aside from the interconnection information, the manual really doesn't have much to offer.

On the Air

It works! That's the bottom line. In evaluating the DVK-100, I conducted numerous 15and 20-meter QSOs in which I asked unsuspecting hams to help me with a "microphone test." My victims were asked to listen to three transmissions and to pick the one that sounded different from the other two. I then spoke the same short message three times, one of which was the DVK-100 doing the talking.

Approximately 25% of the listeners could detect no difference in the three transmissions. Some even apologized for their inability to say which "microphone" sounded better than the others. Of those who heard a differ-

handles messages in Morse code.

Messages are recorded or changed by putting the DVK-100 into the record mode, selecting a message number, and speaking the new message into the station microphone. The keyer records the message in the speaker's own voice by digitizing and storing it in random access memory (RAM) inside the keyer. Since the stored message is a digitized representation of the speaker's own voice, it is, when played back, nearly indistinguishable from the original.

Features

With the DVK-100, you can record four different voice messages, then replay any of the four at the touch of a button. While recording, the keyer samples the speaker's voice 32,000 times per second and stores a digital representation of each sample in RAM. All those samples eat up memory in a hurry, and it takes 128K of RAM to store 32 seconds of speech, divided among four messages. Frequency response of the DVK-100 is 300 to 3,000 Hz.

The maximum length of the four messages varies. There is one 16-second message, one of eight seconds duration, and a pair of foursecond shorties. These seemingly brief messages are plenty long enough for most contest purposes. For instance, four seconds is about right for recording a contest exchange, such as the aforementioned "five-nine, oh-five," a couple of times. Your callsign will probably fit twice in four seconds, producing a message that is useful when trying to break a pileup. A short, contest-style CQ fits nicely in the eightand decide later you want compression on that message, it must be re-recorded (a 30second job). Since recording is so easy, you'll want to experiment.

For those of you who want to play astronaut, you can select a NASA-like "beep" to be inserted at the end of each recorded message. I'm not enamored with end-of-transmission beeps, and this one, at 0.25 seconds duration, is too long anyway.

Nuts and Bolts

The DVK-100 is a compact unit housed in a metal enclosure measuring 1.65" high, 7" wide, and 10.6" deep. Control of the keyer is by way of a 10-key membrane keyboard. In addition to four message keys with associated LED indicators, there are keys and LEDs for play/record, operate/program, hi/lo monitor level, plus on/off controls for the speech compressor, monitor speaker (user supplied), and end-of-transmission tone.

The rear panel features five-pin DIN sockets for connecting the DVK-100 to the station mike and transceiver. Jacks for power (10 V ac supplied by a wall-plug transformer) and for an 8-Ohm monitor speaker are also provided. Since the microphone push-to-talk (PTT) line is controlled by the DVK-100, a switch is provided to select either positive or negative PTT keying. The keyer works fine with VOX as well. Finally, Nel-Tech includes an adjustment to match the audio output level of the keyer to the requirements of your transceiver. DIN plugs are supplied to match the sockets on the keyer, but you are responsible for wiring up a ence, about half picked the recorded message as the one that was different. Nearly all listeners said the differences were barely discernible. The quieter the band, the more likely the recorded version would be identified.

First use of the DVK-100 during the heat of battle was in the 1986 WAE Phone Contest. I used the keyer to call CQ, break pileups, and even to give my exchange. While you won't find WB8BTH listed among the contest winners (little items like antennas and amplifiers are still necessary), the DVK-100 definitely pulled its weight. The prospect of a 48-hour phone contest no longer seems as daunting.

Conclusions

The DVK-100 represents good value. In its intended market of phone contesters, it is currently the only game in town. At present, its applications beyond the contest and DX communities are few, but you can be sure some creative hams will devise new uses for the unit. How about a poor man's voice-messaging system for repeaters? It would certainly be less expensive than existing alternatives.

For phone contesters, the DVK-100 is the solution to a long-standing problem. To arrive at the end of a long phone contest far less fatigued and with one's voice still intact is reason enough for many serious contesters to acquire the Digital Voice Keyer. The keyer works just as you would expect, given experience with CW keyers, and installation requires only wiring up a couple of connectors. I liked the DVK-100. It's a winner. Reader Service number 213.■

SPECIAL PACKET ISSUE!

Getting Started

505章1750 5百元0月1556556

to generation Apple 1 and 1 an

141-0105208

Build a Packet Tuning Indicator!

plus:

Convolution of the Convolution o



While They Last!

Amateur

Get the magazine that everyone is talking about...73's blockbuster Guide to Packet Radio! We have a limited quantity of the August, 1986, issue available for \$5.95 each postpaid. This single issue contains everything you need to know about packet, from the fundamentals to esoteric networking, explained in plain language by the men who helped create amateur packet radio.

Please send me _____ copies of the Special Packet Issue at \$5.95 each postpaid.

Name_			
Address	3		
City		State _	Zip
AE	□ MC	VISA	Check/MO

Offer valid for a limited time only

Mail to: 73 Magazine Circ. Dept. WGE Center, 70 Rte. 202 North Peterborough, NH 03458-9995



See a change in your Challenger
Put some fun in your Flescher
Get your CP-1 in the chips
Really motivate your MFJ
Heat-up your HAL and hop-up your Heath with the....



AND AIR-ROM CARTRIDGE For both the COMMODORE 64 and VIC 20 (Soon for the new C-128)

Works with all these fine terminal units to bring you the ultimate in RTTY/CW/AMTOR performance. New AMTOR + program with variable PTT delay for slower rigs and high rate bit sync to compensate for computer clock crystal variations. It's the best \$39.95 you'll



ever spend to improve your station. Don't have a disk drive, then use the ROM cartridge at \$59.95. On performance and features vs. cost, nothing even comes close! No complicated menus to bog you down. No limited performance programs here. The AIRDISK will enhance **any** demodulator. Disk works with both computers. Specify which for cartridge.



HERE ARE A FEW OF ITS MANY FEATURES:

on screen tuning indicators • full or split-screen
auto-load memories* • output to commodore printers • full speed operation, morse to 99 wpm.
Baudot to 132 wpm, ASCII to 300 Baud • 4 mode
AMTOR • WRU • independent RX/TX normal/invert
pitch reference CW tuning • real-time disk
communication* • break buffer • random code
generator • RX/TX of basic programs* • 24 hr.
clock • unshift or space • foxtest and more.
18713 Mooney Drive Gaithersburg, Md. 20879
301 258-8400

Disk only MICROLOG ~70 INNOVATORS IN DIGITAL COMMUNICATION

Commodore and VIC 20-trademarks of Commodore Electronics. Copyright © 1985 MICROLOG CORPORATION

AEA PK-232 PAKRATT	
by Perry Donham KW10 Advanced	Electronic Applications, Inc. PO Box C-2160
	Lynnwood WA 98036 Price class: \$320
PAKRATT 232	Number 10 on your Feedback card

wo years ago, when AEA came out with the PK-64 PAKRATT™ for the Commodore computer, many of us began to wonder when we'd see a PAKRATT for a generic machine. I think there was quite a bit of envy, too, as the non-C-64 owners saw how much fun it was to have a complete station controller run from the keyboard. Finally, there's some relief. AEA's PK-232 is designed to interface with any computer having an RS-232 port. And, maybe to make up for the long wait, the PK-232 is a classier unit.

The PAKRATT concept is this: AEA decided to put all of ham radio's digital operating modes into one station controller. The PK-232 will run Morse, Baudot RTTY, ASCII, AMTOR, and packet; all modes are selectable from the keyboard. All you have to do is plug a computer into the 232, run a cable over to your rig, and you're on the air!

Front Panel

The first thing that you'll notice about the PK-232 is the front panel and its twenty LEDs. The display is grouped into two sections: STATUS and MODE. Everything that you need to know about your operation is right here. MODE LEDs show not only the five basic modes, but also the "sub-mode" (FEC, ARQ, or Listen) on AMTOR. STATUS LEDs keep you in touch with what your transmitter is doing, what state the PK-232 is in, whether or not you're connected to another station, and so on. In a glance you can see exactly what's going on in the shack. Two rigs can be attached to the PK-232; the RADIO 1/RADIO 2 switch selects which of them is active. Wiring in both a VHF and an HF transceiver gives you great flexibility of choice; the VHF and WIDESHIFT commands let you pick the appropriate tone pairs for operation on HF or VHF.

A ten-segment LED tuning display makes it very easy to net stations in on RTTY. The display is like a tiny spectrum analyzer which lets you look at the mark and space frequencies of the RTTY signal-with a little practice you can jump right on top of a station and even tell what shift is being used. For the purist, an oscilloscope output is provided on the rear panel.

Modes

The PK-232 handles just about every digital mode available to amateur radio operators. Modes are selected from the keyboard; it takes only a few keystrokes to jump from one to another. Each mode defines special keys to perform certain functions-you can turn your transmitter on and off with Control-X and Control-D, for example. The software folks at AEA spent a little time thinking about the codes to use, and as a result you'll find yourself quickly remembering which letters do what.

 RTTY—Typing "BA" from command mode will give you a full RTTY system. The unit will handle Baudot code at five standard speeds: 45, 50, 57, 75, and 100 baud (60, 66, 75, 100, and 132 wpm), selected by the RBAUD command. One blessing is the unshift-on-space feature which forces a switch to letters when a space is received. This comes in especially handy if you're copying things like news reports that have times and dates in them on a less-than-perfect channel. Sometimes the machine will read the shift to numbers but miss the shift back to letters. Without UOS you can end up with a few yards of nothing but numbers on your printout.

away and not have to worry about whether what you send as English comes out looking like Serbo-Croatian on the other end.

The PK-232 treats ASCII as a separate mode. Speeds supported are 45, 50, 57, 75, 100, 110, 150, 200, and 300 baud.

 AMTOR—This little-understood mode should gain some popularity with the introduction of the PK-232, since the PAKRATT makes it so easy to use. It's a bit complicated at first (there are a lot of obscure names for the different phases of operation), but the AEA manual leads you through an AMTOR QSO step by step, down to telling you which keys to press and when to press them. I think that part of the challenge of AMTOR is just figuring out how to talk with someone!

 Morse—The PK-232 deals very well with Morse sent from 5 to 99 wpm. The manual warns you not to expect miracles when trying to copy a poor fist, but I found the decoding algorithm to be pretty forgiving. There's a feature that sends BTs as filler characters, which I found a little annoying. I've always considered Morse keyboards to be a little silly, and this one is no different, but I must say that I was impressed by the 232's ease of use. If you're into CW keyboards, you'll definitely like this one.

 Packet—I have to admit that I consider the PK-232 to be a TNC that happens to have RTTY, AMTOR, and CW stuck in on the side. The 232 is a complete AX.25 level 2 TNC, and you can pick either version 1.0 or version 2.0. Up to ten multiple connections are available for those who tend to be slightly schizophrenic. One of the best features is a complete set of MONITOR commands which let you keep track of who's on the channel, what path they're using, and what time they're on (using the built-in clock). You can also filter out stations that you'd rather not see on the screen, such as crazies who beacon every 10 seconds or BBSs spewing out last week's propagation bulletin. Speaking of beacons, the PK-232 will let you know if it thinks you're beaconing too often! (I think that it should display the "beaconing too often" message any time a beacon is turned on.)

Another neat feature is the CCIT command which automatically translates characters into the International Telegraph Alphabet Number 2 used by many DX stations. You can type

Heathkit **HS-148 Compact PC**

by Perry Donham KW10

Heath Company Dept. 150-815 Benton Harbor MI 49022 Price class: \$900

Number 11 on your Feedback card

You can't go to a hamfest anymore without seeing at least two companies selling IBM PCcompatibles. This year's Dayton Hamvention had six! Hams are buying up these units faster than surplus HTs; I have the feeling that the days of the VIC-20 and C-64 are numbered.

The reason that these units are selling in such volume is the price/performance ratio. As the price of clones falls, it gets to a point where it's just silly not to buy one. Why spend several hundred dollars on a C-64 with a monitor and drives when for a few hundred more you can pick up a computer that's IBM-compatible and comes with 360K drives and 256K of RAM?

The real question, then, is where to buy your

You can switch very quickly from VHF to HF packet just by hitting the RADIO 1/RADIO 2 button and selecting the appropriate tone pair; it takes about 10 seconds.

Overall

I was impressed with the PK-232. As I mentioned, I would buy it primarily as a TNC and justify the added expense by using the other modes now and then. You could, I suppose, buy it as a RTTY TU and use it on packet and CW now and then. The big selling point is that you get all five modes right at your fingertips out of one small box.

The unit is built with the usual AEA attention to quality and I expect it to run practically forever. I didn't have any trouble at all with interference to or from the computer.

If you have any interest at all in using digital modes on ham radio, I would strongly recommend buying the PK-232. Reader Service number 214.

APPLE POWER

WE CANNOT TELL YOU THE MAKE OF THE COMPUTER BUT IT WAS MADE BY A FAMOUS WATCH COMPANY THEY USED TO SELL FOR \$99.95 WE BOUGHT OUT WHAT THE FACTORY HAD LEFT IN STOCK AND HAD TO REMOVE THE LABELS, THESE UNITS ARE UNPACKAGED. LESS THE 9V WALL ADAPTER AND MANUAL BECAUSE THIS IS A DISCONTINUED

POWERFUL FULLY PROGRAMMABLE WITH 2K OF MEMORY-PORTA BLE-878 x 138 INCH MODULE SINGLE-KEY ENTRY COMMANDS-DURABLE 40 KEY MEMBRANE TYPE KEYBOARD-ZBOA BASED FOUR CHIP DESIGN-EDUCATIONAL-UNIQUE SYNTAX-CHECK REPORT CODES FOR ERROR IDENTITY-GRAPH DRAWING AND ANIMATED DIS-

PLAY-ACCURATE TO 9-1/2 DECIMAL PLACES FOR FULL RANGE MATH

AT LAST !! A VERY AFFORDABLE COMPUTER AT A VERY AFFORDABLE PRICE

ITEM THERE IS NO WARRANTY GET THEM WHILE THEY LAST LIMITED SUPPLY

AND SCIENTIFIC FUNCTIONS-AT AN AFFORDABLE PRICE.

BUY 1st UNIT FOR \$19.95 BUY 2nd FOR \$16.95 9V DC WALL ADAPTOR \$4.95 BUY THE 3rd UNIT (non operating for parts) \$10.95 MANUAL (over 150 pages) \$2.95

See September 1984 issue of 73 for TIMEX/RTTY article

WOW!

_		the second s	_	_		_	-	_			
-	CHIP BO	NANZA	T THESE	PRICE	S THE	Y AF	RE A	STE	EAL)		
2708					\$1.00	EA	OR	10	FOR	\$ 9.0	0
2718					\$2.25	EA	OR	10	FOR	\$20.0	Ö.
XR-2211 .			(SPECIA)	L						\$ 29	6
TMS 9900	NL MICRO-P6	APINSBITDA	B + 16 Br	TOPU			1		1.1.1	\$ 49	5
TMS 99018	NL MICRO-P P	S				11.			1112	\$ 29	5
TIM 9904A	NL MICRO-P	CLOCK GEN.	AND DRIV	作用						\$ 5.9	6
TMS 991	BANL MICH	OP COLO	R GRAP	HICS	AND	DIS	SPL	AY.		\$ 9.9	5
KEYBOAR	1D (9944) 48 KE	YS MEASURE	4 × 10 (H	II-TEK)						\$ 9.9	5
	and APPLE	IL COMP	TED			-		-			-
MAINFRA Power sup rately avai	MES (fully po oply case and liable recribed abov	pulated) \$1 3 keyboard; ex Call or V	ISO ISO Vrite	I have	e case end fo Speci \$10.95	or lis	sot st (n	twa 99.1 1 1	re \$9.95 for \$	\$14.	-
bied & tes	sted \$295	OG plus ship	ping		r \$29.8	0.0		-	CARD IN L	0	

10 for \$29.50; 20 for \$50.00 or let Hal select 25 different cansettes (my choice) at 25 for \$50.00111

SHIPPING INFORMATION: PLEASE INCLUDE 10% OF ORDER FOR SHIP-PING AND HANDLING CHARGES (MINIMUM \$2.50, MAXIMUM \$10). CA-NADIAN ORDERS, ADD \$7.50 IN US FUNDS. MICHIGAN RESIDENTS ADD 4% SALES TAX, FOR FREE FLYER, SEND 22¢ STAMP OR SASE.

HAL-TRONIX, INC. P.O. BOX 1101 DEPT. N -19 12671 DIX-TOLEDO HWY SOUTHGATE, MICH. 48195 PHONE (313) 281-7773

SPECIALS **IBM Compatible Computers** Flip-Top Case, Keyboard, Power Supply, and Motherboard. Up and Running \$399.00 complete (plus \$5.00 for shipping) FCC Approved

CALL FOR DETAILS LNA

90° Kelvin, self-contained electronic polorator, end feedhorn \$59.95 each or 2 for \$100.00 (plus \$5.00 for shipping)

"HAL

HAROLD C. NOWLAND

W8ZXH

GOES PORTABL THE FIRST CONTROLLER DESIGNED FOR PORTABLE AND SOLAR-**POWERED STATIONS**



PACKET RADIO



LOW 25 mA Current drain.

 Miniature size—Lightweight All metal, shielded enclosure.

GLB

- On-board Lithium Battery RAM backup.
- · On-board watchdog for reliability.
- Standard DB-25 Connectors.
- Output signal indicates "Connected" Status.
- Does not require squelched audio.
- 8K RAM-32K ROM.
- Remote Command Mode for Unattended operation.
- Hardware command lockout for security.
- Commands compatible with our Model PK1.
- Retains all other features of the Model PK1.
- Extra I/O lines for special applications.
- AX-25 & VADC Protocols.

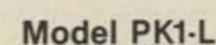
Power requirement: 9 to 15 Volts DC @ 25 mA typical Dimensions: 4.6 X 5.9 X 1.0 inches Total Weight: 12 ozs.

Please specify Call Sign, SSID Number, and Node Number when ordering.

Contact GLB for additional into and available options. We offer a complete line of transmitters and receivers, strips, preselector preamps, CWID'ers & synthesizers for amateur & commercial use. Request our FREE catalog. MC & Visa welcome.

GLB ELECTRONICS, INC.

151 Commerce Pkwy., Buffalo, NY 14224 716-675-6740 9 to 4



Wired / Tested List price-\$209.95 Amateur net-\$179.95

-17



Rob, WA3QLS



302-328-7728 71 Meadow Road, New Castle, Del. 19720 Factory Authorized Dealer! 9-5 Daily, 9-8 Friday, 9-3 Saturday **KENWOOD YAESU ICOM TENTEC MICROLOG KDK SANTEC KANTRONICS AEA, AMERITRON, AND MUCH MORE!** Large Inventory, Daily UPS Service 800-441-7008 Katherine, KA3IYO



New Equipment Order & Pricing

Prices are subject to change without notice or obligation. Products are not sold for evaluation.

NO Sales Tax in Delaware! one mile off I-95 SERVICE, USED GEAR INFO: 302-328-7728



Paul, WA3QPX

"When You Buy, Say 73"

73 Amateur Radio • December, 1986 23

computer. I spent several months wandering the hamfests, observing seedy-looking salesman handing out mimeographed information sheets. The prices were fine, but somehow I didn't believe that I would get much support if I ever needed help. Then one day I wandered into the Heath booth.

Heath's HS-148

Heathkit sells several PC-compatibles. I chose one on the low end of the scale since I really didn't need coprocessors, multitasking, and networking. The HS-148 kit seemed to perfectly fill my requirements for a low-cost, multipurpose machine that would let me do word processing, programming (in languages other than Basic), and would have the ability to control the shack.

The basic HS-148 comes standard with 256K of RAM (expandable to 640K), one 360K half-height disk drive, a monochrome monitor, and the MS-DOS operating system. The keyboard is full-size (including 10 function keys) and has an excellent feel. Both composite monochrome and RGB video are supported, and one parallel and one serial port are brought to the back panel.

The processor is an 8088 16-bit CPU running at 4.7 or 8 MHz. A front-panel switch lets you select the clock speed; so far I've toggled to 4.7 MHz only once, to see how much slower things ran (noticeably slower). There's a spot for an 8087 numeric coprocessor, and Heath offers the chip as an option for \$285. I can't think of many applications that need the extra number-crunching capability, especially in a ing memory to 640K is extremely simple—you just plug the memory in and set a few DIP switches to tell the processor how much RAM to expect. It wakes about three minutes. I would suggest not buying extra memory from Heath. I hate to keep knocking Heath add-ons, but they tend to be a bit pricey (their 256K RAM sets are \$80, while you can pick up the same parts at Jameco for about \$30). If you're not comfortable mucking around inside a computer, spend the extra bucks and get Heath's excellent instructions and support.

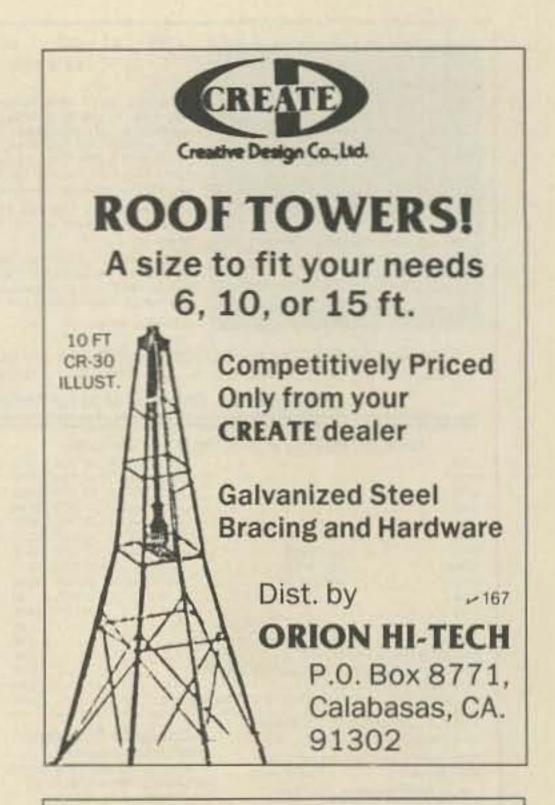
Operation

Once things were all together, I raced through the diagnostics and grabbed Micro-Soft's Flight Simulator off the shelf. I figured that if the HS-148 could run this, it could run anything! I managed to fly right into the Statue of Liberty with no problem.Some of the packages I've run are WordStar, SideKick, CrossTalk XVI, and the Perfect series of integrated software, all with no hitches.

I'm Happy

I've been extremely pleased with the HS-148 computer. Assembly was a snap (literally!), and the thing has run flawlessly from the first time I powered it up. It's faster than my IBM PC, and smaller and lighter, too. I like the keyboard a lot (better, I think, than the IBM's and infinitely better than Leading Edge's), and the display is sharp. It runs every scrap of software I've fed it without blinking.

The documentation is about as heavy as the computer and very complete. You also get a



THE RF CONNECTION

"SPECIALIST IN RF CONNECTORS AND COAX"

Part No. PL-259/USA		
PL-259/USA	Description	Price
C. S.	UHF Male Phenolic, USA made	\$.50
83-1SP-1050	PL-259 Phenolic, Amphenol	.75
83-822	PL-259 Teflon, Amphenol	1.45
PL-259/ST	UHF Male Silver Teflon, USA	1.30
UG-175	Reducer for RG-58	.20
UG-176	Reducer for RG-59 & MINI 8	.20
UG-21D/U	N Male RG-8, 213, 214, Amphenol	2.95
UG-218/U	N Male RG-8, 213, 214, Kings	3.75
9913/PIN	N Male Pin for 9913, 9086, 8214	
222.000	fits UG-21D/U & UG-21B/U N's	1.50
UG-21D/9913	N Male for RG-8 with 9913 Pin	3.95
UG-21B/9913	N Male for RG-8 with 9913 Pin	4.75
UG-146/U	N Male to SO-239, Teflon USA	5.00
	N Female to PL-259, Terion USA	CONTRACTOR OF
UG-83/U	N Female to Pt-259, Tenon USA	5.00
WE BUY	AND SELL ALL TYPES OF CONNECTORS	Sc
	RF CIRCULAR DATA	-115
THE	R.F. CONNECTIC	N
213 NO	rth Frederick Ave.	#11
Gait	nersburg, MD 2087	7
(3	301) 840-5477	
10	101)0100111	
PRICE	S DO NOT INCLUDE SHIPPIN	G
PRI	CES SUBJECT TO CHANGE	
	A, MASTERCARD, OR C.O.D.	
	O.D. ADD \$2.00 PER ORDE	D
UFSC	.0.D. ADD \$2.00 FEN ONDE	0
MICROWAVE M	ODULES TRANSVERTERS	
MMT1296/144G	1296-1298MHz, 144il, 2w.GAASFET	\$369
MMT432/28-S	432-437MHz, 28if, 10w	\$279
MMT/220/28-S	220-225MHz, 28il, 10w	
MMT144/28-R	144-146MHz, 28il, 25w, DBM	
	GAASFET	\$339
MMT50/28-R	50-54MHz, 28it, 20w,	
A La Principal	high performance	\$349
a second s	IC TRANSVERTERS & PREAMPS	
LT23S	IC TRANSVERTERS & PREAMPS 1296-1298MHz, 144il, 10w, GAASFI	ET. \$479
LT23S LT33S	IC TRANSVERTERS & PREAMPS 1296-1298MHz, 144if, 10w, GAASFI 902-904MHz, 144if, 10w, GAASFET	ET \$479 \$479
LT23S LT33S MICROLINE 13	IC TRANSVERTERS & PREAMPS 1296-1298MHz, 144if, 10w, GAASF 902-904MHz, 144if, 10w, GAASFET 2304-2306MHz, 144if, 0.5w, GAASF	ET \$479 \$479 ET \$349
LT23S LT33S MICROLINE 13 DX144S-01	IC TRANSVERTERS & PREAMPS 1296-1298MHz, 144il, 10w, GAASF 902-904MHz, 144il, 10w, GAASFET 2304-2306MHz, 144il, 0.5w, GAASFE 144-146MHz, 0.4db nf, 25db gain	ET \$479 \$479 ET \$349 \$169
LT23S LT33S MICROLINE 13 DX144S-01 DX432S-01	IIC TRANSVERTERS & PREAMPS 1296-1298MHz, 144it, 10w, GAASFI 902-904MHz, 144it, 10w, GAASFET 2304-2306MHz, 144it, 0.5w, GAASF 144-146MHz, 0.4db nf, 25db gain 430-440MHz, 0.3db nf, 20db gain	ET \$479 \$479 ET \$349 \$169 \$179
LT23S LT33S MICROLINE 13 DX1445-01 DX432S-01 DX1296S	IC TRANSVERTERS & PREAMPS 1296-1298MHz, 144il, 10w, GAASF 902-904MHz, 144il, 10w, GAASFET 2304-2306MHz, 144il, 0.5w, GAASF 144-146MHz, 0.4db nl, 25db gain 430-440MHz, 0.3db nl, 20db gain 1250-1300MHz, 0.5db nl, 23db gain	ET \$479 \$479 ET \$349 \$169 \$179 \$179
LT23S LT33S MICROLINE 13 DX144S-01 DX432S-01 DX1296S DX230S	IC TRANSVERTERS & PREAMPS 1296-1298MHz, 144il, 10w, GAASF 902-904MHz, 144il, 10w, GAASFET 2304-2306MHz, 144il, 0.5w, GAASFET 144-146MHz, 0.4db nf, 25db gain 430-440MHz, 0.3db nf, 20db gain 1250-1300MHz, 0.5db nf, 23db gain 2300-2340MHz, 0.8db nf, 16db gain	ET \$479 \$479 ET \$349 \$169 \$179 \$179 \$179
LT23S LT33S MICROLINE 13 DX144S-01 DX432S-01 DX1296S DX230S MV144S-01	IIC TRANSVERTERS & PREAMPS 1296-1298MHz, 144if, 10w, GAASFI 902-904MHz, 144if, 10w, GAASFET 2304-2306MHz, 144if, 0.5w, GAASFET 144-146MHz, 0.4db nf, 25db gain 430-440MHz, 0.3db nf, 20db gain 1250-1300MHz, 0.5db nf, 23db gain 2300-2340MHz, 0.8db nf, 16db gain 144-148MHz, 0.5db nf, 25db gain	ET \$479 \$479 ET \$349 \$169 \$179 \$179 \$179 \$179 \$179
LT23S LT33S MICROLINE 13 DX144S-01 DX432S-01 DX1296S DX230S MV144S-01 MV432S-01	IC TRANSVERTERS & PREAMPS 1296-1298MHz, 144il, 10w, GAASF 902-904MHz, 144il, 10w, GAASFET 2304-2306MHz, 144il, 0.5w, GAASFET 144-146MHz, 0.4db nf, 25db gain 430-440MHz, 0.3db nf, 20db gain 1250-1300MHz, 0.5db nf, 23db gain 2300-2340MHz, 0.5db nf, 16db gain 144-148MHz, 0.5db nf, 25db gain 430-440MHz, 0.7db nf, 25db gain	ET \$479 \$479 ET \$349 \$169 \$179 \$179 \$179 \$179 \$179 \$179
LT23S LT33S MICROLINE 13 DX144S-01 DX432S-01 DX1296S DX230S MV144S-01 MV432S-01 MV432S-01 MV1296-S	IC TRANSVERTERS & PREAMPS 1296-1298MHz, 144il, 10w, GAASF 902-904MHz, 144il, 10w, GAASFET 2304-2306MHz, 144il, 0.5w, GAASFET 144-146MHz, 0.4db nf, 25db gain 430-440MHz, 0.3db nf, 20db gain 1250-1300MHz, 0.5db nf, 23db gain 2300-2340MHz, 0.8db nf, 16db gain 144-148MHz, 0.5db nf, 25db gain 1430-440MHz, 0.7db nf, 25db gain 1250-1300MHz, 1.0db nf, 16db gain 1250-1300MHz, 1.0db nf, 16db gain	ET \$479 \$479 ET \$349 \$169 \$179 \$179 \$179 \$179 \$179 \$179 \$179 \$129
LT23S LT33S MICROLINE 13 DX144S-01 DX432S-01 DX1296S DX230S MV144S-01 MV432S-01 MV1296-S DCW15A	IC TRANSVERTERS & PREAMPS 1296-1298MHz, 144il, 10w, GAASF 902-904MHz, 144il, 10w, GAASFET 2304-2306MHz, 144il, 0.5w, GAASFET 144-146MHz, 0.4db nf, 25db gain 430-440MHz, 0.3db nf, 20db gain 1250-1300MHz, 0.5db nf, 23db gain 2300-2340MHz, 0.8db nf, 16db gain 144-148MHz, 0.5db nf, 25db gain 430-440MHz, 0.7db nf, 25db gain 1250-1300MHz, 1.0db nf, 16db gain	ET \$479 \$479 ET \$349 \$169 \$179 \$179 \$179 \$179 \$179 \$179 \$179 \$17
LT23S LT33S MICROLINE 13 DX144S-01 DX432S-01 DX1296S DX230S MV144S-01 MV1296S DC230S MV144S-01 MV1296-S DCW15A PA2310	IC TRANSVERTERS & PREAMPS 1296-1298MHz, 144if, 10w, GAASFI 902-904MHz, 144if, 10w, GAASFET 2304-2306MHz, 144if, 0.5w, GAASFET 144-146MHz, 0.4db nf, 25db gain 430-440MHz, 0.3db nf, 20db gain 1250-1300MHz, 0.5db nf, 23db gain 144-148MHz, 0.5db nf, 16db gain 144-148MHz, 0.5db nf, 25db gain 144-148MHz, 0.7db nf, 25db gain 1250-1300MHz, 1.0db nf, 16db gain 1296MHz, 10w solid state PA	ET \$479 \$479 ET \$349 \$169 \$179 \$179 \$179 \$179 \$179 \$179 \$179 \$17
LT23S LT33S MICROLINE 13 DX144S-01 DX432S-01 DX1296S DX230S MV144S-01 MV432S-01 MV432S-01 MV1296-S DCW15A PA2310 PM1300A	IIC TRANSVERTERS & PREAMPS 1296-1298MHz, 144il, 10w, GAASF 902-904MHz, 144il, 10w, GAASFET 2304-2306MHz, 144il, 0.5w, GAASFE 144-146MHz, 0.4db nf, 25db gain 430-440MHz, 0.3db nf, 20db gain 1250-1300MHz, 0.5db nf, 23db gain 2300-2340MHz, 0.5db nf, 16db gain 144-148MHz, 0.5db nf, 25db gain 430-440MHz, 0.7db nf, 25db gain 1250-1300MHz, 1.0db nf, 16db gain 1296MHz, 10w solid state PA Terminating watt meter (20mw-20W	ET \$479 \$479 ET \$349 \$169 \$179 \$179 \$179 \$179 \$179 \$179 \$179 \$17
LT23S LT33S MICROLINE 13 DX144S-01 DX432S-01 DX1296S DX230S MV144S-01 MV432S-01 MV1296-S DCW15A PA2310 PM1300A NEW	IIC TRANSVERTERS & PREAMPS 1296-1298MHz, 144if, 10w, GAASF 902-904MHz, 144if, 10w, GAASFET 2304-2306MHz, 144if, 0.5w, GAASFET 144-146MHz, 0.4db nf, 25db gain 430-440MHz, 0.3db nf, 20db gain 1250-1300MHz, 0.5db nf, 23db gain 2300-2340MHz, 0.5db nf, 16db gain 144-148MHz, 0.5db nf, 16db gain 144-148MHz, 0.5db nf, 25db gain 1250-1300MHz, 1.0db nf, 16db gain 1296MHz, 10w solid state PA Terminating watt meter (20mw-20W 10 GHZ Transverter	ET \$479 \$479 ET \$349 \$169 \$179 \$179 \$179 \$179 \$179 \$179 \$179 \$17
LT23S LT33S MICROLINE 13 DX144S-01 DX432S-01 DX1296S DX230S MV144S-01 MV432S-01 MV1296-S DCW15A PA2310 PM1300A NEW EME ELECTROM	IIC TRANSVERTERS & PREAMPS 1296-1298MHz, 144if, 10w, GAASFI 902-904MHz, 144if, 10w, GAASFET 2304-2306MHz, 144if, 0.5w, GAASFI 144-146MHz, 0.4db nf, 25db gain 430-440MHz, 0.3db nf, 20db gain 1250-1300MHz, 0.5db nf, 23db gain 144-148MHz, 0.5db nf, 16db gain 144-148MHz, 0.5db nf, 16db gain 144-148MHz, 0.7db nf, 25db gain 1250-1300MHz, 1.0db nf, 16db gain 1250-1300MHz, 1.0db nf, 16db gain 1250-1300MHz, 1.0db nf, 16db gain 1296MHz, 10w solid state PA Terminating watt meter (20mw-20W 10 GHZ Transverter	ET \$479 \$479 ET \$349 \$169 \$179 \$179 \$179 \$179 \$179 \$179 \$179 \$219 \$219 \$79 \$199 \$219 \$219 \$499
LT23S LT33S MICROLINE 13 DX144S-01 DX432S-01 DX1296S DX230S MV144S-01 MV432S-01 MV1296-S DCW15A PA2310 PM1300A NEW EME ELECTRON HF 400	IIC TRANSVERTERS & PREAMPS 1296-1298MHz, 144if, 10w, GAASFI 902-904MHz, 144if, 10w, GAASFET 2304-2306MHz, 144if, 0.5w, GAASFET 144-146MHz, 0.4db nf, 25db gain 430-440MHz, 0.3db nf, 20db gain 1250-1300MHz, 0.5db nf, 23db gain 1250-1300MHz, 0.5db nf, 16db gain 144-148MHz, 0.5db nf, 16db gain 144-148MHz, 0.5db nf, 16db gain 144-148MHz, 0.7db nf, 25db gain 1250-1300MHz, 1.0db nf, 16db gain 1250-1300MHz, 1.0db nf, 16db gain 1250-1300MHz, 1.0db nf, 16db gain 1296MHz, 10w solid state PA Terminating watt meter (20mw-20W 10 GHZ Transverter IIC High power relay, 144 2kw, 432 1kw	ET \$479 \$479 ET \$349 \$169 \$179 \$179 \$179 \$179 \$179 \$179 \$179 \$17
LT23S LT33S MICROLINE 13 DX144S-01 DX432S-01 DX1296S DX230S MV144S-01 MV432S-01 MV1296-S DCW15A PA2310 PM1300A NEW EME ELECTRON HF 400 PA23150	IIC TRANSVERTERS & PREAMPS 1296-1298MHz, 144if, 10w, GAASF 902-904MHz, 144if, 10w, GAASFET 2304-2306MHz, 144if, 0.5w, GAASFET 144-146MHz, 0.4db nf, 25db gain 430-440MHz, 0.3db nf, 20db gain 1250-1300MHz, 0.5db nf, 23db gain 2300-2340MHz, 0.8db nf, 16db gain 144-148MHz, 0.5db nf, 25db gain 144-148MHz, 0.5db nf, 25db gain 1250-1300MHz, 1.0db nf, 16db gain Sequencer for MV preamps 1296MHz, 10w solid state PA Terminating watt meter (20mw-20W 10 GHZ Transverter IIC High power relay, 144 2kw, 432 1kw 1296MHz, 2 tube PA, 150 + W	ET \$479 \$479 ET \$349 \$169 \$179 \$179 \$179 \$179 \$179 \$179 \$179 \$219 \$219 \$79 \$199 \$2219 \$2219 \$2219 \$2219 \$499 \$369
LT23S LT33S MICROLINE 13 DX144S-01 DX432S-01 DX1296S DX230S MV144S-01 MV432S-01 MV1296-S DCW15A PA2310 PM1300A NEW EME ELECTRON HF 400 PA23150 PA1325	IIC TRANSVERTERS & PREAMPS 1296-1298MHz, 144if, 10w, GAASF 902-904MHz, 144if, 10w, GAASFET 2304-2306MHz, 144if, 0.5w, GAASFET 144-146MHz, 0.4db nf, 25db gain 430-440MHz, 0.3db nf, 20db gain 1250-1300MHz, 0.5db nf, 23db gain 144-148MHz, 0.5db nf, 16db gain 144-148MHz, 0.5db nf, 16db gain 144-148MHz, 0.5db nf, 16db gain 144-148MHz, 0.7db nf, 25db gain 1250-1300MHz, 1.0db nf, 16db gain 1250-1300MHz, 1.0db nf, 16db gain 1296MHz, 10w solid state PA Terminating watt meter (20mw-20W 10 GHZ Transverter IIC High power relay, 144 2kw, 432 1kw 1296MHz, 2 tube PA, 150 + W 2304MHz, 1tube PA, 25 + W	ET \$479 \$479 ET \$349 \$169 \$179 \$179 \$179 \$179 \$179 \$179 \$219 \$219 \$219 \$219 \$219 \$219 \$499 \$499 \$499 \$369 \$349
LT23S LT33S MICROLINE 13 DX144S-01 DX432S-01 DX1296S DX230S MV144S-01 MV432S-01 MV1296-S DCW15A PA2310 PM1300A NEW EME ELECTRON HF 400 PA23150	IIC TRANSVERTERS & PREAMPS 1296-1298MHz, 144if, 10w, GAASFE 902-904MHz, 144if, 10w, GAASFET 2304-2306MHz, 144if, 0.5w, GAASFET 2304-2306MHz, 144if, 0.5w, GAASFET 144-146MHz, 0.4db nf, 25db gain 430-440MHz, 0.3db nf, 20db gain 1250-1300MHz, 0.5db nf, 23db gain 144-148MHz, 0.5db nf, 25db gain 144-148MHz, 0.5db nf, 16db gain 144-148MHz, 0.5db nf, 16db gain 1250-1300MHz, 1.0db nf, 16db gain 1250-1300MHz, 1.0db nf, 16db gain 1250-1300MHz, 1.0db nf, 16db gain 1296MHz, 10w solid state PA Terminating watt meter (20mw-20W 10 GHZ Transverter IIC High power relay, 144 2kw, 432 1kw 1296MHz, 2 tube PA, 150 + W 2304MHz, 1tube PA, 25 + W 432, 1296, 2304 MHz	ET \$479 \$479 ET \$349 \$169 \$179 \$179 \$179 \$179 \$179 \$179 \$179 \$219 \$219 \$219 \$219 \$219 \$219 \$219 \$21
LT23S LT33S MICROLINE 13 DX144S-01 DX432S-01 DX1296S DX230S MV144S-01 MV432S-01 MV1296-S DCW15A PA2310 PM1300A NEW EME ELECTRON HF 400 PA23150 PA1325 WATTMETER	IIC TRANSVERTERS & PREAMPS 1296-1298MHz, 144if, 10w, GAASF 902-904MHz, 144if, 10w, GAASFET 2304-2306MHz, 144if, 0.5w, GAASFET 2304-2306MHz, 144if, 0.5w, GAASFET 144-146MHz, 0.4db nf, 25db gain 430-440MHz, 0.3db nf, 20db gain 1250-1300MHz, 0.5db nf, 23db gain 144-148MHz, 0.5db nf, 25db gain 144-148MHz, 0.5db nf, 25db gain 1250-1300MHz, 1.0db nf, 16db gain 1250-1300MHz, 1.0db nf, 16db gain 1250-1300MHz, 1.0db nf, 16db gain 1250-1300MHz, 1.0db nf, 16db gain Sequencer for MV preamps 1296MHz, 10w solid state PA Terminating watt meter (20mw-20W 10 GHZ Transverter IIC High power relay, 144 2kw, 432 1kw 1296MHz, 2 tube PA, 150 + W 2304MHz, 1tube PA, 25 + W 432, 1296, 2304 MHz 1296MHz, 2 tube PA, 200 + W, wata	ET \$479 \$479 ET \$349 \$169 \$179 \$179 \$179 \$179 \$179 \$179 \$219 \$219 \$219 \$219 \$219 \$219 \$219 \$199 \$219 \$369 \$349 \$349 \$349
LT23S LT33S MICROLINE 13 DX144S-01 DX432S-01 DX1296S DX230S MV144S-01 MV432S-01 MV1296-S DCW15A PA2310 PM1300A NEW EME ELECTRON HF 400 PA23150 PA1325 WATTMETER	IIC TRANSVERTERS & PREAMPS 1296-1298MHz, 144if, 10w, GAASF 902-904MHz, 144if, 10w, GAASFET 2304-2306MHz, 144if, 0.5w, GAASFET 2304-2306MHz, 144if, 0.5w, GAASFET 144-146MHz, 0.4db nf, 25db gain 430-440MHz, 0.3db nf, 20db gain 1250-1300MHz, 0.5db nf, 23db gain 144-148MHz, 0.5db nf, 16db gain 144-148MHz, 0.5db nf, 25db gain 1250-1300MHz, 1.0db nf, 16db gain 1250-1300MHz, 1.0db nf, 16db gain Sequencer for MV preamps 1296MHz, 10w solid state PA Terminating watt meter (20mw-20W 10 GHZ Transverter IIC High power relay, 144 2kw, 432 1kw 1296MHz, 2 tube PA, 150 + W 2304MHz, 1tube PA, 25 + W 432, 1296, 2304 MHz 1296MHz, 2 tube PA, 200 + W, watt coolers	ET \$479 \$479 ET \$349 \$169 \$179 \$179 \$179 \$179 \$179 \$179 \$219 \$219 \$219 \$219 \$219 \$219 \$219 \$199 \$219 \$369 \$349 \$349 \$349
LT23S LT33S MICROLINE 13 DX144S-01 DX432S-01 DX1296S DX230S MV144S-01 MV1296-S DCW15A PA2310 PM1300A NEW EME ELECTRON HF 400 PA23150 PA1325 WATTMETER PA23200	IIC TRANSVERTERS & PREAMPS 1296-1298MHz, 144if, 10w, GAASFE 902-904MHz, 144if, 10w, GAASFET 2304-2306MHz, 144if, 0.5w, GAASFET 2304-2306MHz, 144if, 0.5w, GAASFET 144-146MHz, 0.4db nf, 25db gain 430-440MHz, 0.3db nf, 20db gain 1250-1300MHz, 0.5db nf, 23db gain 144-148MHz, 0.5db nf, 16db gain 144-148MHz, 0.5db nf, 16db gain 144-148MHz, 0.7db nf, 25db gain 1250-1300MHz, 1.0db nf, 16db gain 1250-1300MHz, 1.0db nf, 16db gain 1250-1300MHz, 1.0db nf, 16db gain Sequencer for MV preamps 1296MHz, 10w solid state PA Terminating watt meter (20mw-20W 10 GHZ Transverter IIC High power relay, 144 2kw, 432 1kw 1296MHz, 2 tube PA, 150 + W 2304MHz, 1tube PA, 25 + W 432, 1296, 2304 MHz 1296MHz, 2 tube PA, 200 + W, watt coolers Water coolers for 2C39, 7289,	ET \$479 \$479 ET \$349 \$169 \$179 \$179 \$179 \$179 \$179 \$179 \$179 \$219 \$219 \$219 \$219 \$219 \$219 \$219 \$21
LT23S LT33S MICROLINE 13 DX144S-01 DX432S-01 DX1296S DX230S MV144S-01 MV432S-01 MV1296-S DCW15A PA2310 PM1300A NEW EME ELECTRON HF 400 PA23150 PA1325 WATTMETER PA23200 WJ10	IIC TRANSVERTERS & PREAMPS 1296-1298MHz, 144if, 10w, GAASFE 902-904MHz, 144if, 10w, GAASFET 2304-2306MHz, 144if, 0.5w, GAASFET 2304-2306MHz, 0.4db nf, 25db gain 430-440MHz, 0.3db nf, 20db gain 1250-1300MHz, 0.5db nf, 23db gain 2300-2340MHz, 0.8db nf, 16db gain 144-148MHz, 0.5db nf, 25db gain 1250-1300MHz, 1.0db nf, 16db gain 1250-1300MHz, 1.0db nf, 16db gain 1250-1300MHz, 1.0db nf, 16db gain 1250-1300MHz, 1.0db nf, 16db gain Sequencer for MV preamps 1296MHz, 10w solid state PA Terminating watt meter (20mw-20W 10 GHZ Transverter IIC High power relay, 144 2kw, 432 1kw 1296MHz, 2 tube PA, 150 + W 2304MHz, 1tube PA, 25 + W 432, 1296, 2304 MHz 1296MHz, 2 tube PA, 200 + W, watw coolers Water coolers for 2C39, 7289, 3CX100, etc.	ET \$479 \$479 ET \$349 \$169 \$179 \$179 \$179 \$179 \$179 \$179 \$179 \$219 \$219 \$219 \$219 \$219 \$219 \$219 \$21
LT23S LT33S MICROLINE 13 DX144S-01 DX432S-01 DX1296S DX230S MV144S-01 MV432S-01 MV1296-S DCW15A PA2310 PM1300A NEW EME ELECTRON HF 400 PA23150 PA1325 WATTMETER PA23200 WJ10 TRANSVERT	IIC TRANSVERTERS & PREAMPS 1296-1298MHz, 144if, 10w, GAASFE 902-904MHz, 144if, 10w, GAASFET 2304-2306MHz, 144if, 0.5w, GAASFET 2304-2306MHz, 144if, 0.5w, GAASFET 144-146MHz, 0.4db nf, 25db gain 430-440MHz, 0.3db nf, 20db gain 1250-1300MHz, 0.5db nf, 23db gain 144-148MHz, 0.5db nf, 16db gain 144-148MHz, 0.5db nf, 16db gain 1250-1300MHz, 1.0db nf, 16db gain 1250-1300MHz, 1.0db nf, 16db gain Sequencer for MV preamps 1296MHz, 10w solid state PA Terminating watt meter (20mw-20W 10 GHZ Transverter IIC High power relay, 144 2kw, 432 1kw 1296MHz, 2 tube PA, 150 + W 2304MHz, 1tube PA, 25 + W 432, 1296, 2304 MHz 1296MHz, 2 tube PA, 200 + W, watt coolers Water coolers for 2C39, 7289, 3CX100, etc. TERS UNLIMITED	ET \$479 \$479 ET \$349 \$169 \$179 \$179 \$179 \$179 \$179 \$219 \$219 \$219 \$219 \$219 \$219 \$219 \$499 \$219 \$499 \$219 \$499 \$219 \$499 \$219 \$499 \$219 \$499 \$219 \$499 \$110 \$275 \$349 \$275 \$10
LT23S LT33S MICROLINE 13 DX144S-01 DX432S-01 DX1296S DX230S MV144S-01 MV432S-01 MV1296-S DCW15A PA2310 PM1300A NEW EME ELECTRON HF 400 PA23150 PA1325 WATTMETER PA23200 WJ10	IIC TRANSVERTERS & PREAMPS 1296-1298MHz, 144if, 10w, GAASFE 902-904MHz, 144if, 10w, GAASFET 2304-2306MHz, 144if, 0.5w, GAASFET 2304-2306MHz, 144if, 0.5w, GAASFET 144-146MHz, 0.4db nf, 25db gain 430-440MHz, 0.3db nf, 20db gain 1250-1300MHz, 0.5db nf, 23db gain 144-148MHz, 0.5db nf, 16db gain 144-148MHz, 0.5db nf, 16db gain 1250-1300MHz, 1.0db nf, 16db gain 1250-1300MHz, 1.0db nf, 16db gain Sequencer for MV preamps 1296MHz, 10w solid state PA Terminating watt meter (20mw-20W 10 GHZ Transverter IIC High power relay, 144 2kw, 432 1kw 1296MHz, 2 tube PA, 150 + W 2304MHz, 1tube PA, 25 + W 432, 1296, 2304 MHz 1296MHz, 2 tube PA, 200 + W, watt coolers Water coolers for 2C39, 7289, 3CX100, etc. TERS UNLIMITED	ET \$479 \$479 ET \$349 \$169 \$179 \$179 \$179 \$179 \$179 \$179 \$219 \$219 \$219 \$219 \$219 \$219 \$219 \$21
LT23S LT33S MICROLINE 13 DX144S-01 DX432S-01 DX1296S DX230S MV144S-01 MV432S-01 MV1296-S DCW15A PA2310 PM1300A NEW EME ELECTRON HF 400 PA23150 PA23150 PA23150 PA2325 WATTMETER PA23200 WJ10 TRANSVERT BOX 6286 Sta	IIC TRANSVERTERS & PREAMPS 1296-1298MHz, 144if, 10w, GAASFE 902-904MHz, 144if, 10w, GAASFET 2304-2306MHz, 144if, 0.5w, GAASFET 2304-2306MHz, 0.4db nf, 25db gain 430-440MHz, 0.3db nf, 20db gain 1250-1300MHz, 0.5db nf, 23db gain 1250-1300MHz, 0.5db nf, 16db gain 144-148MHz, 0.5db nf, 25db gain 1250-1300MHz, 1.0db nf, 16db gain 1250-1300MHz, 1.0db nf, 16db gain Sequencer for MV preamps 1296MHz, 10w solid state PA Terminating watt meter (20mw-20W 10 GHZ Transverter IIC High power relay, 144 2kw, 432 1kw 1296MHz, 2 tube PA, 150 + W 2304MHz, 1tube PA, 25 + W 432, 1296, 2304 MHz 1296MHz, 2 tube PA, 200 + W, wate coolers Water coolers for 2C39, 7289, 3CX100, etc. TERS UNLIMITED HANS PETERS (N	ET \$479 \$479 ET \$349 \$169 \$179 \$179 \$179 \$179 \$179 \$179 \$179 \$219 \$219 \$219 \$219 \$219 \$219 \$499 \$219 \$499 \$219 \$499 \$219 \$499 \$219 \$499 \$219 \$499 \$219 \$499 \$219 \$499 \$219 \$499 \$110 \$219 \$499 \$110 \$219 \$10 \$10 \$10 \$10 \$10 \$10 \$10 \$10 \$10 \$10
LT23S LT33S MICROLINE 13 DX144S-01 DX432S-01 DX1296S DX230S MV144S-01 MV1296-S DCW15A PA2310 PM1300A NEW EME ELECTRON HF 400 PA23150 PA1325 WATTMETER PA23200 WJ10 TRANSVERT	IIC TRANSVERTERS & PREAMPS 1296-1298MHz, 144if, 10w, GAASFE 902-904MHz, 144if, 10w, GAASFET 2304-2306MHz, 144if, 0.5w, GAASFET 2304-2306MHz, 0.4db nf, 25db gain 430-440MHz, 0.3db nf, 20db gain 1250-1300MHz, 0.5db nf, 23db gain 2300-2340MHz, 0.8db nf, 16db gain 144-148MHz, 0.5db nf, 25db gain 1250-1300MHz, 1.0db nf, 16db gain 1250-1300MHz, 1.0db nf, 16db gain 1250-1300MHz, 1.0db nf, 16db gain Sequencer for MV preamps 1296MHz, 10w solid state PA Terminating watt meter (20mw-20W 10 GHZ Transverter IIC High power relay, 144 2kw, 432 1kw 1296MHz, 2 tube PA, 150 + W 2304MHz, 1tube PA, 25 + W 432, 1296, 2304 MHz 1296MHz, 2 tube PA, 200 + W, watto coolers Water coolers for 2C39, 7289, 3CX100, etc. TERS UNLIMITED HANS PETERS (N NTARIO (416) 7	ET \$479 \$479 ET \$349 \$169 \$179 \$179 \$179 \$179 \$179 \$219 \$219 \$219 \$219 \$219 \$219 \$219 \$21

home environment.

All of the cabling for drive B is in the kit. Heath's second drive retails for \$200; I suggest buying one mail-order for half the price (Jameco has one for \$109). As long as the drive is PC-compatible you should have no trouble—just bolt it down and plug it in. Wherever you get it, it's well worth the extra price for the second drive.

There are no expansion slots on this machine. You've got the built-in parallel and serial ports to work with, but if you need more than that you'll have to buy the ZA-141 Daughter Board for \$99. This unit is installed above the I/O board and allows the use of one additional plug-in board (a standard PC has seven expansion slots). I have a couple of applications that require joysticks, so I'll probably end up using the ZA-141 in conjunction with the PCS-110 Game Port (\$69.95).

Construction

The computer came in two giant boxes. It took about ten minutes to pull everything out, and only another hour to completely assemble the system. There is no soldering going on here—you just bolt things down and plug them in. I knew it would go quickly, but I was still surprised when I looked at my watch! The construction manual is very thin; about half of it deals with installing disk drives.

The computer comes in two parts, a CPU section and an input/output section, which are connected to each other with a 60-conductor cable. Sockets for two additional banks of RAM are provided on the CPU board. Expand-

set of docs for MS-DOS. There's more stuff in these books than you'll ever want to know.

Is it worth the extra hundred or so dollars to buy a clone from Heath? I think it is. First, I trust Heath's quality control. I've built several Heath kits and have had no trouble whatsoever with them. Second, I know that if something goes wrong, I can call Heath on the phone and they'll help me. They have people whose job it is to do that. Finally, I can join Heath's User's Group and get access to cheap software!

Heath's Christmas catalog has the HS-148 and all of the accessories in it; you can get a copy by writing to Heath Company, Dept. 150-815, Benton Harbor MI 49022, or check Reader Service number 215.

-
S AM - IVERSI R 2000 UT FOR CLASS AM-FM

COMPLETE with 90 ft. RG58U-52 ohm feedine, and PL259 connector, insulators, 30 ft. 300 lb. test dacron end supports, center connector with built in lightning arrester and static discharge, sealed, weatherproof, traps. 1"X5" wt 3 oz. Low SWR over all bands - Tuners usually NOT NEEDED! Can be used as inverted V's- slopers - in attics, on building tops or narrow lots. WORKS ON NEW WARC BANDS! The ONLY AN. TENNA YOU WILL EVER NEED FOR ALL BANDS! NO BALUNS NEEDED! 160-80-40-20-15-10--4 trap- 169 ft.No. 1060E. \$134.95 B0-40-20-15-10--2 trap- 104.tt. No. 9985

80-40-20-15-10 - 2 trap - 104 ft. - No.- 998E \$99.95 40-20-15-10 - 2 trap - 54 ft. - No.- 1001E \$98.95 20-15-10 meter - 2 trap - 26ft. - No.- 1007E \$97.95

SEND FULL PRICE FOR PP DEL. IN USA. (Canada is \$5.00 extra for postage etc.) order using VISA - MASTER CARD -AMER. EXPRESS. Ph 1-308-236-5333 week days. We ship in 2-3 days. (Per Cks 14 days) All antennas guaranteed for 1 year. 10 day money back trial if returned in new condition! Made in USA. FREE INFO. AVAILABLE ONLY FROM WESTERN ELECTRONICS ~176 Dept. A7 Kearney, Nebraska, 68847

A ASTRON CORPORATION

9 Autry Irvine, CA 92718 (714) 458-7277

Canadian Distributor Eastcom Industries, Ltd. 430 Signet Dr. Weston, Ontario, Canada M9L2T6 (416) 743-7801

ASTRON POWER SUPPLIES • HEAVY DUTY • HIGH QUALITY • RUGGED • RELIABLE • **RS and VS SERIES** SPECIAL FEATURES PERFORMANCE SPECIFICATIONS SOLID STATE ELECTRONICALLY REGULATED INPUT VOLTAGE: 105 - 125 VAC FOLD-BACK CURRENT LIMITING Protects Power Supply • OUTPUT VOLTAGE: 13.8 VDC ± 0.05 volts from excessive current & continuous shorted output. (Internally Adjustable: 11-15 VDC) CROWBAR OVER VOLTAGE PROTECTION on all Models · RIPPLE: Less than 5mv peak to peak (full load except RS-4A. & low line) . MAINTAIN REGULATION & LOW RIPPLE at low line input Voltage. HEAVY DUTY HEAT SINK . CHASSIS MOUNT FUSE THREE CONDUCTOR POWER CORD **INSIDE VIEW - RS-12A** ONE YEAR WARRANTY
 MADE IN U.S.A. ALL ALL Anima . Vanna . 8 ASTRON R ASTRON ASTRON MODEL RS-50A **MODEL RS-50M MODEL VS-50M** 19" X 51/4 RACK MOUNT POWER SUPPLIES **RM-A Series** Continuous ICS* Shipping Size (IN) Model Duty (AMPS) (AMPS) HXWXD Wt. (lbs.) 25 **RM-35A** 35 51/4×19×121/2 38 51/4×19×121/2 **RM-50A** 50 50 37 A ABYR SEPARATE VOLT & AMP METERS **RM-35M** 35 51/4 × 19 × 121/2 38 25 **MODEL RM-35A** 37 **RM-50M** 50 51/4 × 19 × 121/2 50

-16

RS-A SERIES	MODEL	Continuous Duty (Amps)	ICS* (Amps)	Size (IN) H x W X D	Shipping Wt (lbs)
	RS-4A	3	4	33/4 x 61/2 x 9	5
	RS-7A	5	7	33/4 x 61/2 x 9	9
	RS-7B	5	7	$4 \times 7 \frac{1}{2} \times 10^{\frac{3}{4}}$	10
	RS-10A	7.5	10	4 x 71/2 x 103/4	11
d'antaine -	RS-12A	9	12	41/2 x 8 x 9	13
	RS-20A	16	20	5 x 9 x 101/2	18
	RS-35A	25	35	5 x 11 x 11	27
MODEL RS-7A	RS-50A	37	50	6 x 13¾ x 11	46
RS-M SERIES	Switchable volt	and Amp meter			
		Continuous	ICS*	Size (IN)	Shipping
	MODEL	Duty (Amps)	(Amps)	HXWXD	Wt (lbs)
	RS-12M	9	12	41/2 x 8 x 9	13
B ANTINEN	RS-20M	16	20	5 x 9 x 101/2	
	RS-35M	25	35	5 x 11 x 11	18 27 46
	RS-50M	25 37	50	6 x 13 ³ / ₄ x 11	46
MODEL RS-35M			Non and a state of		
VS-M SERIES		nd Amp Meters adjustable from 2-15 vol justable from 1.5 amps to Continuous Duty			
		(Amps)	(Amps)	Size (IN)	Shipping
	MODEL	@13.8VDC@10VDC@5VDC	@13.8V	HXWXD	Wt (lbs)
	VS-20M	16 9 4	20	5 x 9 x 101/2	20
	VS-35M		35	5 x 11 x 11	
MODEL VS-20M	VS-50M	25 15 7 37 22 10	50	6 x 13 ³ / ₄ x 11	29 46
RS-S SERIES	Built in speaker				
	MODEL	Continous Duty (Amps)	ICS* Amps	Size (IN) H x W x D	Shipping Wt (lbs)
	RS-7S	5	7	4 x 7½ x 10¾	10
	RS-10S	7.5	10	4 x 7½ x 10¾	12
extract	RS-10L(For		10	$4 \times 9 \times 13$	13
	RS-12S	9	12	4½ x 8 x 9	13
NODEL DO 100	RS-20S	16	20	5 x 9 x 10½	18
MODEL RS-12S				CARCINERIA COSTAS	

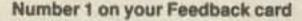
"When You Buy, Say 73"

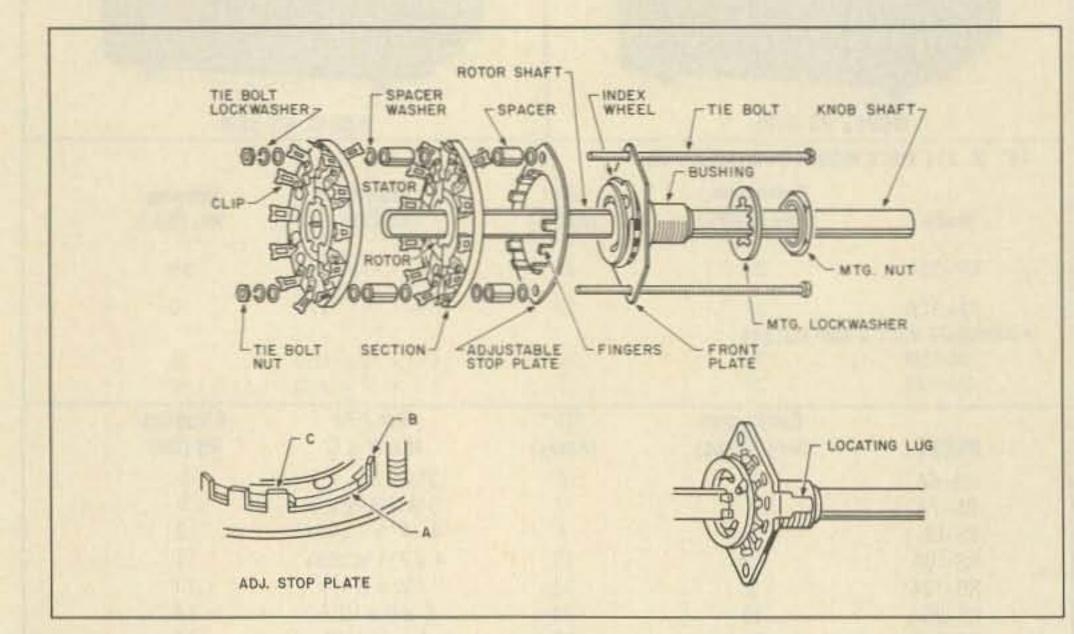
73 Amateur Radio • December, 1986 25

Ronald Young WB2JJX 36 Brompton Road Garden City LINY 11530

Make The Switch!

WARC the world with your boat anchor — add new positions to your old bandswitch.





W ith the introduction of new amateur bands in the HF spectrum, many transmitters, vfo's, and receivers have been rendered obsolete or at least out of place. However, much can be done if you're willing to adapt existing equipment to the new bands. It sure would be nice to expand the range of a vfo with an extra tuned circuit or add a new band to a ham-band-only receiver.

Older equipment usually has multi-position rotary switches which can be rebuilt to make



Fig. 1. Exploded view of the Centralab PA-1000 and PA-2000 rotary switch.

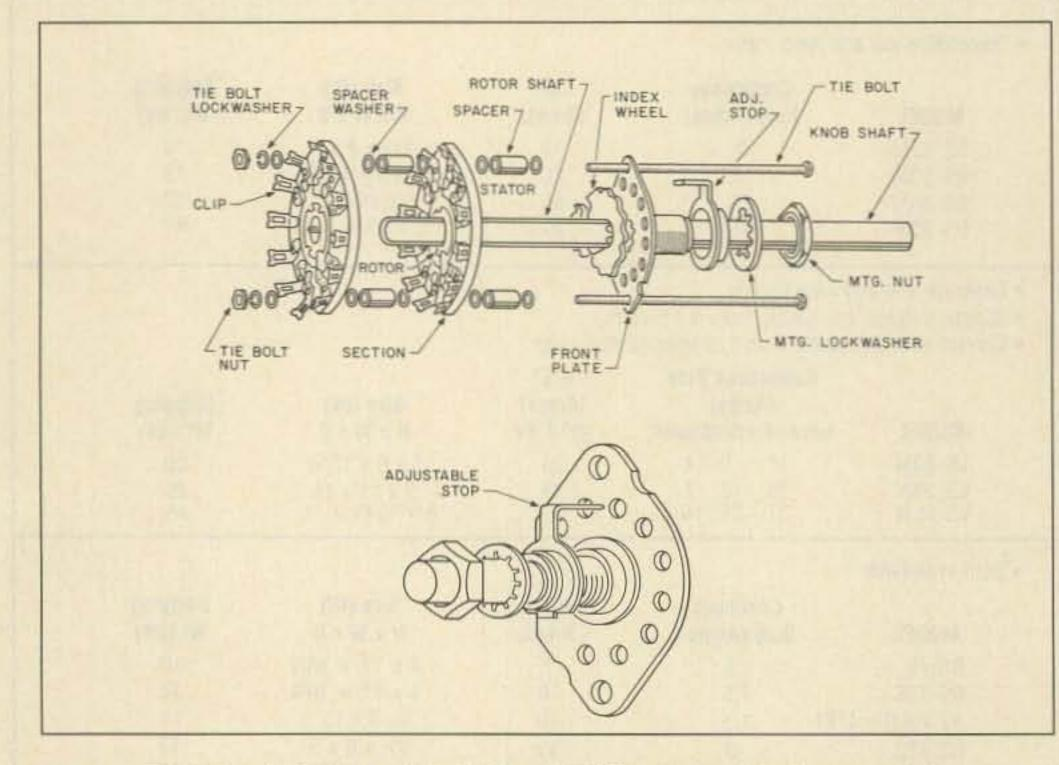


Fig. 2. Exploded view of the 1400- and 2500-series standard rotary switch.

Photo A. Typical medium-power transmitter bandswitch (Allied T-150A) with four gangs or index assemblies (or wafers). The closest gang in the photo is made out of porcelain for the final amplifier. You will need at least a 3/16" screw here. The other thinner phenolic wafers behind this will accept a 1/8" screw. Before obtaining the small 0-80 hardware, check for proper minimum screw length in your own equipment. In addition, perhaps you can use the larger 1-72 or even 2-56 hardware if the wafers and corresponding holes are bigger. Also, the still smaller 00-90 and 000-120 are available. Obtain a catalog! room for additional LC circuitry. For instance, an 80- through 6-meter medium-power transmitter uses six band positions, but has 11 potential positions in the bandswitch. This article involves the use of these extra positions.




Photo B. The drilling out of slide-contact teeth. Please use a heavy glove when doing this and don't drill toward yourself. Lean the part lightly against a block of wood while drilling. If the wafer jams, let it slip from your heavily gloved fingers and unjam it manually. Believe it or not, I broke a small hobby drill trying to do this. Try not to break a wafer!

The rebuilding of the bandswitch by the addition and movement of contact teeth can start with the removal of parts from a junkbox rotary switch of the same manufacturer and type as the bandswitch. Carefully match the make and physical size-bring the junkbox switch to actually touch and match the bandswitch if possible. There are very small and subtle differences among rotary switches, so you must make sure that your switches are mechanically compatible. When you're sure, use a small drill to remove the minia-

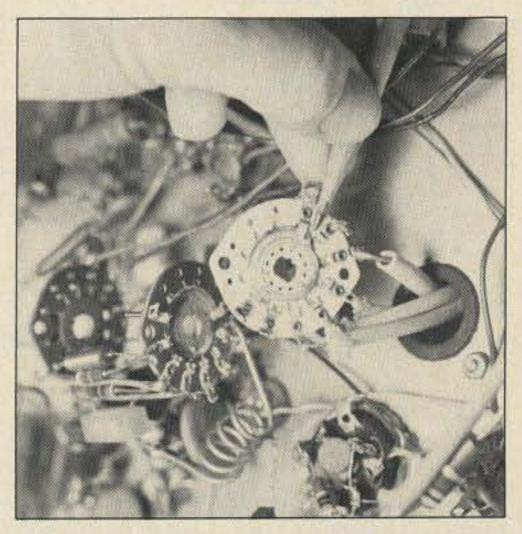


Photo C. Bandswitching wafer from an Allied T-150A transmitter (80 through 6 meters) with added band position. Long-toothed contact at 7 o'clock had just been shifted one stop clockwise and resulting space replaced with a short-toothed contact. Notice the two small

ture rivet so you can salvage the slide-contact teeth (see Photo B). These teeth are then fitted into the unused holes of the index assemblies (or "wafers") on the bandswitch being converted.

Additionally, you probably need to shift some teeth on the bandswitch (see Photo C) by drilling out inappropriate tooth fasteners and shifting around the loose teeth to appropriate locations. (Do I sound like a dentist?) To position the drill at a good angle, the bandswitching assembly will have to be loosened from its position and, in case of multiple sections, removed. See if you can get away with not having to remove the whole




Photo D. Custom stop plate on T-150A bandswitch (originally made for six positions) showing former stop at 8 o'clock after having been banged in and flattened with a nail-set tool. The other stop at 2 o'clock was left alone (look carefully). "Index wheel" sits on shaft and is disassembled from the stop plate in this photo. Single tab on index wheel hits stop in assembled position. Note that this former 6-position stop is now an 11-position stop, as the index wheel now can travel 330

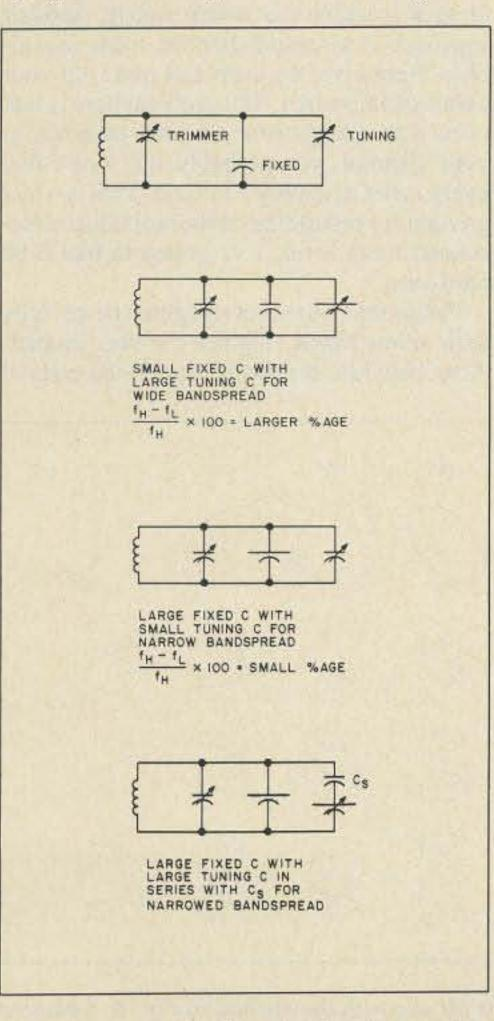


Fig. 3. Methods of varying band-spread.

screw heads holding their respective contacts. Also notice how this index assembly and the ones behind it are hanging on by their leads-switching shaft and pillars are removed. Back in it all goes.

degrees instead of 180 degrees. A new stop has yet to be fashioned to limit travel to 210, 240, or 270 degrees depending on whether 1, 2, or 3 new WARC bands are to be designed into the transmitter (or receiver).

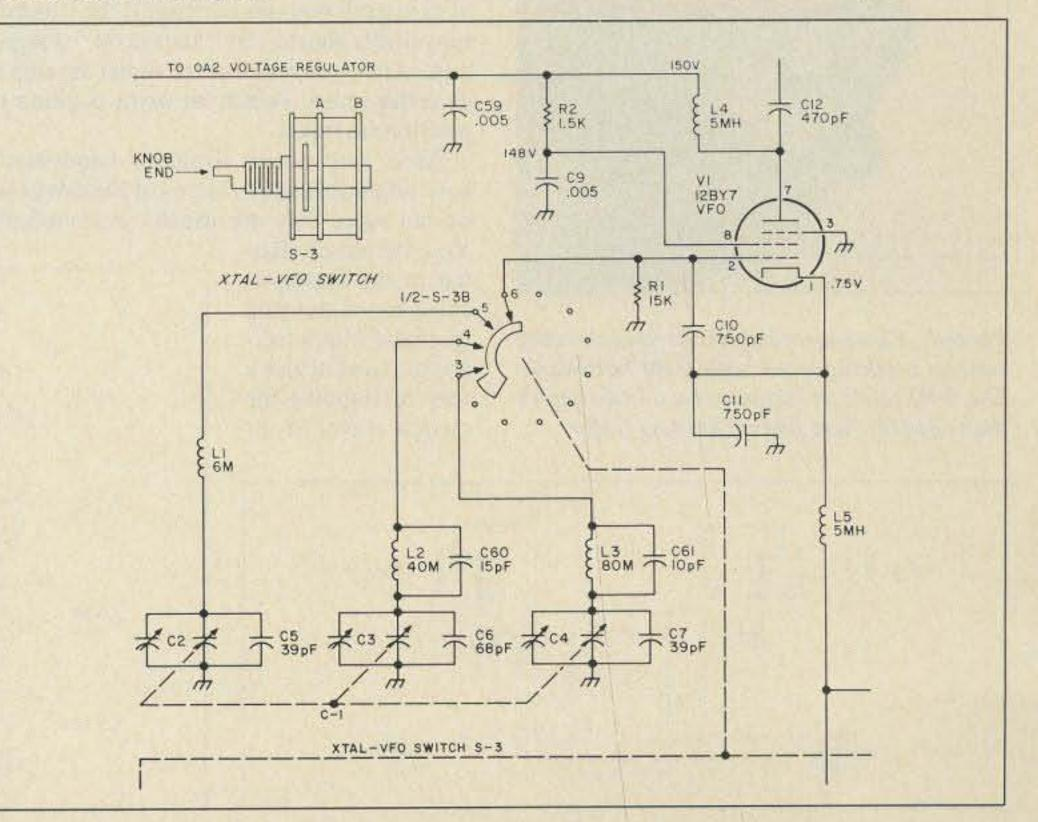


Fig. 4. The vfo circuit of the Allied T-150A transmitter. The 80m tank oscillates on 160m, and the 40m tank is on 80m. The 6m tank runs from 8.333 to 9 MHz.

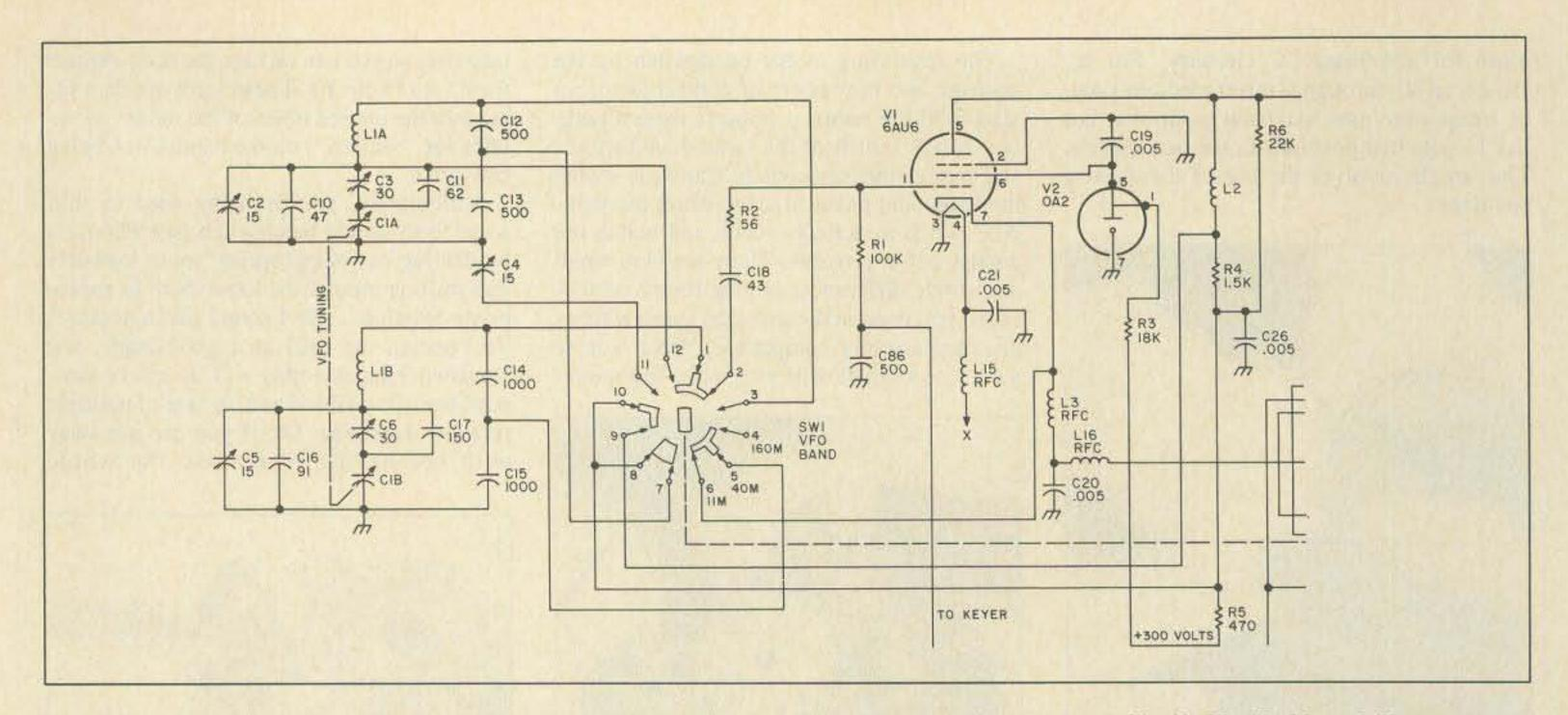
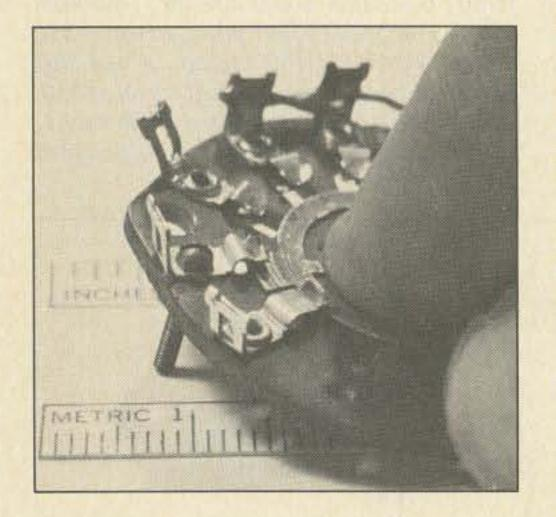


Fig. 5. Note the number of capacitors used in the Johnson Ranger's tuned circuits. The unit covers 80, 40, 20, 15, 11, and 10 meters.

bandswitch. But if you can't, don't be afraid to perform major surgery.

Isolating the bandswitch from the unit and working on it separately is the best approach (see Photo D). The good thing about a bandswitch is that everything comes apart and goes together again—it is mechanical. Don't lose parts, remember their order of removal, and don't use too much force.



The individual index assemblies will have to be twisted out of position by removing the two pillars-one on each side. Remove the two long screws running the length of the bandswitch-the tie bolts. Loosen the tie-bolt nuts, not the screw heads! Pull out the bolts, and the pillars will fall from position. The wafer indices now will be hanging on discrete parts, or vice versa. Now you are better able to position the wafers for drillouts and modification. Hardware of 0-80 size (see Photo E) fits the holes and contact teeth of most bandswitching wafers in receiving and low-to-medium-power transmitter circuits of slightly earlier vintage. Make sure you determine the types of new teeth you need to install: the "make" (physically shorter) or "always on" (longer) type. Also, you will have to adjust the stop to give the rotary switch an extra position or positions to travel. Some stop plates (front of bandswitch) have adjustable stops, but most bandswitches do not since they are usually custom-built. You will have to flatten in the appropriate stamped-out stop 0. (perhaps with a nailset tool) and devise a way of stopping the switch travel at its

MULTIPLIER

DIRECT

new limit and not beyond: I soldered heavy wire pieces onto the stop plate. Other ways are banging in your own stop or adding a small screw—or you can leave it alone (not recommended). Save all the parts carefully and reassemble in the proper order! Also, relabel the front panel as needed.

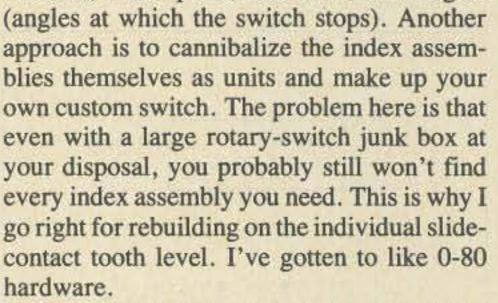
You can order separate rotary-switch index assemblies through manufacturers' catalogs, choosing your required switching sections, shaft parts, and shaft flat angles

Photo E. Close-up of index assembly showing contact tooth fastened with 0-80 hardware. The 0-80 screw in this photo is a little longer than needed. Note fingers holding wafer.

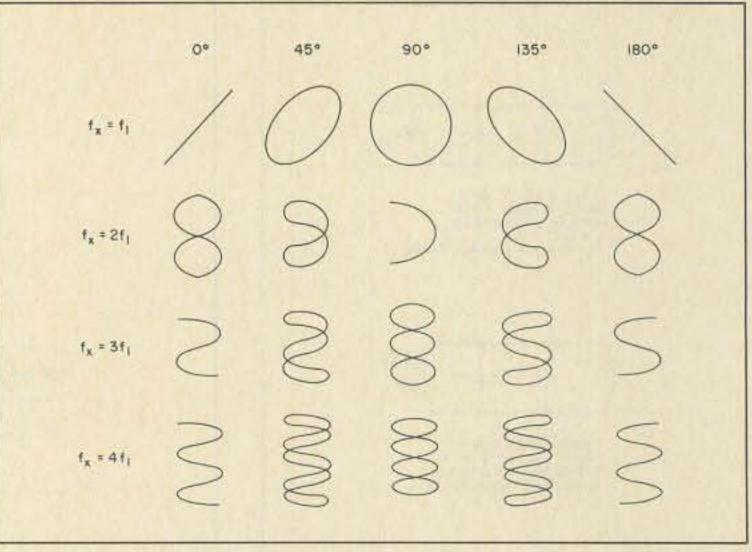
OSCILLATOR

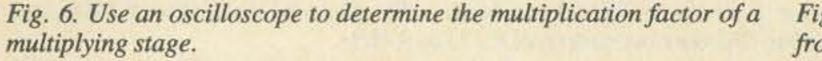
VERTICAL

NPUT

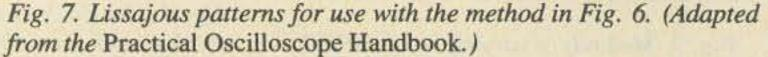


Please remember not to tighten tie bolts by their screw heads. Tighten the nuts instead. Also, separate the metal nuts on the ends of



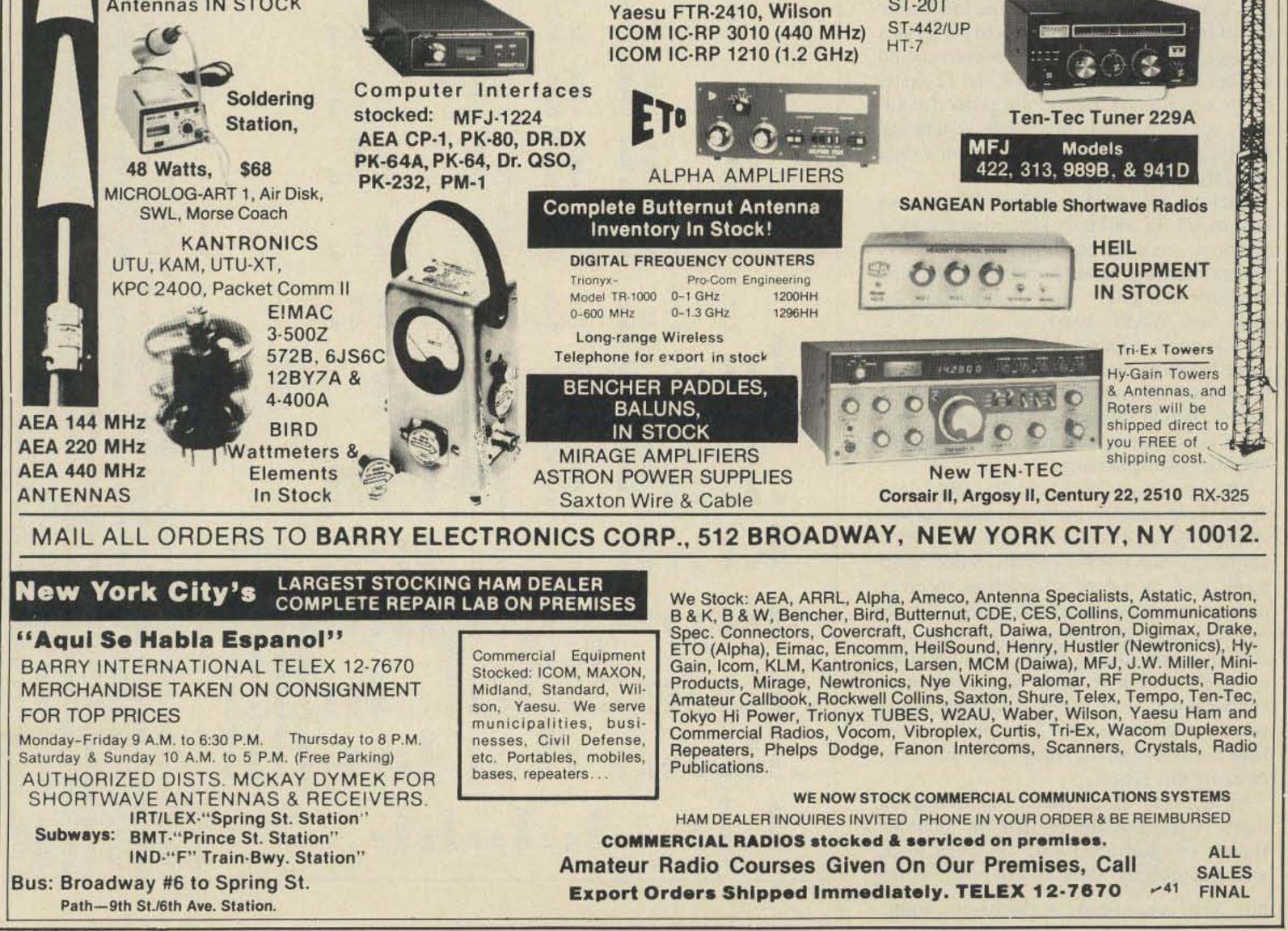


GND



28 73 Amateur Radio • December, 1986





the tie bolts with the phenolic washers and then the split rings before tightening.

Once you have planned your work and installed the new physical switch positions, you must add appropriate LC circuits. Consult the Handbook and pull out the griddip meter. A few tips will save you time. Say you have an old transmitter that you're converting: Try getting to a flea market to find the same transmitter in fair condition at a good price. Remove whatever coils, brackets, etc. that are needed and add or subtract turns to salvaged coils that are peculiar to the equipment. You'll have your coils, trimmers, lots of spare parts, and less available storage area!

Old TVs and radios have nice coils and cores, a few of which may suit your need with some modification. Also, you can wind a fixed coil using a megohm-size resistor as a coil form. Note that some buffercircuit coils have shunt resistors anyway and range in value from around 5k to 10k. Coils might even be customized using old rf chokes or coils from which the original winding was removed. An unknown here would be core permeability, so you'd need to experiment with winding your coil. Another approach is to sacrifice the LC circuits of an original band for a new band-winding or unwinding wire on the coil forms and juggling capacitors. Here, you will not need to rebuild the bandswitch mechanically.

The methods suggested here are cut-anddry. Using some observation, you can look at the 40-meter and 20-meter coils to get an idea of what the in-between 30-meter coils should be like. (Do the same for the 17- and 12-meter bands.) Again, use the grid-dip meter if available, space trimmers and cores at halfway points, and interpolate fixed capacitor values using the NPO types. There is a bit of a problem with the new ham bands. In addition to their inconvenient locations-on odd frequencies-they are very narrow, making band-spreading a problem. A glance at Table 1 shows bandwidths for these new WARC bands of only 0.4% to 0.55% when compared with the spectrum space below and including each one, whereas the traditional bands vary from 2% (15m) to 12.5% (80m). This means a careful selection of LC components is required to obtain comfortable band-spreading. This article is a guide, and the table I drew up is to help you with the relative numbers for converting LC circuits in vfo's, receiver rf amplifiers, and antenna circuits. Some equipment, such as a general-coverage receiver, defies conversion. Other equipment, like the Viking I and II transmitters, containing variable inductors in the final, might possibly operate on the new bands with little or no conversion if they had a converted vfo or odd-frequency crystals. (It would be good to hear from those who already have some experience in this area.) In the case of frequency multiplication, there is the possibility that the doubler, tripler, or quadrupler may be tuned to the wrong frequency! Good output on the wrong

Lower Mean Upper Width %		Spectrum																
t f Limit in	E																	
MHz MHz MHz fron	from fo 3	30 MHz f	f./2 f,	t _H /2 f	f ₁ /3 f	1 ^H /3	1./4	1 ₁₁ /4	f ₁ /6	f _H /6	1,/8 f	f+/8 f	f ₁ /12	f _H /12	f_/16	f _H /16	f _L /18	f _H /18
1.8 1.9 2.0 0.2 10		0.667																
3.5 3.75 4.0 0.5 12.5		1.667 1.	1.75 2	2.0														
7.0 7.15 7.3 0.3 4.10	4.10958 1	3		3.65 2	2.333 2	2.4333	1.75	1.825										
10.1 10.125 10.15 0.05 0.49	0.49261 0	0.1667 5.	5.05 5	5.075 3	3.3667 3		2.525	2.5375										
λ=29.63m																		
14.0 14.175 14.35 0.35 2.43	2.43902 1.	1.1667 7.	7.0 7.	7.175 4	4.667 4	4.7833	3.5	3.5875										
	0.55041 0.	0.333 9.	9.034 9.	9.084 6	6.02267 6	6.056	4.517	4.542	3.01133 3.028	3.028								
λ=16.56m																		
21.0 21.225 21.45 0.45 2.09	2.0979 1.	1.5 10	10.5 1(10.725 7	7.0 7	7.15	5.25	5.3625	3.5	3.575								
	0.40016 0.	0.333 12	12.445 1	12.495 8	8.29667 8.333		6.2225	6.2475	4.14833 4.165		3.11125 3.12375	.12375						
λ=12.03m																		
26.965 - 27.405 0.44 1.60	1.60554 (1	(1.4667)																
26.9 - 27.36 0.46 -	1	1	13.45 13	13.68 -			6.725	6.84	Old 11-meter v1o's	ater vfo's								
28.0 28.85 29.7 1.7 5.7239		5.667 14	14.0 14	14.85 9	9.333 9	9.9	7.0	7.425	4.667	4.95	3.5 3	3.7125						
50.0 52.0 54.0 4 7.4074	- +70	21	25.0 27	27.0 1	16.667 1	18.0	12.5	13.5	8.333 9	0.6	6.25 6	6.75 4	4.1667	4.5				
144 146 148 4 2.7027		72	2 74		48 4	49.333 3	36	37	24 2	24.667	18 1	18.5 1	12	12.333	9.0	9.25	8.0	8.222
Classical amateur bands																		
as % of spectrum below 30 MHz	1	11.667																
New and classical amateur bands																		
as % of spectrum below 30 MHz	1.	12.50																

spectrum from

80

fu)/fnx 100

" column: (fH

"Percent spectrum from fa

problem without more work.

Band-spreading is still a

"90" meters, then you have f/3.

(0 Hz), and was computed for band-spreading purposes.

difficult. If you can get an 80-meter vfo on

73 Amateur Radio • December, 1986 30

THE MOST AFFORDABLE REPEATER ALSO HAS THE MOST IMPRESSIVE PERFORMANCE FEATURES

(AND GIVES THEM TO YOU AS STANDARD EQUIPMENT!)

BAND	KIT	WIRE
6M, 2M, 220	\$630	\$88
440	\$730	\$98

(Also available for commercial bands)



FEATURES:

- SENSITIVITY SECOND TO NONE; O.15 uV (VHF), 0.2 uV (UHF) TYP.
- SELECTIVITY THAT CAN'T BE BEAT! BOTH 8 POLE XTAL FILTER & CERAMIC FILTER FOR > 100 dBAT ± 12KHZ, HELICAL RESON-ATOR FRONT ENDS TO FIGHT DESENSE & INTERMOD.
- OTHER GREAT RECEIVER FEATURES: FLUTTER-PROOF SQUELCH, AFC TO COMPENSATE FOR OFF-FREQ TRANSMIT-TERS, SEPARATE LOCAL SPEAKER AMPLIFIER & CONTROL.
- CLEAN, EASY TUNE TRANSMITTER; UP TO 20 WATTS OUT (UP TO 50W WITH OPTIONAL PA).

HIGH QUALITY XMTR & RCVR MODULES FOR REPEATERS, LINKS, TELEMETRY, ETC.

- R144/R220 FM RCVRS for 2M or 220 MHz. 0.15uV sens.;8 pole xtal filter & ceramic filter in i-f, helical resonator front end for exceptional selectivity, >100dBat ± 12kHz, best available today. Flutter-proof squelch. AFC tracks drifting xmtrs. Xtal oven avail. Kit only \$138.
- R451 FM RCVR Same but for uhf. Tuned line front end, 0.3 uV sens. Kit only \$138.
- R76 FM RCVR for 10M, 6M, 2M, or 220. As above, but w/o AFC or hel. res. Kits only \$118. Also avail w/4 pole filter, only \$98/kit.
- R110 VHF AM RECEIVER kit for VHF aircraft or ham bands or Space Shuttle. Only \$98.
- TA51 VHF FM EXCITER for 10M, 6M, 2M, or 220 MHz. 2 Watts continuous, up to 3W intermittent. Kit only \$68
- TA451 UHF FM EXCITER 2W cont., up to 3W intermittent. Kits only \$68. Xtal oven avail.
- VHF & UHF LINEAR AMPLIFIERS. For either FM or or SSB. Power levels from 10 to 45 Watts to go with exciters & xmtg converters. Several models. Kits from \$ 78.

NOW-FCC TYPE ACCEPTED TRANSMITTERS, RECEIVERS, AND REPEATERS AVAILABLE FOR HIGH-BAND AND UHF. CALL FOR DETAILS.

NEW


RECEIVING CONVERTERS

Models to cover every practical rf & if range to listen to SSB, FM, ATV, etc. NF = 2dBorless.

6 TH		Antenna Input Range	Receiver Output
Lateral Marriel		28-32	144-148
MANUAL DES MILLIONS CO	Designer.	50-52	28-30
		50-54	144-148
A 94	30 57	144-146	28-30
n n		145-147	28-30
	-/	144-144.4	27-27.4
•		146-148	28-30
VHF MODELS		220-222	28-30
VIII MODELS		220-224	144-148
Kit with Case	\$49	222-226	144-148
Less Case	\$39	220-224	50-54
Wired	\$69	222-224	28-30
UHF MODELS		432-434	28-30
Kit with Case	\$59	435-437	28-30
Less Case	\$49	432-436	144-148
		432-436	50-54
Wired	\$75	439.25 902-928	61.25 422-448

Receiver Output	
144-148	a
28-30	Y
144-148	
28-30	
28-30	
27-27.4	
28-30	1000
28-30	FEA
144-148	• Ve

LOW-NOISE PREAMPS




Hamtronics Breaks the Price Barrier!

No Need to Pay \$80 to \$125 for a GaAs FET Preamp.

TURES:

- ry Low Nose: 0.7dB VHF, 0.8dB UHF
- High Gain: 13 to 20dB, Depending on Freq.



MINIATURE PREAMPS

GaAsFET Preamps with features similar to LNG, except designed for LOW COST and SMALL SIZE: only 5/8 W x 1-5/8L x 3/4H. Easily mounts inside many radios.

Model LNW-(*) Only \$19/kit, \$34wired

Models available to tune the following bands: 25-35, 35-55, 55-90, 90-120, 120-150,

SCANNER CONVERTERS Copy 806 MHz band on any scanner. Wired/tested ONLY \$88.

TRANSMIT CONVERTERS

For SSB, CW, ATV, FM, etc. Why pay big bucks for a multi mode rig for each band? Can be linked with receive converters for transceive. 2 Watts output vhf, 1 Watt uhf,

For VHF,	Exciter Input Range	Antenna Output
Model XV2	28-30	144-146
	28-29	145-146
Kit \$79	28-30	50-52
Wired \$149	27-27.4	144-144.4
and the second se	28-30 50-54	220-222* 220-224
(Specify band)	144-146	50-52
	144-146	28-30
For UHF,	28-30	432-434
C.S. C.	28-30	435-437
Model XV4	61.25	439.25
Kit \$79	144-148	432-436*
Wired \$139	*Add \$	20 for 2M input

VHF & UHF LINEAR AMPLIFIERS. Use with above. Power levels from 10 to 45 Watts. Several models. kits from \$78.

 Wide Dynamic Range for Overload Resistance Latest Dual-gate GaAsFET, Very Stable

MODEL	TUNES RANGE	PRICE
LNG-28	26-30 MHz	\$49
LNG-50	46-56 MHz	\$49
LNG-144	137-150 MHz	\$49
LNG-160	150-172 MHz	\$49
LNG-220	210-230 MHz	\$49
LNG-432	400-470 MHz	\$49
LNG-800	800-960 MHz	\$49

HELICAL RESONATOR PREAMPS

Low-noise preamps with helical resonators reduce intermod and cross-band interference in critical applications. 12dBgain.



MODEL	TUNING RANGE	PRIC
HRA-144	143-150 MHz	\$49
HRA-(*)	150-174 MHz	\$49
HRA-220	213-233 MHz	\$49
HRA-432	420-450 MHz	\$64
HRA-(*)	450-470 MHz	\$64
and the second	ter frequency desired	

150-200, 200-270, and 400-500 MHz. *Specify band

IN-LINE PREAMPS NEW

GaAsFET Preamp with features like LNG. INS TRANSCEIVER PREAMP Automatically switches out of line during transmit. Use with base or mobile transceivers up to 25W. Tower mtg hdwr incl.

MODEL	TUNES RANGE	KIT	WIRED
LNS-144	120-175 MHz	\$59	\$79
LNS-220	200-240 MHz	\$59	\$79
LNS-432	400-500 MHz	\$59	\$79

ACCESSORIES

- MO-202 FSK DATA MODULATOR. Run up to 1200 baud digital or packet radio signals through any FM transmitter.
- DE-202 FSK DATA DEMODULATOR
- COR-2 KIT With audio mixer, local speaker amplifier, tail & time-out timers.
- COR-3 KIT with "courtesy" beep".
- DTMF DECODER/CONTROLLER KITS
- AUTOPATCH KITS. Provide repeater autopatch, reverse patch, phone line remote control of repeater, secondary control.
- CWID KITS
- SIMPLEX AUTOPATCH

- Send \$1 for Complete Catalog (Send \$2.00 or 4 IRC's for overseas mailing)
- Order by phone or mail
 Add \$3 S & H per order (Electronic answering service evenings & weekends)
- Use VISA, MASTERCARD, Check, or UPS COD.

"When You Buy, Say 73"



harmonic can be confusing. Fig. 6 shows a setup for determining the frequency of an amplifier or multiplier as compared with the frequency of its preceding stage. A broadband oscilloscope is connected to the tank circuits of the stages under test using direct input with the shortest possible leads—the vertical input coming from the oscillator stage and the horizontal input from the multiplier stage.

The corresponding Lissajous pattern (Fig. 7) yields the ratio of multiplication (and phase-difference angles). Switch off the internal sweep on the scope, put the sync selector switch on external, and set both gain controls to zero. Then switch on the transmitter stages and adjust the scope gain controls. Compare your Lissajous pattern for the answer as you tune the buffer/multiplier. If you obtain other unwanted harmonics, avoid those control settings in the future-or better yet, try to design them out. As you may be putting in your own multiplier circuits, try to eliminate unwanted multiplication by adjusting LC values. Again, coil sizes and capacitor values can be interpolated from those on adjacent bands.

There is still much older equipment around with good solid names like Johnson, Heathkit, National, Hammarlund, etc. A lot of the tube stuff will never see 30 meters and the other new bands unless we get used to the idea of conversions. Good luck with all attempts!

	Parts and Information	
Small Parts Inc.	0-80 x 1/8" screws	10 for \$1.05
PO Box 381736	MX-080-2	25 for \$2.15
6901 NE Third Ave.		
Miami FL 33178	0-80 x 3/16"	10 for \$1.10
	MX-080-3	25 for \$2.20
	0-80 hex nuts	10 for \$0.75
	HNX-080	25 for \$1.40
	size #0 lock washers	10 for \$0.75
	LWX-0	25 for \$1.40
•This company issues a compr charge for orders up to \$10.	ehensive catalog. \$5 minimum b	billing and \$1 service
D.R.I. Industries, Inc.	0-80 x 3/16"	25 for \$0.94
11300 Hampshire Ave. South Bloomington MN 55438-2498	cat. 20176100	
Licenningten int to lice Lice	0-80 hex nut	25 for \$1.85
	cat. 20176500	
	size #0 flat washers cat. 20176600	25 for \$1.04
•This company issues a catalog.	\$3 shipping and handling on orde	ers of \$10 and less.
Centralab, Inc.	Rotary switches	

Centralab, Inc. 5855 Glen Park Road PO Box 2032 Milwaukee WI 53201 **Rotary switches**

27th ANNUAL TROPICAL HAMBORE ARRL FLORIDA STATE CONVENTION FEBRUARY 7-8, 1987 DADE COUNTY YOUTH FAIR GROUNDS Tamiami Park, 10901 S.W. 24 Street (Coral Way) Miami, Flori	V.
 FREE PARKING 15,000 VEHICLES 1,000 INDOOR SWAP TABLES W/POWER LICENSE EXAMS PACKET RADIO PROGRAMS TECH TALKS TRAFFIC HANDLERS BREAKFAST WOUFF HONG INITIATION 300 CAMPSITES WITH F 200 COMMERCIAL EXH DX FORUM & DINNER COMPUTERS & SOFTW RCA FLORIDA SECTION ACTIVITIES FOR NON-F 	ARE LUNCHEON PECIALS
Registration: \$5.00 Advance \$6.00 Door. Valid both days. (Advance deadline Jan. 30th) Swap Tables, 2 days: \$16.00 each, Includes power. All swap table holders must have registration ticket. Campsites: \$10.00 per day, includes water, power, sanitary hook-ups, showers. (All RV vehicles, tent campers, vans, trailers welcome — no ground tents please.) Headquarters Hotel: Ramada Hotel, Airport, 3941 N.W. 22nd Street Special Hamboree Rates: \$45.00 Single, Double, Triple or Quad Reservation forms available through Dade Radio Club December 1st.	Exhibit Booth Information: Evelyn D. Gauzens, W4WYR, Chairman 2780 N.W. 3rd St, Miami, FL 33125 Telephone: (305) 642-4139
Make checks for Registration, Swap Tables & campsites payable to: DADE RADIO CLUB, P.O. BOX 350045, MIAMI, FL. 33135	4 Page Brochure Available December 1st

You're Breaking Santa's Heart

How could you?

After all he's done for you, you still haven't subscribed to 73. Month after month, Wayne and his little elves churn out the finest ham magazine in the land, working long into the cold New Hampshire nights. Hey! The Waynedeer are getting westless.

Free!

*Santa's Clause:

Just because it's Christmas, Santa's going to give you a break. When you subscribe, he'll dig into his bag of goodies and send you a *free yuletide present*: your very own Giant DX Map of the World! Normally \$5, this 38" x 25" map is the most up-to-date available, pinpointing nearly 400 DX countries. It's the ultimate wallpaper, and it's yours free when you subscribe!





I can't stand to see Santa so sad! Here's \$19.97—send me a full year of 73 Magazine and my FREE Giant DX Map!

Name			
Call		The second	
Address			A north and a
City	Sta	te 7	2ip
DAE	□MC	□ VISA	Check
Card#		Exp. Date	and the second
For immediat	te service, call our	smiling 800 operator	: (800)-722-7790.
Offer valid for a lim	nited time only.		76D6N

Put my friend's name on Santa's list, too! Here's \$19.97—send this person a year of 73, a Giant DX map, and a card saying what a wonderful friend I am to give a gift subscription!

Your name	e		
Call	22.22.72		
Your frien	d's name		
Call			
Address			
City	St	ate Zip _	
AE		□ VISA	Check
Card#		Exp. Date	
	Call our 800 ope	erator at (800)-722-779	0
Offer valid for a limited time only.			76D6NS

Mail to: 73 Magazine, Circulation Dept., WGE Center, 70 Rte. 202N, Peterborough, NH 03458-9995

Dave Malley KINYK 97 Bette Drive Manchester CT 06040

A VOX In A Box

Malley's Accu-VOX controller gives you a competitive edge with a tape-loop CQer... with a tape-loop CQer... with a tape-loop CQer...

C urrent technology offers seemingly limitless equipment opportunities for the CW operator. We are all familiar with filters, memory keyers, keyboards, and visual display readers. 73 has provided us with construction articles for most of these accessories.

Many people feel that keyers are responsible for improving the average fist heard in the CW subbands. Furthermore, the memory feature is indispensible to the contester. It would be nearly impossible to find a highscoring contest station that doesn't use a memory keyer. The memory advantage is that the operator is given a few free moments for logging, duplicate checking, or other things. Most people find it's difficult to write left-handed while simultaneously sending CW with the right hand! This is well and good, but it doesn't do much for the phone contesters or other hams who like SSB. They might feel somewhat left out with respect to operating aids. Consequently, I would like to offer my contribu-

Number 2 on your Feedback card

tion, however small, in the form of a closedloop cassette tape for CQing or other purposes. Here, the primary advantage is being able to speak after 24, 48, or ?? hours of phone operation.

This is not an original idea, but rather an improvement that provides a way of automatically synchronizing several messages and turning the recorder off after each individual message. Naturally, the recorder could be manually timed, but that requires paying enough attention to remember to release the switch before the beginning of the next message. Anyway, why should the operator need to perform such a menial chore when a much lazier, that is, more time-effective method is available? I have found that a 20-second closed-loop tape (Radio Shack 43-401) allows the recording of three CQs and still provides time for the recorder to come up to speed. This tapeloop controller is a fairly straightforward circuit to build and does not require any test equipment to calibrate.

The IC that controls the recorder is an NE556, which consists of two NE555 chips in one package. In our case, the 556 IC is wired both as a timer and an oscillator. A glance at the schematic (Fig. 1) indicates that the circuit also involves a tone decoder. Before you get into the entire circuit, it might be helpful to become familiar with the basic 555 IC itself. If this is old hat for you, just jump ahead to the next section.

The NE555 can be wired to perform either of two functions: a timer (one-shot device) or an oscillator (astable vibrator). The timer produces a constant output voltage for a time approximately equal to the time constant of an external resistor-capacitor combination using the formula: time (seconds) = $1.1 \times RC$.

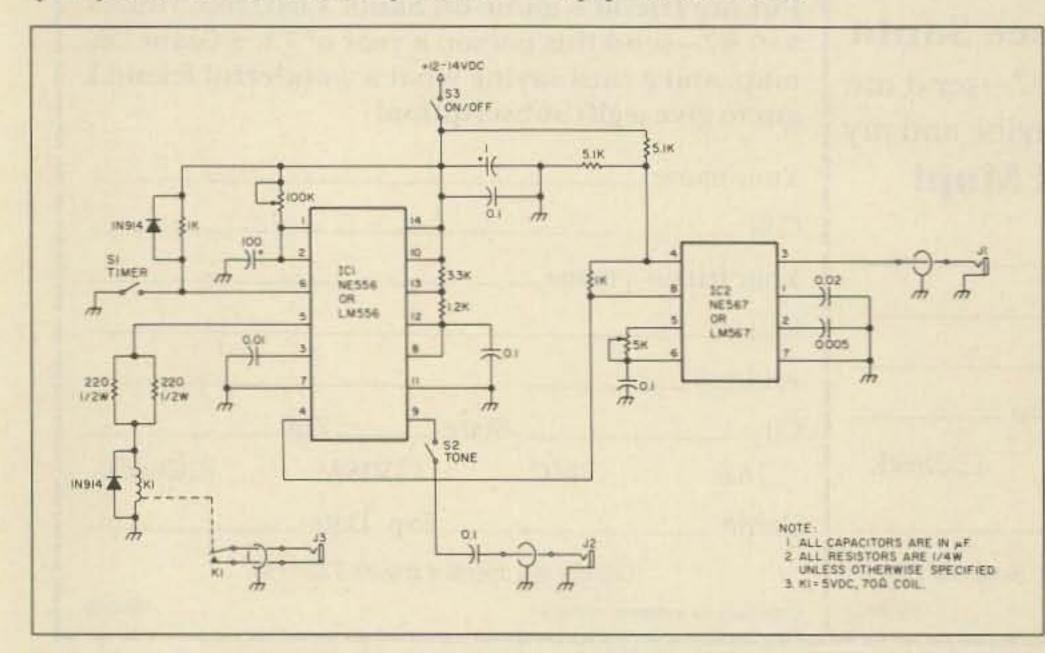


Fig. 1. Schematic diagram of the Accu-VOX controller.

As shown in Fig. 2, this device can be wired to be in the normally on mode rather than being normally off.

The timer is started by applying a negative voltage pulse at pin 2, which is the trigger pin of this IC. Additional triggering pulses applied before the device times out have no

Pin No.	Purpose	
1 (7)	Discharge	
2 (6)	Threshold	
3 (5)	Control voltage	
4 (4)	Reset	
5 (3)	Output	
6 (2)	Trigger	
7(1)	Ground	
8 (2)	Trigger	
9 (3)	Output	
10 (4)	Reset	
11 (5)	Control voltage	
12 (6)	Threshold	
13 (7)	Discharge	
14 (8)	4.5-18 V dc	

Table 1. NE556 pinout table. Numbers in parentheses are the corresponding NE555 pins.

34 73 Amateur Radio • December, 1986

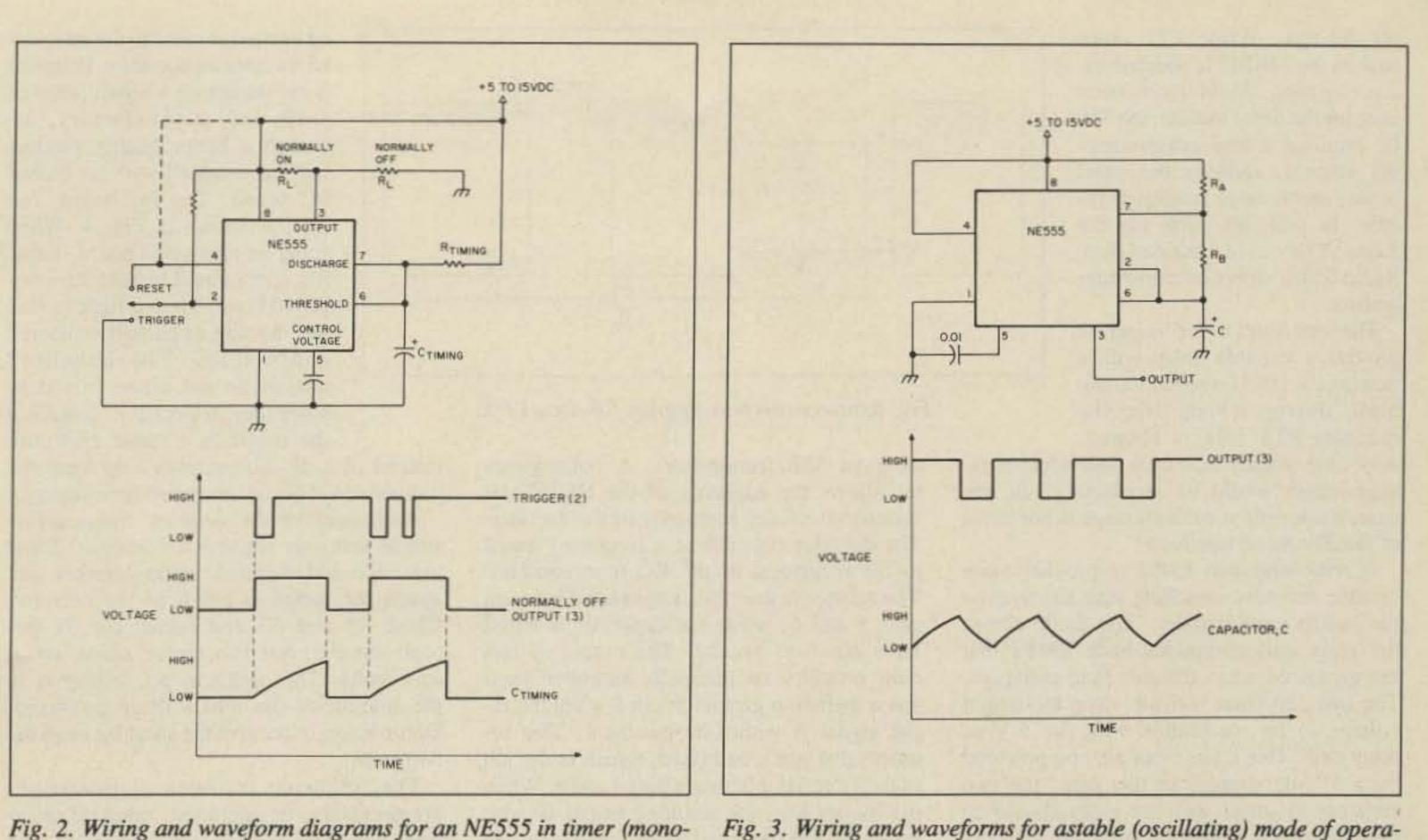


Fig. 2. Wiring and waveform diagrams for an NE555 in timer (monostable) mode. Output pulse (seconds) = $R_{timing} \times C_{timing}$. Note that output duration is unaffected by multiple triggering pulses.

effect. However, a negative pulse applied to pin 4 during this time will reset the output to its normal (off) state. When the reset feature is not used, it should be connected to the supply voltage to prevent false triggering. The small capacitor at pin 5 provides an internal reference voltage. The chip is powered by a 5-15-V-dc supply connected between pin 1 (ground) and pin 8. Bypassing the voltage supply at pin 8 to ground with a 1.0uF and a 0.1-uF capacitor will help keep voltage transients out of this linear IC. The output voltage appears at pin 3 and is about 0.5 volts lower than the supply voltage. This output can source or sink up to 200 mA. The output can be set from less than a second to

15 minutes by proper selection of the resistor and capacitor connected to pins 6 and 7. Substitution of a potentiometer for the fixed resistor results in a timer with a variable latch time. The wiring diagram in Fig. 3 converts the timer into a square-wave oscillator. This circuit is also called a free-running multivibrator by people who don't like complicated names like oscillator. The frequency of this oscillator is determined according to the following equation: $f = 1.44/(R_A +$ 2R_B)C.

simple matter to make a 10-minute ID timer, code-practice oscillator, or whatever.

Fig. 3 also shows the waveforms that are present at the more important points of the circuit. Armed with this information, it is a

Accu-VOX Circuit

tion. Output high (seconds) $\approx 0.7(R_A + R_B)C$. Output low (seconds)

 $\approx 0.7(R_B)C.$ Frequency = $1.44/(R_A + R_B)C.$

A basic timer will not work for the Accu-VOX controller since each of the several messages cannot be made to be the same precise length. The timer would soon become out of synchronization with the messages and havoc would be upon us. The solution is to encode a tone on the tape after each message using the oscillator section of the NE556. Table 1 shows the NE556 pins and the corresponding ones for the NE555.

Another IC, an NE567, is used to decode the tone burst and reset the timer, thus turning

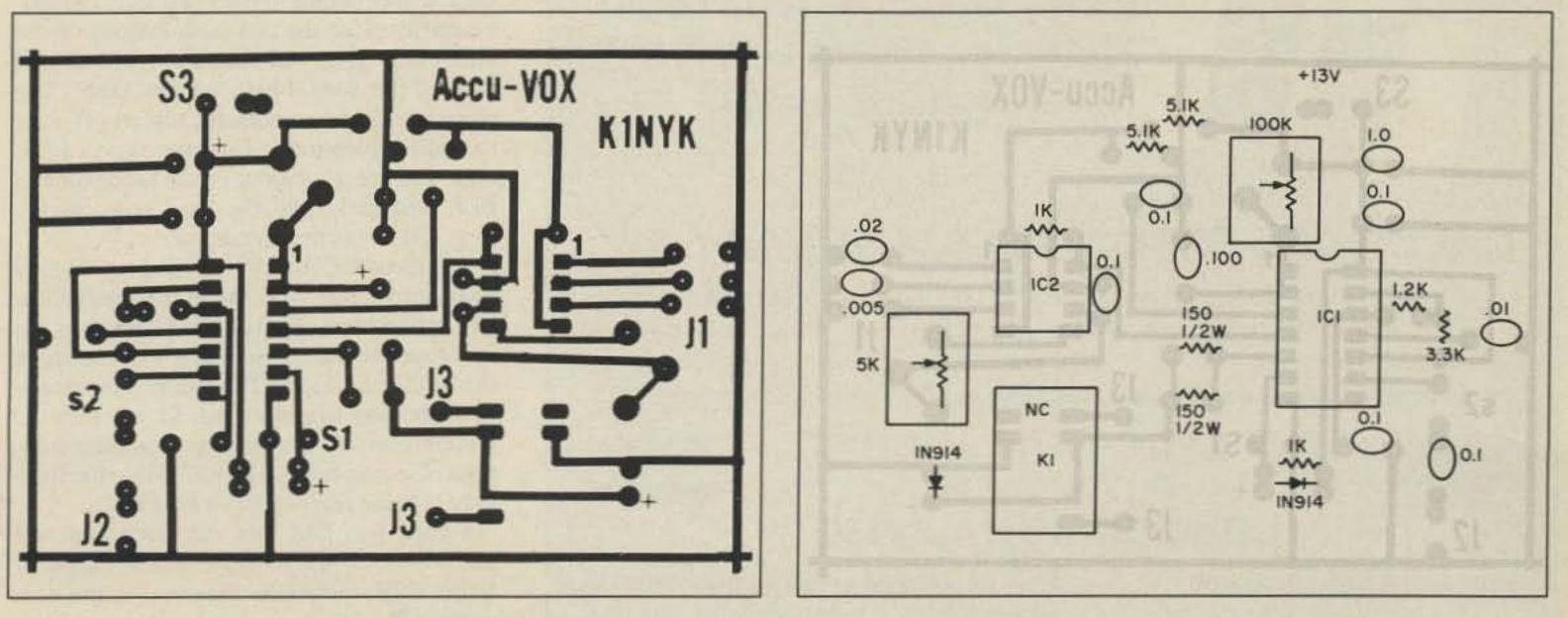


Fig. 4. PC board, foil side.

Fig. 5. Parts placement.

off the tape. While TTL chips such as the 74LS121, which draw less current, could have been used for the timer section, the 556 IC requires a less critical supply voltage, reduces the parts count, and is more readily available. In fact, all parts for the Accu-VOX can be obtained from Radio Shack stores or mail-order houses.

The one-shot timer is set to provide a variable delay with a maximum 10-11-second output high, during which time the recorder PTT jack is shorted.

Any time longer than each individual message length would be satisfactory. In this case, the length of each message is one-third of the 20-second tape loop.

A reed relay was found to provide more reliable recorder switching than the transistor switch used initially. The diode across the relay coil eliminates back EMFs that are generated when the coil field collapses. The two 220-Ohm resistors drop the output voltage to be compatible with the 5-V-dc relay coil. This circuit can also be powered by a 5-V-dc supply. In this case, the two resistors in series with the relay should be eliminated along with the two 5.1k resistors attached to IC2.

An audio tone of about 2600 Hz was chosen for the encoder so that it would be outside the typical 2200-2400-Hz passband

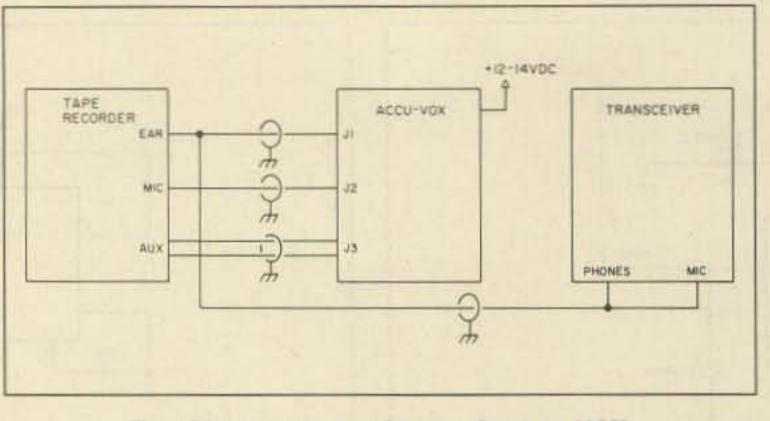


Fig. 6.Interconnection diagram for Accu-VOX.

of most SSB transmitters. A potentiometer allows the adjusting of the NE567 decoder to the fixed frequency of the encoder. The decoder operates at a frequency equal to the reciprocal of the RC time constant. The resistor in question is connected between pins 5 and 6, while the capacitor is wired from pin 6 to ground. The output of this chip provides an internally saturated transistor switch to ground at pin 8 when the input signal is within its passband. This requires that pin 8 be biased, which is the job of the 1k resistor between pins 4 and 8. When pin 8 goes low, the resulting negative pulse resets the 556 timer and the recorder is turned off by removing the short on the recorder PTT jack.

There is nothing critical about building this device, although the bypass capacitors should

be located as close to the integrated circuits as possible. Point-topoint wiring on a small piece of perfboard is satisfactory, although a better quality product will be obtained with an etched PC board. The PC board, foil side, is shown in Fig. 4. When using an epoxy PC board, I find it's very helpful to hold the completed board up to a light to find any missing or partially soldered connections. The Bakelite™ boards do not allow this trick since they are opaque. Installing the board in a metal enclosure

instead of a plastic one will help keep the transmitted rf out of the controller circuitry.

Alignment of the decoder frequency is simple and only requires a voltmeter. Short the mike and earphone jacks together and attach the meter to pin 8 of the decoder. Close S2 and S3 and adjust the 5k potentiometer until the meter reads about zero volts. The optimum pot setting is in the middle of the null voltage passband. Don't forget to remove the short between the two jacks.

The following recorder characteristics are necessary: ac operation, rapid deceleration, and remote mike and PTT jacks. Ac operation is necessary because the current drain is too high for battery operation. I have encountered no rf problems with the ac supply. When such problems are encountered, they can usually be eliminated by winding a few turns of the ac cord around a toroidal core. A rapid motor deceleration is necessary since the recorder motor must stop, rather than slow down, when the PTT switch is opened. This eliminates sequencing problems as well as sending highly distorted audio to the transmitter. The PTT jack is used as explained above. The remote mike is required since internal condenser mikes can pick up too much of the motor noise and also make decoding the tone burst more difficult. Fortunately, most recorders comply with these simple requirements. After each message is recorded, connect the encoder output to the mike jack and momentarily close the two push-buttons on the controller. This will start the recorder and record the tone burst on the tape. The recorder must be manually turned off after recording each tone. The tone burst can be quite short (e.g., 100 ms) since the decoder's PLL will lock onto the tone very quickly (e.g., 10 ms) at this frequency. The recorder, Accu-VOX, and rig are then interfaced as shown in Fig. 6. This will allow you to hear the audio from the recorder as it is being sent to the transmitter. With the rig in the VOX (or closed-PTT) mode, momentarily depressing trigger switch S1 will turn the recorder on and transmit one complete message. Closing either S1 or S2 while the message is being sent will have no effect. I hope you find that this controller will allow your voice to survive the rigors of future SSB operations. See you in the next contest!

SPECIALIZED COMMUNICATIONS FOR TODAY'S RADIO AMATEUR!



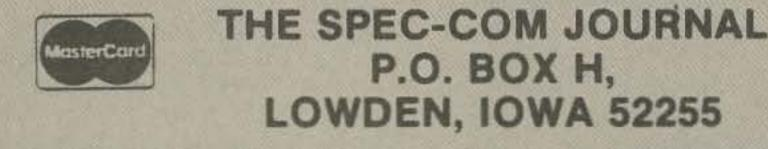
If you are ACTIVE in FSTV SSTV, FAX, OSCAR, PACKET, RTTY, EME, LASERS, TURO, or COMPUTERS, you need

"THE SPEC-COM JOURNAL™" Now in our 18th year of service!

Published 10 Times Per Year By WBØQCD

CALL TOLL-FREE 1-800-628-2828 ext. 541

...and place your subscription order today! Our Membership Services HOTLINE is good for all 50 U.S. States including Hawaii & Alaska and ALL of CANADA! U.S. subscriptions \$20 per year. Foreign slightly higher. A Master Article Index Special Issue is available for \$3.00 postpaid.



Credit Card Orders (5% added)

269


Iowa Residents Add 4% State Sales Tax

VISA"

MADISON WINTER SIZZLERS

New rigs and old favorites, plus the best essential accessories for the amateur.


3621 FANNIN ST HOUSTON, TX 77004-3913 CALL FOR ORDERS 1-713-520-7300 OR 1-713-520-0550



ALL ITEMS ARE GUARANTEED OR SALES PRICE REFUNDED

EQUIPMENT

Kenwood	Call for prices on all Kenwood
	ester's delight
Kenwood TS 440	
Icom R7000 25-2000 M	Hz
Santec ST20T Handi Ta	lkie
Icom IC735	
	CAR)
Mirage Amps	15% OFF



A 44.00		· · · ·	nn =		-
NY	H 0.0	юп	02 T	1100	Ger.
1.1.1.1	- 141	~	Sec. 1.	1411	H

189.00

ACCESSORIES

ACCESSORIES	
B&W VIEWSTAR ANTENNA TUNER	
Heil HC3/HC4/HC5	Stock
Heil BM10 Boom Mike headset	CALL
CSI Private Patch III	
Triplett 3360 VOM (same as FLUKE 77)	
Daiwa NS660A 30/300/3000 watts	
Alinco ELH 230D- Excellent buy	
Nye MB5-A (for the big boys!)	
Shure 444D	
Ameco PT-2	
New Tokyo HC 200A	
Miller C514T Low pass filter	
B & K Test Equipment VOM, oscilliscopes,	
generators, etc.	CALL
Tripp 25A/12VDC Supply (16A continuous)	



IC28A	List 429	Your Cost 369.00
ANTENNAS		
Isopole 144 M	AHz.	
	olete Oscar Antenna	
	6V. 80-10 vertical	
	0 vertical	

	44	
	r, T2X, CD45-2	
KLM HF Worl	Id Class Series Antennas.	Call Don
Alpha Delta T	win Sloper	49.00
B&W Dipoles	General and a second se	Less 10%
KLM KT-34A		
W2AU, W2DI	U	Now Available
	-8, 8 band verticle	
includes 31	WARC bands	CALL
Cushcraft 124	4-WB 4 element boomer	33.00
NEW KLM 1.	2-44LBX	129.00
	Divider	
Orion CD-78	+ BS 80 75/80 rotatable di	pole
Safety and a state		1

OTHER ANTENNAS

Diamond D-130 Discone 25-1300 MHz	
arsen Kulduck	17.00
arsen 440 HW 1/2 wave Kulduck	25.00
arsen 2M 1/2 wave telescope ant	25.00
Avanti AP151 3G on Glass Antenna	36.00

SERVICES

Aliq	nment, any late model rig	50.00
	fee Collins rebuild	Call

USED EQUIPMENT

All equipment, used, clean, with 90 day w	
day trial Six months full trade against new e	quipment Sale
price refunded if not satisfied.	
KWM 380/2CW	
ETO/ALPHA 77 Clean	3,800.00
ICOM IC 745	650.00
TenTec 505 Argonaut	195.00
YAESU FT 101E	
YAESU FT 901 DM/CW	600.00
Kenwood TS-830S/CW	
TS-430S/acc	
TS-520S	
Drake TR4cw. clean	

POLICIES

Minimum order \$10.00 Mastercard, VISA, or C O D All prices FOB Houston, except as noted. Prices subject to change without notice. Items subject to prior sale. Call anytime to check the status of your order. Texas residents add sales tax. All items full factory warranty plus Madison warranty.

DON'S CORNER

We double your 3-month warranty on new Kenwood or ICOM gear (excludes finals). New Kenwood HT: DIP-Programmable, 141-162MHz, 3/5 Watt and December delivery.

New dual-band HT coming shortly from another major Amateur Radio manufacture!



BELDEN

9913 low loss, solid center, foil/braid shield	51c/ft
8214 RG8 Foam	
8237 RG8	
8267 RG213	55c/ft
8000 14 Ga stranded copper ant. wire	
8448 8 conductor rotor cable	
9405 Heavy duty 2-16 Ga 6-18 Ga	
9258 RG8x	
9269 RG-62A/U	
8403 Mic Cable, 3 condctr & shield	
100 feet 8214 w/ends installed	
8669 7/16" tinned copper braid	

AMPHENOL

831SP-PL259 Silverplate	1.25
UG176 reducer RG8X	
831J Double Female UHF	
82-61 N Male	3.00
82-97 N Female Bulkhead	
82-63 Inline Female N	
82-98 N elbow	
31-212 BNC-RG59	1.50
31-216 UG201 A/U N Male-BNC Female	2:00
31-2 BNC-RG58	1.50
34025 N Male, RG58	
34125 N Female UHF male	
3128 BNC Female-PL259	
Fox N-Male Connector (Fits 9913)	

PACKET POWER

AEA PK-232	.299.00
Kantronics KPC 2400	.299.00
Kantronics 2400	
Kantronics Packet II	149.00
MFJ 1270	125.00
AEA PM-1	149.00
New AEA UDC-232 Firmware, No modem,	
List 279.00	249.00
New Kantronics KAM	299.00

Availing 131.00 on 010005 million in	
Anteco 2M, 5/8, Mag. Mount, Comp	25.00
Avanti APR450-5G on glass	39.00
Orion 2M 1/2 wave Handy Antenna	
Van Gordon SLA-1 160-80-40 Sloper	44.00
Valor AB-5 Mobile	
Stoner DA100 D Active Rx Antenna	
DC Tenna Hitch 3/8-24 Thread	
Fits 3/4" trailer hitches	
KEYS	11
Bencher & Vibroplex	Less 10%
Bencher is now improved. Screws & spring	s, all stainless
steel and extra hand polishing.	
Nye ESK-001 Keyer	
And a second	

TUBES

Collins & Drake Replacement tubes	Stock
GE 6146B	
3-500Z	
GE Industrial Tubes	Call
GE 12BY7A	
GE 6JS6C	
GE 8950	
12JB6 Sylvania	
Hard to find Tubes 50-90% off list	
6JB6A	9.95
6JE6C/6LQ6	

BOOKS

We stock SAMS, TAB, ARRL, RSGB, Ameci Pubs	o Radio Cail
PASSED Your code yet? Try Gorden West's	Code Tapes
Philmore Field Strength/SWR Meter	
3-150MHz, KW +	

SURPLUS

JUNILUJ	
24 Pin Soldertail dip sockets	
150MFD/400V DC	1.95
1.5 Amp/400V full wave bridge rec	
2.5A/1000PIV Epoxy diode	29 each or 19.00/100
0015/10KV or .001/20KV	1.95 each
3N201	
3N201	
365pF cap	
Sanyo AAA, AA Nicads w/tabs	2.00
2.4.5.6,8 pin mic plugs	
1/8, 1/4, watt carbon resistors	
Meters 0-3000 VDC 21/2" Square 0	1 Amp DC
Drake-Collins mike plug	2.00
Miniature toggles, 5A/125VAC	1.50 each
Thousands of panel meters	
MICA Cap. 0004/3KV	5.00 others CALL
Close out on rigs & accessories. All	
We may have what you're looking f	or.

STOCK ITEMS CALL

	1000	1	(MHz)	The F.		
Power Range	2- 30	25- 60	50- 125	100- 250	200- 500	408-
5 watts	10-215	5A	58	5 SC	5D	SE
10 watts	1	104	108	100	10D	/ 10E
25 Watts		25A	258	25C	25D	251
50 wates	50H	50A	508	50C	50D	50E
100 watts	100H	108A	1008	109C	100D	100E
290 watts	250H	250A	2508	250C	250D	250E
500 watts	500H	-500A	5006	500C	500D	300E
1000 watts	1000H	1000A	10008	1000C	1000D	1000E
2500 watts	2500H					
5000 watts	5000H					

-25



1-713-520-7300 OR 1-713-520-0550

New ICOM. Call on the IC-µ2AT, IC-38A, IC-03AT

Dave Malley K1NYK 97 Bette Drive Manchester CT 06040

Split That Audio!

Add a spotter, an audio splitter, and 250,000 points to your next multi-single effort.

nontesting and home-brewing are what I like best about ham radio, and it's a lot of fun to combine them from time to time. One problem with contesting is that it can take up a lot of time (much of which could be spent sleeping) if you get really serious about it. This situation helped to create a category known as multi-operator, single transmitter. For the uninitiated (well-rested), the multisingle station allows many people to operate one transmitter and thus divide the time up among them. Another feature of the multisingle class is that two or more people can operate together. In this case, a separate receiver is usually involved, so that the second op can hunt for new multipliers while the primary op tries to maintain a high QSO rate by CQing. It is important for both operators to be able to listen to either receiver at will. A headphone splitter typically provides this capability but can have some drawbacks. This is where the plot thickens-i.e., where I get to the point. One problem is that the audio volume often changes as headphones are switched between the two receivers. This occurs because of impedance mismatch conditions. Since the second receiver is muted during transmit periods, the second operator does not know when his or her partner might need some help pulling a station out of the noise level, QRM, etc. Herein lies the other problem.

Number 3 on your Feedback card

Both of these disadvantages are eliminated by modifying the basic headphone splitter circuit shown in Fig. 1 to that of Fig. 2. The modified circuit could also be useful for casual listening where two operators wanted to listen to the radio without using the speaker. The 3PDT switches provide individual receiver selection, constant impedance matching, and sidetone capability. The 10-Ohm, 1/4-Watt resistors avoid the attenuation problem mentioned above. The remaining set of switch contacts allows the sidetone to be heard whenever the station is transmitting. This feature is provided by the transmit relay in the secondary transceiver. Relay contacts are only provided for the secondary headphones since it is doubtful that the primary operator would listen to the outboard receiver during transmit. If this capability is desired, the unused relay contacts are available and can be wired in a similar fashion.

transmitted audio. The output of this device could also be connected to the splitter circuit for SSB operation. This is unnecessary with the newer Kenwood (and some other) transceivers in which the monitor feature supplies both the CW sidetone and the SSB sampling.

Power for this circuit is supplied by a small wall transformer. A three-pin voltage regulator was used since the transformer on hand exceeded the 12-volt maximum allowed by the relay coil. There would be no need for either the transformer or the regulator if the proper supply voltage were available from the transceiver itself.

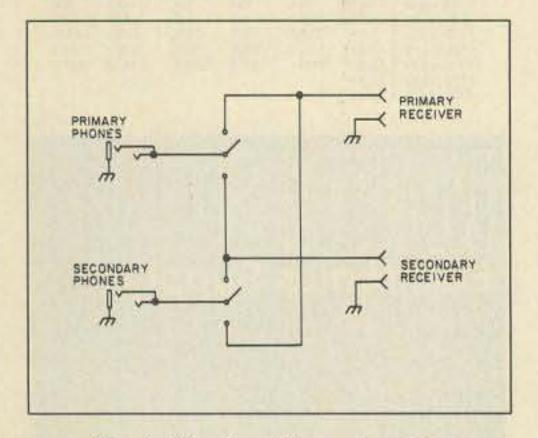


Fig. 1. Simple splitter schematic.

38 73 Amateur Radio • December, 1986

Some transceivers have a monitor feature to allow the operator to sample his or her

Part	ts List
K1	RS 275-215
J1-J4	RS 274-252
J5	RS 274-346
S1, S2	RS 275-661
All resistors	RS 271-1301

This circuit made no attempt to incorporate individual volume controls, although a pair of LM-386 audio amplifier ICs would work nicely. A generic amplifier circuit with a gain of 20 is shown in Fig. 3 for those who might be interested. All resistors are 1/4 Watt, and the capacitors should have a minimum voltage rating of 25 V dc.

Building the splitter is straightforward and requires only a box large enough to mount the various components. I used an oversized cabinet to keep the switches from being too close together. This avoids the awkward silence that follows when the secondary operator accidentally switches the primary op's headphones just before the VR1's full callsign is copied!

We were just kidding about the 250,000 points. Sorry.—Eds.

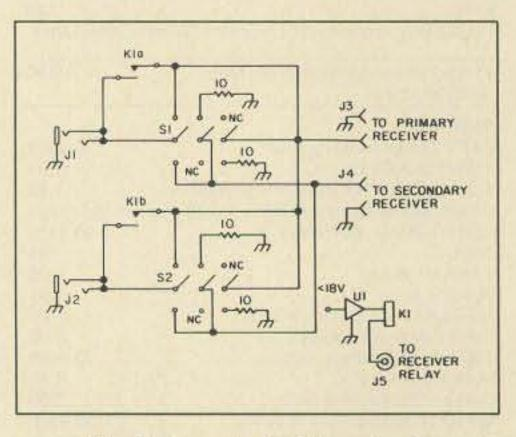


Fig. 2. Improved splitter circuit.

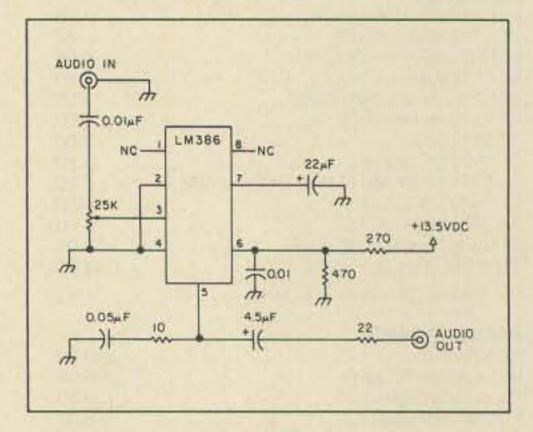
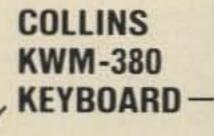


Fig. 3. LM-386 audio amplifier.



Pipo Communications Has The Keyboard That Is Used With The Collins KWM-380 For Remote Entry.

KEYBOARD-MOUNTING FRAME & SHIPPING \$25 To know more about our Touch-Tone' Encoders. CALL OR WRITE FOR FREE CATALOG & INFORMATION GUIDE. -173 **Pipo Communications** P.O. Box 3435 . Hollywood, CA 90078 213/852-1515 *AT&T

Pipe

ST0

ENT CLR

2.50

4

. 59

0.4

o Communications


Emphasis is on Quality & Reliability

MIC E O

MAJOR BREAKTHROUGH!

Most mics sound too high or low, causing them to be hard to copy, lacking good articulation. Processors usually add distortion. The answer is EQUALIZATION, as used in recording and broadcast studios. See December, 86, 73 Review.





	18. PUBLICATION	D 2. DATE OF FILING
73 Amateur Radio	074508	0 x 10-24-86
A FREQUENCY OF ISSUE	3A NO. OF ISSUES FUELIS	HED 38. ANNUAL SUBSCRIPTION
Monthly	ANNUALLY 12	\$ 24.97
COMPLETE MAILING ADDRESS OF KNOWN OF FICE OF PUBLICATIO		
70 Route 202 North, Peterborough, N.H. H. a complete mailing adoress of the Headquanters of gene		
70 Route 202 North, Peterborough, N.H. H: # FULL NAMES AND COMPLETE MAILING ADDRESS OF PUBLISHER		
R. FUEL NAMES AND COMPLETE MAILING ADDRESS OF FUELISHER, FUELISHER (Name and Complete Mailing Address)	EDITOR, AND MANAGING EDITOR /	This item MUST NOT be blank)
Associate Publisher - Stuart Norwood, 70 1	Inute 202 North Batarbo	mush K.H. (13/58
EDITOR (Special Complete Maling Address)	source son morrout recerco	cought, Mana operation
have been an and a set that the		
Perry Donham - 70 Route 202 North, Peterix MANAGING EDITOR (Name and Complete Making Address)	2004gn, 14,11, 0,3450	
the second man and the second		co.
Christopher Schmidt - 70 Route 202 North, ConvER (If a west by a component, in sense and address must be sured		and the Party of t
Control of a sense by a comparison, in name and another more the control owning or helding 2 percent or more of load anount of slock. If not now he given. If award by a partnership or allow unincorporation and from its name	ed by a corporation, the names and add	mone manues laudividual 2 union must
For a published by a nonprofit argumbarian. In name and address must b		and with by base 5 on bases.
PULL NAME	COMPLETE MA	ILING ADDRESS
Wayne Green Enterprises, Inc.	70 Boute 202 North, P	eterborough, N.H. 03458
Nope.		ILING ADDRESS
FOR COMPLETION BY NONPROFIT ORGANIZATIONS AUTHORIZE	D TO MAIL AT SPECIAL BATES (See	um d 28 / 2 DMM univi
FOR COMPLETION BY NONPROFIT ORGANIZATIONS AUTHORIZE The purpose, function, and nonprofit status of this organization and the a	sempt status for Federal itics/ne lax pur	pusm (Check one)
FOR COMPLETION BY NONPROFIT ORGANIZATIONS AUTHORIZE The purpose, function, and nonprofile status of this organization and the a	and status for Federal mourne tax pur anOur first is:	nue published in March
The purpose, function, and nonorofils status of this organization and the a (3) (2)	And the status for Federel income tax pur Anour first is: URING // changed	nue published in March
The purpose, function, and nonprofile status of the organization and the a	AVERAGE NO COPIES EACH	AUE published in March #UE published in March #UB/INFO must schmit exploretion a/ IND Statemane.)
The purpose, function, and noncrotis status of this organization and the a (3) HAS NOT CHANGED DURING PRECEDING 12 MONTHS (3) PRECEDING 12 MON	Demot status for Federel income tax pur DeOur first is: URING // changed CONTHS // change sem AVERAGE NO. COPIES EACH	AUE published in March #UE published in March #UB/INFO must schmit exploretion a/ IND Statemane.)
The purpose, function, and noncrotis status of this organization and the e 111 113 121 14AS NOT CHANGED DURING 121 14AS CHANGED DURING 121 10 EXTENT AND NATURE OF CIRCULATION 25er instructions are reverant sole 1 A TOTAL NO. COPIES (Net Press Runs)	AVERAGE NO COPIES EACH ISSUE DURING PROCEDING TO MONTHS	ACTUAL NO. COPIES OF SINGL ISSUE PUBLISHED NEAREST TO FILING DATE 58,500
The purpose, function, and nonprofile status of this organization and the e ()) () () () () () () () () () () () ()	AVERAGE NO COPIES EACH ISSUE DURING PROCEDING 12 MONTHS 61,688 15,102	ACTUAL NO. COPIES OF SINGL IND Statement.) ACTUAL NO. COPIES OF SINGL INDUE PUBLISHED NEAREST TO FILING DATE 58,500 15,204
The purpose, function, and nonprofile status of this organization and the e III HAS NOT CHANGED DURING HAS CHANGED DURING EXTENT AND NATURE OF CIRCULATION EXTENT AND NATURE OF CIRCULATION Extension intervention and intervention and intervention A TOTAL NO COMIES (Net Press Res) PAID ANDIOR REDUESTED CIRCULATION See through deters and carrier, intervention and intervention Mail Subscripton Mail Subscripton C TOTAL FAID ANDIOR REDUESTED CIRCULATION	AVERAGE NO COPIES SACH BSUE DURING PRECEDING 15,102 24,854	ACTUAL NO. COPIES OF SINGL ACTUAL NO. COPIES OF SINGL INSUE PUBLISHED NEAMEST TO FILING DATE 58,500 15,204 24,999
The purpose, function, and nonprofile status of this organization and the a (1) (2) HAS NOT CHANGED DURING (2) HAS CHANGED DURING (2) HAS CHANGED DURING (2) HAS CHANGED DURING (2) EXTENT AND NATURE OF CIRCULATION (2) A TOTAL NO. COMIES (Net Prov Run) FAID ANDIOR REDUESTED CIRCULATION (2) Mail Subscience (2) Mail Subscience (2) Mail Subscience (2) Mail Subscience (2) FAID ANDIOR REDUESTED CIRCULATION (3) FAID ANDIOR REDUESTED (4) FAID ANDIOR REDUESTED (4) FAID ANDIOR (4) FAID (4) FAID ANDIOR (4) FAID (4) F	AVERAGE NO. COPIES SACH 155.102 24,854 39,956	ACTUAL NO. COPIES OF SINGLI ACTUAL NO. COPIES OF SINGLI ISSUE PUBLISHED NEAMEST TO FILING DATE 58,500 15,204 24,999 40,203
The purpose, function, and nonprofile status of this organization and the e III HAS NOT CHANGED DURING HAS CHANGED DURING EXTENT AND NATURE OF CIRCULATION EXTENT AND NATURE OF CIRCULATION Extension and the extension A TOTAL NO COMIES (Net Pres Ave) A TOTAL AND COMIES (Net Pres Ave) C TOTAL FAID AND/OR REDUESTED CIRCULATION C TOTAL FAID AND/OR REDUESTED CIRCULATION	AVERAGE NO. COPIES SACH 155.102 24,854 39,956 438	ACTUAL NO. COPIES OF SINGLI SUB SECTION AND COPIES OF SINGLI ACTUAL NO. COPIES OF SINGLI ISSUE PUBLISHED NEAMEST TO FILING DATE 58,500 15,204 24,999 40,203 447
The purpose, function, and nonprofile status of this organization and the a (1) (2) HAS NOT CHANGED DURING (2) HAS CHANGED DURING (2) HAS CHANGED DURING (2) EXTENT AND NATURE OF CIRCULATION (2) EXTENT AND NATURE OF CIRCULATION (2) EXTENT AND NATURE OF CIRCULATION (2) A TOTAL NO. COPIES (Net Pear Awa) FAID ANDIOR REQUESTED CIRCULATION (2) Mail Subscience	AVERAGE NO. COPIES SACH ISSUE DURING PRECEDING 15,102 24,854 39,956 438 40,394	ACTUAL NO. COPIES OF SINGL SUB SECTION AND SECTION AN
The purpose, function, and nonprofile status of this organization and the a (1) (2) HAS NOT CHANGED DURING (2) HAS CHANGED D HAS CHANGED	AVERAGE NO. COPIES SACH ISSUE DURING PRECEDING 15,102 24,854 39,956 438 40,394 4,813	ACTUAL NO. COPIES OF SINGL IND SECTORS STATE ACTUAL NO. COPIES OF SINGL INDUE PUBLISHED NEAREST TO FILING DATE 58,500 15,204 24,999 40,203 447 40,650 1,379
The purpose, function, and sonorolis status of this organization and the a	Avenage Avenage Instructor Intervention Avenage Intervention Intervention Intervention	Power (Check one) The published in March (utilither most schemit explorement) ACTUAL NO. COPIES OF SINGLI INSUE PUBLISHED NEAREST TO FILING DATE 58,500 15,204 24,999 40,203 447 40,650 1,379 16,471
The purpose, function, and nonprofile status of this organization and the e (1) (2) HAS NOT CHANGED DURING (2) HAS CHANGED DURING (2) EXTENT AND NATURE OF CIRCULATION (2) EXTENT AND NATURE OF CIRCULATION (2) EXTENT AND NATURE OF CIRCULATION (2) A TOTAL NO. COPIES (Net Prov Ren) A TOTAL NO. COPIES (Net Prov Ren) A TOTAL Scientific on the end of the second	AVERAGE NO. COPIES SACH ISSUE DURING PRECEDING 15,102 24,854 39,956 438 40,394 4,813	Power (Check one) Two published in March (withiner most schemit caplementon a) Ind statement.) ACTUAL NO. COPIES OF SIMGLI INSUE PUBLISHED NEAMEST TO FILING DATE 58,500 15,204 24,999 40,203 447 40,650 1,379 16,471 58,500

Christmas Specials OUTSTANDING PRICES ON IBM XTTM * **COMPATIBLE SYSTEMS!** SYSTEM #1 \$399.00 MOTHERBOARD WITH BIOS AND

(*) * IBM IS A REGISTERED TRADEMARK OF INTERNATIONAL BUSINESS MACHINES CORP.

UPGRADING MOTHERBOARD TO A FULL 640K RAM

SYSTEM #2 \$699.00

UPGRADE FROM 64K TO A FULL 640K \$102.00

UPGRADE FROM 256K TO A FULL 640K \$ 70.00

MOTHERBOARD WITH BIOS AND

FIRST 256K OF RAM. UPGRADABLE TO A FULL 640K OF RAM. FLIP TOP

BOARD, 150 WATT POWER SUP-

PLY. DUAL DISK DRIVE CARD WITH

DD 360K. A COLOR GRAPHICS

CARD WITH RGB AND COMPOSITE

OUTPUT.

FIRST 64K OF RAM, UPGRADABLE TO A FULL 640K OF RAM. FLIP TOP CASE, K8XT (AT LOOK ALIKE) KEY-BOARD, 150 WATT POWER SUP-PLY WITH ALL THE POWER NEED-ED TO RUN EXTRA DRIVES AND CARDS.

SYSTEM #3 \$999.00 MOTHERBOARD WITH BIOS AND FIRST 256K OF RAM. UPGRAD-ABLE TO A FULL 640K OF RAM. FLIP TOP CASE. K8XT (AT LOOK ALIKE) KEYBOARD. 150 WATT POWER SUPPLY. COLOR GRAPH-ICS CARD WITH RGB AND COM-POSITE OUTPUTS. MULTI I/O CASE. K8XT (AT LOOK ALIKE) KEY- CARD WITH TWO DISK DRIVE PORTS, ONE PARALLEL PORT, ONE SERIAL PORT AND ONE SE-CABLES. ONE FLOPPY DRIVE DS RIAL PORT OPTION, ONE GAME PORT, CLOCK AND CALENDAR WITH BATTERY BACKUP. TWO FLOPPY DISK DRIVES DS DD 360K AND A COMPOSITE MONITOR.



"When You Buy, Say 73"

Peter H. Putman KT2B 84 Burnham Road Morris Plains NJ 07950

Nobody Died

. . . but that was the only thing that didn't happen when KT2B and his pals tried contesting for the first time. "Mr. Murphy, meet Pete."

A lthough it is many years past and time has somewhat distorted the facts, I'll probably never forget the first time our group made a stab at operating the ARRL September VHF QSO Party.

It couldn't have started out more auspiciously: Here were three amateurs-Ted WA2OHW, Tim WB2OOQ, and me, WB2OHV-newly licensed as of May, 1970, to wreak mayhem on the bands above 50 MHz. Ted was no stranger to amateur radio, as he had been a Novice some years earlier and operated two-meter AM phone. Tim's experience had largely consisted of blowing up a few home-brew stereo amplifiers and wiring up a Knight-Kit 80-6-meter receiver, which actually worked (oddly enough, considering his gift for demolition)! Myself? I had been an avid pirate radio operator for about five years, taking clock radios apart and putting 12AV6 tubes on 1600 kHz with varied results. I got bored with it, however, and amateur radio seemed the ticket to more excitement. So the three of us took the test and soon received QSL card order forms with our new callsigns from the Little Print Shop in Texas. (Back in those days, that's how you found out whether you passed or not. It took the FCC longer to let you know than Amateur Electronic Supply!) Initially, our problem was simple: We had virtually no equipment to operate with. Ted had an old Heath HW-20 "Pawnee" rig for 144-148 MHz. This wonder of the western world featured 10 Watts output from a 6360 tube, AM and CW operation, and the most complicated dial cord stringing job seen by modern man. He used conventional RG-8 to feed a Hy-Gain 15-element "Long John" beam and had a respectable signal. For enhanced receive capability, an Ameco CN-144 converter with nuvistor front end was used, driving a Hammarlund HQ-180AC (with clock option, of course). 50 MHz was a distinct possibility, what with Tim's Knight-Kit and an Ameco 50-MHz nuvistor preamplifier ahead of it. Only

Number 4 on your Feedback card

problem was we didn't have a six-meter transmitter or antenna! 220 and 432 were definitely out of the question. (1296 MHz was right up there with intergalactic space travel as far as we were concerned.)

The immediate problem: Beef up the twometer station! And we decided to go all the way (never mind our limited construction experience) and build an honest-to-goodness, fire-breathing kilowatt called the "Plumber's Special" from the 1969 ARRL Handbook. My father had a fabrication business and this yielded the necessary tubing and metal for the chassis, not to mention the parts for a threeelement six-meter beam from the same handbook. (More on this later!) ponents from Fair Radio and the UPS delivery man suffered a hernia delivering the power transformer. It was a whopper, too—1600 volts @ 750 mA. Tim used solid-state rectifiers from Poly-Paks as well as an enormous quantity of computer-grade electrolytics he scrounged from a barrel at a surplus electronics house nearby.

Ted called me excitedly one night: "I've found a six-meter transmitter! It runs 30 Watts output and uses a vfo!" WOW! A vfo. Now we were in the big leagues. The news inspired Tim so much that he managed to blow up his Knight-Kit receiver by inadvertently connecting ac to the antenna input (I told you he had a knack!), thereby setting our ambitious program back one giant step. I worked feverishly on the chassis, nibbling away in all my free hours. As high school had recessed for the summer, we each had a fair amount of time to "get it all together," but we still managed to spend most of our time at the beach, the movies, and the local pool. Most of our final assembly took place in late August, by which time Tim had managed to finish the power supply. Ted had successfully repaired the dial cord in his HW-20 (lesser men went to insane asylums attempting the same thing), and I had finished most of the rf deck assembly. Ah, fate. It can be both kind and cruel. Just when things looked so bleak for the six-meter station, my father got the "bug" and dropped three hundred bucks on a brand new Hallicrafters SX-122, which he agreed we could "borrow" for the contest. Hallelujah! It was off to see John Kakstys W2FNT for a six-meter converter from his used equipment collection. After \$15 changed hands, we were back in business. I had also finished building the six-meter beam-entirely out of stainless steel. This had to be not only the most durable six-meter beam on the market, it also had to be the heaviest! Tim called late one Saturday. "The highvoltage supply is done. Let's check it out!" A few minutes later, we were hunched around

40 73 Amateur Radio • December, 1986

"Every fuse in Tim's fusebox erupted in a shower of sparks. It was the 4th of July all over again."

Tim was assigned to build the high-voltage supply. This was like asking a pyromaniac to design and install a sprinkler system. Ted was put in charge of scaring up a six-meter transmitter, while I drew the enviable assignment of making up the 144-MHz rf deck. The old man helped out with what he could in procuring parts, and I set to work with a nibbling tool to make the necessary holes in the chassis pan.

Incidentally, nibbling tools should be outlawed as cruel and unusual punishment, especially when cutting out three- and five-inchdiameter holes for blower connections! As a result of hours of flexing the damn thing, I could break small rocks apart in my left hand from overdeveloped metacarpal joints!

Construction proceeded at an erratic pace. Tim located the necessary high-voltage comthe Masonite meter panel, monitoring screen voltage, plate voltage, and plate current as Tim anxiously threw the switch.

KLUNK. FZZZZZZZZZZZTTTTTTTT. POWWWWWW!!!!

Every fuse in Tim's fusebox erupted in a shower of sparks. It was the 4th of July all over again! The basement went black, and the dreaded voice sounded from the top of the stairs: "TIM! You get up here this minute! What have you done to the television!" Ted and I decided to avoid the lengthy lecture that Tim was being subjected to and went back to Ted's house to plot strategy.

It didn't look too good. Here we were, just a week from the contest, and we still didn't have a decent two-meter amplifier. Not only that, Tim had managed to smoke most of the power supply in his demo, and I came to the realization that even if we had finished the amplifier, I couldn't find any 4CX250s on short notice.

Once again, the fates came to our aid. Ted got wind of a used 5894 amplifier and power supply from a local ham, and armed with \$25 (probably his life's savings at the time) closed the deal. Now we could run at least 90–100 Watts if nothing else, and there was no work to be done. He set about integrating it into the station, while I borrowed the 50-MHz setup and attempted to tune the beam.

Tim preferred to keep a low profile until the smoke had cleared, then suddenly announced he would not only fix the supply, but locate the tubes and have the amplifier on the air within a week! (Obviously he had delusions of grandeur. Either that or he believed in the myth of the phoenix!) I took it upon myself to make up log sheets and dupe sheets for the two bands. Ted organized the operating position, and we agreed to meet that Friday afternoon to raise the beams. The latter was an event in itself. Ted's house had a fairly flat roof, but it was pretty inaccessible. We had to climb from level to level with intermediate ladders to access the top and fasten the rotor, mast, and two yagis. All went well until the ladder fell flat on the second level, leaving us stuck on the roof and Tim with no way to get up from the ground! He decided that asking to borrow a neighbor's ladder was too easy, so he came back with some rope and announced he would scale the side of the house to come to our rescue. It sounded reasonable, except there was nothing to tie the rope to on the rooftop. What to do? You guessed it, we tied the rope to the mast with the six-meter beam and rotor in place. Tim got up to about the second level before the U-bolts on the chimney bracket gave way and the combination of Tim, mast, antenna, and rotor accelerated at 32 ft/sec² until they met the ground with a thunderous crash. Tim somehow came out of it with only a few scratches, but the mast and beam "bought the farm." Again he had dealt our six-meter station a near-fatal blow, and only a quick trip to the fabrication shop for spare mast and element material saved the day. After this, we chose the safer approach and

borrowed three ladders from friends—one for each level. A few hours of groaning and grunting and the six- and two-meter beams were finally in place!

Saturday morning dawned. The contest was only a few hours off now, and we worked at a fever pitch connecting everything together—coax, microphones, rotor cable, lights, converters, receivers, headphones. The log sheets were laid out carefully, and about 50 pencils sharpened. Ted thoughtfully located isolated circuit breakers and marked them with a red pen for easy identification. Yep, we were sure in control. The only thing that didn't make sense was the six-meter transmitter setup.

Here was a homemade unit using a pair of 5763 tubes to produce what the owner claimed was 30 Watts output. Actually, it was more like 15 Watts but so what, we couldn't measure it anyway! Tim relied heavily on a Quement Electronics swr bridge ("Good to 150 MHz!" the ads shouted) to ring out the coax lines, and pronounced everything ready. He had also set up the recently deceased HV power supply in another room,

"The stainless-steel six-meter beam was not only the most durable beam we'd seen...it was also lines all over the screen knock it OFFF!!!" Click. Ah, well. Never liked that neighbor anyway. He drank too much. I persisted calling CQ and the phone rang again, so we took it off the hook.

Ted got lucky and started running stations. Of course, they were all Big Guns, so his run lasted about 20 minutes and ended abruptly. At least we had about 30 stations in the log! Too bad we couldn't work the "Donald Duckers" on SSB! Six meters was dismal. I couldn't hear a thing! A lengthy inspection revealed a bad piece of coax from the converter to the receiver. In addition, the "standby" jumper was in place, muting the SX-122. These problems were soon rectified and in time I actually started hearing signals! This was exciting!

Tim was furiously laboring in the next room, and the smell of rosin floated through the air. Ted switched to CW and managed to have the key disassemble itself into several pieces including two small springs which he promptly stepped on and flattened for good. "Ah, who needs CW anyway. We'll get 'em on phone!" he cried, and proceeded to call CQ for 15 minutes in the CW position. When he dropped the PTT line, we were greeted with "Hey, you lid! Go tune up somewhere else! There's a contest going on!" At last we were finally getting out!

Ted's mother showed up with much needed hamburgers around 6:30, and we took a break to chow down and assess the situation. I had managed to work a grand total of 16 stations on six meters since locating the bad cables. Ted had piled up 50 stations on two. It wasn't what we had hoped for, but any port in a storm, as they say! Tim was absolutely determined to get the HV supply working, and his determination paid off-he had completed the repairs by 7 p.m. In order to avoid the previous problems with sparking, he had incorporated some sort of "load standby" switch (the function of which escaped me) to protect against a current surge as the bank of 30 capacitors charged up. It was agreed that we would operate for another two hours, then take a break to test the supply. If everything worked okay, I'd call the local tube source, get the tubes, and with luck we'd be on by that night with a kilowatt. Sounded pretty easy at the time, so Ted went back on two meters and Tim took a shot at six. Right away it became apparent that something was wrong with the six-meter beam headings. Two meters peaked fine, but six was almost 90 degrees off! It didn't seem possible, and yet-I ran outside. Sure enough, the six-meter "stainless special" had pinwheeled around almost a quarter turn. Another lousy installation job! I informed the guys of our situation and prepared to again climb the roof to effect repairs when Mr. Drunk from next door sprang out from the nearby azalea bush. "You delinquents! I'm calling the police. This is a damned nuisance! I demand that you stop interfering with-" At this point his foot engaged the coiled garden hose by Ted's back door and he went down in a heap on the back lawn. I scrambled

the heaviest."

determined to get it working during the contest. A call had been made and a local source seconed promising for the 4CX250s, assuming we could work out a trade, so I reluctantly brought along the rf deck to make Tim happy while he wasn't operating. A last-minute search turned up a CW key, and we were ready to take on the world!

Five. Four. Three. Two. One. 2 p.m.! Ted keyed the microphone on the HW-20 and turned towards the plate current meter, mumbling "CQ...CQ...CQ contest from WA2OHW...CQ...CQ..."


Nothing.

Not so much as a slight deflection. Panic gripped our faces. "Tim!" we shouted. "I didn't do it!" came the response from the next room. A few minutes of searching revealed the answer: We'd failed to provide some means of keying the bias from standby to transmit! Out came the soldering gun, and in a few minutes a hastily wired jumper of #16 speaker wire ran from the amplifier to the Dow-Key contacts. AHHH! That was more like it. From our calculations, we were running about 120 Watts input to the 5894. Ted again started calling CQ, and the band came alive with calls (most of them ignoring us).

I went on six meters and the phone rang about two minutes later. "Whaddyatryintadotamytelevision! You kids outta be thrown in jail I can't watch the game what's all these

73 Amateur Radio • December, 1986 41

1987 CALLBOOKS



The "Flying Horse" sets the standards

Continuing a 66 year tradition, there are three new Callbooks for 1987.

The North American Callbook lists the calls, names, and address information for licensed amateurs in all countries from Canada to Panama including Greenland, Bermuda, and the Caribbean islands plus Hawaii and the U.S. possessions.

The International Callbook lists the

back inside, slamming and locking the door behind me.

I'd have to make a try from the second floor. It was definitely hazardous-pay time as I slipped through a bathroom window and carefully stepped along about a foot-wide section of overhang. Upon reaching the end of the window, I managed to slide up the flashing and straddle the roof, edging closer to the beam.

Back in the shack, Ted had hooked into another run of sorts and was logging furiously. Tim still managed to work another ten or so stations off the sides of the beam, and Mr. Drunk gave up and went back to whatever he could salvage of his TV program.

I firmly grasped the mast and stood up, balanced precariously on the roof peak. "Never mind the heights, just fix the antenna!" I thought to myself. I loosened a few nuts and the beam slid down to the rotor cap ever so gently. This would be easy indeed! I removed the mast-to-boom clamps and balanced the beam on the rotor, reaching into my back pocket for longer, stronger clamps.

At that moment, Ted (no doubt caught up in the hysteria of the contest) jerked the rotor to the north, then back south contrary to my instructions to leave it alone. I lost my balance and clutched at the first thing I could grab-the six-meter beam, currently fastened to nothing. Beam and I began a long alpine slide ride down the flashing toward the gutters. As my life flashed in front of my eyes, I also spotted a vent pipe passing by and grabbed hold. The six-meter beam continued by like a stainless-steel avalanche and, with a flourish, flew off the roof to come to a sudden crash on the side of the house. The coax had held! Phewwww... Tim chose that moment to come out and inform me of the impending test of the bornagain HV supply. He took one look and ran back inside, only to return with Ted and Ted's mother. "What are you doing up there?" she screamed. I smiled nonchalantly. "Nice view, isn't it?" I said, legs waving in midair. "I'll call the fire department!" she yelled, although Ted persuaded her that that would be unnecessary and soon rescued me with the three-ladder trick. Now we had a real problem, as the six-meter beam was suspended by an old piece of RG-8 about 15 feet above the ground alongside the kitchen windows. It was decided to take a break and plan strategy as well as test the rebuilt supply. Tim authoritatively threw the main switch. Again, the hummm and click as before. The lights remained on, however, and the plate voltage meter indicated-lo and behold-2000 volts! He'd done it! Whatever I thought of Tim's abilities changed at that point, for in the next instant he flipped his "load standby" switch and with an enormous WHUMPPPP the lights in the room dimmed, came up, and started oscillating between on and off at about 60 Hz. The TV picture grew, shrunk, grew again, and shrunk again. The coffee percolator

downstairs blew a fuse, the toaster died, the refrigerator ground to a halt, and finally all of the house lights went out in a spectacular flash.

As I sat there in the dark, I contemplated the advantages of stamp collecting. No HV supplies. No antennas. No bad coax. Ted's mother stumbled through the house looking for a flashlight, cursing us to all her ancestors. And at that moment, as if to add a punctuation mark, the coax holding the sixmeter beam parted company with its connector, and the beam resumed its appointment with the ground, smashing to pieces seconds later. At least that resolved the six-meter problems!

After much groping in the dark, we managed to reset the tripped breakers and gave up on six meters. Two would be our mainstay for the rest of the contest. We quietly buried the HV supply in the garage and went back to work on two, humbled by the experience.

The evening wore on. We varied the routine with old movies on TV, lots of junk food, and catching sleep here and there. Tim put a yeoman's shift in during the wee hours, and the next morning found us with about 125 QSOs on 144 MHz. The 5894 purred along contentedly and all was well until the rotor stopped.

This was a disaster of major proportions! Losing six meters was bad enough. Tim was dispatched to the attic to locate another hunk of rotor cable Ted "thought" he had left up there. Tim proceeded with haste and began searching the third-floor/attic area. After a

amateurs in countries outside America. Coverage includes South / Europe, Africa, Asia, and the Paci	America,
The 1987 Callbook Supplement is a fin Callbook updates; it lists the ac both the North American and Inter Callbooks. Published June 1, 19 Supplement will include all the new address changes, and call sign cha the preceding 6 months.	tivity in national 87, this licenses,
Publication date for the 1987 Call December 1, 1986. See your dealer now directly from the publisher.	Charles and a second
North American Callbook	1.000
incl. shipping within USA	\$28.00
incl. shipping to foreign countries	30.00
International Callbook	
incl. shipping within USA	\$28.00
incl. shipping to foreign countries	30.00
Callbook Supplement, published J	and the second se
incl. shipping within USA incl. shipping to foreign countries	the second se
 BHERRAR 2007 A DECEMPTING AND CONTRACTOR 	14.00
SPECIAL OFFER	KUIN
Both N.A. & International Callboo	oks
incl. shipping within USA	\$53.00
Incl. shipping to foreign countries	58.00
* * * * * * * * * * * *	NOT LONG
All payments must be in U.S. fu	
Calbook	10
Dept. B	1031
925 Sherwood Dr., E	Box 247
Lake Bluff, IL 6004	
	m
Tel: (312) 234-6600	MosferCord

few minutes of looking, he swung a door around to check behind it. Click! The door closed in the latch. Clunk! The door handle fell off. Tim panicked and pulled the other knob off, allowing the shaft to drop through to the other side. He was definitely locked in for good!

Ted and I got tired of waiting, thinking Tim had gone back to his house to look for more cable. After about a half hour, we left the shack and went down to the kitchen to get something to eat—far away from poor Tim! His cries for help went unheard as we turned on the television and settled down to stuff our faces.

After about an hour of waiting, we called his house. No, Tim hadn't come home. Hmmm. I tried his neighbor. No, he hadn't seen him. Where could he have gone? Ted decided to look for the cable himself. It was only a matter of time before he found the locked door with Tim flailing away at it trying to break it down. It was HOT in that attic!

Needless to say, Tim lost his appetite for contesting and decided to call it quits Sunday afternoon. Ted and I stuck it out till about 7 p.m. that night when, with four hours to go, the 5894 died. We'd worked about 150 stations on the two bands and nearly 15 sections, so it wasn't a total loss, but it was nearly a year before we decided to try it again!

(Before you ask, yes, the dial cord broke in the HW-20 right as we signed off at the end!)

- 152

\$124.95 KIT

The TNC-220 is a new, low-cost Packet Terminal Node Controller evolved from the Pac-Comm TNC-200 (TAPR TNC-2). It uses more large scale integrated circuits and fewer components to provide greater functionality, reliability and sensitivity with reduced size and cost. The single-chip modem used for both 300 baud HF and 1200 baud VHF operation has two radio ports. Switching between ports is done entirely in software and no cable changing, no switch setting and no retuning is required! The HF port has an active bandpass filter and provides either FSK or AFSK keying. An optional tuning indicator slides inside the cabinet. A standard modem disconnect header will connect accessory high-speed or satellite modems.



PACEDIMM TNC-220

HF / VHF Terminal Node Controller

- Two radio ports
- 7910 single-chip modem
- 300 and 1200 bauds
- Enhanced command set
- Multi-color status LED's
- Supports RS-232 and TTL computers
- Active HF bandpass filter
- Tuning indicator option
- 12 volt DC operation
- Premium quality case
- 6" w x 2" h x 7" d

^{\$159.95} ASSEMBLED

The TNC-220 has the familiar TAPR command set and AX.25 Level 2 Version 2 protocol running on a Z-80 processor with 32k bytes of EPROM and 16k bytes of battery-backed RAM. A Zilog 8530 SCC performs all packet HDLC in hardware. The terminal port can select either RS-232 or TTL for your C-64/128, VIC-20 or other TTL computer. Five large, color-coded LED's clearly indicate status at a glance. The power switch is now located on the front panel. The TNC-220 is enclosed in a rugged extruded aluminum cabinet with an attractive two-tone blue front panel. All indicators and controls have large, clear labels.

> Tech Line (813) 874-2980 Write For Free Packet Catalog

> > VISA

MasterCard

ORDER DIRECT 800-223-3511 FREE UPS BROWN

Pac-Comm Packet Radio Systems, 3652 West Cypress St., Tampa, FL 33607



WORLD-TECH PRODUCTS NEW **KNOW THE TIME** AMMMAL . SALE PRICE **ANYWHERE**, \$34.95 Reg. \$44.95 **EVERYWHERE**, M-8201 (G) GOLD INSTANTLY SALE PRICE \$37.95

Reg. \$49.95

M3111 A(S)

displayed in a smoked acrylic stand.

NWW

HAMANNA -

SALE PRICE

\$64.95

Reg. \$79.95

M3202 W(G) WOOD/GOLD

Gold or silver time

piece handsomely

TAL

Frithmy Mart

SALE PRICE

\$74.95

Reg. \$89.95

M3104L

LUCITE

- 12/24 Hour Time Piece.
- Dual Dial World Time Clock.
- Easy to read local time in cities around the world.
- Daylight/Nightime shown on 24-hr. dial.
- Accuracy assured to ± 15 seconds per month with quartz movement.
- Time piece diameter 61/2". Uses 1 "AA" battery not included.
- · Guaranteed for one year.



C.O.D.'s Acceptable

"When You Buy, Say 73"

Bob Heil K9EID PO Box 68 Marissa IL 62257

Everybody Equalize!

2 kW into a four-element monster at 90 feet, and still nobody answers your call! Maybe it's because they can't understand what you're saying . . .

Bob Heil K9EID is the president of Heil, Ltd.

B ack in the AM days, it seemed as if everyone was conscious of his audio quality. Many of the signals you tuned across had better audio than the local broadcast stations. Solid lows, crisp sparkling highs, and no distortion—just good, clean, understandable audio. What ever happened to those operators? Most would hasten to answer that SSB came into being and destroyed that great ability to have super audio. Yes, SSB did restrict the bandwidth from around 6 kHz down to 3 kHz. But as time progressed, it seemed as if this bandwidth just continued to

Number 5 on your Feedback card

The mike inputs of most transmitters are set up to accept 40 to 50 millivolts maximum. Most of these compressors or processors (if you wish) are capable of producing well over 2 volts! In addition, they do very little to improve the lumpy frequency-response curve and simply add distortion as the preamp is overloaded.

Equalization

It is apparent from all of the studies that equalization is the answer. One can use practically any microphone and equalize it to sound perfectly natural on any transmitter. With active equalization, you can adjust the amount of high and low frequency response as needed for a given microphone/transmitter/voice combination. Recording studios and broadcast transmitters, not to mention telephone lines, PA systems, etc., use some form of equalization to flatten out and equalize the response curve so that you hear the voice as a natural sound, not one filled with extra frequencies and harmonic distortion that have been added by improper electronic equipment. Bell Laboratories has been studying the phenomenon of human hearing for years. It is a continuing process with this great laboratory to help us understand what we hear and why we hear it. Without any type of equalization in our microphone lines, the transmitter merely sends the audio responses that the microphone and speech audio preamp for the transmitter add to the situation. As Bell concluded, our hearing is very, very sensitive in the mid-range and needs some help in the upper regions, while it is very deficient in the lower extremes. When trying to copy the majority of signals, you'll find they do not have enough mid-range and high responses to them. Most exhibit entirely too much low end and therefore are impossible to pull from the noise and interference of the adjacent signals.

the low filter at 490 Hz and the high filter at 2400 Hz. Both are capable of a 20-dB boost and a 20-dB cut at those two frequencies, so that equalization of a microphone becomes very easy by simply plugging the microphone into the equalizer and connecting the output of the equalizer into a transmitter's microphone input. Listening to a second receiver (using headsets) while transmitting will allow the operator to equalize the microphone response easily.

Proper Microphone Technique

get smaller and smaller.

SSB didn't ruin great audio. The biggest factors in the decline of super audio are improper equalization of the microphone line and the transmitter audio-input parameters.

Two-Year Study

A two-year study of the 160-, 75-, 40-, and 20-meter bands has just been completed using very high quality audio analytical equipment. The engineers performing this important study were not amateur radio operators, but professional sound reinforcement technicians and recording studio engineers. Their studies are very interesting-if not shocking! Almost 70%-yes, 70%-of the SSB signals on the air today have very little, if any, audio response above 1800 Hz! Most of these have a huge peak of +10 to +12 dB at 500 Hz and lower, which ends up giving an audio response that looks like a ride at Disneyland, instead of a nice smooth response with a slight rise in the top end for that added punch and clarity so vital to cutting through the pileups.

The first move of an operator who becomes aware of an audio problem is to try a compressor, or clipper, trying to "clear up" these gross problems of improper equalization. In the majority of cases, these types of electronic devices aggravate the problem their operators don't fully understand how to use them. This causes low-level microphone circuits to be overdriven into horrible clipping, thereby causing massive distortion.

The EQ-300 Microphone Equalizer from Heil, Ltd., can be used to correct this problem. The device has two active audio filters: It is very important to use proper microphone technique to avoid extraneous background noises. Ever tune across somebody and notice that the fan in his amplifier blower is louder than his voice? His explanation that the fan is loud or that he is "running a lot of power" is not the correct explanation of the situation. He is usually speaking 12" to 36" from the microphone with the mike gain cranked and the unequalized processor wide open, causing the background noise in the room to be louder than his actual voice.

Microphones for communication were designed to be very close-talked. It is not proper to sit back away from a microphone and expect to have that commanding signal on the band. The important mid-range frequencies are lost, the highs are diminished, and what gets left are many of the lows and much of the room resonance that overrides just about any audio present.

To correct this and ensure that your signal has that terrific mid-range punch, free from the many extraneous background noise, run the microphone gain as low as possible to achieve good ALC action and speak no more than one to two inches from your microphone. It is the accepted practice in professional communications and it is the only way to achieve good solid audio. This does nothing for the equalization, but does help the signal-to-noise ratio of the audio system.

Microphone Cartridge Response

Surprisingly, the majority of microphones

sold to the amateur radio market are not built by those manufacturers whose name brand they carry. There are only two major manufacturers—in the Orient—that are building most of the microphones. As long as a mike is the same color as a rig and has the correct connector, it is advertised as "matching"—with absolutely no consideration being given to the response, drive, or overall characteristics for use in the amateur radio market.

The majority of microphones are dynamic and produce a very bassy, muddy response. Some of the newer microphones are electret and are even worse in response. Electret elements are very cheaply built and widely used due to the high profit they can produce.

The old crystal and ceramic microphones had wonderful audio responses when used with the older tube rigs. Those cartridges were several million Ohms in impedance and, of course, the tube inputs were also typically 2 to 3 million Ohms, so everything was super sounding. However, here we are in 1986, and all rigs built today use solid-state audio preamplifiers that have, typically, 800 to 1500 Ohms input.

Plugging the wonderful old 1935 D-104, an extremely high impedance microphone, into the new rigs places that cartridge in an almost direct-to-ground short, which does horrible things to this great old microphone. First, the drive is greatly reduced, which is no big deal. However, this terrific mismatch (3 million Ohms to 800 Ohms!) rolls off the low end of the audio and puts a ridiculous peak in the mid-range, making the response sound like a telephone. Yes, it is easy to understand in the pileups when compared to the "stock" dynamic, but it only allows the bandwidth of your signal to become less than two octaves and this just doesn't give you the commanding signal needed in the pileups.

EQUALIZATION FOR CONTEST AND DX OPERATION

I recently learned about audio equalization of amateur radio signals, and frankly my first thought was "here we go again, another gadget to clutter up the ham shack." Interestingly, though, I searched further and was able to learn more from Bob Heil, guru of high-quality concert audio systems.

Yes, I do have an MC-50 Kenwood microphone. I bought it because it looked flashy and I assumed that Kenwood designed it for amateur use, but I apparently was wrong. I performed several experiments and found that Heil's treatment of covering the ports of the mike helped the performance by rolling off some of the unwanted low end. In reading several articles by Heil, I thought perhaps there was something to all of this. I was never concerned or even knew about sibilance (the ability of an acoustic system to reproduce without distortion the extreme high frequencies that contain the "S" and "T" sounds). Even with the gimmick-fixed MC-50, I did not get that needed sibilance.

In short, I obtained one of Heil's EQ-200 Microphone Equalizers for testing. To perform the test, I developed a list of words that could be very confusing if the "S" and "T" sounds were missing (Category A). Also, I included words that contained a dipthong (Category B), which requires an extraordinary "puff" of air—enough to drive an unequalized bass-emphasizing mike like the MC-50 or MD-1 crazy. A partial list of words utilized follows:

	Category A		Categ	ory B
steam	score	strip	trash	throw
speak	sink	scream	thicket	thrust
scab	space	send	tweed	thwart
scar	stop	tact	twig	throng

These words were utilized in an on-the-air test conducted intentionally under less than ideal conditions—lots of QRN and QRM. During the tests, the listeners were requested to record what they heard and read it back. With the Heil equalizer in line, the listeners were three times more likely to hear correctly what was said.

It must be stated that most listeners first stated that they liked the sound of the MC-50 unequalized, as it sounded more like me. I attributed their preferences to the fact that Americans equate bassness with quality and that they were not used to flat or "equalized" audio. In fact, many thought I was running a processor. Interestingly, a processor in effect eliminates the overemphasized bass of most microphones by clipping it out. Unfortunate-ly, the combination of overdriving the speech amplifier of the rig with overdriving the processor causes much of the distortion and splatter on today's crowded bands. Thus, one should equalize the microphone first, then process it if necessary.

Power Bandwidth

It is important to realize that just having a wattmeter in line doesn't tell the whole story. If you use a microphone that has an extremely peaky audio response, the majority of your power will be at that frequency. Using a stock dynamic mike means that usable parts of your power will be in the low-frequency, muddysounding part of the spectrum when your brain is searching desperately to hear from 1500 through 2200 Hz, so the articulation of the words can be understood. Did he say a "P" or a "B"? Was it an "F" or an "S"? Without the proper balance of highs and lows, the brain can't distinguish this—no matter how much power you are running.

100 Watts Beats Out The Big Signal

To really drive this subject home, after several years of study we erected two TA-33 beams at 60' on separate towers. A stock TS-820S with Kenwood's "matching" MC-50 microphone drove a stock Heath SB-220 amplifier. The second station, located on the same test bench, was a Kenwood TS-120, which was driven with a Heil HC-3 "key element" and the EQ-200 Microphone We also tested the EQ-200 equalizer with the Pro Com 200 headset and a Drake microphone, which had the original Astatic element removed and replaced with a new Heil HC-3 "key element," which is a specially tailored element for amateur communication. The HC-3 and the EQ-200 equalizer combination produced studio-quality audio.

To be sure, the equalization of a microphone is not in the same category as a 2-kW amp or a 150-foot tower, but the audio must be right for those items to be most effective. The additional clarity provided by the higher quality Heil audio made my venture into the North American SSB Sprint very successful. Even in that fast-moving contest, three contestants stopped long enough to mention that I had excellent audio!

Denny Burgess K8DB

Equalizer. A \$20,000 audio analyzer was attached to the TS-120 and the audio was equalized for maximum response, keeping the Fletcher-Munson curve of the human ear well in mind.

Two amateurs operated the test stations. One station was properly equalized and produced 100 Watts of power into the antenna from 300 to 2400 Hz, with a 10-dB rise at 2200 Hz. The second station was producing 800 Watts of rf from 200 to 1400 Hz, but the output was less than 100 Watts at 2200 Hz. Both stations entered a pileup on the same frequency calling some European stations. In four separate runs, the 100-Watt station was answered first. On the fourth run, the foreign amateur was asked why he answered the smaller station: "Didn't you hear my friend standing here beside me running nearly the legal limit?" The response from the European was, "I couldn't understand any other signals in the pileup but yours!"

The reason for this was that the properly equalized station actually had more talk power at the frequency response that the human ear needs to receive—which made it easier for the brain to make those articulate decisions as to what was said. Stacked KT-34s and parallel Alpha amps are just *not* necessarily the answer. So many times you will hear fellows make that ridiculous assumption—the more power, the better. What we all should learn and learn well is that it is not how much power you are running that makes the difference, but what the audio power bandwidth of that power is.

Become aware of proper audio response. Remember: Hearing is a physical process; listening is a mental process. Become a good listener—improve the sound of your signal and help clean up our airwaves. Art Collins never intended for SSB to deteriorate to some of the signals you can tune across today. Michael R. Meltzer K2SDD 121 Clearview Road DeWitt NY 13214

This Pileup's For You!

You don't have to fly to the ends of the earth to have a popular signal. Here are three tricks to bring the screaming hordes onto your frequency.

Number 6 on your Feedback card

A ave you ever felt envious listening to a DX station that was underneath a gigantic pileup? The popularity must be great fun with so many people yelling and screaming into their microphones or pressing their CW keys right through the table top. Would you like to experience the fun of having the guys (and gals) standing in line just to work you, too? Well, it can happen, and you do not have to go on an expedition to a coral reef or a northern iceberg—it's easier than you think.

You do need at least an average signal for

guessed, every single one of them will want QSLs from the DX states of New York, California, and Texas.

Be A Personality

My third suggestion for attracting a pileup is to become a special personality. King Hussein of Jordan attracted pileups on 2-meter repeaters when he visited California. Barry Goldwater is in such demand that he hires a staff to run his station. And Arthur Godfrey...well, what can I say? But if you canWB2PEL strongly attracts my attention. Damon can do "a John King" without even trying. But the rest of us may need a little practice first. While you are at it, why not become proficient as John Wayne, Humphrey Bogart, or Peter Lorre? I have been told often that I sound like Dick Cavett, but that has yet to create pileups around my signal. Most people just tell me I sound familiar, but they are not sure why.

Back in the 1950s, I encountered the most famous personality of 75-meter phone in the

the techniques I am going to describe. Even a real DX prize cannot create a pileup if no one can hear him. So let us assume you have a few hundred Watts and a good antenna. If you're willing to answer lots of QSLs, you're ready to go.

Take Off

Go where? My first suggestion is to go on a little DXpedition to Vermont, Delaware, or Wyoming. These states contain only around 800 licensed hams each, which is much less than most DX countries. Even Hawaii has twice as many. Because we live only a few hundred miles from them, we may not realize how much in demand these little states are to our brothers in Europe and Asia. Go there and put out a reasonable signal on 10, 15, or 20 meters and watch what happens. They will crawl all over each other to work you and get a QSL card.

Novice DX

If you cannot leave your home QTH, there are other ways to attract a crowd. Many European countries and Japan offer Novice-type licenses with power limits of only 10 Watts or less. If you are running 200 Watts and you have a hot enough receiver so you can hear them, they will hear you for sure and you will have a 13-dB advantage that will attract them faster than you can work them. This works well on CW. I like 15 meters best. Be sure to keep your code speed down because these guys are beginners. And in case you haven't not become a great politician or a king, what can you do?

"When he called CQ, he would add: 'No lids, no kids, no YLs, no XYLs, no bus drivers, no hitchhikers, no space cadets, no phonetics.'"

I'd like to describe some special personalities I have contacted and you will see. There was John King of the giant King Ranch in Texas who used to frequent 15-meter phone. John had a very powerful and very attractive Texas accent. When listening to his voice, you just knew that he was the fastest, straightest shot west of the Pecos.

John's voice and quick wit made him a real Pied Piper. He kept his QSOs very short, so no one could get to know him too well, and this added an air of mystery to the "stranger from Texas." As soon as he said "so long" to his contact, the frequency would explode with callers. If you practice your Texas accent for a few weeks and develop a handful of original phrases, you will be ready to take over where John King left off.


As for me, I have always found that the voice and personality of my friend Damon

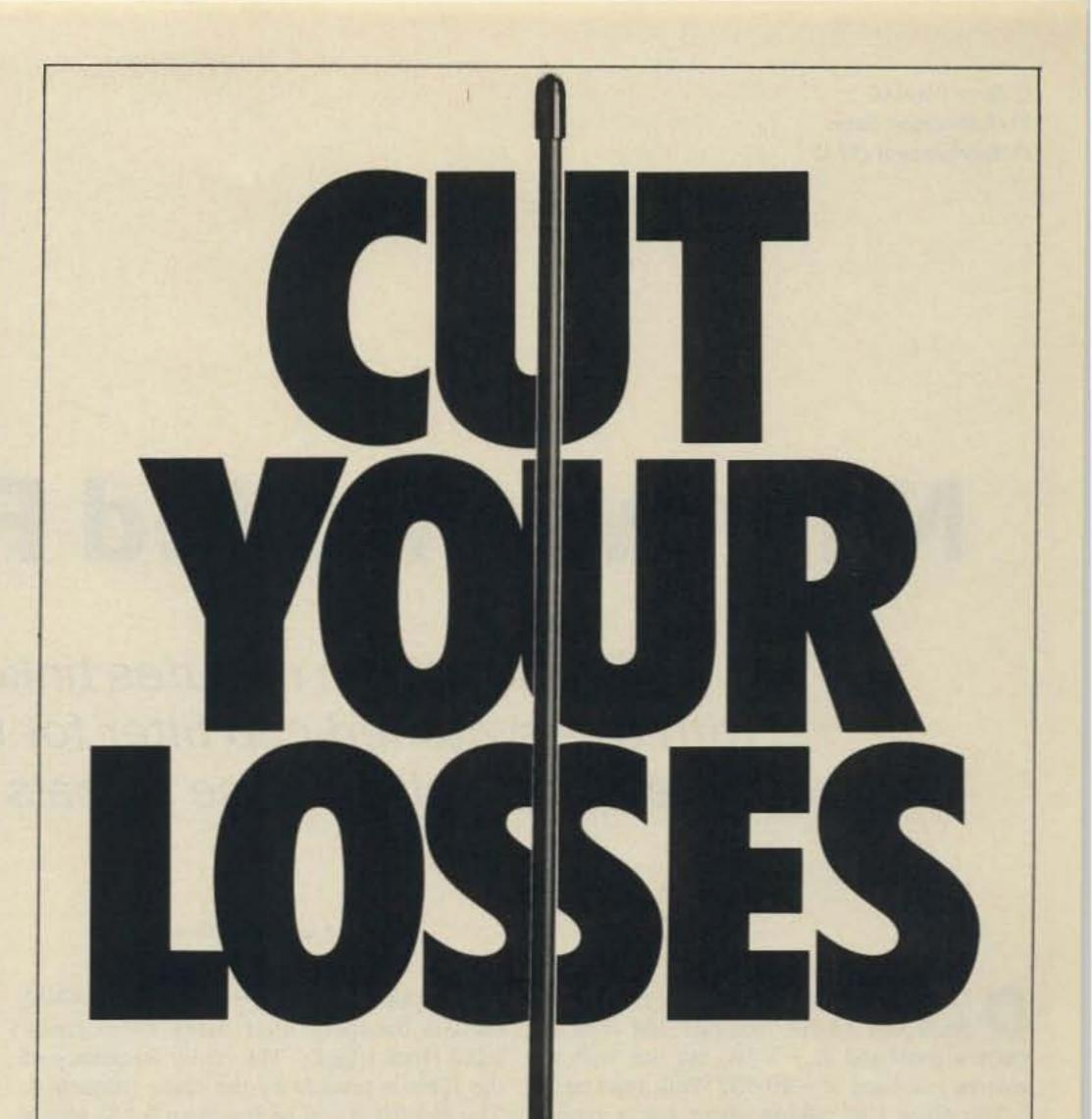
East. He was W2OY from Lancaster, New York, "the man we loved to hate." Mike would make a practice of being the most critical and grouchiest stinker on the band. He was *mean*! When he called CQ, he would add: "No lids, no kids, no YLs, no XYLs, no bus drivers, no hitchhikers, no space cadets, no phonetics." He was *rotten*!

When he was in QSO, the lids would swish their vfos back and forth to QRM him. The "kids" even recorded his signal and replayed it outside of the band. He was *hated!* But he got a lot of attention and a lot of QSOs. The first time I talked to him, he criticized me strongly for asking, "How do you copy?" "You only *copy* CW," he told me.

After a few more contacts with Mike, I began to suspect something. And when I met him at the Rochester Hamfest, it was confirmed: It was all a big put-on. W2OY was one of the nicest guys you would ever want to meet. But over the air, his many friends never let on. We were saddened to learn of his death which was caused by a heart attack while he was up on his tower many years ago. Who will be the next W2OY? Perhaps it could be you.

So you see, if you want popularity on the ham bands, there are many tricks that work. Tell them you are using solar power. Tell them you are trying to break the Guinness record for QSOs while standing on your head. Tell them you are Jimmy Cagney or Boris Karloff. But don't use Dick Cavett that one is mine.





Portable radios can be a

trade-off. In return for mobility

Well now you can cut your

you get loss of performance.

losses significantly. All you

need is the new Larsen UHF

And because it is inherently



MK800 MEMORY KEYER

Ph

Dim 5.

2

3.

5.

ensions 5x8x3	Color White Gray	Power 120 volts AC Standard 12+15 volts DC Optional	20 volts AC Standard 6				
Floating Re Full Break-I Straight Ke external key Built-in Iam Continuous Transmit Sp 15 Second function Built-in Side and tone co Link or Rep different tim	y Input will acce yer blic Keyer ly Variable beed Control Autotune/Key etone with volum ntrols eat messages 9 wes menting contact	4. Pause 5. Load/Standby 6. Autospace While L 7. Tune Miscellaneous Features 1. Battery Backup for	Operation pable ibility oading Buffers fed** power*				
\$12.75,	*\$9.95, +	e \$179.95 12 Volt option stalled AA NICad Ba	atteries				
For De	aler Infor	mation Contact Us	s At:				
	rional	A Hobbies					

I riangle Hobbles 3823 Guess Rd., Durham, NC 27705 (919) 471-8934

KūLDUCKIE® KD14-HW half-wave antenna* It's a mouthful but it'll do your ears a lot of good.

Because it's half-wave, the KD14-HW is fully resonant despite the poor ground plane portables are faced with. Under ideal ground plane conditions, it delivers performance equal to a full quarter-wave. And that's a powerful improvement over most portable antennas!

resonant, the KD14-HW can also be easily remoted with a length of coax.

The KD14's flexible, easyto-get-along-with radiating element measures a scant 12 inches. At the base is a $3\frac{1}{4}$ inch impedance transformer that gives added strength.

The KD14 half-wave series is also available in a collapsable 2-meter version.

Cut your losses and improve your gain when you operate with the new Larsen UHF KūLDUCKIE® KD14-HW, with no-nonsense warranty. You can see it at your favorite amateur dealer.

*For units with BNC output.

Lorsen Antennos The Amateur's Professional

See your favorite amateur dealer or write for a free amateur catalog. IN USA: Larsen Electronics, Inc. /11611 N.E. 50th Ave. /P.O. Box 1799 / Vancouver, WA 98668 / 206-573-2722 IN CANADA: Canadian Larsen Electronics, Ltd. / 149 West 6th Ave. / Vancouver, B.C. V5Y 1K3/604-872-8517

LARSEN® KULROD® AND KULDUCKIE® ARE REGISTERED TRADEMARKS OF LARSEN ELECTRONICS, INC.

"When You Buy, Say 73"

73 Amateur Radio • December, 1986 47 C. Steer WA3IAC 7148 Montague Street Philadelphia PA 19135

Narrow-Minded Filtering

Spend fifteen minutes tinkering with this switched-cap filter for CW: You'll wonder where all of those signals came from!

D id you ever find yourself in need of a good CW filter? Not just one with a narrow passband at -3 dB, but one with a narrow passband at -40 dB? Well, read on.

The filter I'm talking about has a passband of about 300 Hz, doesn't take up much room, can be run off 9-volt batteries (it takes two), and uses a new approach to the old active filter. One other thing: There are only two chips in this project. One is the RF-5614 filter, the other is a waveform generator. Now for the filter. The RF-5614 is a monolithic switched-capacitor bandpass filter packaged in an eight-pin mini-DIP. The

Number 7 on your Feedback card

IC contains a six-pole Chebyshev ANSI class-II bandpass filter using an externalinput clock trigger. The center frequency of the filter is tunable by the clock frequency. The distortion can be less than 0.1% with a dynamic range better than 86 dB. The filter will handle input signals of greater than 17 volts p-p with an insertion loss of less than ± 0.2 dB. Some other features are that it is small, it requires no other external components, and the power-supply range may be ± 5 volts to ± 10 volts. (I used two 9-volt batteries.) The corner frequency range is from 10 Hz to 25 kHz. Because the clock trigger sets the control frequency of the passband and also the sampling rate (27 times the control frequency), I will address this first.

As with any sampled data system, signals above half the sampling frequency will be aliased and may appear in the band of interest. If signals greater than 13.5 times the control frequency will be applied to the filter, an external anti-aliasing filter may be required. I found this to be true (as can be seen in the low-pass RC filter on the output in Fig. 1). In applications where the clock residue may affect system performance, a single-pole filter should be added to the filter output. The trigger-clock frequency is twice the sample rate, or 54 times the center frequency. For a 1-kHz center frequency, the clock must be 54 kHz. The input clock is divided by two in generating the on-chip clock waveform that controls the sampling rate.

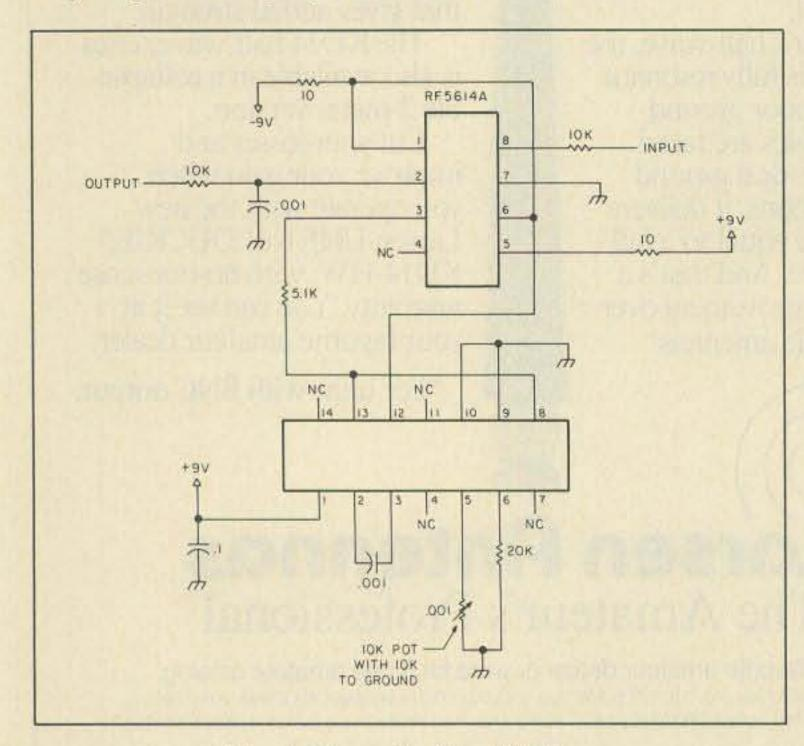


Fig. 1. Schematic of the CW filter.

48 73 Amateur Radio • December, 1986

Operation

The bandpass filter is self-contained and requires only an external clock trigger and a plus and minus power supply.

One note before moving on: This device is a MOS device and handling precautions

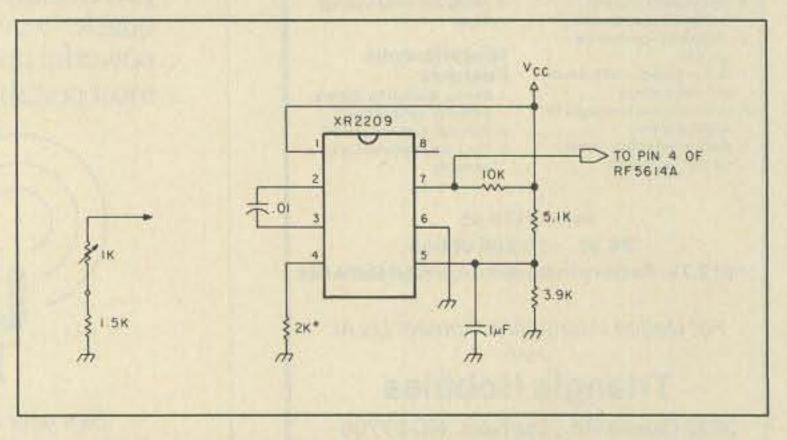


Fig. 2. An alternate clock circuit using the XR-2209. Replacing the 2k-Ohm resistor on pin 4 with the 1.5k/1k pot combination lets you adjust the center frequency from about 790–1320 Hz.

should be used. Don't apply instantaneous supply voltage to the device or insert or remove the device from its socket while it's on. Decoupling networks were added for turnon/turn-off switching transients and ripple. (There's no ripple with batteries, but I may want to add a dc supply later.)

Trigger Clock

For the trigger-clock, I used an XR-2207 voltage-controlled oscillator chip. The XR-2209 could also be used, but the pinouts are not the same. The power supply can be up to 26 volts from a single or split 12-volt power supply.

Inside the XR-2207 are four main functional blocks for frequency generation: a voltagecontrolled oscillator, current switches that are activated by binary-keying inputs, and two buffer amplifiers for triangle- and square-wave outputs. The vco is actually a current-controller oscillator which gets its input from the current switches.

As the output frequency is proportional to the input current, the vco produces four discrete output frequencies. Two binaryinput pins determine which timing currents are channeled to the vco. These currents are set by resistors to ground from each of the four timing terminals—pins 4, 5, 6, and 7.

Using the XR-2209

The circuit shown in Fig. 2 will produce an output frequency of 54.21 kHz which, when

	Parts List	
2	10 Ohm, 1/4 W	RS 271-1301
3	1k Ohm, 1/4 W	RS 271-1335
1	5.1k Ohm, 1/4 W	Mouser PN 30BJ250 5.1k
1	4.7k Ohm, 1/4 W	RS 271-1330
	20k Ohm, 1/4 W	Mouser PN 30B5250 20k
1	10k pot	RS 271-1721
1 more than the	.001-nF, 50-V capacitor	RS 272-126
2	.1-nF, 50-V capacitors	RS 272-135
1	FR 5614-A	EG & G Reticon
1	XR-2207	EXAR Corp.
1	Aluminum utility case	RS 270-286
1	Experimenter's IC board	RS 276-161
1. Radio Shack.		manufactor

3. EG & G Reticon, 345 Potero Avenue, Sunnyvale CA 94086.

4. EXAR Corp., 750 Palomar Avenue, Sunnyvale CA 94086.

divided down inside the filter, will give a center frequency of 1.003 kHz (54.21 divided by 54). The center frequency could be set lower or higher by replacing the 2k resistor with a 2.5k, 10-turn pot. Using a 2.4k fixed resistor, the output frequency will be 43.1 kHz, giving a center frequency of 798 Hz.

When using a split power supply, pin 6 has the negative voltage and pin 5 is grounded. A 0.1-nF capacitor should be placed between pins 6 and 5. All other parts stay the same. This description is for the XR-2209 only and not for the XR-2207. For the square-wave output (pin 13), the device is an

open collector and is pulled up with a 4.7k resistor.

To the Pileups!

Now that you know how each device works, you can put them together to make a nice filter with a passband of about 300 Hz from the -3-dB points. Layout is not critical. I used a piece of 1" x 4-1/8" experimenter's IC board from Radio Shack (# 276-161) and put the filter into a utility case.

I think that you'll enjoy building and using this little filter. See you in the pileups on 20!



MERRY CHRISTMAS FROM DAN, SANDI, LAURA, RICK, MARK, BRIAN

FRENCHY AND RUSS

P.O. Box 4405 220 N. Fulton Ave. Evansville, IN 47710

Store Hours MON-FRI: 9AM - 6PM SAT: 9AM - 3PM CENTRAL TIME



YALESU FT-767 • HF/VHF/UHF Base Station • Plug-in Modules for 6m, 2m, 440 MHz • Loaded with Features \$ SPECIAL PRICE \$ FT-727R • Dual Band Handie • 5 Watts Power on 2m & 440 MHz

10 Memories
Battery Saver

\$ SPECIAL PRICE \$



CORSAIR II

- · You have to hear it to believe it!
- Lowest Noise, Cleanest & Most Selective HF Transceiver Around— AMERICAN MADE



Power Meters

Large Selection of Meters
Always on Hand
\$ SPECIAL PRICE \$



 Most Compact and Advanced Full-Featured HF Transceiver on the Market.
 \$ SPECIAL PRICE \$

DISCOUNTS ON RIGS AND ACCESSORIES FROM: AEA, ARRL, ALINCO, ALLIANCE, ALPHA-DELTA, AMECO, AMERITRON, AMP SUPPLY, ANTENNA SPECIALISTS, ASTRON, BENCHER, BUTTERNUT, B & W, CSI, CALLBOOK, CUSHCRAFT, DAIWA, DIAMOND, ENCOMM, HAL, HEIL, HUSTLER, ICOM, KDK, KANTRONICS, KENPRO, LARSEN, MFJ, MICROLOG, MIRAGE/KLM, NYE, PALOMAR, ROHN, SANTEC, SHURE, TE SYSTEMS, TELEX/HYGAIN, TEN-TEC, TOKYO HY-POWER, VIBROPLEX, W2AU BALUNS, WELZ, YAESU

For Orders and Price Checks Call 800-523-7731

Indiana and Information Call 1-812-422-0231

1987 WORLD SSB CHAMPIONSHIPS

Announcing the January Classics-the 1987 running of the World SSB Championships! The first and only contests of their kind, these six individual single-band events are world-renowned and amongst the most challenging events on the bands today. Winners of each contest determine the World Champion for 10-, 15-, 20-, 40-, 75-, and 160meter single sideband:

0000 UTC January 3, 1987 through 2400 UTC January 4, 1987 1st 10-Meter World SSB Championship

January 10, 1987 0000-2400 UTC 3rd 15-Meter World SSB Championship

January 11, 1987 0000-2400 UTC 3rd 20-Meter World SSB Championship

0000 UTC January 17, 1987 through 2400 UTC January 18, 1987 8th 160-Meter World SSB Championship

January 24, 1987 0000-2400 UTC 6th 40-Meter World SSB Championship

January 25, 1987 0000-2400 UTC 6th 75-Meter World SSB Championship

MISC. RULES:

Stations may be worked only once per event. All contacts must be two-way SSB transmissions. All stations, regardless of their operating class, may operate entire contest periods without a rest period.

OPERATOR CLASS:

SUMMARY SHEET:

Summary Sheets must contain (1) contest callsign, (2) your QTH, (3) station owner's name and address, (4) a list of station equipment and antennas, (5) operator class, (6) total QSO points, (7) total U.S. states worked. (8) Canadian provinces and territories worked, (9) the total of ARRL DXCC countries worked, (10) total multiplier points, (11) claimed score, and (12) if a multi-operator station, a list of participants, by callsign.

ENTRY DEADLINE:

Mail contest entries separately to the con-

Overall Wir	nners-Single Op:			NB	VE1BRA	84	18,850
USA	WB9HAD	86	539,250	NS	VE1YX	83	69,720
Canada	VE3CDX	84	318,150	ONT	VE3CDX	84	318,150
DX	I4OUT	85	188,415	PEI	VE1BPY	84	22,050
U.	14001	00	100,410	QUE	VE2ZP	82	75,900
- hur				SASK	VE5RA	86	146,160
Overall Wit	nners-Multi-Op:			YUK	VY1CW	86	1,860
USA	KM5X	86	585,945		STATEMENT.	1.000	,,,,,,,,,,,,,,,,,,,,,,,,,,,,,,,,,,,,,,,
Canada	VE2CAR	83	61,380	W/VE Stations	-Multi-Op:		
DX	LZ2CJ	84	142,080	CA		04	21.000
			and a sale		N4ARO/6	84	31,980
W/VE Stati	ons—Single Op:			CO	KBØTJ	83	175,200
	And the second sec		And also	DE	AA1K/3	82	75,525
AL	KX4X	84	195,900	FL	WA4JXI	85	250,995
AR	WA5NFC	86	126,990	IL	K9YUG	82	152,400
AZ	WB7FDQ	82	71,285	IN	K9ZUH	82	213,280
CA	K6SE	83	191,750	KS	WØCEM	86	453,590
CO	KØRF	84	309,760	KY	W4SEL	86	371,515
CT	W10DY	85	228,690	MI	W8RA	86	364,000
DE	AA1K/3	83	266,660	MN	WØSW	84	83,640
FL	K4AQQ	83	173,600	NJ	WV2ZOW	86	64,500
GA	W4VKK	82	106,020	NY	WA2SPL	83	325,230
IA	WØEJ	85	401,580	OH	WB8IFP	86	584,825
ID	KATT	85	21,250	OR	NK7U	85	207,675
IL	WB9HAD	86	539,250	PA	KC1U	86	475,475
IN	W9RE	82	371,580	RI	WAIZEB	83	75,670
KS				TN	N4FNB		
	N7DF/0	84	344,650			86	200,760
KY	N4ICS	85	76,055	TX	KM5X	86	585,945
LA	WB5WAK	85	18,725	VA	NZ4B	83	65,280
MA	W1CF	82	236,280	VT	WB1GMG	83	61,740
MD	W3YOZ	86	417,730	WA	K7LXC	85	82,080
ME	KA1PE	83	95,975	WI	WB9SLR	84	137,535
MI	KC8P	84	331,695	QUE	VE2CAR	83	61,380
MN	WØHW	82	60,435	and an and a second second second			
MO	KCØQO	85	5,940	DX Stations-	Single Op:		
MS	N5GDO	85	68,160	Alaska	KL7XO	84	1,740
MT	K7VIC	84	231,570	Andorra	C310F	85	30,100
NC	W4TMR	86	246,300	Argentina	LU9EIE	83	5
NE	KØHA	84	309,070	Austria	OE1DH	86	22,185
NH	W1BR	84	302,400	Balearic	EAGET	82	5,130
NJ	W2FCR	84	222,300	Barbados	8P6KX	82	1,490
NM	W5YZ	82	92,950	Bermuda	VP9BO	82	
NV	KA7BRE	84					51,200
			87,480	Bulgaria	LZ1KOZ	85	20,105
NY	WA2SPL	84	490,985	Cayman Is.	ZF2DX	82	21,150
OH	KCBJH	84	337,050	Czech.	OK3CZM	86	39,780
OK	N5CG	83	185,135	England	G3XTT	84	25,560
OR	WB7OZM	82	32,980	Germany (E.)	Y24AK	86	1,050
PA	W3TS	86	231,680	Germany (W.)	DL7MAE	86	12,360
RI	KAISR	85	133,650	Hawaii	KH6IJ	82	2,175
SC	N4LTA	86	88,510	Italy	14OUT	85	188,41
SD	KØSTI	83	132,000	Ireland	EI4DW	84	8,820
TN	KC4OV	82	130,140	Mexico	XE2NNZ	86	11,610
TX	N5JB	83	180,600	Poland	SP5INA	84	35,650
UT	N7DF	82	103,880	Portugal	CT1AFN	86	4,250
VA	WD4KXB	85	211,575	Spain	EASCON	85	72,580
VT	WB1GQR	85	139,690	UNHQ	4U1UN	85	25,625
WA	W7AWA	85	104,550	Venezuela	YV2IF	85	10D THOMAS
WI	WA1UJU	86	197,800	Tellerudia	- Part	05	109,800
wv	WALGJU		0.012	DX Stations-I	Multi-Op:		
WY		82	350,700		and the second sec		
	W7FT	83	50,500	Bulgaria	LZ2CJ	84	142,080
ALT	VE6OU	82	19,995	England	G6HH	85	25,680
BC	VE7CRU	83	76,755	Germany (W.)	DF5ZD	82	3,135
MAN	VE4WR	82	43,120	Yugoslavia	YU7JDE	83	3,680

test chairman listed below. Entries must be postmarked no later than February 18, 1987. Late entries will be registered as check logs.

DISQUALIFICATION:

Contestants may be disqualified if they run illegal power, cause deliberate interference, fail to comply with the DX window rules, attempt to achieve a scoring advantage, or if the number of duplicate contacts not cancelled exceeds more than 3% of the total contacts made. Contest committee decisions are final.

PENALTIES:

A penalty of 100 QSO points will be assessed for each duplicate contact counted in a contestant's claimed score.

AWARDS:

A minimum of 100 QSOs must be worked in an event to be eligible for certificates. Plaques will be issued to World Championship stations who work a minimum of 500 contacts. Awards will be issued in each operator class, in each continental U.S. state, Canadian province and territory, and ARRL DXCC country represented.

	ners—Single Op:			NB	VE1BRA	84	18,850
USA	WB9HAD	86	539,250	NS	VE1YX	83	69,720
Canada	VE3CDX	84	318,150	ONT	VE3CDX	84	318,150
DX	I4OUT	85	188,415	PEI	VE1BPY	84	22,050
				QUE	VE2ZP	82	75,900
Overall Win	ners-Multi-Op:			SASK	VE5RA	86	146,160
USA	KM5X	86	585,945	YUK	VY1CW	86	1,860
Canada	VE2CAR	83	61,380	WAVE On the second	Mark One		
DX	LZ2CJ	84		W/VE Stations	-Multi-Op:		
0	12200	04	142,080	CA	N4ARO/6	84	31,980
				CO	KBØTJ	83	175,200
W/VE Static	ons—Single Op:			DE	AA1K/3	82	75,525
AL	KX4X	84	195,900	FL	WA4JXI	85	250,995
AR	WA5NFC	86	126,990	IL	K9YUG	82	152,400
AZ	WB7FDQ	82	71,285	IN	K9ZUH	82	213,280
CA	K6SE	83	191,750	KS	WØCEM	86	453,590
00	KØRF	84	309,760	KY	W4SEL	86	371,515
CT	W10DY	85	228,690	MI	W8RA	86	364,000
DE	AA1K/3	83	266,660	MN	Wesw	84	83,640
FL	K4AQQ	83	173,600	NJ	WV2ZOW	86	64,500
GA	W4VKK	82	106,020	NY	WA2SPL	83	325,230
A	WØEJ	85	401,580	OH	WB8IFP	86	584,825
D	KATT	85	21,250	OR	NK7U	85	207,675
L	WB9HAD	86	539,250	PA	KC1U	86	475,475
N	W9RE	82	371,580	RI	WA1ZEB	83	75,670
KS	N7DF/Ø	84	344,650	TN	N4FNB	86	200,760
(Y	NAICS	85	76,055	TX	KM5X	86	585,945
LA	WB5WAK	85	18,725	VA	NZ4B	83	1000 C 1000 C
MA	WICF	82	-121 2000	VT	WB1GMG	83	65,280
MD	W3YOZ	86	236,280	WA	K7LXC	85	61,740
ME	KA1PE		417,730	WI	WB9SLR	84	82,080
VIE.		83	95,975				137,535
	KC8P	84	331,695	QUE	VE2CAR	83	61,380
MN	WOHW	82	60,435	DX Stations-	Single On-		
ON	KCOQO	85	5,940				
MS	N5GDO	85	68,160	Alaska	KL7XO	84	1,740
TM	K7VIC	84	231,570	Andorra	C310F	85	30,100
NC	W4TMR	86	246,300	Argentina	LU9EIE	83	5
NE	KOHA	84	309,070	Austria	OE1DH	86	22,185
NH	W1RR	84	302,400	Balearic	EAGET	82	5,130
LN	W2FCR	84	222,300	Barbados	8P6KX	82	1,490
MM	W5YZ	82	92,950	Bermuda	VP9BO	82	51,200
VV	KA7BRE	84	87,480	Bulgaria	LZ1KOZ	85	20,105
YV	WA2SPL	84	490,985	Cayman Is.	ZF2DX	82	21,150
HC	KC8JH	84	337,050	Czech.	OK3CZM	86	39,780
OK	N5CG	83	185,135	England	G3XTT	84	25,560
R	WB7OZM	82	32,980	Germany (E.)	Y24AK	86	1,050
PA	W3TS	86	231,680	Germany (W.)	DL7MAE	86	12,360
41	KA1SR	85	133,650	Hawaii	KH6IJ	82	2,175
SC	N4LTA	86	88,510	Italy	14OUT	85	188,415
SD	KØSTI	83	132,000	Ireland	EI4DW	84	8,820
TN	KC4OV	82	130,140	Mexico	XE2NNZ	86	11,610
TX	N5JB	83	180,600	Poland	SP5INA	84	35,650
JT	N7DF	82	103,880	Portugal	CT1AFN	86	4,250
/A	WD4KXB	85	211,575	Spain	EA3CCN	85	72,580
/Τ	WB1GQR	85	139,690	UN HQ	4U1UN	85	25,625
NA	W7AWA	85	104,550	Venezuela	YV2IF	85	109,800
NI	WA1UJU	86	197,800				
NV	W8LRL	82	350,700	DX Stations-I	Multi-Op:		
NY	W7FT	83	50,500	Bulgaria	LZ2CJ	84	142,080
ALT	VE6OU	82	19,995	England	G6HH	85	25,680
BC	VE7CRU	83	76,755	Germany (W.)		82	3,135
	VE4WR	82	43,120	Yugoslavia	YU7JDE	83	3,680

(a) Single operator, single transmitter, SSB only. (b) Multi-operator, single transmitter, SSB only.

EXCHANGE:

Stations within the continental 48 U.S. states and 13 Canadian provinces or territories transmit RS report and state, province, or territory. All others, including Alaska and Hawaii, transmit RS report and DX country.

QSO POINTS:

5 QSO points for contact within your own continent, 10 QSO points for contact outside your own continent.

MULTIPLIER:

1 multiplier point is earned for each continental U.S. state (48 max.), Canadian province or territory (13 max.), or ARRL DXCC country (excluding the United States or Canada).

DX WINDOW:

For the purpose of this event, DX window frequencies are reserved for split-frequency operation only. W/VE stations are not to transmit in the DX window. DX stations may transmit in the DX window but must receive outside window frequencies. DX Windows: 7.080-7.090; 3.790-3.805; 1.825-1.830; 1.850-1.855, and 1.907-1.913 MHz.

FINAL SCORE:

Total QSO points x multiplier points = claimed score.

CONTEST ENTRIES:

Entries must include (1) a contest log, (2) a dupe sheet for 100 or more contacts, (3) a list of multipliers, and (4) a summary sheet as outlined below. Be sure to include your soapbox comments and a black-and-white photo for possible publication.

Table 1. 160-meter all-time record holders. (Columns show QTH, callsign, year, and score.)



WB9HAD, the 160-meter single-op champion.



The ops at W@CEM "steak" their claim to a fourth place 160-meter multi-op finish. From left to right: ABØS, KØWA, WAØTKJ, and WØCEM.

160-METER WORLD SSB CHAMPIONSHIP CONTEST

Callsign, QTH, QSOs, states and provinces, DX countries, total score ** = World Champions; * = State, Provincial, Country Champions

*	WB9HAD	IL	1,431	59	16	539,250	N9KS	WI	44	25	0	6,500
	W3YOZ	MD	1,106	56	18	417,430	K5GN	тх	47	22	1	6,240
	K3ZO	MD	1,030	61	19	405,990	WA6FGV	CA	77	14	1	5,850
	KC8P	MI	1,050	56	7	322,385	N8CUX	OH	39	20	1	4,095
	VE3NNR	ONT	897	56	13	315,350	K7LXC	WA	31	15	0	2,325
	W4TMR	NC	887	53	7	246,300	VY1CW	YUK	31	12	0	1,860
	K7VIC	MT	743	57	4	246,300	W4UXC	GA	21	17	0	1,785
	W3TS	PA	722		_	231,680	NF2C	NJ	19	12	0	1,140
	K2RIH	NY	570	55	20	221,250	WA5KBH	LA	17	10	0	850
	W2FCR	NJ	581			219,365	VE3IHB	ONT	11	8	0	440
*	WØEJ	IA	701	54	5	208,270	(The following	stations	cited to	otal mu	Itipliers a	ind failed to
	WA1UJU	WI	776	51	0	197,880	distinguish be	the second se		and the second		
	W3BGN	PA	563	-	-	195,500	ers, W2FCR-	-73 total n	nultiplier	s, W3B	GN-68 t	otal multipli-
	K6HNZ	CA	565	54	11	187,525	ers.)					
	VE5RA	SASK	463	55	8	146,160						
	ADØJ	co	444	54	6	136,335	DX—Single O	perator:				
	WA5NFC	AR	498	49	2	126,990	** EA3CCN	Spain	196	7	35	44,100
*	KA1SR	RI	313	51	17	110,840	* OK3CZM	Czech.	188	1	38	39,780
	NF4C	NC	377	44	9	102,290	OE2DH	Austria	121	0	27	22,815
•	K7QQ	WA	340	54	4	99,180	OK1JDX	Czech.	108	4	30	20,060
•	N4LTA	SC	334	53	0	88,510	OK1AJN	Czech.	120	1	30	18,600
	KF4HK	NC	261	56	11	87,040	* DL7MAE	FRG	100	0	24	12,360
	KA8T	MI	389	43	1	86,020	OE3HCS	Austria	122	0	20	12,200
	KK9G	IN	365	41	2	78,475	* XE2NNZ			18	0	11,610
*	NBET	ОН	299	49	1	74,750	G3UEG	England	180	1	23	9,720
	KV0I	NE	296	60	0	74,000	I4CSP	Italy	66	0	24	7,870
	W4UWC	TN	274	50	3	72,610	OK1DWC	Czech.	38	0	19	7,220
	N7FMB	VA	328	41	3	72,160	EA1AW	Spain	62	0	17	5,440
	KE5WO	MS	291	49	0	71,295	EA5AEN	Spain	47	0	19	4,665
	N3EHD	MD	264	50	3	70,498	CT1AFN	Portuga	147	0	17	4,250
	W9MQZ	WI	313	50	1	69,815	EA5JC	Spain	43	0	18	4,050
	VE4JB	MAN	257	50	2	66,300	EA2BUF	Spain	48	0	16	3,925
	W7AWA	WA	275	47	1	66,240	OK2SRA	Czech.	42	0	15	3,150
	K2FL	NJ	233	45	9	63,990	OK3CRT	Czech.	16	0	11	1,760
	VE4WR	MAN	205	52	2	55,890	Y24AK	GDR	21	0	10	1,050
	W1MX	MA	220	41	6	51,935	Y64YG	GDR	18	0	7	630
	(KA1SA op)						SP6DVP	Poland	13	0	8	520
	N4HQT	TN	258	35	2	48,100		Constantine of the second				
	K8SVT	OH	214	44	0	47,080	W/VE-Multi-	Operator:				
	N4BSN	TN	169	50	4	46,440	** KM5X	TX	1,313	58	29	585,945
	KA2CDJ	NC	199	43	5	45,770	* WB8IFP	OH	1,522	-	-	584,825
*	KD5VU	TX	163	48	7	44,825	* KC1U	PA	1,210	56	21	475,475
*	KI4M	AL	180	45	3	43,440	* WØCEM	KS	1,338	59	11	453,590
	NØAKC	WI	181	48	2	42,250	* W4SEL	KY	1,097	56	11	371,515
	VE3OZ	ONT	212	35	2	39,590	* W8RA	MI	1,138	56	8	364,000
•	VE2DTI	QUE	176	41	3	39,280	* NK7U	OR	800	57	9	264,990
*	NOTIVI	CT	156	39	6	35,550	* KC5DX	тх	751	56	13	261,510
*	NHOU	KY	161	44	0	35,420	* N4FNB	TN	710	48	8	200,760
	KC2KK	NY	191	36	0	34,380	* WV2ZOW	NJ	430	27	3	64,500
	W4KMS	VA	135	45	0	31,275	* WB6EGE	CA	165	33	5	31,540
*	W4WKQ	FL	134	40	2	28,140	* KB8AC	IN	140	44	1	31,500
	W2CVW	NJ	138	39	0	26,910	(WB8IFB did n	ot oito W/	VE and	DX mult	inliers se	narately He
*	W8VEN	WV	132	39	1	26,400	had a total of 7			DX man	ipiioro oo	paratory. no
	KG9D	IL	121	43	0	26,015	nau a total of r	7 monupi	013.)			
*	KA1SA	MA	126	37	3	25,400	Multi-Operato	Particina	ants.			
	W4XT	KY	115	37	3	23,600	and the second second second second			TIV		
	N5AFV	TX	106	35	1	19,080	WV2ZOW	WV2ZO			VO	
*	KB8KW/7	WY	100	35	1	18,180	N4FNB	N4FNB,				KRATO
	VE2QO	QUE	109	33	0	17,985	W4SEL	and the second sec	Contract Prove Lines	W4WY)	A, KEANE	, KD4TQ
	W3ARK	PA	108	27	0	14,580	KC5DX	KC5DX		570		
	VE3CWE	ONT	80	35	0	14,000	KM5X	KM5X, N	1991 E. Alta	520		
	VE1TE	NB	87	31	0	13,485	NK7U	NK7U, N		D		
	KQ1F	MA	68	33	1	12,410	KB8AC	KB8AC,				ZOW/
	W9RE	IN	71	33	0	11,715	WB8IFB	I CTER AND COLUMN		, NOCZ	M, WA22	
	W4HVU	NC	61	25	2	8,505		WD8F W8RA, I		NRCVV		
	W3SOH	VT	65	22	0	7,150	W8RA W0CEM	24276534615063	ADDRESS BURGA		S, KØWA	
	KW2J	NY	55	24	0	6,600	WUCEW	TOCEN		NO, NO	0,1011/1	
				1.00	ACCOUNT ON	11/252	the second second		-		_	

Nano	N N I	1000	20	v	0,000
K5GN	TX	47	22	1	6,240
WA6FGV	CA	77	14	1	5,850
N8CUX	OH	39	20	1	4,095
K7LXC	WA	31	15	0	2,325
VY1CW	YUK	31	12	0	1,860
W4UXC	GA	21	17	0	1,785
NF2C	NJ	19	12	0	1,140
WA5KBH	LA	17	10	0	850
VE3IHB	ONT	11	8	0	440

- 23	ADIO	00		04	0	100,000	on ongio of	en e				
	WA5NFC	AR	498	49	2	126,990	** EA3CCN	Spain	196	7	35	44,100
*	KA1SR	RI	313	51	17	110,840	* OK3CZM	Czech.	188	1	38	39,780
	NF4C	NC	377	44	9	102,290	OE2DH	Austria	121	0	27	22,815
	K7QQ	WA	340	54	4	99,180	OK1JDX	Czech.	108	4	30	20,060
	N4LTA	SC	334	53	0	88,510	OK1AJN	Czech.	120	1	30	18,600
	KF4HK	NC	261	56	11	87,040	* DL7MAE	FRG	100	0	24	12,360
	KA8T	MI	389	43	1	86,020	OE3HCS	Austria	122	0	20	12,200
	KK9G	IN	365	41	2	78,475	* XE2NNZ	Mexico	129	18	0	11,610
	NBET	OH	299	49	1	74,750	G3UEG	England	80	1	23	9,720
.*	KVØI	NE	296	60	0	74,000	I4CSP	Italy	66	0	24	7,870
	W4UWC	TN	274	50	3	72,610	OK1DWC	Czech.	38	0	19	7,220
	N7FMB	VA	328	41	3	72,160	EA1AW	Spain	62	0	17	5,440
	KE5WO	MS	291	49	0	71,295	EA5AEN	Spain	47	0	19	4,665
	N3EHD	MD	264	50	3	70,498	CT1AFN	Portugal	47	0	17	4,250
	W9MQZ	WI	313	50	1	69,815	EA5JC	Spain	43	0	18	4,050
		MAN	257	50	2	66,300	EA2BUF	Spain	48	0	16	3,925
	W7AWA	WA	275	47	1	66,240	OK2SRA	Czech.	42	0	15	3,150
	K2FL	NJ	233	45	9	63,990	OK3CRT	Czech.	16	0	11	1,760
	VE4WR	MAN	205	52	2	55,890	Y24AK	GDR	21	0	10	1,050
	W1MX	MA	220	41	6	51,935	Y64YG	GDR	18	0	7	630
	(KA1SA op)						SP6DVP	Poland	13	0	8	520
	N4HQT	TN	258	35	2	48,100	0.0011	1 olding			1.1	
	K8SVT	ОН	214	44	0	47,080	W/VE-Multi-C	Derator:				
	N4BSN	TN	169	50	4	46,440		and a second second	1 010	50	29	585,94
	KA2CDJ	NC	199	43	5	45,770	** KM5X	TX	1,313	58		584,82
*	KD5VU	TX	163	48	7	44,825	* WB8IFP	OH	1,522	-	-	475,47
+	KI4M	AL	180	45	3	43,440	NOTO	PA	1,210	56	21 11	453,590
	NØAKC	WI	181	48	2	42,250	* WØCEM	KS	1,338	59		371,51
	VE3OZ	ONT	212	35	2	39,590	WHOLL	KY	1,097	56	11	364,000
	VE2DTI	QUE	176	41	3	39,280	* W8RA	MI	1,138	56	8 9	264,990
	K8HVT	CT	156	39	6	35,550	* NK7U	OR	800	57	13	261,51
*	KI4UJ	KY	161	44	0	35,420	* KC5DX	TX	751	56 48	8	200,76
	KC2KK	NY	191	36	0	34,380	* N4FNB	TN	710	27	3	64,500
	W4KMS	VA	135	45	0	31,275	* WV2ZOW	NJ	430	33	5	31,540
	W4WKQ	FL	134	40	2	28,140	* WB6EGE	CA	165	44	1	31,500
	W2CVW	NJ	138	39	0	26,910	* KB8AC	IN	140	44		31,000
	the second s	wv	132	39	1	26,400	(WB8IFB did n	ot cite W/	VE and I	DX multip	liers sepa	arately. H
	KG9D	IL	121	43	o	26,015	had a total of 7	7 multiplie	ers.)			
*	KAISA	MA	126	37	3	25,400						
	W4XT	KY	115	37	3	23,600	Multi-Operator	Participa	nts:			
	NSAFV	TX	106	35	ĩ	19,080	WV2ZOW	WV2ZO	W. WB2	TIX		
	KB8KW/7	WY	100	35	4	18,180	N4FNB		CONTRACTOR OF THE	, KB4LX	S	
	VE2QO	QUE	109	33	0	17,985	W4SEL				KF4NB,	KD4TQ
	W3ARK	PA	108	27	0	14,580	KC5DX	KC5DX,				
			80	35	0	14,000	KM5X	KM5X, N		5ZD		
	VESCWE	ONT	87	31	0	13,485	NK7U	NK7U, N				
	VE1TE	NB	68	33	1	12,410	KB8AC	KB8AC.		R		
	KQ1F	MA	71	33	0	11,715	WB8IFB				I, WA2ZC	W.
	W9RE	IN	61	25	2	8,505	The state of the s	WD8F	a standard and a			- 11
	W4HVU	NC		20	0	7,150	W8RA	WBRA, M		NBCXX		
	Macau											
	W3SOH KW2J	VT NY	65 55	24	0	6,600	WOCEM			KJ, ABØS	KOWA	



W4SEL says that dupe checking over 1,000 160-meter QSOs is the pits.

RULES AND FORMS:

Contestants are encouraged to send an SASE for official forms:

Bill Gosney KE7C, World Championship Contests, 2665 North Busby Road, Oak Harbor WA 98277, USA.

Mail each entry to the appropriate contest chairman:

10-Meter Contest Chairman Linda Ingram KG6MO 44720 N. 11th Street East Lancaster CA 93535

15-Meter Contest Chairman Gary Vest NW5E Star Route, Box 34 Holliday TX 76366

20-Meter Contest Chairman Chuck Ingram WA6R 44720 N. 11th Street East Lancaster CA 93535

40-Meter Contest Chairman Dennis Younker NE6I 43261 6th Street East Lancaster CA 93535

75-Meter Contest Chairman Ron Johnson KC7PA 68 South 300 West Brigham City UT 84302 160-Meter Contest Chairman Bill Gosney KE7C 2665 N. Busby Road Oak Harbor WA 98277

WB9HAD, KM5X, and EA3CCN -160-Meter World Champions-

The 1986 single-operator champion distanced the second-place finisher by more than 300 QSOs; the multi-op competition was a barn burner. Only 1,020 points separated the champion and his runner-up. Truly exciting!

WB9HAD became World Champion in the W/VE single-operator class with 1,431 QSOs, 59 states and provinces, and 16 DX countries on 160. His only challenge came from second-place finisher W3YOZ, who tallied 1,106 QSOs, 56 states and provinces, and 18 DX countries.

For single-op DX stations, our friend EA3CCN earned this year's championship with 196 QSOs, 7 states and provinces, and 35 DX countries. Considering poor European propagation both nights, this effort is to be commended. Hopefully, conditions will be better in '87.

KM5X made its mark in the multi-operator category. This world-championship station slipped past well-known contender WB8IFP by a margin of 1,020 contest points. The big difference was in multipliers. KM5X had 87 total multipliers compared to 77 for WB8IFP. Unfortunately for the runner-up, his higherlatitude location restricted his DX capabilities. [Now you know how we feel in the Northwest! Hi!]

Becoming a 160-Meter World Champion places you in a group of some notable Top Band operators. Let's review a bit of 160-meter history:

		75-ME	TER SOAPBOX	Single Op	e			
IK4CF	/Good-b	ye and good job! Ple	ease send rules for next year's contest.	NR5M	TX	TS-930S	Alpha 77D	2-element yagi; 3 half-wave slopers
KY1H	-Good a	ctivity. Wish I could	have stayed on 24 hours instead of only six.	KØHA	NE		HB 813s	6-element phased verticals
KQ3V			nultipliers who were working "straight up" in the f the best contests going.	WB9HAD N4KMY N8CXX	IL NC MI		Alpha 374 Clipperton SB-220	Delta loop and beverages Quarter-wave slopers Inverted vee and vertical
KA7ST		age of 15, it's hard to and running the 40-n	stay up all night after going to school all day neter test, too!	Multi-Op:		11102	55-220	Inverted veo and vortical
KC7PA	-I learne	d not to use a new ri	g for the first time during a contest.	K3TUP	PA	TS-930S	Alpha 77D	4-element vertical, dipole
KDØO2	-Have to	put up an 80-meter	antenna next time. Lots of fun!	W8LT	OH	TS-8305	TL-922A	600' longwire, bobtail
KVØI			the line noise is running 10 over S-9. I was	KS9O	IL	C-Line	SB-220	Delta loop, sloper
I. YW	and the second second	ed I could do as well	The second	NK7U	OR		Alpha 78	Delta loop, vertical
VE5RA	-Was ab		es and all 13 provinces and territories. [Super	KS3F	PA		Alpha 76	Inverted vee
VE7AC	-Enjoye	d the contest very m	uch. Was disappointed at some of the U.S.		- 14	able 2. And	inna systems	s for the top-ten 75-meter stations.
	stations	operating in the DX	window. Looking forward to next year.	Can you ima	gine	1.500 QSO	s on 160? No	W KAISR (51); W4UWC, N3EHD, W9M
VY1CV	V -Severe	geomagnetic distur	bances for the preceeding weekend and strong	you see why	and the second second			
	aurora	during the test. At 06 few big thrills; my fi	500 UTC the band was practically dead. rst KL7, European, and African QSOs on 75	busiest going. stations on the WB8IFP didn' obvious answ	The ban t wo er is	d, so you hirk the other that time	ave to ask wt ave 2,000? Th	 Stations capable of DX are usually the v ners. Those working 10 or more DX count included: KM5X (29): KC1U (21): K2RIH (20)
Single Op	W/VE	DX	Were there any world records broken? Of	probably woul How did eve			? Stations wi	WB9HAD (16); KC5DX and VE3NNR (1
1981	WBLRL	C6ADV	course there were! With Big Guns leading the	1,000 or mo	1 m m			P
982	W9RE	VP9BO	pack, you expect a shoot-out, right? Here's	(1,522), WB9H	HAD	(1,431), W	ICEM (1,338	 Speaking of statistics, one of the highlig
1983	KCBJH	YV3AZC	how this year's efforts fit into the record book	KM5X (1,313),	KC1	U (1,210),	W8RA (1,138	of the year is reviewing the 160-meter ho of the year is reviewing the 160-meter ho
984	WA2SPL	EASCON	for 160-meter QSOs:	W3YOZ (1.1	06),	W4SEL (1,097), KC8	roll. This year we see some new records to

1,522

1,431

1,338

1,313

1,210

1,177

1,152

1,125

1,138 1,118

1986

1986

1986

1986

1986

1985

1985

1984

1986

1982

ng of statistics, one of the highlights r is reviewing the 160-meter honor roll. This year we see some new records broken. Look at your state, province, or DX country. Do you recognize someone's call? Why not give him a run for his money in '87? Become a regional champion-earn your place on the 160 honor roll!

The 1986 contest found stations wall to wall on the band. Who will be the first to do 2,000 QSOs on 160? K1AR, how about you? Pssst, N2AA, are you anxious to try? Is 2,000 even possible?

Overall Wir	ners-Single Op:			RI	KA1SR	85	129,270	VT	WB1GMH	84	11,656
USA	K4JPD	85	754,650	SC	K4ADI	84	78,750	WI	W9WI	85	400,520
Canada	VE5RA	86	332,220	TN	N4TG	85	164,430	QUE	VE2ZP	82	42,387
DX	NP4CC	85	288,090	TX	NR5M	86	594,500				and a second
	111 100		200,000	UT	N7DF	82	57,642				
Overall Wir	ners-Multi-Op:			VA	AA4UE	85	127,875	DX Stations-	-Single Op:		
USA	K3TUP	86	733,590	VT	KT1J	85	22,420	Alaska	KL7U	86	65,265
Canada	VE2ZP	82	42,307	WA	K9JF/7	85	168,960	Australia	VK6DU	85	99,550
DX	IK4CFV	86	336,565	WI	WA1UJU	84	156,600	Bahamas	C6ADV	83	32,550
			and the second sec	WV	NJ8N	86	115,130	Barbados	8P6KX	82	4,452
W/VE Stati	ons—Single Op:			WY	KB8KW/7	86	61,425	Bulgaria	LZ1KOZ	85	1,210
AL	KD4XR	82	10,912	BC	VE7AV	86	247,160	Cayman Is.	ZF2DX	82	12,282
AR	N7KA	84	121,320	LAB	VO2CW	83	1,320	Czech.	OK1MSM	82	16,640
AZ	KQ7Y	85	40,940	MAN	VE4ALO	86	155,135	Denmark	OZ1DPW	86	2,175
CA	NAGT	84	185,310	NB	VE1AJJ	82	10,146	Dom. Rep.	HI8GB	83	75,330
co	ADØD	84	344,085	NWT	VE8XO	84	2,070	Equador	HC1OT	85	34,500
CT	W1WEF	86	220,800	NS	VE1BDT	85	43,780	England	G5EBA	82	868
DE	AC3T (KA3B)	86	60,480	ONT	VE3CYX	85	317,770	Finland	OH1RY	85	189,150
FL	N4BAA	84	578,260	QUE	VE2YU	85	47,940	France	F8WE	83	1,794
GA	K4JPD	85	754,650	SASK	VESRA	86	332,220	Greenland	OX3ZM	82	10,810
IA	WBØNCR	83	37,332	YUK	VY1CW	86	6,405	Guam	KD7P/KH2	84	48,800
í.	WB9HAD	86	430,400	TOIL		00	0,400	Honduras	HR1FC	85	31,200
IN	KBØC/9	85	96,050	W/VE Sta	tions-Multi-Op:			Hungary	HABIE	83	1,938
KS	N7DF	85	596,505	AR	WA5VVT	85	181,760	Italy	ISMAU	82	96,334
KY	NA4D	84	114,900	CA	KG6MO	86	56,100	ITU/Geneva	4U1ITU	84	41,125
LA	KA5VUU	86	122,200	CO	KYØS	85	364,420	Japan	JF2DQJ	85	12,960
MA	KA1XN	84	412,880	FL	N4BAA	82	36,480	Monserratt	K3WGR/VP2M	85	94,855
MD	K3ZO	86	170,000	ID	W7UQ	86	30,450	Morocco	CN8CO	82	67,032
ME	KN1M	84	76,850	IL	KS90	86	391,460	Netherlands	PASAZM	82	360
MI	NBCXX	86	364,965	IN	N4FKF	84	95,175	New Zealand		84	137,625
MN	KIØF	84	125,685	KY	NO4R	85	369,375	Portugal	CT4NH	82	
MO	KOCS	84	283,360	LA	KD5RW	86	58,575	Puerto Rico	NP4CC	85	10,770
MS	AE5H	85	65,280	MA	AJIE	84	21,033	Romania	YO4BXX	82	288,090 369
MT	KS7T	85	104,225	MI	KMBU	84	220,852	Soloman	H44SH	82	5,568
NC	N4KMY	86	396,900	MN	KDØOZ	86	79,560	Spain	EA3CCN	84	71,815
ND	KI3V/0	84	161,280	MO	WBØTCF	84	4,366	Sweden	SM4CAN	82	
NE	KØHA	86	434,350	NC	NW4B	84	259,600	Venezuela	YV5BHW	86	1,250
NH	AK1A	85	239,910	NH	KIWW	84	380,730	W. Germany	DF9ZB	85	212,058
NJ	N2NU	84	417,970	NY	KF2X	84					123,24
NM	W5TTE	84	58,395	OH	WELT	85	25,488	Yugoslavia	YU3PG	85	1,850
NV	KD7SP	85	115,640	OR	NK7U	86	530,380				
NY	KA2AEV	85	143,400	PA	K3TUP	86	333,640	DX Stations-	-Multi-Op:		
OH	KCBJH	84	273,275	RI	KK1B	84	733,590		and the second sec	00	170.07
OK	K2GKK/5	83	22,814	TN		84	82,650	Columbia	HK1SC	86	172,97
OR	KI7M	84		TX	N4JII KEMP		42,640	Czech.	OK3KFF	85	18,900
			112,895		KSMR	86	295,800	Italy	IK4CFV	86	336,565
PA	KQ3V	86	307,380	VA	NA4L	84	365,805	Japan	JA2YKA	86	38,775

(1,050), and K3ZO (1,030).

On 160, multipliers are at a premium. Sta-

tions with 50 or more states and provinces to

their credit included: K3ZO (61); KVØI (60);

WØCEM and WB9HAD (59 each); KM5X (58);

NK7U and K7VIC (57); KC1U, W4SEL,

W8RA, KC5DX, KF4HK, W3YOZ, KC8P, and

VE3NNR (56); K2RIH and VE5RA (55);

WØEJ, K6HNZ, and K7QQ (54); W4MTR and

N4LTA (53); VE3WR (52); WA1UJU and

Table 3. 75-meter honor roll-all-time record holders. (Columns show QTH, callsign, year, and score, respectively.)

N7DF

W/VE

W4CN

K8ND

K9ZUH

WB8IFP

KM5X

W8NGO

WB9HAD

LZ2CJ

DX

ZF2DX

YU7JDE

LZ2CJ

G6HH

EA3CCN

WB8IFP

WB9HAD

WØCEM

KM5X

KC1U

N7DF

WØEJ

N7DF

W8RA

W9RE

1985

1986

1981

1982


1983

1984

1985

1986

Multi-Op



YV5BHW, the 75-meter single-op DX champion.



IK4CFV, the 75-meter multi-op DX champion.

NR5M, K3TUP, IK4CFV, and YV5BHW -75-Meter World Champions-

The dust has settled and the entries are in. George NR5M and John K3TUP are the undisputed World Champions for 75-meter phone. Attaining nearly 1,100 QSOs, their multiplier counts were their trump cards, each surpassing their second-place rivals by 17 DX countries! NR5M, a single-op station, earned 1,087 QSOs, 58 states and provinces, and 42 DX countries. K3TUP made 1,097 contacts, 59 states and provinces, and confirmed 55 DX countries. By the way, this is John's second 75-meter Championship in a row. He is also 3-time World Champion on 40 meters. Awesome! It's obvious who the competition is. Congratulations, fellas! Gustavo YV5BHW took first place to become World Champion for single-operator DX stations. In the multi-operator category, IK4CFV dominated the band by outscoring second-place station HK1SC nearly two to one. You both did a great job. Hats off to these World Champions!

75-METER WORLD SSB CHAMPIONSHIP CONTEST

Callsign, QTH, QSOs, states and provinces, DX countries, total score ** = World Champions; * = State, Provincial, or DX Country Champions

V	V/VE-Singl	le Operator:					WE6G	CA	33	16	2	2,640
	· NR5M	TX	1,087	58	42	594,500	W3FQE	MD	7	5	0	175
	KOHA	NE	985	60	25	434,350	WA3JXW	PA	5	4	0	100
•	WB9HAD	IL	1,053	58	22	430,400						
	N4KMY	NC	822	59	31	396,900	DX—Single (Operator:				
	NBCXX	MI	804	60	27	364,965	** YV5BHW	Venezuela	320	49	8	212,055
	VE5RA	SASK	760	61	23	332,220	• KL7U	Alaska	204	43	14	65,265
	KQ3V	PA	600		36	307,380	JH1DHI	Japan	50	15	7	10,780
	VE7AV	BC	653	57	17	247,160	EA3BOX	Spain	50	6	17	7,705
	W1WEF	CT	529	52	23	220,800	CT1TM	Portugal	21	10	7	3,060
1000	КВЗА	PA	472	56	21	192,885	OZ1DPW	Denmark	25	3	12	2,175
1	KC8P	MI	475	57	18	187,125	Section 201 12	12				
	K3ZO	MD	352	52	28	170,000	W/VE-Multi-	-Operator:				
1.	K8HVT	CT	415	56	18	159,840	** K3TUP	PA	1,097	59	55	733,590
	VE4ALO	MAN	433	59	12	155,135	· W8LT	OH	876	58	38	453,120
	KN1M	ME	351	52	22	141,340	• KS90	IL	808	58	34	391,460
	WATUJU	WI	430	53	5	125,280	• NK7U	OR	800	56	19	333,640
	KASVUU	LA	368	54	11	122,200	* KS3F	PA	837	57	17	315,240
	W4WKQ	FL	402	54	5	118,590	* K5MR	TX	639	56	31	295,800
	NJBN	wv	409	47	9	115,136	* W4TMR	NC	354	52	10	111,290
	K7LXC	WA	305	52	14	108,570	· KDØOZ	MN	305	51	1	79,560
	KY1H	MA	330	51	7	98,310	* KD5RW	LA	210	48	7	58,575
	KAISR	RI	237	50	11	75,335	* KG6MO	CA	198	49	6	56,100
	WA6FGV	CA	245	52	5	71,535	• W7UQ	ID	143	38	4	30,450
	KB8KW/7	WY	180	53	10	61,425						
	AC3T	DE	177	48	15	60,480	DX-Multi-Op	perator:				
	(KA3B op)		Sec.	40	15	00,400	** IK4CFV	Italy	520	43	40	336,565
	W3ARK	PA	244	46	3	60,025	· HK1SC	Columbia	318	47	8	172,975
	W7STQ	WA	136	44	8	38,740	 JA2YKA 	Japan	121	14	19	38,775
	AI9X	NM	155	40	5	35,775	JA9YBA	Japan	49	8	11	9,120
	VE7AO	BC	117	48	7	35,475				EA3		INC, OZIDPW,
	KA7STQ	OR	156	39	1	31,200						EK, DL6FBL,
	WEVEN	WV	114	43	9	30,940	JA1YAG, JA7	and the second se			,	in provide,
	KD5SA	TX	124	44	3	29,845	SATTAG, SAT	100, 10014,	Onne			
	KF4HK	NC	106	38	11	25,970	Multi-Operato	r Participant	s:			
	KF1B	CT	105	41	4	24,075	HK1SC			INH:	HK1JX	V
	K1SSN	CT	100	38	4	21,840	IK4CFV			CALCER S	States and	4BPE, I4USC
	(KIAME of		100	00		21,040	JAZYKA				Contraction of the second	C, JG2VTD, JG3OET
	WK4F	FL FL	96	38	6	21,780	JASYBA				JA9VDA	
	WASIYX	TX	84	37	8	20,025	KSTUP			Second Ho		J3L, N3BJ, AI8S
	KBKUH	MI	87	35	1	15,840	K5MR		K5M			55L, 11555, 7165
	K4GKV	GA	68	32	1	11,385	KS3F		11.51	1	3SPJ	
	W3RGX	MD	58	33	2	11,025	KD5RW		2222		0010	
	WOREC	IL	60	35	-	10,980	KG6MO		COLUMN TO A		NA6R	
	NSAFV	TX	60	32	ò	9,600	KS90			10- A. A. A.	9T, KAS	DVY
	NC9F	IL	50	27	0	6,750	KDØOZ				AØUPF	
	VY1CW	YUK	61	19	2	6,405	NK7U		NK7L	100		
		IN	39	28	0		W4TMR				nd XYL	
	K2SCU/5	TX	71000		3	5,460	W7UQ					-
	WØNGB	MN	42	22		5,250	W8LT			BACK	KA7KG	F E, KD8NS
	WUNGB	IVIIN	40	26	0	5,070	WOLI		Kau I	1124	n, 108	E, NDONS

Did we see the world QSO record broken? No, not this time, but we did see a few slots in the top ten list changing hands from last year:

Single Op:		
N7DF	1985	1,26
K4JPD	1985	1,15
NR5M	1986	1,08
N7DF	1984	1,07
WB9HAD	1986	1,05
KOHA	1986	985
N4BAA	1984	894
NØXA	1985	888
N4KMY	1986	822
NBCXX	1986	804
Multi-Op:		
K3TUP	1985	1,180
W8LT	1985	1,120
K3TUP	1986	1,097
W9WI	1985	1,025
NO4R	1985	964
KYØS	1985	892
W8LT	1986	876
KS3F	1986	837
KS9O	1986	808
NK7U	1986	800

Speaking of records, gander at the 75-meter Honor Roll list. We saw some new calls breaking or establishing records. Gives you an incentive to turn out for next year's contest, doesn't it?

For a 24-hour contest, especially on 75-meters, can you imagine making all those contacts? Insomnia? Wonder how many stations slept through the day Sunday?

Stations with 500 contacts or more included: K3TUP (1,097), NR5M (1,087), WB9HAD (1,053), W8LT (876), KS3F (837), N4KMY (822), KS9O (808), N8CXX (804), NK7U (800), VE5RA (760), VE7AV (653), K5MR (639), KQ3V (600), W1WEF (529), and IK4CFV (520).

In the past, Canadian multipliers have been a holdout. This year all states and provinces (48 states and 13 provinces) were heard and worked on the band. Turning in totals of 50 or more W/VE multipliers were: VE5RA (61); K0HA and N8CXX (60); K3TUP, N4KMY, and VE4ALO (59); NR5M, W8LT, KS9O, WB9HAD, and KQ3V (58); KS3F, VE7AV, and KC8P (57); NK7U, K5MR, KB3A, and K8HVT (56); KA5VUU and W4WKQ (54); WA1UJU and KB8KW/7 (53); W4TMR, W1WEF, K3ZO, KN1M, K7LXC, and WA6FGV (52); KDØOZ and KY1H (51); KA1SR (50).

The DX country count was very good for 75! Of course, the East Coast stations had a siz-

able turnout of European stations while the West Coast had very slim pickings from Asia and the South Pacific. Stations achieving 25 or more DX countries include: K3TUP (55), NR5M (42), IK4CFV (40), W8LT (38), KS9O (34), K5MR (31), K3ZO (28), NBCXX (27), and K@HA (25). On the West Coast, NK7U had the most DX countries worked with 19, followed by VE7AV with 17; K7LXC and KL7U confirmed 14.

75 meters and 160 are the two bands most vulnerable to high noise levels. Being able to receive a station is much tougher than trying to be heard. The hunk of wire you put up, its height above ground, the direction it is strung; with verticals, how it is fed, how it is cut (wavelength), whether it has radials or not, all are determining factors that must be considered if you expect to be a championship station on this band. So what attempts are made by our participants? From the results, here's what the breakdown looks like, showing the antennas used in the 75-meter contest and their percentages:


percentages.	
Inverted vee/dipole	40.0
Vertical	16.3
Quarter-wave sloper	8.7
Delta loop	7.6
Phased verticals	6.2
Inverted "L"	5.0
Half-wave sloper	5.0

Longwire	3.7
Wire beam	2.5
Bobtail curtain	2.0
Zepp	1.2
2-element yagi	1.0
3-element yagi	.8

Table 2 takes you a step further and shows you how all these statistics equate to what the top-ten stations were actually using on the air.

As we get ready for the 1987 contest season, all stations are reminded to observe the DX window from 3.790 to 3.805. For contest purposes, the contest rules state that the DX window is for split-frequency operation only! This means DX stations will only transmit and W/VE stations will only listen in the DX window. Two-way exchanges within the window, regardless of whether you are DX or W/VE, will result in your entry being disqualified. Unfortunately, this year a few stations were victims of this stipulation. We regret this action, but the integrity of our Championship events requires we not deviate one lota from the rules. Using the DX window as it was intended will mean more DX for us all!

Ron Johnson KC7PA, our 75-meter Contest Chairman, and I thank you for your participation. The season has been exciting. Congratulations to our state, provincial, and DX country winners. See you all this coming January.



MILITARY TECHNICAL MANUALS for old and obsolete equipment. 60page catalog, \$3. Military Technical Manual Service, 2266 Senasac Ave., Long Beach CA 90815. BNB045

MARINE RADIO: Marconi Canada CH-125 synthesized AM/SSB transceiver, 22 channels on 4, 8, and 12 MHz, 125 Watts, 12 V dc. Never used, list \$1,995, asking \$1,495. Perry Donham KW1O, 70 Rte. 202 North, Peterborough NH 03458. BNB047

QSLs to order. Variety of styles, colors, card stock. W4BPD QSLs, PO Drawer DX, Cordova SC 29039. BNB260

THE DX'ERS MAGAZINE. Up-to-date, informative, interesting. Compiled and edited by Gus Browning W4BPD, DX-CC Honor Roll Certificate 2-4. Send for free sample and subscription information today. PO Drawer DX, Cordova SC 29039, BNB261

IMRA-International Mission Radio Association. Forty countries, 800 members. Assists missionaries with equipment loaned, weekday net. 14.280 MHz, 2-3 p.m. Eastern. Brother Bernard Frey, 1 Pryer Manor Road, Larchmont NY 10538, BNB326

HAM TRADER YELLOW SHEETS, in our 24th year. Buy, swap, sell ham-radio gear. Published twice a month. Ads quickly circulate-no long wait for results. SASE for sample copy. \$12 for one year (24 issues). PO Box 2057, Glen Ellyn IL 60138-2057. BNB412

QSL CARDS-Look good with top quality printing. Choose standard designs or fully customized cards. Better cards mean more returns to you. Free brochure, samples. Stamps appreciated. Chester QSLs, Dept. A, 310 Commercial, Emporia KS 66801. BNB434

YAESU OWNERS-Hundreds of modifications and improvements for your rig. Select the best from 14 years of genuine top-rated Fox-Tango Newsletters by using our new 32-page Cumulative Index. Only \$5 postpaid (cash or check) with \$4 rebate certificate creditable toward newsletter purchases. Includes famous Fox-Tango Filter and Accessories Lists. Milt Lowens N4ML (Editor), Box 15944, W. Palm Beach FL 33416; (305)-683-9587. BNB448

THE CW INTERFACE PROGRAM for C-64 and C-128 systems is called MR-64. Amazing ML program with fast QSK, memory, practice mode, and more! Comes on disk with schematics and parts list for \$24.95 ppd. Gardner Electronics, PO Box 387, Chillicothe OH 45601, BNB449

Catalog \$2. CBCI, Box 31500A, Phoenix AZ 85046. BNB463

FIND OUT what else you can hear on your general-coverage transceiver or receiver. Join a shortwave radio listening club. Complete information on major North American clubs and sample newsletter \$1. Association of North American Radio Clubs, PO Box 462, Northfield MN 55057. BNB464

"HAMLOG" COMPUTER programs. 17 modules auto-logs, sorts 7-band WAS/DXCC. Full-feature editing. Apple \$14.95, IBM or CP/M \$24.95. Much more. KA1AWH, PO Box 2015, Peabody MA 01960. BNB467

QUALITY ELECTRONICS SERVIC-ING, HF and VHF repair. Restorations and mods. All makes. Contact Quality Electronics, 815 Hwy. 190, Mandeville LA 70448; (504)-626-5801. BNB471

NEW PATENTED ANTENNA invention design delivers 30 dB gain when compared to a dipole. Total parts cost under \$10. For complete construction manual, send \$24 ppd to R. Christie, PO Box 69, Queens Vlg. Stn., Jamaica NY 11428. BNB472

CABLE TV CONVERTERS and accessories of every description. (Dealers wanted.) Catalog \$1. Crosley (L), Box 777, Champlain NY 12919. BNB473

IBM PC CODE PRACTICE SOFT-

bands. Hear commercial airliners on oceanic and many foreign domestic routes. Cross-referenced lists include over 200 cities plus weather and airline channels. Send \$4.75 (Mass. residents add 5%) + \$1.25 p & h (\$2.25 outside N. America) to Cambridge AIRADIO, Dept 73A, Suite 486, 89 Mass. Ave., Boston MA 02115. BNB488

DIRECT AND LONG PATH HEAD-INGS (degrees); Great Circle distances (kilometers and statute miles): from your exact QTH to over 400 worldwide locations including 60 within continental U.S. Nine pages. Send \$4.50 to W4HET, Engineering Systems, Inc., PO Box 939, Vienna VA 22180. **BNB489**

LEARN CODE on your Macintosh or IBM PC. CODE-PRO takes you from no knowledge to proficient copy. Specify computer. \$10 plus \$2 s & h. Trio Technology, PO Box 402, Palm Bay FL 32906. BNB490

CoCo AND C-64 SOFTWARE by G4BMK. CW-\$20 U.S., RTTY-\$20 U.S., AMTOR (CoCo only) \$36 U.S. Discounts when two or three modes purchased. Ask about our almost free software. Send \$1 for complete details. Crowston Enterprises, 253-3240 33rd Street W., Saskatoon, Sask. Canada S7L 6S9, BNB491

RADIO TRANSCRIPTION DISCS WANTED. Any size, speed. W7FIZ-WG, Box 724, Redmond WA 98073-0724. BNB347

QSLs 100 for \$6.50-Sample SASE WB2EUF, PO Box 708, East Hampton NY 11937. BNB388

XEROX MEMORYWRITER-parts, assemblies, boards, manuals. Free help with service problems. W6NTH, Box 250, Benton AR 72015; (501)-776-0920. BNB404

TOWER CLIMBING SAFETY BELTS and accessories. Free specs. Avatar Mag., 1147 N. Emerson #7, Indianapolis IN 46219-2929. BNB458

CB-TO-10 METERS: FM kits, frequency modification hardware, plans, books, high-performance accessories.

Barter 'N' Buy advertising must pertain to ham radio products or services. □ Individual (noncommercial) 25¢ per word Commercial 60c per word Prepayment required. Count only the words in the text. Your address is free. 73 cannot verify advertising claims and cannot be held responsible for claims made by the advertiser. Liability will be limited to making any necessary corrections in the next available issue. Please print clearly or type (double-spaced).

No discounts or commissions are available. Copy must be received in Peterborough by the fifth of the second month preceding the cover date. Make checks payable to 73 Magazine and send to: Hope Currier, 73 Magazine, WGE Center, Peterborough NH 03458.

WARE, \$20. Write for details. Eric Lundstrom, PO Box 21654, Concord CA 94521, BNB474

BUILD YOUR OWN SATELLITE DISH ANTENNA. Book provides pictures, illustrations, easy-to-follow instructions for 10.5-foot dish antenna. Also pertinent information for antennas with focal distance of .4, .45, and .5 is given for 10.5-, 20-, and 30-foot dishes. Send \$12 to Power Gain Systems, Dept. D, PO Box 2955, West Monroe LA 71291. **BNB477**

WANTED: Old Western Electric, RCA, Radiotron, Mcintosh, Marantz, Dynaco, Telefunken, Tannoy, Altec-tubes, speakers, amplifiers. Maury Corb, 11122 Atwell, Houston TX 77096; (713)-728-4343. BNB479

THE RADIO CLUB of Junior High School 22 NYC Inc. is a nonprofit organization, 501 (c)(3) status, incorporated under the laws of the state of New York with the goal of using the theme of ham radio to further and enhance the education of young people. Your equipment donation would be greatly appreciated. Please contact WB2JKJ via Callbook or telephone (516)-674-4072, 24 hours, seven days a week. Thank you! BNB484

WORLDWIDE AIR TRAFFIC CON-TROL FREQUENCY DIRECTORY for 2-22-MHz shortwave aeronautical

ATTENTION ANTIQUE TV BUFFS-1950s vintage 17" RCA B & W TV. All yours for \$50 plus shipping. 35 Heritage Drive, Southington CT 06489; (203)-621-5674. BNB492

WANTED: RS-6 military radio station (spy rig), any condition but must be complete transceiver, receiver, PS, filter. WA2GYS, Box 506, N. Hudson NY 12855; (518)-532-9163. BNB493

CRYSTAL IMPEDANCE METER standard crystal test set, consisting of TS-537 range 75-1,100 kHz, TS-330 range 800 kHz to 15 MHz, TS-683 range 10-140 MHz. Three meters with manuals, \$850. Military TS-403/U microwave signal generator 1.8 GHz through 4.2 GHz, ideal for satellite work, \$285. Military OS-8C/U small portable 3" oscilloscope, ideal for bench work or modulation/RTTY testing, \$59.50. HP803A VHF impedance bridge 50 MHz through 500 MHz, 2 to 2,000 Ohms, measured directly plus phase angle, \$125. Satisfaction guaranteed. Visa, M/C, or check, add shipping. Phone Bill Slep (704)-524-7519, Slep Electronics, Highway 441, Otto NC 28763. BNB494

SHOW IT IN STYLE-Full color QSLs by Smith Printing. From your prints/ slides. Sample packet. SASE. 20420 Calhaven Drive, Saugus CA 91350; (805)-251-7211. BNB495



ESTABLISH A HAM TESTING CENTER IN YOUR AREA

As of 1984, all ham radio license testing is handled by the amateur radio community itself. Teams of three Extra Class volunteer examiners (VE's) can now conduct all ham license upgrade examinations.

Descrip	otion	Boom Length	Gain DI	BI Price *	Descri	ption		oom		
50 MHz	5 Element	11'3"	10.0	96.00	902 MHz 902 MHz	23 Element		8'3"	18.0	59.0
144 MHz	4 Element	3'8"	8.9	44.00	SUZ MITZ	4 x 23 Quad	Kit	8'3"		325.0
144 MHz	9 El Portable	11'4"	13.2	60.00	1296 MHz	23 Element		5'9"	18.0	59.0
144 MHz	9 Element	11'4"	13.2	55.00	1296 MHz	55 Element		59 15'1"	21.5	89.0
144 MHz	2 x 9 Cross	11'8"	13.2	86.00	1296 MHz	4 x 23 Quad		5'9"	23.5	325.0
144 MHz	13 El Portable		14.0	78.00	1296 MHz	4 x 55 Quad	20007	15'1"	29.0	435.0
144 MHz	17 Element	21'6"	15.2	119.0	1200 11112	4 4 00 0000	in i	181	29.0	400.0
	Liomont	212	10.00	110.0	2M, 70cm	2-Port PWR	Divider			68.0
435 MHz	9 Element	4'1"	13.0	59.00	35cm, 23cm	2-Port PWR	and the second second			58.0
435 MHz	19 Element	9'3"	16.2	68.00	2M, 70cm	4-Port PWR				76.0
432 MHz	21 Element	15'1"	18.2	81.00	35cm, 23cm	4-Port PWR	Carl Street and an or other			66.0
435 MHz	2 x 19 Cross	9'6"	16.2	75.00	Joonn, Loonn	THE REPORT OF THE REPORT OF THE PROPERTY OF TH	States and states		hly spe	
144/435 MHz		9'10"	13/16.2	A CONTRACTOR OF A CONTRACT					ing spe	ciui sui
			10,10,2	10.00	PRIC	ES SUBJECT TO C MASTERCARD AC	HANGE		The second second second	E NOTIC
	ERTERS	STR.		IE PX	" SHACK	-29			NG HOU	rders
			\$	RELLE MEA		1			O PM ter	housai
	- OSCAR	TRA		(201) 8)	D N J 08502 4 - 6013			PM — 1	EST	
500 W/	ATT PEP	DVK		(201) 8)	H KIT Kit 95 0 and e Keyer			19 CA		87 OG



W5YI-VEC P.O. Box #10101 Dallas, TX 75207 (817) 461-6443

Let's get Amateur Radio growing again!



 Total Electronic Concepts (TEC)

 Post Office Box S 400 Lincoln, MA 01773 (617) 259-0125

 Introductory Price:
 KIT: \$49.95

 ASSEMBLED:
 \$59.95

 plus \$5.00 postage and handling. Massachusetts residents add 5%

 Tax
 Please send SASE for further information.

"When You Buy, Say 73"

IRON POWDER and FERRITE PRODUCTS



Fast, Reliable Service Since 1963

Small Orders Welcome

Free 'Tech-Data' Flyer

Toroidal Cores, Shielding Beads, Shielded Coil Forms Ferrite Rods, Pot Cores, Baluns, Etc.

12033 OTSEGO STREET, NORTH HOLLYWOOD, CALIFORNIA 91607

Comprad

P/C Controlled Radio

Interface your commodore or Apple II PC and Kenwood's TS940,811,711 or 440 with COMPRAD Program all radio functions from your PC Keyboard Shortwave listeners: Station selections with one keystroke.

Two disk package and manual \$49.95

(price includes shipping) Send money orders only to:

MISIL • 50 Notre Dame Rd. • Bedford, MA • 01730 Available soon for IBM PC and Compatibles

OOKING WEST

Number 17 on your Feedback card

Bill Pasternak WA6ITF 28197 Robin Avenue Saugus CA 91350

OUR CHRISTMAS STORY

Sometimes a writer must search long and hard for a story to fit the holiday season. The easy way out is to simply report on all the new gear to be found,"under the tree." That is, if your Christmas tree happens to be over the operating position in your ham shack. But, there is a lot more to the holiday season than a new hand-held or an HF transceiver. The holiday season is really a time for a new beginning. At least it's been that way in my life, and I'll bet it's been that way for many of you as well. So, keeping this concept in mind, I began searching for something apropos. As it happened, the material I was looking for had been right under my very nose since late last summer. It comes from the well-respected Southeastern Repeater Association's Repeater Journal, and was originally authored by Wayne C. Williams K4MOB. I have taken some slight liberties in revising the text to fit the national/international format of 73, but I hope that you will feel as moved when you read it as I did. Here now is 73 Magazine's "Christmas Story."

pattern and fluid was building up in her lungs. At the Medical College of Virginia, they found that one side of her heart was completely dead. The muscles were not pumping, just wiggling.

Despite this, Petie went back to Radford University and maintained a B average, finishing the spring semester. Her condition continued to deteriorate, and she was admitted to the hospital in Radford, and then transferred to MCV. The prognosis: Petie needed a new heart. The search for a suitable donor started.

In June the donor was found; Petie received her new heart and is still recovering nicely. But, her troubles are not over. For the rest of her life, Michelle will be saddled with a \$1,200-per-month anti-rejection medication bill. Unfortunately, WB4TGT had been laid off by AT&T just prior to Petie's operation, and hospitalization insurance was lost. Bills from the operation have exceeded \$100,000 and, as already noted, will continue to build at a clip of \$1,200 a month. To try to help Petie and her family cope with these monumental expenses, a committee was established by interested friends in Radford. It's called the "Chance for Life Committee," and it has been conducting all sorts of fundraising events in the town to help out. Due to the enormous amount of money that needs to be collected, help is being sought from every possible source.

the time the phone rang at Bob's house, he was on the air and in QSO with Bill Lineberry WB4TGT. Only a few moments earlier, Bob had spoken with Petie and had learned that the doctors handling her case were amazed at the recovery. Right now, those very expensive anti-rejection drugs are doing their intended job and as a result, Petie is not only back in school, but she is also into a teaching work program where she holds classes twice a week-one day on the University campus and another at an outside grade school. She is majoring in child psychology, and doing quite well with her studies.

There has been some good news about her dad as well. Bill has found employment with an automobile dealership, and things are looking up a bit for the family. But, there are still the medical bills—the \$1,200 a month for antirejection medication that will be with Petie for the rest of her life.

"The \$1,200 a month for anti-rejection medication will be with Petie for the rest of her life." problems as a symbol of the one-on-one public service aspect of what ham radio is really all about? My few bucks are already in the mail. How about yours? Donations should be sent to the "Chance for Life Committee," c/o Bob Cecil WA4LNT, New River Valley Amateur Radio Club, Inc., Drawer 1127, Dublin VA 24084. No pun intended, but this is a topic that is personally very close to my heart.

HAM RADIO GIFT TAPES

I cannot close this month's column without making reference to one of the few tangible holiday gifts "that keeps on giving." Videotapes. You do not have to be a ham to enjoy them, but you do need to own a VCR. Beta or VHS. First, a presentation from one of the major studios. More accurately, you might say that it's a gift from a ham radio operator to the world, although you will have to pay to get a copy. The ham I am writing about is Jean Shepherd K2ORS. I first met Jean when he was still doing his late-night talk program on WOR radio in New York. Unlike the phone-in programs of today, "Shep" relied on his own abilities as an "observer of our times" to keep an audience "glued to its Emerson" for hours. Jean is the only radio host I know of who could make you enjoy listening to a commercial! After his WOR show, he could be found driving home and chatting with our "gang" on the old WA2SUR repeater. In the 1970s, K2ORS hosted a little-known ARRL "video" titled "OSCAR And The Ham." I am still unsure of who produced and directed it, but it did explain the ways in which the second generation of OSCAR satellites could be used as an educational tool. Why the ARRL never exploited it the way they did films like "Hams' Wide World" or "Moving Up To Amateur Radio" is something I'll never understand. Maybe it was because "OSCAR And The Ham" was done on the then-new medium of videotape, and tape was something with which the ARRL was unfamiliar. Jean has also been the featured banquet speaker three times at the Dayton Hamvention, and in 1985 I was able to corner him to record some public-service spots about ham radio. We did them on videotape, but at the time we had no way of knowing that the camera had malfunctioned. Since the audio was unaffected, they were

A Portrait of Petie

The Sunday morning Radford, Virginia, News-Journal had the big headline: "PETIE AWAKE— SMILING AND WANTING A COKE." For those who had been following the life drama of Michelle "Petie" Lineberry, this was wonderful news.

Petie had just received a new heart from an unidentified Dallas, Texas, donor. The transplant operation had begun at 6:15 a.m. on Friday, June 13. Now, on Sunday, she was doing "very well" in the cardiac intensive care unit at the Medical College of Virginia.

Petie is the 20-year-old daughter of Bill Lineberry WB4TGT of Radford. Her problems began about two years ago when she visited the doctor because of a stubborn chest cold. They found a murmur in her heart. A year later, another visit determined that her heart was beating in an erratic

Enter Ham Radio

Bob Cecil WA4LNT has now started a campaign through amateur radio to help out his friend and fellow amateur WB4TGT and Petie. He asks that any or all hams nationwide who would like to help out to contact him. In addition, donations can be sent to Bob and he will forward them to the "Chance for Life Committee" on behalf of the amateur radio service. Clubs, repeater groups, and hamfest chairmen are also urged to find ways to join this drive to collect funds for this worthy cause.

In preparing this holiday column, I called Bob on October 11 to get an update on how Petie and her dad were doing. In one of those truly rare quirks of fate, at As I write this, a thought occurs to me. There are currently about 450,000 licensed amateurs in the United States. If each one of us gave Petie's "Chance for Life Committee" a one-dollar donation, that would bring in close to a half-million. It could also mean that Petie need never again worry about the costs related to her illness.

Heart disease is a very expensive illness to suffer from. I know this firsthand, since I too am afflicted by it. Less than two years ago, I was a candidate for bypass surgery, but a new miracle drug has at least temporarily brought my problem under control. Obviously, I am far luckier than Michelle "Petie" Lineberry, but I too pay a high price—both financially and psychologically.

So, how about it, guys and gals? We pride ourselves on our dedication to public service. What better service can we hams collectively perform than to help to insure a life? How about we amateurs putting our monies where our mouths usually are, and collectively adopting Petie and her

56 73 Amateur Radio • December, 1986

converted to radio spots by Lenore Jensen W6NAZ and sent off to ARRL HQ for distribution.

Anyhow, a few years back, Jean grabbed a jet out here to Hollywood, and with the folks at MGM/ United Artists, he created the modern "Christmas Folk-tale." It has the simple but very apropos title of "A Christmas Story" and is based on his earlier best-selling book titled In God We Trust-All Others Pay Cash. If you have seen the film, then you already know what I mean. If not, go out

and treat the family to something very special. It's a tape you will want in your collection, and an experience that will last a lifetime. Try any good video store to purchase a copy.

Another tape that you might want to have in your collection is "SAREX-The Shuttle Amateur Radio Experiment." Not because it tells the story of manned ham radio and ham TV in space, but rather as a lasting tribute to a truly valiant space machine that was known as the Challenger. The

second amateur radio space operation flew on the Challenger in July of 1985. Challenger had only one other successful launch-Flight 61-A-before the accident that caused its destruction and the loss of its seven-person crew earlier this year. But the 61-A flight was never chronicled in as public and in-depth a way as was the "Ham in Space" 51-F mission. So, in essence, Roy Neal's ARRL video "SAREX-The Shuttle Amateur Radio Experiment" stands as a lasting and living testimonial

to a truly proud space machine and to the many men and women who flew on her. You can purchase a copy on VHS for \$25 from the ARRL, 225 Main Street, Newington CT 06111. They do not supply it in Beta format, but as one of its producers, I have a dub-master and will gladly fill any Beta II or Beta III orders as a not-for-profit service for the same price.

I wish you all the best of Seasons Greetings from those of us who write the late shift, here in the City of Angels.

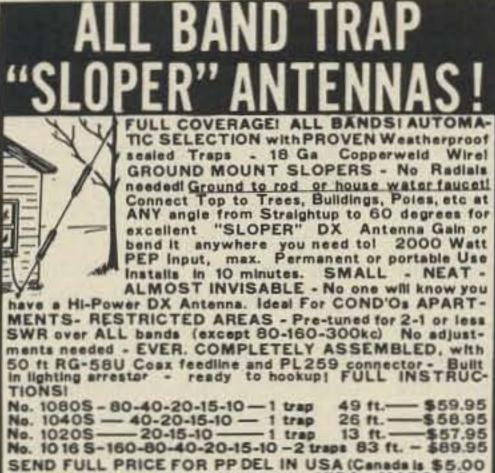
SYNTHESIZED SIGNAL GENERATOR



MODEL SG-100F \$429.95 delivered

 Covers 100 MHz to 199.999 MHz in 1 kHz steps with thumbwheel dial . Accuracy +/- 1 part per 10 million at all frequencies . Internal FM adjustable from 0 to 100 kHz at a 1 kHz rate . External FM input accepts tones or voice . Spurs and noise at least 60 dB below carrier . Output adjustable from 5-500 mV at 50 Ohms . Operates on 12 Vdc @ 1/2 Amp . Available for immediate delivery • \$429.95 delivered • Add-on accessories available to extend freq range, add infinite resolution, AM, and a precision 120 dB attenuator . Call or write for details . Phone in your order as fast COD shipment. -79

> VANGUARD LABS 196-23 Jamaica Ave., Hollis, NY 11423 Phone: (718) 468-2720 Mon .- Thurs.





YEAR-END CLEARANCE

All starred (*) items 20% off; all others 10%. Prices are each except as noted. All filters 8-pole. Sale ends December 31, 1986.

FILTERS FOR KENWOOD - Reg. \$60 except as noted. 8.83MHz IF for models: TS120 through TS940 Bandwidths: 250, 400, 1800, * 2100, 6000Hz TS440 * Pair (400 Hz CW, 2.1KHz SSB) Reg. \$120 TS430 * Triple (Both above plus AM) Reg. \$180

455 KHz IF for R820, TS830/930/940 Reg. \$110 Bandwidths available: CW 400HZ; SSB * 2.1KHz

(8.83mhZ and 455KHz) SSB: * 2100Hz, CW: 400Hz

3.395MHz IF for TS520, TS511, R599. Bandwidths Available: 250, 400, * 1800, 2400Hz

Filter Cascade Kits with Filter and Amplifier For * TS430 \$85, * TS520 \$80, * TS820 - Reg. \$80



Now you're ready to get on the air but you're not sure about how to actually install that antenna; or how to solder a PL-259 connector; or how to properly ground your station; or identify unknown transistor leads; etc.

Here's the perfect companion for exploring the more practical aspects of the world's greatest

Dept A7 Kearney, Nebraska 68847

PACKET RADIO **CONNECT-ALARM**

This TNC accessory emits a loud beep when another station connects to you.

Mounts entirely inside the TNC!

Quick and simple installation in the TAPR TNC-2, Pac-Com TNC-200, AEA PK-80, and MFJ-1270. Adjustable beep 1-9 seconds.

Complete Kit \$16.89 • Assembled Unit \$22.64 Shipping add \$2.00 SEND S.A.S.E FOR MORE INFORMATION



(805) 564-3682-to order (805) 964-0099-tech info Visa/Mastercard Accepted Money back guarantee ~ 98

FILTERS FOR YAESU . . . Reg \$60 except as noted. 3.18MHz IF for FT-101 Series except Z/D. BWs: 250, 500Hz, 1.8, * 2.1, * 2.4, * 6.0KHz

8.2 MHz IF for FT-102, FT-757/767. Bandwidths Available: * 250, 500, 2100Hz 454KHz IF for FT-102 (* 250, 500Hz) Reg. \$75 455KHz IF for FT-102 (* 2.1KHz) Reg. \$110

8.9MHz for FT-101ZD/107/707/901-2. FT-980. BWs: 250, 500Hz, 1.8, 2.1, * 2.4, 6.0KHz 10.76MHz IF for all but 980: BWs: 1.8, * 2.1KHZ 455 IF for FT980 only: BW * 2.1KHz Reg. \$110 455.8 IF for FT-980, FT726: BW + 500Hz ... Reg. \$75

Filter Cascade Kits with Filter and Amplifier

9.0MHz IF for Tempo I (or FT-200), FT-301, FT-7/B BWs: * 250, 500Hz, 1.8, * 2.1, 2.4, 6.0KHz NOTE: Above are our "homebrewers' favorites"!

FILTERS FOR ICOM (exact replacements) 455 IF for IC730/740/745/751. R70/71. etc. Bandwidths: FL44A (SSB * 2.4KHz) Reg. \$110 FL52A (500Hz); FL532 (250Hz) Reg. \$85 ea.

FILTERS FOR HEATH - ALL MODELS Reg. \$65 Bandwidths Available: 250, 400Hz + 1.8, 2.1KHz For SB-104 Only: * 400HZ (3395.7 IF)

FILTERS FOR DRAKE R-4C Reg. \$65 exc as noted GUF1 (8KHz) Replaces original 1st IF 4-pole unit GUF2 (800Hz) Switches out GUF1 in CW ... Reg. \$100 2nd IF 125 (\$75), 250, 400Hz, 1.8, *2.1, 6KHz

BWs Available: 250, 400Hz; * 1.8, * 2.1KHz

FILTERS FOR COLLINS 75S-3B/C * 250Hz Reg. \$125

LIMITED QUANTITIES · ORDER NOW! SPECIFY: Make and Model Number of your Rig. Frequency and Bandwidth of filter(s) ORDER by Mail or Phone - VISA/MC or COD OK. SHIPPING: \$5 US and Canada, \$12 elsewhere. GET THE BEST 8-POLE FILTERS - FOR LESS

> FOX-TANGO Corp. Box 15944, W. Palm Bch, FL 33416 Telephone: (305) 683-9587 -58

hobby.

The new Heil Ham Radio Handbook was written by the 1982 Radio Amateur of the Year-Bob Heil, K9E1D. Bob heads his own electronic manufacturing company and is respected world-wide for his sound systems, microphones and equalizers.

Bob's new book fills the gap that often makes the difference between sitting there watching the dial lights and actually making contacts that are the real joy of amateur radio.



This book doesn't stop at the intermediate level however; you'll find handy hints no matter how long you've been licensed, and unlike other publications you won't need a PhD in engineering to understand the material.

It's a money-saver too-you can make your own 5amp 12VDC power supply at 1/3 the cost, as shown in this handbook, from parts you may have on hand.

In fact, once you own and start using this Handbook you'll wonder why "somebody" didn't publish it sooner! And the sooner you send for it, the sooner you'll be enjoying more aspects of Amateur Radio . . . Send \$9.95 (plus \$1.00 shipping) directly to:

MELCO Publishing P.O. Box 26

Marissa, IL 62257

-113



Number 26 on your Feedback card

Dr. Ralph E. Taggart WB8DQT 602 S. Jefferson Mason MI 48854

VIDEO FORMATS

This month I am going to take a look at the basics of weather satellite video formats. One of the things that greatly simplifies the design of a weather satellite station is that all direct-broadcast satellites, be they polar orbiters or geostationary spacecraft, employ the same basic video modulation format. Although the rf modulation of these satellites is FM, the actual video signal transmitted in this fashion is an AM-modulated audio tone. The audio tone or subcarrier is typically 2,400 Hz or something very close to that value, a subject I will return to briefly at the end of this discussion. The modulation "sense" is such that minimum subcarrier amplitude corresponds to black, while maximum amplitude represents white.

Fig. 1 shows a diagram representing the detected and filtered subcarrier during one line of transmission of a hypothetical 16step grayscale. The grayscale begins with black on the left and ends with white on the right side of the display. The white level (100% amplitude) is arbitrarily set at +5 V. Note that the black step is *not* 0 V (no subcarrier). With most spacecraft, assuming the modulator is operating properly (see discussion later), the black level will be about 4% of the peak white level or about 0.2 V with a +5-V peak white value.

The dynamic range of this signal, measured from 4% black to 100% white, is thus about 26 dB. This implies that the signal-tonoise ratio should be at least 26 dB, and preferably a little more, in order to have a "noise-free" video signal. As the amplitude of the noise increases relative to the video signal, the effect will first be noted as "snow" in the black end of the dynamic range. As noise levels increase, you will eventually reach a point where only the whitest portions of the image will peak above the noise threshold. There are two principal ways to increase the signal-to-noise ratio and lessen the impact of noise on your final display. The first involves optimizing the rf end of the system in several ways:

 Maximizing antenna gain. Ignoring the negligible impact of solar and galactic noise, increasing the gain of the antenna provides basically "noise-free" gain.

 Use of a low-noise front end.
 Matching the i-f bandwidth to the signal bandwidth, a subject I discussed last time. recover the video modulation with minimum distortion. Relatively low Q active filters, centered on 2,400 Hz with a bandwidth of about 1,600 Hz, work well in practice.

Basic Signal Conditioning

Your basic weather satellite video system involves a video detector and post-detection filter to recover the modulated waveform in a form similar to that illustrated in Fig. 1. The filtered video output voltage is then used to control the display in one of three general ways:

1) Modulate the intensity of a CRT scanning beam in the case of a CRT (cathode ray tube monitor).

 Control of the voltage on a printing stylus or the intensity of a glow modulator tube for facsimile printing.

 A/D (analog-to-digital) conversion of the detected waveform for scan converter display.

Regardless of how we are going to use the video, it is obvious that an AM system of this sort is going to be amplitude sensitive. Any display system will require some sort of gain or contrast control so that the peak subcarrier amplitudes will reproduce as white while the minimum (4%) amplitude will come out black. Anything that changes the peak white amplitude in your system will result in a need to readjust such a control. Such readjustment can be tedious unless you use a scope to look at the video waveform, so we would like to minimize such peak amplitude variations as much as possible. Unfortunately, there are lots of links in the system where such variation can occur. One of the more obvious sources, if you are recording pictures with tape, is variation in recording levels and audio output levels from your tape deck. This problem can be minimized by using a constant record

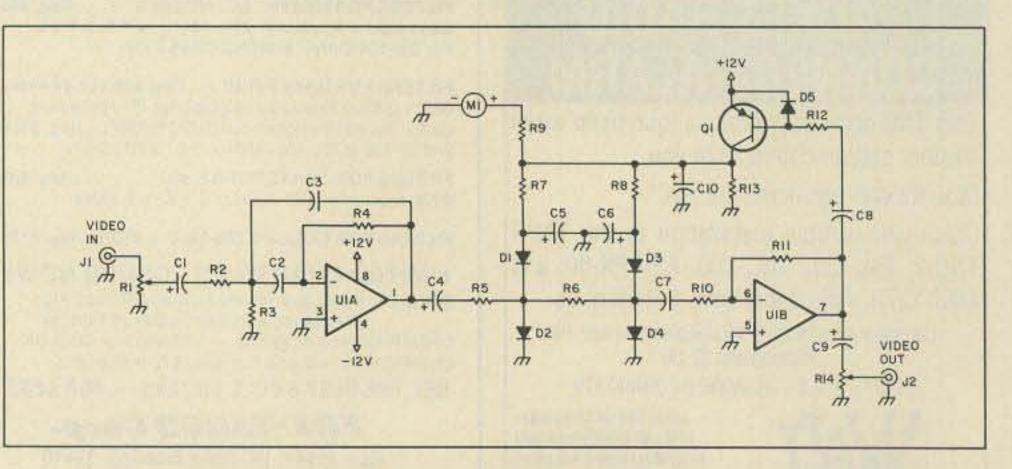
and output level setting, preferably a combination that results in the same peak level that you would normally get directly from your receiver.

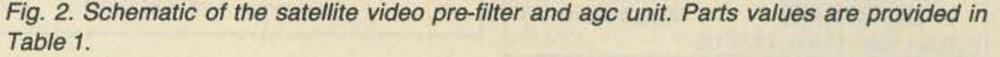
A second source of amplitude variation comes from the receiver in ways that are not inherently obvious. At this point, those of you who read my last column may be mumbling because I showed you how to install a constant output video tap from the top of the volume control. If we assume a constant gain from the rf, i-f, and audio stages, such a tap will always produce the same peak audio level at the output, given the same input signal. Unfortunately, even though the gain characteristics of your receiver may be quite stable, satellite input signals are rarely "the same," primarily due to differences in the deviation of the spacecraft transmitters.

Assuming your discriminator is reasonably linear, if your receiver will generate a peak output level of 1 V (a purely arbitrary value) with a fully modulated TIROS/ NOAA signal deviating ±18 kHz, what do you think the results will be on a WEFAX geostationary signal that may be deviating ±10 kHz? The answer is about 0.55 V-10/18 x 1! If your display system is adjusted to display peak white with the NOAA signal, your WEFAX image "whites" will reach only mid-range gray values unless you increase the gain or contrast in the display system. While any given type of polarorbit spacecraft will usually be fairly similar in terms of signal deviation characteristics (similar, but not absolutely equal!), the peak signal levels recovered from the TIROS/NOAA satellites will be different from those recovered from a specific type of Soviet ME-TEOR spacecraft, which in turn may differ from other experimental METEOR or COSMOS satel-

Assuming you have done everything possible at the rf end, some judicious audio filtering can be applied to reduce the impact of noise falling outside of the 2,400-Hz video passband. This is more complicated than simply putting a sharp 2,400-Hz bandpass filter in the video line because the AM-

> modulated 2,400-Hz tone has sidebands just like any AM signal and these must be passed in order to





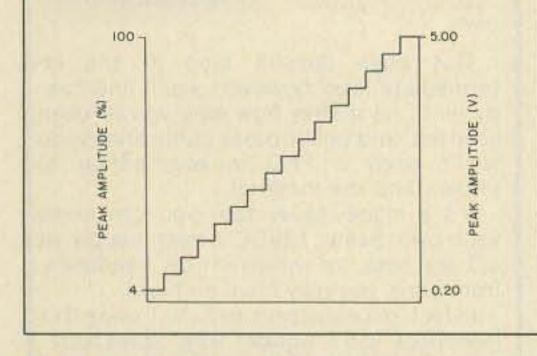
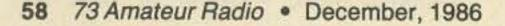


Fig. 1. Diagrammatic representation of a detected and filtered subcarrier signal modulated by a 16-step grayscale. The grayscale steps run from black on the extreme left to white on the extreme right. Output amplitude has been arbitrarily scaled to +5-V maximum. Note that while white represents maximum subcarrier amplitude (100% per 5 V), black, while minimum, does not go to zero. Black is normally about 4% of peak amplitude, corresponding to 0.2 V on the scale above.



U1	MC1458 dual op amp
Q1	2N4403 (general-purpose PNP audio)
D1-D5	1N914 or other general-purpose diode

Resistors: Unless otherwise noted, all values are in Ohms; everything except the pots are 1/4-W, 5%, metal film or composition.

10k PC pot (AGC THRESHOLD)
10k
2700
20k
4700
47k
1000
120k
10k PC pot (GAIN)

Capacitors: Unless otherwise noted, all values are in uF: M = mylar (100 V), T = tantalum electrolytic (16 V min.), A = aluminum electrolytic (16 V), and D = disc ceramic (50 V).

1T
0.01 M
22 T (6 V)
100 A
0.1 D
RCA phono jack
50-microamp panel meter (agc), avail- able from Radio Shack

Table 1. Video filter/agc parts.

lites. WEFAX deviation levels can differ significantly, even from the same spacecraft, since the output signal on the WEFAX downlink simply mirrors the uplink signal, which is subject to both ground equipment and operator foibles. Most of this unavoidable variation can be minimized in any display system by the addition of automatic gain control (agc) prior to video processing. Fig. 2 shows a simple front-end circuit to accomplish this with the added bonus of pre-filtering of the video signal. U1A is one section of a dual op amp wired as an active audio bandpass filter. The circuit has unity gain, a center frequency of 2,400 Hz, and a bandwidth of approximately 1,600 Hz. Placing this filter at the input of the circuit module provides two functions. The first is the obvious one of minimizing the effect on the display of noise outside of the video passband. The second function is to minimize the effect of noise on the agc section that follows. The output of U1A is routed through a twostage diode attenuator consisting of four 1N914 diodes (almost any diodes will do as long as they are all the same type). The attenuation level in this network is directly proportional to the dc control voltage applied to the two 10k re-

sistors, a subject I will return to momentarily. The output from the diode attenuator network is applied to the input of U1B, an op amp with a fixed voltage gain of about 120. The output of this amplifier drives a PNP transistor, which functions as the agc detector, producing a control voltage on the collector. Relatively high drive from U1B will produce a higher control voltage on the collector than a low-drive condition will. This control voltage, when applied to the diode attenuator network through the two 10k resistors, effectively controls the attenuation level of the network that provides the drive to U1B. Should the input peak signal level increase, the output from U1B will increase, causing an increase in the control voltage at the collector of Q1, and this will cause an increase in the attenuation of the diode array, reducing the output from U1B! Similarly, if the peak amplitude at the input decreases, the output from U1B will fall, reducing the agc control voltage, which in turn reduces the diode attenuation, causing the output of U1B to increase. In effect, the peak output from U1B, which provides the drive for your display system, is in dynamic equilibrium, maintaining a very constant peak output level despite

Date	01 December 1986	
Spacecraft	NOAA-9	NOAA-10
Orbit Number	10137	1058
Eq. Crossing Time (UTC)	0045.87	0125.43
Longitude Asc. Node (Deg. W.)	148.55	88.87
Nodal Period (Min.)	102.0638	101.2979
Frequency (MHz)	137.62	137.50

These orbital parameters are projected two months in advance due to deadline considerations. Accumulated errors due to uncompensated orbital decay and other anomalies result in expectation of errors up to two minutes and possibly as many degrees in terms of the crossing data and possible small changes in the indicated period. Users requiring precision tracking data should rely on more current sources.

Table 2. TIROS/NOAA orbital predict data.

variations in peak input level. The input RC network to Q1 controls the attack time of the agc system (essentially fast), while the components in the collector of Q1 set the decay time constant (relatively slow). The values shown provide effective agc action without "pumping" in response to the video modulation waveform. M1 is a 50-microamp panel meter that monitors the agc control voltage and provides a visual indication that you are within the linear agc control range.

Construction

that the unit is driven by noise. When you apply power, the agc meter (M1) should bounce up to full scale and then slowly decline to zero. If the unit pegs at 50 microamps, turn off power and check the installation of C8, Q1, and D5.

Slowly advance R1 until the agc meter indicates a reading of 15. At this point, the GAIN control should be adjusted to the desired output level. An audio amplifier, connected at J2, should yield an undistorted version of the original signal. The best way to check this is with a modulated satellite signal. With a modulated signal at the input, the agc meter should read about 15—retrim R1 if this is not the case.

Concentration and a second second

Construction of the pre-filter/ agc module is quite straightforward and can be done using perfboard. Common sense dictates a reasonably compact layout, particularly around the diode network and the agc amp. I don't know what the "outer limits" are in this regard, but I have duplicated the circuit many times with no problems.

Only a few things are critical enough to triple-check! The first of these is the polarity of the agc diodes. The second concerns the basing of Q1. Note that this is a PNP device and the emitter must go to +12 V. Put it in backwards or use an NPN unit and you will have problems. The final point concerns the tantalum capacitor in the base lead to Q1. Note that drive is applied to the negative lead of the cap with the positive lead going to Q1. You must observe this orientation or the circuit will not work!

Setup

Preset R1 (AGC THRESHOLD) and R14 (GAIN) so that the center arm of both pots is at ground (minimum gain). Connect the output of the receiver to J1 and set the receiver to an unused channel so

Use

In use, the module is simply placed between your video source (receiver, tape, etc.) and your normal display system. All of your sources should produce an agc meter reading of between 10 and 20, indicating the linear portion of the agc range. It is best to set the AGC THRESHOLD control as indicated and then adjust the gain of other sources so that they fall into the 10-20 range. Output gain can be set to any convenient value to drive your display. The most convenient level, assuming you have already optimized your display contrast, is a peak level that corresponds to what you used to get directly from the receiver. Not only will this module provide desirable filtering, it will also virtually eliminate knob twiddling when switching from one spacecraft or video source to another!

Subcarrier Frequency

I have previously noted that the video subcarrier frequency is at or close to 2,400 Hz. In the case of all U.S. spacecraft, the frequency is precisely 2,400 Hz and the subcarrier signal can serve as a frequency reference for the display timebase. Some Soviet spacecraft have their subcarriers precisely locked, but most operational 120-line/minute METEOR spacecraft do not.

In general, it is probably not desirable to lock your display to the subcarrier as a frequency reference. The only advantage to this technique is that it makes possible the use of a monaural tape system for recording. On the minus side, the technique does not work with all Soviet spacecraft, it is subject to loss of frequency lock with signal fades, and, finally, it is not as versatile a timebase standard as we really want! If we go to an external timebase, we must use a stereo tape system for recording, but this is a small price to pay for the versatility we will get by going that route.

Earlier I made reference to the fact that the "normal" black level is about 4% of peak subcarrier amplitude. In some cases, ground equipment problems will result in a condition where WEFAX signals will go to 0% amplitude on black. This loss of subcarrier can disrupt the phase-lock time base, causing a progressive loss of image sync. A similar condition occurs during severe storm operations where the high-resolution VISSR signal is transmitted along with the WE-

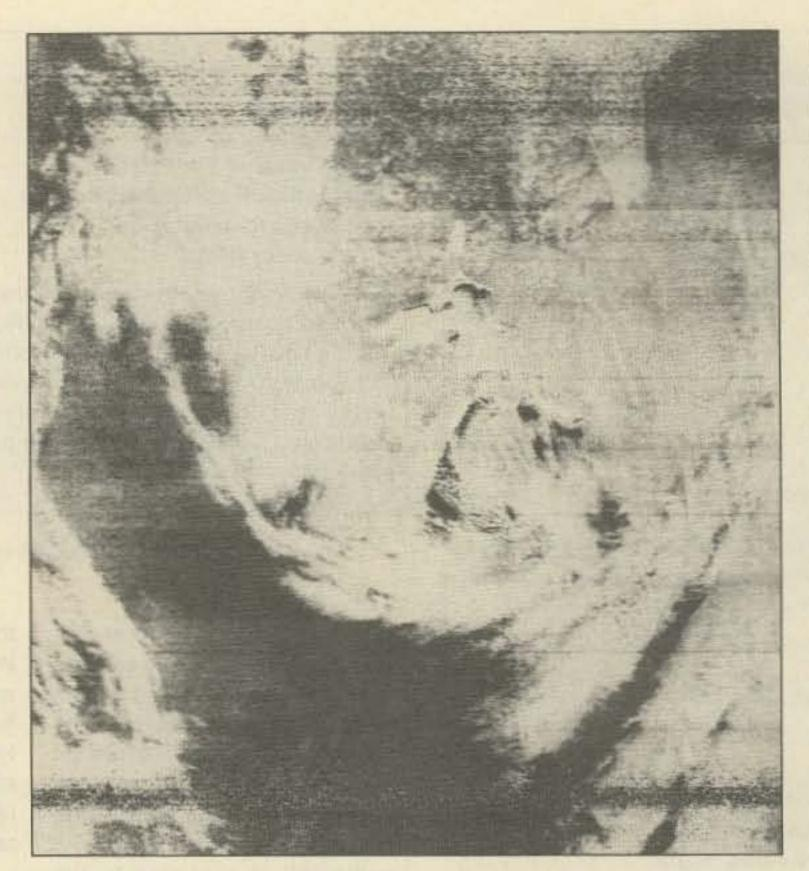


Photo A. An early winter storm in the process of burying the Great Lakes area. The image was obtained from an afternoon TIROS/NOAA pass in visible light.

FAX signal, causing repetitive dropouts that will cause a loss of subcarrier sync-lock. Thus, although the WEFAX S-band signal would appear ideal for a subcarrier-locked sync system, since fading does not occur, even this format has problems that limit the

usefulness of locking to the subcarrier.

Picture of the Month

image was obtained from an afternoon TIROS/NOAA pass in visible light. The pass was automatically recorded using the "Zapper" omnidirectional antenna from the WSH. Lake Winnipeg shows through a bit of noise at the top, just left of center, while James Bay and a bit of Hudson Bay are visible just to the right of top center. All of these bodies of water, and most of Lake Superior, visible just above the center of the image, are ice-covered, but the lower Great Lakes, of which a bit of Lake Michigan and Lake Huron are visible, are still ice-free. Two fronts are stacked along the Appalachians in the lower right. Visible in the original, but probably missing in this reproduction, is a bit of the Mississippi River system slightly to the left of center along the bottom of the picture. The picture was printed on the direct-printing FAX recorder described in the WSH.


Note

References to the WSH refer to the Third Edition of the Weather Satellite Handbook, available from the author for \$12.50 postpaid in the U.S. and Canada and \$14 elsewhere.

Next Time

This particular picture is quite seasonal in that it shows an early winter storm in the process of burying the Great Lakes area. The

In my next column, I will look at the various sorts of timebases that are required for a satellite station.



Mike Stone WBØQCD 804 Jefferson Avenue Lowden IA 52255

Direct reader response mail to my home address has been very good, indicating that there is a lot of new (and old) interest in the ATV modes. I will try to answer as much mail as possible. Always include an SASE with any correspondence. Most of your mail is asking: "Is there any UHF FSTV activity in my area?" and "What is the best equipment to build or buy?" and "How strong is color SSTV on the bands today?"

I have prepared a special informational packet of material that includes all 1986 USATVS State Section Manager listings and filed activity reports. This covers about 70-80% of the country and gives

callsigns and names of ATV groups that will answer a lot of your questions and tell you who might be nearby to help you get started. To obtain this report packet, send me an SASE with an extra 22-cent stamp on it. Mark "USATVS 1986 Report Packet" clearly on the outside of the envelope.

Before I get technical in this month's column, I'd like to ask a simple favor of you all. Many of you old-timers on ATV (FSTV and SSTV) have been complaining about "lack of coverage" by some of the leading national amateur radio magazines. W2NSD/1 and KW10 have now given us this great opportunity via this column! A regular monthly column on this mode is a service to those who have not yet tried out the FUN of

ham television. We need to receive your responses! Please take a few moments to fill out the Feedback response postcards in each issue. Let 73 know that you are indeed reading this column with great interest, and tell them what your favorite articles and columns are each month, so they will continue for a long time!

FSTV Possibilities

What types of TV pictures are transmitted by fast-scanners? Is the sending of commercial movies legal? Does sound accompany the picture as on commercial TV?

Perhaps the most common and enjoyable TV pictures sent on UHF ATV are from one-on-one QSOs in the shack. There is your ATV friend-across town, a few cities away, or maybe over a distance of several hundred miles out of state-sitting in front of the camera, looking right into your eyes, and "talking" with you! "Here's the latest circuit board I am building, John," says an

ATVer as he does a zoomed close-up of the device. "Here come the XYL and the kids and they have taught Rover a new trick tonight to show you. Stand by!"

Many times, with the popularity of VCRs, home movies are sent. Other possibilities include vacations, Field Days or special events, lectures and talks, DX band-opening accomplishments, on-the-air tests, parades, air shows, and so on-the field is unlimited. No, commercial movies are illegal to send over ATV, so file that copy of "Star Wars" away for another galaxy.


Sound does indeed accompany the video picture, and there are a number of ways to send it. I will get into that in a future column.

The uses of ATV are many. Our ATV group has put a man in a hot-air balloon and sent him aloft for great ATV pictures, set up two separate FSTV-transmitting stations on the rooftops of college buildings to give go-cart race coverage of hidden (potential trouble)




P.C. ELECTRONICS 2522 S. PAXSON LN. ARCADIA CA 91006 (818) 447-4565 TOM W6ORG MARYANN WB6YSS

ELECTRONICS THE "KREEPIE PEEPIE" ATV TRANSMITTER








KPA51 WATTATVTRANSMITTER BOARD FEATURES:

- ★ 1 watt pep minimum RF output on sync tip.
- ★ Full color and sound on one small 3.25 x 4" board.
- * Composite video input from camera, VCR, etc.
- ★ Runs on external 13.8 vdc at 300 ma supply or battery.
- ★ Wired and tested board covers 421 to 439 mHz.
- Supplied with one xtal on 426.25, 434.0, or 439.25 mHz but capable of 2 freq operation with the addition of 2nd xtal (add \$15). Other 70cm freq. available on special order.
- Mic input from a low Z dynamic and line level audio input found in most portable color cameras, VCRs, or home computers provided.


DO SOME OF THESE APPLICATIONS INTRIGUE YOU?

- PORTABLE CORDLESS TV CAMERA. No heavy VCR to lug around or cable length limitation. You can even use your home VCR rather than a portapak. Now you can creep around and peep thru your camera more easily. Gives good pictures up to a mile with simple whip, and 40 miles using beams in flat terrain.
- MOBILE OR PORTABLE ATV for public service events such as races, parades, marathons, etc. A Mirage D24 40 watt amp can be added for greater mobile coverage or base operation. Mount in an airplane for CAP and rescue searches for an eye in the sky.
- REMOTE CONTROL OF R/C AIRPLANES or ROBOTS. Fly with a camera in the nose to control as if you are in the plane. Likewise a robot can now be out of site of the operator.
- Schematic and application notes supplied for typical external connections, packaging, and system operation.
- Price delivered via UPS surface in the USA is only \$159. Technician class amateur license or higher required for purchase and operation.
- 4. REPEATER SITE SECURITY OR COMPUTER VIDEO DISPLAY. Turn on thru your repeater a camera at the site to see the area, weather, read meters, or if a computer is used, show status, play games, etc. by remote control. With all the new technology using TV displays, it is natural for hams to adapt these new products to transmission over the air. What applications come to your mind?

WHAT IS REQUIRED FOR A COMPLETE OPERATING SYSTEM? Either a TVC-2G or TVC-4G downconverter connected to any TV set tuned to channel 3, and coax cable to a good 70cm antenna to receive. Package up the KPA5, add 12 to 14 vdc, antenna, and any home TV camera, VCR, or computer with composite video output. SIMPLE, EH?







ACCESSORIES:

TVC-2G GaAsfet downconv. board wired & tested..\$59 varicap tuned, 420-450 MHZ to ch3. Req 12vdc
TVC-4G (TVC-2G in cabinet with 120vac supply)...\$99
TVCX-70 crystal controlled GaAsfet downconv....\$99 specify in freq. & out on ch3 or 45mhz IF. 2 freq..\$114
Hammond 1590D Use for KPA5. 7.3x4.7x2"....\$17
1590C 4.6x3.6x2" aluminum box. Fits TVCX-70..\$11
800J 10 pin VHS color camera chassis connector....\$10
VOR Video (horiz sync) operated relay board......\$25

ALINCO ELH-730G 1 in / 20 out all mode amp...\$129 MIRAGE D24N-ATV1in / 50 out all mode amp....\$219 450 ISOPOLE omni 4dbd vert. gain antenna.....\$65 KLM 440-6 8dbd, 60 deg. beamwidth antenna.....\$62 KLM 440-14 11dbd, 48 deg. BW antenna.....\$77 KLM 440-27 14dbd, 36 deg. BW antenna.....\$77 KLM 440-27 14dbd, 36 deg. BW antenna.....\$111 SAXTON 8285 100ft 50 ohm coax 3.5db/C loss...\$41 COLUMBIA 1180C 100ft coax, 2.5 db/C loss....\$59 UG21 type N male connectors for larger ID coax.....\$5



Photo A. Dave Williams WBØZJP proudly proclaims his hobby on his new license plate.

areas to officials, went on wintertime "hidden video transmitter" hunts with ATV-equipped mobiles, equipped an Air National Guard helicopter with color FSTV gear for some exciting aerial views of our area, and much more!

The Hillsboro, Illinois, ATV gang likes to shoot local parades and pipe the narrated coverage with "on-the-street reporters" into a large nursing home/hospital complex. Washington, D.C.'s Metrovision ATV group (and a number of others in the U.S.) tracked all the Space Shuttle flights, with 24-hour raw video displayed on each mission. Southern California ATVers cover yacht races, the famous Pasadena Rose Parade, and a number of other public events. ATV repeaters can really get fancy with independent remote transmitter mode positions, which can include touchtone™ screen displays, such as color bars, live feeds, computerized graphics, security cameras, RTTY/ packet/AMSAT window feeds, interactive game ports, SSTV feeds, Morse-code mode-testing displays, VCR replays, and so on. Once you become an "active member" of an ATV group, you'll find a whole new world out there full of experimentation, testing, building, education, friendship, and fun.

100 Watts of power, while he tried to receive me direct with no interfaced downconverter on his new cable-ready VCR. The distance between us is about 25 miles over very hilly terrain.

His two 88-element and my four 48-element Jaybeams (along with power) normally will give a P4-to-P5-picture signal level. He saw a good picture of my signal just by tuning below channel 14 on his VCR UHF tuner with his ATV beams being connected to the UHF TV connector! The signal level was about P2 (locked and readable). Then he took his Advanced Receiver Research preamp and added it in-line. My signal was now a rock solid P4 with very little noise! No downconverter-just straight UHF tuner receivel You can try the same thing on today's solid-state TV sets. Some will slide tune down below channel 14 (470 MHz) and catch 430 to 440 MHz. Few go much lower without modification. With the purchase or construction of a good high-gain UHF antenna (and maybe a preamp), this method, although not recommended as a permanent setup for viewing FSTV in your area, might just be a cheap way to try seeing ATV activity! Coordinate your viewing times with those who can transmit a picture to you. You need to know where the video troops are hanging out on 2-meter FM (this information is also included in the SASE package).

operations. Skeleton Slot and yagi antennas are popular, and K2RIW designs (cut for ATV) are beginning to take over third place—but the two multi-element beam arrays that stand out among all others are the 27-element KLM and the English-made Jaybeams.

It is clear that wide bandwidth is needed for the sending and receiving of ATV pictures. Both KLM- and Jaybeam-manufactured products handle this requirement quite well-much better, in fact, than standard, narrower bandwidth yagi designs. The KLM model uses a series of crossed interfaced driven elements to achieve good results, while the Jaybeam relies on the bend designed into the elements. Both antennas are comparable in gain. ATVers do not always go just for the highest forward gain in an antenna as do 432 EME/ SSBers, for example. Transmitting and receiving the 3.58-MHz colorburst and the 4.5-MHz audio subcarrier sound signals are a must! Both models will handle all the power you can legally throw at them. KLM 6-, 14-, and 27-element beams are available at most dealers or via P.C. Electronics. The more popular Jaybeams can be ordered through John Beanland G3BVU/W1 at Spectrum International, PO Box 1084, Concord, MA 01742. My preference is with the Jaybeams. I run a stacked quad array of 48-element models using a phasing harness. I would run the 88s, but the winds here in the Midwest just won't allow it. With 100 Watts of power, hardline, a mast-mounted preamp, and these antennas, my best summertime FSTV UHF DX has been to WB8ELK in Findlay, Ohio over 400 miles away! I see P1 to P2 pictures or hear the carriers (on FM/SSB) from Chicago about 150 miles away just about any time I want to. It's taken a lot of work to get that sensitive! Locally out to 50 miles, pictures are usually P3 to P5 in signal strength with the preamp on. As stated earlier, do it right and it will work for you!

Low-Loss Coax

Photo B. 325-mile ATV DX received by WBØZJP in St. Louis, Missouri.



The Cheap Way to Do It

While I was writing this column in late September, my buddy Don KAØBVT in Moscow, Iowa (whom I got started on FSTV about seven years ago), was attempting a new experiment. I sent him my UHF TV video picture of the shack at about

Antennas for UHF ATV

ATV manuals will talk about a number of UHF-style antennas that can be used for FSTV

Is a Must on UHF

Up until the past couple of years, Belden 8214 and Saxon 8285 coaxial cable were the minimum accepted models in FSTV circles, less, of course, the preferred use of 50-Ohm hardline. Today, Belden 9913 and International/Columbia 1180C are accepted as the best of the flexible RG-8/U-type coaxial cable runs to use on UHF. Loss is rated at around 2.5 dB per 100 feet at 400 MHz. Anything less than these models and you will lose more than one-half your transmitted and received signals. I can't emphasize enough how vitally important this can be. Unfortunately, it is usually the most neglected feature of the station.

Get the best that you can afford to buy, of course. Higher priced, double-shield stuff is not always the lowest loss on UHF. It was made primarily to keep rf out, not in. Spend that extra few pennies per foot for the best.

SSTV—To Go Color or Not to Go Color?

Nearly every hamfest flea market will turn up a number of good buys on older SSTV gear. The Robot Research Model 400 is still

62 73 Amateur Radio • December, 1986



SAVE MONEY!

Amateur • Scanners CB Standard & Special Microprocessor

GET YOUR FREE 1986 CATALOG



NEMAL ELECTRONICS

	HARDLINE - 50 C	MHM	
Nemal No.	Description		Per Ft.
FXA12	1/2" Aluminum Black Jacket		.89
FLC12	1/2" Corr. Copper (EQ Heliax® LDF)	4) Blk. Jkt.	1.59
FLC78	7/8" Corr. Copper		3.92
NM12AL	N Conn., 1/2" Alum. (Male or Female	e)	22.00
NM12CC	N Conn., 1/2" Copper (Male or Ferna	le)	22.00
NM78CC	N Conn., 7/8" Copper (Male or Fema	le)	54.00
	COAXIAL CABLES	4	
Nemal No.	Description	100 Ft.	Per Ft.
1100	RG 8 95% Shielded Mil. Spec	28.00	.32
1102	RG8 95% Shielded Foam	30.00	.32
1110	RG8X 95% Shield (mini 8)	15.00	.17
1130	RG213/U Mil. Spec. 96% Shield	34.00	.36
1140	RG214/U Mil. Spec Dbl. Silver	155.00	1.65
1180	Beiden 9913 Low Loss	46.00	.50
1705	RG142B/U Teflon/Silver	140.00	1.50
1310	RG217/U 5/8" 50 ohm Dbl. Shield	80.00	.85
1470	RG223/U Mil. Spec. Dbl. Silver	80.00	85
1450	RG174 95% Shielded Mil. Spec.	12.00	.14
	ROTOR CABLE - 8 CC	ND.	1
Namal No.	Description	100 51	Bar Fr


Nemal No. Description 100 Ft. Per Ft. 8C1822 2-18 Ga., 6-22 Ga. 19:00 21 8C1620 2-16 Ga., 6-20 Ga. Heavy Duty 34:00 36 * Shipping \$3:00 - 100 Ft. / Conn. \$3:00 / C:0.0 \$2:00

	ONNECTORS - MAD	EINU.S.	A.
Nemal No.	Description		Each
NE720	Type N for Belden 9913		4.25
NE723	N Female Belden 9913		4.75
PL258AM	Amphenol Barrel		1.45
PL259	Standard Plug for RG8, 213	10/5.90 or	.65
PL259AM	Amphenol PL259	10/7.90 or	.89
PL259TS	PL259 Teflon/Silver		1.59
UG21D	Type N for RG8, 213, 214		3.00
UG83B	N Female to PL259		6.50
UG88C	BNC RG58		1.25
UG146	S0239 to Male N		6.50
UG175/6	Adapter for RG58/59 (specify)	10/2.00 or	.22
UG255	S0239 to BNC Amphenol		3.75
	TNC RG58		4.35
AM 9501-1	SMA RG142B		8.95
S0239AM	Amphenol S0239		89
	GROUND STRAP - E	BRAID	
Nemal No.	Description		Per Ft.
GS38	3/8" Tinned Copper		.30
GS12	1/2" Tinned Copper		40
GS316	3/16" Tinned Copper		15
GS316S	3/16" Silver Plated		.35
G	ROUND WIRE - STR	ANDED	
Nemal No.	Description		Per Ft.
HW06	6 Ga. insulated stranded		35

Call or write for complete price list. Nemal's 32-page Cable & Connector Selection Guide is available at no charge with orders of \$50.00 or more, or at a cost of \$4.00 individually.

~50

NEMAL ELECTRONICS, INC. 12240 N.E. 14 Ave., No. Miami, FL 33161



"INSTANT" MORSE CODEBEGINNERS: Deliciously Easy
EXPERTS: Automatically Fast **CURLY CODE™ Manual ONLY \$6.50**GUARANTEED
MINDS:
Suite 115-199
1350 Beverly Rd.
McLean, VA 22101
~148

(305) 893-3924 • Telex 6975377

24-Hr. FAX (305) 895-8178

a very sought after piece of gear. A few years ago, it sold for \$795 and you were lucky to get one. Today, the black-and-white units can be found new for \$300 or used for between \$150 and \$250. If you are interested in getting into SSTV but do not want to spend a large amount of money just yet, buy one. Many hams have converted them to color later on.

The units display a very clear picture of 128 pixels across (the little dots on the TV screen) by 128 lines down. Sixteen shades of gray are represented, although you usually can count only seven or eight. This piece of gear is a far cry from the days of P7 image display tubes when W2NSD saw his first boring SSTV pictures.

Bob Walker WBØVVY of Atkins, lowa, made the conversion to color on his Robot 400 in a few nights with an upgrade kit supplied by Robot Research of San Diego, California. He now enjoys both black-and-white and full color (4,096 colors) SSTV pictures at 8-, 12-, 24-, 36-, and 72-second picture transmission and reception rates. True, the color is not quite as good and detailed as the more expensive top-of-the-line Robot 1200C converters, but then Bob doesn't have \$1,300 wrapped up in it either.

If money is no object, then the 1200C converter right now is the way to go on SSTV. Robot Research has a neat four-page informative color brochure on these units. Write to them for details. I would say that about 70% of the SSTV transmissions today are being done in color. But seeing these pictures in black and white is still great viewing.

The pioneering efforts of G3NOX, VE3EGO, K6AEP, W9NTP, WB5MRG, DL2RZ, and others, and most notably those of KD6HF and WA7WOD, have brought color SSTV to what it is today. Some of the best ATV "experimentation" is taking place in the slow-scan ranks. Syd Horne VE3EGO's work in interfacing SSTV with packet radio for errorfree pictures is going to be the next big step in SSTV. Tom Hibben KB9MC and Don Miller W9NTP are working together on putting out a "new" SSTV manual. It will be published by the League some time in 1987. There hasn't been a good handbook on SSTV for a number of years, and so much has happened since Don

Miller, Ralph Taggart, and Dave Ingram K4TWJ wrote the last ones.

14.230 MHz is still the hot spot to tune in SSTV operations, but some DX is being heard again on 28.680 MHz. When 10 comes back in, be on the lookout for good low-power SSTV pictures once again.

WØORE's SSTV pictures from the *Challenger* were very exciting for those who were equipped for watching, but wait until the manned space station project gets into orbit and nearly "live" SSTV pictures and perhaps "live" FSTV pictures are transmitted from above the earth. We are working with W5RRR at the Johnson Spacecraft Center ARC for this to become a reality. You will want to be part of it.

Cheap SSTV via the micro is possible at greatly reduced resolution. Dick Kinney of Kinney Software in Hamilton, Ohio, has a couple of versions of programs and interfaces for the CoCo and C-64 computers. I'd personally like to see IBM PC enthusiast Clay Abrams K6AEP take a relook at the new, higher resolution CoCo 3 computer with some of his former SSTV programs. Howard Nurse W6LLO of Commsoft has some very serious SSTV applications for Apple computers interfaced to CCTV cameras.

Whatever route takes you into slow-scan, the important thing is to get on and get your feet wet. If nothing else, tune into 14.230 early Saturday afternoon at 1800 UTC to the W1JKF/W9NTP SSTV net. Jump in, give your callsign, and tell Brooks or Don that you're interested in getting started on SSTV. They'll take it from there.

A Final Note

These first three columns have pretty much been basic material to get YOU, the newcomer, better acquainted with how fast-scan and slow-scan TV signals originate and are received, along with the types of programming sent over the air. Starting with my next column, I'll concentrate more on specific pieces of equipment, standards, and good operating techniques. More specifically, I'll talk about the camera, building FSTV repeaters, whether to use AM or FM, and a history lesson on SSTV development in the U.S. See you on the tube.

"When You Buy, Say 73"

ADVERTISERS

DC

R.S.#	page	
65	AEA	
214	AEA	
1	Advanced Computer Controls, Inc	
143	Advanced Computer Controls, Inc	
105	Aero Electronics	
	Amateur Electronic Supply	
4	Amidon Associates	
203	Antenna Specialists 18	
141	Antennas Etc	
	Associated Radio	
16	Astron Corp	
	Austin Amateur Radio Supply	
53	Barker & Williamson 8	
41	Barry Electronics Corp	
9	Bill Ashby & Son	
102	Brincomm Technology	
156	Buckmaster Publishing	
212	Cambridge Airadio 19	
	CBC International	
207	CCIE	
68	CES, Inc	
123	CES, Inc	
46	Charge-Rite	
171	Charge-Rite	
157	Cleveland Institute of Electronics	
45	Coaxial Dynamics	
174	Colorado Comm. Center	
149	Com West Radio Systems	
10	Communications Specialists 2	5
85	Comprad	
99	Computer Supplies of Peterborough	j
11	Computer Trader	
12	Connect Systems, Inc	
153	Delaware Amateur Supply 23	
103	Dentronics	
161	Diamond Systems	
106	Digitrex	
15	Doppler Systems	
133	EGE, Inc	
202	Electronics Specialists 18	
137	Ell's Amateur Radio 68	
	Engineering Consulting	

1.0.1		hai	40
47	Fertiks		75
8	Fox-Tango		
7	GLB Electronics		
2	Glen Martin Engineering		
09	Grove Enterprises	-	19
9	Hal-Tronix	- 4	23
75	Hal-Tronix		39
	The Ham Station	120	49
	Hamtronics, Inc.		31
4	Harrison Radio	44 ¹	11
73	Hats Off		75
15	Heathkit		24
09	Heil Ltd.		39
11	Howard Sams and Company		19
	ICOM America, Inc.	ov	. 11
72	International Radio	1	69
2	Jan Crystals		63
00	Kantronics	1	95
	Kenwood 5, 6, 9, Co	ov.	IV
3	Larsen Antennas		47
	The Laser Press		
4	MFJ Enterprises, Inc.	1	87
5	Madison Electronics		37
01	Maxcom, Inc.		21
5	Meadowlake Corp.		
13	Melco Publishing	21	57
10	Mercer Electronics		
62	Michigan Radio	14	47
6	Micro Control Specialties		
0	Microlog Corp.	-	21
48	MindsEye Publications		63
0	Missouri Radio Center		96
27	Motron Electronics		
51	Naval Electronics		
30	Nel-Tech Labs, Inc.		73
13	Nel-Tech Labs, Inc.	10	20
0	Nemal Electronics	++	63
39	Northeast Electronics		
45	Oduro Enterprises		
67	Orion Hi-Tech		
8	P.C. Electronics		
9	The PX Shack	+ + -	55

R.S.#	page
152	Pac-Comm
107	Payne Radio
66	Pipo Communications
30	QEP's
31	Radio Amateur Callbook, Inc
32	Radio Engineers
150	The Radio Works
33	Radiokit
	Research Engineering
115	RF Connection
142	RF Enterprises
	73
	Moving
	Packet Issue
	QSLs
	Subscriptions
	Sweepstakes
	Uncle Wayne's Bookshelves
	Silicon Solutions 69
206	Sony 19
35	Spec-Com Journal
166	Spectronics
51	Spectrum Communications Corp 15
205	Standard Communications
208	Stone Mountain Engineering 19
170	Total Electronic Concepts
146	Trac Electronics
135	Transverters Unlimited
140	Triangle Hobbies 47
204	Trio Technology 19
	Tropical Hamboree
79	Vanguard Labs
38	W9INN Antennas
98	Watt Engineering
163	Western Electronics
176	Western Electronics
138	Westlink Report
154	World-Tech Products
	W5YI VEC
201	Xcelite
165	Yaesu Electronics Cov. III
* Ple	ase correspond with this company directly.

FEEDBACK

In our continuing effort to present the best in amateur radio features and columns, we've decided to go directly to the source—you, the reader. Articles and columns are assigned Feedback numbers, which appear on each article/column and are also listed below. These numbers correspond to those on the Feedback card opposite this page. On the card, please check the box which honestly represents your opinion of each article or column.


"What's in it for me?" comes the cry from our faithful readers. Besides the knowledge that you're helping us find out what you like (and don't like), we'll draw one Feedback card each month and award the lucky winner a free one-year subscription (or extension) to 73.

To save some money on stamps, why not fill out the Reader Service card, the Product Report card, and the Feedback card and put them in an envelope. Toss in a damning or praising letter to the editor while you're at it. You can also enter your QSL in our QSL of the Month contest. All for the low, low price of 22 cents!

Feedback #	Title	Feedback #	Title
1	Make The Switch	- 14	Barter 'N' Buy
2	A VOX In A Box	15	Fun!
3	Split That Audio!	16	Letters
4	Nobody Died	17	Looking West
5	Everybody Equalize!	18	Never Say Die
6	This Pileup's For You!	19	New Products
7	Narrow-Minded Filtering	20	NK6K>Packet
8	World SSB Championships	21	Propagation
9	Review: Nel-Tech DVK-100	22	QRP
10	Review: AEA PK-232	23	QRX
11	Review: Heath HS-148 computer	24	RTTY Loop
12	Above and Beyond	25	73 International
13	ATV	26	WEATHERSAT

Congratulations to Richard Oden of Pass Christian, Mississippi, this month's winner of a one-year subscription.

UNCLE WAYNE'S BOOK SHELVES



QSLs

Now you can get the highest quality QSL cards without spending a fortune! We put these cards on our press as filler between jobs; it gives the pressmen something to do and lets us print QSLs for you at an absurdly low price. Not that we skimp: All three styles are produced on heavy, glossy stock, in two colors (blue globe or satellite with black type). At these prices, you can start the new year out right by QSLing all those disappointed hams who've been waiting for your card. Tell 'em the card was printed by Wayne! The World Is Your's \$5.00

Yes, places you've never even heard of! Nearly 400 DX countries gleaned from the Awards Lists of dozens of IARU members—more countries than any other map available anywhere! ARRL's DXCC map doesn't even come close!

73 Magazine offers readers our DX Map of the World for the absurdly low price of only \$5.00, shipping and handling included.

Your ham shack will be incomplete without this giant, 950square-inch, up-to-date map. It's printed in classic black and white, permitting you to color the countries in after you've QSL'd them. (Apartment-sized map available at no extra cost.)

Save yourself the humiliation of never having heard of McDonald Island (what's the prefix?), Jan Mayen (prefix?) or Kure Island (prefix?). Order now....

Code Tapes

We've had so many phone calls from people wanting our famous 73 code tapes that we've decided to bring them back!

The second s

Classics From 73's Library

• The Magic of Ham Radio, by Jerold Swank W8HXR, begins with a brief history of amateur radio and Jerry's involvement in it. Part 2 details many of ham radio's heroic moments. Hamdon's close ties with the continent of Antarctica are the subject of Part 3. In Part 4 the strange and humorous sides of ham life get their due. And what of the future? Part 5 peers into the crystal ball. Only \$4.95.

'Genesis"

5 wpm-This is the beginning tape, taking you through the 26 letters, 10 numbers and necessary punctuation, complete with practice every step of the way. The ease of learning gives confidence even to the faint of heart.

"The Stickler"

6+ wpm-This is the practice tape for those who survived the 5 wpm tape, and it's also the tape for the Novice and Technician licenses. It is comprised of one solid hour of code. Characters are sent at 13 wpm and spaced at 5 wpm. Code groups are entirely random characters sent in groups of five-definitely not memorizable!

"Back Breaker"


13+ wpm-Code groups again, at a brisk 13+ wpm so you'll be really at ease when you sit down in front of a steely-eyed volunteer examiner who starts sending you plain language at only 13 per. You'll need this extra margin to overcome the sheer panic universal in most test situations. You've come this far, so don't get code shy now!

"Courageous"

20+ wpm-Congratulations! Okay, the challenge of code is what's gotten you this far, so don't quit now. Go for the Extra class license. We send the code faster than 20 per. It's like wearing lead weights on your feet when you run; you'll wonder why the examiner is sending so slowly! • The Contest Cookbook, by Bill Zachary N6OP. One of ham radio's winningest contesters lets you in on the tips and techniques of the Big Guns. You'll learn which duping method to use, find out what equipment you'll need, and discover the secret of building a pileup. Includes separate chapters on DX and domestic contests. \$5.95 while they last!

QSL C	ards Style: Quantity:	the second se	\$8.97 \$19.97 \$39.97	\$1.00
Books				
	The Magic of I The Contest C	Ham Radio ookbook Postage and	\$4.95 \$5.95 Handling	\$1.00
Code 1	lanes	0	0	
	Genesis The Stickler		\$6.95 \$6.95	
	Back Breaker Courageous	Postage and	\$6.95 \$6.95 Handling	\$1.00
Giant D)	(Map of the V		\$5.00	
Please print!		Total Enclos	sed Ca	
Name Address		-		
City			State	Zip
Card #	□мс			Check/MO Exp. Date
Mail your order Attn: Uncle Way	to 73 Magaz	ERF ine, WGE Ce	the same the same the same the same the same	rborough NH 03458,

"When You Buy, Say 73"



Harold Price NK6K 1211 Ford Avenue Redondo Beach CA 90278

PACKET POLL

Welcome to the first large-scale packet radio survey. Even the most incorrigible Luddites now agree that packet has made a significant impact on amateur radio in the 80s. We would be remiss in our duties to future historians if we did not try to record some of the demographics of the early days. Our future selves will no doubt look back at 1986 and laugh that we were still running at 1200 baud and were still shoving audio into the mike jack of our radios.

Please respond to this poll if you are on packet now or if you have been on at any time in the past and (gasp) dropped it. Feel free to not respond to specific questions.

I'd like to get most of the responses via packet (NK6K @ NK6K) or via CompuServe (71635,1174). You may also use paper; just cut out and mail the response form given below to the address given at the top of this column. I've asked that this column be printed with one of the W2NSD editorial pages on the back so you won't miss anything important when you cut out the response form, but in case that doesn't work out, feel free to send in a copy or scrawl your responses on a piece of paper of your own choosing. If you reply via packet, put several number/letter pair responses on a single line to speed up the transmission from BBSs that send one line per packet, and separate the responses by commas: e.g., 1b,2c,3a, etc. If, on the off chance that you've read this far and aren't on packet, and you think that packet is ruining amateur radio, by all means mail in a piece of paper with "No on Packet" written on it.

TOR techniques. Thus, the 9600baud polling system used in eastern Canada in the early 80s counts as "packet." VHF is shorthand for "not HF" and includes 2 meters and above. BBS is short for any system where a computer is the primary "operator"-bulletin boards, mailboxes, file servers, hosts, private message systems, etc. TNC is short for whatever device it is that you use to do your high-speed digital communicating with.

Finally, thanks to WB6YMH and KA9Q for reviewing and suggesting some questions, and an acknowledgment to the annual KI2U Fun! poll, where I lifted some of the demographics questions.

- 1) Sex:
- A) Male
- B) Female
- 2) Age:
 - A) 15 or below
- B) 16-21
- C) 22-39
- D) 40-59
- E) 60 and up
- 3) License class:

C) 3

D) Many 10) Do you use the AX.25 protocol?

A) Yes

B) No

11) Are you running (or do you also run) a protocol other than AX.25? (Also answer yes if you are pushing IP or other protocols through AX.25 UI frames.)

A) Yes B) No

12) Do you have a radio devoted exclusively to packet?

A) Yes

B) No

13) Do you run a digipeater or other digital repeater where that station is up 24 hours a day and its primary purpose is to relay data for others? (Don't answer yes if you simply have DIGI ON set in your TNC.)

- A) Yes
- B) No

14) If you run a HOST/BBS systems, do you:

- A) Run an WØRLI or RLI-clone BBS
- B) Run a BBS that can forward to/from RLI systems
- C) Run a different type of BBS
- D) Do not run a BBS
- 15) Where do you use packet?
 - A) Mostly on VHF

technical test with digital-specific questions, and did not require a Morse-code test?

A) Yes

B) No

22) Would you be in favor of something more than the question above, a "no-code" license that gave wider ranging privileges on non-HF frequencies?

A) Yes

B) No

23) Are you against ALL types of codeless license?

A) Yes

B) No

24) Did you get your ham license as a result of hearing about packet radio?

A) Yes

- B) No
- 25) Do you know of anyone who got his license as a result of interest in packet radio?
- A) Yes
- B) No

26) The computer you currently use for packet is:

- A) Commodore 64
- B) Apple II
- C) Z-80/8080-based system (Xerox 820, etc.)
- D) IBM PC/XT/AT and clones
- E) Macintosh
- F) Dumb terminal
- G) Other

Definitions

For the purpose of this survey, "packet" is used as a shorthand word for any high-speed digital communications over amateur radio. This is just as wrong as saying "2400 bps" is the same as "2400 baud," but you know what I mean. So, in this survey, high-speed digital is defined as 300 baud and up, without using the Baudot or AM-

- A) Novice
- B) Technician
- C) General
- D) Advanced
- E) Extra
- 4) Number of years licensed:
 - A) 1 or less
 - B) 1-5
 - C) 6-10
 - D) 11-20
 - E) 21 or more
- 5) Year you first used "packet":
- A) Before 1980
- B) 1980-1983
- C) 1984
- D) 1985
- E) 1986
- 6) I first heard about packet from:
- A) Friends/on the local repeater
- B) Demo at a club meeting
- C) Demo at a convention
- D) Demo at Field Day
- E) Magazine articles
- 7) My job is (or used to be):
 - A) Computer related
 - B) Rf related
 - C) Other
- 8) Aside from jawing on the local repeater, has the majority of your amateur radio activity lately been packet related?
- A) Yes
- B) No
- 9) Number of TNCs owned:
- A) 1
- B) 2

- B) Mostly HF
- C) HF and VHF
- 16) Your packet operation is:
 - A) Mostly real-time person-toperson chats
 - B) Mostly BBS messaging/file transfer
 - C) Both

17) Do you have a forwarding BBS (RLI-style) in reasonable range of your station (one or two hops)?

- A) Yes
- B) No

18) Do you make frequent use of the forwarding feature of your local BBS?

- A) Yes
- B) No

19) Have you built or designed anything for packet, for your own use or others? This includes hardware (TNCs, modems, connect alarms, tuning indicators, etc.) and software (terminal drivers, BBS systems, etc.). Kits don't count.

- A) Yes
- B) No

20) Did you put your TNC together from a kit?

- A) Yes
- B) No

21) Would you be in favor of some type of "digital license," one that gave primarily digital privileges on non-HF frequencies, required a 27) On the computer you use for packet, do you have:

- A) Floppy disk drive
- B) Small hard disk (10 meg or less)
- C) Large hard disk (greater than 10 meg)
- D) No disk storage

28) What do you think about hams who send "digipeater on" beacons?

- A) Tar and feather 'em
- B) Put 6" steel spikes in their eyes
- C) Put bamboo shoots under their finger nails
- D) Beacons don't bother you

29) The "packet network" available in 1986 is:

- A) More than you thought it would be when you first got on packet
- B) Less than you thought
- C) Pretty much what you'd expected
- 30) Is HF your only link to other packet users?
- A) Yes
- B) No
- 31) Is HF your only link to a BBS system?
- A) Yes
- B) No

32) Most of the data sent on packet today is message text or programs. There are also several oth-

73 Amateur Radio • December, 1986 66

	BESPO	NSE FORM	
1 1) A B 1 2) A B C D E 1 2) A B C D E 1 3) A B C D E 1 3) A B C D E 1 4) A B C D E 1 5) A B C D E 1 6) A B C D E 1 7) A B C D E 1 9) A B C D 1 10) A B I I 1 11) A B I I 1 12) A B I I	13) A B 14) A B C D 15) A B C 16) A B C 17) A B 18) A B 19) A B 20) A B 21) A B 22) A B 23) A B 24) A B	25) A B 26) A B C D E F G 27) A B C D 28) A B C D 29) A B C 30) A B 31) A B 32) A B C 33) A B 34) A B C D 35) A B C D	36) A B C D 37) A B C 38) A B C 39) A B C 40) A B C 41) A B C D 42) A B C D 43) A B C D 43) A B C D 44) A B H H 45)
 er types of data, such as digital audio, digital video, graphics, telemetry, etc. Regarding nontext data: A) You have used non-text digital communications B) You would use it if equipment was readily available C) You have little interest in non-text digital communications 33) Do most of your packets go through a digipeater? A) Yes B) No 34) How many digipeaters can you hit directly? (By digipeater, I mean a device or TNC on the air 24 hours a day with the primary purpose of being a digipeater. Re- 	B) 3-6 C) 7-12 D) 13 or more 35) How many BBS systems can you hit directly? A) 0 B) 1-2 C) 3-6 D) 7 or more 36) How many BBS systems can you hit using no more than one digipeater? A) 0 B) 1-2 C) 3-6 D) 7 or more 37) Have you used packet in a public-service activity? A) Yes B) No	 A) Too restrictive B) About right C) Not restrictive enough 39) Is packet a part of your local emergency communications plan? A) Yes B) No C) Don't know 40) In your area, are the packet frequencies: A) Too crowded B) Sparsely populated C) Just fine 41) In your area, how many VHF frequencies are in active use for packet: A) 1 B) 2 C) 3–6 	 A) Using too much channel time B) Not a problem 43) Regarding your packet use, do you: A) Use it less than you once did B) Use it more now than before C) Stayed the same D) Dropped it all together 44) Were you a Baudot (RTTY) or AMTOR user before you started on packet? A) Yes B) No 45) Enter the two character post office abbreviation for your province or state (in North America) or your callsign prefix (including number) if you are DX.

cies in use in your area.) A) 0-2 97 regs on digital communications are: 42) In your area, forwarding BBS systems are:

73 Magazine.

RP

Number 22 on your Feedback card

Michael Bryce WB8VGE 2225 Mayflower NW Massillon OH 44646

Last month we talked about mail-order parts suppliers. Let's look into some of the smaller suppliers. In particular, the suppliers that handle the makings of QRP radios. After that, we'll look at some of the more common parts that should be in everyone's junk box.

If you're looking for a one-of-akind part for your latest project, send an SASE to KA1BUQ at PO Box 249, Luther MI 49656. Here you'll find Doug DeMaw and son. While not sending out a catalog proper, their flyer always has the latest in QRP rf devices and other goodies.

Toroidal Cores

I seem to hear it all the time.

Why do they use those rotten toroids in almost every QRP project? Well, I don't have the space to answer that one for now, but maybe later. I do know you should send for the latest information about toroidal cores to Amidon Associates, 12033 Otsego Street, North Hollywood CA 91607. Amidon sends out a slick "tech-data" flyer that I use all the time. It's worth having by itself. Amidon will sell in single lots and has very quick service. I'm sure you'll find them a welcome supplier.

Coils

I can solder up a storm all night long. Burn the midnight oil working the bugs out of a transmitter. But I just can't stand to wind those coils. Well, help is nearby. Caddell Coil Corp. just loves to wind coils. Many of the coils used by the most popular projects found in the ham magazines can be purchased from Caddell. Write to them for their latest catalog at 35 Main Street, Poultney VT 05764.

PC Boards

While winding coils is surely not for me, I really don't mind making the printed circuit boards. But there sure are a lot of people who hate that as much as I hate coil winding. For those of you who would rather shell out the bucks, drop a letter off to Circuit Board Specialists, PO Box 969, Pueblo CO 81002. While they don't print an expensive catalog, they will send you a flyer listing their newest boards. As their stock changes all the time, you'll keep your catalog file updated with CBS's latest flyer.

With more and more QRP projects requiring circuit boards, several other board manufacturers have appeared. Among the best of the lot is A & A Engineering, 7970 Orchid Drive, Buena Vista CA 90620. Send for their latest catalog. It also is updated as new projects come on line. In the past two months I have mentioned a lot of parts suppliers. All of these I have done business with and have had very good results. As consumers, we should always keep one eye out for trouble. If you have done business with a supplier and had good results, drop me a line. We'll tell the world of their good business practices. Likewise, if you've had trouble with a supplier, let's get the word out.

Catalogs

A)

I have been building QRP projects for quite some time now and have never run across a part that I could not find. Oh, yes, I had to do some letter writing to find just what I needed and perhaps paid more than I wanted to, but I always got the project done. If you don't have time to write for catalogs, how do you get a supply? That's really quite simple and very easy. In the back of this magazine you'll find the Reader Service card. Mark the advertisers' numbers, drop it in the mail, and then sit back and wait. In a short time

you'll be up to your nose in catalogs. Suppliers that choose not to use Reader Service numbers should be contacted directly. When you place an order with a supplier, mention that you saw the ad in 73. That way the supplier has a way of tracking his advertisements.

Selecting a Supplier

Now that we've armed ourselves, let's determine which supplier to send our order to. I use several benchmarks in my purchasing. For an example, let us say that we need some IC chips for a CMOS keyer. I would first gather up all the catalogs from the suppliers that sell chips. Next, I would look up the price of 555 timer, 2N2222, 7400 TTL, 4001, and 4011 CMOS chips. Next, I would look up the prices of the chips that I need for the keyer. Compare the prices.

Stop now for a second. I may see that one supplier has a lower price than all the rest, but they have a \$20 minimum order. They don't really specialize in IC chips, but rather in rf parts. That should make you think. Do they get their IC chips via a broom on the afternoon shift? Does their selection contain only a few of the very common types? Makes you wonder. If you're buying ICs, then stay with a supplier that makes a living selling them. There are, of course, several suppliers that sell a very large selection of both chips and rf components and do a very good job at both.

Now that I have picked the supplier for the parts, I look over the junk box. Since almost all mail-order firms have a minimum order and the total price of all my keyer parts comes to a little over eight bucks, I have to come up with the minimum order. The following is one part of Mike's Rule of Ten: I need only two 4011 chips for my project. They sell for 25¢ in single lots. That's a very popular chip. I use them all the time. The junk box has only one left in the drawer. In lots of ten, the price falls to 20¢ each. If I have the extra money, I'll order in units of ten, stock up the junk box, and have what I need for the keyer.

By keeping a close eye on the junk box, you can order what you need and save some money. I just hate to shell out two bucks for a 555 timer at Radio Shack (even if it is seven at night) to finish up a project. If I keep a good stock on hand and order in lots of ten, I don't have to. You never have enough 555 timers or 2N2222 transistors. (I really think that somewhere, someone will come out with a circuit for a color television using nothing but 555 timers and 2N2222 transistors. I plan to have enough of them in stock so I can start construction.)

The order is written out. Postage and handling charges are figured in. How you pay for the order, however, will help determine how long it takes for your order to get to you. Depending on the firm, personal checks take up to two weeks to clear the banking system. CODs cost extra and some firms will not ship COD. The best way to pay is with plastic money. Visa and Mastercard are honored by most mail-order firms (but be on the lookout for a service charge on credit card orders).

Many mail-order firms have tollfree phone numbers. Placing your order this way and using your credit card speed things up. Some companies have a higher minimum for phone orders.

In about a week the order arrives. Heat up the soldering iron and start to enjoy ham radio's best. There is nothing like the excitement of using gear that you put together yourself.

Junk Box

The best part of home-building your equipment is having the parts on hand. The QRP workshop should have resistors on hand from 100 Ohms through 2.2 megs. Transistors should include the 2N2222, 2N2906, MPF102, 40673, 2N3553, and 2N4416. The popular 1N914 diode should also be stocked.

Toroids should include FT-37-43, T36-6, T68-6, T50-2, T50-6, FT37-61, FT37-63, FT50-43, FT-37-2, T68-2, and T37-4. Add some ferrite beads to the pile also.

The following rf chokes will fit 90% of your needs: 1 mH, 10 uH, 200 uH, and 10 mH.

Capacitors, both electrolytic and ceramic, should include .1 uF, .01 uF, .001 uF, .2 uF, .005 uF, 100 pF, 560 pF, 470 pF, 330 pF, 47 pF, 56 pF, 750 pF, and 820 pF. Of course, the smaller values are either silver micas or polystyrenes.

This is just a small list, but expanding your junk box will allow for more flexibility with your next QRP project.


GIVE YOUR EARS A BREAK! (And the XYL's too!)


The AUTO-KALL, AK-10, is a DTMF selective calling unit. It connects to the external speaker jack on your VHF/UHF FM transceiver, scanner, etc. Your speaker remains silent until someone sends your personal 3-digit Touch-Tone* code. That means you (and the XYL!) don't have to listen to all the chatter all the time. But if someone wants to reach you they can. Great for families with two or more hams, activation of emergency nets, etc.


FEATURES

- * Completely assembled and ready to use.
- Easy setting of your personal code in seconds with small rotary switches. No jumpers to solder.
- Speaker resets automatically to silent-standby and leaves red LED on to let you know someone called if you were away from the rig.
- * 8-15 VDC. CMOS circuitry provides for low current operation.
- * Built-in speaker. External speaker jack also provided.
- Measures only 1¼ x 3 x 5½ inches.

 Decodes all 16 digits.
 *Touch-Tone is trademark of AT&T





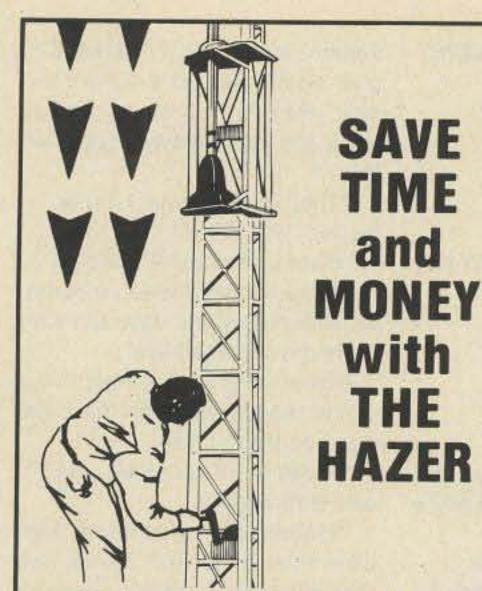


CIE is the world's largest independent study electronics school. We offer ten courses covering basic electronics to advanced digital and microprocessor technology. An Associate in Applied Science in Electronics Engineering Technology is also offered.

Study at home — no classes. Programs accredited and eligible for VA benefits.

	C1.						
CIE	177	veland I 6 East 1	7th St.	, Cleve	eland,	cs Ohic	44114
'ES! 1	want to	get sta	irted. S	Send m	ie my	CIE	school
rogram.		ng detai	115 3004	it the	Associ	ate	Degree

	Apt
State	Zip
Area Code/Phone ox for G.1. Bulletin on an 🔲 Active Duty	
	- 157



Bring things down for safety and convenience.

Never climb your tower again with this elevator system. Antennas and rotator mount on HAZER, complete system trams tower in verticle upright position. Safety lock system operates while raising or lowering. Never can fall.

Complete kit includes winch, 100 ft. of cable, hardware and instructions. For Rohn 20 and 25 G Towers.

Hazer 2 - Heavy duty alum. 12 sq. ft. load	\$297.00 ppd.
Hazer 3 - Standard alum. 8 sq. ft. load	\$213.00 ppd.
Hazer 4 - Heavy galv. steel 16 sq. ft. load	\$278.00 ppd.
Ball Thrust bearing TB-25 for any of above	\$42.50 ppd.

Martin also mfgs. aluminum towers specifically engineered for use with the HAZER. Two sizes - M-13 (13" wide) and M-18 (18" wide). Also a truly self-supporting galvanized steel tower. Send for free details.

Satisfaction guaranteed. Call today and charge to Visa. MasterCharge or mail check or money order.

GLEN MARTIN ENGINEERING INC. P.O. BOX 7 253 Boonville, Mo. 65233 816-882-2734

Measure Up With Coaxial Dynamics Model 83000A RF Peak Reading Wattmeter

Take a PEAK with Coaxial Dynamics "NEW" Model 83000A, designed to measure both FWD/RFL power in CW and FM systems simply and quickly. Then with a "FLIP" of a switch, measure "PEAK POWER" in most AM, SSB or pulse systems. Our Model 83000A features a complete selection of plug-in-elements plus a 2 year warranty. This makes the Model 83000A an investment worth looking at. So go ahead, take a "PEAK", you'll like "WATT" you see!

Contact us for your nearest authorized Coaxial Dynamics representative or distributor in our world-wide sales network.

INC.

COAXIAL

DYNAMICS,

15210 Industrial Parkway Cleveland, Ohio 44135 216-267-2233 1-800-COAXIAL Telex 98-0630

Service and Dependability ... a Part of Every Product

Want More Selectivity

for ICOM, Kenwood, and Yaesu Radios?

Think **8-Pole Crystal Filters** Think

International Radio, Inc.

"We can install any of our filters in your radio in 3 working days!"

- A. 2 year replacement warranty to the original owner.
- B. Our filters offer the lowest leakage characteristics because:
 - 1. We install the coupling capacitors inside the filter where they belong.
 - 2. Our 930/940 CW filters are soldered onto glass PC boards.
 - 3. Our 440/830/930/940/ and now our 430 SSB filters are drop in, no need for coax.
- C. Our Kenwood 930/940/830/530/ and 130 filters have 600∩/15pf in/out im pedience. Ask The competitors what their's is!

Send a SASE (39¢) for our free catalog

Icom/Kenwood/Yaesu Newsletter-currently renewing for 1987. The response is overwhelming! Be a part of one of the world's largest information sources for amateur radio equipment-Subscribe Now!



-172

(305) 879-6868

GET A BIRD'S EYE VIEW From GrafTrak II[™] and your IBM[®] PC MAUNA KER ➡ 1985 JUL 11 10:44:48 OSCAR 10 1985 July 16 16:02 from Moon TRACK 390522 km over 200M 1 27.2 n 76.1 u SAT OBS EPOCH ASTRO MOUE HELP QUIT 61.7° 143.3° 197 ms ELEV 0.5° ECHO LON HGT RNG 141.7º U FRQ 145.8093 RZIM 19833 km across 28938 km -697 Hz ORBIT 1562 DRFT 70 29571 5 Hzm SSI GrafTrak II + 1985 JUL 11 03:44:33 HOUSTON OSCAR 11 LONDON OSCAR 9 ✤ 1985 JUL 11 04:41:24 TRACK TRACK 200M 4 200M 4 SAT SAT OBS OBS EPOCH EPOCH ASTRO ASTRO MOVE MOUE HELP HELP QUIT QUIT 29.5° 9.9° 7253 ECHO LAT 38.29 n 8 MS ELEU 49.29 ECHO ELEU 28.9° LON HGT RNG 93.5° u 691 km FRQ AZIM LON HGT RNG 145.8228 182.40 FRQ 145.8246 10.0° e AZ1N -2628 Hz DOP ORBIT 484 km -432 Hz 20889 1245 km DRFT -528 Hzm 929 km DRFT -1669 Hzm

GrafTrak II'* provides realtime graphic display of a flat projection map which moves under the selected Satellite/Sun/Moon/Star coverage circle and updates once per second. Spherical projection views and graphic screen dumps to an IBM/Epson/Oki printer can also be produced. Requires an IBM PC, PC/XT, PC/AT, or true compatible, an IBM Color/Graphics Monitor Adapter or true compatible, 8087 math coprocessor, minimum 256K RAM with 512K recommended, DOS 2.0 or later, and either two 360K floppy drives or one 360K floppy and one hard drive.

SILICON EPHEMERIS" provides tabular data output to the screen, printer, or disk file for the following operating modes: 1 observer to 16 satellites, 16 observers to 1 satellite, schedule for 1 observer to 1 satellite, window between 2 observers and 1 satellite, rise and set times for 1 satellite, time ordered rise and set times for 16 satellites, Almanac for Sun and Moon, 16 observers to Sun/Moon, schedule for 1 observer to Moon, window between 2 observers and Moon, schedule for 1 observer to Sun. Requires either an IBM PC, PC/XT, PC/AT, or true compatible, and IBM Monochrome or IBM Color/Graphics Monitor Adapter or ture compatible, an optional 8087 math coprocessor, 256K RAM, DOS 2.0 or later, and one 360K floppy drive.

Each package includes SED, an editor program to construct and modify Satellite/Observer database files. These products can be run from a hard disk and are not copy protected.

GrafTrak II™ and SILICON EPHEMERIS™ are priced at \$119.95 each or \$199.95 for both. Texas residents add sales tax. Order by check, money order, MasterCard, or VISA.

Silicon Solutions, Inc. • P.O. Box 742546 • Houston, Texas 77274-2546 • (713) 661-8727

IBM is a registered trademark of IBM Corporation

GrafTrak II and Silicon Ephemeris are trademarks of Silicon Solutions. Inc.

ΕŅ

UN!

Number 15 on your Feedback card

John Edwards Kl2U PO Box 73 Middle Village NY 11379

FLEAING WITH MY LIFE

With summer just a faded memory, it's time to reflect on the concluded ham flea market season. Ham flea markets are good oldfashioned All-American fun. Heck, Field Day and flea markets are the only times many hams get out into the clean, healthy sunshine. Heroin addicts and prisoners have healthier complexions than most hams.

Going to a flea market is an exercise in escapism. You meet celebrities (I spotted famed subway gunman Bernie Goetz at a Long Island flea market this year), you eat hot dogs, fondle microphones, and ogle amplifiers. FUN, indeed. But there's a flip side to the coin as well—selling merchandise at a flea market.

If you've never sold stuff at a flea market, you should give it a try, since it's an experience no ham should miss. I'd rank it up there with going on a DXpedition to a tropical island, visiting ARRL headquarters, or eating the food at a ham banquet. All of these experiences hold their transitory displeasures, but you're not a real ham unless you endure them. I got my taste of selling ham junk at a LIMARC ham fair a few years back. Ham junk, incidentally, is an interesting phenomenon, endlessly recyclable and apparently immortal. Have you ever seen a boat-anchor Hammarlund at Dayton that you swear you saw two years earlier at a flea market in Arizona? Radio amateur deja vu. That Hammarlund has probably been on the flea market circuit since 1957, passing from owner to owner at a rate of two or three hams per year.

came when I opened my garage door and saw a Hallicrafters SX-111 bounce off the roof of my '72 Corvette. Oops! Well, roof panels can be replaced fairly easily, if not inexpensively. (I got the new ones at a car-collector flea market, but that's another story.) So, fearing more potential body damage, I loaded my excess effluvia into my Ford and pointed it toward the Islip Speedway, the home of the LIMARC flea market in those days.

Pulling into the Speedway's parking lot, I paid my seller's admission fee and found a nice parking spot/sales location near the portable toilets, a locale guaranteed to attract a crowd. The fragrance, if you can stand it, also keeps browsers from cluttering up the area around your table. Since my job requires me to deal with PR flack on a regular basis, I have no trouble with odor.

There is an art to setting up a flea market sales table. I used a couple of folding picnic tables, which work nicely as long who made a big deal out of a BNC connector.

"This a BNC connector?"

"Yep."

"How much?"

"Fifty cents."

"What's it made out of?"

"I dunno. Metal, I guess." I'm getting bugged.

"It looks dirty."

"Wash it."

"I'll give ya thirty cents."

"No way," I say.

"Forty cents."

At that point, I picked up the connector and threw it at the guy's head. It missed.

He said, "No deal, I guess." I said, "You're right, I guess."

The BNC broke the windshield on a nearby sedan.

Then you have the hams who will buy anything. For instance, there was one guy who bought a \$220 Heathkit oscilloscope from me. It was only about a year old, and I was selling it for pretty close to list price. He didn't negotiate at all. "Like the scope, hate building," he said.

The strange part was that the OM didn't plug it in, didn't check my construction—nothing. Now, I'm a pretty good craftsman. I keep my leads short, tighten my screws, and apply white hot solder. But he didn't know that. He trusted me. I don't even trust myself. He paid me cash. He didn't know who I was. If it had been a bum scope, he would have been out of luck. Weird. times," said Jack. "I decided to give equal time to Wayne's exhibit. Hey, is this cheap folding table the best Wayne could afford?"

"This isn't Wayne's table," I replied. "It's mine."

"Hard up for cash?" he said.

Before I could answer, a butterfly skittered by and Jack ran after it. He never came back.

A small miracle. But I wasn't out of the woods yet. Joe the DXer was headed my way.

"Fresh out of countries, Joe?" I said with a smile.

"Hmmm," grumbled Joe. Like most honor roll DXers, Joe took ham radio seriously. It wasn't a hobby to him. It wasn't even a business. It was a sort of hair shirt.

"Got a 6146B?"

"Yes I do, Joe. It's right here. Let me see..." As I was reaching toward my tube box, a crackle shot through the air and a panicked, garbled voice screamed out of Joe's HT.

The blood drained from Joe's face.

"What is it, Joe? An emergency?"

"You bet," he said. "Flackaran's on 20."

Like Jack, Joe never came back either. In fact, I never heard from Joe again. I suspect he moved a bit closer to Flackaran. On the whole, the day turned out to be profitable. I made \$325, got a nice suntan, and learned something about my fellow hams. Would I do it again? Not on your life.

My inspiration to sell ham junk

as you don't put too much weight on them (they bend). The idea is to place the cheap small stuff up front and the expensive big stuff in back. Few people make an impulse purchase of a \$700 computer, but many are likely to impulsively pick up a 50-cent book (Barry Goldwater's autobiography was a big seller for me).

Price tags are also a must. Hams, as we know, tend to be wimps. Many are too bashful to ask for a price, or figure that their job as a driver for the Gotham Bus Company won't qualify them to purchase your high-quality merchandise. Anyway, if you happen to find a ham who is outgoing, the price tag will work as a good bargaining point.

Hams negotiate funny. Some are very picky over what are really quite mundane articles. For instance, I remember one fellow But the best part of selling at a flea market is meeting all of your friends.

"Hey! It's KI2U! Mr. Fun!" Oh, God, no. It was Jack, a flake who habituated a local repeater. Some dogs have fleas; this repeater had Jack.

"Lookee here! A box of floppy disks! They make great Frisbees!" A shrill laugh filled the air. Several nearby hams ducked for cover, thinking an ambulance was plowing through the crowd.

I grabbed the disks out of Jack's hands.

"Why don't you visit the ARRL booth?" I suggested.

"They chased me away three

ELEMENT 1 TRUE-FALSE

True False

 After writing Fun! for more than five years, KI2U has finally exhausted his supply of ham trivia.

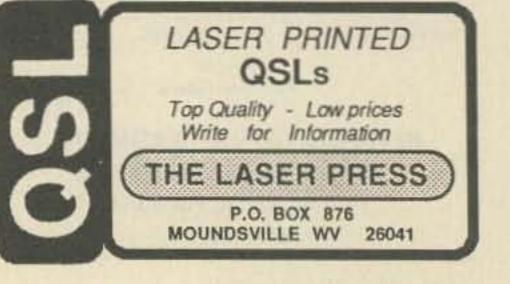
THE ANSWER Element 1:

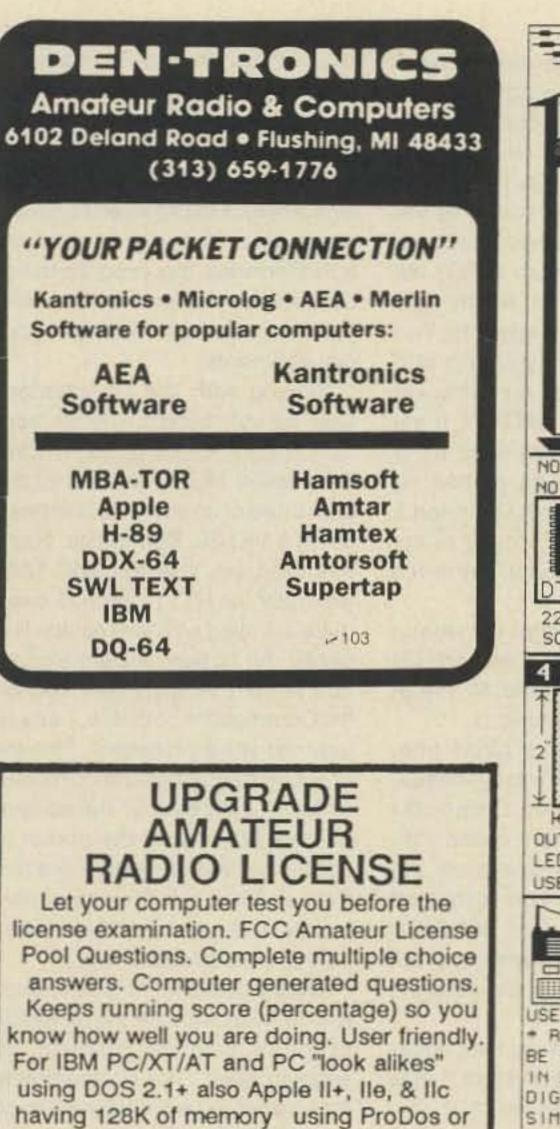
1-True You bet.

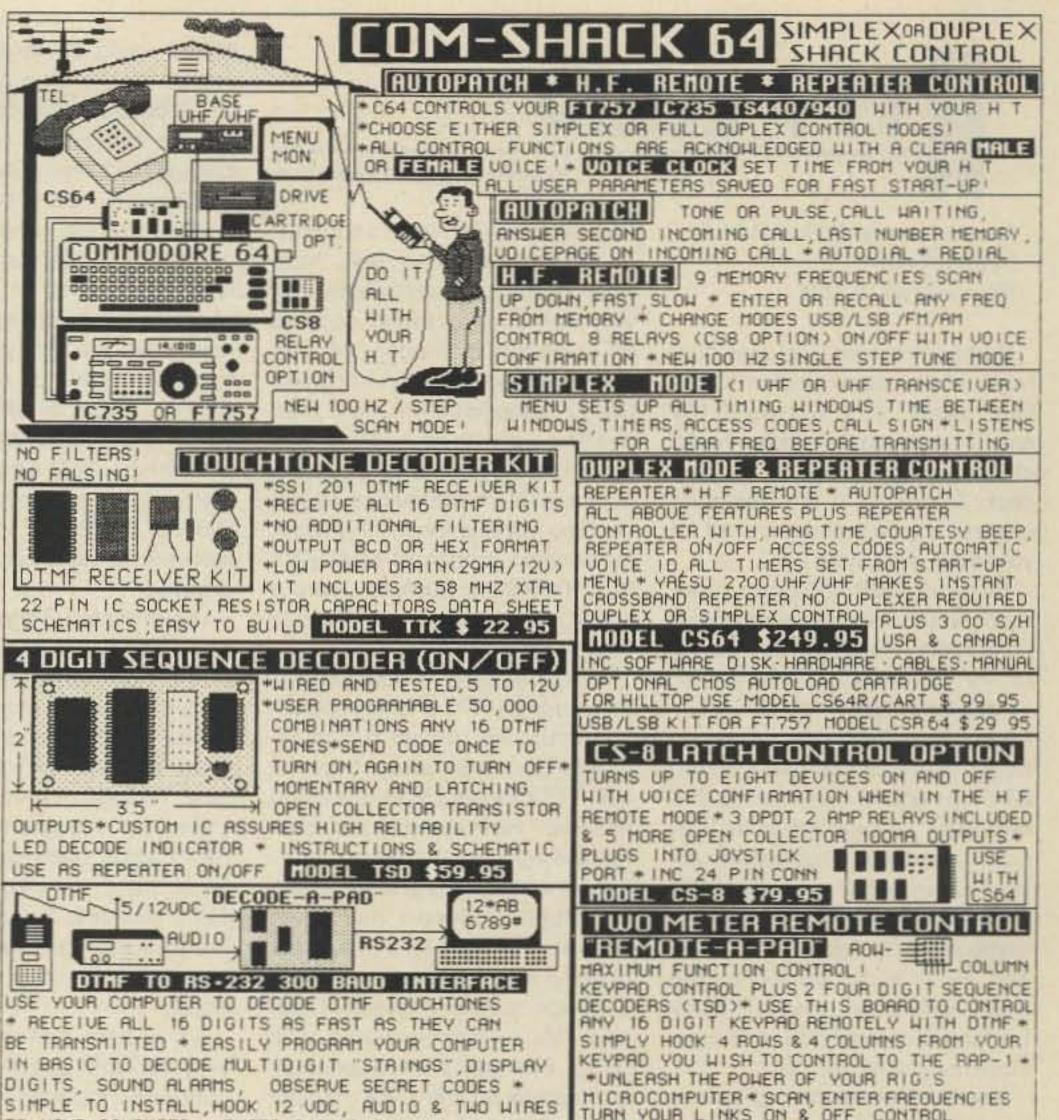
MULTI-BAND S ALSO: DIPOLES & LIMITED-SPAC Outstanding performance of WHINN antennas joy multi-band BIG-SIGNAL reports: Autom low SWR * Coas feed + 3 kw power * Compac to your specified center frequency each band	E ANTENNAS is well known! atic bandswitch t - FULLY ASS	Now an-
Iow profile - Complete Instructions - Your p 4 BAND SLOPER - 160, 80, 40, 30, or 20M 3 - 160, 80, 40M 3 - 80, 40M 4 - 80, 40M 5 - 80, 40M 6 - 80, 40M 7 - 80, 40M 8 - 80, 40M 9 BAND SPACE-SAVER DIPOLE - 160, 10ru 10M * - 80, 40M	60 ft. long 60 ft. long 60 ft 40 ft 113 ft. long 85 ft 46 ft. long	accepted 5 48 ppd 5 43 5 35 5 71 5 55 5 85 ppd
SEND SASE for complete details of these an ₩91NN ANTENNA ₩938 BOX 393-S MT. PROSPEC	to other unique ar	itennas 194-3414

-1-800 USA 9913 ORDER LINE-

BELDEN 9913 knw kns 185/500 ft. o BELDEN 8267 RG-213 195/500 ft. o BELDEN 8214 RG-8 149/500 ft. o BELDEN 8217 RG-8 149/500 ft. o BELDEN 9258 RG-8X 80/500 ft. o BELDEN 9258 RG-8X 80/500 ft. o	r 39/ft VIBROPLEX r 33/ft KEYER/PADDLES r 32/ft ME.I			
UG-21D N-type Male Cable end UG-21D Fitted for 9913 cable PL-259 UHF Plug (silver) UG-146 N plug to UHF jack UG-83 N jack to UHF plug UG-29 N-type barrel conn.	\$3.00 ANT TUNERS \$4.50 ACCESSORIES \$1.25 ACCESSORIES \$7.50 \$8.50 \$4.75 VISA			
SETH THOMAS 13-inch 24-hour station clock \$28.95 QEP'S SAME DAY SHIPPING ~30 110-4 Route 10, E. Hanover, N.J. 07936, 201/887-6424				







Apple Dos 3.3. NOVICE---\$24.95 TECH/GENERAL---\$34.95 ADVANCE---\$34.95 EXTRA---\$34.95 Each Sold Separately. Add \$1.50 for shipping & handling. Phone orders - Visa/MC. Illinois residents add 7% sales tax.

DIAMOND SYSTEMS, INC. -161 Box 48301 NILES, IL.60648 (312)763-1722

TO YOUR COMPUTER ENTER A SIMPLE BASIC PROGRAM	KENHOOD 2500/7950 & MORE,
(PROVIDED) AND BEGIN TO DECODE * INCLUDES DATA LED,	ADD 2MTR REMOTE TO CS64
HIRED AND TESTED MODEL DAP \$ 89.95	HODEL RAP-1 \$ 149.95
ICOM ICOM	ENGINEERING CONSULTING COCS64 583 CANDLEHOOD ST. BREA, CA. 92621 TEL 714-671-2009 ()MODEL() \$ ()MODEL() \$ ()MODEL() \$ MAME TEL() ADDR. CALL CITY STATE ZIP MC/UISB # EXP



CB-TO-10 METERS

We specialize in CB radio modification plans and hardware. Frequency and FM conversions, books, kits, repairs, highperformance accessories. Our 11th year! 16-page catalog, \$2.

> CBC INTERNATIONAL, P.O. BOX 31500X PHOENIX, AZ 85046

1986-87 CALI	DIRECTORY
Call Directory	
Geographic Index . Shipping per order \$3.	All three—\$20
BUCKMASTER Mineral, Virg	
703:89	/ 156

\$49.95

\$49.95

-102



Number 24 on your Feedback card

Marc I. Leavey, M.D. WA3AJR 6 Jenny Lane Pikesville MD 21208

Sometimes I wonder just how many of you pay attention to the little "tease" I try to leave at the end of each month's column. To save you the trouble of looking back, I alluded to the perennial contest I face answering all of your mail. Well, here I go.

Ed Kotz NGØR of Roggen, Colorado, writes with some modifications to the HAL ST-5A demodulator for computerized interfacing. You all may recall that back in July I recounted Ed's tale of woe in trying to make his secondhand ST-5 operational. He related that my "seed" in saying that the FSK output used ±15 V dc got him going. He devised the modifications shown in Fig. 1, which have his demodulator copying S1 signals, and even some buried in the noise, with good results. I thank Ed for his contribution, and I am sure that you all do, too.

Another letter this month comes

from Gregory McIntire, who introduces himself as an SWL from Belle Fourche, South Dakota, and who has been enjoying copying RTTY on his Commodore 64 computer. Why not try to get a license, Greg? Transmitting is more than half the fun! Anyway, Greg has been looking at one of the more common RTTY exchanges, that of sending various forms of artwork by sending strings of MMMXXX III::...IIXXMM or such to create a likeness of anything from a girl to the man in the moon.

As Greg says, "I decided that this mode (RTTY) and its capabilities could be utilized for something more constructive. Why not use RTTY to send high-resolution pictures? How about hi-res schematic diagrams for the many electronics enthusiasts of the amateur community? Since I had never seen any software for the purpose of doing this, I decided that I must write the software myself. I did, and this is how it works with RTTY. First you 'draw' a schematic diagram on the C-64 monitor screen using the keyboard. Next you SAVE the drawing as a disk file. (You may also print the drawing on paper.) Now you can change the saved disk file to a list of numbers. This is saved as yet another disk file, either a sequential (SEQ) or program (PRG) file type, depending on which type your RTTY software requires. You may now 'fire up' your rig and transmit the list of numbers via Baudot, ASCII, or AMTOR. [I assume you could even send them via Morse .- mil] The person on the receiving end will also need a C-64 or C-128 and a copy of my software to reproduce the hi-res drawing."

I have printed Greg's icon menu and diagram in Fig. 2 and the list of numbers generated to reproduce the diagram in Fig. 3.

The concept is a good one, Greg, although not totally unique. The TRS-80 Color Computer crowd has a program called PIX-CMP, which does essentially the same thing with high-resolution CoCo pictures. In fact, the CoCo Program Listing included here will reconstruct the diagram shown in Fig. 1.

Now, here comes the hook. Why not work up a system that is computer independent? If you could come up with a scheme to generate a number list that could reproduce a similar picture on Commodores, CoCos, PCs, and even Ataris, *then* you would have something. I might even hazard a guess that 73 might be interested in printing the programming. Of course, if they won't, I will. Let me hear from you with your developments.

Staying with the Commodore fleet (sorry), here's a letter from Bob May, II K4SE of Jonesboro, Tennessee, Bob writes that for the past three or so years he has been using a VIC-20, Kantronics' Hamsoft program, and the MFJ-1224 interface for RTTY. He has been quite satisfied with the results. Recently, he bought a Comrex CR-220 printer, which works well on his Commodore software, particularly the word processor. However, when he pushes the control-P, while "P" appears on the screen, he gets nothing on the printer in either transmit or receive. He has tried another VIC-20 with similar results and wonders if I have any idea of what's happening.

Well, Bob, while no one I asked was familiar with the exact combination, a common problem did suggest itself. The programming for special keyed functions is of-

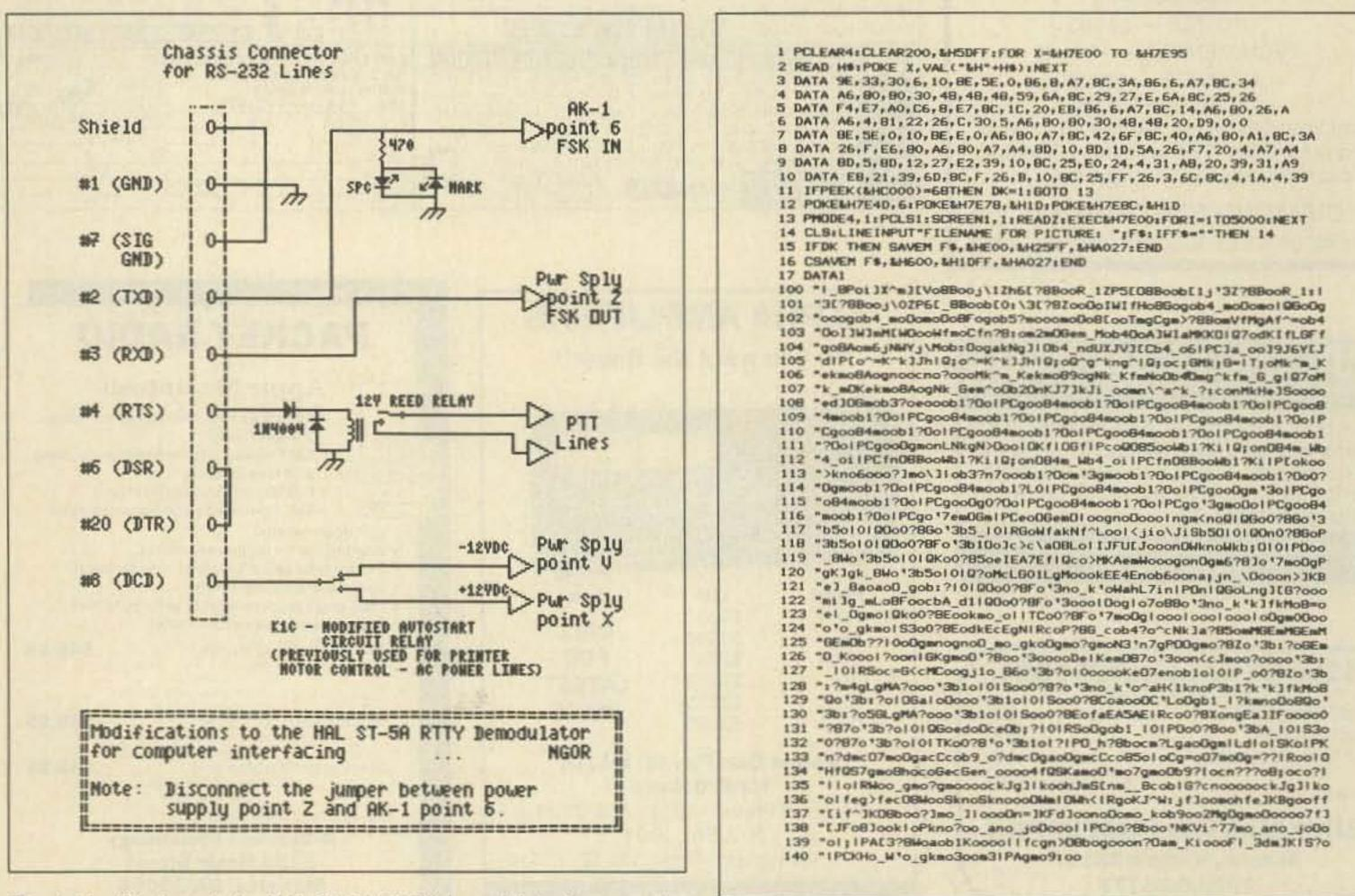


Fig. 1. Modifications to the HAL ST-5A RTTY demodulator for computer interfacing.

Program Listing. A CoCo program to reproduce Fig. 1 (PIXCMP format).

72 73 Amateur Radio • December, 1986

Announcing The Digital Voice Keyer

Suggested Amateur Net Price \$349.

Microphone not included

-130

Now for the first time you can enjoy the truly unique operation of a Digital Voice Announcement System, designed specifically for Amateur Radio communications. The DVK-100 represents the latest technology in digital audio processing.

Create your own natural voice contest calls, CQ's etc. Your voice is stored in digital memory, ready to be played back at the touch of a key. The Digital Voice Keyer is not a tape recorder or robotic sounding synthesizer but a true full fidelity natural voice record/playback system.

The DVK-100, is a must for the avid contester and great audio accessory for any Ham Shack.

FEATURES

- Superior natural voice quality
- Micro-processor controlled
- •32 seconds of message time
- •PTT/VOX operation
- Dynamic/condensor mic input Selectable monitor amplifier with preset level controls

FAST CHARGER

Charge-Rite

- Selectable audio compressor Sealed membrane keyboard
- •4 independent voice memories
- Positive/negative keyed PIT
- •ESD/EMI/RFI shielding
- •Selectable end of transmission tone generator

SPECIAL SALE!

\$54.95

Now \$49.95

FL res. add 5% sales tax

12v-14vdc input

· Proven in daily use

No memory

+ \$3.00 shipping and handling

The sound of the future is here today. Contact your local Amateur radio dealer or NTL for further information. Dealer Inquires Invited

> EL-TECH LABS INC., 28 Devonshire Lane Londonderry, NH 03053 (603) 434-8234

UNADILLA REYCO/INLINETM

Amateur Antenna Baluns

For 20 years, preferred by Amateur, Commercial and Military Operators. First with built-in lightning arrester-minimizes TVI, maximizes power.



W2AU Broadband Ferrite Core Baluns

For medium power (1000 watts RF min.) and broadband operation 3-40 MHz.

W2DU Non-Ferrite Very High Power Baluns

W2DU-HF (High Power)

*1.8-30 MHz

*3000-9000 watts with 1:1 antenna SWR *1500-5000 watts with 2:1 antenna SWR

W2DU-VHF (High Power and Extended Range)

*30-300 MHz

*2000-4000 watts with 1:1 antenna SWR *1200-2400 watts with 2:1 antenna SWR

W2AU 1:1

*50 to 50 or 75 to 75 ohms *For dipoles, V's, beams, guads

W2AU 4:1

*200 to 50 or 300 to 75 ohms

*For high impedance antennas such as folded dipoles

To request informational brochure, call 617-475-7831 write ANTENNA'S ETC. PO Box 215 BV, Andover, MA 01810-0814



Purchase from any of over 300 dealers nationwide or order direct



New for KENWOOD TH21AT, 31AT, 41AT a Fastcharger

Save \$15.00 when ordering charger with accessories kit.

Features:

- Charges in 15 minutes
- Automatic Voltage cut-off
- · Battery doesn't heat-up
- Modification to charge PB21H on request at no extra charge

Optional AC adapter with DC and mobile cords available \$19.95 \$9.95

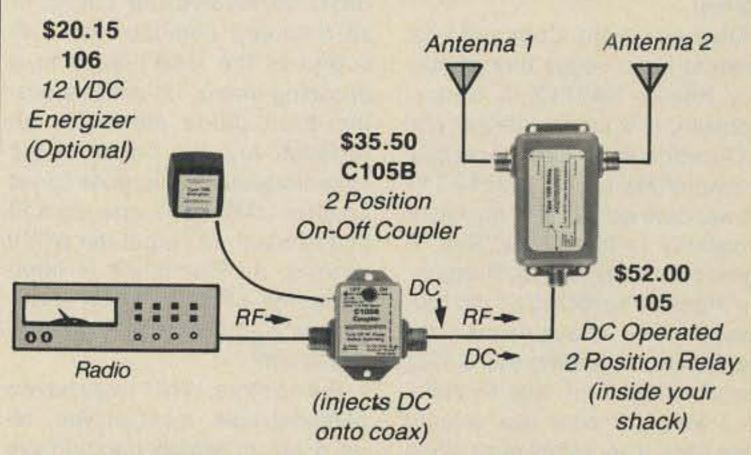


Charge-Rite

Call and talk with Paul WB4WIG or Dr. "S", WA4DRV

P.O. Box 17015, Plantation, Fl. 33318 (305) 476-8580

Switch All Your Antennas Over One Coaxial Feedline



This system operates from 1.5 to 180 MHz and handles 1250 RF watts. Use our antenna switching kit and eliminate excess coax runs. With this kit and a single run of coax, you can switch between your antennas remotely. Use to add an antenna at modest cost, or change array direction.

Other types and combinations of relays are available. Please call or write us for more information, and save on your coax runs!

30 day MONEY BACK GUARANTEE on all products Unadilla/Reyco/Inline is now a Division of ANTENNA'S ETC. -141

"When You Buy, Say 73"

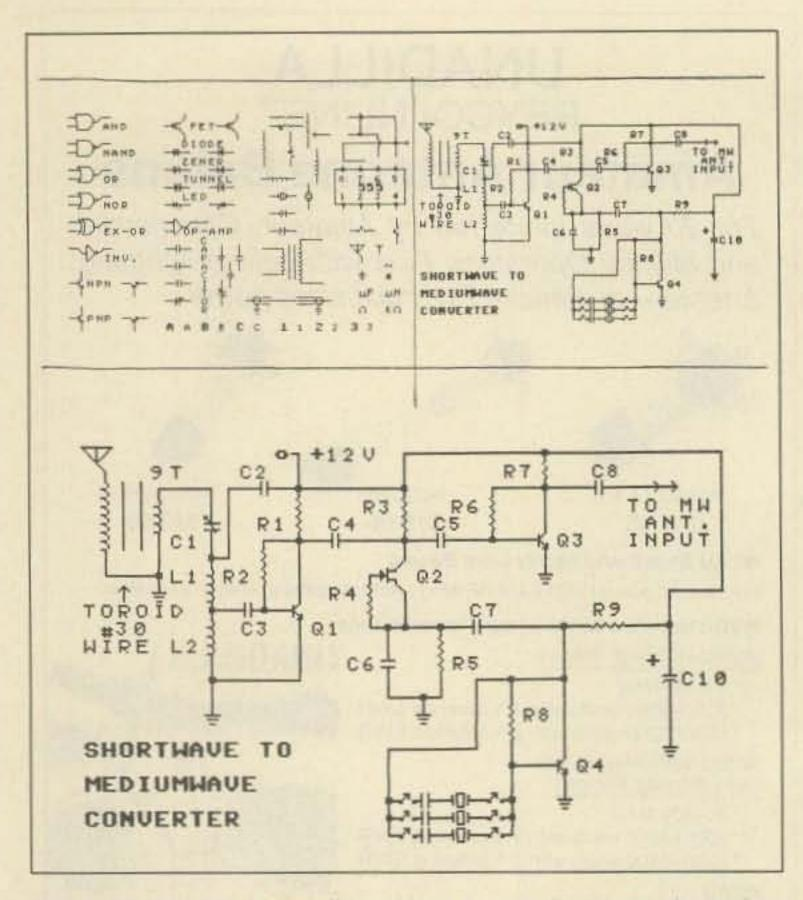


Fig. 2. The top left "screen" is a Menu screen that shows the various symbols that can be printed. The picture at the top right is an example schematic diagram. The lower picture is an enlargement of the top right picture.

ten software dependent. That is,

station in Chicago, he relates, that it is the word processing software transmits weather information on 147.06 MHz, and he would like to get hard copy without getting a "Baudot klunker." He adds, "I would prefer not to tie up a computer for this."

that interprets the control-P to output hard copy. The Hamsoft program probably does not have this function built in, or if it does, it is reachable by another command. I'll monitor the mail here for input from other users not reached to date and publish what I find out right here. Thanks for the interest.

Maydays from Commodores seem to be in vogue this month. Roy Hoelke KA7TTZ in Heron, Montana, tells me that he just got a Commodore C-128 computer and would like to put it onto RTTY. He wonders which of the myriad of programs to buy. Well, Roy, if sheer popularity counts, Kantronics' Hamsoft seems to be the runaway favorite. I have heard nothing specific regarding the C-128, but, if nature runs true to history, I will-just after this column sees light. If so, I shall pass along the info.

Sometimes the fruits of technology make what was once the complicated solution the simpler one. Take, for example, the problem posed by Richard Steck W9RS of Lake Forest, Illinois. Richard asks if I know of a simple, low-cost way to convert AFSK (170-Hz shift, 45.45 baud) Baudot transmission to ASCII at 110 baud. There is a

Why not? At one time, I would have recommended a hardware solution, beginning with a clock running at 45.45 baud, driving a UART to receive the output of an outboard demodulator. The output of the UART goes to a decoding matrix, on either a custom-built diode matrix or an EPROM. And the output of the code-translation chip goes to yet another UART, this one clocked at 110 baud, to output the ASCII desired. All that is left is interfacing the TTL-level ASCII to RS-232 or 20-mA loop voltages. All that is left?

But no more. While I may have a personal bias, most of you, regardless of which inexpensive computer you are attracted to, particularly the CoCo or the Commodore, should be able to put together a receive-only systemusing either a software-demodulation scheme or a simple one-chip PLL demodulator as I have described here in the past-for less than \$100. If you are a bit of a hacker, an old 4K CoCo can often be had for a song from computerFig. 3. List of numbers (saved as a disk file) that are transmitted via RTTY and used to reproduce the schematic drawing in Fig. 2.

ists who have "stepped up," and it will do quite nicely. Ask around, I think that you will find it is both easier and cheaper to "tie up a computer for this" than to go through the tsoris of building a dedicated Baudot-to-ASCII converter.

Lance Miller, PhD N4LXE of Lakeland, Florida, tells me that he is "hooked" on RTTY. He tells me that he's been reading RTTY Loop for the last year or so, and the issue describing the simplicity and low expense involved in beginning RTTY really did it. He dusted off his old DX-100 and read some more columns. In another RTTY Loop he discovered how to QSY the vfo, and at the Orlando Hamfest he fell into an ASR-33, in really beautiful condition-but with no manuals, of course.

He goes on, "After almost blowing out both inguinal rings lugging the thing across the parking lot to the car, I began to have a second thought or two. The thoughts multiplied during the drive home. 'Miller, you've been out of the hobby for a long timetechnology has passed you by, and you don't know a dang thing about Teletypes®!' Nevertheless,

I got it into the shack, with all intercalary discs intact, and began inspecting my prize, only to discover that I don't know a dang thing about Teletypes. Then I recalled that old WA3AJR [old?-mil] sez in his column every month, 'Drop me a line-be sure to include an SASE.'"

Well, Lance, I am sending you some of the material that's been printed here in past issues of RTTY Loop, and I hope it helps. One of the first things I hope you learn is that most, if not all, Teletype machines break down into several pieces. I, for one, normally break one down before attempting to carry it-you may have to make more trips, but it does wonders for the back! Enjoy and good luck.

Another Teletype acquisitionee (neologiophiles, take note) is Jim Cregger KAØOZB in Jefferson City, Missouri. Jim would like to hook up a Model 33 Teletype to his TI-99/4A computer. Well, Jim, as I have covered here in the past, this should be possible with a circuit to convert the output of the computer, which is, I believe, RS-232, to the input requirements of the printer, a 20-mA loop. I am


10 DAY MONEY-BACK GUARANTEE

You may order any GARANT TD-Trap Dipole, and GARANT GD-Windom Dipole, any GARANT GB-Beam, or any EMOTATOR 105TSX, 502CXX or 1105MXX, for a 10-day no-risk inspection. Have a look at them in the privacy of your home and if you don't like what you see return the item pre-paid to our warehouse. We'll refund the full purchase price less shipping charges. We trust in what we sell!

	111111111			Sector Sectors 1	and and a second
GARANT ANTI	ENNAS	(SHI)	EMOTATOR R	OTORS	SHI)
GB33DX	\$399	+ASK	105TSX	\$ 239	7.00
GB43DX	\$525	+ASK	502CXX	\$ 349	9.00
GB+7	\$149	+10.00	1105MXX	\$ 545	11.00
TD-2005/S	\$127	+6.90	1200FXX*	\$ 859	15.00
TD-2005/HD	\$137	+7.90	1500FSX*	\$4195	26.00
TD-160	\$ 57	+6.90	EV-700*	\$ 889	9.00
GD-6/500W	\$ 99	+6.90	EV-700DX*	\$1590	18.00
GD-6/2KW	\$199	+7.90	#303	\$ 49	6.90
GD-8/500W	\$119	+7.90	#300	\$ 89	6.90
GD-8/2KW	\$219	+7.90	#1211	\$ 49	6.90
GD-7/500W	\$129	+8.90	#1213	\$ 59	6.90
GD-7/2KW	\$229	+8.90	#1217*	\$ 69	6.90
GD-9/500W	\$149	+9.90	105PSX*	\$ 139	7.00
GD-9/2KW	\$249	+9.90	502PSX*	\$ 169	7.00
GD+2	\$ 29	+6.90	*These items	are not	stocked
GD+160	\$ 59	+7.90	regularly!	THE PROPERTY	and the second
Delene and alk	Sec.	and an interest	and and an man		-

rices are subject to change without notice. PAYMENT with VISA, MASTERCARD, CHEQUE or MONEY ORDER. TECHNICAL DATA HOT LINE 1-807-767-3888 Franchised Dealer for GARANT and EMOTATOR.

ODURO ENTERPRISES, Box 3045 - 145 210-565 Corydon Ave. Winnipeg, MB. Canada. R3C 4E5. (204) 284-4558



Subscription **Problem?**

Call our toll-free number:




"...received my moneys worth with just one issue..." -J. Trenbick

"...always stop to read CTM. even though most other magazines I receive (and write for) only get cursory examination ... "

-Fred Blechman, K6UGT

U.S.A	S15.00 for 1 year
Mexico, Canada	\$25.00
(U.S. funds only)	\$35.00(land) - \$55.00(air)
Sample Copy	scription) \$100.00 \$3.50
1704 Sam Drive • E	SERT, W4WDR -11 lirmingham, AL 35235 354-0271



FROM AUSTRALIA

1319 Main Rd., E. Eltham, Australia 3095 Enclose price U.S. \$75 plus S.A.L. P+P \$10

Do you check the actual operating frequency of your rigs from time to time using a good frequency counter?

A 500 MHz pocket frequency counter, with 4 digits (switchable to 6) only \$49.95. 500 MHz handheld frequency counter, 7 big digits \$79.95.





BRIDGE 1000V-35A, \$8, 2/\$15, SLIDE POT, 1K, 10K 3/\$1. UHF DIODE HP2800, 3/\$3, DIP SW. 4P, 8p, 10p 3/\$3. "D"CONN. HOODS 9pin, 15pin, 25pin 3/\$3.

ROTARY SW 5A, 1P11P 3/\$1, 4P11P \$1.50, 6P11P \$2. 5uf-400V 4/\$1, 100/\$20, TANT 5.6uf-35V 3/\$1, 100/\$25 TRANSF 40VCT 1 5A \$2, 3/\$5, PC8 type 2 winding 12V-800ma \$2, 3/\$5

P.5. REG 13VDC-3A \$22.50, 4A \$25, LAMBDA 5VDC-16A \$45

sending you some material from old columns which may be of help. Please let us all know how you make out with this one.

Regards to Jim Walroth N3AWS, who sent along his comments regarding the TRS-80 Model 100 material published here some months ago. Jim sent his comments on CompuServe and added his wish that I publish an update of the RTTY BBS list we had here some time back. I would love to, Jim, but no one, *no one*, has sent me any updates to that information. I would not doubt that packet has taken over many earlier Baudot or ASCII BBSs, but surely there must be some new activity. I guess they are not looking for any new users. Hint, hint...

I should not have to remind my regular readers, but those of you who may be new to the magazine, having taken Wayne up on his excellent subscription offer, may be interested in some of my more mundane announcements. There is a list of reprints from old columns available. The list can be yours for a self-addressed, stamped envelope, sent to me at the address at the head of this column. I am available via E-mail on either CompuServe (ppn 75036,2501) or Delphi (username MARCWA3AJR), and I do try to check into either of these every few days. Feel free to leave questions or comments to me there. If you've read the fine print in this issue you know that it is your duty, if not your obligation, to fill out the Reader Service card and to let those advertisers whose products interest you hear from you, and especially hear that you "Read About It In 73." Not only that, but your votes and comments on the articles and columns in this issue are important, including your coments on RTTY Loop, to help give the editorial staff the feedback they need to keep 73 the vital magazine that it is.

No one has commented on the "Green Keys" question yet! Next month, I just may have to type a little about it. Who knows? The Shadow? I'll never tell. I guess you'll just have to wait for next month's RTTY Loop!

BOVE AND BEYOND

Number 12 on your Feedback card

Peter H. Putman KT2B 84 Burnham Road Morris Plains NJ 07950

HERE WE GO AGAIN

You'd think I'd learned my lesson from Slide Mountain in June of 1985 (see "Just Leave Me Here To Die!" in the November, 1985, issue), but noocool I just HAD to climb up another peak for the September VHF QSO Party. And I just HAD to backpack everything in again, including the motorcycle battery. Some people never learn, right? Well, I actually DID learn something from last year's DXpedition. A few things, to be exact! For starters, I was able to calculate more accurately how much weight I could carry safely, and with that figure in hand could optimize the equipment-to-weight ratio. Another lesson learned from Slide Mountain was to make my ascent in the early morning hours on Sunday, thus avoiding an overnight stay and the attendant camping equipment. Believe me, once you've tried it, you're hooked but good. This year's expedition originally focused on Overlook Mountain, a 3,150-foot rise on the eastern edge of the Catskill Mountains near Kingston, New York. Overlook Mountain is in grid FN22 and has an excellent shot for about 200 degrees from the north to the southwest-right toward all of the activity on the East Coast. Trouble was, I had been beaten to the punch by John Lindholm W1XX and his multi-op crew! It seems that John had been "cultivating" this site for some months now, and had finally wrangled permission to run a generator-powered multi-op station with amplifiers and big beams from the New York State Department of Environmental Conservation. John was very helpful in suggesting some alternate locations, however, and I soon decided on a promising site in FN23 called Cathead Mountain.

This would put me considerably further north, but FN23 is a relatively quiet grid and is rare on 432 and 1296 MHz, two bands I had planned on bringing along. It rises 2,425 feet in the southern Adirondacks and is accessible by a 1.25mile trail (actually a power line right-of-way) which can get pretty steep in places! The paths to the south, east, and west looked very good, so Cathead Mountain it was going to be. ble with my MMT-432/144 transverter last year just prior to the contest. Well, Murphy hit again and it died for good! Frantic calls by myself to ham dealers around the country (those 800 numbers are great, aren't they?) failed to turn up an Echo 70 or Yaesu FT-790. Even used ICOM 490s were unavailable! Ivars Lauzums KC2PX, who runs the PX Shack, placed a call to the Microwave Modules factory in England, wherein another i-f and final board set was located. It would come in on the next British Airways freight flight-hopefully before the contest weekend!

would be run from an SSB Electronics LT-23S driven by the TR-9000. I also located a secondhand IC-502 for 50 MHz, but didn't expect a lot of performance with the 3-Watt output and quarter-wave whip. I wasn't disappointed.

220 MHz rounded out the picture with an ICOM IC-3AT barefoot. I figured on making a few contacts on FM and that was indeed the case, as most big contest stations (and not a few smaller ones) are using 223.50 MHz for their 220 contacts.

Antennas were simple: A 4-element KLM 144-MHz beam using a dipole-driven element and a 23-element F9FT Tonna yagi for 1296 MHz. I selected three pieces of 20-gauge generic antenna mast from Lashen Electronics, our local radio emporium. Mike Crawford WA2VUN helped by fabricating a lightweight antenna foot support made from a 7"-diameter piece of aluminum with a 3" piece of 1-1/4" pipe welded upright. Four holes were punched around the perimeter for stakes to anchor the antenna support, and the 20-gauge masting slipped over this upright piece. A slip ring and guy ropes provided support for the mast at the 10-foot level. My brother Miles, who lives in Kingston, New York, and who is an avid outdoorsman, agreed to come along for moral support (he isn't a ham), as well as to investigate the mountain while I was operating. I located the appropriate USGS maps to aid in plotting distances worked and beam headings. We were set to leave from his house and drive north to Great Sacandaga Lake, where we would camp overnight about six miles from the trailhead. This would allow an early start. Friday came and I was still awaiting news of the shipment from England. Too late! The British Airways flight wouldn't

Readers will remember my trou-



Photo A. The method used to transport the antennas up the mountain. The ripstop nylon bag worked well, as the sharp 1296 elements couldn't poke through. Total pack weight was about 45 pounds. I set about the remainder of the station. The 144-MHz setup was my trusty TR-9000 with its impossible-to-read red LED display and 10 Watts output. The receiver is a bit suspect, so I supplemented it with one of the Microwave Modules rf-switched GaAsFET preamps courtesy of Ivars. 1296




Photo B. The method used to secure the footing of the portable mast arrangement. This saved about 9 pounds from last year's tripod.



Photo C. Hard at work in a pileup (well, for a couple minutes, anyway). The 50-MHz rig is set on the calling frequency of 50.110 to listen for any DX call.

land until 4 p.m. The customs broker estimated it would take about two hours to unload the plane and have everything ready for U.S. Customs agents, which unfortunately would have left an hour earlier at 5 p.m. 432 was out! The silver lining was that my load would be that much lighter.

Saturday afternoon rolled around and I packed the car, departing at 3, an hour into the contest. Much fun was had giving grid squares out on 223.50 MHz FM from the car with my IC-37A. Mike WA2VUN (whose tower you undoubtedly read about last September) was on with a mammoth signal and I was able to track him on 220 FM simplex up the New York Thruway about 30 miles! I also got a big kick out of working W2SZ/1, who must have the strongest 220 signal I've ever heard. I gave them FN21, 32, and 22 during my trip north. After arriving at the campsite, we plotted our strategy for the next day: Early to rise, a quick breakfast, and off to the trailhead. Of course, we hadn't figured on getting to sleep at 11:30 p.m.! The temperature dropped to below 40 degrees and it was extremely chilly when we arose the next morning at 5:30. A quick meal at the local greasy spoon in Northville and we soon found our way to the trailhead, located at the end of a dirt road. The photos tell the story best: After taking a half-hour to load up, we set out on the trail which quickly changed from a two-lane grass road to a cleared-out right-of-way for the power lines to the ranger station and fire tower up top. This is a fairly rugged trail, crossing rocks and streams in several places. Due to the "cut swath" of the right-of-way, substantial erosion had occurred and the footing

was tricky. After about an hour and 15 minutes, we had reached the top and were greeted by brilliant sunshine as well as 15–20 mph winds.

The antenna masts went together quickly, and the footing plate was installed posthaste, as were the various yagis. Several feedlines were connected, the antennas raised, and we were on the air at 10 a.m.-about an hour later than I had planned. (These things never work on schedule anyway!) Activity was thick on 144.200 and I planted myself about 144.180, looking for the folks back home who had been on for an hour already and probably thought I gave up and went home! As you might expect, the first stations worked were the big mountaintop multi-operators, such as W2SZ/1 and W1TKZ in FN32 and FN33, respectively. After working a few locals, I heard Mike WA2VUN calling through the QRM and was able to give him his first contact with FN23 on 144 MHz. While working Mike, I was called by VE2DFO in FN25 off the back of the beam for a new multiplier, then WA2SLY in FN30 and KC2PX in FN20. This was a great location! The weather was excellent, and I can't emphasize that enough: Not a cloud for hundreds of square miles that I could see from the mountaintop (and believe me, I could see for hundreds of square miles!). I also managed to thwart the bad luck on 1296 that had dogged me the past few years: You know-just go to a mountaintop, set up on 23 cm, and it instantly rains. Not this time, although Murphy did nail me on 432 MHz. Stations were pleading with me to go to 70 cm for FN23, and I would have loved to oblige them. Oh,



Photo D. This is how to read a red LED display in bright sunlight.

well—next year, guys. W2SZ/1 actually heard my third harmonic on 432 from two meters and tried to work it! That's how good the path was between us...line of sight.

1296 operation brought six contacts in four grid squares. I sure was popular, and thought of how nice it would have been to have 10-GHz and 902-MHz equipment. 223.50 brought some more interesting QSOs, including W1VD and WA1STO in Connecticut about 100 miles distant using just the IC-3AT. I also worked my own grid on every band via WA2RQC (thanks, Otto and Doug). 50 MHz was a big flop, mostly due to the lack of a good antenna. But I did bag Steve WB2WIK on what had to be one of his more difficult contacts from FN20. Next year, 10 Watts and a three-element beam. Live and learn! My last contacts were with John W1XX, who convinced me to come up the mountain in the first place. I worked them quickly on 6, 2, and 1296 and they were LOUD from Overlook Mountain, especially on 23 cm with a S9 +30 signal. What a location that must have been, and I can't wait to see the score they rang up. I was visited by my stepbrother Peter Peff and his two sons from Bennington during the afternoon, as they came over to check out the climb and watch the festivities as I worked in succession northern Ontario, eastern Pennsylvania, and Cape Cod (FN41) on 2 meters. All too soon it was 2 and Miles was getting antsy, so we struck the set (after a few futile skeds on 1296 with FN43 and 42) with most of the battery power still there. The grand totals for my effort: 60 QSOs and 28 grid squares in about four hours time. Not bad at all! If I had a decent beam on six meters and a 432 station, that total probably would have been over 100 QSOs and 40 grids for the same time interval. Next year: 10-Watt stations on all bands, plus yagis for each band and a second operator. (Maybe even 902 and 10 GHz!) Possibly even an overnight stay if I can arrange it, but I'll still backpack the stuff up to the site as always. What the heck, I could use the exercise.

Now, I just have to come up with something for the January VHF Sweepstakes.... Hmmm, how about cross-country ski portable on 6 and 2 meters from a mountaintop? Now, that would be different!




Photo E. A view from the fire tower looking east. The eastern reaches of the Adirondacks can be seen in the background. The White, Green, Catskill, and Berkshire Mountains were visible from the site.



from page 14

but which the League did not. Since these are French territories, it's not out of bounds to presume they just might happen to know a bit more about the situation than the League. By the time we added up the countries accepted by all of the IARU societies we had 396. Yep, almost 400 bona fide countries.

396 beats the hell out of 325 or whatever the League is buying these days, so starting in January, 1987, we'll have a new DX country award available from 73. The award starts with 100 countries, with stickers for 200, 250, 300, 350, 360, 370, 380, 390...and yes, 396. It's not beyond possibility that there'll be a few more added, bringing us over the 400 mark...I hope so. When it comes to working countries, the more the merrier, so why be stingy?

Yes, we want to see the QSL cards confirming the contacts. Hey, remember that I'm not new to this DX award business-I started the WPX award and a bunch more, so don't screw around with any fake cards. One fake card and your name is mud. I work enough DX so I know what's out there and have many of the cards myself, so I can spot ringers. Please try to remember this whole thing is for fun...and what's the fun if you cheat? In addition to the all-mode award, I'll have special awards for working 100 countries on several modes-two-way RTTY, SSTV, packet, AMTOR, high-speed automated CW, and mobile one way . . . again with stickers for additional countries. That ought to keep you busy. All contacts must be made after 0000 UTC, January 1, 1987. I'm planning on running a picture of the first winner of the award on the cover of 73, so let's see how long it takes. It doesn't take very long for a DXer with the time to whup off a hundred countries-I've done it in a single weekend on SSB. Yes, of course it was during a DX contest, but it still was a big challenge and I made my onehundredth just minutes before the contest ended. Did it all on 20m sideband.

ham station and got to work on DX. It took me a week to get 100 countries, a month for 200, and a year for 300. That's about par unless you haven't much else to do...a situation I haven't enjoyed since I got into publishing 35 years ago. There's nothing like a monthly publishing deadline to keep you busy the rest of your life.

We'll be publishing the scores in 73 so you'll know what you're up against. Is there any reason I can't ask you to send in computer printouts of your award progress along with your cards?

I suppose I shouldn't mention that I'll have stickers for singleband awards, making it possible for you to get up to 396 countries on as many different bands as you want. The minimum award is for one hundred countries per band. That's duck soup on some bands, but a definite hurdle on 160, for instance.

Will the special mode awards encourage DXpeditions to take along RTTY and other special much fun as coloring. Here's where your college course in Map Coloring 202 will stand you in good stead.

How many CBers does it take to hunt elephants? 51. One to carry the guns and 50 for the decoy. That was originally a Polish joke, but I'd rather offend CBers.

Okay?

QSL DESIGN CONTEST

Getting any new project going is usually difficult at best, so I have been hoping we'd not screw up the early customers for our QSLs too badly. Several years ago I converted the garage in our old Pine Street building into a print shop. I put in a couple fair sized presses so I could put out amateur radio books without being a prisoner of a local printer.

"I've done the designs we've used so far, so it's about time for you to take some responsibility. You design our next card."

I had one design with a blue photo of the world taken from space. We were able to print large sheets of these ahead during slack press times. The back of the card had a simple report formwith everything essential for DX-CC credit. It, too, was printed ahead when we had the time to spare. That left only the name and address to be put on the front in black, ganged up 16 at a time. Even when we were busy printing books we were usually able to work in some QSL fronts so orders wouldn't have to wait too long.

The key to keeping QSL prices low is being able to make them in large quantities and to automate as much of the process as possible. By printing two out of the three impressions ahead when the press time was the least expensive we were able to cut costs. By printing them in large sheets instead of one at a time, the way most QSL printers do, again we cut costs.

We set the type on our typesetting system so all we had to do was shoot it into negative form and paste it into the flat, ready to make the printing plate. We'd print the cards 250 at a time, so if someone wanted 500 cards we'd print two cards-1,000 cards meant four at a time. Then, when the printing was dry, we'd cut the cards, box 'em and ship 'em by UPS. We're using the same system again, with the name, call, and address set by our new computer typesetting system. This one even puts the type in the right position on the card, saving a paste-up step-and a few minutes work. We started out with some of the same designs I used several years ago-nice cards. We've been getting lots of great letters from readers who've ordered the cards and like 'em. Despite a heavy work load in our print shop we've been getting the cards out in a surprisingly short time. I've explained to my people that when readers order something by mail they somehow expect it to arrive the next day-so if we want repeat business we'd better give the best service we can. Which brings me to my point-I eventually get around to my point, it's just that I digress a lot. By the way, "a lot" is two words. I don't know how many readers write to me spelling it "alot"-there is no such word. Allot, yes, but that's a different word. Hmmm, another digression! Oh, yes, my point . . . well, it seems to me it's getting way past time for us to have a new

One time when the band conditions were good I set up a new mode gear? I hope so. It'll also keep 'em busy a few more days as they work 10,000 stations on eight bands with six modes per band. Let's see, that's 480,000 contacts. That could take well over a week. If the DXer works two contacts per minute 24 hours a day, it would take 167 days to get donethat's figuring good propagation all the time. But 10,000 won't even begin to peel off the first layer of Japanese DXers, much less get to the U.S. and Europe. Oh well, look on the bright side, if everyone puts a Green QSL in their envelope you'll be able to retire with a half million dollars. Is there a serious shortage of hams who will work 167 days for a half mil? I can just see the DXpeditions sprouting.

To make your DX hunting a little more fun, I've had the 73 art department put together a world DX map which shows the 396 countries. I always thought the old *Radio* magazine DX map was the best I'd ever seen. It was black and white so I could mark the countries with a colored pencil when I worked 'em. I put 'em in pink when I contact 'em and solid red when the QSL arrives. Those confounded maps in color don't let you show what you've contacted as easily. Map pins aren't as

It takes quite a bit of equipment to do this—plate makers, a couple offset presses, a power paper cutter, a folding machine, an inserter, and a stitcher to put in the staples. I bought everything second- to tenth-hand, so my investment was fairly modest for the print shop I put together.

When I sold everything three years ago all the print shop equipment went with it. Fine, that gave me an opportunity to start over and put together a new print shop using brand new equipment, sparing no expense. My WGE print shop (Peterborough Press) has a large four-color sheet-fed offset press for printing full-color brochures and booklets, a four-color web offset for direct-mail letters, an envelope press, plus the usual bindery equipment—a half-million-dollar investment, all told.

I started printing QSL cards many years ago as a way to keep my book presses busy in between major jobs. I explained in my ads that the prices were low because the QSLs did not have priority on press time. It was a way to provide first-class, yet inexpensive cards, priced so we wouldn't lose too much on the deal. They were a great success. WESTOCK:

AEA, ALINCO, AMP SUPPLY CO., ARRL PUBLICATIONS, ASTRON, B & W. BENCHER, BUTTERNUT, CONNECT SYSTEMS, DIAWA, HEIL, HUSTLER, ICOM, KENPRO, KLM, LARSEN, MFJ, MINI PRODUCTS, MIRAGE, MOSLEY, NYE VIKING, SOMMER, SONY, TEN-TEC, TELEX HY-GAIN, TRYLON, WSE DOCKING BOOSTER, YAESU.


Your Dollar will go further in Canada; **Call Today To See How Far!!**

UPS SERVICE TO THE US MARKET

COM-WEST RADIO SYSTEMS

8179 Main Street Vancouver, BC Canada V5X 3L2 (604) 321-1833

> Credit Allowed For Toll Calls -149



ORDER TOLL FREE 1-800-233-2482 WE SHIP WORLDWIDE + HELPFUL, PERSONAL SERVICE

WIRE & CABLE

AN	TENNA	WIRE

	SE	D	1,		U	A
--	----	---	----	--	---	---

Copperweid		9
12 ga.		R
Copperweld	0.10/ft	R
14 ga.		R
Ladder line		R
450 ohm		R
		D

Contraction and A	
913 low loss	
G-213/U (8267)	0.40/ft
G-8/U (8237)	0.32/ft
G-8/U (8214)	0.35/ft
G-8X (9258)	0.19/ft
G-11A/U (8261)	
G-59/U (8241)	0.14/ft
G-58/U (8259)	0.13/ft

Std: (6-22. 2-18) 0.19/ft Hvy: (6-18, 2-16) 0.35/ft

ROTOR CABLE

QUANTITY DISCOUNTS **ON WIRE AND CABLE**

2142

COAX AVAILABLE IN PRECUT LENGTHS WITH CONNECTORS ATTACHED COAXIAL HARNESSES MADE TO YOUR SPECS

-142 Antennas & Towers by

UNR-ROHN, HY-GAIN, KLM, CUSHCRAFT, BUTTERNUT, MOSLEY.

Prices subject to change without notice. Minnesota residents add 6% tax.

Shipping additional except as noted.

rf enterprise. Route No. 7 St. Cloud, Minnesota 56301 MN, AK, DX CALL (218) 765-3254 or (612) 255-0855

"When You Buy, Say 73"

ShackMaster" puts your home station in the palm of your hand. Whether portable, mobile, around the yard or around town you'll be linked through your handheld to your high performance equipment at home. Even call home from any Touch-Tone phone and operate.

Scan the bands, change modes, select antennas, turn gear on and off - all from your Touch-Tone keypad. Check into nets, work skeds, ragchew and DX without being tied down to the shack.

advanced computer controls, inc.

Exchange electronic mailbox messages with your family - like "I'll be late", or "All is OK". Or talk with your family directly through ShackPatch", with you in remote control of your home station. Report traffic accidents or disabled motorists through your home phone while mobile or portable with PersonalPatch."

All the power of your home station (and more) really can follow you anywhere... to find out more about ShackMaster" just write, send us your QSL, or call and talk with us at 408-749-8330.

10816 Northridge Square . Cupertino, CA 95014

(408) 749-8330

-143



73 Amateur Radio • December, 1986 79

QSL card design. I've done the designs we've used so far, so it's about time for you to take some responsibility. You design our next card.

Sigh, I suppose just plain glory and fame aren't enough for you. Crass capitalist that you are, I can see you sitting there thinking big bucks. Look, I already said I'm trying to provide the lowest cost QSL cards I can, so get visions of sugar plums out of your mind. No, what I thought might be nice would be a lousy \$100 prize for the card design I like best—and maybe \$50 for the second best. Let's see what you can do.

Remember, QSL cards have to be a fixed size as required by the post office, so don't get into any poster-sized extravaganzas. The front can be any two colors you like—the back one color. We'll have to print the call and name/ address on the front of the card for economical reasons.

Entries should be in my hands by January 31, 1987 (73 Magazine, QSL Design Contest, WGE Center, Peterborough NH 03458). The quality of the idea is more important than the artwork itself. I've got some superb artists here who can do almost anything. Neatness does count though. Try to rememcall letters get lost on a shack wall.

When I first got into amateur radio every ham not only had QSL cards, they sent QSLs to confirm every new contact—even on 160m. I think someone would have a heart attack these days if they got a QSL for a two-meter repeater contact. That's sad, really, because it's nice to have a chap's card in your hand when you're talking with him—even if it's over a repeater. Cards are a nice way to keep track of friends.

I remember the time twenty years ago when I visited VK6RU in Perth and he pulled my QSL card out of his file-from a contact twenty years before that! Twenty years! I've got to get down and visit Australia again ... that's much too long to stay away. You know, I found an old file of minea detailed log of my African safari and around-the-world trip twenty years ago and all the interesting hams and places I visited. I printed some of it in 73 at the time, but most of it never got into print. Should I dig some out and see if it's still fun to read after twenty years?

Getting back to QSLs, with QSL bureaus, much of the postage curse is eased. If you work DX you have to have cards. If you're into any special modes it's pretty rotten not to QSL. This will be even more critical as my new DX award takes hold, with certificates for working countries on automated high-speed CW, RTTY, packet, SSTV, and so on. read anything wrong, will you really expect us to make a new batch for nothing? We try to check and recheck, but that won't help if you've made a mess on your order blank.

Now, let's see what you can come up with for a new 73 QSL design.

SOMETHING YOU CAN DO!

Many of you are frustrated about the dwindling number of newcomers to our hobby and have been asking what you can do personally to help the situation.

Our most serious loss has been in the number of youngsters entering the hobby—it's dropped from about 75% to under 15%. Indeed, this loss of youngsters accounts a good deal for the catastrophic drop in new hams we've experienced over the last twenty years.

If we want to get kids interested in hamming we have to reach them—through school radio clubs—and through ham magazines in school libraries. You and your local ham club can sponsor a school radio club and help it get started. Getting a ham magazine into the school library is something you can do personally—a way to help pay your dues to your 73, which will be running a Novice/Technician license study course? Sure, I loaded the question, but I didn't exaggerate much and you know it.

If you'll sponsor a subscription to 73 for a local school library, I'll go part way with you—making it available at less than our cost— \$15 per year in the U.S. That's a 40% discount from the regular \$25 subscription price! Here's your chance to get an interesting ham magazine out where the kids will have a chance to read it. This could make it much easier to get school radio clubs going.

I'll do my bit in 73 with plenty of simple construction projects to get 'em started building—articles on every new aspect of our hobby—and a simple technical homestudy course in electronics.

For the cost of a dinner you can be a local hero—and your gift just might help some youngster get into amateur radio—and then into electronics or communications as a career. You won't find a cheaper way to have a profound effect on young lives—or to help your hobby.

Amateur radio has provided you with a lot of fun over the years isn't it time you started helping us attract youngsters in repayment?

ber to put your own name/address on your entry.

Another card I came up with a few years ago had the call in as large letters as possible the idea being that when hams put your card on their wall it will stand out from all the others. It's a real kick when you see a picture of a DX station and there is your card! The normal small

One more thing—if you order QSLs from us please be very careful in writing your name, call, and address. If you scribble and we hobby, so to speak.

While I admit to a slight bias in this, let's look at it practically—if you were going to try and get some kids interested in amateur radio, which ham magazine would you give them to read? Would it be QST, with its acres of activity reports? CQ with contest news? HR with articles on how to build a 10band all-mode transceiver? Or Please send me the name and address of the school you wish to endow with a subscription to 73 and I'll see they get it with a note that it is a gift from you. At \$15 a year, we lose a little money on each subscription, so we're backing you the best we can...without going broke in the process—which would benefit no one.



XMASTIME AWARD DEC 1-31

The Hen House Gang will be sending out the Christmastime Bethlehem and Santa Award during the month of December. Operation is on 10m, 20m, 40m, and Novice CW. For the Santa envelope and fold-up card, send a firstclass stamp only; envelopes will be provided. For more information, write to the club president, Robert J. O'Neil W1FHP, Hard Hill Road, Bethlehem CT 06751.

FARIBAULT MN DEC 6

The annual Handi-Ham Winter Hamfest will be held on December 6 at the Eagles Club in Faribault, Minnesota. Registration begins at 9 a.m. Talk-in on .19/.79. For more information, contact Don Franz WØFIT, 1114 Frank Avenue, Albert Lea MN 56007.

HAZEL PARK MI DEC 7

The Hazel Park ARC will hold its 21st annual Swap and Shop on December 7 at the Hazel Park High School, 23400 Hughes. North of 9-Mile, west of Dequinder. General admission is \$2 in advance, \$3 at the door. Children under 11 free. Tables \$1 per foot. Talk-in from the 9-Mile and I-75 area on 146.52. For tickets and table reservations, write to HPARC, PO Box 368, Hazel Park MI 48030.

LYNCHBURG 200TH DEC 13

The Piedmont ARA will operate special-event station AA4UM on December 13 from 8 a.m. to 8 p.m. to celebrate the 200th birthday of the city of Lynchburg, Virginia. From 8 a.m. until noon the frequency will be 3.855, and from noon until 8 p.m. it will be 14.302. For a commemorative certificate, send QSL and an SASE to Piedmont ARA, PO Box 11362, Lynchburg VA 24506.

CLARK COUNTY EVENT DEC 13-14

The Clark County ARC of Bethlehem, Indiana, will operate W9WWI/9 from 1700 to 0300 UTC on December 13 and from 1300 to 2000 UTC on December 14. Frequencies: 3.905, 7.240, 14.290, 21.365, and 146.25/.85. For a certificate, send a large SASE to CCARC, Box 532, Jeffersonville IN 47131.

CHRISTMAS TOY TEST DEC 27

The Plano Amateur Radio Klub will operate special-event station WQ5S— "Christmas Toy Test"—from Plano in Collin County, Texas, beginning at 1600 UTC on December 27 and ending 24 hours later. The idea behind this event is to give "new Christmas toy" owners an opportunity to try out their rigs/accessories. Look for station operation on the following bands: the center of the Novice bands \pm QRM; the lower 25 kHz of the General phone bands \pm QRM; and 146.52, 52.525, and 29.600 MHz FM, along with 144.200 SSB. QSL via Brad Fuller WQ5S, Rte. 11, Box 24, McKinney TX 75069.

MICHIGAN 150TH JAN 25

The Oakland County ARS will operate W8TNO on January 25, from 1600 to 0000 UTC, to celebrate the 150th anniversary of the state of Michigan. Operation will be on 20 to 80 meters SSB and CW. Suggested frequencies are 14.270, 7.270, 3.870; CW—7.130 and 3.730. For a special certificate, send a 9 x 12 SASE to W8TNO.



Grand Prize: Yaesu's FT-767GX Multi-mode HF/VHF/UHF transceiver

It's everywhere! Yaesu's hot new FT-767GX is an all-mode, all-band HF transceiver and a sophisticated VHF/UHF

multimode and a general-coverage receiver...all in one package. Standard equipment includes a built-in automatic antenna tuner for the HF bands, a digital power-out and swr meter, an electronic keyer, ten memories that store frequency, mode, and CTCSS info, full QSK CW, i-f shift, an i-f notch filter, and two vfos. It all adds up to the most versatile radio you'll ever own.

This amazing radio can be yours! Just send in the attached entry card or the coupon below . . . and start watching for the letter that says YOU'VE WON!

73 gives you all-band coverage: Every mode, every month. Check the YES box on your entry and receive 73 at a special price—just \$19.97 for 12 months; you'll save 43% off the regular cover price!

(No Purchase Necessary)

1. On an official entry form of a 3° x 5° piece of paper, hand print your name, address, and rip code. Enter as often as you wish, but mail each entry separately to 73's Megaband Sweepstakes. Circulation Department, 70 Rte, 202 North, Peterborough, NH 03458. Entries must be received no later than December 31, 1986. The drawing will be held by January 31, 1987. All entries become the property of 73 Amsteur Radio, which reserves the right to print the name and address of the winner.

2. Winner will be selected in a random drawing from among all entries received, under the supervision of the publisher of 73 Amateur Radio, whose decision will be final. Only one prize will be awarded in this Sweepstakes. Winner will be notified by mail and may be required to execute an affidavit of eligibility and release. Odds of winning will depend on number of entries received. The publisher of 73 Amateur Radio will arrange delivery of prize. Taxes are the responsibility of the winner. Any manufacturer's warranties will apply, but the publisher makes no warranties with regard to any prizes. Prize is not transferable. No substitution for prize.

3. Sweepstakes open to all residents of the U.S., it's territories and possessions, who are at least 18 years old, except employees (and their families) of the publisher of 73 Amateur Radio, its affiliates, and its advertising and promotion agencies and Yaesu USA. Void where prohibited or restricted by law.

4. For the winner's name, send a stamped, self-addressed envelope to 73 Ainsteur Radio, Circulation Department, 70 Rte. 202 North, Peterborough, NH 03458.

Enter me in Sweepstakes a scription to 73 the term check	nd start n Amateur R	ny sub-	Mail to: 73's Megaband Sweepstakes Circulation Dept. 70 Rte. 202 North Peterborough, NH 03458
□ One year for \$19.	97 🗆 Two	years for \$34.	97
Check Enclosed	MC 🗆	VISA 🗆	AE 🗆
Card#	F	xp. Date	
No, I do not wish to sul Sweepstakes. Name	oscribe now, but p	lease enter my nai	me in the 73 Amateur Radio
Address			
City	State	7	Zip
Offer valid only in the U.S., its terr	itories and possessions.	Please allow 4-8 weeks	s for delivery of first issue. 76D6S



NOTES FROM FN42


As the holidays approach, greetings fill the air: Merry Christmas! Happy New Year! Happy Chanukah! And to those of you who celebrate these events on December 25th, January 1, and December 27th, respectively, we of 73 Amateur Radio wish you much merriment, happiness, and reasons to be thankful. Since this is "73 International," we also extend best wishes for Chanukah to Israel, for Ethiopian Christmas (January 7), Boxing Day (December 26, Canada and Great Britain), Happy New Year's Holiday to Scotland (Jan. 2), Happy Year of the Rabbit to China (year 4624, Jan. 29), and Happy Independence Day to Bahrain (Dec. 16), Burma (Jan. 4), and Nauru (Jan. 31). Apologies to any whose nation has a major holiday not listed here; we could only do our best. When you work 4X or 4Z, ET, VE, G, B, A9, XZ, or C2 on or near the appropriate days, send your best wishes, too. Be the first non-Bahraini to send special greetings for December 16...you'll probably be given the keys to Manama-and maybe a temporary license to operate, and A92BW will have to take back his words, "There is absolutely no chance of visitors obtaining a license " Stranger things have happened as results of friendly, thoughtful geetings.

must be screened competently. Des Clarke VK3DES, State Secretary, has taken on the task. Requests must go to him in the VK3 Division office by each Thursday; if approved they are aired Sunday, and any interested listener can contact him and receive the phone number of the person who placed the ad.

The Sunday broadcast is transmitted over several bands simultaneously and thus covers much of Australia, New Zealand, and some Pacific islands (propagation permitting).

TRAINS AND AMATEURS

I did not realize how popular amateur radio was with railway workers or enthusiasts until the feedback started after my column on "VK5 Amateurs Go Rail Mobile" [73 International, March and April, 1986]. I received many letters from various countries and, from Heinze DJ3UN, even an international callbook of amateurs belonging to FIRAC (Federation Internationale des Radioamateurs-Cheminots). So: here is more on the subject, from Graham Horlin-Smith VK5AQZ, J150/Amateur Radio Celebration's coordinator.



The Wallaroo whistle-stop ops. From the left: Doug VK5NIY, John VK5BL, Andy VK5NTT, Wally VK5NWA, Norm VK5HL, and Lloyd VK5LL. "Wallaroo" is the aboriginal word for . . . well, discreetly ask the next Aussie you meet. (Photo by VK5NTT)



It isn't too late to wish a happy 80th anniversary of its sovereignty to Liechtenstein, either...see news about HB0 below.



AUSTRALIA

J. E. Joyce VK3YJ 44 Wren Street Altona 3018 Victoria Australia

FOR SALE-OR WANTED

The DOC has approved VK3's proposed advertising of amateur radio equipment for sale or wanted on the weekly WIA Sunday broadcasts. VK3 now joins VK5 and VK6, which have similar activity. It will be strictly controlled: no prices to be used, and all adverts

WHISTLE STOPS WITH AMATEUR RADIO

VK5JSA's most recent activity has been to work from the Jubilee Industry Trade Train, which enjoyed a three-month successful run, presenting amateur radio and news of South Australia's Jubilee Year to community groups, amateurs throughout Australia, and the lucky DX stations that were able to catch it.

The travelling showplace consisted of nine diesel-hauled modern carriages including (1) a VIP entertainment car, (2) a powerequipped carriage to supply the total requirements of the train at 20 different whistle stops, plus a week at the beginning and in Adelaide at the end, and (3) a Communications Centre breakvan (15' x 9') at the end of Carriage Seven (home for the VK5JSA S.A. radio amateur volunteers for the threemonth trip), with space for static displays of amateur radio materials, HF and 2-metre stations, two operators, and a stream of visitors.

Russell VK5KAK, Geoff VK5PXK, and Ron VK5ARC, Noarlunga Centre amateurs. (Photo by Graham VK5AQZ)

Among a distinguished group of volunteers and workers were several whose solo efforts are worth a mention. Jack VK5FV was our Man Friday who slipped out of Adelaide to activate the station at Lameroo (with Les VK5LH) and at Burra. Terry VK5ATN looked after Balaklava and Riverton. The displays were professionally accomplished by Peter Koen (the display engineer of the Trans Australian, "Live Across The Nullarbor"). And at each whistle stop a team of fresh, local amateurs took over VK5JSA/Portable, which resembled a sort of radio marathon across VK5-land (which is 1-1/2 Texas' size).

Activating VK5JSA at each stop meant installing a pre-set fiveband trapped vertical, which was clamped to an external passenger handrail and swung outwards, allowing about a two-foot clearance from the train. The use of the 2metre rig depended on the proximity of the nearest repeater.

•Over 5,000 contacts were

logged, with a high percentage of Jubilee 150 QSLs confirming the Trade Train contact.

 Propagation limitations made contacts on 20, 15, and 10 metres difficult—as did some operating locations.

•VK5JSA was well received nightly on 80 metres by Australian stations calling in, and the J150 nets were further boosted whenever the Trade Train appeared on the net frequency.

•The three-month program for VK5JSA enabled stations to catch the train and collect points for the Jubilee 150 Award, with VK5JSA and VK5 contacts. As of July 1st, the Jubilee callsign changed to V15JSA, and DX stations were invited to qualify for the award as follows: one contact with V15JSA or five with V15s for the Bronze Award, one with V15JSA plus five with V15s for the Silver Award, and, for the Gold Award, by meeting the qualifications published (or to be published) in American amateur radio magazines.

82 73 Amateur Radio • December, 1986





The RC-85 Repeater Controller ... the affordable controller for any repeater.

The RC-85 controller offers the high tech basics of repeater control. Of course, much of what we consider the "basics" aren't found anywhere else, at any price. Remote programming lets you configure the operating characteristics of your repeater, and change them at any time – without a trip to the hill. Non-volatile memory remembers your parameters, even after a power loss.

Synthesized speech makes it easy for users to interact with the repeater. Commands are acknowledged, and information is available to users, through remotely programmable ID, tail, and bulletin board messages. And since your repeater talks, it's friendly and fun to use.

The patch includes ten emergency autodial numbers, and 190 user loadable autodial slots. With toll restrict, "cover tone", and more.

The remote base capability lets you connect a transceiver to your repeater, for remotely commanded linking to other repeaters and simplex channels. With full frequency control! Frequency agile linking is invaluable in public service communications.

There's even more ... a talking s-meter so users can check how well they're getting into the repeater, a site alarm for security, remote control logic outputs for controlling other equipment at the site.

There's never been a better time to upgrade your repeater system with ACC's products, unmatched in the industry in quality, sophistication, and performance. With well written, illustrated, easy to read manuals, training tapes, and telephone support.

Please call or write now for the rest of the story on all our repeater products, including controllers, digital voice storage units, and other Touch-Tone control products.

You'll be GLAD you did.



C advanced computer sa controls, inc. -1

2356 Walsh Avenue Santa Clara, CA 95051

(408) 727-3330



"When You Buy, Say 73"

NOTE: Australian and DX recipients of J150 Awards have been made "Honorary VK5s" to assist other DX stations to qualify for the award. (Certificated stations are worth 15, 30, or 50 points, plus band points, for triple-certificate holders, towards the 150 points needed for the very popular South Australian Award.)

There now is a rumor that we might even put V15JSA on board a Formula 1 racing car in this month's [October] "Grand Prix," from the Adelaide circuit!

AUSSIE YLs

Without doubt, two ladies stand out as amateur radio pioneers, particularly within VK.

The first was Mrs. Florence McKenzie VK2FV, first licensed as 2GA in 1921. "Mrs. Mac" was known to countless thousands of American and other Allied servicemen during WWII due to the Morse code lessons she gave in Sydney (VK2) during that trying period. A Silent Key since 1982, her memory is perpetuated by The Florence McKenzie Award instigated by the ladies of ALARA (Australian Ladies' Amateur Radio Association).

The second OOT/YL is Austine VK3YL, the first YL into the Royal Australian Airforce Reserves and the only Australian YL to achieve the DXCC honor roll. She also is remembered for performing a similar service as CW instructor, but in Melbourne (VK3). She is the oldest registered member of the WIA, with more than 54 years of continuous membership. Of latter days, two ladies come to mind as outstanding contributors to our hobby, Heather VK2HD and Jenny VK5ANW. VK2HD is a regular net controller on 14.220 at 0600 UTC, and was recently appointed as a director of the YASME Foundation managing board. Jenny is the State Representative of, and Australian Secretary of, ALARA, and also is State Secretary of the WIA. In a future column I will tell you more about ALARA, which is worldwide with a membership of around 200. Meanwhile, if you are interested in joining, write the ALARA Treasurer, PO Box 4, Middle Brighton, Australia 3186; listen in to members of YL clubs around the world meeting on the sixth of each month, on the hour (with 0400 UTC and on being most popular): Phone: 3.588, 14.288, 21.188, 21.388, 28.588, 28.688 CW: 3.530, 14.058, 21.058, 21.133, 28.058, 28.133.



BRAZIL

Gerson Rissin PY1APS/PY7APS PO Box 12178, Copacabana 20000 Rio de Janeiro, RJ Brazil

Carlos Vianna Carneiro PYICC Afonso Pena, 49/701 20270 Rio de Janeiro Brazil

TRINDADE ISLAND

Trindade Island, Fernando de Noronha, and St. Peter & St. Paul Rocks are three rare spots that belong to Brazil, but due to their distances from the coast they count as separate countries for the DXCC award. So every DXpedition to those islands is an eagerly anticipated event. Each time, many friends are able to work a new one or sometimes a new country on a particular band or mode. It was the same during the last DXpedition to Trindade Island.

The Brazilian navy supplies the island every two months and usu-

-

ally authorizes the trip of one or two amateurs. This time, Claudio PY1DFF and Ric PY1VOY were ready to go after making a few arrangements. First they got a four-band vertical antenna, model DXV-4, from Electril, two more verticals for 20 and 15 metres, and a longwire for 80 and 160.

After five days, the ship finally arrived off Trindade Island. Immediately, the ship commander ordered the helicopter to land the people and equipment. The DX team decided to stay in the Meteorological Station, and within 15 minutes the DXV-4 was up and ready.

After the very first QSO, the pileup was tremendous, and the operators took turns operating during the entire day in spite of poor propagation on the high bands. At night the conditions were excellent for Europe, Asia, and North America on the 7-MHz band. During the split-time operation on 7.001, the pileup was very strong between 7.003 and 7.010. At 0700 UTC in the ZL2AAG net, it is possible to work many Pacificarea stations.

After 16 hours, 1,285 stations



Dulce PY1BUL receives GPCW winner's trophy from GPCW manager, PY1JN.

were worked, most of them on 40. (QSL information: PO Box 90415, 25600 Petropolis, RJ, Brazil.)

PY1DFF/PY0T and PY1VOY/ PY0 are grateful to the Brazilian Navy and the commander of the Gracia Aranha for making their DXpedition possible.


de PY1APS/PY7APS

WORLD'S 1ST EHSC YL

Several CW high-speed clubs exist, like the famous FOC (Finest Operators Club), like TOPS, and like the HSC series: High Speed Club, Very High Speed Club (VHSC), Super High Speed Club (SHSC), and Extremely High Speed Club (EHSC). Membership in each requires a 30-minute operating period (normal conversation) receiving and sending at 25 to 30 wpm for the first category, 40 wpm for the second, 50 wpm for the third, and 60 wpm for the EH-SC level. No computers, decodifiers, or keyboards are allowed during any operating. Five HSC members must QSL the candidate for HSC membership, four VHSC QSLs are needed for that level, three for SHSC candidates, and two sponsors are required for EHSC. Brazilian YL Dulce PY1BUL became the 1,370th member of HSC, the 213th of VHSC-and the 3rd YL in the world-the 88th of SHSC (and the second YL), and member #46 and the first YL member of EHSC. Hers is also the first Brazilian station to earn that honor! If you would like to chat with Dulce, you may do so in English, French, German, Italian, Portuguese, or Spanish! We are proud of our PY1BUL! And according to her, pretty soon we will have another Brazilian EHSC member-Alex PR7PO. (He and Harold PY1ZAE are the only active Brazilian members of the FOC at this time.)



The DXpedition team: Claudio (left) and Ric.



Trindade Island.

THE BARGAIN SHEET **ALWAYS THE BEST DEALS!**

.0

 ALLSOP 51 4 DISK FILE 51 4 DISK FILE 60XL 51 4 DISK FILE 60XL 51 4 DISK FILE 10 51 4 DISK FILE 10-3PK 35 DISK FILE 30 3.5 DISK FILE 30 XL 	\$9.72 MD 1 \$11.02 MD 2 \$3.22 MF 1DD \$8.42 MF 2DD \$9.07 \$10.37	\$11.75 VM 3102VG 12" HI RES \$14.95 GREEN COMPOSITE \$24.70 VM 3102VA 12" HI RES \$29.95 AMBER COMPOSITE VM 3101VG 12" GREEN COMPOSITE	\$103.35 \$109.85 \$83.85
			P
TEAK ROLL TOP #456 5.25 (110) \$35.72 PAPER 9 1 2×11 #20 1000 CS \$14.95 9 1 2×11 #20 2500 SH \$26.95 GREENBAR 1PT 3500 SH \$37.95 AVERY 4166 CONT INDEX CD 3×5 (500) \$6.47	ANCHOR AUTOMATION SIGNAL MODEMS SM 1 LIGHTNING 24 \$389.35 SM 11 EXPRESS \$289.35 SM 3 ERROR FREE \$129.35 SM 5 SECURE 12 \$324.35	M1509 DOT MATRIX \$399.00 HR 35 LETTER QUALITY \$681.85 2024L DOT MATRIX \$841.75 TWINWRITER 5 \$841.75 HR 10 LETTER QUALITY \$249.00 M1109 DOT MATRIX \$224.25 CF 100 CUT SHEET FEEDER \$194.35 CF 300 CUT SHEET FEEDER \$194.35 CF 150 CUT SHEET FEEDER \$194.35	
4146 ADDRESS LBL 4×17 16 (1000) \$6.47 4162 CLEAR LABELS 3 1 2×15 16 \$10.20 4144 3 UP2 1 2×15 16 (3000) \$9.17 4143 2 UP 4×15 16 (3000) \$8.52 4145 3 1 2×15 16 (1000) \$4.74 4170 LIST & MAIL \$38.97	ANCHOR VM 2 VOLKSMINI \$129.35 VM 6420 VOLKS 6420 \$129.35 VM 6470 VOLKS 6470 \$129.35 VM 12 VOLKSMODEM 12 \$194.35 VM 1 VOLKSMODEM 12 \$51.96 F & J CABLE \$25.97 ALL OTHER CABLES \$8.42	TF 150 TRACTOR FEED \$109.85 TF 100 TRACTOR FEED \$109.85 TF 300 TRACTOR FEED \$109.85 KB 50 KEYBOARD 50 \$143.00 KB 100 KEYBOARD 150 \$194.35 SF 30 SHEET FEED \$91.00 SRL 14 \$29.22 IFI 232 INTERFACE \$32.47 LQ 100 FONT BOARD \$48.72 LQ 200 FONT BOARD \$64.97	
4165 COMPUTER PAPER (250) \$3.89	JRGE PROTECTION	SF 40 SHEET FEED \$96.85 • SF 200 SHEET FEED \$259.36 3010 LIFT OFF TAPE \$6.95 7010 LIFT OFF TAPE HB \$6.95	

0	4167 POST CARDS (250) \$7.77 COMTECH CT 100 P A-B SWITCH BOX \$51.96 CT 100 S A-B SWITCH BOX \$51.96 CT 312 PARALLEL CABLE 6' \$19.47 CT 329 SERIAL COPY \$15.60 PRINT STANDS CURTIS PS 1 \$14.95 ALLSOP PS 1 \$12.97	CURITS	7010 LIFT OFF TAPE HR \$6.95 7020 CORRECTABLE \$3.22 7021 MULTI STRIKE \$3.79 7022 ONE TIME CARBON \$2.98 7030 MULTI STRIKE \$12.31 8020 FABRIC \$3.22 8030 FABRIC TWINWRITER \$18.82 9010 FABRIC RIBBON \$2.76 9020 2024L \$6.44 9030 FABRIC RIBBON \$7.95 9040 RIBBON \$8.95	
0	SYSTEM STANDS CURTIS SS 3 SYSTEM STAND \$19.47 THOMSON 1214 SWIVEL BASE \$19.50 BOARD PRODUCTS VIDEO 7 VEGA EGA \$385	CM 36382 14" RGB \$356.85 CM 31481 12" RGB COMPOSITE \$291.85 CM 36512 14" RGB	NX 10 DOT MATRIX \$CALL!	
	MONOGRAPHIC MGA MONOGRAPHIC PLUS	\$162.47 \$194.97 WM 3107IG 12" GREEN MONOCHROME VM 3102IA 12" AMBER MONOCHROME	DOT MATRIX \$492.32 \$129.35 SP 15 WIDE CARRIDGE DOT MATRIX \$582.08 \$109.85	0
7		For orders call Toll Free! 1-800-843-6700 Ask for extension "M"	The Information Hot Line 1-603-668-7926 For questions & other items	-99
	FOR ORDERS E	200-A Perimeter Rd., De	pt. M, Manchester, NH 03103	
	NAMEADDRESS	SIGNATURE	PHONE PHONE M C VISA EXPIRATION DATE	



Jeff Maynard G4EJA 32 Waldorf Heights Hawley Hill Camberley GU17 9JQ England

The involvement that the RSGB (Radio Society of Great Britain) has in the affairs of amateur radio in the UK never ceases to amaze me. Not that I would like any 73 subscribers to read anything derogatory into that remark. The RSGB does a very good job and represents UK amateurs very, very well. Witness just two recent RSGB successes—the opening of 50 MHz and the opening of Morse on the air to Class B (VHF only) operation.

No, what amazes me is the extent to which RSGB is involved with all aspects of amateur radio-technical, regulatory, operating, awards, representation on official bodies, and many more. Among RSGB's specific activities: rally organization, specialevent callsign allocation, publication of Rad Com, slow Morse transmissions, beacons and repeaters, GB2RS news broadcasts, film and tape library, QSL Bureau, reciprocal licensing, equipment insurance, intruder watch, and propagation studies.

continuing two-way flow of information, ideas, and opinions. Some 20 Regional Representatives interface between the Council and more than 100 Area Representatives. Their areas of responsibility may be as large geographically as northern Scotland or as large numerically as Greater London. The area representatives look after smaller geographic areas containing up to 20 or so different local radio clubs; they are the ones who best know and understand views at the grass-roots level, often being current or past officers of a local club.

A significant element of the work of the society is entrusted to its 16 standing committees and its management group. These are on: Education, Electromagnetic Compatibility, Finance and Staff, Exhibition and Rally, HF, HF Contests, IARU, Licensing Advisory, Membership and Representation, Microwave, Propagation Studies, Raynet, Repeater Management, Technical and Publications, VHF, and VHF Contests. Attached to the committees are a number of Honorary Officers charged with coordinating or managing particular aspects of the society's work.

All of these posts are voluntary, of course, as are the society's representatives on seven British Standards Institute committees and five CCIR study groups. It is the continuing desire of so many to offer their time and energy to help the society achieve its objectives that is in no small part responsible for the excellent state of and high regard for amateur radio in the UK. quency restrictions as per stipulations in the contestant's license. •80, 40, 20, 15, 10 meters; contact may be made with the same station once in each band.

 Exchange: Complete RST report and contact number in three or more digits—e.g., if VU2ABC is your first contact, your report would be 599001; if VU2XYZ is your 20th contact, your report would be 559020.

•Entry classes: A for VU2s with Grade 1 license; B for VU2s with Grade 2 license; no designation for all non-VU2 hams.

•Points: For VU2s, complete contacts, Asia, including India, 1 point; Europe, Africa, Australia, 2; North and South America, 3. For DX stations, Asian, 1 point for every VU2 contact; 2 points for European, African, and Australian stations; 3 points for stations in North and South America.

Entries must be postmarked January 15, 1987 or before, and addressed to The Convenor, Garden City Contest 1986, Bangalore Amateur Radio Club, PO Box 5053, Bangalore 560001, India.

Winning certificates will be awarded the three top scorers in each class; all contestants submitting logs will receive certificates of participation, also (n-1)th place winner will be awarded in each group (where n is the total number of entries received). Rulings of the contest committee (nominated members of BARC and VITM) will be binding and final; contest not open to employees of the National Council of Science Museums or BARC members who receive, scrutinize, and evaluate entries, and recommend the awards.

now, Swiss operators have determined amateur activity in the country and could change their HB9 calls into HB0 calls when visiting. One result was that as many as 200 HB0 stations were on the air during a single weekend. From now on, all non-Liechtensteiners must put HB0 in front of their own callsigns.

There are 11 resident operators in Liechtenstein, five with shortwave licenses, and they are active on all bands. There is a club station (HBØFL—the FL standing for Furstentum Liechtenstein), a repeater has been set up, and LARA has established the 1.Liechtenstein Award. "We like QSLing and enjoy DXing as well as rag-chewing. For us it's always a pleasure to talk to Americans and we hope to meet as many operators [from there] as possible."

Thanks to George Baustert AA4VB, VP, Florida Westcoast DX Ring, for this information.



NEW ZEALAND

D. J. (Des) Chapman ZL2VR

All of this is in addition to the general promotion of amateur radio as envisioned by the society's objectives (my paraphrasing):

To promote the general advancement of the science and practice of radio communications.
To facilitate the exchange of ideas and information on the subjects amongst members and others.

 To obtain the maximum freedom of action for amateurs consistent with safeguarding the interests of all concerned.

The affairs of the society are organized and directed by its Council, chaired by the president and including the immediate past president, the executive vicepresident (who becomes president in the following year), the "Honorary Treasurer" (responsible for the all-important funds), and up to 15 members elected annually by postal balloting amongst all voting members of the society.

A society like the RSGB exists both to serve and be served by its members. This necessitates a



Ajitaprasad Ramesh VU2RAH/W7 1025 E. Orange, G25A Tempe AZ 85281

GARDEN CITY CONTEST

The Bangalore Amateur Radio Club (BARC) and the Vivesvaraya Industrial & Technical Museum (Bangalore) announce the 1986 Garden City Contest on CW (between 1200 UTC Saturday, December 13 and 1200 UTC Sunday, December 14) and phone (1200 UTC Saturday, December 20 and 1200 UTC Sunday, December 21).

 There is no entry fee. Open to all licensed amateurs worldwide; single operator only, power and freFor further information, write VU2RAH/W7 at above Arizona address or phone him at (602)-921-0145.



LIECHTENSTEIN

Guenther Erich Holzknecht HBØCZS, Secretary Liechtenstein Amateur Radio Association PO Box 103, FL-9493 Mauren Principality of Liechtenstein

The Liechtenstein Amateur Radio Association (LARA) has been formed for the hams and SWLs of the Principality, and IARU membership has been applied for. Until 459 Kennedy Road Napier New Zealand

I have been absent from these pages since June holidaying in the U.S. and Canada. We are very lucky people, belonging to such an international fraternity as amateur radio. Everywhere I went I was immediately among friends. The hospitality was overwhelming.

I have many happy and memorable times to look back on, from the Irish KA6 I worked pedestrian mobile in Victoria, B.C., who was sure he knew me (he reads this column-at least I have one reader!), the Hamfest group at Jackson's Mill, West Virginia, the Prince Edward Island gang and the breakfast meeting, the Amsterdam [New York] stopover with a ham family (Mum, Dad, and all three daughters are hams) and the visit they took me on to the Antique Wireless Association Museum where I met the curator, Bruce W2ICE, and all the others I met for an "eyeball" or on-air QSO. I even visited the Doghouse Restaurant in Seattle, where a back room is reserved for ham operators to have their lunch away

86 73 Amateur Radio • December, 1986

AFFORDABLE PACKET RADIO FROM MFJ MFJ's TAPR TNC 2 clone in a new cabinet with added features...for an incredible \$139.95!



***139**⁹⁵

Join the exciting packet radio revolution and enjoy error-free communication...for an incredible \$139.95! MFJ brings together efficient manufacturing and TAPR's (Tucson Amateur Packet Radio) leading edge

technology to bring you top quality and affordable packet radio.

You get MFJ's highly acclaimed clone of the industry standard TAPR TNC 2. Its in a new cabinet and includes a TTL serial port and an easily replaceable lithium battery for memory back-up.

All you need is your rig, home computer with a RS-232 serial port and a terminal program. If you have a Commodore 64, 128, or VIC-20 you can use MFJ's optional Starter Pack to get on the air immediately.

Here are MFJ's latest and hottest products for improving your station's performance.





The MFJ-484B "GRANDMASTER" Memory Keyer is THE choice of CW contesters. Why? Because it's so easy to use it's second nature...you don't have to remember how to use complex commands...and it has all the features you'll ever need for easy CW.

Features like these... you can store up to twelve 25 character messages that you can combine and send at whatever speed you want, you can repeat any message continuously or pause between repeats, you can change or insert into a playing message by simply sending and much more.

2 KW COAX SWITCHES Instantly select any

antenna or rig by turning a knob. Organizes coax cables and eliminates plugging and unplugging. Unused terminals are grounded to protect

your equipment for stray RF, static and lightning. 2 KW PEP, 1 KW CW. For 50 to 75 ohm. Negligible loss, SWR, and crosstalk gives high performance SO-239s. Convenient desk or wall mounting **MFJ-1702, \$19.95. 2 positions.** Cast aluminum cavity construction gives excellent performance up to 500 MHz with better than 60 dB isolation at 450 MHz. Heavy duty, low loss switch has less than 20 milliohm contact resistance. less than 0.2 dB loss and SWR below 1:1.2.2 x 2½ x 1 inches. **MFJ-1701, \$29.95. 6 positions.** White markable surface for recording ant. positions. 8½ x 1½ x 3 in.

MFJ-1702 \$19.95

\$29.95 MFJ-1701



-1701 MFJ-949C \$149.95



MFJ's best 300 watt tuner is now even better! The MFJ-949C all-in-one Deluxe Versa Tuner II gives you a tuner, cross-needle SWR/Wattmeter, dummy load, antenna switch and balun in a new compact cabinet. You get quality conveniences and a clutter-free shack at a super price.

A new cross-needle SWR/Wattmeter gives you SWR, forward and reflected power—all at a single glance. SWR is automatically computed with no controls to set. Has 30 and 300 watt scale.

Run up to 300 watts RF output—and match coax, balanced lines or random wires from 1.8 thru 30 MHz. Tune out SWR on dipoles, vees, long wires, verticals, whips, beams/quads. 10x3x7 in.

You get interfacing cable, terminal software on tape or disk and complete instructions ... everything you need to get on packet radio. Order MFJ-1282 (disk) or MFJ-1283 (tape), \$19.95 each.

Unlike machine specific TNC's you never have to worry about your MFJ-1270 becoming obsolete because you change computers or because packet radio standards change. You can use any computer with an RS-232 serial port and an appropriate terminal program. If packet radio standards change, software updates will be made available as TAPR releases them.

Also speeds in excess of 56K bauds are possible with a suitable external modem! Try that with a machine specific TNC or one without hardware HDLC as higher speeds come into widespred use.

You can also use the MFJ-1270 as an excellent but inexpensive digipeater. You can use 12 VDC for portable operation or 110 VAC for fixed station operation.

It features AX.25 Level 2 Version 2 software, hardware HDLC for full duplex, true Data Carrier Detect for HF, 16K RAM, simple operation plus more.

Help make history! Join the packet radio revolution now and help spread this exciting network throughout the world. Order the top quality and affordable MFJ-1270 today.

and model merer

The MFJ-484B is RF proof, sends 8-50 WPM and measures just 8x2x6 inches. It uses 12 to 15 VDC or 110 VAC with MFJ-1312, \$9.95.

HF SWR/WATTMETER

MFJ-816 \$29.95

Want minimum SWR to maximize your antenna performance?



The MFJ-816 is our smallest -4½x2¼x3 inches-(and most affordable) SWR/Wattmeter that lets you read SWR, forward and reflected power (30/300 watt scales) from 1.8 to 30 MHz. Uses toroidal current pickup for uniform sensitivity.

CROSS-NEEDLE SWR/WATT METER MFJ-815 \$59.95

MFJ's cross-needle SWR/Wattmeter gives you SWR, forward and reflected power —all at a single glance! SVVR is automatically computed




-no controls to adjust. Easy-to-use push buttons select three power ranges that give you QRP to full legal limit power readings. Reads 20/ 200/2000 W forward, 5/50/500 W reflected and 1:1 to 1:5 SWR on easy-to-read two color scale. Lighted meter. Needs 12-V. \pm 10% full scale accuracy. 6½ x 3¼ x 4½ inches.

ORDER ANY PRODUCT FROM MFJ AND TRY IT-NO OBLIGATION. IF NOT SATISFIE: RETURN WITH-IN 30 DAYS FOR PROMPT REFUND (less shipping) • One year unconditional guarantee • Add \$5.00 each shipping/handling • Call or write for free catalog, over 100 products.

ANTENNA CURRENT PROBE MFJ-206 \$79.95

This new breakthru MFJ Antenna Current Probe lets you monitor RF antenna currents—no connections needed! Determine current distribution, RF radiation pattern and polarization of antennas, transmission lines, ground leads, building wiring, guy wires and enclosures.



.

 Indicate transmission line radiation due to high SWR, poor shielding or antenna unbalance.

 Detect re-radiation from rain gutters and guy wires that can distort antenna field patterns.

 Detect RF radiation from ground leads, power cords or building wiring that can cause RFI

- Determine if ground system is effective.
- · Pinpoint RF leakage in shielded enclosures.
- · Locate the best place for you: moorie antenna
- · Use as tuned field strenght meter

Monitors RF current by sensing magnetic field. Uses an electrostatically shielded ferrite core, FET RF amplifier, op-amp meter circuit for excellent sensitivity, selectivity, 1.8-30 MHz. Has sensitivity, bandswitch, tune controls, telescoping antenna for field strenght meter. 4 x 2 x 2 inches.



MFJ ENTERPRISES, INC. Box 494. Mississippi State. MS 39762

RF PRESELECTOR




is your transceiver or receiver "hearing" all it could? Adding a MFJ-1040 RF preselector can make "lost" signals readable while reducing troublesome images and out-of-band signals. It adds 20 dB of low noise gain with a strong, sharp tuning front end and covers all HF amateur and shortwave bands through lower VHF from 1.8 to 54 MHz.

A built-in 20 dB attenuator prevents receiver overload. It has automatic bypass for transmitting, works with 2 antennas and 2 receivers, is 8x2x6 inches and uses 9-18 VDC or 110 VAC with optional MFJ-1312, \$9.95

MOBILE ANTENNA MATCHER

MFJ-910 **\$19.95** Lower your SWR and Get more power into your mobile whip for solid signals and more QSOs. Your solid state



rig puts out more power and generates less heat. For 10-80 meter whips. Easy plug-in installation. Complete instructions. Fits anywhere, 21/2x21/2in.



from the main eating room, and met some of the local amateurs.

I was especially fortunate to meet with Wayne W2NSD (and his two beautiful greyhounds), managing editor Chris KA1MPL, and many of the 73 staff when I stopped over in Hancock, which is a delightful New Hampshire town. What a marvelous environment to have as a work place! It must be a pleasure to go to work each day! [We enjoyed having you visit us! Come again! —International Editor]

Another experience to be remembered was the chance to assist at the EXPO Amateur Station and Display in Canada Place, in Vancouver. Unfortunately, only my host, Jack VE7CMD, and I were there for the Friday evening 5–10 p.m. period, and we were so busy answering visitors' questions that there was little time to operate VE7EXPO, but at least I did log a couple of contacts on two meters. The VE7EXPO QSL card is a wonderful memento of this occasion.

While in Vancouver I had the use of VE7CMD's equipment and logged many fine QSOs, finished off my Worked All States portable VE7, and now await QSLs only from North Dakota, Rhode Island, and Wyoming to place my application for the award. I must also mention the assistance I received from some of the great nets operating in North America: the YL Net, the Century Club Net, and the Rocky Mountain (Hi Noon) Net, just to name three. All net controllers made me very welcome, helped me when they could, and made my days on the air much more enjoyable and memorable.

Zealand satellite communications.

Radio masts and antennae and town planning were also to the fore during my holiday absence and another favourable decision made...I attended a forum on this subject while in the States so it is apparent that the problem is worldwide; we must be constantly vigilant when town planning and amateur radio matters are being discussed to see that our rights are defended.

In my next column I will cover our new Radio Regulations, which became effective in July after two years of consideration by ZL amateurs, with whom our regulatory body, the New Zealand Post Office, kept in touch.




POLAND

Jerzy Szymczak 78–200 Bialogard Buczka 2/3 Poland

Jurek Prajsner SP5NZ/MM travelled with the Polish passenger vessel Stefan Batory on a Caribbean voyage from February 13 to March 20. He used FT-790R and FT-290 Yaesu transceivers with 30-W amplifiers, and attached yagis to a bulwark rail, 12 element for the 70-cm band and 5 element for 2 metres, with a 7-metre antenna feeder cable. It was difficult to establish contact with Caribbean region hams for converters there work on 146-147 MHz, and most hams there speak only Spanish. SP5NZP/MM signals made a hit off the coast of Great Britain and BRD through 70-cm converters, too. He made 40 QSLs through OSCAR 10 when outside the range of local stations. His most interesting communications were with "KA1MLN-operator Ester from Boston, W1QXX-operator Jack, LU8EBH-operator Col, and CT3BI-operator Jose."

peatedly exceeded 130 QSOs per hour; 7,100 contacts with stations in 116 countries were made in 10 days, including 720 QSOs with Poland. Solar activity held contacts with the U.S. to 75; 250 with Japan. They made a hit with contacts on 80 with ZP5JAL and AP2SA. They much appreciated the hospitality they received from Finnish hams.

Polish DX Contest winners (countries confirmed/accepted countries), CW: SP6RT 314/334; Phone: SP9VU 312/324; Mixed: SP7HT 316/339. There are some rule changes for the SPDX Contest for April, 1987 (SSB; the contest is CW in even-numbered years), which will be published here next time.



SWEDEN

Rune Wande SMØCOP Frejavagen 10 S–155 00 Nykvarn Sweden

Enthusiastic and active YLs in Finland and Sweden arranged a DH/SM YL meeting on "neutral soil" last May. Raija SMØHNV/ OH1RL, who has been to YL meetings around the world, decided it would be great to have an annual Scandinavian YL get-together, and with the Finnish YL group, organized the first one on the island of Aland-OH0-land. [Aland is a group of islands in the Gulf of Bothnia-an autonomous department, 25 miles from Sweden and 15 from the Finnish mainland.] Lars OHØRJ kindly lent his FT-757GX and a multiband dipole, and arranged for the club call-OHØAB (Anna Bella) to be used. Several hundred QSOs were made despite the beautiful weather; such a prefix used by YL operators stirred up quite a pileup, which was handled efficiently. Other events included a transformer-throwing contest won by Eeva OH3ST. A small group of accompanying OMs were allowed to participate, and "the OH hams won thanks to superior transformer-handling technique and the famous Finnish SISU (stamina)." [Opinions expressed by correspondents for 73 International are not necessarily those of the magazine, which does not want to start a war-and the International Editor once knew a Swede from

Karlskrona who...but that's another story.] Next year the meeting is planned for some place in Sweden.

NEW SWEDISH CALLBOOK

Up to the late 70s the Swedish licensing authority, Televerket, annually published a callbook including all amateurs in Sweden and sent it free of charge to all license holders. Then suddenly it ceased to come and no explanation was given, but we were promised a new book, every year. After five years and no callbook, Tage SM6GDL started to publish Tage's List, a callbook he must have spent a fortune on phone calls to keep up to date-a tremendous job; it seems that hams are changing QTHs more often than average people. He included repeater maps, the DXCC list, antenna-construction articles, and other valuable things in his book-which recently was renamed The Amateur Radio Guide.

Much to everybody's surprise this summer, every licensed ham in Sweden received, free, a new SM callbook from Televerket, including a name and QTH index which is very useful. It now will be published annually and can be subscribed to for 40 Swedish kroner (about US \$6) or about half the price of Tage's book. Single copies are 60 Sw. kroner. It is called *Amatorradioforteckning E:22* and may be ordered from Televerket Radio, RFT, S-123 86 Farsta, Sweden.

NZART'S 60TH

Much went on while I was away and it was still going on when I returned. August 16th was the 60th anniversary of The New Zealand Association of Radio Transmitters; the still-active Tom Clarkson was honored as a founder member and received a plaque from NZART President Terry Carrel ZL3QL; a special callsign has been allocated to NZART's HQ station, ZL6A, which will be operating on all bands (conditions permitting)and there will be a special QSL card; and a Harkness Fellowship has been awarded to Dr. Murray Milner ZL2LB to study for up to two years in the U.S. and bring back knowledge and experience to help in the planning of New

The ham student club SP9PDF from Gliwice went to the Aland Islands in 1984 [see Sweden column for more Aland activity]. SP6LHI, SP6BGB, and SP9FIH operated at 20° longitude and 60° latitude with FT-101Z and antenna W3DZZ. On July 24th at 2100 UTC they began to call on 14.195 MHz and other bands using antennas 14 AVQ, TH3MK3, and 402 BA. On weekends they re-



SWITZERLAND Heinz Mueller HB9BOS PO Box 119 CH-4144 Arlesheim Switzerland

DIG Schweiz (Diploma Interests Group, Switzerland) was formed last September by HB9BNQ, HB9DDZ, and HB9BOS, as a section of DIG Germany. The club station is HB9DIG (and counts three points toward the DIG Member Award). The group was formed on the basis of an opinion survey which resulted in an expression of favor by 50% of those participating. Purposes of the group include fostering greater activity, better discipline on the air, and courtesy on all amateur wireless bands.

-133

Orders & Quotes Toll Free: 800-336-4799 (In New England: 800-237-0047) (In Virginia: 800-572-4201)

EGE VIRGINIA

Information & Service: (703) 643-1063 Service Department: (703) 494-8750

13646 Jefferson Davis Highway Woodbridge, Virginia 22191 Store Hours: M-Th: 12 noon-6 pm F: 12 noon-8 pm Sat: 10 am-4 pm Order Hours: M-F 9 am-7 pm Sat 10 am-4 pm

EGE NEW ENGLAND

8 Stiles Road Salem, New Hampshire 03079 New Hampshire Orders,* Information & Service: (603) 898-3750 New England Orders: 800-237-0047 Store Hours: MTWSat: 10 am-4 pm

ThF: 12 noon-8 pm Sun: Closed *Order and we'll credit you with \$1 for the call.

COUNTS **Plan Ahead! Order Early For Christmas**

Antennas

HF, VHF, SWL, scanner, marine, & commercial for Mobile or Base. Cushcraft Mini-Products • Larsen B&W • Van Gorden Butternut • KLM Mosley . Hustler Telex Hy-Gain

Towers

Unarco-Rohn, Hy-Gain, Tri-Ex Ask for special quotes on package deals including cable, guys, connectors, turnbuckles, etc.

> Accessories Phillystran

YAESU **NEW FT-23/73** Mini handheld for 2m or 440 MHz. 2.5 W output. 10 memories. LCD display.



FT-767GX All-mode transceiver. Cat system.

FT-757GX HF XCVR/Gen. Coverage Receiver.

FT-727G Dual-band handheld for 2m/440 MHz

SOFTWARE

GX Turbo and Catpack for the FT-757GX and Catpack for the FRG-9600 Receiver



TS-440 HF XCVR with built-in Antenna Tuner.

TS-940 HF XCVR/Gen. Coverage Receiver.

TM-2530A/50A/70A 25/45/70-watt mobile 2m rigs.



Our Associate Store: Lacombe Distributors Davis & Jackson Road, P.O. Box 293 Lacombe, Louisiana 70445 Information & Service: (504) 882-5355

Terms: No personal checks accepted. Prices do not include shipping. UPS COD fee: \$2.35 per package. Prices subject to change without notice or obligation. Products are not sold for evaluation. Authorized returns are subject to a 15% restocking and handling fee and credit will be issued for use on your next purchase. EGE supports the manufacturers' warranties. To get a copy of a warranty prior to purchase, call customer service at 703-643-1063 and it will be furnished at no cost

Much More in stock! Send \$1 for our **New Fall Buyer's** Guide-Catalog.

More Helpers

- Marine radios by Icom
- Commercial Land Mobile by Yaesu
- Telephones by AT&T, Cobra, Southwestern Bell, & Panasonic
- · CBs by Uniden, Midland, Cobra
- · Radar Detectors by Uniden, Cobra and Whistler

"When You Buy, Say 73"

Kenpro • Alliance B&W . Telex Hy-Gain Daiwa · MFJ Bencher · Amphenol Astron • Welz **B+K** Precision

Diawa · Ameritron

Amp Supply . Vocom TE Systems Tokyo Hy-Power

Computer Stuff

Packet Radio Hardware and Software for RTTY/Morse Hal • Kantronics Microlog . MFJ Ham Data Amateur Software.

Shortwave

Sony Panasonic Yaesu Kenwood Icom

Scanners Uniden/Bearcat Regency

ore Radios Encomm/Santec KDK Ten-Tec

TM-201B 2m Mobile, 45-watts

Handhelds TR-2600A, TR3600, TH21AT, 31AT, 41AT. Call for quotes



IC-735 Compact HF Transceiver

IC-751A HF XCVR/General Coverage Receiver.

VHF/UHF 2m- 27A, 27H, 271A, 271H 220 MHz- 37A 440 MHz- 471A, 471H, 47A

IC-02AT, 04AT Small, light HTs for 2m or 440 MHz. 10 memories and scan functions.

IC-A2 in stock Aircraft handheld

IC-2AT, 3AT, 4AT, 12AT Handhelds for 2m, 220 MHz, 440 MHz, 1.2 GHz

Package Quotes on Radios/Accessories & Antennas/Towers

73 Amateur Radio • December, 1986 89

1986 NDEX

	-			
ARTICLE	AUTHOR	DESCRIPTION	ISSU	E
Amplifiers				
A Simple Way to Measure				
SSB PEP	WSVSR	use a little common sense	Oct	40
Antennas				
A Rotatable What?	WA2VUN	how to spin 90 feet of tower	Sep	28
Antennas Should Be Heard, Not Seen	KC3HW	2m hidden J-pole	Apr	42
Computer Rotor Control	WB2UVU	automatic beam pointing	Jun	
Dishing It Out On 10 GHz	WB6IGP	microwave feeds and antennas	Sep	
HF Antennas: All Bands, All Wire High and Dry	WAZOLZ	three 9-band doublets simple beam mounting	Sep	
Resonant Wire Antennas	WOVM	random-length wires	Sep	
Scaling the Wet Noodle	W5RRH	modeling low-band antennas	Sep	
Stacked Vee-Beam Arrays Stretch the GP Antenna to the Max	W6TYH GW3S8/G3S8	15-meter blockbuster simplest of all antennas	Apr Apr	
The 75m Laid-Back Quad	N4VD	it started out as a joke	Sep	
The Care & Feeding of a Curved				
Linear Array Antenna System	N6BIS	all-band trailer installation	Apr	186.5
The End of the Rope The Hula Hoop Loop Revisited	K9AZG W6QIF	the 1986 Ham Humor Award winner deep nulls for the low bands	Oct May	10000
The Lazy U Dipole	VE7BS	bending an HF dipole	Sep	
The Match Maker	VESLMP	what's all this about impedance matching?	Apr	38
The Ramada Radiator The Texas Tango Antenna	WA8WVF K5BTV	\$10 all-band portable antenna tuned coaxial-stub dipole	Sep Sep	
Trap An Amazon Aerial		home-brew your own traps	Sep	
Try an Invented-Psi Wire	W1GV/4	hot 80m DX antenna	Jan	22
Watts My Line	K4IPV	Basic transmission line design program	Sep	36
Your Bridge Over Troubled Antenna Tuning	W3MT	matching box	Apr	24
Construction				
A Better Money-Maker	WASTTY	13.8-V 20-Amp power supply	Jan	42
A Connoisseur's Microwave				1
A Pedal-Pushing Power Plant	Harry WA8WTE	cheap and good bicycle power generator	Apr Nov	
A Rotatable What?	WAZVUN	how to spin 90 feet of tower	Sep	100
A VOX In A Box	KINYK	endiess-loop CQer	Dec	
Agc, PDQ Antennas Should Be Heard,	KX6E	simple add-on agc	May	66
Not Seen	KC3HW	2m hidden J-pole	Apr	42
Born-Again Bargain Boards	Thompson	use surplus PC boards	Nov	12.22
Build A Digital IC Trainer Build a Dynamic Duo	WB4YOD/PW8ZAF VE1VO	for the experimentar speaker/mike and 12-V adapter for your HT	Mar Feb	2.5.1
CoCo's Compu-Charger	K2OAW	world's smartest NiCd conditioner	Sep	1000
Commodore's RTTY Riot	WBCHK, WB8YOB	put your C-64 on RTTY	Nov	34
Computer Rotor Control Connect Alarm!	WEI2UVU	automatic beam pointing	Jun	1.25.
Defuse RFI	K7YZZ WØWUZ	one-hour u-build-it the coaxial ground revisited	Aug	
Dishing It Out On 10 GHz	WB6IGP	microwave feeds and antennas	Sep	and there
Don't Be A Kamikazel	KA4J	Improvement on the suicide cord	Mar	12.52
Double Your Computing Power! Faster Than A Patch, It's	NOBM	add a second keyboard to your CoCo	Jan	50
Speed Dialer	K7UKW	one-button autodialer	Mar	20
Get Organized Today With				
Argo's Helper HF Antennas: All Bands, All Wire	W3BYM	do-all black box for QRP stations three 9-band doublets	Mar Sep	
Halt That Hum!	WA4WDL	filter for 60-Hz hum	Mar	
High and Dry	WA2OLZ	simple beam mounting	Sep	
Inside CoCo's ROMpak Just the FAX, Ma'am	WB8IKO WB8TPD	store your programs in ROM one-chip WEFAX decoder for the C-64	Mar	1000
Kit Corner: the DSE Radio	WOOIFD	one-chip wer Ax decoder for the C-b4	Oct	24
Direction Finder	Swain	Australian RDFing	Jul	100
Make The Switch	WB2JJX	add WARC bands to your boat anchor	Dec	12:00
Malley's Manchester Monitor Messing With Microwaves	K1NYK Neal	monitor your transmitted audio construction techniques	Apr	
Microwave Building Blocks:				-
The I-I Amplifier	WB6IGP	one tiny chip does it all	Oct	1922
Narrow-Minded Filtering One Band, One Transistor	WA3IAC WB2EUF	one-chip switched cap filter	Dec Oct	1222
Precision Packet Tuning	WB2OSZ	quick and dirty pocket receiver world's best packet/RTTY tuning indicator	Aug	
Radio to Go	WBØWPY	inexpensive VOX headset	May	
Razor-Sharp CW	N6HI	is an 80-Hz filter too wide?	Feb	
Remote-Controlled Everything Resonant Wire Antennas	WB6VYN WØVM	home-brew a remote control system random-length wires	May Sep	
Rock Solid Rf	Ociepka	PLL-based frequency synthesizer	Apr	
Roll A RTTY Scope	WAØMRG	tuning indicator with built-in CRT	Jul	28
Run Silent, Run Beep Scaling the Wet Noodle	PY2AUC W5RRH	scan indicator for the FT-227RB modeling low-band antennas	Jan	
Selcal and State Machines	WA7NBF	state machine tutorial	Sep	
Shoestring Shortwave	KICLL	simple shortwave receive converter	Oct	1000
Speed-Charge Your PB-21	WABIZV	fast charger for the TH-21	May	
Split That Audio! Stacked Vee-Beam Arrays	K1NYK W6TYH	dual-port audio amp for contesters 15-meter blockbuster	Dec	0.5.
Stretch the GP Antenna to the Max	GW3SB/G3SB	simplest of all antennas	Apr	
Subaudible Snooping	KEEVK	very-low-frequency counter	Nov	100
Super-Selectable Bandpass Filters The 75m Laid-Back Quad	PAØSE N4VD	the ultimate i-f filter it started out as a joke	Feb Sep	2016
The Basics of Computer CW	W9ODK	VIC-20 program and hardware	Apr	59
The Care & Feeding of a Curved				
Linear Array Antenna System	N6BIS	all-band trailer installation	Apr	30
	and the second se			

The Commodore Cable Caper The DXer's SCF The Huia Hoop Loop Revisited The Lazy U Dipole The Missing Link The Perfect RTTY Filter The Piggy-Bank Patch The Potabilities Are Endless! The Ramada Radiator The Texas Tango Antenna Total Solar Transistors On The Bias Transmitter Hunters: Here's Your Ammo For Tracking Trap An Amazon Aerial Try an Inverted-Psi Wire Two to Ten Up, Down, and All Around What You See Is Where You're At: Part II Working 2ICTU Yesterday's Circuits Today Your Bridge Over Troubled Antenna Tuning CW A VOX in A Box Agc, PDQ Born-Again Bargain Boards Build a Dynamic Duo CoCo's Compu-Charger Connect Alarm! Faster Than A Patch, It's Speed Dialer Get Organized Today With Argo's Helper Halt That Hum! Malley's Manchester Monitor One Band, One Transistor Razor-Sharp CW Remote-Controlled Everything Run Silent, Run Beep Speed-Charge Your PB-21 Split That Audio! Subaudible Snooping The DXer's SCF The Missing Link They Threw What Away? Transmitter Hunters: Here's Your Ammo For Tracking What You See Is Where You're

KE4PC	home-brew a printer cable	Jan	44
NB9K	the ultimate switched cap filter	Oct	46
W6QIF	deep nulls for the low bands	May	42
VE7BS	bending an HF dipole	Sep	
WB2REM	HT control of your HF station	Sep	
WAØMRG	less than \$10	Jan	
		1000	1000
KT2B	autopatch for the Piggy-Bank repeater	Jul	1000
KA7AWD	how to pot a project	Apr	
WA8WVF	\$10 all-band portable antenna	Sep	52
K5BTV	tuned coaxial-stub dipole	Sep	54
WB8VGE	turn sunshine into sine waves	May	60
WEWTU	how to bias transistor amps	Nov	40
WBØCMC	ultra-sensitive 2m fox-hunter	May	50
A Destruction of the second se	home-brew your own traps	Sep	
WIGV/4	hot 80m DX antenna	Jan	
310 (Carl 245)		ALCONT.	
WB5IPM	transceiving converter	Jun	Station .
WAZAXO	scanning for the KDK 2016A	Feb	36
WA8YKN	universal digital frequency display	May	54
WB8OMK	two-chip RTTY TU	Jan	54
WEHDM	favorite tube circuits	Feb	liner
		Sec.	TRAT
W3MT	matching box	her	04
YY JMI	matching box	Apr	24
KINYK	endless-loop COer	Dec	34
KX6E	simple add-on agc	May	and the second second
Thompson	use surplus PC boards	Nov	
VE1VO		1000	122
	speaker/mike and 12-V adapter for your HT	Feb	
K2OAW	world's smartest NiCd conditioner	Sep	
K7YZZ	ane-hour u-build-it	Aug	66
		1000	
K7UKW	one-button autodialer	Mar	20
NEW CARA		(a search of the search of th	1000
W3BYM	do-all black box for QRP stations	Mar	100
and a second state of the			
WA4WDL	filter for 60-Hz hum	Mar	1.1.1
KINYK	monitor your transmitted audio	Apr	66
WB2EUF	quick and dirty pocket receiver	Oct	54
N6HI	is an 80-Hz filter too wide?	Feb	10
WB6VYN	home-brew a remote control system	May	70
PY2AUC	scan indicator for the FT-227RB	Jan	
WABIZV	fast charger for the TH-21		100
A COMPANY AND A		May	
KINYK	dual-port audio amp for contesters	Dec	
KE6VK	very-low-frequency counter	Nov	
NB9K	the ultimate switched cap filter	Oct	46
WB2REM	HT control of your HF station	Sep	42
WA8WTE	surplus UHF swr bridges	Jun	58
WBØCMC	ultra-sensitive 2m fox-hunter	May	50
The second		may	50
	The second second second second		-
this over hi	internet of a tail frage second of and and		
WABYKN	universal digital frequency display	May	54
WABYKN	universal digital frequency display	May	54
WABYKN	universal digital frequency display	May	54
	universal digital frequency display the Special Forces PRC-64	May	
	the Special Forces PRC-64	Мау	36
W8MFL, WL7AKZ			36
W8MFL, WL7AKZ Lowart	the Special Forces PRC-64 TRS-80 code teacher	May Feb	36 60
W8MFL, WL7AKZ Lewart KA2QOU	the Special Forces PRC-64 TRS-80 code teacher for the Apple computer	May Feb Apr	36 60 54
W8MFL, WL7AKZ Lewart KA2QOU WA3IAC	the Special Forces PRC-64 TRS-80 code teacher for the Apple computer one-chip switched cap filter	May Feb Apr Dec	36 60 54 48
W8MFL, WL7AKZ Lewart KA2QOU WA3IAC N6HI	the Special Forces PRC-64 TRS-80 code teacher for the Apple computer one-chip switched cap filter is an 80-Hz filter too wide?	May Feb Apr Dec Feb	36 60 54 48 10
W8MFL, WL7AKZ Lewart KA2QOU WA3IAC N6HI W9ODK	the Special Forces PRC-64 TRS-80 code teacher for the Apple computer one-chip switched cap filter is an 80-Hz filter too wide? VIC-20 program and hardware	May Feb Apr Dec	36 60 54 48 10
W8MFL, WL7AKZ Lewart KA2QOU WA3IAC N6HI	the Special Forces PRC-64 TRS-80 code teacher for the Apple computer one-chip switched cap filter is an 80-Hz filter too wide?	May Feb Apr Dec Feb	36 60 54 48 10 59
W8MFL, WL7AKZ Lewart KA2QOU WA3IAC N6HI W9ODK	the Special Forces PRC-64 TRS-80 code teacher for the Apple computer one-chip switched cap filter is an 80-Hz filter too wide? VIC-20 program and hardware	May Feb Apr Dec Feb Apr	36 60 54 48 10 59
W8MFL, WL7AKZ Lewart KA2QOU WA3IAC N6HI W9ODK	the Special Forces PRC-64 TRS-80 code teacher for the Apple computer one-chip switched cap filter is an 80-Hz filter too wide? VIC-20 program and hardware	May Feb Apr Dec Feb Apr	36 60 54 48 10 59
W8MFL, WL7AKZ Lewart KA2QOU WA3IAC N6HI W9ODK NB9K	the Special Forces PRC-64 TRS-80 code teacher for the Apple computer one-chip switched cap filter is an 80-Hz filter too wide? VIC-20 program and hardware the ultimate switched cap filter	May Feb Apr Dec Feb Apr Oct	36 60 54 48 10 59 46
W8MFL, WL7AKZ Lewart KA2QOU WA3IAC N6HI W9ODK NB9K	the Special Forces PRC-64 TRS-80 code teacher for the Apple computer one-chip switched cap filter is an 80-Hz filter too wide? VIC-20 program and hardware the ultimate switched cap filter	May Feb Apr Dec Feb Apr Oct Jul	36 60 54 48 10 59 46 70
W8MFL, WL7AKZ Lewart KA2QOU WA3IAC N6HI W9ODK NB9K WA4BLC W8CHK, WB8YOB	the Special Forces PRC-64 TRS-80 code teacher for the Apple computer one-chip switched cap filter is an 80-Hz filter too wide? VIC-20 program and hardware the ultimate switched cap filter	May Feb Apr Dec Feb Apr Oct Jul Nov	36 60 54 48 10 59 46 70 34
W8MFL, WL7AKZ Lewart KA2QOU WA3IAC N6HI W9ODK NB9K WA4BLC W8CHK, WB8YOB WB2UVU	the Special Forces PRC-64 TRS-80 code teacher for the Apple computer one-chip switched cap filter is an 80-Hz filter too wide? VIC-20 program and hardware the ultimate switched cap filter sure cure for keybounce put your C-64 on RTTY automatic beam pointing	May Feb Apr Dec Feb Apr Oct Jul Nov Jun	36 60 54 48 10 59 46 70 34 64
W8MFL, WL7AKZ Lewart KA2QOU WA3IAC N6HI W9ODK NB9K WA4BLC W8CHK, WB8YOB WB2UVU Lewart	the Special Forces PRC-64 TRS-80 code teacher for the Apple computer one-chip switched cap filter is an 80-Hz filter too wide? VIC-20 program and hardware the ultimate switched cap filter sure cure for keybounce put your C-64 on RTTY automatic beam pointing TRS-80 code teacher	May Feb Apr Dec Feb Apr Oct Jul Nov	36 60 54 48 10 59 46 70 34 64
W8MFL, WL7AKZ Lewart KA2QOU WA3IAC N6HI W9ODK NB9K WA4BLC W8CHK, WB8YOB WB2UVU	the Special Forces PRC-64 TRS-80 code teacher for the Apple computer one-chip switched cap filter is an 80-Hz filter too wide? VIC-20 program and hardware the ultimate switched cap filter sure cure for keybounce put your C-64 on RTTY automatic beam pointing	May Feb Apr Dec Feb Apr Oct Jul Nov Jun	36 60 54 48 10 59 46 70 34 60
W8MFL, WL7AKZ Lewart KA2QOU WA3IAC N6HI W9ODK NB9K WA4BLC W8CHK, WB8YOB WB2UVU Lewart	the Special Forces PRC-64 TRS-80 code teacher for the Apple computer one-chip switched cap filter is an 80-Hz filter too wide? VIC-20 program and hardware the ultimate switched cap filter sure cure for keybounce put your C-64 on RTTY automatic beam pointing TRS-80 code teacher	May Feb Apr Dec Feb Apr Oct Jul Nov Jun Feb	36 60 54 48 10 59 46 70 34 60
W8MFL, WL7AKZ Lewart KA2QOU WA3IAC N6HI W9ODK NB9K WA4BLC W8CHK, WB8YOB WB2UVU Lewart	the Special Forces PRC-64 TRS-80 code teacher for the Apple computer one-chip switched cap filter is an 80-Hz filter too wide? VIC-20 program and hardware the ultimate switched cap filter sure cure for keybounce put your C-64 on RTTY automatic beam pointing TRS-80 code teacher	May Feb Apr Dec Feb Apr Oct Jul Nov Jun Feb	36 60 54 48 10 59 46 70 34 60 50
W8MFL, WL7AKZ Lewart KA2QOU WA3IAC N6HI W9ODK NB9K WA4BLC W8CHK, WB8YOB WB2UVU Lewart NOBM	the Special Forces PRC-64 TRS-80 code teacher for the Apple computer one-chip switched cap filter is an 80-Hz filter too wide? VIC-20 program and hardware the ultimate switched cap filter	May Feb Apr Dec Feb Apr Oct Jul Nov Jun Feb Jan	36 60 54 10 59 46 70 34 60 50 54
WBMFL, WL7AKZ Lewart KA2QOU WA3IAC N6HI W9ODK NB9K WB2DK NB9K WA4BLC W8CHK, WB8YOB WB2UVU Lewart NOBM KA2QOU	the Special Forces PRC-64 TRS-80 code teacher for the Apple computer one-chip switched cap filter is an 80-Hz filter too wide? VIC-20 program and hardware the ultimate switched cap filter sure cure for keybounce put your C-64 on RTTY automatic beam pointing TRS-80 code teacher add a second keyboard to your CoCo	May Feb Apr Dec Feb Apr Oct Jul Nov Jun Feb Jan Apr	36 60 54 48 10 59 46 70 34 60 50 54 36
Wamfl, Wl7akz Lewart KA2QOU WA3IAC N6HI W9ODK NB9K WB2DK NB9K WB2UVU Lewart NOBM KA2QOU WB8IKO	the Special Forces PRC-64 TRS-80 code teacher for the Apple computer one-chip switched cap filter is an 80-Hz filter too wide? VIC-20 program and hardware the ultimate switched cap filter sure cure for keybounce put your C-64 on RTTY automatic beam pointing TRS-80 code teacher add a second keyboard to your CoCo	May Feb Apr Dec Feb Apr Oct Jul Nov Jun Feb Jan Apr Mar Oct	36 60 54 10 59 46 70 34 60 50 54 36 24
Wamfl, Wl7akz Lewart KA2QOU WA3IAC N6HI W9ODK NB9K WB0DK NB9K WB2UVU Lewart NOBM KA2QOU WB8IKO WB8TPD WB6NQK	the Special Forces PRC-64 TRS-80 code teacher for the Apple computer one-chip switched cap filter is an 80-Hz filter too wide? VIC-20 program and hardware the ultimate switched cap filter sure cure for keybounce put your C-64 on RTTY automatic beam pointing TRS-80 code teacher add a second keyboard to your CoCo for the Apple computer store your programs in ROM one-chip WEFAX decoder for the C-64 text-to-speech algorithm for your computer	May Feb Apr Dec Feb Apr Oct Jul Nov Jun Feb Jan Apr Mar Oct Jan	36 60 54 48 10 59 46 70 34 60 50 54 36 24 12
WBMFL, WL7AKZ Lewart KA2QOU WA3IAC N6HI W9ODK NB9K WB0DK NB9K WB0DK NB9K WB2UVU Lewart NOBM KA2QOU WB8IKO WB8TPD WB6NQK W3RWU	the Special Forces PRC-64 TRS-80 code teacher for the Apple computer one-chip switched cap filter is an 80-Hz filter too wide? VIC-20 program and hardware the ultimate switched cap filter sure cure for keybounce put your C-64 on RTTY automatic beam pointing TRS-80 code teacher add a second keyboard to your CoCo for the Apple computer store your programs in ROM one-chip WEFAX decoder for the C-64 text-to-speech algorithm for your computer RTTY for the H-89	May Feb Apr Dec Feb Apr Oct Jul Nov Jun Feb Jan Apr Mar Oct Jan Apr	36 60 54 80 59 46 70 34 60 50 54 60 50 54 62 12 62
WBMFL, WL7AKZ Lewart KA2QOU WA3IAC N6HI W9ODK NB9K WB0DK WB0HK, WB8YOB WB2UVU Lewart NOBM KA2QOU WB2UVU Lewart NOBM KA2QOU WB8IKO WB8TPD WB6NQK W3RWU W9ODK	the Special Forces PRC-64 TRS-80 code teacher for the Apple computer one-chip switched cap filter is an 80-Hz filter too wide? VIC-20 program and hardware the ultimate switched cap filter sure cure for keybounce put your C-64 on RTTY automatic beam pointing TRS-80 code teacher add a second keyboard to your CoCo for the Apple computer store your programs in ROM one-chip WEFAX decoder for the C-64 text-to-speech algorithm for your computer RTTY for the H-89 VIC-20 program and hardware	May Feb Apr Dec Feb Apr Oct Jul Nov Jun Feb Jan Apr Mar Oct Jan Apr	36 60 54 48 10 59 46 70 34 60 50 54 36 24 22 59
WBMFL, WL7AKZ Lewart KA2QOU WA3IAC N6HI W9ODK NB9K WB2DVU Lewart NOBM KA2QOU WB8IKO WB8TPD WB6NQK W3RWU W9ODK KE4PC	the Special Forces PRC-64 TRS-80 code teacher for the Apple computer one-chip switched cap filter is an 80-Hz filter too wide? VIC-20 program and hardware the ultimate switched cap filter sure cure for keybounce put your C-64 on RTTY automatic beam pointing TRS-80 code teacher add a second keyboard to your CoCo for the Apple computer store your programs in ROM one-chip WEFAX decoder for the C-64 text-to-speech algorithm for your computer RTTY for the H-89 VIC-20 program and hardware home-brew a printer cable	May Feb Apr Dec Feb Apr Oct Jul Nov Jun Feb Jan Apr Mar Oct Jan Apr Jan	36 60 54 8 10 59 46 70 46 60 50 54 60 50 54 62 24 25 9 44
WBMFL, WL7AKZ Lewart KA2QOU WA3IAC N6HI W9ODK NB9K WA4BLC W9ODK NB9K WB2UVU Lewart NOBM KA2QOU WB2UVU Lewart NOBM KA2QOU WB2UVU Lewart NOBM KA2QOU WB2UVU Lewart NOBM KA2QOU WB2UVU Lewart NOBM	the Special Forces PRC-64 TRS-80 code teacher for the Apple computer one-chip switched cap filter is an 80-Hz filter too wide? VIC-20 program and hardware the ultimate switched cap filter sure cure for keybounce put your C-64 on RTTY automatic beam pointing TRS-80 code teacher add a second keyboard to your CoCo for the Apple computer store your programs in ROM one-chip WEFAX decoder for the C-64 text-to-speech algorithm for your computer RTTY for the H-89 VIC-20 program and hardware	May Feb Apr Dec Feb Apr Oct Jul Nov Jun Feb Jan Apr Mar Oct Jan Apr	36 60 54 8 10 59 46 70 46 60 50 54 60 50 54 62 24 25 9 44
WBMFL, WL7AKZ Lewart KA2QOU WA3IAC N6HI W9ODK NB9K WB2DVU Lewart NOBM KA2QOU WB8IKO WB8TPD WB6NQK W3RWU W9ODK KE4PC	the Special Forces PRC-64 TRS-80 code teacher for the Apple computer one-chip switched cap filter is an 80-Hz filter too wide? VIC-20 program and hardware the ultimate switched cap filter sure cure for keybounce put your C-64 on RTTY automatic beam pointing TRS-80 code teacher add a second keyboard to your CoCo for the Apple computer store your programs in ROM one-chip WEFAX decoder for the C-64 text-to-speech algorithm for your computer RTTY for the H-89 VIC-20 program and hardware home-brew a printer cable less than \$10 how to bias transistor amps	May Feb Apr Dec Feb Apr Oct Jul Nov Jun Feb Jan Apr Mar Oct Jan Apr Jan	36 60 54 8 10 59 46 70 34 60 50 54 62 24 25 9 46
WBMFL, WL7AKZ Lewart KA2QOU WA3IAC N6HI W9ODK NB9K WA4BLC W9ODK NB9K WB2UVU Lewart NOBM KA2QOU WB2UVU Lewart NOBM KA2QOU WB2UVU Lewart NOBM KA2QOU WB2UVU Lewart NOBM KA2QOU WB2UVU Lewart NOBM	the Special Forces PRC-64 TRS-80 code teacher for the Apple computer one-chip switched cap filter is an 80-Hz filter too wide? VIC-20 program and hardware the ultimate switched cap filter sure cure for keybounce put your C-64 on RTTY automatic beam pointing TRS-80 code teacher add a second keyboard to your CoCo for the Apple computer store your programs in ROM one-chip WEFAX decoder for the C-64 text-to-speech algorithm for your computer RTTY for the H-89 VIC-20 program and hardware home-brew a printer cable less than \$10	May Feb Apr Dec Feb Apr Oct Jul Nov Jun Feb Jan Apr Mar Oct Jan Apr Jan Jan	36 60 54 8 10 59 46 70 46 60 50 54 60 50 54 60 54 46 50 54 46 50 54 46 50 54 46 50 54 54 50 54 50 54 50 54 50 54 50 54 50 50 54 50 50 54 50 50 50 50 50 50 50 50 50 50 50 50 50
WBMFL, WL7AKZ Lewart KA2QOU WA3IAC N6HI W9ODK NB9K WB0DK NB9K WB2UVU Lewart NOBM KA2QOU WB8IKO WB8TPD WB8NQK WB8TPD WB8NQK W3RWU W9ODK KE4PC WAØMRG W6WTU	the Special Forces PRC-64 TRS-80 code teacher for the Apple computer one-chip switched cap filter is an 80-Hz filter too wide? VIC-20 program and hardware the ultimate switched cap filter sure cure for keybounce put your C-64 on RTTY automatic beam pointing TRS-80 code teacher add a second keyboard to your CoCo for the Apple computer store your programs in ROM one-chip WEFAX decoder for the C-64 text-to-speech algorithm for your computer RTTY for the H-89 VIC-20 program and hardware home-brew a printer cable less than \$10 how to bias transistor amps	May Feb Apr Dec Feb Apr Oct Jul Nov Jun Feb Jan Apr Apr Apr Jan Nov	36 60 54 8 10 59 46 70 34 60 50 54 60 50 54 60 54 46 20 54 46 20 54 46 20 54 54 50 54 54 50 54 54 50 54 54 50 54 54 50 50 54 50 50 54 50 50 54 50 50 50 50 50 50 50 50 50 50 50 50 50
WBMFL, WL7AKZ Lewart KA2QOU WA3IAC N6HI W9ODK NB9K W9ODK NB9K WB2UVU Lewart NOBM KA2QOU WB2UVU Lewart NOBM KA2QOU WB2UVU Lewart NOBM KA2QOU WB2UVU Lewart NOBM KA2QOU WB2UVU Lewart NOBM KA2QOU WB2UVU Lewart NOBM	the Special Forces PRC-64 TRS-80 code teacher for the Apple computer one-chip switched cap filter is an 80-Hz filter too wide? VIC-20 program and hardware the ultimate switched cap filter sure cure for keybounce put your C-64 on RTTY automatic beam pointing TRS-80 code teacher add a second keyboard to your CoCo for the Apple computer store your programs in ROM one-chip WEFAX decoder for the C-64 text-to-speech algorithm for your computer RTTY for the H-89 VIC-20 program and hardware home-brew a printer cable less than \$10 how to bias transistor amps more RAM for your VIC-20 Basic transmission line design program	May Feb Apr Dec Feb Apr Oct Jul Nov Jun Feb Jan Apr Apr Apr Apr Sep Sep	36 60 54 8 10 59 46 70 46 60 50 54 60 50 54 60 54 8 24 59 46 25 54 50 54 50 54 50 54 50 54 50 54 50 54 50 54 50 54 50 54 50 50 54 50 50 54 50 50 54 50 50 54 50 50 50 50 50 50 50 50 50 50 50 50 50
WBMFL, WL7AKZ Lewart KA2QOU WA3IAC N6HI W9ODK NB9K WB0DK NB9K WB2UVU Lewart NOBM KA2QOU WB8IKO WB8TPD WB8NQK WB8TPD WB8NQK W3RWU W9ODK KE4PC WAØMRG W6WTU W6LOB K4IPV	the Special Forces PRC-64 TRS-80 code teacher for the Apple computer one-chip switched cap filter is an 80-Hz filter too wide? VIC-20 program and hardware the ultimate switched cap filter sure cure for keybounce put your C-64 on RTTY automatic beam pointing TRS-80 code teacher add a second keyboard to your CoCo for the Apple computer store your programs in ROM one-chip WEFAX decoder for the C-64 text-to-speech algorithm for your computer RTTY for the H-89 VIC-20 program and hardware home-brew a printer cable less than \$10 how to bias transistor amps more RAM for your VIC-20	May Feb Apr Dec Feb Apr Oct Jul Nov Jun Feb Jan Apr Mar Oct Jan Apr Apr San Feb Feb Feb Feb Feb Apr Oct Jul Nov Feb Feb Feb Feb Feb Feb Feb Feb Feb Feb	36 60 54 8 10 59 46 70 46 60 50 54 60 50 54 60 54 8 24 59 46 25 54 50 54 50 54 50 54 50 54 50 54 50 54 50 54 50 54 50 54 50 50 54 50 50 54 50 50 54 50 50 54 50 50 50 50 50 50 50 50 50 50 50 50 50
WBMFL, WL7AKZ Lewart KA2QOU WA3IAC N6HI W9ODK NB9K WB9DK NB9K WB2UVU Lewart NOBM KA2QOU WB2UVU Lewart NOBM KA2QOU WB2UVU Lewart NOBM KA2QOU WB8IKO WB8TPD WB8NQK WB8TPD WB8NQK WB8TPD WB8NQK WB8TPD WB8NQK WB8TPD WB8NQK WB8TPD WB8NQK WB8TPD WB8NQK WB8TPD WB8NQK WB8OMK	<text></text>	May Feb Apr Dec Feb Apr Oct Jul Nov Jun Feb Jan Apr Apr Apr Dec Feb Apr Oct Jul Nov Jan Apr Dec Sep Jan Sep Jan Apr Dec Feb Jan Apr Dec Feb Jan Apr Dec Feb Jan Apr Dec Feb Jan Apr Dec Feb Jan Apr Dec Feb Jan Apr Dec Feb Jan Apr Dec Feb Jan Apr Dec Feb Jan Apr Dec Feb Jan Apr Dec Feb Jan Apr Dec Jan Apr Dec Jan Apr Dec Jan Apr Dec Jan Apr Dec Jan Apr Dec Jan Apr Dec Jan Apr Dec Jan Apr Dec Jan Apr Dec Jan Apr Dec Jan Apr Dec Jan Apr Apr Dec Jan Apr Dec Jan Apr Apr Dec Jan Apr Apr Dec Jan Apr Apr Apr Apr Apr Apr Apr Dec Jan Apr Apr Apr Apr Apr Apr Apr Apr Apr Apr	36 60 54 810 59 46 70 34 60 50 54 54 54 54 54 54 54 54 54 54
W8MFL, WL7AKZ Lewart KA2QOU WA3IAC N6HI W9ODK NB9K W9ODK NB9K WB2UVU Lewart NOBM KA2QOU WB8IKO WB8TPD WB8NQK WB8TPD WB8NQK W3RWU W9ODK KE4PC WA@MRG W6WTU W6LOB K4IPV	the Special Forces PRC-64 TRS-80 code teacher for the Apple computer one-chip switched cap filter is an 80-Hz filter too wide? VIC-20 program and hardware the ultimate switched cap filter sure cure for keybounce put your C-64 on RTTY automatic beam pointing TRS-80 code teacher add a second keyboard to your CoCo for the Apple computer store your programs in ROM one-chip WEFAX decoder for the C-64 text-to-speech algorithm for your computer RTTY for the H-89 VIC-20 program and hardware home-brew a printer cable less than \$10 how to bias transistor amps more RAM for your VIC-20 Basic transmission line design program	May Feb Apr Dec Feb Apr Oct Jul Nov Jun Feb Jan Apr Apr Apr Apr Sep Sep	36 60 54 810 59 46 70 34 60 50 54 54 54 54 54 54 54 54 54 54
WBMFL, WL7AKZ Lewart KA2QOU WA3IAC N6HI W9ODK NB9K WB9DK NB9K WB2UVU Lewart NOBM KA2QOU WB2UVU Lewart NOBM KA2QOU WB2UVU Lewart NOBM KA2QOU WB8IKO WB8TPD WB8NQK WB8TPD WB8NQK WB8TPD WB8NQK WB8TPD WB8NQK WB8TPD WB8NQK WB8TPD WB8NQK WB8TPD WB8NQK WB8TPD WB8NQK WB8OMK	<text></text>	May Feb Apr Dec Feb Apr Oct Jul Nov Jun Feb Jan Apr Apr Apr Dec Feb Apr Oct Jul Nov Jan Apr Dec Sep Jan Sep Jan Apr Dec Feb Jan Apr Dec Feb Jan Apr Dec Feb Jan Apr Dec Feb Jan Apr Dec Feb Jan Apr Dec Feb Jan Apr Dec Feb Jan Apr Dec Feb Jan Apr Dec Feb Jan Apr Dec Feb Jan Apr Dec Feb Jan Apr Dec Jan Apr Dec Jan Apr Dec Jan Apr Dec Jan Apr Dec Jan Apr Dec Jan Apr Dec Jan Apr Dec Jan Apr Dec Jan Apr Dec Jan Apr Dec Jan Apr Dec Jan Apr Apr Dec Jan Apr Dec Jan Apr Apr Dec Jan Apr Apr Dec Jan Apr Apr Apr Apr Apr Apr Apr Dec Jan Apr Apr Apr Apr Apr Apr Apr Apr Apr Apr	36 60 54 810 59 46 70 34 60 50 54 54 54 54 54 54 54 54 54 54
WBMFL, WL7AKZ Lewart KA2QOU WA3IAC N6HI W9ODK NB9K WB9DK NB9K WB2UVU Lewart NOBM KA2QOU WB2UVU Lewart NOBM KA2QOU WB2UVU Lewart NOBM KA2QOU WB8IKO WB8TPD WB8NQK WB8TPD WB8NQK WB8TPD WB8NQK WB8TPD WB8NQK WB8TPD WB8NQK WB8TPD WB8NQK WB8TPD WB8NQK WB8TPD WB8NQK WB8OMK	<text></text>	May Feb Apr Dec Feb Apr Oct Jul Nov Jun Feb Jan Apr Apr Apr Dec Feb Apr Oct Jul Nov Jan Apr Dec Sep Jan Sep Jan Apr Dec Feb Jan Apr Dec Feb Jan Apr Dec Feb Jan Apr Dec Feb Jan Apr Dec Feb Jan Apr Dec Feb Jan Apr Dec Feb Jan Apr Dec Feb Jan Apr Dec Feb Jan Apr Dec Feb Jan Apr Dec Feb Jan Apr Dec Jan Apr Dec Jan Apr Dec Jan Apr Dec Jan Apr Dec Jan Apr Dec Jan Apr Dec Jan Apr Dec Jan Apr Dec Jan Apr Dec Jan Apr Dec Jan Apr Dec Jan Apr Apr Dec Jan Apr Dec Jan Apr Apr Dec Jan Apr Apr Dec Jan Apr Apr Apr Apr Apr Apr Apr Dec Jan Apr Apr Apr Apr Apr Apr Apr Apr Apr Apr	36 60 54 810 59 46 70 34 60 50 54 54 54 54 54 54 54 54 54 54
WBMFL, WL7AKZ Lewart KA2QOU WA3IAC N6HI W9ODK NB9K WB9DK NB9K WB2UVU Lewart NOBM KA2QOU WB2UVU Lewart NOBM KA2QOU WB2UVU Lewart NOBM KA2QOU WB8IKO WB8TPD WB8NQK WB8TPD WB8NQK WB8TPD WB8NQK WB8TPD WB8NQK WB8TPD WB8NQK WB8TPD WB8NQK WB8TPD WB8NQK WB8TPD WB8NQK WB8OMK	<text></text>	May Feb Apr Dec Feb Apr Oct Jul Nov Jun Feb Jan Apr Apr Apr Dec Feb Apr Oct Jul Nov Jan Apr Dec Sep Jan Sep Jan Apr Dec Feb Jan Apr Dec Feb Jan Apr Dec Feb Jan Apr Dec Feb Jan Apr Dec Feb Jan Apr Dec Feb Jan Apr Dec Feb Jan Apr Dec Feb Jan Apr Dec Feb Jan Apr Dec Feb Jan Apr Dec Feb Jan Apr Dec Jan Apr Dec Jan Apr Dec Jan Apr Dec Jan Apr Dec Jan Apr Dec Jan Apr Dec Jan Apr Dec Jan Apr Dec Jan Apr Dec Jan Apr Dec Jan Apr Dec Jan Apr Apr Dec Jan Apr Dec Jan Apr Apr Dec Jan Apr Apr Dec Jan Apr Apr Apr Apr Apr Apr Apr Dec Jan Apr Apr Apr Apr Apr Apr Apr Apr Apr Apr	36 60 54 8 10 59 46 70 46 60 50 54 60 50 54 60 54 46 25 54 46 26 54 54 54 54 54 54 54 54 54 54 54 54 54
WBMFL, WL7AKZ Lewart KA2QOU WA3IAC N6HI W9ODK NB9K WB2DVU Lewart NOBM KA2QOU WB2UVU Lewart NOBM KA2QOU WB8IKO WB8TPD WB8NQK WB8TPD WB8DQK WB8TPD WB8DQK WB8TPD WB8DQK WB8TPD WB8DQK WB8TPD WB8DQK WB8TPD WB8DQK KE4PC WA4BLC WB8TPD WB8DQK KE4PC WA4BLC WB8TPD WB8DQK KE4PC WA8DDK KE4PC WB8DQK KE4PC WB8DDK KA2QOM WB8TPD WB8DQK KE4PC WA8DDK KE4PC WB8DDK KA1PV WB8DDK KA1PV WB8DMK KE4PC WB8DMK	<text></text>	May Feb Apr Dec Feb Apr Oct Jul Nov Jun Feb Jan Apr Apr Jan Nov Feb Sep Jan Nov	36 60 54 40 59 46 70 34 60 50 54 54 54 54 54 54 54 54 54 54
WBMFL, WL7AKZ Lewart KA2QOU WA3IAC N6HI W9ODK NB9K WB0DK NB9K WB2UVU Lewart NOBM KA2QOU WB2UVU Lewart NOBM KA2QOU WB2UVU Lewart NOBM KA2QOU WB2UVU Lewart NOBM KA2QOU WB2UVU Lewart NOBM KA2QOU WB3RWU WB2UVU Lewart NOBM KA2QOU WB3RWU WB3TPD WB6NQK W3RWU W9ODK KE4PC WAMMRG W6WTU W6LOB K4IPV WB8OMK Staff	the Special Forces PRC-64 TRS-80 code teacher for the Apple computer one-chip switched cap filter is an 80-Hz filter too wide? VIC-20 program and hardware the ultimate switched cap filter sure cure for keybounce put your C-64 on RTTY automatic beam pointing TRS-80 code teacher add a second keyboard to your CoCo for the Apple computer fibre your programs in ROM one-chip WEFAX decoder for the C-64 text-to-speech algorithm for your computer ATTY for the H-89 VIC-20 program and hardware home-brew a printer cable less than \$10 how to bias transistor amps more RAM for your VIC-20 Basic transmission line design program two-chip RTTY TU gilts for hams	May Feb Apr Dec Feb Apr Oct Jul Nov Jun Feb Jan Apr Jan Apr Jan Nov Feb Jan Nov Feb Jan Nov Feb Jan Apr Oct Jul Nov Jun Feb Jan Oct Jul Nov Jun Feb Jan Oct Jul Nov Jun Feb Jan Oct Jul Nov Jun Feb Jan Oct Jul Nov Jun Feb Jan Oct Jul Nov Jan Oct Oct Oct Jan Oct Da Oct Jan Oct Jan Oct Da Oct Jan Oct Da Da Oct Da Da Da Da Da Oct Da Da Da Da Da Da Da Da Da Da Da Da Da	36 60 54 40 59 46 70 34 60 50 54 54 54 54 54 54 54 54 54 54
WBMFL, WL7AKZ Lewart KA2QOU WA3IAC N6HI W9ODK NB9K WB0DK NB9K WB2UVU Lewart NOBM KA2QOU WB2UVU Lewart NOBM KA2QOU WB2UVU Lewart NOBM KA2QOU WB2UVU Lewart NOBM KA2QOU WB2UVU Lewart NOBM KA2QOU WB2UVU Lewart NOBM KA2QOU WB2UVU Lewart NOBM KA2QOU WB2UVU Lewart NOBM KA2QOU WB2UVU Lewart NOBM KA2QOU WB2UVU Lewart NOBM KA2QOU WB3TPD WB6NQK W3RWU W9ODK KE4PC WAMMRG W6WTU W6LOB K4IPV WB8OMK Staff	<text></text>	May Feb Apr Dec Feb Apr Oct Jul Nov Jun Feb Jan Apr Mar Oct Jan Nov Feb Sep Jan Nov Feb Ct Sep Jan Apr Oct Apr Apr Oct Apr Oct Apr Apr Apr Apr Apr Apr Apr Apr Apr Apr	36 54 40 54 40 54 54 54 54 54 54 54 54 54 54
WBMFL, WL7AKZ Lewart KA2QOU WA3IAC N6HI W9ODK NB9K WB0DK NB9K WA4BLC W8CHK, WB8YOB WB2UVU Lewart NOBM KA2QOU WB2UVU Lewart NOBM KA2QOU WB8IKO WB8TPD WB8NQK WB8TPD WB8NQK WB8TPD WB8NQK W3RWU W9ODK KE4PC WA0MRG W6WTU W9ODK KE4PC WA0MRG W6WTU W80OMK Staff W1BEL W5VSR	the Special Forces PRC-64 TRS-80 code teacher for the Apple computer one-chip switched cap filter is an 80-Hz filter too wide? VIC-20 program and hardware the ultimate switched cap filter sure cure for keybounce put your C-64 on RTTY automatic beam pointing TRS-80 code teacher add a second keyboard to your CoCo for the Apple computer store your programs in ROM one-chip WEFAX decoder for the C-64 text-to-speech algorithm for your computer ATTY for the H-89 VIC-20 program and hardware home-brew a printer cable leas than S10 how to bias transistor amps more RAM for your VIC-20 Basic transmission line design program two-chip RTTY TU gitts for hams the mechanics of packet us a little common sense	May Feb Apr Dec Feb Apr Dec Feb Apr Oct Jul Nov Jun Feb Jan Apr Dan Apr Jan Nov Feb Sep Jan Nov Aug Oct Jun	36 60 54 810 54 60 50 54 60 50 54 54 54 54 54 54 54 54 54 54
WBMFL, WL7AKZ Lewart KA2QOU WA3IAC N6HI W9ODK NB9K WB9K WB9K WB9K WB2UVU Lewart NOBM KA2QOU WB2UVU Lewart NOBM KA2QOU WB2UVU Lewart NOBM KA2QOU WB2UVU Lewart NOBM KA2QOU WB2UVU Lewart NOBM KA2QOU WB2UVU Lewart NOBM KA2QOU WB2UVU Lewart NOBM KA2QOU WB2UVU Lewart NOBM KA2QOU WB2UVU Lewart NOBM KA2QOU WB3TPD WB6NQK W3RWU W9ODK KE4PC WAMMRG W6WTU W6LOB K4IPV W6BOMK Staff W1BEL W5VSR	the Special Forces PRC-64 TRS-80 code teacher for the Apple computer one-chip switched cap filter is an 80-Hz filter too wide? VIC-20 program and hardware the ultimate switched cap filter sure cure for keybounce put your C-64 on RTTY automatic beam pointing TRS-80 code teacher add a second keyboard to your CoCo for the Apple computer store your programs in ROM one-chip WEFAX decoder for the C-64 text-to-speech algorithm for your computer RTTY for the H-89 VIC-20 program and hardware home-brew a printer cable leas than S10 how to bias transistor amps more RAM for your VIC-20 Basic transmission line design program two-chip RTTY TU gifts for hams	May Feb Apr Dec Feb Apr Oct Jul Nov Jun Feb Jan Apr Jan Nov Feb Jan Nov Feb Jan Nov Feb Jan Nov Feb Jan Jul Jul Jun Jun Jun Jun Jun Jun Jun Jun Jun Jun	36 54 40 54 40 54 54 54 54 54 54 54 54 54 54
WBMFL, WL7AKZ Lewart KA2QOU WA3IAC N6HI W9ODK NB9K WB0DK NB9K WA4BLC W8CHK, WB8YOB WB2UVU Lewart NOBM KA2QOU WB2UVU Lewart NOBM KA2QOU WB8IKO WB2UVU Lewart NOBM KA2QOU WB8IKO WB8TPD WB8NQK WB8TPD WB8NQK W3RWU W9ODK KE4PC WAMMRG W6WTU W9ODK KE4PC WAMMRG W6WTU W90DK KE4PC W6BOMK Staff W1BEL W5VSR	the Special Forces PRC-64 TRS-80 code teacher for the Apple computer one-chip switched cap filter is an 80-Hz filter too wide? VIC-20 program and hardware the ultimate switched cap filter sure cure for keybounce put your C-64 on RTTY automatic beam pointing TRS-80 code teacher add a second keyboard to your CoCo for the Apple computer store your programs in ROM one-chip WEFAX decoder for the C-64 text-to-speech algorithm for your computer RTTY for the H-89 VIC-20 program and hardware home-brew a printer cable less than S10 how to bias transistor amps more RAM for your VIC-20 Basic transmission line design program two-chip RTTY TU gitts for hams	May Feb Apr Dec Feb Apr Dec Feb Apr Dec Jul Nov Jun Feb Jan Apr Dan Apr Dan Apr Dan Apr Dec Jul Nov Jan Apr Dec Jul Nov Jan Apr Oct Jul Nov Jan Apr Oct Jul Nov Jan Apr Oct Jul Nov Jan Apr Oct Jul Nov Jan Apr Oct Jul Nov Jan Apr Oct Jul Nov Jan Apr Oct Jul Nov Jan Apr Oct Jul Nov Jan Apr Oct Jul Nov Jan Apr Oct Jan Apr Oct Jan Apr Oct Jan Apr Oct Jan Apr Oct Jan Apr Oct Jan Apr Oct Jan Apr Apr Apr Apr Apr Apr Apr Apr Apr Apr	36 60 54 8 10 59 46 70 34 60 50 54 60 50 54 60 26 54 46 26 54 46 26 54 28 40 26 54 46 26 54 54 26 54 54 26 54 54 26 54 54 26 55 54 55 54 55 55 55 55 55 55 55 55 55
WBMFL, WL7AKZ Lewart KA2QOU WA3IAC N6HI W9ODK NB9K WB0DK NB9K WA4BLC W8CHK, WB8YOB WB2UVU Lewart NOBM KA2QOU WB2UVU Lewart NOBM KA2QOU WB2UVU Lewart NOBM KA2QOU WB2UVU Lewart NOBM KA2QOU WB2UVU Lewart NOBM KA2QOU WB2UVU Lewart NOBM KA2QOU WB2UVU Lewart NOBM KA2QOU WB2UVU Lewart NOBM KA2QOU WB3TPD WB6NQK W3RWU W9ODK KE4PC WAMMRG W5WTU W6LOB KAIPV W6BOMK Staff W1BEL W5VSR	the Special Forces PRC-64 TRS-80 code teacher for the Apple computer one-chip switched cap filter is an 80-Hz filter too wide? VIC-20 program and hardware the ultimate switched cap filter sure cure for keybounce put your C-64 on RTTY automatic beam pointing TRS-80 code teacher add a second keyboard to your CoCo for the Apple computer store your programs in ROM one-chip WEFAX decoder for the C-64 text-to-speech algorithm for your computer RTTY for the H-89 VIC-20 program and hardware home-brew a printer cable less than S10 how to bias transistor amps more RAM for your VIC-20 Basic transmission line design program two-chip RTTY TU gifts for hams	May Feb Apr Dec Feb Apr Oct Jul Nov Jun Feb Jan Apr Jan Nov Feb Jan Nov Feb Jan Nov Feb Jan Nov Feb Jan Jul Jul Jun Jun Jun Jun Jun Jun Jun Jun Jun Jun	36 60 54 8 10 59 46 70 34 60 50 54 60 50 54 60 26 54 46 26 54 46 26 54 28 40 26 54 46 26 54 54 26 54 54 26 54 54 26 54 54 26 55 54 55 54 55 55 55 55 55 55 55 55 55
WBMFL, WL7AKZ Lewart KA2QOU WA3IAC N6HI W9ODK NB9K WB0DK NB9K WA4BLC W8CHK, WB8YOB WB2UVU Lewart NOBM KA2QOU WB2UVU Lewart NOBM KA2QOU WB8IKO WB2UVU Lewart NOBM KA2QOU WB8IKO WB8TPD WB8NQK WB8TPD WB8NQK W3RWU W9ODK KE4PC WAMMRG W6WTU W9ODK KE4PC WAMMRG W6WTU W90DK KE4PC W6BOMK Staff W1BEL W5VSR	the Special Forces PRC-64 TRS-80 code teacher for the Apple computer one-chip switched cap filter is an 80-Hz filter too wide? VIC-20 program and hardware the ultimate switched cap filter sure cure for keybounce put your C-64 on RTTY automatic beam pointing TRS-80 code teacher add a second keyboard to your CoCo for the Apple computer store your programs in ROM one-chip WEFAX decoder for the C-64 text-to-speech algorithm for your computer RTTY for the H-89 VIC-20 program and hardware home-brew a printer cable less than S10 how to bias transistor amps more RAM for your VIC-20 Basic transmission line design program two-chip RTTY TU gitts for hams	May Feb Apr Dec Feb Apr Dec Feb Apr Dec Jul Nov Jun Feb Jan Apr Dan Apr Dan Apr Dan Apr Dec Jul Nov Jan Apr Dec Jul Nov Jan Apr Oct Jul Nov Jan Apr Oct Jul Nov Jan Apr Oct Jul Nov Jan Apr Oct Jul Nov Jan Apr Oct Jul Nov Jan Apr Oct Jul Nov Jan Apr Oct Jul Nov Jan Apr Oct Jul Nov Jan Apr Oct Jul Nov Jan Apr Oct Jan Apr Oct Jan Apr Oct Jan Apr Oct Jan Apr Oct Jan Apr Oct Jan Apr Oct Jan Apr Apr Apr Apr Apr Apr Apr Apr Apr Apr	36 54 8 10 59 46 70 34 660 50 54 36 24 12 659 44 640 258 54 30 26 54 30
WBMFL, WL7AKZ Lewart KA2QOU WA3IAC N6HI W9ODK NB9K WB0DK NB9K WA4BLC W8CHK, WB8YOB WB2UVU Lewart NOBM KA2QOU WB2UVU Lewart NOBM KA2QOU WB2UVU Lewart NOBM KA2QOU WB2UVU Lewart NOBM KA2QOU WB2UVU Lewart NOBM KA2QOU WB2UVU Lewart NOBM KA2QOU WB2UVU Lewart NOBM KA2QOU WB2UVU Lewart NOBM KA2QOU WB3TPD WB6NQK W3RWU W9ODK KE4PC WAMMRG W5WTU W6LOB KAIPV W6BOMK Staff W1BEL W5VSR	the Special Forces PRC-64 TRS-80 code teacher for the Apple computer one-chip switched cap filter is an 80-Hz filter too wide? VIC-20 program and hardware the ultimate switched cap filter sure cure for keybounce put your C-64 on RTTY automatic beam pointing TRS-80 code teacher add a second keyboard to your CoCo for the Apple computer store your programs in ROM one-chip WEFAX decoder for the C-64 text-to-speech algorithm for your computer RTTY for the H-89 VIC-20 program and hardware home-brew a printer cable less than S10 how to bias transistor amps more RAM for your VIC-20 Basic transmission line design program two-chip RTTY TU gifts for hams	May Feb Apr Dec Feb Apr Dec Feb Apr Dec Feb Apr Dec Jul Nov Jun Jun Jan Apr Jan Apr Jan Nov Feb Jan Nov Feb Jun Jun Vov Vov Jun Vov Vov Vov Jun Vov Vov Vov Vov Vov Vov Vov Vov Vov Vov	36 54 8 10 9 46 70 34 60 50 54 36 24 2 59 44 64 02 58 54 28 40 26 54 30 36
WBMFL, WL7AKZ Lewart KA2QOU WA3IAC N6HI W9ODK NB9K WB0DK NB9K WA4BLC W8CHK, WB8YOB WB2UVU Lewart NOBM KA2QOU WB8IKO WB2UVU Lewart NOBM KA2QOU WB8IKO WB8TPD WB8NQK WB8TPD WB8NQK W3RWU WB8NQK W3RWU W9ODK KE4PC WA0MRG W6WTU W9ODK KE4PC WA0MRG W6WTU W80OMK Staff W1BEL W5VSR	the Special Forces PRC-64 TRS-80 code teacher for the Apple computer one-chip switched cap filter is an 80-Hz filter too wide? VIC-20 program and hardware the ultimate switched cap filter sure cure for keybounce put your C-64 on RTTY automatic beam pointing TRS-80 code teacher add a second keyboard to your CoCo for the Apple computer store your programs in ROM one-chip WEFAX decoder for the C-64 text-to-speech algorithm for your computer RTTY for the H-89 VIC-20 program and hardware home-brew a printer cable less than S10 how to bias transistor amps more RAM for your VIC-20 Basic transmission line design program two-chip RTTY TU gifts for hams the mechanics of packet use a little common sense a guided tour how to do it the benefits of trapezoidal power use surplus PC boards fun for your club	May Feb Apr Dec Feb Apr Dec Jul Nov Jul Nov Jul Nov Jul Nov Jul Nov Jul Nov Aug Oct Jul Nov Jul Nov	36 54 8 10 59 46 70 34 660 50 54 36 24 12 659 44 640 258 54 10 56 54 36 16 56 56 56 56 56 56 56 56 56 56 56 56 56
WBMFL, WL7AKZ Lewart KA2QOU WA3IAC N6HI W9ODK NB9K WA4BLC W8CHK, WB8YOB WB2UVU Lewart NOBM KA2QOU WB2UVU Lewart NOBM KA2QOU WB8IKO WB2UVU Lewart NOBM KA2QOU WB2UVU Lewart NOBM KA2QOU WB2UVU Lewart NOBM KA2QOU WB2UVU Lewart NOBM KA2QOU WB2UVU Lewart NOBM KA2QOU WB2UVU Lewart NOBM KA2QOU WB2UVU Lewart NOBM KA2QOU WB3TPD WB8NQK WB8TPD WB8NQK WB8TPD WB8NQK WB8OMK Staff W1BEL W5VSR KT2B WF8P W6HDM Thompson WD6R Staff	the Special Forces PRC-64 TRS-80 code teacher for the Apple computer one-chip switched cap filter is an 80-Hz filter too wide? VIC-20 program and hardware the ultimate switched cap filter sure cure for keybounce put your C-64 on RTTY automatic beam pointing TRS-80 code teacher add a second keyboard to your CoCo of the Apple computer store your programs in ROM one-chip WEFAX decoder for the C-64 text-to-speech algorithm for your computer RTTY for the H-89 VIC-20 program and hardware home-brew a printer cable leas than \$10 how to bias transistor amps more RAM for your VIC-20 Basic transmission line design program two-chip RTTY TU gifts for hams the mechanics of packet use a little common sense a guided tour how to do it the benefits of trapezoidal power use surplus PC boards fun for your club the Hamvention in pictures fun coaxial ground revisited	May Feb Apr Dec Feb Apr Dec Jul Nov Jun Feb Jan Apr Dan Apr Da	36 54 8 10 59 46 70 34 60 50 54 60 50 54 60 59 44 60 26 54 54 28 40 26 54 30 51 52
WBMFL, WL7AKZ Lewart KA2QOU WA3IAC N6HI W9ODK NB9K WA4BLC W8CHK, WB8YOB WB2UVU Lewart NOBM KA2QOU WB2UVU Lewart NOBM KA2QOU WB2UVU Lewart NOBM KA2QOU WB2UVU Lewart NOBM KA2QOU WB2UVU Lewart NOBM KA2QOU WB2UVU Lewart NOBM KA2QOU WB2UVU Lewart NOBM KA2QOU WB2UVU Lewart NOBM KA2QOU WB3TPD WB3NQK WB3TPD WB3NQK WB3RWU WB3OMK K4IPV WB0OMK Staff W1BEL W5VSR KT2B WF8P W6HDM Thompson WD6R Staff W0WUZ K4YKZ	the Special Forces PRC-64 TRS-80 code teacher for the Apple computer one-chip switched cap filter is an 80-Hz filter too wide? VIC-20 program and hardware the ultimate switched cap filter sure cure for keybounce put your C-64 on RTTY automatic beam pointing TRS-80 code teacher add a second keyboard to your CoCo of the Apple computer store your programs in ROM one-chip WEFAX decoder for the C-64 text-to-speech algorithm for your computer RTTY for the H-89 VIC-20 program and hardware home-brew a printer cable leas than \$10 how to bias transistor amps more RAM for your VIC-20 Basic transmission line design program two-chip RTTY TU gifts for hams the mechanics of packet use a little common sense a guided tour how to do it the benefits of trapezoidal power use surplus PC boards fun for your club the Hamvention in pictures fue coaxial ground revisited a cross between packet radio and repeaters	May Feb Apr Dec Feb Apr Dec Feb Apr Dec Jul Nov Jul Nov	36 54 8 10 59 46 70 34 66 0 50 54 36 24 25 59 44 64 0 25 54 30 56 54 50 56 54 50 56 54 50 56 54 50 56 56 54 50 56 56 56 56 56 56 56 56 56 56 56 56 56
WBMFL, WL7AKZ Lowart KA2QOU WA3IAC N6HI W9ODK NB9K WB0DK NB9K WB2UVU Lowart NOBM KA2QOU WB2UVU Lowart NOBM KA2QOU WB2UVU Lowart NOBM KA2QOU WB2UVU Lowart NOBM KA2QOU WB2UVU Lowart NOBM KA2QOU WB2UVU Lowart NOBM KA2QOU WB2UVU Lowart NOBM KA2QOU WB2UVU Lowart NOBM KA2QOU WB2UVU Lowart NOBM KA2QOU WB3ODK KE4PC WA0MRG W6UOB K4IPV WB8OMK Staff W1BEL W5VSR KT2B WF6P W6HDM Thompson WD6R Staff W00FR Staff	Ite Special Forces PRC-64 TRS-80 code teacher for the Apple computer one-chip switched cap filter is an 80-Hz filter too wide? VIC-20 program and hardware the ultimate switched cap filter sure cure for keybounce put your C-64 on RTTY automatic beam pointing TRS-80 code teacher add a second keyboard to your CoCo for the Apple computer store your programs in ROM one-chip WEFAX decoder for the C-64 text-to-speech algorithm for your computer RTTY for the H-89 VIC-20 program and hardware home-brew a printer cable less than \$10 how to bias transistor amps more RAM for your VIC-20 Basic transmission line design program two-chip RTTY TU gilts for hams the mechanics of packet use a little common sense a guided tour how to do it the benefits of trapezoidal power use surplus PC boards fun for your club the Hamvention in pictures the coaxial ground revisited a cross between packet radio and repeaters optimizing microphone response	May Feb Apr Dec Feb Apr Dec Jul Nov Jul Nov	36 54 8 10 59 46 70 34 66 05 54 36 24 2 55 44 64 02 56 54 28 04 26 56 44 30 56 152 48 44
WBMFL, WL7AKZ Lowart KA2QOU WA3IAC N6HI W9ODK NB9K WB0DK NB9K WB2UVU Lowart NOBM KA2QOU WB2UVU Lowart NOBM KA2QOU WB8IKO WB2UVU Lowart NOBM KA2QOU WB8IKO WB2UVU Lowart NOBM KA2QOU WB8IKO WB2UVU Lowart NOBM KA2QOU WB8IKO WB8UVU WB8OUK KE4PC WAMMRG W6WTU WB0DK KE4PC WAMMRG W6WTU WB8OMK KE4PC WAMMRG W6WTU WB8OMK KE4PC WAMMRG W6WTU WB8OMK KT2B K1PV WB8OMK K4IPV WB8OMK K4IPV WB8OMK K4IPV WB8OMK K4IPV WB8OMK	the Special Forces PRC-64 TRS-80 code teacher for the Apple computer one-chip switched cap filter is an 80-Hz filter too wide? VIC-20 program and hardware the ultimate switched cap filter sure cure for keybounce put your C-64 on RTTY automatic beam pointing TRS-80 code teacher add a second keyboard to your CoCo for the Apple computer store your programs in ROM one-chip WEFAX decoder for the C-64 text-to-speech algorithm for your computer RTTY for the H-89 VIC-20 program and hardware home-brew a printer cable leas than \$10 how to bias transistor amps more RAM for your VIC-20 Basic transmission line design program two-chip RTTY TU gifts for hams the mechanics of packet use a little common sense a guided tour how to do it the benefits of trapezoidal power use surplus PC boards fun for your club the Hamvention in pictures the coaxial ground revisited a cross between packet radio and repeaters optimizing microphone response 8,000 people meet ham radio	May Feb Apr Dec Feb Apr Dec Feb Apr Dec Jul Nov Jul Nov	36 54 8 10 59 46 70 34 66 50 54 36 24 12 55 94 46 40 56 55 43 56 43 36 16 32 84 44 44 46 36 54 54 54 56 44 36 16 32 84 44 44
WBMFL, WL7AKZ Lewart KA2QOU WA3IAC N6HI W9ODK NB9K WB2UVU Lewart NOBM KA2QOU WB2UVU Lewart NOBM KA2QOU WB2UVU Lewart NOBM KA2QOU WB2UVU Lewart NOBM KA2QOU WB2UVU Lewart NOBM KA2QOU WB2UVU Lewart NOBM KA2QOU WB2UVU Lewart NOBM KA2QOU WB2UVU Lewart NOBM KA2QOU WB2UVU Lewart NOBM KA2QOU WB2UVU Lewart NOBM KA2QOU WB3TPD WB6NQK W3RWU W9ODK KE4PC WA&MRG W6WTU W9ODK KE4PC WA&MRG W6WTU W9ODK KE4PC W6BOMK Staff W1BEL W5VSR KT2B WF6P W6HDM Thompson WD6R Staff W0WUZ K4YKZ K9EID Azzalina Phenix	the Special Forces PRC-64 TRS-80 code teacher for the Apple computer one-chip switched cap filter is an 80-Hz filter too wide? VIC-20 program and hardware the ultimate switched cap filter sure cure for keybounce put your C-64 on RTTY automatic beam pointing TRS-80 code teacher add a second keyboard to your CoCo for the Apple computer store your programs in ROM one-chip WEFAX decoder for the C-64 text-to-speech algorithm for your computer RTTY for the H-89 VIC-20 program and hardware home-brew a printer cable leas than \$10 how to bias transistor amps more RAM for your VIC-20 Basic transmission line design program two-chip RTTY TU gifts for hams the mechanics of packet use a little common sense a guided tour how to do it the benefits of trapezoidal power use surplus PC boards fun for your club the Hamvention in pictures the coaxial ground revisited a cross between packet radio and repeaters optimizing microphone response 8,000 people meet ham radio	May Feb Apr Dec Feb Apr Dec Jul Nov Jun Feb Jan Apr Dan Apr Da	36 54 8 10 59 46 70 34 66 05 54 36 24 2 25 54 46 40 25 35 54 28 40 26 58 44 30 56 15 2 48 44 45 2
WBMFL WL7AKZ Lewart KA2QOU WA3IAC N6HI W9ODK NB9K W9ODK NB9K W8CHK, WB8YOB WB2UVU Lewart NOBM KA2QOU WB2UVU Lewart NOBM KA2QOU WB8IKO WB8TPD WB8NQK WB8TPD WB8NQK W3RWU W9ODK KE4PC WA8MRG W6WTU W9ODK KE4PC WA8MRG W6WTU W9ODK KE4PC WA8MRG W6WTU W9ODK KE4PC WA8MRG W6WTU W90DK KE4PC WA8MRG W6WTU W88OMK Staff W1BEL W5VSR KT2B WF6P W6HDM Thompson WD6R Staff W6WUZ K4YKZ K9EID Azzalina Phenix KB6HQS	Ite Special Forces PRC-64 TRS-80 code teacher for the Apple computer one-chip switched cap filter is an 80-Hz filter too wide? VIC-20 program and hardware the ultimate switched cap filter sure cure for keybounce put your C-64 on RTTY automatic beam pointing TRS-80 code teacher add a second keyboard to your CoCo for the Apple computer store your programs in ROM one-chip WEFAX decoder for the C-64 text-to-speech algorithm for your computer RTTY for the H-89 VIC-20 program and hardware home-brew a printer cable less than S10 how to bias transistor amps more RAM for your VIC-20 Basic transmission line design program two-chip RTTY TU gifts for hams the mechanics of packet use a little common sense a guided tour how to do it the benefits of trapezoidal power use surplus PC boards fun for your club the Hamvention in pictures the coaxial ground revisited a cross between packet radio and repeaters optimizing microphone responses 8,000 people meet ham radio the Mobius antenna takes on a new twist something your club can do	May Feb Apr Dec Feb Apr Dec Feb Apr Dec Jul Nov Jul Nov	36 54 8 10 59 46 70 34 60 50 54 60 52 59 44 64 02 56 54 28 40 26 56 44 30 56 152 88 44 452
WBMFL, WL7AKZ Lewart KA2QOU WA3IAC N6HI W9ODK NB9K WB2UVU Lewart NOBM KA2QOU WB2UVU Lewart NOBM KA2QOU WB2UVU Lewart NOBM KA2QOU WB2UVU Lewart NOBM KA2QOU WB2UVU Lewart NOBM KA2QOU WB2UVU Lewart NOBM KA2QOU WB2UVU Lewart NOBM KA2QOU WB2UVU Lewart NOBM KA2QOU WB2UVU Lewart NOBM KA2QOU WB2UVU Lewart NOBM KA2QOU WB3TPD WB6NQK W3RWU W9ODK KE4PC WA&MRG W6WTU W9ODK KE4PC W3RWU W9ODK KE4PC W3RWU W9ODK KE4PC W3RWU W9ODK KE4PC W3RWU W9ODK KE4PC W6HDM KA1PV W0WUZ K41PV WB8OMK Thompson WD6R Staff W0WUZ K4YKZ K9EID Azzalina Phenix	the Special Forces PRC-64 TRS-80 code teacher for the Apple computer one-chip switched cap filter is an 80-Hz filter too wide? VIC-20 program and hardware the ultimate switched cap filter sure cure for keybounce put your C-64 on RTTY automatic beam pointing TRS-80 code teacher add a second keyboard to your CoCo for the Apple computer store your programs in ROM one-chip WEFAX decoder for the C-64 text-to-speech algorithm for your computer RTTY for the H-89 VIC-20 program and hardware home-brew a printer cable leas than \$10 how to bias transistor amps more RAM for your VIC-20 Basic transmission line design program two-chip RTTY TU gifts for hams the mechanics of packet use a little common sense a guided tour how to do it the benefits of trapezoidal power use surplus PC boards fun for your club the Hamvention in pictures the coaxial ground revisited a cross between packet radio and repeaters optimizing microphone response 8,000 people meet ham radio	May Feb Apr Dec Feb Apr Dec Jul Nov Jun Feb Jan Apr Dan Apr Da	360 548 10 59 46 70 34 660 50 54 36 24 12 559 44 64 02 56 54 03 56 56 44 03 56 15 24 54 44 52 38 44 45 28 40 26 56 44 03 56 15 24 54 44 52 38 56 56 56 56 56 56 56 56 56 56 56 56 56

At: Part II
Gadgets
Army Surplus CW
Curious About Code?
Get With the Program and Speed
Up Your Code
Narrow-Minded Filtering
Razor-Sharp CW
The Basics of Computer CW
The DXer's SCF
VO
C-64 S-s-s-tutter Fix
Commodore's RTTY Riot
Computer Rotor Control
Curious About Code?
Double Your Computing Power!
Get With the Program and Speed
Up Your Code
Inside CoCo's ROMpak
Just the FAX, Ma'am
More Cheap Talk
Terminal Teletype
The Basics of Computer CW
The Commodore Cable Caper
The Perfect RTTY Filter
Transistors On The Bias
VIC RAMification: Part III
Watts My Line
Working 2ICTU
73's Annual Holiday Shopping
Guide
Miscellaneous
A Packet Primer
A Simple Way to Measure SSB PEP
A Walk Through the VHF/UHF
Spectrum
Administering the Novice Exam
Are Sine Waves Sacred?
Born-Again Bargain Boards
Bozo And the B-Hunt
Dayton '86
Defuse RFI
Digital Simplex Repeaters
Everybody Equalize!
Future Hams of America
Genius Brings Home the Bacon
HAMS Against Drunk Driving
Hams In Space

How To Build A Great Ham Club Instruction Instructions	W2NSD/1 N6HYK	advice from Wayne what's missing from them	Jul Mar	1.0
Japan's Hush-Hush Rushbox	PAØSE	secret radio from WWII	Mar	100
Lightning Never Strikes	WOWUZ	practical lightning protection	Aug	100
Little or No Resistance	AJON	mysterious world of superconduction	Jan	
Lousy Inconsiderate Dummies	W2NSD/1	lids we love to hate	May	11
Make the Switch to PIN Diodes	OA4KO/YV5	replace relays with silent diodes	Oct	
No Free Lunches	W6HDM KT2B	perpetual motion update	Nov	
Nobody Died Publish Or Perish	N1BLH	experiences of a first-time contester how to do a club newsletter	Dec	
Some Guys Make It	K2ORS	classic humor from 73's cellar	Jun	
The Day the Aliens Landed				
in Limerick, Maine	W1ROM	the ultimate eyeball QSO	May	pt
The Dayton Hamvention '86	WA4BPI	preview of attractions	Apr	1
The End of the Rope	K9AZG	the 1986 Ham Humor Award winner	Oct	264
The Potabilities Are Endless	KA7AWD	how to pot a project	Apr	
This Pileup's For You! Total Solar	K2SDD WB8VGE	how to generate them turn sunshine into sine waves	Dec May	
Troubleshooting With the DMM	Davidson	step-by-step tutorial	1000	5
reasonabling mining shift		stop of each lateral		
Mobile		and the second		er
A Pedal-Pushing Power Plant Faster Than A Patch, It's	WA8WTE	bicycle power generator	Nov	5
Speed Dialer	K7UKW	one-button autodialer	Mar	2
Hams In Space	KW10	W5LFL and WØORE talk about their flights	Jun	3
Kit Corner: the DSE Radio				
Direction Finder	Swain	Australian RDFing	Jul	6
Radio to Go	WBØWPY	inexpensive VOX headset	May	
The Missing Link	WB2REM	HT control of your HF station	Sep	
The Ramada Radiator 132 Extra Memories for	WA8WVF	\$10 all-band portable antenna	Sep	0
Your FT-107M	LU2HP/ON6JC	three cents per	Mar	3
Modifications				
Agc, PDQ	KX6E	simple add-on agc	May	6
Army Surplus CW	W8MFL, WL7AKZ	the Special Forces PRC-64	May	
Build a Dynamic Duo	VEIVQ	speaker/mike and 12-V adapter for your HT	Feb	
Double Your Computing Power!	NO8M	add a second keyboard to your CoCo	Jan	5
Everybody Equalize!	K9EID	optimizing microphone response	Dec	
Genius Brings Home the Bacon	Phenix	the Mobius antenna takes on a new twist	Jul	
Make The Switch	WB2JJX	add WARC bands to your boat anchor	Dec	2
New Bands for Old Rigs	GW3SB	add three WARC bands onto your boat anchor	Feb	1
Radio to Go	WBØWPY	inexpensive VOX headset	May	
Razzle-Dazzlin' Your Azden	K7UKW	multi mods for the PCS-2000	Feb	
Rebirth of the Eico 221	W5VTJ	super-sensitive surplus voltmeter	Feb	5
Run Silent, Run Beep	PY2AUC	scan indicator for the FT-227RB	Jan	4
Scanning the TR-2400	WB8IKO	quick and dirty	Feb	
The Piggy-Bank Patch	KT2B	autopatch for the Piggy-Bank repeater	Jul	
The RIT Stuff	K1NYX	RIT for the FT-101E	Feb Jun	
Those Tantalizing Twos Jp, Down, and All Around	AL7DS WA2AXO	scanning for the IC-2AT and -02AT scanning for the KDK 2016A	Feb	
/IC RAMification: Part III	WELOB	more RAM for your VIC-20	Feb	- 83
WARC, Rest, and Play	K7KQ	add 10 MHz to the FT-101Z	Feb	6
What You See Is Where You're At: Part II	WA8YKN	universal digital frequency display	May	5
		and a state of the	11000	-
New Products				
20Ace Communications		IECS-200 communication system RC-850 software	Jul Apr	
Advanced Computer Controls Advanced Design Networks		Microloop antennas	Aug	
EA		PK-232 multimode controller	Aug	
Juma Tower		communication tower	Jul	
mateur Packet Alaska		APA VHF/UHF Switch	May	11
ntenna Specialists		mobile CB antennas	Sep	
ntenna Specialists		sector antennas	Dec	
ntique Electronic Supply		one-tube radio kit	Jan	
.P.E. .P.E.		desoldering tools Micro-Clean	Apr	
.P.E. .P.E.		PCB repair kit	Jul	15
RCsoft		1986 Space Satellite Handbook	Jan	
ird Electronic		catalog	Jul	2
. Itoh		color DMPs	Sep	
ambridge Airadio		air traffic guide	Dec	
CIE Manufacturing		Commander II VHF amp	Dec	
elwave ES		mobile catalog BeamCalc Software Toolbox	Jan	
ES oaxial Dynamics		meters	and the second s	2
ommunications Specialists		DI-16 surge suppressor	Feb	100
ommunications Specialists		TS-32HBH encoder/decoder	Apr	
omputer Aided Instructional Syste	ems	Tekdraw	Aug	
ontact East		tool catalog Delta-Zulu IC-2AT case	Feb Jan	
rowley Manufacturing ushcraft		arrestors	Sep :	
avle Tech		CO-AX3 cable stripper	1000	2
avie Tech		CTK-8 crimping kit	12 March 14	76
avie Tech		PRB-50 digital logic probe	Oct	17
avle Tech		tool cases	Nov	
amond Systems		ham tests	Nov	
ck Smith Electronics		Australis I satellite receiver kit	100	76
F. Johnson		Challenger mobile radios	Aug 2	
ectronic Specialists		Modem/Power/Static Pac PDS-11 modem protection	Feb 6 Dec 1	
ectronic Specialists ectronic Specialists		UPS		18
ectronic Specialists		Santec ST-20T	1.0	76
ron Enterprises		Rf Notes 2 software	Mar 6	
I'ON Emerprises		Rf Notes 3 software		18
		Super Modern 1200	Jan 7	76
tron Enterprises			OVER GALES	1000
tron Enterprises verett/Charles ox Tango		newsletter index	May 1	
tron Enterprises verett/Charles ox Tango irard Electronics rove Enterprises			May 1 Nov 1 Dec 1	19

Grove Enterprises
Grove Enterprises
Grove Enterprises
Hamilton and Area Packet Ne Hamtronics
Hamtronics
Hamtronics
Heathkit
Heathkit Heathkit
Howard Sams & Co.
Howard Sams & Co.
Howard Sams & Co.
ICOM ICOM
ICOM
ICOM
ICOM
International Radio
J.S. Technology Jensen Tools
Jensen Tools
Jensen Tools
Kalglo Kalglo
Kantronics
Kaul-Tronics
KB1T Radio Specialties
Kenwood
Kenwood Larsen
Larsen
Larsen
Lynx
MFJ Meadowlake
Medford Specialized Services
Mercer Electronics
Mercer Electronics
Mercer Electronics Mercer Electronics
Metz
Microwave Modules
Microwave Modules
Midland Miracle Rod
Mirage/KLM
Multibotics
NES
Naval Electronics
Nel-Tech Labs Nemal
Ohm/Electronics
Orion Hi-Tech
Ovonic
P.C. Electronics
PacComm Palomar Engineers
R. A. Kent
Radio Engineers
Rapid Systems
Rapitech Systems Regency Electronics
Regency Electronics
Regency Electronics
Resultant Engineering
Selco Products Selectone
Selectone
Sencore
Shure Brothers
Sibex
Sony Standard Communications
Stone Mountain Engineering
TAB Books
-
Technigroup Torontel
Trio Technology
Uncle Bill's Fine Software
Uncle Bill's Fine Software
VoCom Wiener's Edge Software
Winner's Edge Software Winner's Edge Software
Wm. M. Nye
Xcelite
Xcelite
Xcelite Yaesu
Yaesu
Yaesu
Power Supplies
A Better Money-Maker
A Pedal-Pushing Power Plant A Power Supply Primer: Part I
Total Solar
Receiving
A Connoisseur's Microwave
Converter

W

	Omni antenna	Mar 64
	Scanner Beam	Feb 66
	The Listener's Handbook	Mar 65
ork	IBM PC packet adapter	Apr 18
	catalog	Jul 21
	GaAsFET preamps	Feb 66
	low-band preamps	May 19
	catalog	Oct 17
	HD-1422 antenna noise bridge	Feb 66
	HW-6502 transceiver	Apr 18
	Basic Electricity series	May 18
	Commodore ham software	Dec 19
	IC Op-Amp Cookbook	Oct 16
	IC-A2 accessories	Sep 21
	IC-03AT and IC-u2AT	Nov 18
	IC-28A/28H mobiles	Jun 18
	IC-48A	Aug 22
	IC-751A HF transceiver	May 18
	8-pole crystal filters	Aug 22
	sinadaptor	Sep 20
	JTK-84 tool kit	Nov 18
	tool catalog	Jun 18
	tool catalog	Nov 19
	LS250 UPS	Jun 18
	Mini-II surge suppressor	Feb 66
	KPC-2 TNC	Apr 19
	mesh antenna	Nov 18
	photo calendar	Nov 19
	R-5000	Nov 18
	TM-2570A/2550A/2530A	Feb 66
	KG-450 antenna	Jun 18
	Kulduckie 2m portable whip	Jul 20
	YA5 yagis	Sep 20
	QC-100 cable-tie tool	Jul 20
	Video Effects Titler	Jan 76
	TEC-200 image film	Jan 76
	aluminum blazing rod	Jun 18
	9120 VOM	Jun 19
	9310 DMM	Oct 17
	9340 pocket DMM	Dec 18
	9370 digital multimeter	Aug 22
	stainless-steel antenna systems	May 19
	MML 144/200S amplifier	Apr 18
	MMT144/28R multimode transverter	Jan 77
	16-channel HT	Feb 66
	brazing rods	Aug 23
	1260 beam	Oct 16
	robotics workshops	Jul 20
	Slimline ohmmeter	Mar 64
	voice-operated squeich	Oct 16
	digital voice keyer	Sep 20
	connectors	Jun 19
	Scooter surge protector	Nov 18
	RC5A antenna rotators	Jul 20
	Compact Silent Generator	Jun 18
	GaAsFET ATV downconverter	Sep 20
	TNC-200	Feb 66
	Tuner Tuner	Sep 21
	Morse key kit	Jul 21
	oscilloscope frequency extenders	Oct 16
	4X4 digital oscilloscope	Oct 16
	Acticon connector	Jun 18
	HX1200 scanner	Apr 18
	HX1500 scanner	Oct 17
	MX-5500 scanner	May 18
	R-2000 repeater controller	Jul 21
	custom-printed knobs and dials	Aug 22
	CTCSS encoder/decoder	Jul 21
	ST-130 Digitone CTCSS encoder	Jan 76
	Z-Meter 2	Jul 20
	550L microphones	Oct 16
	610 oscilloscope memory	Jul 20
	ICF-2010	Dec 19
	RP70K	Dec 18
	757 QSYer	Dec 19
	DX Power: Effective Techniques for Radio	1700mm (10000)
	Amateurs	May 18
	TravelComm 1200	Aug 23
	SSTV system	Nov 18
	PC Code-Pro	Dec 19
	antenna design package	Mar 65
	Commodore code course	Mar 64
	power amps	Feb 66
	Contester II	May 18
	CQWW module	Oct 17
	QRG Display	Jul 21 Oct 17
	coaxial stripper	Oct 17 Dec 18
	crimper	Dec 18 Nov 19
	cutting pliers	100
	AD-2 Duplexer	Sep 21
	FT-767GX	Aug 22
	YS-60/500 meters	Mar 65
WASTTY	13.8-V 20-Amp power supply	Jan 42
WA8WTE	bicycle power generator	Nov 50
K4IPV	everything you need to know about dc	Nov 26
WB8VGE	turn sunshine into sine waves	May 60
Harry	cheap and good	Apr 45
CONST DU	and the second sec	the states

Agc, PDQ
Halt That Hum!
Just the FAX, Ma'am
Make The Switch
Microwave Building Blocks:
The I-I Amplifier
Narrow-Minded Filtering
One Band, One Transistor
Razor-Sharp CW
Shoestring Shortwave
Subaudible Snooping
Super-Selectable Bandpass
Filters
The DXer's SCF
The Hula Hoop Loop
Revisited
The RIT Stuff
Transmitter Hunters: Here's
Your Ammo For Tracking
Two to Ten
WARC, Rest, and Play
Repeaters
CoCo's Compu-Charger
Digital Simplex Repeaters
Run Silent, Run Beep

KX6E

WA4WDL

WB8TPD

WB2JJX

WB6IGP

WA3IAC

WB2EUF

N6HI

K1CLL

KE6VK

PA@SE

NB9K

WEQIF

KINYX

WB8CMC

W85IPM

K2OAW

K4YKZ

KT2B

AL7DS

PYZAUC

K7KQ

The Piggy-Bank Patch Those Tantalizing Twos

Reviews

Reviews	
AEA	AE5V
AEA	KW10
AEA	K9EI
Alinco Electronics	KT28
Ampro	WABWTE/4
Dick Smith Electronics	KT2B
Dick Smith Electronics	WB6PHE
Dick Smith Electronics	WB6PHE
G.W. Morse Keys	VE7BS
Gary Field	KR3T
Heathkit	NIBLH
Heathkit Heathkit	N18LH N18LH
Heathkit	KW10
Heathkit	Danzer
Heathkit	KW10
Horse Sense Software	KW10
Horse Sense Software	KW10
ICOM	KT2B
ICOM	W1XU
ICOM	KT2B
Isotron	KF4PW
Kenwood	KT2B
Kenwood	KT2B
Kit Corner: Build A Two-Tube	
Vintage Receiver	Whitby
Kit Corner: The DSE 500-MHz	
Frequency/Period Counter	KW10
Lance Johnson Engineering	KW10
MFJ	N1BLH
Microwave Modules	KT2B
Microwave Modules	KT2B
Mirage/KLM	KT2B
Nel-Tech	WB8BTH
Regency Electronics	N1BLH
SSB Electronics	KT2B
SSB Electronics	KT2B
Tonna	KT2B
Triangle Electronics	
Laboratories	KF4PV
Twin Oaks Associates	WD9EDT
Uniden-Bearcat	N1BLH
Yaesu	WB9LSS
73's Packet Buying Guide	Staff
RTTY	
	W1BEL
A Packet Primer	NKEK
And If That isn't Enough Beyond Level Two	KA9Q
Birds 'N' Bauds	NK6K et al
Commodore's RTTY Riot	WBCHK, W
Connect Alarmi	KTYZZ
How To Make Friends	MITEE
At 1200 Baud	W2JUP
On The Shelf	NK6K
Precision Packet Tuning	WB2OSZ
Roll A RTTY Scope	WARMAG
Seeing Packet Radio With	
	1

Different Eyes

Survival Training For

Terminal Teletype

Working 2ICTU

The Perfect RTTY Filter

So You Want To Be A Sysop?

Mountaintop Digipeaters

simple add-on agc filter for 60-Hz hum one-chip WEFAX decoder for the C-64 add WARC bands to your boat anchor one tiny chip does it all one-chip switched cap filter quick and dirty pocket receiver is an 80-Hz filter too wide? simple shortwave receive converter very-low-frequency counter the ultimate i-f filter the ultimate switched cap filter deep nulls for the low bands **RIT for the FT-101E** ultra-sensitive 2m fox-hunter transceiving converter add 10 MHz to the FT-101Z world's smartest NiCd conditioner a cross between packat radio and repeaters Jun 48 scan indicator for the FT-227RB autopatch for the Piggy-Bank repeater scanning for the IC-2AT and -02AT

AE5V	Hamcom Terminal Software	Aug 26
and a state of the	PAKRATT 232	Dec 24
111111	PK-64 PAKRATT	Feb 72
	ELH-220GF power amplifier	Nov 20
WABWTE/4	Little Board	Aug 24
KT2B	Commander VHF FM transceiver	May 26
WB6PHE	100-W VHF amplifier kit	Nov 22
WB6PHE	440-MHz mobile transceiver	Oct 18
VE7BS KR3T	PEP/B conversion module	Feb 73 Feb 73
NIBLH	WA1GRC TPS-1 power-supply kit HD-3030 interface	Jul 23
NIBLH	HO-5404 station monitor	Sep 24
NIBLH	HOA-5404-1 Pan Adapter	Oct 20
KW10	HS-148 computer	Dec 22
Danzer	IO-4225 oscilloscope	May 22
KW10	IP-2760 Battery Eliminator	Nov 24
KW10	Radio Interference Analysis	Jan 68
KW10	Radio System Design Calculations	Jan 68
KT2B	IC-1271A 23-cm multimode	Sep 22
W1XU	IC-27A	Jan 70
KT2B	IC-471A	Jun 20
KF4PW	160m antenna kit	Mar 56
KT2B	TH-31AT	Jul 22
KT2B	TS-811A	Jun 20
in the second	199118	
Whitby		Sep 68
(in the second s		and out
KW10		Aug 90
KWIO	Kansas City Keyer	Mar 56
NIBLH	MFJ-1207 TNC-2	Jun 24
KT2B	MML/200-S power amplifier	Mar 62
KT2B	MMT 144/28R transverter	Mar 59
KT2B	C22 A power amplifier	Nov 20
WB8BTH	DVK-100 digital voice keyer	Dec 20
NIBLH	MX-7000	May 20
KT2B	MV 220 preamplifier	Apr 84
KT2B	PA2310 power amplifier	Apr 83
KT2B	55-element antenna	Apr 83
KF4PV	MK-800 memory keyer	Jan 68
WD9EDT	C.W. Tutorsoft and C.C. Testmaster	Feb 72
N1BLH	BOOXTL	May 20
WB9LSS	FT-209RH HT	Jan 66
Staff	goodies and where to get them	Aug 88
W1BEL	the mechanics of packet	Aug 28
NK6K	packet Q&A	Aug 80
KA9Q	packet networking	Aug 74
NK6K et al	flying packet satellites	Aug 58
W8CHK, W88Y08	put your C-64 on RTTY	Nov 34
KTYZZ	one-hour u-build-it	Aug 66
W2JUP	operating packet	Aug 34
NKEK	packet bibliography	Aug 86
WB2OSZ	world's best packet/RTTY tuning indicator	Aug 40
WARMAG	tuning indicator with built-in CRT	Jul 28
N7FDS	how a blind ham copes with packet	Aug 48
WB2MNF	secrets of a successful packet BBS	Aug 50
WB6RAL	practical tips	Aug 68
WSRWU	RTTY for the H-89	Apr 62
WAMARG	less than \$10	Jan 46
WB8OMK	two-chip RTTY TU	Jan 54

Test Gear

May 66

Mar 17

Oct 24

Dec 26

Oct 42

Dec 48

Oct 54

Feb 10

Oct 34

Nov 48

Feb 54

Oct 46

May 42

Feb 44

May 50

Jun 38

Feb 62

Sep 70

Jan 40

Jul 40

Jun 60

Up, Down, and All Around

Don't Be A Kamikaze!
Rebirth of the Elco 221
Rock Solid Rf
Roll A RTTY Scope
Subaudible Snooping
They Threw What Away?
Troubleshooting With
the DMM
Your Bridge Over Trouble
Antenna Tuning
and the second s

PAOSE

the ultimate i-f filter

practical tips

Feb 54

Aug 68

Apr 30

Apr 38

Nov 40

Sep 56

Jul 58

Sep 36.

Feb 28

Oct 40

Dec 34

Dec 44

Dec 26

Apr 66

Jun 38

Feb 62

Apr 45

Apr 42

Aug 58

Feb 40

Jun 48

Sep 46

Mar 20

Jun 52

Oct 42

Dec 40

Feb. 20

Jan 40

Feb 42

May 32

Jul 40

Jun 58

Jun 60

May 50

Feb 36

Theory

A Packet Primer. A Power Supply Primer: Part I A Simple Way to Measure SSB PEP And If That Isn't Enough Are Sine Waves Sacred? Beyond Level Two Birds 'N' Bauds **Build A Digital IC Trainer** Defuse RFI **Digital Simplex Repeaters** Easy Digital Circuit Analysis Genius Brings Home the Bacon How To Make Friends At 1200 Baud Japan's Hush-Hush Rushbox Little or No Resistance Make the Switch to PIN Diodes Messing With Microwaves New Bands for Old Rigs No Free Lunches On The Shelf **Resonant Wire Antennas** Rock Solid Rf

Scaling the Wet Noodle Seeing Packet Radio With **Different Eyes** Selcal and State Machines So You Want To Be A Sysop? Super-Selectable Bandpass Filters Survival Training For

Mountaintop Digipeaters WB6RAL The Care & Feeding of a

W5VTJsuper-sensitive surplus voltmeterFeb51OciepkaPLL-based frequency synthesizerApr74WAØMRGtuning indicator with bulit-in CRTJul28KE6VKvery-low-frequency counterNov48WABWTEsurplus UHF swr bridgesJul58Davidsonstep-by-step tutorialJul58W3MTmatching boxApr24W1BELthe mechanics of packetAug28K4IPVeverything you need to know about dcNov26WSVSRuse a little common senseOct40NK6Kpacket 02AAug74NK6K et althying packet satellitesAug58WB4YOD/PW8ZAFfor the experimenterMar40WWWUZthe coaxial ground revisitedNov32K4YKZa cross between packet radio and repeatersAur58Phenixthe Mobius antenna takes on a new twistJul52W2JUPoperating packetAug34PAISEsecret radio from WWIIMar9AJINmysterious world of superconductionJan36OA4KO/YV5replace relays with silent diodesOct28WBHDMperpetual motion updateNov42K4Kpacket bibliographyAug66WWUMrandom-length wiresSep60OciepkaPLL-based frequency synthesizerApr74WSRRHmodeling low-band antennasSep60 </th <th>KA4J</th> <th>improvement on the suicide cord</th> <th>Mar</th> <th>30</th>	KA4J	improvement on the suicide cord	Mar	30
Ociepka WAØMRG KEGVK Wery-low-frequency counter surplus UHF swr bridgesApr74WAØMRG KEGVK WA8WTEsurplus UHF swr bridgesJul58Davidsonstep-by-step tutorialJul58Davidsonstep-by-step tutorialJul58W3MTmatching boxApr24W1BEL K4IPVthe mechanics of packet everything you need to know about dcNov28WSVSR W6HDMuse a little common senseOct40NK6K K49Q V8HDMpacket O2AAug74NK6K et alflying packet satellitesAug58WB4YOD/PW8ZAF K5VKQfor the experimenterMar40W8WUZ K4YNZthe coaxial ground revisitedNov32K4YNZ K5VKQa cross between packet radio and repeaters Apr48K5VKQBoolean algebra for the massesApr58Phenixthe Mobius antenna takes on a new twistJul52W2JUP PAINSE AUINoperating packet actor replace relays with silent diodes actorOct26W6HDM MMperpetual motion update anchorNov32K4K NGKKpacket tubilographyAug36WBHDM N Perpetual motion updateNov32K6K NGKKpacket tubilographyAug60W6HDM N Perpetual motion updateNov32NK6K NGKKpacket tubilographyAug86WWM NGKKpacket tubilographyAug86<	Charles and the second s	The second se	Margare	
WA®MRG KE6VK very-low-frequency counter surplus UHF swr bridgesJul28Davidsonstep-by-step tutorialJul58Davidsonstep-by-step tutorialJul58W3MTmatching boxApr24W1BEL K4IPVthe mechanics of packet everything you need to know about dcAug28WSVSRuse a little common senseOct40NK6Kpacket Q&AAug80W5VSRuse a little common senseOct40NK6Kpacket Q&AAug80W6HDMthe benefits of trapezoidal powerMay44KA9Opacket networkingAug74NK6K et alflying packet satellitesAug58WBWUZthe coaxial ground revisitedNov32K5VKQBoolean algebra for the massesApr68Phenixthe Mobius antenna takes on a new twistJul52W2JUPoperating packetAug34PAINEsecret radio from WWIIMar9AUINmysterious world of superconductionJan36OA4KOPYV5replace relays with silent diodesOct28W8HDMperpetual motion updateNov42NK6Kpacket bibliographyAug86OWWMrandom-length wiresSep60OciepkaPLL-based frequency synthesizerApr74WSRRHmodeling low-band antennasSep60OciepkaPLL-based frequency synthesize	CR36 PAR		10.2253	50
KE6V/K WA8WTEvery-low-frequency counter surplus UHF swr bridgesNov48 Jun58Davidsonstep-by-step tutorialJul58W3MTmatching boxApr24W1BEL K4IPVthe mechanics of packet everything you need to know about dcAug28W5VSRuse a little common senseOct40NK6K K4020packet Q&AAug20W6HDMthe benefits of trapezoidal powerMay44K400packet networkingAug74NK6K et alflying packet satellitesAug58WB4YOD/PW8ZAF KVQBoolean algebra for the massesAuf66Phenixthe Mobius antenna takes on a new twistJul52V2JUPoperating packet scret radio from WW1IMar9AJ8Nmysterious world of superconductionJan36OA4KO/YV5replace relays with silent diodesOct26Nealconstruction techniquesJun52Nealconstruction techniquesJun52Nealconstruction techniquesJun52Nealconstruction techniquesJun52Nealperpetual motion updateNov42NK6Kpacket fibrilographyAug86WEHDMperpetual motion updateNov42NK6Kpacket fibrilographyAug86WBHDMperpetual motion updateNov42NK6Kpacket fibrilographyAug86<	The Contraction of the		1512	
WA8WTEsurplus UHF swr bridgesJun58Davidsonstep-by-step tutorialJul58W3MTmatching boxApr24W1BELthe mechanics of packetAug28K4IPVeverything you need to know about dcNov26W5VSRuse a little common senseOct40NK6Kpacket Q&AAug90W6HDMthe benefits of trapezoidal powerMay44KA9Qpacket networkingAug58W64YOD/PW8ZAF for the experimenterMar40W8WUZthe coaxial ground revisitedNov32K4YKZa cross between packet radio and repeatersJul58V8JVQDBoolean algebra for the massesApr68Phenixthe Mobius antenna takes on a new twistJul52W2JUPoperating packetAug34PANSEsecret radio from WW1IMar9AJINmysterious world of superconductionJan36OA4KO/YV5repicae relays with silent diodesOct28NK6Kpacket IbbilographyAug86WWWMrandom-length wiresSep60OciepkaPLL-based frequency synthesizerApr74WSRRHmodeing low-band antennasSep60NTFDShow a blind ham copes with packetAug48WA7NBFstate machine tutorialJan28	Contract Contract		P/Gim	231
Davidsonstep-by-step tutorialJul58W3MTmatching boxApr24W1BELthe mechanics of packetAug28K4IPVeverything you need to know about dcNov26W5VSRuse a little common senseOct40NK6Kpacket O&AAug80W6HDMthe benefits of trapezoidal powerMay44KA9Opacket networkingAug74NK6K et alflying packet satellitesAug58W64YOQ/PW8ZAFfor the experimenterMat40WWUZthe coaxial ground revisitedNov32K4YKZa cross between packet radio and repeatersJul58K4YKZbolean algebra for the massesApr68Phenixthe Mobius antenna takes on a new twistJul52W2JUPoperating packetAug34PABSEsecret radio from WWIIMar9AUNmysterious world of superconductionJan36OA4KO/YV5replace relays with silent diodesOct28N68Kpacket bibliographyAug66W6HDMperpetual motion updateNov32N66Kpacket bibliographyAug66W6VMrandom-length wiresSep60W6WMrandom-length wiresSep60W6WMrandom-length wiresSep60W6HDMperpetual motion updateNov28NK6Kpacket bibliography <td< td=""><td>and the second se</td><td></td><td>and the second</td><td>1220</td></td<>	and the second se		and the second	1220
W3MT matching box Apr. 24 W1BEL the mechanics of packet Aug. 28 K4IPV everything you need to know about dc Nov. 28 WSVSR use a little common sense Oct. 40 NK6K packet O&A Aug. 20 W6HDM the benefits of trapezoidal power May. 44 KA9O packet networking Aug. 74 NK6K et al flying packet satellites Aug. 58 WB4VOD/PW8ZAF for the experimenter Mar. 40 WWWUZ the coaxial ground revisited Nov. 32 K4YKZ a cross between packet radio and repeaters Jun. 48 K5VKQ Boolean algebra for the masses Apr. 68 Phenix the Mobius antenna takes on a new twist Jul. 52 WZJUP operating packet Aug. 34 PABSE secret radio from WWII Mar. 9 AUIN mysterious world of superconduction Jan. 36 OA4KO/YV5 replace relays with silent diodes Oct. 26 Neal construction techniques Out. 22 GW3SB add three WARC bands onto your boat anchor Feb. 16 </td <td>WADWIE</td> <td>surplus one swi biloges</td> <td>Jun</td> <td>50</td>	WADWIE	surplus one swi biloges	Jun	50
W1BEL K4IPVthe mechanics of packet everything you need to know about dcAug 28W5VSRuse a little common senseOct40NK6Kpacket Q&AAug 8080W6HDMthe benefits of trapezoidal powerMay 44KA9Qpacket networkingAug 74NK6K et alRying packet satellitesAug 58WB4YOD/PW8ZAFfor the experimenterMar 40WWUZthe coaxial ground revisitedNovK4YKZa cross between packet radio and repeatersJunK4YKQBoolean algebra for the massesAprPhenixthe Mobius antenna takes on a new twistJul52V2JUPoperating packetAug34PABSEsecret radio from WWIIMar9AUNmysterious world of superconductionJan36OA4KO/YV5replace relays with silent diodesOct28N6HDMperpetual motion updateNov42NK6Kpacket bibliographyAug86W0VMrandom-length wiresSep60OciepkaPLL-based frequency synthesizerApr74NK7NBFhow a blind ham copes with packetAug48NTFDShow a blind ham copes with packetAug48NTFDShow a blind ham copes with packetAug48	Davidson	step-by-step tutorial	Jul	58
K4IPVeverything you need to know about dcNov28WSVSRuse a little common senseOct40NK6Kpacket Q&AAug80W6HDMthe benefits of trapezoidal powerMay44KA9Qpacket networkingAug74NK6K et althying packet satellitesMar40W84YOD/PW8ZAFfor the experimenterMar40W8WUZthe coaxial ground revisitedNov32K4YKZa cross between packet radio and repeatersJun48K5VKQBoolean algebra for the massesApr66Phenixthe Mobius antenna takes on a new twistJul52W2JUPoperating packetAug34PABSEsecret radio from WVIIMar9AJINmysterious world of superconductionJan36OA4KO/YV5replace relays with silent diodesOct28Nealconstruction techniquesJun52GW3SBadd three WARC bands onto your boatanchorFebIN66Kpacket bibliographyAug86W0VMrandom-length wiresSep60OciepkaPLL-based frequency synthesizerApr74N7FDShow a blind ham copes with packetAug48WA7NBFstate machine tutorialJan28	тмем	matching box	Apr	24
K4IPVeverything you need to know about dcNov28WSVSRuse a little common senseOct40NK6Kpacket Q&AAug80W6HDMthe benefits of trapezoidal powerMay44KA9Qpacket networkingAug74NK6K et althying packet satellitesMar40W84YOD/PW8ZAFfor the experimenterMar40W8WUZthe coaxial ground revisitedNov32K4YKZa cross between packet radio and repeatersJun48K5VKQBoolean algebra for the massesApr66Phenixthe Mobius antenna takes on a new twistJul52W2JUPoperating packetAug34PABSEsecret radio from WVIIMar9AJINmysterious world of superconductionJan36OA4KO/YV5replace relays with silent diodesOct28Nealconstruction techniquesJun52GW3SBadd three WARC bands onto your boatanchorFebIN66Kpacket bibliographyAug86W0VMrandom-length wiresSep60OciepkaPLL-based frequency synthesizerApr74N7FDShow a blind ham copes with packetAug48WA7NBFstate machine tutorialJan28	WIBEL	the mechanics of packet	Aug	28
NK6Kpacket Q&AAug80W6HDMthe benefits of trapezoidal powerMay44KA9Qpacket networkingAug74NK6K et alflying packet satellitesAug58WB4YOD/PW8ZAFfor the experimenterMar40W9WUZthe coaxial ground revisitedNov32K4YKZa cross between packet radio and repeatersJul48K5VKQBoolean algebra for the massesApr68Phenixthe Mobius antenna takes on a new twistJul52W2JUPoperating packetAug34PABSEsecret radio from WWIIMar9AJINmysterious world of superconductionJan36OA4KO/YV5replace relays with silent diodesOct25Nealconstruction techniquesJul52GW3SBadd three WARC bands onto your boatanchorFebIN66Kpacket bibliographyAug86W0VMrandom-length wiresSep60OciepkaPLL-based frequency synthesizerApr74W5RRHmodeling low-band antennasSep40N7FDShow a blind ham copes with packetAug48WA7NBFstate machine tutorialJan28	113317 347		1111	
NK6Kpacket Q&AAug80W6HDMthe benefits of trapezoidal powerMay44KA9Qpacket networkingAug74NK6K et alflying packet satellitesAug58WB4YOD/PW8ZAFfor the experimenterMar40W9WUZthe coaxial ground revisitedNov32K4YKZa cross between packet radio and repeatersJul48K5VKQBoolean algebra for the massesApr68Phenixthe Mobius antenna takes on a new twistJul52W2JUPoperating packetAug34PABSEsecret radio from WWIIMar9AJINmysterious world of superconductionJan36OA4KO/YV5replace relays with silent diodesOct25Nealconstruction techniquesJul52GW3SBadd three WARC bands onto your boatanchorFebIN66Kpacket bibliographyAug86W0VMrandom-length wiresSep60OciepkaPLL-based frequency synthesizerApr74W5RRHmodeling low-band antennasSep40N7FDShow a blind ham copes with packetAug48WA7NBFstate machine tutorialJan28	WEVER	use a little common series	01	40
W6HDMthe benefits of trapezoidal powerMay44KA9Qpacket networkingAug74NK6K et alflying packet satellitesAug58WB4YQD/PW8ZAFfor the experimenterMar40WØWUZthe coaxial ground revisitedNov32K4YKZa cross between packet radio and repeatersJun48K5VKQBoolean algebra for the massesApr68Phenixthe Mobius antenna takes on a new twistJul52W2JUPoperating packetAug34PAØSEsecret radio from WWIIMar9AJØNmysterious world of superconductionJan36OA4KO/YV5replace relays with silent diodesOct28Nealconstruction techniquesJun52GW3SBadd three WARC bands onto your boatanchorFebINK6Kpacket bibliographyAug86WØVMrandom-length wiresSep60OciepkaPLL-based frequency synthesizerApr74N7FDShow a blind ham copes with packetAug48WA7NBFstate machine tutorialJan28				-
KA9Qpacket networkingAug74NK6K et alflying packet satellitesAug58WB4YQD/PW8ZAFfor the experimenterMar40WWWUZthe coaxial ground revisitedNov32K4YKZa cross between packet radio and repeatersJun48K5VKQBoolean algebra for the massesApr68Phenixthe Mobius antenna takes on a new twistJul52W2JUPoperating packetAug34PA@SEsecret radio from WWIIMar9AJØNmysterious world of superconductionJan36OA4KO/YV5replace relays with silent diodesOct28Nealconstruction techniquesJun52GW3SBadd three WARC bands onto your boatanchorFebINK6Kpacket bibliographyAug86W0VMrandom-length wiresSep60OciepkaPLL-based frequency synthesizerApr74W5RRHnodeling low-band antennasSep40N7FDShow a blind ham copes with packetAug48WA7NBFstate machine tutorialJan28	Contraction of the second s		_	
NK6K et alflying packet satellitesAug58WB4YOD/PW8ZAFfor the experimenterMar40WØWUZthe coaxial ground revisitedNov32K4YKZa cross between packet radio and repeatersJun48K5VKQBoolean algebra for the massesApr68Phenixthe Mobius antenna takes on a new twistJul52W2JUPoperating packetAug34PAISEsecret radio from WWIIMar9AJØNmysterious world of superconductionJan38OA4KO/YV5replace relays with silent diodesOct28Nealconstruction techniquesJun52W6HDMperpetual motion updateNov42NK6Kpacket bibliographyAug86W0VMrandom-length wiresSep60OciepkaPLL-based frequency synthesizerApr74W5RRHmodeling low-band antennasSep40N7FDShow a blind ham copes with packetAug48WA7NBFstate machine tutorialJan28	1 Martin Contraction			
WB4YOD/PW8ZAFfor the experimenterMar40WWWUZthe coaxial ground revisitedNov32K4YKZa cross between packet radio and repeatersJun48K5VKQBoolean algebra for the massesApr68Phenixthe Mobius antenna takes on a new twistJul52W2JUPoperating packetAug34PAI/SEsecret radio from WWIIMar9AJØNmysterious world of superconductionJan38OA4KO/YV5replace relays with silent diodesOct28Nealconstruction techniquesJun52GW3SBadd three WARC bands onto your boatanchorFebNK6Kpacket bibliographyAug86W0VMrandom-length wiresSep60OciepkaPLL-based frequency synthesizerApr74W5RRHmodeling low-band antennasSep40N7FDShow a blind ham copes with packetAug48WA7NBFstate machine tutorialJan28	A Contraction of the second			
WWWUZ K4YKZ A cross between packet radio and repeaters Boolean algebra for the massesNov32K4YKZ K5VKQa cross between packet radio and repeaters Boolean algebra for the massesJul48K5VKQboolean algebra for the massesJul52Phenixthe Mobius antenna takes on a new twistJul52W2JUP PAØSE AJØNoperating packet secret radio from WWIIMar9AJØNmysterious world of superconduction I anJan38OA4KO/YV5replace relays with silent diodes anchorOct28Neal GW3SBconstruction techniques anchorJun52W6HDM NK6K Packet bibliographyAug86W0VM ColepkaPLL-based frequency synthesizer modeling low-band antennasSep60N7FDS WA7NBFhow a blind ham copes with packetAug48WA7NBFstate machine tutorialJan28	States of the second second		1.1.1	
K4YKZ K5VKQa cross between packet radio and repeaters Boolean algebra for the massesJun48 AprPhenixthe Mobius antenna takes on a new twistJul52W2JUP PAØSE AJØNoperating packet secret radio from WWIIAug34 MarAJØN OA4KO/YV5mysterious world of superconduction secret relays with silent diodesJul52W6HDM NGKperpetual motion updateNov42 NovW6HDM NGKperpetual motion updateNov42 NovW6HDM NGKAperpetual motion updateNov42 NovNK6K W6YM Crandom-length wiresSep60 OciepkaSepN7FDS WA7NBFhow a blind ham copes with packetAug48 JunN7FDS WA7NBFhow a blind ham copes with packetAug48 Jun			10121	1000
K5VKQBoolean algebra for the massesApr68Phenixthe Mobius antenna takes on a new twistJul52W2,JUPoperating packetAug34PAISEsecret radio from WWIIMar9AJINmysterious world of superconductionJan38OA4KO/YV5replace relays with silent diodesOct28Nealconstruction techniquesJun52GW3SBadd three WARC bands onto your boatanchorFebanchorFeb16W6HDMperpetual motion updateNov42NK6Kpacket bibliographyAug86W0VMrandom-length wiresSep60OciepkaPLL-based frequency synthesizerApr74W5RRHmodeling low-band antennasSep40N7FDShow a blind ham copes with packetAug48WA7NBFstate machine tutorialJan28				1000
Phenixthe Mobius antenna takes on a new twistJul52W2JUPoperating packetAug34PAØSEsecret radio from WWIIMar9AJØNmysterious world of superconductionJan36OA4KO/YV5replace relays with silent diodesOct28Nealconstruction techniquesJun52GW3SBadd three WARC bands onto your boatJun52W6HDMperpetual motion updateNov42NK6Kpacket bibliographyAug86W0VMrandom-length wiresSep60OciepkaPLL-based frequency synthesizerApr74W5RRHmodeling low-band antennasSep40N7FDShow a blind ham copes with packetAug48WA7NBFstate machine tutorialJan28	Or Busiliants			1000
W2JUPoperating packetAug34PAI/SEsecret radio from WWIIMar9AJØNmysterious world of superconductionJan36OA4KO/YV5replace relays with silent diodesOct28Nealconstruction techniquesJun52GW3SBadd three WARC bands onto your boatanchorFeb16W6HDMperpetual motion updateNov42NK6Kpacket bibliographyAug86W0VMrandom-length wiresSep60OciepkaPLL-based frequency synthesizerApr74W5RRHmodeling low-band antennasSep40N7FDShow a blind ham copes with packetAug48WA7NBFstate machine tutorialJan28	NOYNG	Dovicell alfable for the instates	- chu	
PAIRSEsecret radio from WWIIMar9AJINmysterious world of superconductionJan36OA4KO/YV5replace relays with silent diodesOct28Nealconstruction techniquesJun52GW3S8add three WARC bands onto your boatanchorFeb16W6HDMperpetual motion updateNov42NK6Kpacket bibliographyAug86W0VMrandom-length wiresSep60OciepkaPLL-based frequency synthesizerApr74W5RRHmodeling low-band antennasSep40N7FDShow a biind ham copes with packetAug48WA7NBFstate machine tutorialJan28	Phenix	the Mobius antenna takes on a new twist	Jui	52
AJØNmysterious world of superconductionJan36OA4KO/YV5replace relays with silent diodesOct28Nealconstruction techniquesJun52GW3SBadd three WARC bands onto your boatanchorFeb16W6HDMperpetual motion updateNov42NK6Kpacket bibliographyAug86W0VMrandom-length wiresSep60OciepkaPLL-based frequency synthesizerApr74W5RRHmodeling low-band antennasSep40N7FDShow a blind ham copes with packetAug48WA7NBFstate machine tutorialJan28	W2JUP	operating packet	Aug	34
OA4KO/YV5replace relays with silent diodesOct28Nealconstruction techniquesJun52GW3S8add three WARC bands onto your boatanchorFeb16W6HDMperpetual motion updateNov42NK6Kpacket bibliographyAug86W0VMrandom-length wiresSep60OciepkaPLL-based frequency synthesizerApr74W5RRHmodeling low-band antennasSep40N7FDShow a blind ham copes with packetAug48WA7NBFstate machine tutorialJan28	PAINSE	secret radio from WWII	Mar	9
Nealconstruction techniquesJun52GW3SBadd three WARC bands onto your boatanchorFeb16W6HDMperpetual motion updateNov42NK6Kpacket bibliographyAug86W0VMrandom-length wiresSep60OciepkaPLL-based frequency synthesizerApr74W5RRHmodeling low-band antennasSep40N7FDShow a blind ham copes with packetAug48WA7NBFstate machine tutorialJan28	AJON	mysterious world of superconduction	Jan	36
GW3SB add three WARC bands onto your boat anchor Feb 16 W6HDM perpetual motion update Nov 42 NK6K packet bibliography Aug 86 WØVM random-length wires Sep 60 Ociepka PLL-based frequency synthesizer Apr 74 W5RRH modeling low-band antennas Sep 40 N7FDS how a blind ham copes with packet Aug 48 WA7NBF state machine tutorial Jan 28	OA4KO/YV5	replace relays with silent diodes	Oct	28
anchorFeb16W6HDMperpetual motion updateNov42NK6Kpacket bibliographyAug86W0VMrandom-length wiresSep60OciepkaPLL-based frequency synthesizerApr74W5RRHmodeling low-band antennasSep40N7FDShow a blind ham copes with packetAug48WA7NBFstate machine tutorialJan28	Neat	construction techniques	Jun	52
W6HDMperpetual motion updateNov42NK6Kpacket bibliographyAug86W0VMrandom-length wiresSep60OciepkaPLL-based frequency synthesizerApr74W5RRHmodeling low-band antennasSep40N7FDShow a blind ham copes with packetAug48WA7NBFstate machine tutorialJan28	GW3S8	add three WARC bands onto your boat		
NK6Kpacket bibliographyAug 86WØVMrandom-length wiresSep 60OciepkaPLL-based frequency synthesizerApr 74W5RRHmodeling low-band antennasSep 40N7FDShow a blind ham copes with packetAug 48WA7NBFstate machine tutorialJan 28		anchor	Feb	16
WØVM random-length wires Sep 60 Ociepka PLL-based frequency synthesizer Apr 74 W5RRH modeling low-band antennas Sep 40 N7FDS how a blind ham copes with packet Aug 48 WA7NBF state machine tutorial Jan 28	W6HDM	perpetual motion update	Nov	42
Ociepka W5RRHPLL-based frequency synthesizer modeling low-band antennasApr 74 Sep 40N7FDShow a blind ham copes with packetAug 48 Jan 28	NK6K	packet bibliography	Aug	86
W5RRHmodeling low-band antennasSep 40N7FDShow a blind ham copes with packetAug 48WA7NBFstate machine tutorialJan 28	WOVM	random-length wires	Sep	60
N7FDS how a blind ham copes with packet Aug 48 WA7NBF state machine tutorial Jan 28	Ociepka	PLL-based frequency synthesizer	Apr	74
WA7NBF state machine tutorial Jan 28	W5RRH	modeling low-band antennas	Sep	40
WA7NBF state machine tutorial Jan 28	N7FDS	how a blind ham copes with packet	Aug	48
WB2MNF secrets of a successful packet BBS Aug 50	WA7NBF	the share of the second s	1000	
	WB2MNF	secrets of a successful packet BBS	Aug	50

The Gare & Feeding of a			
Curved Linear Array			
Antenna System	NEBIS	all-band trailer installation	1
The Match Maker	VE3LMP	what's all this about impedance matching?	-
Transistors On The Bias	WEWTU	how to bias transistor amps	1
Trap An Amazon Aerial	WB4YOD/PW8ZAF	home-brew your own traps	
Troubleshooting With the			
DMM	Davidson	step-by-step tutorial	9
Watts My Line	K4IPV	Basic transmission line design program	
Yesterday's Circuits Today	W6HDM	favorite tube circuits	
Transmitting			
A Simple Way to Measure			
SSB PEP	W5VSR	use a little common sense	
A VOX In A Box	KINYK	endless-loop CQer	
Everybody Equalize!	K9EID	optimizing microphone response	
Make The Switch	WB2JJX	add WARC bands to your boat anchor	
Malley's Manchester Monitor	KINYK	monitor your transmitted audio	
Two to Ten	WB5IPM	transceiving converter	
WARC, Rest, and Play	K7KQ	add 10 MHz to the FT-101Z	
VHF/UHF			
A Connoisseur's Microwave			
	Hami	share and and	
Converter Antennas Should Be Heard,	Harry	cheap and good	
Not Seen	KC3HW	Om hidden Look	
Birds 'N' Bauds	NK6K et al	2m hidden J-pole	
Build a Dynamic Duo	VEIVO	Bying packet satellites speaker/mike and 12-V adapter for your HT	
Digital Simplex Repeaters	KAYKZ	a cross between packet radio and repeaters	
Dishing It Out On 10 GHz	WBBIGP	microwave feeds and antennas	
Faster Than A Patch, It's	mount		
Speed Dialer	KTUKW	one-button autodialer	
Messing With Microwaves	Neal	construction techniques	
Microwave Building Blocks:			
The I-I Amplifier	WBBIGP	one tiny chip does it all	
Nobody Died	KT2B	experiences of a first-time contester	
Razzie-Dazzin' Your Azden	KTUKW	multi mods for the PCS-2000	
Run Silent, Run Beep	PY2AUC	scan indicator for the FT-227RB	
Scanning the TR-2400	WBBIKO	quick and dirty	
Speed-Charge Your PB-21	WABIZV	fast charger for the TH-21	
The Piggy-Bank Patch	KT2B	autopatch for the Piggy-Bank repeater	
They Threw What Away?	WABWTE	surplus UHF swr bridges	
Those Tantalizing Twos	AL7DS	scanning for the IC-2AT and -02AT	
Transmitter Hunters: Here's			
Your Ammo For Tracking	WEBCMC	ultra-sensitive 2m fox-hunter	

WA2AXO

scanning for the KDK 2016A

73 Amateur Radio • December, 1986 92


Put More Punch in Your Packet

Outstanding mechanical design makes the IsoPole the only logical choice for a VHF base station, especially for Packet operation. All Isopole antennas yield the maximum gain attainable for their respective lengths and a maximum signal on the horizon. Exceptional decoupling from the feed line results in simple tuning and a significant reduction in TVI potential. The IsoPole antennas are all impedance matched in the factory so that no field tuning is required. The IsoPoles have the broadest frequency coverage of any comparable VHF base station antenna. This means no loss of power output from one end of the band to the other, when used with SWR protected solid state tranceivers. Typical SWR is 1.4 to 1 or better across the entire band.

A standard 50 Ohm SO-239 connector is recessed within the base sleeve (fully weather protected). With the IsoPole you will not experience aggravating deviation in SWR with changes in weather. The impedance matching network is weather sealed and designed for maximum legal power. The aerodynamic cones are the only appreciable wind load and are attached directly to the support (a standard TV mast which is not supplied).

High Performance Hand-Held Antenna - The Hot Rod

The Hot Rod antenna can be expected to make the same improvement to hand-held communications that the IsoPole antennas have made to base station operation. Achieve 1 or 2 db gain over ANY 5/8 wave two meter telescopic antenna. The factory tuned HR-1 is 20% shorter, lighter and places far less stress on your handheld connector and case. It will easily handle over 25 watts of power, making it an excellent emergency base or mobile antenna. In the collapsed position, the Hot Rod antenna will perform like a helical quarter wave. Three Hot Rods are available; HR-1 1/2 wave 2M Ant., HR-2 for 220 Mhz, and HR-4 for 440 Mhz. Amateur Net Price on all Hot Rods is \$19.95.



For either base station or hand-held operation AEA has the perfect VHF/UHF antenna. Put more punch in your Packet station with an AEA IsoPole or Hot Rod antenna. To order your new antenna contact your favorite Amateur Radio Distributor. For more information contact Advanced Electronic Applications, P.O. Box C-2160, Lynnwood, WA 98036, or call 206-775-7373.

IsoPole Specifications

Model Freq. Coverage (Mhz) 2.1 VSWR bandwidth **Power Rating** Gain** **Radiating Element Length** Amateur Net Price

**dbd — db gain over a dipole in free space

220 440 144 210-230 135-160 415-465)12Mhz @ 146Mhz)15Mhz @ 220Mhz)22Mhz @ 435Mhz 1 kw 1 kw 1 kw 3 dbd 3 dbd 3 dbd 79.25" (2m) 46" (1.2m) 125.5" (3.2m) \$49.95 \$69.95 \$49.95

Prices and Specifications subject to change without notice or obligation.



-65



D ROPAGATION Number 21 on your Feedback card Jim Gray W1XU

EASTERN UNITED STATES TO: GMT: 00 10 12 14 16 18 20 22 07 04 06 COR. 20 20 ALASKA 40 80 20 15 15 20 40 40 80 ARGENTINA 151 151 20 20 40 40 20 20 AUSTRALIA 15 40 20 20 20 20 40 15 15* 15* 15 CANAL ZONE 20 40 80 40 40 20 20 20 20 20 20 ENGLAND 20 20 40 40 80 20 151 151 HAWAII 201 401 201 10,01 151 INDIA 20 20 20 20 JAPAN 20 20 15 15 15* 15* 15 20 20 40 40 MEXICO 20 PHILIPPINES 15 20 20 40 40 20 20 15 15 15* 15* PUERTO RICO 401 401 15 15 20 20 15 SOUTH AFRICA 40 80 80 20 20 20 40 U.S.S. R. 40 80 80 40 40 40 20 20 20 WEST COAST CENTRAI TO:

ALASKA	- 53	1			-	80*	40*	20		1.11	12 1	
ARGENTINA	20		40	40	40						15	15
AUSTRALIA	15					40	20	20	20			15
CANAL ZONE	20	80	40	40	40	40	20	20	15	15	15	20
ENGLAND	40	40	40	80				20	15	20		40
HAWAII	15	20			40	40	40				15	15
INDIA	151	201	201				401	201	201	-		
JAPAN						80*	40*	20				
MEXICO	20	80	40	40	40	40	20	20	15	15	15	20
PHILIPPINES								20		-		
PUERTO RICO	20	80	40	40	40	40	20	20	15	15	15	20
SOUTH AFRICA	20	40*							15	15	20	20
U. S. S. R.	40		40	40				20	20	-		

DEALER DIRECTORY

Fontana CA

Complete lines—ICOM, Mirage, KLM, Larsen, Astron, B & W. Over 4000 electronic products for the hobbyist. Also CB and business radios. Serving you from a 6000 sq. ft. store. Fontana Electronics, 8628 Sierra Ave., Fontana CA 92335, 822-7710.

San Jose CA

Bay Area's newest amateur radio store. New & used amateur radio sales & service. We feature Kenwood, ICOM, Azden, Yaesu, Ten-Tec, Santec & many more. Shaver Radio, Inc., 1775A S. Winchester Blvd., Campbell CA 95008, 370-6665.

Miami FL

Casa Marconi, Inc. Pre-owned communications equipment. We do repairs. Send SASE for prices. Casa Marconi, Inc., 7189 SW 8th Street, Miami FL 33144, 264-8443

Littleton MA

The reliable ham store serving NE. Full line of ICOM & Kenwood, Drake, Daiwa, B&W accessories. Curtis & Trac keyers. Larsen, Hustler, Telex/Hy-Gain products. Mirage amps., Astron P.S., Alpha Delta protectors. ARRL & Kantronics instruction aids. Whistler radar detectors. Full line of coax fittings. TEL-COM Electronic Communications,

DEALERS

Your company name and message can contain up to 25 words for as little as \$150 yearly (prepaid), or \$15 per month (prepaid quarterly). No mention of mail-order business or area code permitted. Directory text and payment must reach us 60 days in advance of publication. For example, advertising for the March '87 issue must be in our hands by January 1st. Mail to 73 Amateur Radio, WGE Center, Peterborough, NH 03458. ATTN: Hope Currier.

675 Great Rd. (Rt. 119), Littleton MA 01460, 486-3400/3040.

Preston ID

Ross WB7BYZ has the largest stock of amateur gear in the Intermountain West and the best prices. Call me for all your ham needs. Ross Distributing, 78 So. State, Preston ID 83263, 852-0830.

New Castle DE

Factory authorized dealer! Yaesu, ICOM, Ten-Tec, KDK, Kenwood, AEA, Kantronics, Santec. Full line of accessories. No sales tax in Delaware. One mile off I-95. Delaware Amateur Supply, 71 Meadow Road, New Castle DE 19720, 328-7728.

Derry NH

Serving the ham community with new and used equipment. We stock and service most major lines: AEA, Astron, B&W, Cushcraft, Encomm, Hy-Gain, Hustler, ICOM, Kenwood, KLM, Larsen, Mirage, Mosley; books, rotors, cable and connectors. Business hours Mon.-Sat. 10-5, Thursday 10-9. Closed Sun./Holidays. Rivendell Electronics, 8 Londonderry Road, Derry, NH 03038, 434-5371.

ALASKA	15	20			40	40	40	40	40			20
ARGENTINA	15	20		40	40	40	40	40		15	15	15
AUSTRALIA	15	20	20				40	80*	40	15	15	15
CANAL ZONE	20	20	100	40	40	40		100	20	15	15	15
ENGLAND			80*	40				100	20	20		
HAWAII	15	15			20	20	20	20			1	15
INDIA		20		1								
JAPAN	15	20			40	40	40	40	40			20
MEXICO	20	20		40	40	40			20	15	15	15
PHILIPPINES	15	20					40	40		20		20
PUERTO RICO	20	20		40	40	40			20	15	15	15
SOUTH AFRICA	20	401	401							15	15	20
U. S. S. R.		401	401	401	401				20	20		
EAST COAST		80	80	40	40	40	20	20	20			

December is the solar cycle minimum, and HF propagation will be poor on the higher frequencies, with early band closings on and above 14 MHz. Unsettled to active magnetic field conditions will cause fair daytime conditions where noted. Magnetic storm levels may be reached on the 4th through the 6th, resulting in very bad propagation on east-west paths. North-south paths could be interesting. Look for unusual ionospheric propagation on 6 meters and above during the first week.

	SUN MON TUE WED THU FRI SAT												
	110-36	1	2	3	4	5	6						
	10 81		F P	F-P	P	Р	Р						
ſ	7	8	9	10	11	12	13						
	P-F	F-0	G F	G	G	G	G						
1	14	15	16	17	18	19	20						
	F-P	F	P P-F	G	G	G	G						
	21	22	23	24	25	26	27						
	G	1	F F-P	P	P-F	F	G						
	28	29	30	31									
	G	(G G	G									

Kantronics UTU-XT

A Kantronin

NOW — for ANY computer, the intelligent terminal unit that can change its spots.

Can you imagine a terminal unit (TU) that has user programmable parameters? Would you like to be able to vary the MARK and SPACE tones you use by computer control, save these parameters for next time, and be able to change the center frequency and bandwidth of the CW detector? All this can be done with the **Universal Terminal Unit-XT by Kantronics.**

Imagine a **CW/RTTY/ASCII/AMTOR** machine that operates with a TNC-like command structure, including **54 commands.** The UTU-XT does just that with a 6303 microcomputer, 2K of RAM, NOVRAM, and 128K of EPROM embedded inside. UTU-XT is also compatible to any computer with an RS232 or TTL (C-64) serial port — the circuit is built in. This allows you the flexibility to change computers at any time.

UTU-XT operates CW from 6-99 WPM, RTTY from 45 to 300 baud. ASCII from 110 to 300 baud, and AMTOR modes A, B, and L. Selective RTTY and SELFEC are included. NOW Suggested retail \$359.95 \$289.95

> 1202 E. 23rd Street (913) 842-7745 Lawrence, Kansas 66046

here is the next generation Repeater

MARK 4CR

The only repeaters and controllers with REAL SPEECH!

No other repeaters or controllers match Mark 4 in capability and features. That's why Mark 4 is the performance leader at amateur and commercial repeater sites around the world. Only Mark 4 gives you Message Master™ real speech • voice readout of received signal strength, deviation, and frequency error • 4channel receiver voting • clock time announcements and function control • 7helical filter receiver • extensive phone patch functions. Unlike others, Mark 4 even includes power supply and a handsome cabinet.

Call or write for specifications on the repeater, controller, and receiver winners.

Create messages just by talking. Speak any phrases or words in any languages or dialect and *your own voice* is stored instantly in solid-state memory. Perfect for emergency warnings, club news bulletins, and DX alerts. Create unique ID and tail messages, and the ultimate in a real speech user mailbox — only with a Mark 4.



MICRO CONTROL SPECIALTIES

Division of Kendecom Inc. 23 Elm Park, Groveland, MA 01834 (617) 372-3442 -26

"When You Buy, Say 73"





Introducing all-mode radios for your mode of travel.

Yaesu's 2-meter FT-290R and 6-meter FT-690R Mark II Series are the perfect all-mode traveling companions.

On the road, simply snap on the heat sink,

apply 12 volts of power, and you've got a 25-watt mobile station. (FT-690R: 10 watts).

On foot, attach the optional C-cell battery pack and shoulder strap, and take off with 2.5 watts RF output.

You get around fast on SSB, CW and FM with ten memories, dual VFOs, LCD display, automatic storage of repeater shift into memory register, offset tuning during receive or transmit for satellite operation, relative power output/S-meter, and optional CTCSS unit.

And everything fits into a lightweight-yet-rugged case, measuring just 2¼ x 6½ x 8¼ inches.

The FT-290R and FT-690R Mark II are perfect for emergency use, camping trips, talking around town, and DX work. Plus each is priced to maximize your ham budget's mileage. So-discover Yaesu's 2-meter FT-290R Mark II and 6-meter FT-690R Mark II all-mode transceivers today. They're just a quick rip away at your nearest Yaesu dealer.

Our 30th Anniversary.

Yaesu USA 17210 Edwards Road, Cerritos, CA 90701 (213) 404-2700 Customer Service: (213) 404-4884 Parts: (213) 404-4847 Yaesu Cincinnati Service Center 9070 Gold Park Drive, Hamilton, OH 45011 (513) 874-3100

Prices and specifications subject to change without notice.

KENWOOD

... pacesetter in Amateur radio

LOW

KENWOOD

LAMP OFFSET/R SCAN

145.9

TONE

Ultimate Affordable HT! TH-205AT · 12 VDC input terminal—allows direct mobile or external · Heavy-duty final amplifier and heavysink. The die-cast rear panel assu

Affordable 5-watt hand-held transceiver. Ultimate Affordability!

It's here now! The affordable, "Kenwood Quality" hand-held transceiver. Standard features include a large, easy-to-read LCD display, wide-range power requirements (operates on 7.2 VDC-16 VDC), 3-channel memory, built-in battery saver circuit, and, when operated on 12 VDC, a robust five watts of power! The diecast metal rear panel/heat sink assures cool, reliable operation.

 Receiver frequency coverage from 141–163 MHz is also standard-you can even listen to the "weather channels" at 162.40 or 162.55 MHz! 12 VDC input terminal—allow direct mobile or external power supply operation. When 12 VDC is applied, power output increases to 5 watts!

TEUSY

3

6

1/HF

TUNE


F.LOCK

TH-205AT

Heavy-duty final amplifier and heat sink. The die-cast rear panel assures reliable operation. With the optional 12-volt PB-1 battery pack, the TH-205AT provides 5 W output. The standard 8.4 volt PB-2 provides 2.5 W output. (300 mW low power).

- Large, easy-to-read LCD display.
 Frequency, offset, memory channel, TX, RX, and battery indicator.
- Frequency UP/DOWN keys. Used to select frequency or scanning direction.
- Scan function key.
- Automatic battery saver circuit extends battery life. No buttons to push!
- Supplied accessories include: Rubber flex antenna, belt hook, 8.4 V, 500 mAH NiCd battery pack, wall charger.

- Monitor switch—to check frequency when PL encode/ decode switch is on.
- Extended frequency coverage for certain MARS and CAP operations.
- 3 memory channels store frequency and offset. And so easy to use! Simply press the memory channel number to recall your favorite channels!
- Night light, offset/reverse. –
- 16-key DTMF pad for repeater autopatch is standard.



 NEW! Twist-Lok Positive-Connect[™] battery case. A wide range of quickchange commercial duty battery packs are available.

Complete service manuals are available for all Trio-Kenwood transceivers and most accessories. Specifications and prices are subject to change without notice or obligation.



Optional Accessories:

PB-1 12 V 800 mAh NiCd batt. pack (5 W output).
 PB-2 8.4 V 500 mAh NiCd batt. pack (2.5 W output).
 PB-3 7.2 V 800 mAh NiCd batt. pack (1.5 W output).
 PB-4 7.2 V 1600 mAh NiCd batt. pack (1.5 W output).
 BT-5 AA manganese/alkaline battery case.
 BC-7 Rapid charger for PB-1, 2, 3, or 4.
 SMC-30 Speaker microphone.
 SC-12, SC-13 Soft cases.
 RA-8B StubbyDuk antenna • TSU-3 CTCSS encode/decode unit • VB-2530 2 m, 25 W RF power booster • LH-4, LH-5 Leather cases • MB-4 Mobile bracket • BH-5 Swivel mount • PG-2V DC cable • PG-3C Filtered cigar lighter cord.

KENWOOD

TRIO-KENWOOD COMMUNICATIONS 1111 West Walnut Street Compton, California 90220