

HOT HF ANTENNAS

®

For Close Quarters: Butternut HF5B The Aluminum Cloud

For Wide Open Spaces: Balloon Antennas

Break and a second of the second seco

### **Reviews!**

HF Mobile Antennas Nye Power Monitor

## Homebrewers:

Cheap and Easy 30 M Transceiver (Part 1)

## **Tutorial!**



There's more to antenna performance than low/SW



# DOUBLE YOUR BANDS

#### **Dual Band Radios from ICOM!**

Double your operating pleasure with Icom's new dual band IC-3210 mobile and IC-32AT handheld FM transceivers. Each unit incorporates a wealth of special features and options designed to move you into the forefront of today's expanded 2-meter and 440MHz activity. Icom dual banders: the FM enthusiasts dream rigs!

Wideband Coverage. Both the IC-3210 and IC-32AT receive 138 to 174MHz including all NOAA weather channels, transmit 140 to 150MHz including MARS/CAP, and operate 440 to 450MHz. Tota! coverage of today's hottest FM action!

Full Duplex Operation. Simultaneously transmit on one band while receiving on the other for incomparable dual band autopatching!

**20 Memories.** Store any combination of standard or odd repeater offsets and subaudible tones.

**Powerful!** The IC-3210 delivers 25 watts output on both bands. The IC-32AT is five watts output on both bands. Selectable low power for local use on both units.

Programmable Band and Memory Scanning. Includes easy lockout and recall of various memories. Exceptional flexibility!

Repeater Input Monitor Button. Opens the squelch and checks Tx offset simultaneously.

**Priority Watch.** Monitor any channel for calls while continuing operation on another frequency.

**Optional Beeper.** Monitors for calls with your subaudible tone, then gives alerting beeps.

**Double Your Bands** with Icom's dual band IC-32AT handheld and IC-3210 mobile, and double your operating pleasure on 2-meters and 440MHz.

## ICOM First in Communications

ICOM America, Inc., 2380-116th Ave. N.E., Bellevue, WA 98004 Customer Service Hotline (206) 454-7619 3150 Premier Drive, Suite 126, Irving, TX 75063 / 1777 Phoenix Parkway, Suite 201, Atlanta, GA 30349 ICOM CANADA, A Division of ICOM America, Inc., 3071 - #5 Road, Unit 9, Richmond, B.C. V6X 2T4 Canada All stated specifications are subject to change without notice or obligation. All ICOM radios significantly exceed FCC regulations limiting spurious emissions. 321032AT688

**CIRCLE 354 ON READER SERVICE CARD** 

1910 0 1911

#### THE ALL NEW PRIVATE PATCH IV BY CSI HAS MORE **COMMUNICATIONS POWER THAN EVER BEFORE**

- Initiate phone calls from your HT or mobile
- Receive incoming phone calls

NEW! 

• Telephone initiated control...

- Operate your base station with complete control from any telephone
- Change frequencies from the controlling telephone
- Selectively call mobiles using regenerated DTMF from any telephone
- Eavesdrop the channel from any telephone
- Use as a wire remote using ordinary dial up lines and a speaker phone as a control head.

DIAL ACCESS REMOTE /INTERCONNECT	Martin Contraction of the second s	
*	Private Patch IV	
DTMF COS CON DISC		POWER

The new telephone initiated control capabilities are awesome. Imagine having full use and full control of your base station radio operating straight simplex or through any repeater from any telephone! From your desk at the office, from a pay phone, from a hotel room, etc. You can even change the operating channel from the touchpad!

#### NEW FEATURE

- # /# or multi-digit connect/disconnect
- Fully regenerated tone dialing
- Pulse dialing

- Connects to MIC and ext. speaker jack on any radio. Or connect internally if desired.
- Can be connected to any HT. (Even those with a two wire interface.)

Our digital VOX processor flips your conversation back and forth fully automatically. There are no buttons to press as in phone remote devices. And you are in full control 100% of the time!

The new digital dialtone detector will automatically disconnect Private Patch IV if you forget to send # (to remotely disconnect) before hanging up. This powerful feature will prevent embarassing lock-ups.

The importance of telephone initiated control for emergency or disaster communications cannot be overstated. Private Patch IV gives you full use of the radio system from any telephone. And of course you have full use of the telephone system from any mobile or HT!

To get the complete story on the powerful new Private Patch IV contact your dealer or CSI to receive your free four page brochure.

Private Patch IV will be your most important investment in communications.

- Toll protection
- Secret toll override code
- Busy signal disconnect
- Dialtone disconnect
- CW identification
- Activity timer
- Timeout timer
- Telephone initiated control
- Regenerated DTMF selective calling
- Ringout •
- Ringout or Auto Answer on 1-8 rings
- Busy channel ringout inhibit
- Status messages
- Internally squelched audio
- MOV lightning protection
- Front panel status led's
- Separate CW ID level control
- 24 dip switches make all features user programmable/selectable.

- Can be operated simplex, through a repeater from a base station or connected directly to a repeater for semi-duplex operation.
- 20 minutes typical connect time
- Made in U.S.A.

#### OPTIONS

- 1. 1/2 second electronic voice delay
- 2. FCC registered coupler
- 3. CW ID chip



**CONNECT SYSTEMS INC.** 23731 Madison St. Torrance CA 90505 Phone: (213) 373-6803

AMATEUR ELECTRONIC SUPPLY Milwaukee WI, Wickliffe OH, Orlando FL, Clearwater FL, Las Vegas NV BARRY ELECTRONICS CORP. New York NY EGE, Inc. Woodbridge VA

ERICKSON COMMUNICATIONS Chicago IL

HAM RADIO OUTLET Anaheim CA, Burlingame CA Oakland CA, Phoenix AZ San Diego CA, Van Nuys CA, Atlanta GA

HENRY RADIO Los Angeles CA

INTERNATIONAL RADIO SYSTEMS Miami FL

JUNS ELECTRONICS Culver City CA

MADISON ELECTRONICS SUPPLY Houston TX

MIAMI RADIO CENTER CORP. Miami FL

MIKES ELECTRONICS Ft. Lauderdale, Miami FL N&G DISTRIBUTING CORP. Miami FL

**OMNI ELECTRONICS** Laredo TX

PACE ENGINEERING Tucson AZ

THE HAM STATION Evansville IN

WESTCOM San Marcos CA

CANADA: CARTEL ELECTRONIC DISTRIBUTORS Surrey B.C.

COM-WEST RADIO SYSTEMS, LTD. Vancouver B.C.

**CIRCLE 12 ON READER SERVICE CARD** 



# Food for thought.

Our new Universal Tone Encoder lends its versatility to all tastes. The menu includes all CTCSS, as well as Burst Tones, Touch Tones, and Test Tones. No counter or test equipment required to set frequencyjust dial it in. While traveling, use it on your Amateur transceiver to access tone operated systems, or in your service van to check out your customers' repeaters; also, as a piece of test equipment to modulate your Service Monitor or signal generator. It can even operate off an internal nine volt battery, and is available for one day delivery, backed by our one year warranty.

- · All tones in Group A and Group B are included.
- · Output level flat to within 1.5db over entire range selected.
- Separate level adjust pots and output connections for each tone Group.
- · Immune to RF
- · Powered by 6-30vdc, unregulated at 8 ma.
- Low impedance, low distortion, adjustable sinewave output, 5v peak-to-peak
- · Instant start-up.
- · Off position for no tone output.
- · Reverse polarity protection built-in.

A			
XZ	91.5 ZZ	118.8 2B	156.7 5A
XA	94.8 ZA	123.0 3Z	162.2 5B
WA	97.4 ZB	127.3 3A	167.9 6Z
XB	100.0 1Z	131.8 3B	173.8 6A
SP	103.5 1A	136.5 4Z	179.9 6B
YZ	107.2 1B	141.3 4A	186.2 7Z
YA	110.9 2Z	146.2 4B	192.8 7A
YB	114.8 2A	151.4 5Z	203.5 M1
	A XZ XA WA XB SP YZ YA YB	XZ 91.5 ZZ XA 94.8 ZA WA 97.4 ZB XB 100.0 1Z SP 103.5 1A YZ 107.2 1B YA 110.9 2Z	XZ         91.5 ZZ         118.8 2B           XA         94.8 ZA         123.0 3Z           WA         97.4 ZB         127.3 3A           XB         100.0 1Z         131.8 3B           SP         103.5 1A         136.5 4Z           YZ         107.2 1B         141.3 4A           YA         110.9 2Z         146.2 4B

• Frequency accuracy, ± .1 Hz maximum - 40°C to + 85°C

· Frequencies to 250 Hz available on special order

· Continuous tone

#### **Group B**

TEST-TONES:	TOUCH	-TONES:	E	URST	TONES	5:
600	697	1209	1600	1850	2150	2400
1000	770	1336	1650	1900	2200	2450
1500	852	1477	1700	1950	2250	2500
2175	941	1633	1750	2000	2300	2550
2805		ades ( hal)	1800	2100	2350	

• Frequency accuracy, ± 1 Hz maximum - 40°C to + 85°C

 Tone length approximately 300 ms. May be lengthened, shortened or eliminated by changing value of resistor

Model TE-64 \$79.95

#### COMMUNICATIONS SPECIALISTS

426 West Taft Avenue, Orange, California 92667 (800) 854-0547/ California: (714) 998-3021



# MFJ 3 KW Roller Inductor Tuner

# ... lets you get your SWR down to absolute minimum -- something a tapped inductor tuner just can't do ...

... plus you get a **peak reading** Cross-Needle SWR/Wattmeter, 6-position antenna switch, balun for balanced lines and 1.8-30 MHz coverage...\$239.95



MFJ-986 \$**239**<sup>95</sup>

**MFJ's** innovative new Differential-T Tuner<sup>tm</sup> uses a differential capacitor that makes tuning foolproof and easier than ever. It ends constant re-tuning with broadband coverage and gives you minimum SWR at only *one* setting.

The new MFJ-986 is a rugged nocompromise 3 KW PEP Roller Inductor antenna tuner that covers 1.8-30 MHz continuously, including MARS and all the WARC bands. The roller inductor lets you tune your SWR down to the absolute minimum -- something a tapped inductor tuner just can't do.

A 3-digit turns counter plus a spinner knob gives you precise inductance control -- so you can quickly return to your favorite frequency. You get a lighted Cross-Needle meter that not only gives you SWR, forward and reflected power at a glance -- but also gives you a peak-reading function! A new directional coupler gives you even more accurate readings over a wider frequency range. You get a 6-position ceramic antenna switch that lets you select two coax lines and/or random wires (direct or through tuner), balanced line and external dummy load. A new current balun for balanced lines minimizes feedline radiation that causes field pattern distortion, TVI and RF in your shack. Ceramic feedthru insulators for balanced lines withstand high voltages and temperatures. New Antenna Tuner Technology MFJ brings you three innovations in antenna tuner technology: a new Differential-T<sup>tm</sup> circuit simplifies tuning: a new directional coupler gives you more accurate SWR, forward and reflected power readings; and a new current balun reduces feedline radiation.

instead of fooling with your tuner.

The compact  $10\frac{3}{4} \times 4\frac{1}{2} \times 15$  inch cabinet has plenty of room to mount the silver-plated roller inductor away from metal surfaces for maximum Q - you get high efficiency and more power into your antenna.

**The** wide spaced air gap differential transmitting capacitor lets you run a full 3 KW PEP -- no worries about arcing.

#### A New Directional Coupler: Accurate SWR and Power Reading

MFJ's Cross-Needle SWR/Wattmeter gives you more accurate SWR and power readings over a wider frequency range with no frequency sensitive adjustments. That's because MFJ's new directional coupler gives you up to an order of magnitude higher directivity and coupling factor than conventional circuits ... plus it gives you a flat frequency response that requires **no** frequency compensation. The cross-needle meter lets you read forward/reflected power in 2 ranges: 200/50 and 2000/500 watts. The meter lamp is front-panel switched and requires 12 volts.

signal -- plus it reduces TVI and RF in your shack caused by feedline radiation.

#### The MFJ-986 Differential-T Tuner<sup>tm</sup>: Get absolute minimum SWR

Get the tuner that incorporates the latest innovations by the world's leader in antenna tuner technology.

See your dealer today for the new MFJ-986 Differential-T<sup>tm</sup> 3 KW Roller Inductor Tuner. Include \$10 shipping/handling if ordering direct.

#### WHY CHOOSE AN MFJ TUNER?

Hard-earned Reputation: There's just no shortcut. MFJ is a name you can trust -- more hams trust MFJ tuners throughout the world than all other tuners combined. Proven Reliability: MFJ has made more tuners for more years than anyone else -- with MFJ tuners you get a highly-developed product with proven reliability. First-rate Performance: MFJ tuners have earned their reputation for being able to match just about anything -anywhere. One full year unconditional guarantee: That means we will repair or replace your tuner (at our option) no matter what for a full year. Continuing Service: MFJ Customer Service Technicians are available to help you keep your MFJ tuner performing flawlessly -- no matter how long you have it - just call 601-323-5869. Your very best value: MFJ tuners give you the most for your money. Not only do you get a proven tuner at the lowest cost -- you also get a one year unconditional guarantee and continuing service. That's how MFJ became the world's leading tuner manufacturer -- by giving you your very best value. Choose your MFJ tuner with confidence! You're getting proven performance and reliability from the most trusted name in antenna tuners. Don't settle for less. **Call** or write for a *free* full-line MFJ catalog with all 10 of our tuners and tons of ham radio accessories!

#### Differential-T Tuner<sup>tm</sup>: A New Twist on a Proven Technology

By replacing the two variable capacitors with a single differential capacitor you get a wide range T-network tuner with only two controls -- the differential capacitor and a roller inductor.

**That's** how you get the new MFJ Differential-T Tuner<sup>tm</sup> that makes tuning easier than ever, gives you minimum SWR at only one setting and has a broadband response that ends constant re-tuning. You'll spend your time QSOing A switch lets you select peak or average power readings.

#### A New Current Balun: Reduces Feedline Radiation

**Nearly** all commercially built tuners use a "voltage" balun. The "voltage" balun forces the *voltages* to be equal on the two antenna halves. It minimizes unbalanced currents *only* if the antenna is perfectly balanced --not the case with practical antennas.

The MFJ-986 uses a true current balun to force equal *currents* into the two antenna halves -- *even* if your antenna is not perfectly balanced -- so you get minimum unbalanced currents.

The current balun gives superior balance over the "voltage" balun.

Minimum unbalanced current reduces field pattern distortion -- which concentrates your power for a stronger



MFJ ENTERPRISES, INC. Box 494, Miss. State, MS 39762 601-323-5869 Telex: 53-4590 MFJSTKV FOR YOUR NEAREST DEALER or to order call toll free 800-647-1800

**One Year Unconditional Guarantee** 

MFJ... making quality affordable

**CIRCLE 24 ON READER SERVICE CARD** 

Number 1 on your Feedback card

# Welcome, Newcomers!

#### What is HF?

"So, how far can you talk on that thing-Russia?!"

This is a typical skeptical question nonhams ask as they tour the shack, nodding their head toward the radio equipment. Usually, I sit down, warm up the rig, and within ten minutes prove to them that it is, indeed, possible to speak with Soviets, Japanese, Australians... with people in any part of the world! Often enough, their doubt turns to awe. Direct communication with someone anywhere on Earth is one of amateur radio's classic lures!

Consistent direct worldwide communication occurs only on the amateur radio bands located in the High Frequency (HF) portion of the radio frequency spectrum. Why only there, and not at higher or lower bands?

#### Look Upward

It helps to first know something about the ionosphere. This is a wide, electrically charged atmospheric layer located 35-200 miles above the Earth's surface. It exists because solar energy from space bombards the upper atmosphere, separating atoms into ions and free electrons. As this energy continues through the atmosphere toward Earth, ionizing as it goes, it grows weaker. Negligible ionization takes place below 35 miles above the Earth. How does this affect radio waves?--it bends them! As the wave passes from an area of lesser ionization to one of greater ionization, its angle to the division line is less going away from it than what it is going into it. If a wave approaches that division line at a shallow enough angle, the wave departing the division line will travel parallel to that line. If the approach angle is shallower still, the "departure" wave will turn back into the original medium (i.e., the lower atmosphere). You can easily imagine this last scenario for a radio wave from Earth entering the ionosphere, since it's constantly passing into areas of higher ionization. A wave refracted in the last case travels back to Earth. The Earth reflects it back toward the ionosphere. Waves that travel in this vertical zig-zag pattern between ionosphere and Earth are called sky waves or skip waves. The signals your radio picks up from distant short wave and AM stations at night are carried on sky waves. Radio waves higher than a certain frequency, however, pierce the atmosphere and continue out into the vast unknown. This happens because they have too much energy and too narrow a wavelength for the ionosphere to contain them. That "certain frequency," called the Maximum Usable Frequency (MUF), varies with how densely ionized the ionosphere is. The more this layer is bombarded with solar energy, the more ionized it becomes, and the higher an MUF it allows. The

MUF, however, generally doesn't go above 30 MHz—the top end of the HF subspectrum.

A number of factors determine the minimum frequency for effective skip-wave communications. The two main factors are ionospheric absorption and atmospheric noise. As you go down the spectrum in frequency from the HF subspectrum, the lower layers of the ionosphere increasingly absorb radio waves, and there is a higher level of "natural" noise—random radio waves generated by thunderstorms and other sources of atmospheric static discharge.

#### Why September?

The fall is the best time for sky wave propagation across the entire HF subspectrum. The upper layers of the ionosphere are still ionized enough to allow high MUFs, which keeps the higher frequency HF bands open. At the same time, however, the lower frequency HF bands are usable because the active weather has subsided, reducing the atmospheric noise level, and the lower ionospheric layers are not so prominent, which leads to less attenuation of these waves. This time of year, it's sometimes even possible to hear DX activity on 160 meters, amateur radio's only Medium Frequency (MF) band. During this time also, you often hear sky-wave activity on the 10-meter band. This is especially significant for newcomers to the hobby: 10 meters is the one HF band on which the Novice-amateur radio's entry-level licensee-has voice privileges! 73

... de NS1B

#### GLOSSARY

Attenuate-Lessen, reduce in power.

- Band—A group of frequencies in the radio frequency spectrum. The spectrum contains many subspectra, which in turn contain many bands.
- DX—Long Distance. Distances considered DX varies with the band. Distances over 300–400 miles away are considered DX for 160 meters. Worldwide communications on 160 meters is infrequent, but does occur.

Ham-Jargon for amateur radio operator.

- High Frequency (HF)—A subspectrum of the radio frequency spectrum ranging from a frequency of 3 Megahertz (3 million cycles/second) to 30 Megahertz (30 million cycles/ second).
- Ionosphere—A layer in the upper atmosphere, ranging 35–200 miles above the Earth's surface. So called because molecules at that level are ionized (i.e., they lose electrons) by solar rays passing through them.
- Medium Frequency (MF)—A subspectrum of the radio frequency spectrum ranging from 300 kilohertz (300,000 cycles/second) to 3 Megahertz (3 million cycles/second). The AM broadcast band is a Medium Frequency band.

Open-Active.

- Propagation—The transfer of energy through a medium, such as the atmosphere or space.
- Radio Frequency Spectrum—The portion of the electromagnetic wave spectrum that covers waves whose wavelengths range from 30 kilometers to 1 millimeter. The corresponding frequencies are 10,000 cycles/second (10 kHz) to 3000 billion cycles/ second (3000 GHz).

Rig-Jargon for a transmit/receive radio, also known as a transceiver.

Shack-Jargon for radio room.

- Sky Wave—A radio wave that travels up to, and is then refracted back to Earth by, the ionosphere. A single sky skip wave—one that is refracted just once by the ionosphere—can travel up to several thousand miles. They are mainly responsible for worldwide radio communications.
- Voice—This refers to the modulation of the radio wave by signals produced by the human voice. This is normally done by speaking into a microphone. Novice class hams are allowed to operate only CW (Morse code) on the other HF bands.

10-meter band—Amateur radio's highest frequency HF band. It ranges from 28 Megahertz (28 million cycles/second) to 29.7 Megahertz (29.7 million cycles/second).

## QRM

Editorial Offices WGE Center Peterborough NH 03458-1194 phone: 603-525-4201

Advertising Offices WGE Center Peterborough NH 03458-1194 phone: 800-225-5083

**Circulation Offices** WGE Center Peterborough NH 03458-1194 phone: 603-525-4201

#### Manuscripts

Contributions in the form of manuscripts with drawings and/or photographs are welcome and will be considered for possible publication. We can assume no responsibility for loss or damage to any material. Please enclose a stamped, selfaddressed envelope with each submission. Payment for the use of any unsolicited material will be made upon acceptance. A premium will be paid for accepted articles that have been submitted electronically (CompuServe ppn 70310,775 or MCI Mail "WGEPUB") or on disk as an IBM-compatible ASCII file. All contributions should be directed to the 73 editorial offices. "How to Write for 73" guidelines are available upon request. US citizens must include their social security number with submitted manuscripts.

Reprints: The first copy of an article-\$3.00 (each additional copy-\$1.50). Write to 73 Amateur Radio Magazine, WGE Center, Rt. 202 North, Peterborough, NH 03458. ATTN: Article Reprints.

#### Subscription Information

One Year (12 issues) \$24.97; Ty

SEPTEMBER 1988

Issue # 336

W3ZC

#### **TABLE OF CONTENTS**

#### **FEATURES**

#### **10 Antenna Systems**

..... Sometimes "good" is bad and "bad" is good..

**14 Aluminum Cloud** 

A top performer for cliff dwellers. ..... NFØR

#### 18 Balloon Supported Antennas

How to really get out on 80 and 160 meters. ... W1GV

#### 23 MARS and Amateur Radio

The military affiliated radio system. ..... W1ZM, NNNØWAJ

#### 27 Auto VIM: Part Two

**30 Pee Wee Thirty Transceiver** 

A compact 30 meter CW/AM QRP transceiver (Part 1). ..... AC9E

#### **39 Patents are Unique** Protecting your brainchild. ..... W5PFG

#### 44 Choosing a QSL Card

Which style and design reflects you best? ..... WA60HX

#### 48 The "Crew at 22"

free subscription to 73.





# **ZAMATEUR** RADIO

Years (24 issues) \$44.98. Canad Mexico and Foreign Surface: Or Year \$31.75 (US Funds); Two Yea \$57.00 (US Funds). Foreign Airma One Year \$39.00 (US Funds); Tv Years \$70.00 (US Funds). Send ne or renewal notices, inquiries, an change of address to 73 Amate Radio, P.O. Box 58866, Boulder C 80322-8866. Allow 4-6 weeks subscription and change of addres processing. For Customer Servic call toll-free at 1-800-525-0643. Co orado/Foreign subscribers call 303-447-9330. For renewals an changes of address, please includ the address label from your most r cent issue of 73. For gift subscri tions, include your name and a dress as well as those of the g recipients. Second class postag paid at Peterborough NH 0345 and at additional mailing office Canadian second class mail regi tration number 9566. Microfilm Ed tion-University Microfilm, Ann / bor MI 48106.

Postmaster: Send address change to 73 Amateur Radio, P.O. Bo 58866, Boulder CO 80322-8866.

Contractual Agreement: Und penalty of lost signal strength, yo must agree to the following contract You will no longer neglect Amate Radio's Prime Directive: to enthu astically espouse the hobby whe no ham has gone before. In oth words, get out there and hustle! Th is a great hobby, and you owe it to a of hamdom to recruit new license from all walks of life. Where do yo start? Try your neighbors, unles you've already turned them again you with RFI. How about your loc school or church? Put together packet demo at the computer stor There you go. Now you're cookin And above all, let us know how you're doing.

<ul> <li>2 HF Mobileering W6AAQ helps you avo</li> <li>36 Nye Viking RFM-OG One of the more versation</li> <li>30 Beauty and the Beauty and the</li></ul>	arters that takes a litt oid the common pitfall <b>O3 RF Power Mon</b> ile RF monitoring dev est ing new from Vibrop ounter	Is of mobile HF operation nitor vices on the market	orth it!WA4BI
An antenna for small que 2 HF Mobileering W6AAQ helps you avo 36 Nye Viking RFM-OG One of the more versati 40 Beauty and the Be Something old, someth 42 Ramsey CT-90 A portable frequency co 49 The MFJ Gray Line The computer terminate DEPARTMENTS FEEDBACK	arters that takes a litt oid the common pitfall <b>O3 RF Power Mon</b> ile RF monitoring dev est ing new from Vibrop ounter	Is of mobile HF operation nitor vices on the market	NA NS NS WB9RI
W6AAQ helps you avo 6 Nye Viking RFM-OG One of the more versation 10 Beauty and the Beauty 10 Beauty and the Beau	O3 RF Power Mon ile RF monitoring dev est ing new from Vibrop ounter DX Advantage	nitor vices on the market	NA WB9RI
W6AAQ helps you avo 6 Nye Viking RFM-OG One of the more versation 10 Beauty and the Beauty 10 Beauty and the Beau	O3 RF Power Mon ile RF monitoring dev est ing new from Vibrop ounter DX Advantage	nitor vices on the market	NA WB9RI
One of the more versation OBE DEPARTMENTS FEEDBACK:: It's like being there-	ile RF monitoring dev est ing new from Vibrop ounter DX Advantage	vices on the market	WB9RI
One of the more versation OBE DEPARTMENTS FEEDBACK:: It's like being there-	ile RF monitoring dev est ing new from Vibrop ounter DX Advantage	vices on the market	WB9RI
<ul> <li><b>10 Beauty and the Be</b> Something old, something</li> <li><b>12 Ramsey CT-90</b> A portable frequency of</li> <li><b>19 The MFJ Gray Line</b> The computer terminate</li> <li><b>DEPARTMENTS</b></li> <li><b>FEEDBACK</b>: It's like being there-</li> </ul>	est ing new from Vibrop ounter DX Advantage	lex.	WB9RI
Something old, someth 2 Ramsey CT-90 A portable frequency co 9 The MFJ Gray Line The computer terminate DEPARTMENTS FEEDBACK FEEDBACK! It's like being there-	ounter DX Advantage		WB9RI
A portable frequency co A portable frequency co Department of the computer terminate DEPARTMENTS FEEDBACK FEEDBACK! It's like being there-	ounter. DX Advantage		STOPPOST STATES
A portable frequency of 9 The MFJ Gray Line The computer terminate DEPARTMENTS FEEDBACK FEEDBACK! It's like being there-	DX Advantage	Ale	STOPPOST STATES
9 The MFJ Gray Line The computer terminate DEPARTMENTS FEEDBACK FEEDBACK! It's like being there-	DX Advantage	Ale	STOPPOST STATES
The computer terminate DEPARTMENTS FEEDBACK FEEDBACK! It's like being there-			КА9КА
DEPARTMENTS FEEDBACK FEEDBACK! It's like being there-	or		KA9KA
FEEDBACK 87 FEEDBACK! 74			
FEEDBACK 87 FEEDBACK! 74			
FEEDBACK! 74			
FEEDBACK! 74			
It slike being mere-	7 Above and Beyond	57 Index: 9/88	
	4 Aerial View	57 Letters	23
II. O Loss of the strength	0 Ad Index	6 Never Say Die	
of our FEEDBACK card	0 ATV	55 New Products	
on page 81. You'll notice 90	0 Barter and Buy	77 Propagation	a Mart
	8 Dealer Directory	9 QRX	i della
A UN CONTRACTOR OF A CAL	1 DX	89 QTH DX	
article and column. We'd		82 73 International	0
like you to rate what you	1 Feedback	ALL DESCRIPTION OF A DE	0
the second se	5 Ham Help	94 Special Events	
what types of things you 6'	7 Hamsats	4 Welcome, Newcomer	rs ////
will draw one Feedback			
card each month for a			


Cover by Deborah Smith Photography by Suzanne Torsheya

73 Amateur Radio • September, 1988 5

Number 2 on your Feedback card

# NEVER SAY DIE

by Wayne Green



#### **Right As RAIN**

A contretemps erupted at Dayton. The Radio Amateur Information Network people were astounded and amazed to find themselves being attacked by the League. I chuckled as I reached for their coats.

For years, the League has broadcast its news bulletins over the Official Broadcast Station (OBS). Despite the FCC regulations prohibiting broadcastingvia W1AW with paid operatorsand despite the FCC regulations against paid operators for amateur radio stations, the League is suddenly concerned over the broadcasting by RAIN. The League sent Mendelsohn, the Hudson Division Director, to do the dirty deed at the RAIN session at Dayton. Steve called the kettle black in front of the crowd, just about destroying the meeting for RAIN.

fibrillations while Mendelsohn, displaying his most benevolent sneer, snickered inwardly at how he'd snookered them, wiping the blood from his verbal snee.

Arguing about the FCC rules is as productive as arguing about Bush's platform—with solid answers as elusive. Sure, broadcasting is prohibited. It's illegal. But it also isn't defined. In that respect, the League hasn't been flat out breaking the rules all these years—only in spirit. Not like the paid-operator rule, which the FCC has known about from day one and blind-eyed. Tsk, another scandal. Ho hum.

The RAIN crowd-and it's get-

the League might be beginning to panic. In case your knowledge of ham history is vague, the League has maintained its position as the only representative of amateur radio in America by ruthlessly killing off every upstart. Hey, that's the American way, right? That's the way our corporations do it—the way one of our largest industries, organized crime, does it—the way politicians do it. You can't ask for a more accepted and pragmatic approach to survival.

RAIN has thousands of listeners who tune in to their broadcasts every day. Indeed, I suspect that the only thing preventing the listening audience from becoming two or three times its size is the inability of so many amateurs to translate GMT (Z) into local time ... so they're never sure exactly when to listen. I'm exaggerating, right? There goes Wayne again. Well, let me lay it out for you where it hurts-many hams can't tell time. I've DXed from dozens of countries and then come back to stacks of QSL cards. When I try to square the cards with my log sheets I go bananas. An amazing percentage of the DXers-the hams you'd think by now would have some inkling as to what time they've made a contact-even what day-get it wrong. I have to go through my logs, first checking plus or minus ten minutes or so to make up for the old Timex watches being used. Then I have to check plus or minus one to three hours-or translate from Central Daylight Time to GMT-for those who don't know just what the GMT time is. If I still can't find it, I try a day or two either way to make up for their using a calendar from some other year.

Staff

PUBLISHER Wayne Green W2NSD/1 ASSOCIATE PUBLISHER Stuart Norwood

EDITOR-IN-CHIEF Larry Ledlow, Jr. NA5E SENIOR EDITOR Bryan Hastings NS1B COPY EDITOR Rebecca Niemela EDITORIAL ASSISTANT Linda Reneau INTERNATIONAL EDITOR **Richard Phenix** ART DIRECTOR **Bob Dukette** GRAPHIC DESIGN MANAGER **Deborah Smith** GRAPHIC DESIGNER Marilyn Moran JAPANESE TRANSLATOR David Cowhig WA1IBP ASSOCIATES Mike Bryce WB8VGE Leon Fletcher N6HYK Jim Gray W1XU Chod Harris VP2ML Dr. Marc Leavey WA3AJR Andy MacAllister WA5ZIB **Bill Pasternak WA6ITF** Peter Putman KT2B Mike Stone WB0QCD Dr. Ralph Taggart WB8DQT Arliss Thompson W7XU

ADVERTISING 1-603-525-4201 1-800-225-5083 NATIONAL ADVERTISING SALES DIRECTOR Richard A. Rutledge WØYZ SALES MANAGER Ed Verbin ADVERTISING SALES Jim Bail SALES SERVICES MANAGER Hope Currier

Hmmm, wondered those not too gifted with acumen, what ARE the FCC rules about broadcasting? Golly, gee, the rules do say that broadcasting is prohibited. The RAIN people went into logic ting to be a large crowd these days—has broadcast "bulletins" on 3975, 14275 and 28475 at 1300, 1700, 2100, 0000 and 0400Z daily. They encourage their large network of stations to tape these broadcasts and repeat them on other bands, via repeaters and so on.

With relays all over the world-New Zealand, Australia, Japan, South America, Central America, Europe, and the Middle East, there is an understanding of why



#### **QSL OF THE MONTH**

To enter your QSL, mail it in an envelope to 73, WGE Center, 70 Rte. 202 N., Peterborough NH 03458, Attn: QSL of the Month. Winners receive a one-year subscription (or extension) to 73. Entries not in envelopes cannot be accepted. Messages of interest to amateurs are permitted to be broadcast by the FCC. It doesn't say

Continued on page 52

WGE PUBLISHING, INC. CHIEF FINANCIAL OFFICER Tim Pelkey CIRCULATION DIRECTOR Rodney Bell TYPESETTING/PAGINATION Bob Dukette, Systems Supervisor Steve Jewett KA1MPM, Linda Drew, Susan Allen **GRAPHICS SERVICES** Richard Clarke, Manager Sue B. Flanagan, Jodi Johnson, Dale Williams **GRAPHICS PHOTOGRAPHER** Dan Croteau

Editorial Offices WGE Center Peterborough, NH 03458-1194 603-525-4201 Subscription Customer Service 1-800-525-0643 Colorado/Foreign Subscribers call 1-303-447-9330

Wayne Green Enterprises is a division of International Data Group.

73 Amateur Radio (ISSN 0889-5309) is published monthly by WGE Publishing, Inc., a division of Wayne Green Enterprises, Inc., WGE Center, Peterborough NH 03458-1194. Entire contents © 1988 by WGE Publishing, Inc. No part of this publication may be reproduced without written permission from the publisher.

6 73 Amateur Radio • September, 1988



- 100% duty cycle transmitter. Kenwood specifies transmit duty cycle time. The TS-940S is guaranteed to operate at full power output for periods exceeding one hour. (14.250 MHz, CW, 110 watts.) Perfect for RTTY, SSTV, and other long-duration modes.
- First with a full one-year limited warranty.
- Extremely stable phase locked loop (PLL) VFO, Reference frequency accuracy is measured in parts per million!

#### **Optional accessories:**

 AT-940 full range (160-10m) automatic antenna tuner • SP-940 external speaker with audio filtering . YG-455C-1 (500 Hz), YG-455CN-1 (250 Hz), YK-88C-1 (500 Hz) CW filters; YK-88A-1 (6 kHz) AM filter VS-1 voice synthesizer • SO-1 temperature compensated

Complete service manuals are available for all Kenwood transceivers and most accessories. Specifications, features, and prices are subject to change without notice or obligation.

passband width continuously in the CW, FSK, and AM modes, without affecting the center frequency. This effectively minimizes QRM from nearby SSB and CW signals.

2) AF Tune. Enabled with the push of a button, this CW interference fighter inserts a tunable, three pole active filter between the SSB/ CW demodulator and the audio amplifier. During CW QSOs, this control can be used to reduce interfering signals and noise, and peaks audio frequency response for optimum CW performance.

1) CW Variable Bandwidth Tuning. Vary the 3) SSB Slope Tuning. Operating in the LSB and USB modes, this front panel control allows independent, continuously variable adjustment of the high or low frequency slopes of the IF passband. The LCD sub display illustrates the filtering position.

> 4) IF Notch Filter. The tunable notch filter sharply attenuates interfering signals by as much as 40 dB. As shown here, the interfering signal is reduced, while the desired signal remains unaffected. The notch filter works in all modes except FM.

- cates VFO, graphic indication of VBT and SSB Slope tuning, and time.
- Simple one step mode changing with CW announcement.
- Other vital operating functions. Selectable semi or full break-in CW (QSK), RIT/XIT, all mode squelch, RF attenuator, filter select switch, selectable AGC, CW variable pitch control, speech processor, and RF power output control, programmable band scan or 40 channel memory scan.

crystal oscillator . MC-43S UP/DOWN hand mic. MC-60A, MC-80, MC-85 deluxe base station mics. PC-1A phone patch TL-922A linear amplifier . SM-220 station monitor BS-8 pan display
 SW-200A and SW-2000 SWR and power meters . IF-232C/IF-10B computer interface.

KENWO

**KENWOOD U.S.A. CORPORATION** 2201E. Dominguez St., Long Beach, CA 90810 P.O. Box 22745, Long Beach, CA 90801-5745

**CIRCLE 354 ON READER SERVICE CARD** 

# KENWOOD

... pacesetter in Amateur Radio

# The second secon

Kenwood brings you the greatest hand-held transceiver ever! More than just "big rig performance," the new TH-215A for 2 m, TH-315A for 220 MHz, and TH-415A for 70 cm pack the most features and the best performance in a handy size. And our full line of accessories will let you go from hamshack to portable to mobile with the greatest of ease!

 Wide receiver frequency range. Receives from 141-163 MHz. Includes the weather channels! Transmit from 144-148 MHz. Modifiable to cover 141-151 MHz



- Large, easy-to-read multi-function LCD display with night light.
   Audible beeper to confirm keypad operation. The beeper has a unique tone for each key. DTMF monitor also included.
- Supplied accessories: Belt hook, rubber flex antenna, PB-2 standard NiCd battery pack (for 2.5 W operation), wall charger, DC cable, dust caps.

KEN	WOOD		VRE
Ð	145.	SAVE BUSY	
LAMP	OFFSET/F	R/TONE F	SAVE
PRONTY	REP	STEP	
31666	2	3	F
BAND	MEMORY	PROGRAM	TX STOP
4	5	6	M
SER	THE	CANCEL	KEY LOOK
7	8	9	ENTER
FAST	CLEAR	FAST	Contraction of the
	0		SCAN

KENWOOD

KENWOOD U.S.A. CORPORATION

2201E. Dominguez St. Long Beach, CA 90810

P.O. Box 22745, Long Beach, CA 90801-5745

TH-215A

- (MARS or CAP permit required).
- TH-315A covers 220-225 MHz, TH-415A covers 440-449.995 MHz.
- 5, 2.5, or 1.5 W output, depending on the power source. Supplied battery pack (PB-2) provides 2.5 W output. Optional NiCd packs for extended operation or higher RF output available.
- CTCSS encoder built-in. TSU-4 CTCSS decoder optional.
- 10 memory channels store any offset, in 100-kHz steps.
- Odd split, any frequency TX or RX, in memory channel "0."
- Nine types of scanning! Including new "seek scan" and priority alert. Also memory channel lock-out.
- Intelligent 2-way battery saver circuit extends battery life. Two battery-saver modes to choose, with power saver ratio selection.
- Easy memory recall. Simply press the channel number!
- 12 VDC input terminal for direct mobile or base station supply operation. When 12 volts applied, RF output is 5 W! (Cable supplied!)
- New Twist-Lok Positive-Connect" locking battery case.
- Priority alert function.
- Monitor switch to defeat squelch. Used to check the frequency when CTCSS encode/decode is used or when squelch is on.



#### **Optional Accessories:**

 PB-1: 12 V, 800 mAH NiCd pack for 5 W output • PB-2: 8.4 V, 500 mAH NiCd pack (2.5 W output) . PB-3: 7.2 V, 800 mAH NiCd pack (1.5 W output) . PB-4: 7.2 V. 1600 mAH NICd pack (1.5 W output) BT-5 AA cell manganese/alkaline battery case . BC-7 rapid charger for PB-1, 2, 3, or 4 · BC-8 compact battery charger SMC-30 speaker microphone • SC-12, 13 soft cases • RA-3, 5 telescoping antennas RA-8B StubbyDuk antenna • TSU-4 CTCSS decode unit · VB-2530: 2m, 25 W amplifier (1-4 W input) . LH-4, 5 leather cases • MB-4 mobile bracket • BH-5 swivel mount . PG-2V extra DC cable PG-3D cigarette lighter cord with filter

Complete service manuals are available for all. Kenwood transceivers and most accessories. Specifications and prices are subject to change without notice or obligation.

# QRX . . .

#### EDITED BY BRYAN HASTINGS NS1B

#### Net-Rom vs Nord Link

The average voice or CW enthusiast may have never heard the names Net-Rom, The Net, or Nord Link, but they mean a lot to packeteers. Now, these names could be the basis of the first big law suit to hit the packet radio community.

Both Net-Rom and The Net are programs designed to work with TNC 2-type packet controllers. They enable the digipeaters to network together for long-distance message routing. Net-Rom, a commercial product from a company called Software 2000, was first on the scene. Recently, from the other side of the Atlantic came The Net—a free, public domain program from a German packet group called Nord Link.

The German programmers say they designed The Net to be compatible with Net-Rom, with added sophistications. Mike Busch W6IXU and Ron Raikes WA8DED, who wrote Net-Rom, allege, however, that The Net is essentially an unauthorized reproduction of their copyrighted Net-Rom program code. Nord Link maintains they did their own program development, adding that they were disenchanted with having to buy new software every time there was a Net-Rom update. To add insult to injury, Nord Link moved up the release date of its latest source code of The Net by several months-it's now available free of charge. Whether or not Nord-Link pirated the Net-Rom packet software still has to be determined. Net-Rom is a copyrighted product under United States law, which gives legal avenues to Software 2000.

AO-13 may be heard on any one of these frequencies. The transponders should be available anytime.

For more information on getting started in satellites and on AMSAT membership, call AMSAT at 301-589-6062 or write: AMSAT PO Box 27, Washington, DC 20044.

#### No Worries, Mate

Special parking signs giving exclusive parking rights to radio amateurs are appearing throughout Australia. The Local Government Organization of Australia (LGOA), passed this resolution at its annual national conference in Melbourne. The LGOA amply praised the amateur radio in its news release about the resolution:

"The new signs are in recognition of the valuable contribution made by wireless experimenters, and now radio amateurs for just on 100 years...without their help, many local municipal plans would be inadequate."

The signs have been available from 1 April 1988 for erection at places visited by radio amateurs, including outside electronics stores and radio clubrooms.

Let's hope the folks "downunda" are setting a trend that will spread this way! One negative note—German stations heard on 6 meters are operating illegally. They have neither licenses nor permits for 50 MHz operation, and should not be worked.

#### **DARA** Awards

Four young hams are a thousand dollars closer to fulfilling their educational goals thanks to the Dayton Amateur Radio Association. Lynn Bailey KA8PWD, Scott Sterling KA8UGM, Ross Lepiane WG7I, and David Milthaler N8GFX have been named as this year's winners of the annual DARA scholarship awards program. Each student will receive one thousand dollars to use exclusively toward paying their tuition at the college of their choice.

The Dayton Amateur Radio Association's scholarship program is open to any licensed amateur graduating from high school in the year an award is given. For further information about this program write to: The Dayton Amateur Radio Association, Scholarship Awards Program, 317 Ernst Ave., Dayton, OH, 45405.

Up, Up, and Away

#### AO-13 Update

The latest OSCAR is alive and well. Radarderived Keplerian elements have replaced the estimated ones. The first set obtained by AM-SAT-NA and relayed by KA9Q is as follows:

Temporary Catalog Number:	83803
Ref Epoch:	88167.6
Inclin:	10.056
RAAN:	244.932
Eccen:	0.7312844
Arg Per:	178.294
Mean Anomaly:	95.643 .
Mean Motion:	2.2535717
Decay:	0
Orbit:	0
The beacon frequence	ies are:
Mode B:	
GB:	145.812 MHz
EB:	145.985 MHz
Mode L:	
GB:	435.651 MHz
EB:	435.677 MHz

#### **Drop by Dublin**

The North Dublin and Fingal Radio Clubs are hosting the first annual El Hamfest 24– 25 September. There will be lectures on all aspects of amateur radio by speakers, including Louis G5RV, the inventer of the famed 160–10 meter wire antenna, and Hugh Turnbull, director of the Atlantic Division of the ARRL. The event will finish off with a large radio and electronic exhibition, earlier known as the "Junk Sale."

The Junk Sale started 10 years ago, when Ireland had little amateur activity (300 licensees and 180 active hams), and quickly grew to be the biggest ham radio related gathering in the country (and in GI-land). There are now 1200 licensed and 800–900 active hams in Ireland, many drawn into the hobby by this event.

#### INTA

The first six-meter openings, between Great Britain and the United States, occurred in the afternoon and evening of 6 June. G4ASR near Hereford worked fifteen stations in call areas W2, W3, W4, and W8. He also contacted a VE1. The opening lasted from 15:23–17:23 GMT. GJ6OZB says that he worked a total of fifty-eight stations in nine states. Three other stations in the north of England report contacting an FP8! The first of a series of Indiana balloon launches was a complete success. The W9PRD/WB8ELK balloon launched at 13:59 UTC on Saturday, 4 June. The flight ascended to at least 115,000 feet where it finally burst at 16:28 UTC. Early reports showed that the 2m beacon was heard as far away as W0RPK's QTH near Des Moines, Iowa, a range of 460 miles. While the 2m beacon was intermittent, it was strong and heard "nearly full quieting" by N8IWJ in Dearborn, Michigan on an HT with a whip antenna. ATV signals were strong within 200 miles of the Greensburg, Indiana launch site.

After bursting, it continued to transmit all the way down, for 5 hours thereafter, until it was located and recovered in the thickest part of the Hoosier National Forest after a very difficult search. Searchers found the remnents hanging 60 feet up in a tree with the electronics package some 20 feet off the ground. If it hadn't still been transmitting, they never would have found it. At recovery, its 13.3 volt lithium batteries were still reading 12.8 volts. WB8ELK indicates that a future launch will carry a television camera on board.

#### Thanks To . . .

Westlink Report, N8ADA, AMSAT News Services, RSGB, and El2FRC. Send in all news items, photos, and other graphics concerning amateur radio to: 73 Magazine, 70 Rte. 202N, Peterborough, NH 03458-1194, Attn: QRX

Number 4 on your Feedback card

# **ANTENNA SYSTEMS**

#### Sometimes "good" is bad and "bad" is good.

#### John Lawson W3ZC

It is always a good idea to have everything in the antenna system matched. That is,  $50\Omega$  transmitter output,  $50\Omega$  transmission line, and a  $50\Omega$  antenna. This is rarely the case. If these conditions are not met, then it is important to know what gains can be realized for the effort expended. Stated very briefly, once we correctly understand mismatch and reflections in antenna systems we can obtain improvement in operational antenna flexibility.

This may be a bit optimistic because just about every ham has his own feelings and opinions regarding antenna systems, especially his own. Amateurs are results-oriented and what works works. Different amateurs have different desires and wants from ham radio. Some may erect an antenna and be satisfied to work Canada, Germany, Great Britain and the like. Therefore, his opinion of his antenna is that it is good (whether it is or not). For other amateurs, these kinds of results are not good enough. For him, the same antenna system is no good. The intent here is to get you, the reader, to understand or reevaluate some thoughts on antenna systems, particularly when a decision point is reached. In my 35 years as an amateur, it is my observation that the weakest link in any ham's knowledge of radio is his understanding of antenna systems: when to adjust and when to leave alone, when to discard and when to retain. The word today is that SWR is King. Most hams don't understand what SWR is, or know what it means. This is not entirely the fault of the amateur. Articles containing explicitly erroneous information and distorted concepts find their way into print, become gospel, and continue to be propagated. This incorrect information includes such pearls as:

 Adjusting the height or apex angle of an inverted V to make the resistive component of the antenna impedance equal to the line impedance.

5. Subtracting the reflected power from the forward power to determine the usable transmitter output power. Nomographs have even been published for this determination.

As a result of these misdirected concepts we have been conditioned to avoid any mismatch and reflection like the plague. 'One to one' all the way. These were also the observations of M. Walter Maxwell, W2DU, in his series of excellent articles that appeared in *QST* in the 1970s. After reading Maxwell, McCoy, or the ARRL publications, it is clear that any discussion of antenna systems is not for the faint of heart. It can get pretty deep. Although this article references these writings, it is shorter, more to the practical point, and is less technical.

#### History

Perhaps some history is in order. I have been around for a while, but I was not part of coaxial cable. Coax was used extensively by the military during the war and became available to hams after the war.

#### **Enter Coaxial Cable**

What is coax cable? It is two conductors (cylinders, if you will) concentric with one another separated by a dielectric material. If the cable is made uniformly, its impedance does not change with length. That is, a piece of  $50\Omega$  cable, properly terminated, is 50 $\Omega$  whether you're looking at a 6 foot length or a 100 foot length. The impedance is determined by the conductor sizes, the spacing between the conductors, and the dielectric material. Fifty ohm cable was a practical size of cable to use because its physical properties made it practical. Hams readily accepted coax because it was easy to run and connect, and with TVI rearing its head, it was important to have a shielded transmission line.

It had several drawbacks. One was it was more lossy than open wire. Another was it came in such low values of impedance-a far cry from the  $600\Omega$  open wire. Thinking had to change. This was the start of the  $50\Omega$ system. Antenna designers fell into line, as did transmitter designers with the pi net output circuit. The pi net made it easier to match the transmitter output to the antenna system. The pi net was more attractive to manufacturers because it eliminated some of the more costly components and was more acceptable to amateurs because of its ease of adjustment. The pi net is really part of the transmitter and can be considered an antenna tuner, or, more precisely, an antenna system tuner.

 Always requiring a perfect match between the feed line and the antenna.

2. Evaluating antenna performance, or radiation efficiency, only on the basis of feed line SWR.

 Pruning a dipole to exact resonance at the operating single frequency and feeding with an exact multiple of half wavelength coax. the pre WWII activity which is where this story begins. Before WWII, there was no coax cable or SWR bridges. Antennas were fed with open wire, which is two wires separated by spacers. This is still, by the way, the lowest loss transmission line available to amateurs today. Fifty ohms was just another resistance value. Open wire transmission line is several hundred ohms in impedance, and is dependent on the spacing and wire size. Pre WWII hams monitored antenna performance by field strength meters, antenna current RF meters, bulbs, sparks, and RST reports. How did they couple power from the transmitter to the antenna system? Most transmitter outputs had swinging links, Faraday shields, and large wide-spaced output capacitors.

This section of the transmitter was called the "antenna coupler" which was really a misnomer. It should have been called the "antenna system coupler." It did nothing to match the antenna to the input of the transmission line. It matched the transmitter output to the transmission line antenna combination. After WWII amateur radio entered the era of

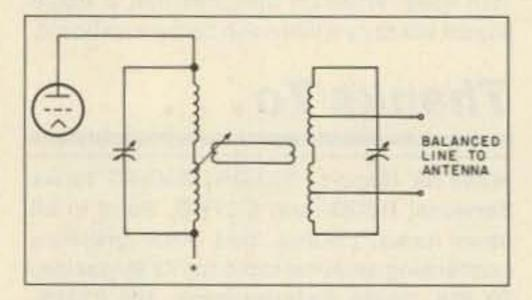


Figure 1. Typical pre-World War II output circuit. 10 73 Amateur Radio • September, 1988

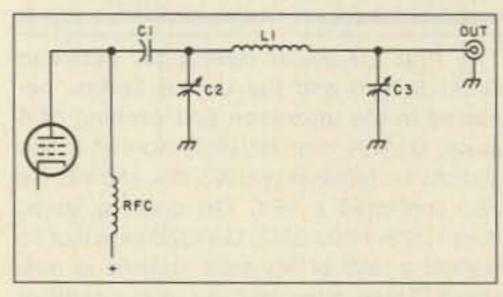


Figure 2. Pi-network transmitter output circuit.

#### Antenna Tuner

What does an antenna tuner do? It matches the transmitter output to the antenna system. It does not change the mismatch within the antenna system itself, such as between the transmission line and the antenna. Tuning the antenna system does not have to be part of the transmitter. It can be outboard, like a Transmatch, a "T" match, or an "L" match.

#### Transmatch

Stated as simply as possible, a Transmatch

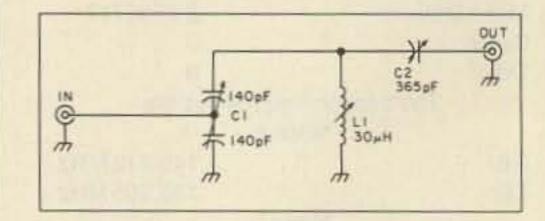


Figure 3. A transmatch used to match non-50 $\Omega$  antennas to transmitter output circuits.

is a circuit consisting of coils and capacitors that is a "reactance tuner-outer." It is a combination of coils and capacitors that make up an adjustable RF transformer. The function of a good Transmatch is to take an unknown load of an antenna system and convert it to a load that is compatible with the transmitter by inserting a conjugate match into the antenna system.

#### **Conjugate Match**

A conjugate match can be explained for amateur radio as follows, without getting too deeply involved in the  $R \pm jX$  situation.

If your antenna is too long for the frequency of operation, the antenna is inductive. So you must add capacitance to compensate so that the transmitter sees an impedance that it can tune. The cap that you add is the conjugate match. Similarly, if the antenna is too short, the antenna is capacitive. You must add inductance. The inductor that you add is the conjugate match.

A conjugate impedance is really a match of opposite polarity for the mismatch. It is always a "C," (which is -), or an "L", (which is +), or a combination (such as in a Transmatch). Reactive components such as C's and L's do not consume power. Resistors do. So you don't want to add any R. In real life there is always resistance—the resistance of the wire in the coil, the leakage across a capacitor, the resistance of plugs and receptacles including coax connectors. But the advantages gained by adding the proper L or C far outweigh the disadvantages of inserting a small amount of R.

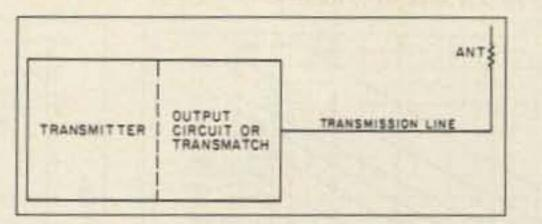


Figure 4. Typical transmitter and transmatch arrangement with antenna system.

the impedance of the antenna is R-jX, where "X" is some value of reactance. If you raise the frequency, the antenna is too long (inductive so the impedance of the antenna is R+jX.

In the case where the antenna is too long, such as when you have a resonant dipole antenna at 3501 kHz and you tune up on 3999, the antenna is inductive.

The assumption is that the transmitter output circuit can be tuned properly, or that a Transmatch is in the transmission line. The power wave going down the antenna sees an impedance of R + jX when it reaches the antenna. Since part of this impedance is reactive, some of the power wave will be reflected and not absorbed by the antenna.

When the reflected wave reaches the input of the transmission line it sees an impedance of 0 jX in the output circuit of the transmitter or in the Transmatch, if one is used. Since the "R" portion of this impedance is zero, no power is absorbed (fact 2 above and the reflected wave is re-reflected towards the input of the transmission line, adding to the power wave from the transmitter. This is why when you tune your Transmatch you read a higher power before you have the final matched settings. After you have set the power output tuning properly, the re-reflected wave does not travel past the transmitter output circuit or Transmatch, so all you are reading is the matched transmitter output power. The common belief that high reflected power damages the transmitter output tubes or transistors is hogwash. It just doesn't happen. The reflected power wave never reaches the finals. If no type of matching device (such as a Transmatch) is used, the reflected wave does cause a change in antenna system input impedance, which makes loading difficult. If the transmitter can be loaded properly without a matching device, the output circuit re reflects the reflected wave the same as described above. The finals are safe from the ravages of the reflected wave. If your transmitter cannot load properly, things will heat up, possibly arc over, and cause general grief. The solution is to add a matching device, such as a Transmatch, so proper transmitter loading can be effected.

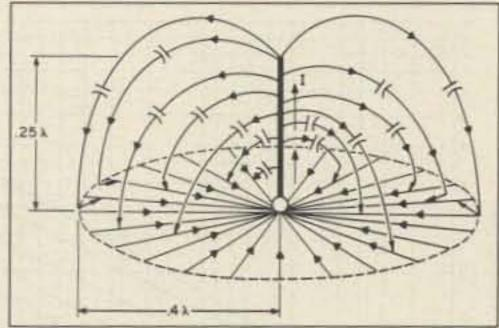


Figure 5. Quarter-wave vertical antenna near-field electrical characteristics.

that is that they don't like to offend other hams. The receiving ham will give the best possible report, often erroneous, because the transmitting ham many times will not take too kindly to a bad report.

So, RSTs are usually out as far as performance is concerned. Oh, one ham in 50 will give you a conscientious report. If you find one, keep this person in mind when you decide to do some antenna work.

What are SWR meters and what do they measure?

SWR meters are used to give direct reading SWR values. You tune up your transmitter and adjust a knob on the SWR meter to obtain a full scale reading with the switch in the 'forward' position. Then, without touching the knob, you switch to the 'reflected' position. The scale is calibrated in SWR and the meter will read directly. Many hams today have reflectometer type power meters that read forward and reflected power. There is no adjustment. You read forward and switch to read reflected. With this type of meter you must calculate the SWR from the equation

#### $\mathbf{R} \pm \mathbf{j}\mathbf{X}$

First, two facts must be stated that should be easy to accept.

1. Power can only be absorbed by a resistive load. A resistive load may consist of a resistor, the resistance of the wire in an inductor or coil, the leakage within a capacitor, or the radiation resistance of an antenna.

 Power cannot be absorbed by an open circuit, a short circuit, or reactive components such as pure inductances or pure capacitances.

These facts should be easy to accept.

In an amateur radio transmitting setup the following components are usually available.

When everything is matched, maximum power is absorbed by the antenna because the impedance of the antenna at the frequency of resonance,  $F_r$ , is R + j0.

What does this mean? Briefly, the convention for expressing a complex impedance, that is, one containing resistance and reactance is in the form  $R \pm jX$ , where R is resistance and X is reactance. The "j" is equal to the square root of 1 which is undefined, and, unfortunately, appears quite often in engineering. (The + denotes inductive and the denotes capacitive.)

Back to the scenario. At resonance the impedance of the antenna is R+j0, which indicates that it is only resistive and the antenna will absorb all of the available power. If you lower the frequency of operation, the antenna is too short (capacitive) so

#### SWR

And along came the SWR bridge. Here was an easy method of checking something in the antenna system without resorting to RF meters mounted at the antenna feed point and using binoculars to read it; or resorting to RST reports which at best were and are not very reliable. There is one attribute about the ham community that is almost universal. And

#### SWR = (1+k)/(1-k)

where k is the square root of the ratio of reflected to forward.

This can be cumbersome. Most hams remember a couple of values and extrapolate. That is, a reflection of 10% = an SWR of 2:1. A reflection of 50% = an SWR of 6:1. The only thing that an SWR bridge measures is the degree of mismatch in the antenna system. In itself, it cannot tell you about the efficiency of your system. In itself, it cannot tell you about the performance of you system. What it does tell you is that your transmitter (and by the way, your receiver is looking into a matched or mismatched antenna system.

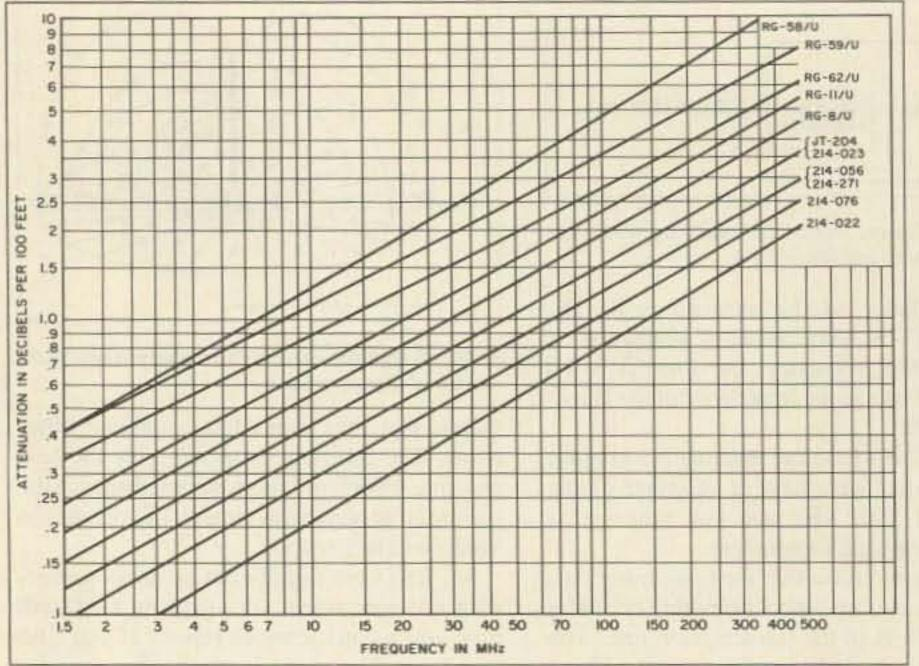
This does not mean that if you are obtaining a one to one that you have a good system.

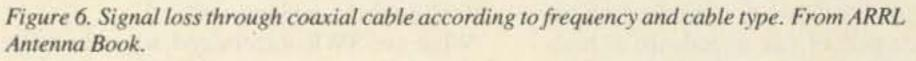
#### **Other Considerations**

The following discussion is an example of how other factors besides the feed line and antenna enter into the picture in a discussion on a vertical antenna situation. Before we get to discussing a vertical antenna situation, I would like to refer you to the Table 1 that can be used to convert those wretched dB's to something more understandable.

A couple of things should be said about dB's. First, this table relates to power and not to voltage. The voltage dB chart is something different. Second, to use the table you must determine if you're talking gain or loss. Then

73 Amateur Radio • September, 1988 11

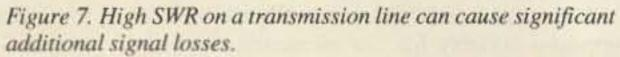




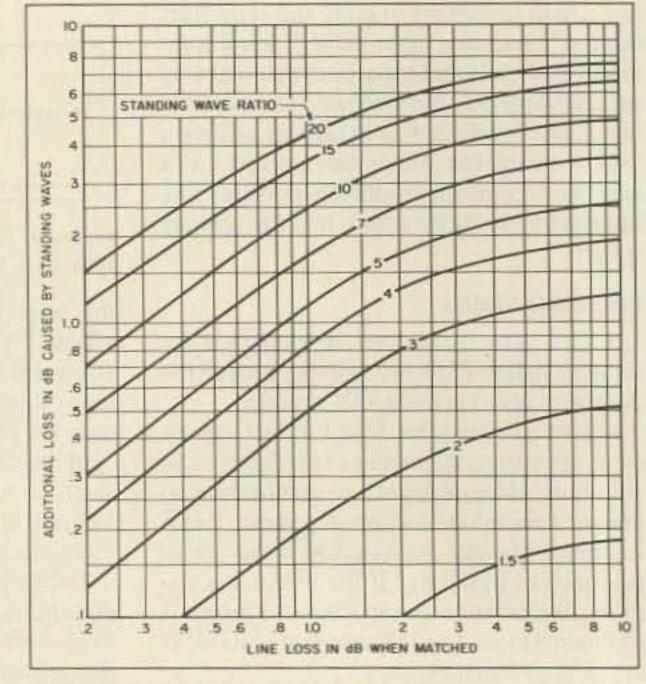
you go to the dB figure in question and multiply the input by the number appearing under 'GAIN' or 'LOSS' to get the output. For instance, if you're running 10 watts to an antenna with a 3dB gain, your effective radiated power is 20 watts. Every 3dB your gain doubles or your loss halves. This table will give ratios.

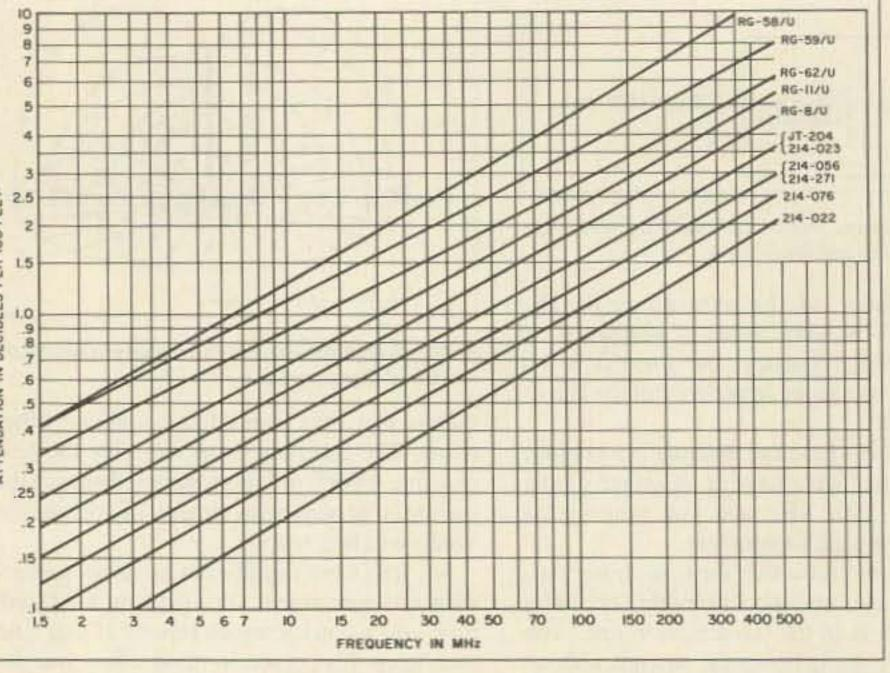
It is well documented that in order for your

an old DeSoto hubcap as a terminating point. Fats knows that from a theoretical standpoint that about 50 radials are needed. But he doesn't have that much wire, so they install 20 radials about 50 feet long and Joe Ham tries it out. He notices that the SWR is now 2:1, and that bothers him because without the radials he was 1:1. Nonetheless, he makes some contacts and finds his reports are better with the radials installed. Joe relates his concern to Skippack Fats and Fats calls in the RF Hill Technical Committee, of which he is a principal.



One of the members was able to borrow some exotic equipment from work, and with it, they determined that there was nothing physically wrong with the antenna itself. In doing so, they noticed that the ground was full of rocks and shale. With another piece of exotic equipment they measured the ground resistance parallel to one of the radials. They measured 25 $\Omega$ , which is not unusual for that type of ground.





signal to be heard just perceptively stronger at a distant receiver, the signal must increase by 1dB. Looking at the chart under 1dB, this means that you must effect a 26% increase in radiated power. If your radiating 100 watts and you devise a method to increase your radiated power, unless you increase it to 126 watts, your signal will not be heard any stronger by a distant receiver. So, you will have to weigh the benefits gained by making the changes. If you are thinking about changing your RG 8/U coax to hard line at HF. where the RG 8/U loss is 1.0dB max and the hard line loss is around 0.3dB, you've gained 0.7dB. Your signal will be no louder. And you've spent a lot of money.

#### Vertical Antenna

The moral of this story is that low SWR does not necessarily mean a better antenna.

Joe Ham erects a 40 meter vertical antenna. Joe Ham decides that he is going to try this thing out before he goes to the trouble of installing ground radials. What he does do is to drive an 8 foot copper clad rod into the ground at the base of the vertical. That should satisfy the ground requirements, he thinks. He tunes up and finds that his SWR is one to one. This is great and decides not to install ground radials. He doesn't need them. He is one to one. The reports he gets from the fringes are satisfying. Over the back fence he mentions his apparent success to his neighbor, Skippack Fats.

Now Fats knows that ground radials are needed for optimum performance and offers to help him install a set using Fat's wire and

12 73 Amateur Radio • September, 1988

The question poised to the committee was "Why does a good antenna, as determined by its low SWR, not seem to work as well as an inferior antenna with a higher SWR?"

The committee knows that a vertical over ground exhibits an impedance of  $36\Omega$ , but can be as low as  $25\Omega$ . How could Joe Ham obtain an SWR of 1:1 in a 50Ω system with no radials?

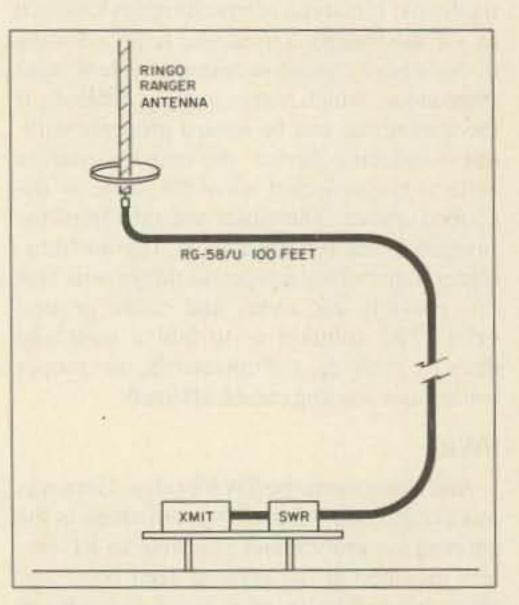


Figure 8. The VHF transmitter and antenna arrangement discussed in the text. SWR read low at the transmitter, while it was very high at the antenna feedpoint.

What about the ground rod at the base of the vertical?

An electrician, by trade, is a member of the committee and he knew that the ground rod was good lightning protection, shunting the power of the pre strike field deep into the earth. But for RF? Forget it. The ground currents of RF above 3MHz travel on the top inch or two of the soil and they make a bee line for the RF return at the feed point. The ground rod does nothing for RF.

Now Fats knows that antennas have two fields that are of concern to amateurs-the near field and the far field. He also knows that the far field does not enter into this situation and that the near field pattern of a vertical is like an umbrella with the tips coming down to a level even with the handle.

RF currents flow within this quasi-hemisphere to form the RF ground return. Actually, the RF currents are capacitively coupled but nonetheless, it is the RF ground return.

The following deduction was made:


 $25\Omega$  antenna impedance

 $25\Omega$  ground impedance

 $50\Omega$  total impedance

This is what the antenna end of the  $50\Omega$ transmission line saw. 50Ω line, 50Ω terminating impedance, ergo SWR of 1:1.

When radials were added the ground currents had a clean shot to the ground side of the transmission line, essentially zero ohms. 50 $\Omega$  line, 25 $\Omega$  terminating impedance, ergo SWR of 2:1. SWR is figured by the simple ratio of one impedance over the other, the larger one on top.



Now that

 True 40 Watt Power Overnight Shipping Available Extremely Rugged Shipped Complete w/Mike, Mobile Slide Mount & Power Cable Base Station P.S.; mobile Antennas etc. in Stock **AXM Incorporated** 11791 Loara St. 1 072524 Garden Grove, CA 92640-2321

Write or Call 714-638-8807 for immediate information

CIRCLE 243 ON READER SERVICE CARD

LOOK FOR US AT BOOTH #9

**DISNEYLAND HAMCOM SEPT. 3-4** 

WHEN DOES ONE EQUAL TWO?

WHEN IT'S A TAD M8 FM TRANSCEIVER

**COMMERCIAL & AMATEUR BANDS IN ONE UNIT** 

Ideal for MARS, Vol. Fire,

Fully Field Programmable

99 Channels

EMT, B'cast RPU, Police, etc. Frequency Range 136-174 or 430-512 mHz FCC & DOC type accept. Low Cost DTMF mike avail.

Multi Function LCD display



# you can speak, talk to Larsen.

E.H.YOST & CO.

EVERETT H. YOST KB9X1

7344 TETIVA RD.

SAUK CITY, WI 53583

ASK FOR FREE CATALOG

608) 643-3194

Novice Enhancement opens up a whole new way for novices to communicate. To make the most of it, talk to Larsen Electronics.

We'll tell you how Larsen antennas can greatly improve your powers of communication. We'll also explain how Larsen 220 and 1296 MHz antennas are designed to give you the best performance.

Talk to your Larsen amateur dealer today, and see if Larsen performance doesn't speak for itself.

#### rsen Antennas The Amateur's Professional"

See your favorite amateur dealer or write for a free amateur catalog.

IN USA: Larsen Electronics, Inc., 11611 N.E. 50th Ave., P.O. Box 1799, Vancouver, WA 98668. 206-573-2722. IN CANADA: Canadian Larsen Electronics, Ltd., 149 West 6th Avenue, Vancouver, B.C. V5Y 1K3. 604-872-8517.

#### **CIRCLE 23 ON READER SERVICE CARD**

73 Amateur Radio • September, 1988 13

# THE ALUMINUM CLOUD ANTENNA

#### A top performer for cliff dwellers

by David F. Gauding NF0R

A s a confirmed "cliff dweller," I have resorted to some rather desperate measures in attempts to put out a respectable signal. Fortunately, my all-band Aluminum Cloud, using standard design formulas for a center-fed zepp or the G5RV, performs consistently in a condominium attic.

Replacing traditional wire elements with aluminum foil in either 12- or 18-inch widths, produces an antenna with a massive capture area and an apparent improvement in the reception of weak signals. As a bonus, there is a significant increase in capacitance, insuring that the design loads easily use a transmatch with a balanced input. Construction is somewhat involved, but the completed antenna can be transported and installed without difficulty or damage to the fragile elements. The materials are quite simple and inexpensive: heavy duty aluminum kitchen foil, 3/4-inch masking tape, and braided nylon fishing line, or other small diameter cord that will not stretch under tension. Two alligator clips and 300 or 450 ohm twinlead will handle the feedline requirements. The foil should be rolled out and measured on a hard surface to insure that both sides are cut to equal length. Using a yardstick as a guide, turn up a 1-inch edge to a 90 degree angle along the full length of each element. After allowing for additional material to reach the antenna support point, lay the nylon line in the angle and fold the foil over so it is flush with the main surface. This "sandwich" is now sealed with masking tape to create a secure joint. Tape is then applied to the remaining borders on one side of each element to prevent tearing the aluminum. Finally, reinforce the foil further by applying strips of tape vertically from top to bottom at 12-inch intervals.

may be rolled in loose coils approximately 12 inches in diameter, carried into an attic without fear of damage, and then extended in the desired location.



bands, and I attributed this good fortune to the additional capacitance created by the aluminum foil. Performance on 30 and 40 meters was adequate for my purposes, though as expected, bandwidth was significantly reduced.

Later improvements included the addition of clip-on wire extensions to the foil elements. Creative positioning of these wires throughout the attic to avoid using lossy traps or coils, eventually brought the antenna up to the 102 foot length of a G5RV, while the feedline was increased to 33 feet. Most importantly, the aluminum foil continues to be located at the point of highest current, and definitely makes a favorable contribution to the performance of the final version. The antenna, in various forms, has been used actively for over four years. With a borrowed rig, I confirmed my suspicions that it would also function effectively on 160 meters by toploading, and from the midwest I worked numerous east coast and southern stations in this experiment. With 45 watts output from a Ten Tec Argosy, my DXCC total now stands at 129 with 60 of these countries worked at QRP power levels of less than five watts. Most of this activity has taken place on 15 and 20 meters, though Europe and South America are worked regularly on 40 meters. Stateside operations on 40 and 80 meters are routine, and produced WAS-QRP during the decline of Cycle 21. So much for the heroics at NFØR! I occasionally entertain thoughts of making all my antenna elements from aluminum foil, but recollections of crawling around the attic on all fours, accompanied by painful bruises on my balding head and tender knees, quickly put them to rest. At those times, I realize that the antenna is superior to simple wire designs, so there is not much point in trying to fix it. Having an exotic DX station answer my CQ on CW, SSB, RTTY, or packet is proof enough. 73

If each element is fabricated separately, the nylon lines should be tied together at this time to ease installation. The completed antenna

Illustration by Anne Vadeboncoeur

After the supporting line is tightened, the two elements will slide easily for best positioning. A 2-inch separation is adequate. If the antenna is configured as an inverted vee, the elements may overlap after installation. The foil can be folded back to avoid contact, but the preferred alternative is to make allowances while constructing the antenna by trimming the aluminum to the appropriate angle. Since the foil has been reinforced by masking tape, the feedline can be attached at either the top or bottom of the elements with alligator clips.

The attic of my townhouse peaks at 27 feet with the working area for antennas measuring 23 by 26 feet. My original 33 foot antenna is positioned on the diagonal as an inverted vee, and was designed to operate on 10, 15, and 20 meters. I was surprised to discover that it could also be resonated on lower

# GET YOUR BEARINGS STRAIGHT

At last! A map dedicated to the radio amateur. Announcing the Azimuth-Equidistant wall map from the Great Circle Map Co.

An azimuth map provides information about heading and range to any place on Earth. No longer will you have to guess at which way to aim your beam antenna for that rare DX.


Each map is specially drawn with your station at the exact center. The rest of the world is spread out around you. To use the map, simply find the target station and read the compass heading from the border of the map. To find the range, count the number of rings from the center. Each ring is spaced 1000 miles apart. Voila! You now know the true heading and range to the target station.

The maps are custom drawn with computer accuracy for your location and are personalized with your station's call sign at the lower right. Each map measures 35"x23", is brightly colored, and is printed on high quality poster stock making it suitable for framing.

To order, send \$39 check or money order and your station's call sign and location (if you live in a large city, state which side of town) to:  $G_{reat}C_{ircle}M_{ap}C_{o}$ .

P.O. Box 691401 • San Antonio, TX 78269

DEALER INQUIRIES INVITED



- Automatically erases memory and rapidly charges NiCad batteries up to 15 Volts.
- Allows batteries a long life with maximum capacity.
- Helps restore a tired battery.
- Full 2 year warranty.
- Cost effective, saves money.
- Ponce de León never had it so good.

Control Products Unlimited, Inc.

5 Somerset Dr., Coatesville, PA 19320 (215) 383-6395

**CIRCLE 346 ON READER SERVICE CARD** 


SAMPLE

# R9100 SUPER ROTATOR

The Advanced Radio Devices (ARD) R9100 is the heavy duty antenna rotator designed for the big gun with antenna loads to one ton. All components are designed and selected for durability and long life, a quality often over looked.

The control system provides both analog and digital readout of direction to within  $\pm 1$  degree. Provisions for external computer control which allows rotor positioning by the mere keyboard entry of a target country's prefix. Software is provided for use with most popular computers.

This quality rotor is the most capable and powerful unit designed for the amateur market today. You can pay more and get less.



EEB



#### SPECIFICATIONS

Rotating torque: 10,000 inch lbs. Braking torque: 24,000 inch lbs. Vertical load: 2000 lbs. Mast sizes: 2.0 to 3.5 inch O.D. Motor: 1/3 HP Rotation speed: 1 RPM Weight: 230 lbs. Size: 14.9x25x15.1 inches (wlh)

Write for complete specs and installation information

#### Distributed Exclusively by EEB

Orders: 800-368-3270 Electronic Equipment Bank 516S Mill St. NE, Vienna, VA 22180

(just minutes from Washington, DC)

Number 6 on your Feedback card



# **Butternut Butterfly Antenna**

An antenna for small quarters that takes a little more work—but well worth it!

Butternut Electronics, Inc. 405 East Market Lockhart TX 78644 Price Class: \$272.50

M odern urban and suburban settings generally preclude the erection of full-size directional HF antenna systems. This relegates many hams to verticals, wires, dipoles, or compromise beam antennas.

Several months ago I assembled a Butternut Butterfly HF5B antenna and installed it on a fifty-foot push-up mast. It's a compromise antenna designed for limited space installations.

#### Assembly and Tuning

The antenna kit contains many parts—more than forty—that must be carefully assembled. All fastening hardware is stainless steel and all aluminum parts are properly cut and nicely finished.




Photo B. The completed Butternut Butterfly on a push-up mast with a TV rotor. Note the extensive tuning devices used. These are what take so long to assemble and tune. It's worth it! The small size of the antenna lets it hide well on the small push-up mast. No eyesore for the neighbors to complain about. Furthermore, it turns well even on an inexpensive Radio Shack rotor.

Initial adjustments were quite temperamental, but need be done only once.

#### Comments

A Butterfly installation like mine, or one with a roof mounted tripod, will usually not require a building permit or inspection. This saves money and avoids hassles with the local government.

The Butterfly is built as a compromise antenna, but it compromises the least of the typical small-space antennas. I estimate a Butterfly can be put up for about \$325 using either a push-up mast or a roof tripod and a TV rotor.
 If you want to crush rocks, you'll have to get a 5-element single band yagi and put it up at 100 feet. Of course, this will cost you more money than the Butterfly installation. Considering the good overall performance, the low initial cost, the lightweight hardware (mast and rotor), and the near invisibility, the Butterfly is a very good choice for a limited-space HF beam.

The instructions are very clear. The builder must adhere to them exactly. Total assembly time was about six hours—somewhat more than the time it takes to put together a typical three-element tribander.

After completing the assembly, I put the antenna on a push-up tower so I could work on the antenna at rooftop level. This made tuning and adjusting easier. Fine tuning the antenna greatly affects front-to-back ratio and, to a lesser extent, forward gain. I made very small adjustments—just fractions of an inch at a time. Recording the initial test readings of SWR patterns and comparing them with those in the instruction manual was very helpful.

I first adjusted the antenna for 20 meters, and then for 10 and 15 meters. I spent about an hour making the final adjustments, and



Photo A. The many parts that make up a Butterfly antenna.

then raised the antenna to its operating height of forty feet.

#### **Operating the Antenna**

I have been using the Butterfly now for six weeks and feel that it was worth all the time spent in construction and adjustment.

I compared it with a three band vertical, multiband dipole, and a three-element tribander. The only pieces of test equipment were my ears and the receiver's S-meter.

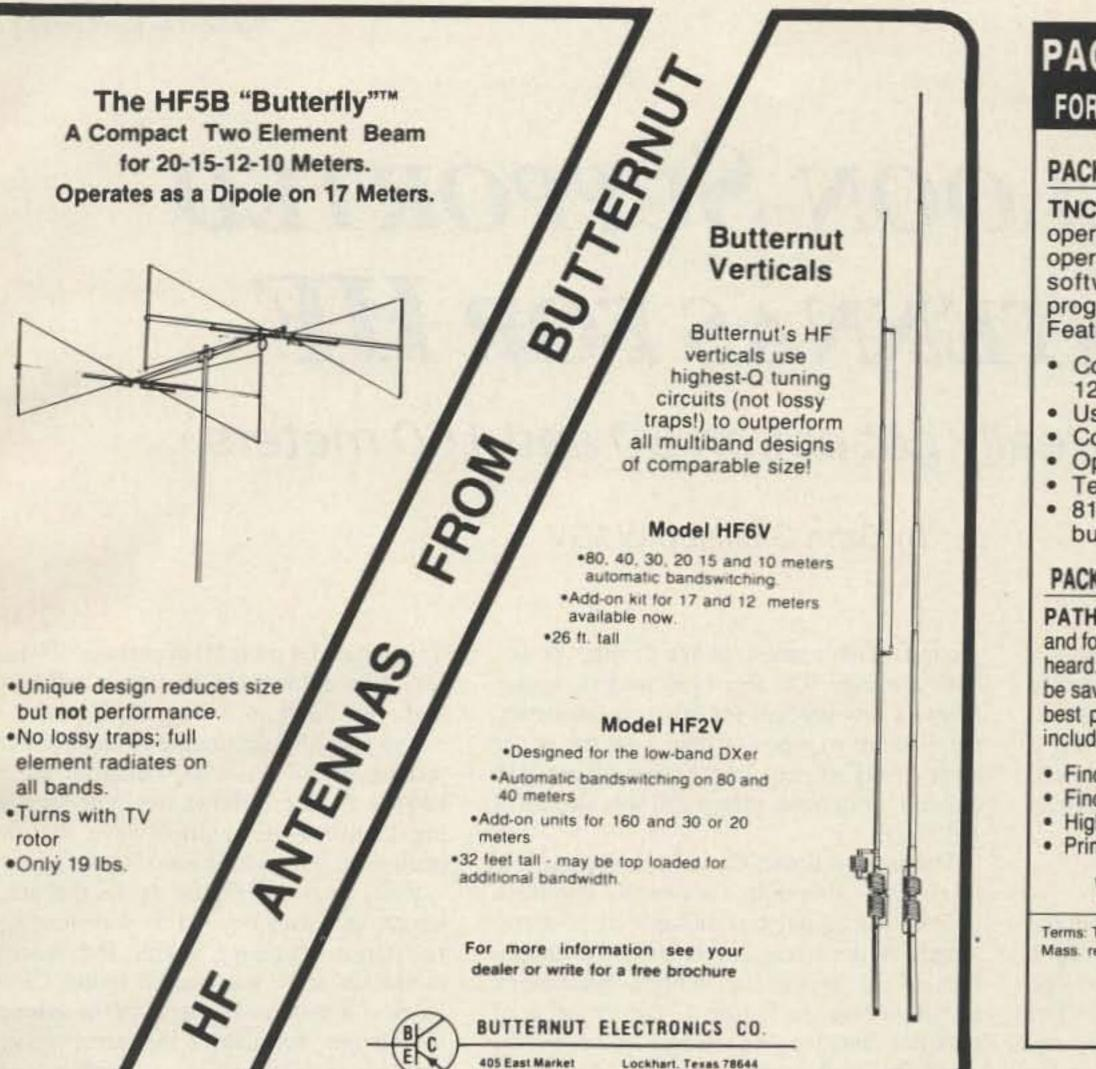
The Butterfly stood up very well to the test. It out performed the vertical and in most cases heard better than the dipole. It always put out better than either. For general use on 20/15/ 10 meters, I feel it's an acceptable substitute for the full-size tribander.

#### Observations

The Butterfly has very good front-to-back and front-to-side action. There's not a great deal of difference between its performance and the tribander's. On 20 meters, the threeelement antenna consistently "talked" better than the Butterfly. The little antenna is only rated at +3 dB forward gain on this band. It's better on 15 and 10 meters at +5 dB. The full size antenna gets about 8 dB.

I didn't crush any rocks, but I did make every contact I set out to get. Maybe it's not the biggest gun in the pileups, but with a little patience, I got through. I highly recommend it for general 20/15/10 meter use. A ham can also use the Butterfly on 12 and 17 meters (as a dipole).

Specific	ations					
Wingspan:	12.5 ft., 6 in.					
Boom Length:	6 ft.					
Turning Radius:	6.94 ft.					
Vertical Spreaders:	6 ft.					
Surface Area:	3 sq. ft.					
Wind Survival:	80 mph					
Power Rating:	1200 watts PEP					
Bandwidth:	10 meters 1.5 MHz					
	12 meters all					
STOLIG SELECTION	15 meters all					
	17 meters all					
	20 meters 200 kHz					
VSWR at Resonance:	1.5:1 or less					
Gain: 10 meters +	-5 dB					
15 meters +5 dB						
	dB (used as dipole)					
20 meters	s +3 dB					
Front-to-Back:	up to 20 dB					
Front-to-Side:	up to 30 dB					
Mast Size:	up to 1.5 in dia.					
Hardware:	stainless steel					
Feedline:	50 Ω nominal					



#### PACKET RADIO SOFTWARE FOR COMMODORE 64 / 128 COMPUTERS

#### PACKET TNC INTERFACE PROGRAM (\$34.95)

TNCLINK-64/128 provides a menu-driven operating environment for Packet Radio operation of any TNC requiring external software. FAST Machine Language program is more than a terminal emulator. Features include:

- Computer data transfer rates of up to 1200 baud
- User defined split-screen size and colors
- Complete Disk and printer support
- Operating setups can be saved on disk
- Ten 256-character message buffers

 8192 character receive and transmit buffers

#### PACKET NETWORK MAPPING PROGRAM (\$29.95)

PATHFINDER-64/128 monitors a Packet frequency and forms a table of all active paths between stations heard. Up to 128 calls are stored in a table which can be saved on disk. This allows you to quickly find the best paths to use for accessing stations. Features include:

- · Find all stations and digipeaters available to you
- Find one or two digipeater paths between stations
- · Highlight stations used as digipeaters
- · Print lists of calls, paths, or digipeaters

#### WRITE FOR MORE INFORMATION

Terms: To order send check or Money Order. Money back guarantee. Mass. residents add 5% sales tax. Add \$2.50 shipping per order.

> ZELTWANGER ELECTRONICS P.O. BOX 4995 NATICK, MA 01760

> > **CIRCLE 351 ON READER SERVICE CARD**

order

# FELLOW RADIO AMATEURS,

You've discovered the greatest hobby in the world. And 73 Amateur Radio captures the excitement of amateur radio like no other ham magazine in print today. With 73, you'll have fun discovering the thrills of this great hobby. And while you're at it, you'll also learn more about ham radio.

Don't take the risk of missing out on all 73 has to offer. You can have your issue of 73 delivered to your home every month for just \$19.97 (12 issues)—that's 43% off the cover price!

And with every paid subscription we'll send you a FREE GIFT: a great looking 73 baseball cap. A home delivered copy of 73 means you'll never miss out on these tremendously popular monthly columns:

- ·Construction projects: The most homebrew projects anywhere .
- Product reviews: Belly-to-belly matchups of new gear.
- Aerial View: Everything you'll ever want to know about antennas.
   QRP: For low power aficionados.
- •WEATHERSATS: Get the latest fax on the weather.
- •Never Say Die: And you bet I won't.

•73 International: 73 Amateur Radio is the only ham magazine with monthly news from every corner of the world.

**TYES!** I want to receive my copy of 73 Amateur Radio at home every month. Please start my subscription immediately: 1 year (12 issues) for \$19.97 and a FREE 73 BASEBALL CAP!\*

City		State	Zip
🗆 Bill Me	Chec	ck Enclosed	Charge my credit card
Account #		N. L. R. L. L.	the second second
□ MC	🗆 Visa	🗆 Amex	Exp. Date
Signature			
Offer valid for a lin	mited time only. Canadia	in and foreign surface orders	: \$27 per year (12 issues) U.S. funds.

SUBSCRIBE TODAY.

And remember—with every paid subscription order, you'll receive a FREE 73 BASEBALL CAP, and SAVE 43% OFF THE COVER PRICE!

Number 7 on your Feedback card

# **BALLOON-SUPPORTED ANTENNAS FOR HF**

#### How to really get out on 80 and 160 meters

#### by Stan Gibilisco W1GV

The idea of using a helium-filled balloon **L** as a support for an antenna is certainly not new, but it is rarely done. Contrary to many ham's opinions, however, flying a "balloon vertical" or "balloon sloper" need not threaten either the pocketbook or human lives.

#### **Initial Considerations**

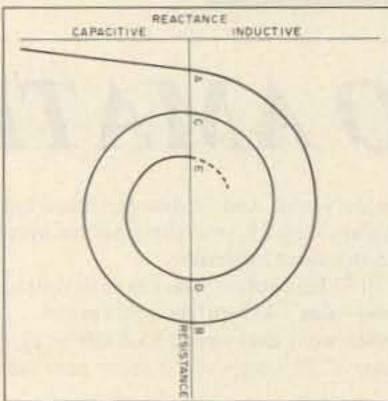
Certain things were obvious right from the beginning when I made my plans to fly a length. At these lengths, the resistive compo-5%-wave end-fed antenna for 160 meters. The nent of the impedance is high, minimizing ground losses. In Figure 1, the variation of materials must be readily obtainable. The wire must be lightweight, conductive, and complex antenna impedance, end-fed over strong. There should be some provision for perfectly conducting ground, is shown for keeping the balloon from takvertical antennas for REACTANCE increasing height. At ing the antenna away. This CAPACITIVE INDUCTIVE last item is quite important beheights less than 1/4 cause a long conductor, trailwavelength, (the ing from a large, lighter-thangraph curve up to air balloon, can be a hazard. It point A), the resiswill eventually come downtive component is perhaps draping the antenna extremely low. As over a power line. the height increases The balloon itself has to be beyond 1/4 wavelarge enough to lift the antenlength, where the rena and to keep it up in a modsistance is about 37 erate breeze. I found 40-inch  $\Omega_s$ , the resistance (about 1-meter) balloons for a continues to infew dollars that worked well crease. It reaches a Figure 1. Reactance/Resistance relationfor winds up to about 20 miles maximum at 1/2 ship for an antenna from 0 to 1 1/4 waveper hour and antenna lengths length high (point E). up to about 500 feet which used A.W.G. #20 (0.030-inch MULTIPLE or 0.762-millimeter) alu-OF HALF WAVELENGTH minum welding wire. At higher wind speeds, stability SHORT BALLOON QUARTER - WAVE was poor and several balloons OPEN LINE plunged into tree branches RUBBER BANDS and popped. Future plans in-COAXIAL CABLE clude kite/balloon combina-(a) tions to allow greater flight STOPPER stability in higher winds, wind MULTIPLE OF HALF WAVELENGTH shear, gusting, and down drafts. CARDBOARD The most important consid-DISK COAXIAL CABLE TO eration is: don't attempt bal-TRANSMITTER ANTENNA WIRE loon flight when there's any chance that the wire will hit a (5) power line. Fortunately, I live Figure 3. Stoppering the balloon after in a neighborhood where most Figure 2. Two common matching systems inflation. The cardboard disk acts to staof the utility lines are underfor the balloon antenna. bilize the balloon in winds.

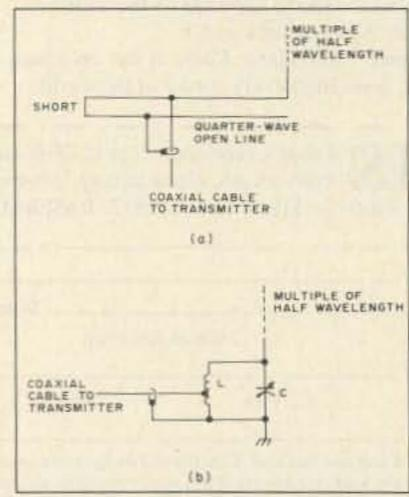
ground. The nearest above-ground power lines are over 950 feet (290 meters) away. Allow a few percent for error in estimating the distance to a power line. I set the upper limit of my system to 900 feet (about 275 meters)-still more than a full wavelength at 1.8 MHz.

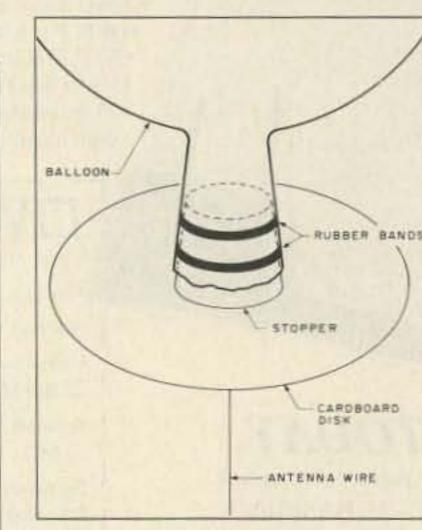
The antenna doesn't have to be any particular length, although it's best to choose a length near an integral multiple of 1/2 wave-

wavelength (at point B) of perhaps 600 to 800  $\Omega$ s. With a thin wire, the value will be very high, resulting in low ground losses with even a marginal grounding system. Matching techniques for 1/2-wave radiators are well known. Figure 2 shows two popular matching devices-the quarter-wave section of open-wire line and the tuned tank circuit.

Refer again to Figure 1. As the antenna length increases beyond 1/2 wavelength, the resistance decreases again, and reaches a minimum at ¾ wavelength (point C). This value is somewhat higher than the value at 1/4 wavelength because of the extra resistance that occurs from radiation. Further increasing the height makes the resistance rise again, where it reaches another maximum at 1 wavelength (point D). Because of radiation, this value is less than the value at 1/2 wavelength. Continuing the increase in height produces a characteristic converging spiral in the complex R + jX plane, centered around a point on the R axis at about 180 + jO. It can be seen that the reactance alternates between capacitive and inductive, being zero whenever the antenna has a height that is an integral multiple of ¼ wavelength. If a balloon-supported antenna is perfectly vertical, ideal heights for omnidirectional low-angle radiation are in the range of 1/2 to 1/8 wavelength. At 1.810 MHz, 1/2 wavelength is represented by 259 feet (78.8 meters) and 1/8 wavelength by 323 feet (98.5 meters). These lengths are determined by the formulas: L<sub>0.5,</sub> (feet) = 468/f MHz  $L_{0.5\lambda}$  (meters) = 143/f MHz  $L_{0.625\lambda}$  (feet) = 585/f MHz  $L_{0.625\lambda}$  (meters) = 178/f MHz Antennas supported by balloons, however, are rarely straight up and down. Even a slight wind produces considerable slanting of the antenna. If the wind is sustained over 20 miles per hour, it becomes difficult to keep a balloon antenna from breaking apart or coming down in a gust. My experience is that long wires supported by small balloons







almost always are "slopers," not verticals. Therefore, for low-angle directional propagation, lengths greater than % wavelength become quite practical and useful. To date I have flown lengths up to 830 feet (253 meters), representing about 1.6 wavelengths at 1.810 MHz.

#### The Basic Design

The components for the basic balloon antenna cost under \$100. I left out the costs of the antenna tuner—a fundamental component for a system like this—and the ground radial system, which you should consider installing. Several

radials of ¼ wavelength or greater, laid on or just under the ground, minimizes ground losses and optimizes antenna performance. Such a system also reduces RF in the shack.

The original motivation for this experiment was the 1988 CQ Worldwide 160-meter CW DX contest. I planned to fly a %-wave antenna for 1.810 MHz. The wire was A.W.G. #20 (actually specified at 0.030 inch diameter) hard aluminum welding wire, uninsulated, single-strand. The height was trimmed by adjusting for minimum SWR at 3.620 MHz, the second-harmonic where the antenna would be 5/4-wave resonant and present a fairly good match to 50  $\Omega$ s (it turned out to be 1.2:1). A 110-yard (about 100-meter) roll of 20-pound monofilament fishing line was run out along with the wire to act as a backup if the wire broke. This gave a good indication of the initial length of the wire, and ensured that the antenna really was being tuned for 5/4 wavelength at 3.620 MHz and not 3/4 or 7/4 wavelength.

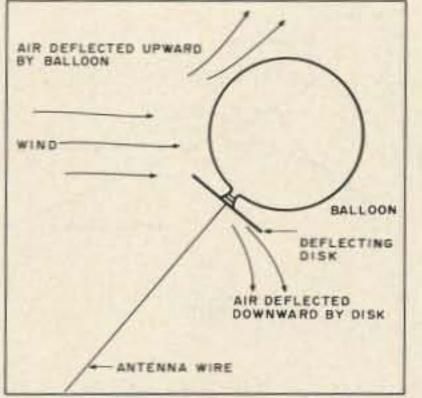


Figure 4. How the cardboard disk stabilizer serves to stabilize the balloon in winds. The upward force from the disk balances the downward vector caused by air flowing around the balloon itself.

meter) longwire, was used. It's always a good idea to have such a backup antenna when a balloon antenna is used, so there is something to fall back on if conditions become too adverse for balloon flight.

I wound the wire, along with the fishing line, onto a spool intended for utility cords. The spool provided about 18 inches (perhaps 50 cm) of length per turn and made it easy to retrieve the wire without tangling. The spool was anchored to the railing of the sundeck with a pants' belt. A wire wrapped around the railing and tied to the crank knob of the spool provided additional anchoring. The wire to the shack was clipped to the antenna wire with an alligator clip. The whole base-mounting scheme is shown in Figure 5. Of course, you don't need to watch the balloon to know a catastrophe occurred with the system. When the wire came down shortly after the contest began, the linear let me know right away by emitting a profoundly disgusted hiss. Signals dropped off to almost nothing. The SWR on the antenna tuner skyrocketed and all operations were momentarily suspended. Conditions improved the second night of the contest.

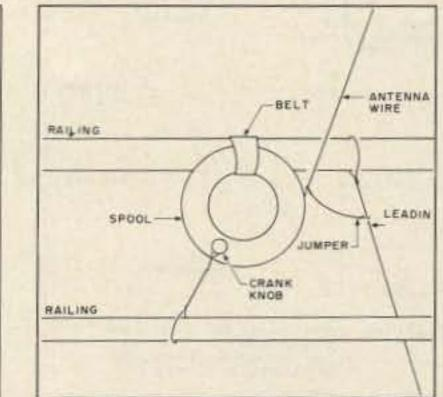


Figure 5. Base mounting scheme for the balloon antenna.

tight grip on the base of the balloon as well as on the dumbbell or whatever weight is used. Slight gusts of wind will send the balloon into wild gyrations and it could easily hit a twig or the corner of the eaves and pop. As soon as the antenna wire is connected to the base of the balloon, the balloon should be let up so that it will be out of the way of the roof or low trees. Stability improves when the balloon is clear of objects that create wind turbulence. It should not be left at great heights

unattended or for long periods during the daylight hours, as a mishap can occur and neighbors might get inquisitive (along with half the country if the balloon is high enough).

#### **Determining The Best Height**

This kind of antenna is especially useful on 80 or 160 meters. Normally the %-wave height is best for all-around use. The length can be measured by determining the circumference of the spool, with the wire fully wound on it, and then counting the turns by feeling the knob thumping on your hand. It is important to add the length of the lead-in when determining antenna length. Don't expect exact resonance—a %-wave radiator is nonresonant anyway. The reactance is tuned

It was necessary to trim about 20 feet (6 meters) off the line for resonance, and this seemed about right since the lead-in to the shack was 15 feet (5 meters) from the base of the antenna.

The balloon, a 40-inch display balloon, proved to be unstable in even a slight wind, so a stabilizer was added by tracing a cardboard disk around a 33<sup>1</sup>/3-rpm phonograph record and placing it at the base of the balloon as shown in Figure 3. This device acts to deflect air downward when the balloon slopes in a wind. The balloon is thereby stabilized at the angle where the upward force from the disk balances the downward vector caused by air flowing around the balloon itself (Figure 4). This results in substantial improvement in stability, with much less bobbing and dipping, and a diminished threat of the antenna coming down because of a catastrophe with a tree branch.

Even with the stabilizer, I don't recommend flying the balloon in a wind of more than 20 miles per hour sustained, as the balloon may come off the end of the wire. Two balloons were lost this way, one prior to the contest and another after one hour, nine minutes of operation at the 77th contact. At this point, the stable antenna, an 880-foot (270-

#### **Inflation Process**

The balloons I used had necks that fit directly over the helium tank valve, without the need for a special nozzle. Rubber bands secured the balloon to the valve. Inflation was done in the garage with the door down to keep air currents to a minimum, with the cars outside and the ceiling lights off.

Take care to keep the balloon away from sharp objects like hanging shovels, rakes and brooms. I inflated the balloon slowly to keep it from blowing off the tank, and so I would not accidentally overinflate and pop it. When the balloon was properly inflated, I pinched the neck and put the stopper in it, securing the neck tightly around the stopper with rubber bands. The balloon was then tethered to a short string, using the screw hook in the stopper, and the other end of the string was tied to a 5-pound dumbbell. It is surprising how much weight a balloon this size can lift. It took a medium-sized hammer up! Be sure to use sufficient securing weight.

Bringing the balloon outside requires a

out by the transmatch at the station.

It's sometimes desirable to use heights greater than 1/8 wavelength. When this is done, precautions must be taken to ensure that the antenna cannot fall on a power line. There is increased risk of such problems as the wire coming down on television antennas, neighbors' cars, houses, and such things. The slope and tension will increase as the balloon is flown higher. The aluminum welding wire that I used, about A.W.G. #20, gives approximately 1200 feet (366 meters) per pound. This can be lifted by the balloon I chose, and is about as long as any wire that any ham is likely to want to use. The length of the wire will determine the cones of maximum radiation around the antenna. As the wire is made longer, the cones become sharper-that is, the angle of the apex decreases. Minor lobes also appear. A complete discussion of this subject would require a long article or book chapter all by itself, and there is simply not space here for it. Longwire antennas are discussed in The ARRL Antenna Book, where detailed illustrations of the maxima are given.

Considering that the maximum length of a balloon antenna is two wavelengths at 160 meters, there will not be appreciable gain resulting from the major lobes of a longwire of this size. There will be excellent low-angle radiation in some directions, however, and it may be expected that these maxima will provide superior low-angle radiation compared with any other kind of 160-meter antenna available to most amateurs. For example, a 1.5-wavelength wire at 1.810 MHz will

measure 777 feet (236 meters) and will have maxima in a double cone with apex angle about 43 degrees, and also in the plane perpendicular to the wire. If this wire flies at an angle of 43 degrees up from the horizon with a wind from the north, there will be low-angle maxima toward the North and South, and also toward the East and West (Figure 6). These result from phasing at quite high locations above the ground and will be essentially the same as if the antenna were in free space.

There will be radiation at somewhat elevated angles in various directions. The actual pattern is rather complicated, but with a bit of imagination you can envision the radiation pattern in three dimensions.

We have no control over the wind direction, but we can change the length of the wire and obtain maxima at low angles in any desired direction, no matter what the wind direction. Winds do change frequently, though, and if you get very serious about balloon antenna operation you may find yourself listening to NOAA Weather Radio quite a lot. It's helpful to know when to reel in the balloon!

Again, don't forget to tether the balloon with fishing line along with the wire, so that the balloon will not be likely to take the wire with it if there is an accident.

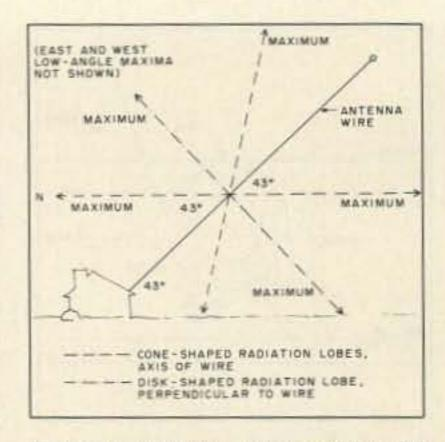


Figure 6. Radiation patterns for a 1.5 wavelength wire at 43° to the horizon. This is an excellent low-angle radiator.

on the longwire, with noise levels of S-2 or S-3, which weren't readable on the vertical. I there-

fore set up an arrangement with a separate receiver so that I could listen on the longwire while transmitting on the balloon-supported antenna.

Results were immediately gratifying. I tuned up to 500 watts CW output, the most power I dared to use on that thin wire. Signal reports were quite routinely S-9-plus. It wasn't unusual to hear any report less than 589. I did not work any DX, except for the Virgin Islands, Puerto Rico and Alaska, but this is probably because I didn't have the appropriate system of beverage antennas that is best for hearing DX at 1.8 MHz. On 80 meters I easily worked JA stations, hearing somewhat better on that band with the balloon vertical since the noise level was a little more reasonable. In the contest, stations that are well known for holding frequencies, were calling me. That meant the thing was getting out, even when it was flying at an angle of 35 to 45 degrees above the horizon. I used 12 radials laid under the snow, each ¼ wavelength long at 1.8 MHz. When WØAIH answered me during a run, I knew I was doing something right! I noticed some static buildup on the antenna while it was being put up. This should be expected. Avoid shock by not touching the ground wire or lead-in before the antenna has been connected. If it snows or rains, or if the wind gets too strong, the antenna should be reeled in. It's no fun to work in constant fear of a sudden load change. Trial and error is part of any project, but I hope this article will help you avoid some of the more common problems involved in trying to fly balloon-supported antennas. More complex projects, such as balloon-supported wire quads for 160 meters, are in the back of my mind.

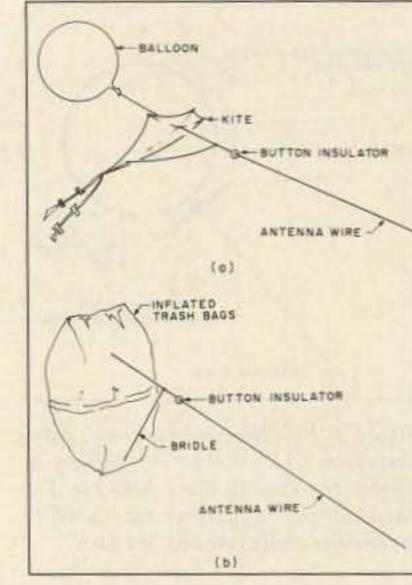


Figure 7. Several balloon antenna arrangements.

would be better under such conditions, but there is no guarantee that a kite will stay up when conditions change. It would be ideal to have a device that would fly under conditions of no wind up to perhaps 30 or even 35 miles per hour. (Wind speeds greater than 35 miles per hour are unfavorable even for the best kites.) I have heard that there is a device called a Kytoon that will serve this purpose, but I would prefer to attempt to build my own at low cost, since these flying machines seem to have a propensity for getting lost or destroyed.

The stabilizer described here is a big help, but in a

gusty wind, or a wind more than 20 miles per hour, the balloon still flies very low and may hit tree branches, and get snagged, or pop. It may be necessary to use a kite for relatively windy conditions and a balloon for less windy weather, but the goal is to make a single device that will stay up in a variety of weather conditions. One idea is to attach a balloon to a small kite. In this case, it's important that the balloon be able to lift the kite, and that the kite not break because of the added wind resistance caused by the balloon. It should also be ensured that the balloon will not be popped by a pointed part of the kite. Figure 7A shows one possible arrangement. Another idea is to use a pair of garbage bags for the balloon or, alternatively, large plastic bags from a department store. Two of the bags could be taped together using wide plastic tape, such as is shown in Figure 7B. The joint could be sealed with acrylic spray and the gas put in a hole cut in a corner of the bag. It is of a shape that might be rigged to fly as a kite, especially if fins could be attached for stabilization. I plan to keep working on balloon supports that are more reliable and that will stay up longer. The low bands are primarily wintertime DX bands, which is fine since there are no thunderstorms in many places during the winter.

#### The Impermanence of It

I have wondered why this kind of antenna is not used more often by enthusiasts of 1.8 and 3.5 MHz, and I think I have some idea. First, and quite legitimately, many hams are in areas where this kind of project is impractical and perhaps even dangerous. A trip to the country, QRP style, is an alternative in these cases. You may want to try this for Field Day on 80 meters and possibly even 40 meters. It's worth a try from a temporary location. Don't do anything that might endanger your life or someone else's life by trying this near power lines, however.

Second, this kind of antenna seems impermanent, flimsy, and even "hokey" to some because it may be brought down by mischievous winds or birds, and because it is subject to so many variables. It may even seem like cheating to use a balloon support. But it *works*. The loss rate is considerable no matter what you do, but it's still fun while it lasts.

#### On The Air

The first thing I noticed when I flew my first balloon—a <sup>5</sup>/<sub>8</sub>-wave 160-meter slanting vertical—was noise. It is evidently no misconception that a wideband vertical will pick up tremendous amounts of noise, often S-9. Signals were often as high as S-9 + 30, while on my 880-foot (270-meter) longwire the signals were rarely of that caliber. Even so, it was often true that signals were readable

#### **Future Designs**

The main problem was the wind. It is not common for many locations to be windless or near windless in the wintertime. A plain balloon will be blown down by a wind of more than about 20 miles per hour. Kites

#### Conclusions

I thought about putting up some sort of short vertical or inverted L and forgetting about the balloon idea altogether. Such thoughts come to me when another balloon gets away—it is staggering to realize how many different ways this can happen—but nothing outperforms the ultimate, no-compromise, full-size antenna for transmitting. I'll keep the short verticals, longwires and inverted Ls for use when conditions will not permit balloon flying, but in the next 160meter contest, you can be pretty sure that if W1GV has a big signal, the antenna is a %-wave balloon vertical or a longer balloon sloper!





#### B & W PRESENTS A WINNING COMBINATION



#### MODEL PT2500A LINEAR AMPLIFIER

The Barker & Williamson PT2500A Linear Amplifier is a completely self-contained table-top unit designed for continuous SSB, CW, RTTY, AM or ATV operation. Intended for coverage of all amateur bands between 1.8 MHz and 21 MHz, it can be readily modified for frequencies outside the amateur bands for commercial or military application. Two type 3-500z glass envelope triodes provide reliability and rapid turn-on time.

#### FEATURES INCLUDE:

- Full 1500 watt output
- PI-network input for maximum drive
- Pressurized plenum cooling system
- DC antenna relay for hum-free operation
- Illuminated SWR and power meters
- Vernier tuning for accurate settings
- PI-L output for greater harmonic attenuation

Ruggedly constructed of proven design, this amplifier reflects the manufacturer's critical attention to details- such as the silver-plated tank coil for maximum efficiency. Cathode zener fuse and internal/external cooling are among the protective and safety devices employed. Input and output impedances are 50 ohms.

Dimensions: 17" wide x 19" deep x 8"1/2 high Weight: 80 lbs. (shipped in 3 cartons to meet UPS requirements)

Price: \$2175<sup>.00</sup> FOB factory. Price includes one year limited warranty. Call or write factory for complete specifications.



Wideband Preamp 10-1000 Mhz

Dual GasFet low noise preamplifier for HF, UHF or VHF systems. Just perfect for the R-7000. Excellent for Spec Analyzers, Scanners, etc. Gain 20 Db +/- 1 DB, -3 Db at 2 & 1100 Mhz. 1 Db compression of >10 Dbm. Intercept points >45 Dbm. New shipped price of only \$124.95. Pa. residents please add 6% state tax.

GTI Electronics RD 1 BOX 272 Lehighton, Pa. 18235 717-386-4032

**CIRCLE 327 ON READER SERVICE CARD** 

Multiband QRV 160-10 Emergency Pack

Fastest Antenna Field Day Winner in the West The Emergency Pack contains ORV 160-10 All Band kink-proof \$139,95 weather sealed antenna, Quick Launch kit, 70' RG-8x feedline, 160 meter +\$10 P.& adapter, all band counterpoise, 200' incl 51 page rotproof line. Complete and QRV. Tech Manual One person installs in 15 minutes. AntennasWest Infopack \$1 by 1st class mail. (801) 373-8425 Dept 7, Provo, UT 84603-1144

CIRCLE 304 ON READER SERVICE CARD

The performance of your system depends upon the antenna it drives.

Drive A Winner – Hustler.



Yes, please send information on your line of amateur antennas to:



CIRCLE 269 ON READER SERVICE CARD



#### MODEL VS1500A ANTENNA COUPLER

The Barker & Williamson VS1500A antenna coupler is designed to match virtually any receiver, transmitter or transceiver in the 160 to 10 meter range (1.8 to 30 MHz) with up to 1500 watts RF power to almost any antenna, including dipoles, inverted vees, verticals, mobile whips, beams, random wires and others, fed by coax cable, balanced lines or a single wire. A 1:4 balun is built in for connection to balanced lines.

#### FEATURES INCLUDE:

- Series parallel capacitor connection for greater harmonic attenuation.
- In-circuit wattmeter for continuous monitoring.
- Vernier tuning for easy adjustment.

Front panel switching allows rapid selection of antennas, or to an external dummy load, or permits bypassing the tuner.

Dimension (Approx.): 11" wide x 13" deep x 6" high

Weight: 61/2 lbs.

Price: \$499.00 FOB Factory. Fully warranted for one year.



**CIRCLE 53 ON READER SERVICE CARD** 

73 Amateur Radio • September, 1988 21

# 73 Book Review **On the Road Again** Tips from the best in mobile HF

The Best of HF Mobileering: A HF Mobile Antenna Compendium by Don Johnson W6AAQ Published by the Author Box 595 Esparto, CA 95627

Price: \$10

Small, full-featured HF transceivers seemingly make mobile operation a snap these days . . . that is, until it's time to consider a proper antenna installation. A half-wave dipole for 75m phone simply will not fit atop anything less than a four-trailer tandem "road train" like the Aussies use to carry goods through the outback. A quarter-wave whip for 40 meters? Good luck with the power lines, underpasses, and low flying aircraft. All kidding aside, mobile HF antenna installation requires serious planning to make the most of very restricted real estate. Don Johnson W6AAQ brings forty years of mobile experience within easy reach through his new compendium, which makes life much easier for the new generation of "mobileers."

The 116-page compendium emphasizes automobile HF antenna installations, but mariners will find some very worthwhile points to consider for their own requirements. The author, long recognized as an outstanding authority on HF mobile operations, combines the highlights of 40 years of ham mobileering taken from his own records as well as 3995 Mobileer Newsletter, 73, QST, and CQ. The result is simply wonderful.

Why 40 years of HF mobileering? Believe it or not, hams were not allowed mobile operation on 80, 40, or 20 meters until 15 July 1948. Along with a select few in other parts of the country, W6AAQ, W6NTU, and W6ZIG ushered in a new age of hamming by meeting on 3995 kHz just after midnight on that date. Shortly thereafter, the San Francisco Bay area group grew to more than a dozen, and informal meetings and equipment comparisons followed.

#### The 3995 Mobileers were born

W6AAQ begins his book with a brief history of HF mobile developments. Perhaps the old timers will remember Carter Modulation, named after Bob Carter W6NTU, that proved a much more efficient, two-tube AM transmitter than predecessors. This was just what mobileers needed. Early receivers were typically fixed-tuned converters fed into the autos' broadcast band receivers. By the early 1950s, the Gonset Super-6 tunable converter arrived on the mobile scene. With suitable modifications, the Gonset-6 could serve as a transceiver, but other equipment soon displaced it.

#### Reviewed by Larry Ledlow, Jr. NA5E

points of mobile installation procedures and considerations. No doubt many readers will wince while reading page 8, which discusses the utility of certain devices for drilling holes in nice, shiny, new automobiles. (Don't worry, the first hole is always the hardest and most painful to drill. The rest come much more easily.) Discussions on safe power installations, coil homebrewing, multi-band antennas, field strength measurements, and much more, follow.

The second half of the book contains reprints of articles describing mobile antennas and tuners. Readers should find many of the pre-1960 ads of interest, too. Don't miss the SSB transmitter schematics dated 1954, either. Wayne Green fans will no doubt find interesting the review of the Gonset G-66 receiver. W2NSD was editor of CQ when that article was written (July 1956). How times change.

Don Johnson's book will help anyone, novice or expert, put together an efficient, top-notch HF mobile installation. Everyone-and I mean everyone-thinking about installing a mobile transceiver, from a 10m FM rig to a 100W SSB unit, should read this book. After nearly ten years of HF mobile experience, I can testify to the book's sensible approach to mobileering. I only wish Don had published The Best of HF Mobileering a decade ago. It would have saved me a lot of grief. 73

After his brief history of 3995 Mobileering experiences, the author moves quickly to pertinent



Number 9 on your Feedback card

# MARS AND AMATEUR RADIO

#### The Military Affiliated Radio System

by Gerard J. Scarano W1ZM, NNNØWAJ

**66** A Il stations this net-All stations this net-This is NNNØNBL establising the One Hotel 3 Bravo Navy Marine Corps MARS traffic net-This is a directed net-Are there any stations with traffic?-Over.'' This is the voice of the Military Affiliated Radio system's MARS operator at the United States Submarine Base in New London, Groton, Connecticut, amateur radio call K1SSN operating on 4007 kHz, Upper Side Band. This net is established daily at 1900 local time for handling incoming and outgoing Connecticut traffic. Other nets on different frequencies are in process throughout the world around the clock, passing traffic by voice, CW, RTTY or even Packet.

posed of licensed US Amateur Radio Stations voluntarily participating and contributing to auxiliary communications locally, nationally, or internationally as an adjunct to normal Naval Communications. Such communications are available to Military, Civil, and Disaster Officials during emergencies. High on its list of priorities is handling morale and quasi-official record and voice communications for Armed Forces and Authorized US Government Civilian Personnel stationed throughout the world. In addition, MARS creates interest, and furnishes a means of training members in Naval Communication Procedures, thus providing a potential reserve of trained radio communications personnel for military duty.

emitting from the Navy Station, NAA in Arlington, Virginia, and commissioned in 1913. While with the Navy in Washington, DC, I lived on South Courthouse Road, in Arlington, Virginia, two blocks from what was then the three 500-foot towers of old NAA, and on the other side, two blocks away, was the active Army station WAR with its very impressive rhombics. "It was a pleasure to operate my ham rig W4JFM with a forty-foot vertical over the remnants of the old NAA counterpoise (radials), which were still embedded in the red clay of the Virginia soil. The combination turned out to be a pipeline to DX all over the world, with only 50 watts." The US Navy didn't take long to realize the immense potential gain by forming a close relationship with amateur radio, and assumed a policy of encouragement and support toward the amateur fraternity. Within ten days of the US entry into World War I, on 7 April 1917, 500 of the then 6,000 US amateur radio operators were enlisted for duty in the US +

#### What and Why MARS

The Military Affiliated Radio System is a Department of Defense (DOD) sponsored program, established as a separately managed and operated program by the Army, Navy, and Air Force. This article addresses Navy-Marine Corps MARS only. It is com-

#### History

The US Navy's association with amateur radio dates back to the very inception of the art of wireless communications. CW operators cut their teeth on the weather reports, time signals, and notices to Mariners



Photo A. Code practice.



Photo B. Lieutenant Hund operating 2 meter packet.

Navy, and before the war was over, some 3,500 more amateurs joined one of the services. In World War II over 2,500 amateur radio operators served with the Armed Forces, and many thousands more assisted in industry and research.

On 17 August 1962, The Honorable Fred Korth, Secretary of the Navy, approved a plan to establish a Navy MARS on 1 January 1963. Following this, on 30 November 1968, the Department of Defense (DOD) issued a directive formalizing the composition, mission, and function of MARS, and set policies supporting both MARS and civil amateur radio activities. I became an official Navy MARS operator in May 1966, having been an Army MARS operator before World War II.

The DOD directive concurred in the mission statements outlined at the beginning of this article, and among other things, specified: 1) It shall be our policy in MARS to support and encourage MARS and amateur radio activity within the Department of the Navy and to avoid any action which would tend to jeopardize the independent prerogatives of the individual amateur radio operator. 2) In addition we shall recognize the technical and operating proficiencies inherent in the possession of a valid amateur radio license issued by the Federal Communication Commission or other competent US authority.

#### MARS at the US Submarine Base in New London, Groton, CT



Photo C. Operations K1SSN NNNØNBL.

gram?" To start with, the station is still suffering from organizational growing pains which are slowly being overcome. However, on two occasions the station has solicited additional operators from the local Tri-City Radio Club and has, as a joint effort, featured two "Special Event" weekends celebrating the arrival of the first nuclear submarine, NAUTILUS, back to its home port in Groton, Connecticut for a memorial and the dedication of the NAUTILUS Memorial and Museum. Over 2,000 contacts were made on each occasion. Another event is planned for early autumn 1988. Drop Boxes have been placed in appropriate spots within the base for outgoing messages. These messages are put on the air daily. Code practice and technical classes are being run weekly for those desiring to obtain an amateur license or to upgrade their license. In addition, special classes are being run for the local Sea Cadets. Periodically, FCC examinations are given. A special request is in process to handle "At Sea Traffic." Messages go from "SEND MONEY" to "MORALE BUILDING" between service persons and their families. Deaths and serious illnesses are referred to the Red Cross as a matter of policy. When not operating, special facilities are available for equipment repairs or experimental construction. Vistors are always welcome.



Photo D. Custodian Jerry Scarano tuning up RTTY.

In addition, MARS members must agree to operate in accordance with the rules and regulations governing MARS. In Navy MARS a minimum of 18 hours per calendar quarter, with 12 of the 18 hours being on Area or Region HF networks, is required.

The benefits are numerous, but the most outstanding follow:

It was based on these two policy statements that I, upon my retirement from the Navy Department in Washington, DC, accepted the job as Custodian of the MARS/Amateur Radio Station on base. The station was then under the control of Special Services, who at one time had provided much money to buy equipment, such as the Collins "S" line and KWM-2s. However, things had deteriorated so that little of this equipment was in operating condition. The station was placed under the control of the Base Telecommunications Department. Now we are able to comply with the DOD directive's mission statements and policies.

On 20 October 1987, Captain John Cox, Commanding Officer of the Submarine Base and an amateur radio operator himself, presided over a formal ribbon cutting ceremony. Today, with refurbished operating positions, the station flashes with the latest in electronic equipment, including computers, beams, and dipoles installed from 100-foot poles and towers. There is CW voice, RTTY, and packet capability on HF, VHF and UHF. Several frequencies can be covered at one time, including a station UHF repeater on military frequencies. The membership has been restricted to active and retired military and civil service personnel. Official meetings are held on Monday evenings, but it is not unusual to find members operating any time of the day or evening.

With all this support from the Navy, the next question is, "What has this station affiliated with MARS contributed to the pro-

#### Eligibility to Join and Benefits to Gain

Eligibility for membership in the MARS program is restricted to the following: 1) Must be 14 years of age or older. 2) Must be a US Citizen or resident alien.

 Must possess a valid amateur radio license issued by the FCC or other competent US Authority.

4) Must possess a station capable of operating on MARS HF frequencies. (Most commerical equipment will hit these frequencies, or will with a slight modification.) 1) Membership adds to the enjoyment of your amateur radio hobby.

 You become part of the Navy-Marine Corps' worldwide communication system.

 You increase your communication skills and capabilities.

4) You have may select correspondence courses in communications and electronics from MARS free as soon as you have completed six months of active membership.

 You can operate on specially assigned military radio frequencies.

6) You will join a group of dedicated fellow radio amateurs who are participating in a meaningful public service.

7) You will gain a feeling of being associated with a military mission and of contributing to the welfare and preparedness of the nation.

8) You will be operating in regulated, disciplined radio nets with specific operating rules.

9) You will participate in the MARS Excess/ Surplus Equipment Program as soon as you have served six months of active membership. Issue of equipment is based on availability.

#### Where To Apply

You may join Navy MARS by sending your request for application forms to:

> Chief Navy-Marine Corps MARS 4401 Massachusetts Ave. NW Washington DC 20390-5290

They will process your request through your local MARS coordinator. Good Luck and Welcome Aboard.

#### THE MOST AFFORDABLE REPEATER ALSO HAS THE MOST IMPRESSIVE PERFORMANCE FEATURES (AND GIVES THEM TO YOU AS STANDARD EQUIPMENT!)

KIT, ONLY \$675 WIRED \$975 VHF OR UHF



#### FEATURES:

 SENSITIVITY SECOND TO NONE! GaAsFET front end on vhf models gives 12dB SINAD of 0.12uV (vhf), 0.15uV (220). UHF model 0.25uV std, 0.1uV with optional helical resonator preamp.

•SELECTIVITY THAT CAN'T BE BEAT! Both 8-pole xtal filter & ceramic filter for > 100dB at only ±12kHz. Helical resonator front end to combat desense & intermod.

CLEAN, STABLE TRANSMITTER, up to 18W output standard; 50W with accessory power amplifier.

•FCC TYPE ACCEPTED for commercial high band and uhf.


•Courtesy beep, field-programmable CWID, flutter-proof squelch, automatic frequency control to compensate for off-frequency transmitters (all standard features).

 Full range of options available, such as autopatch, phone line or radio remote control, sub-audible tones, duplexers.

#### HIGH PERFORMANCE TRANSMITTERS & RECEIVERS FOR REPEATERS AUDIO & DIGITAL LINKS, TELEMETRY, ETC.

#### **•FM EXCITERS:**

Kits \$99, W/t \$179. 2W continuous duty. TCXO &



GaAs FET PREAMPS at a fraction of the cost of comparable units!



#### FEATURES:

Very Low Noise: 0.7dB VHF, 0.8dB UHF
High Gain: 13-20dB, depending on frequency
Wide Dynamic Range: to resist overload
Stable: new-type dual-gate GaAs FET


\* Specify tuning range desired: 26-30, 46-56, 137-150, 150-172, 210-230, 400-470, or 800-960 MHz.



#### HIGH-SPEED DIGITAL RF LINKS

You've waited a long time for a simple, reliable, low-cost 9600 baud PACKET NETWORKING system. Now you've got it! Our new MO-96 MODEM and direct FSK Transmitters and Receivers for 220 or 440 MHz interface directly with most TNC's. Fast diode switched PA's output 15 or 50W. Call for complete info on the right system for your application.





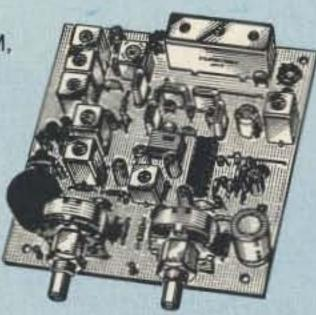
•COR-3 Kit. Control ckts and audio mixers needed to make a repeater. Tail & time-out timers, local spkr ampl, courtesy beep \$49 •CWID Kit. Field programmable, timers, the works \$59 •TD-2 DTMF DECODER/ CONTROLLER Kit. Full 16 digits, switches 5 functions, toll call restrictor, programmable, much more. Great for selective calling too! \$79 •AP-3 AUTOPATCH Kit. Use

•TA51 for 10M, 6M, 2M, 150-174, 220 MHz. •TA451 for uhf.

FCC type accepted for commercial bands.
Call for latest information on 900 MHz transmitters.
VHF & UHF AMPLIFIERS. For FM, SSB, ATV. Output from 10 to 50 Watts. Several models, kits starting at \$79.

#### •R144/R220 FM RECEIVERS for 2M, 150-174, or 220 MHz. GaAs FET front end, 0.12uV sensitivity!

Both crystal & ceramic filters plus helical resonator front end for exceptional selectivity: > 100dB at  $\pm$  12kHz (best available anywhere)! Flutter-proof squelch. AFC tracks drifting transmitters. Kit \$149, w/t \$229.



•R451 UHF FM RCVR. Similar to above. Tuned line front end, 0.25uV sens. (0.1uV with optional hel. res. preamp). Kit \$149, w/t \$229.

•R901 FM RCVR FOR 900 MHZ. Triple-conversion, GaAs FET front end, 0.2uV sens. Kit \$169, w/t \$259.

•R76 ECONOMY VHF FM RCVR for 10M, 6M, 2M, 220. Without hel res or afc. Kits only \$129.

•Weather satellite & AM Aircraft receivers also avail.

FCC TYPE-ACCEPTED TRANSMITTERS & RECEIVERS AVAILABLE FOR HIGH-BAND AND UHF. CALL FOR DETAILS.

 Send \$1 for 36 page catalog by return mail. (Send \$2.00 or 4 IRC's for overseas mailing)

Order by phone or mail
 Min \$3 S & H per order

Use Visa, Mastercard, Check, or UPS COD.

Easily mounts in many radios.

\* Specify tuning range desired: 25-35, 35-55, 55-90, 90-120, 120-150, 150-200, 200-270, or 400-500 MHz.



GaAs FET Preamp with features similar to LNG series, except automatically switches out of line during transmit. Use with base or mobile transceivers up to 25W.

\*Specify tuning range desired: 120-175, 200-240, or 400-500 MHz.

#### HELICAL RESONATOR PREAMPS

Low-noise preamps with helical resonators reduce intermod & cross-band interference in critical applications. MODEL HRA-(\*), \$49 vhf, \$84 uhf.

\* Specify tuning range desired: 143-150, 150-158, 158-162, 162-174, 213-233, 420-450, 450-465, or 465-475 MHz.

with above for repeater auto-
patch. Reverse patch and phone
line remote control std \$79
•AP-2 SIMPLEX AUTOPATCH
TIMING BOARD Kit. Use with
above for simplex autopatch
\$39
• MO-202 FSK DATA
MODULATOR Kit. Run up to
1200 baud digital signals
through any fm transmitter with
full handshakes. Radio link
computers, telemetry gear,
etc \$39
• DE - 202 FSK DATA
DEMODULATOR Kit for rovr end
of link \$39
UTILIN

#### RECEIVING CONVERTERS

Contraction of	-	Antenna Input Rang	Receiver pe Output
And a state of the	TH	28-32	144-148
PRA	13	50-52	28-30
Previous Of	V	60-54	144-148
VHF		136-138	28-30
and the second se		144-146	28-30
MODELS		145-147	28-30
Kit with Case	\$59	146-148	28-30
Kit less Case	\$39	220-222	28-30
	0.000	220-224	50-54
Wired w/case	\$89	222-224	28-30
UHF MODELS		432-434	28-30
Kit with Case	\$69	435-437	28-30
	1.1.1.1.1.1.1.1	432-436	144-148
Kit less Case	\$49	432-436	50-54
Wired w/case	\$99	439.25	61.25
HINGS HIGGDS	400	902-928	422-445
		902-922	430-450
Can catalad for I	ult line	of Justers	acmitting

See catalog for full line of 2w transmitting converters for vhf & uhf. Kits only \$79. Linear Amplifiers avail. up to 50 w.



# AUTOPATCH WITH REPEATER CONTROLLER

#### **CES 510SA-II FEATURES:**

- Simplex sampling for fixed station operation
- Half or full duplex operation for repeater use
- Variable sample window and sample rate in simplex
- Mobile access via single- or multidigit DTMF codes
- Remotely programmable functions include connect code, activity timers, and toll restrict
- Supplies programmable logic for use as a repeater controller, including XMIT hang time, TOT, CW ID interval, and courtesy beep
   Remote base station operation
- enabled by special security code Reverse patch capable, automatic
- Four selectable CW IDs for repeater or patch time out, patch on, and error message

Regardless of your autopatch requirements, the CES Model 510SA-II will supply reliable, long term service for amateur fixed station or remote repeater sites.





#### IF YOU BUY AN IMITATION MAXCOM<sup>®</sup> !!

Absolutely no tuning with a MAXCOM system. Simply connect. dial your frequency and talk... That's it, just TALK.

#### OVER 5000 MAXCOM STATIONS WORLD WIDE BOX 502, FT. LAUD., FL 33302 305-527-5172

**CIRCLE 101 ON READER SERVICE CARD** 

# **Easiest Packet Radio Ever!**

DRSI's PC\*Packet Adapter plugs right into your IBM® PC/XT/AT or compatible. One port connects to your VHF rig and gets you on the air in minutes. Our one-page Quick Start Guide takes you through it step by step. Splitscreen terminal software (included) runs on the PC and turns it into a dual-port TNC with cross-band digipeating. The software can run in background, letting you continue to use the PC for other work. DRSI's accessory HF\*Modem with integral tuning indicator gets you on the low bands for the lowest cost ever. Ask your dealer for more info.

PC\*Packet with Software HF\*Modem/Tuning Indicator

YDRSI

Amateur List \$139.95 \$ 79.95

Packet Radio without a Packet Radio TNC

Digital Radio Systems, Inc. (800) 999-0204 2065 Range Rd. & Clearwater, FL 34625 & (813) 461-0204

# AUTO VIM: PART 2

#### Part II: Smart power supply for every bench

by L.B. Cebik W4RNL

#### **Current Monitor**

Although voltage monitoring circuits are growing more common in bench supplies, there's still little useful current monitoring. A single meter for gross current measurement provides little help for monitoring low current circuits, while a sensitive meter pegs long before the supply nears its maximum rated output. Automatic monitoring of both positive and negative current drain appears only in expensive industrial and lab equipment in the \$2,500-and-up class. A simple, reliable, and effective current monitoring circuit, however, has long had a place in the data books.

The current monitor in Auto-VIM owes much to National Semiconductor's Linear Databook circuit for routinely converting current drain to a voltage output without resorting to ultra-precise resistor matching. The sensor circuits in Figure 4 use different op amps to sense positive and negative current flow. The TL081 (or LF351) Bi-FET op amp uses P-channel inputs which work with input voltages close to the positive supply value, but fail as the input voltage approaches the negative supply voltage. By contrast, the newer TI NFET op amp, the TL091, with its N-channel inputs, shows precisely the opposite characteristics. Between the two, we obtain separate but parallel sensors for positive and negative supply currents.

circuits provide an output voltage per mA of line current equal to .001 times the product of R1 and R3 divided by R2. The circuit shown provides .0033V per mA, or 1.65V at 500 mA. Sensor circuit output is positive for the TL081/2N3904 combination and negative for the TL091/2N3906 duo. Although most data book circuits show FETs rather than transistors used with the FET input op amps, the bipolar transistors work better at the 5V end of the power supply range. Note the 10-turn trimmer pots marked Rb, which will receive attention during circuit calibration.

A DC amplifier follows each sensor to increase the voltage to a level desired for measurement. As with the voltage monitor, the negative amplifier inverts while the positive does not, thus yielding positive voltages for the bilateral switch. Each amplifier has a gain of 6.7 so that the metering circuit will see 12V at 500 mA, which is within the linear range of the op amps and within the switching range of the 4066. Each section of the LF353 includes an offset balancing circuit to decrease errors introduced by remnant voltage outputs. The 4066 bilateral switch operates just as in the voltage monitor, switching in time with the positive and negative readings according to the signals from the flip-flop. One section performs another chore, that of shorting and unshorting part of the meter resistor chain as the current rises above or falls below 50 mA at the sensors. A section of a 339 comparator causes the output to change whenever the

inverting input passes 1.2V. The resistor chain includes separate calibration trimmers, Rm, for each range. A 50 mA meter from Radio Shack with an internal resistance of about 2150 $\Omega$  forms the base from which the other resistor values were calculated. The 1N914 and the 1.5V Zener provide meter protection.

Two of the remaining 339 sections control indicator lights which tell the user which range the meter uses. With the values shown, the circuit flips to the high range just as the needle passes the 50 mA mark, and returns at about 45 mA. The difference derives from the introduction of a small amount of hysteresis (the 5MQ feedback resistor) to obtain good switching action with slowly changing voltages. The circuit is more than fast enough to protect itself when going from nearly no current on one polarity to nearly full current on the other. It's much faster than any mechanical or heating effects upon the meter. Output for a digital voltmeter emerges directly from pins 4 and 1 of the 4066. If the digital meter has a three or three and a half figure readout, the builder can omit the autoranging feature and the indicator lights. This option permits using one 4066 for both monitors, since each 4066 has four independent switches per package. Set the gain of the DC amplifiers to a level giving the desired voltage per mA for the digital metering circuitry. As with the voltage monitor, construction is not critical, and the parts fit on a 3 x 3 1/2-inch perfboard backed against the voltage monitor board with four ¾ inch pillars. The squeeze is a bit tighter due to the larger sensor resistors (.22 $\Omega$  at 3 watts) and the number of trimmers. Again, be sure all trimmers are accessible for later adjustment. Calibrate the current monitor in sections, starting with the sensors. In fact, I added input and output pins for the sensors and DC amplifiers (shown as small circles in Figure 4), only connecting them together after initial adjustments. The TL081/091 op amps require careful balancing, hence the use of 10 turn pots.

The transistors, whose base current is controlled by the op amp output, control the voltage seen at the  $3.3k\Omega$  resistor. In fact, the

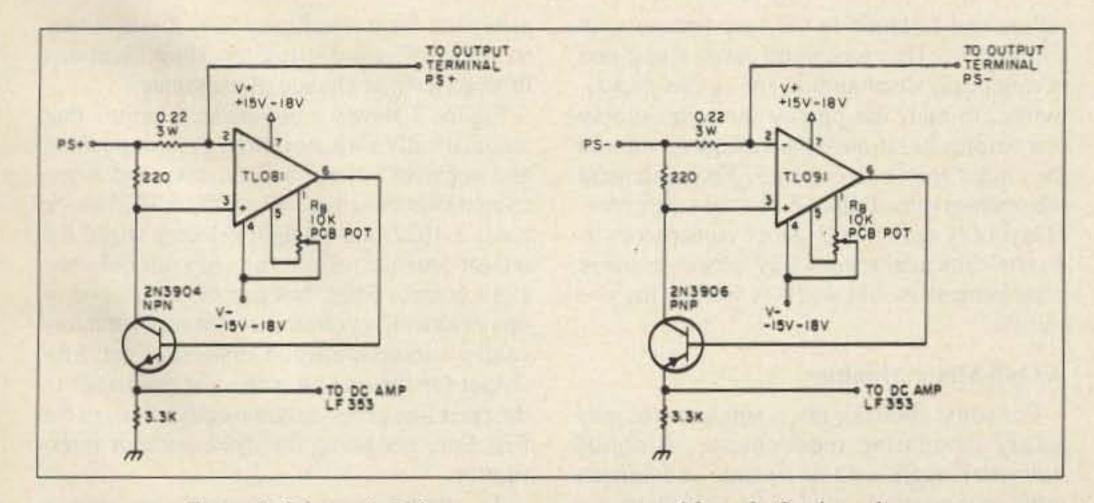


Figure 5. Schematic of the current sensors powered from the fixed supplies.

Circuit output with no current load on the supply will go to zero and jump to a few volts of the opposite polarity. Set the value as close to zero as possible. Check the balance across the full power range, as the remnant voltage will vary according to how well the positive and negative lines track each other. Be sure it never changes polarity for any voltage in the power supply range. Figure 5 shows a slight variation in the sensor circuits, with op amp power derived from the fixed supply. This method yields lesser remnant voltages as the power supply changes voltage, but is limited by the fact that the fixed supply and the upper limits of the variable supply are so close together. The sensor goes nonlinear as the variable supply approaches the fixed supply.

For this circuit, an 18V dual fixed supply for the sensor circuits would be ideal, although this value would exceed the limits on the CMOS chips. Hence, for the bench supply shown, powering the TL081/091 sensors from the variable supply provided more accurate readings, with a maximum remnant reading of under 2 mA at the meter.

Separately balance the DC amplifiers by grounding their input resistors and adjusting the balance trimmers, Rb, for no output. Connect the sensor outputs and adjust the gain of each amplifier, using some standard high wattage resistors to set calculable loads. A 1000 $\Omega$ , 5W resistor, for example, will provide a load of 5 mA at 5V, 10 mA at 10V, and 15 mA at 15V, while a 250 $\Omega$ , 5W resistor will quadruple all values. Set the comparator trimmer, Rt, for an input of about 1.2V.

Using a small load, adjust the  $2k\Omega$  meter trimmer for accurate reading at or near full scale. Using a larger load (just being sure that the meter shifts from the 50 to 500 mA scale), adjust the  $20k\Omega$  meter trimmer for accurate readings. Now monitor changing loads to be sure the meter shifts range as desired, and check that the LEDs indicate the proper range. Although the calibration procedure is somewhat complex as such things go, it permits the building of an auto-polarity, autoranging circuit with common, inexpensive components. In my view, spending ham time instead of family money makes good sense.

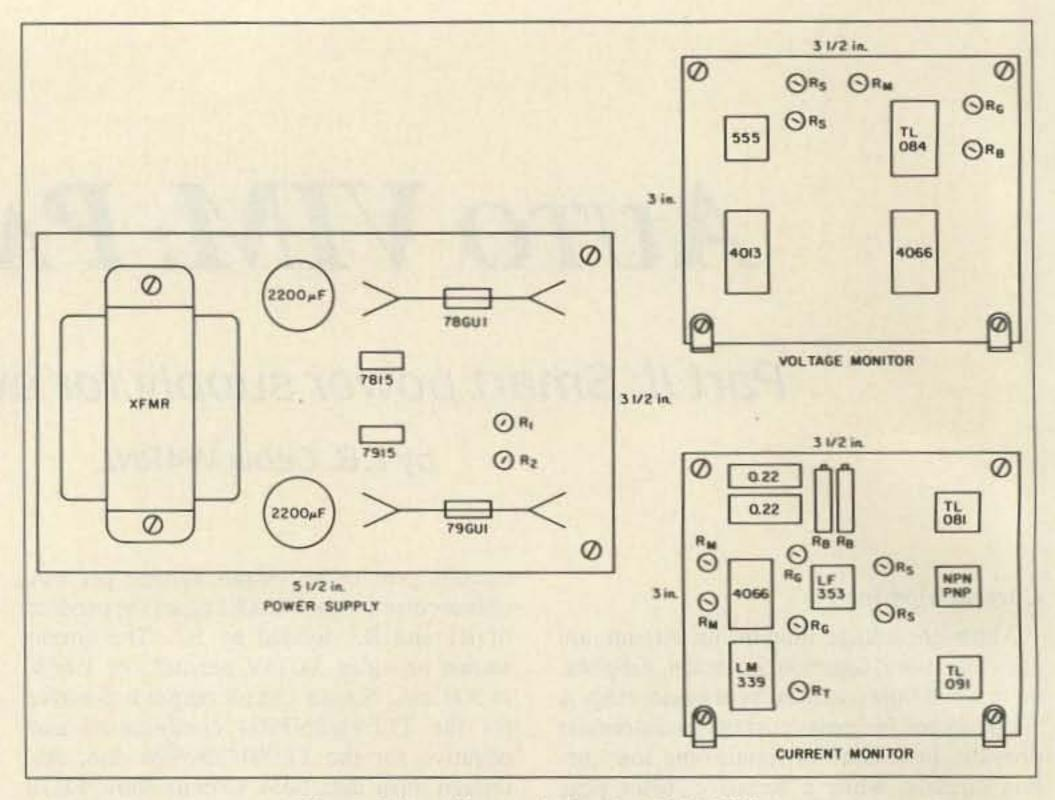
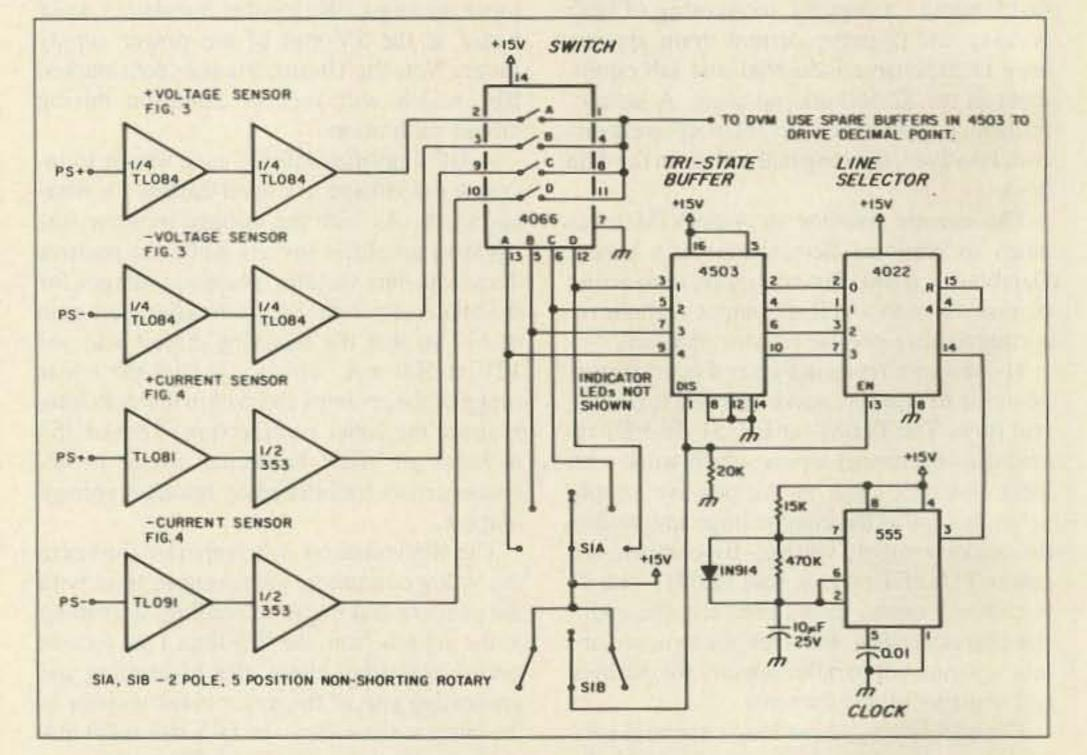


Figure 6. Board layout sketches for AUTO-VIM.



#### **Final Assembly**

The entire supply and control circuitry fits into a cabinet 3 inches high by 5 inches deep by 8 inches wide. All controls, fit on the front panel. The fit is close, but more than adequate. The meters obviously take up the most space. For convenience, even the fuse has its front panel space.

Between the front panel and the boards, there is about an inch and a half of space for panel components and their leads. This eases final assembly, which requires a considerable number of connections to the panel and from one board to another. For low current connections, I used ribbon cable for ease of handling and the built-in color coding that reduces wiring errors. Wherever possible, I connected one end of each wire set before final assembly, taking careful notes on which color wire connected to which other terminal.

The power supply section mounts horizontally on half-inch pillars, and occupies most of the cabinet space. The monitor boards mount vertically back-to-back, separated by

Figure 7. Schematic diagram of a one meter (DVM) auto-polarity voltage and current monitor.

pillars and fastened to the case bottom with L-brackets. This technique saves space and permits easy dismounting for circuit experiments. In fact, the photos show the supply just before alteration of the voltage monitor to the circuit shown in Figure 3. To supplement the photographs, Figure 6 sketches the general layout of each board. Since construction is so non-critical electronically, any convenient arrangement should work as well as the one shown.

#### A One-Meter Monitor

For some applications, a single meter may satisfy monitoring requirements. A digital voltmeter might well do voltage and current duty on a regularly cycled basis if there is a provision for manual override. A single meter permits some circuitry simplifications through a slight change of technique.

Figure 7 shows a one-meter monitor that automatically switches through both positive and negative voltage and positive and negative current readings. The 555 or 7555 clock feeds a 4022 one-of-eight selector wired for one-of-four use. Since the chip not only has eight control lines, but can be sequenced to others as well, cyclical monitoring over many values becomes easy. Connecting the fifth output (or the one after the last one used) to the reset line gives instantaneous return to the first line, restarting the cycle without interruption.

To permit manual override, the signals

from the selector pass through a tri-state buffer, the 4503. Normally, the selector enable pin (13) and the buffer disable pin (1) are at ground (through a  $20k\Omega$  resistor). Under these conditions, the meter cycles automatically. The two-pole, five-position non-shorting rotary switch establishes these conditions in its center position. At any other position, the disable and enable pins go High, interrupting the cycle. The switch also sends the desired 4066 switch control pin High, thus holding the meter on this reading until the switch is returned to the center position. The 4503 outputs will also support indicator LEDs with 1.5kQ series resistors without further buffering.

The sensors appear only in outline form, since they are identical to those in Figures 3 and 4. Since the TL084 and the LF353 are quad and dual op amp versions of functionally the same circuitry, one can interchange positions for all but the two current input sensors. For this application, separate DC amplifiers for each of the voltage sensors are preferable, since they permit 22 separate calibration of both positive and negative voltage 2 monitors. The 4066 output 3 can drive any analog or digital 2 meter. The only necessary variations will be in amplifier gains to supply acceptable signal levels to the metering circuits. The monitoring circuits we have looked at are expandable in many directions to serve a large number of monitoring needs. Adding current monitoring to the more common voltage monitoring provides an especially helpful dimension to the average bench supply in the ham shack. Since the whole supply should cost no more than about fifty dollars, including a case and two meters (almost half the cost), there's no good reason why every ham shack should not have a supply with all the benefits of automatic voltage and current monitoring. AUTO-VIM will certainly earn its keep. Having used it for only a few months, I have already recovered its cost in parts I did not burn up. I can now spot trouble before my nose tells me it is too late. 73

		PARTS	SLIST		
	Du	ual Power Supply	2	75kΩ, ¼W resistor	
Quant	ity Part	Source	6	100kΩ, ¼W resistor	
1	18V, 2 amp transformer	All Electronics	1	150kΩ, ¼W resistor	
1	1/2 amp fuse and holder	RS 270-364	= 1	470kΩ, ¼W resistor	
4	SPST toggle switch	RS 275-662	2	LED and panel mount	Jameco
1	Line cord	110 210 002	1	SPDT Center off toggle switch	RS 275-664
6	1N4001 50 PIV diode	RS 276-1101	1	8 pin DIP socket	Thursday Acces
1	78GU1 variable positive voltage	102/0-1101	3	14 pin DIP socket	
	regulator	Circuit Specialists		Perfboard	
	79GU1 variable negative voltage	Chican opecianata		Posts and hardware	
	regulator	Circuit Specialists		T46 connection pins	
1	7815 + 15V regulator	Circuit Specialists		Ribbon cable	
1	7915 - 15V regulator	Circuit Specialists			
2	2200 µF, 35V electrolytic capacitor	RS 272-1020		Curre	ent Monitor Parts
2	.1 µF, 35V tantalum capacitor	Digi-Key	No.	Part	Source
1	.22 µF, 35V tantalum capacitor	Digi-Key	1	TL081 P-channel BiFET op amp	RS 276-1716
2	1 µF, 35V tantalum capacitor	Digi-Key	1	TL091 N-channel NFET op amp	RS 276-1745
1	2.2 µF, 35V tantalum capacitor	Digi-Key	1	LF353 dual BiFET op amp	RS 276-1715
1	2 section linear potentiometer,	Digintey		4066 bilateral switch	Digi-Key
	10kΩ /section	Circuit Specialists	1	LM339 quad comparator	RS 276-1712
2	500 Ω PC board trimmer pot	Digi-Key	1	2N3904 NPN transistor or equivalent	RS 276-1603
2	1.5kΩ, ¼W resistor	Digenoy	1	2N3906 PNP transistor or equivalent	RS 276-1604
1	2kΩ, ¼W resistor		1	1N914 silicon diode	RS 276-1122
1	4.2kΩ, ¼W resistor		1	1.5V Zener diode	Digi-Key
2	4.7kΩ, ¼W resistor		1	50 microammeter	RS 270-1751
2	5.6kΩ, ¼W resistor		1	5kΩ PC board trimmer pot	Digi-Key
1	LED and panel mount	Jameco	1	10kΩ PC board trimmer pot	Digi-Key
2	Heatsinks for TO-202/TO-220 cases	Digi-Key	2	10kΩ, 10 turn trimmer pot	Jameco
1	Cabinet: 3 1/2 x 7 1/4 x 5 3/4 inches	RS 270-269	1	20kΩ PC board trimmer pot	Digi-Key
2	Perfboard	10210200	4	100kΩ PC board trimmer pot	Digi-Key
	Mounting posts and hardware		2	.22 Ω, 3W 5% resistor	All Electronics
	T46 or similar connection pins		2	100 Ω, ¼W resistor	
	140 of similar connection pins		2	220 Ω, ¼W resistor	
	Volt	age Monitor Parts	2	1.5kΩ, ¼W resistor	
No.	Part	Source	2	3.3kΩ, ¼W resistor	
1	TL084 quad BiFET op amp	RS 276-1714	1	7.5kΩ, ¼W resistor	
1	4066 bilateral switch	Digi-Key	3	10kΩ, ¼W resistor	
1	4013 dual D-type flip-flop	Digi-Key	1	20kΩ, ¼W resistor	
1	555 or 7555 (CMOS) timer	Digi-Key	1	91kΩ, ¼W resistor	
1	0 to 15 voltmeter with	orginitely	10	100kΩ, ¼W resistor	
	external series resistor	RS 270-1754	1	220kΩ, ¼W resistor	
3	.01 µF, 50V disc capacitors	Jameco	1	510kΩ, ¼W resistor	
1	2kΩPC board trimmer pot	Digi-Key	1	620kΩ, ¼W resistor	
	Enter of board in this por	DIMINICY	and a second sec	The second	

[Part 1, including Figures 1-4, was published in the August issue.]

2kΩPC board trimmer pot	
10kΩPC board trimmer pot	
100kΩPC board trimmer pot	
100 Ω, ¼W resistor	
1kΩ, ¼W resistor	
9.1kΩ, ¼W resistor	
15kΩ, ¼W resistor	
20kΩ, ¼W resistor	

Digi-Key Digi-Key Digi-Key

5 M Q, ¼W resistor 8 pin DIP sockets 14 pin DIP sockets Perfboard Posts and hardware T46 connection pins Ribbon cable

SUPER	KENWOOD	SUPER	COM
	BY POPULAR REQUEST SUPER KENWOOD PB-25S/PB-26S. 8.4 volts, 900ma, double the capacity of the PB-25/PB-26 for the 2500/2600/3500/3600. Charge with either the standard wall charger or drop in charger. 3 inches high. \$65.00*	SUPER ICOM BP-75.13.2 v double the capacity of the 5w output. SUPER ICOM BP-85. 9.6 vo 50% more capacity than the Both are rapid base cha slide in wall charger. 4 incl 7S or BP-8S \$65.00*	e Icom BP-7, lts, 1200ma, e Icom BP-8. rge only, or
	NB-2 Nicad pack for 1/208R/708R \$24.00*	Inserts for: Kenwood PB-25 Kenwood PB-25H. PB-26 Icom BP-3 Icom BP-5 (500ma)	\$25.00* \$27.00* \$20.00* \$26.00*



**CIRCLE 68 ON READER SERVICE CARD** 

Number 11 on your Feedback card

# THE PEE WEE THIRTY TRANSCEIVER A compact 30 meter CW/AM QRP transceiver (Part I)

by Dan Eggert AC9E

The one thing about amateur radio I've always liked best was the challenge of building my own equipment. Here's a little 30 meter QRP transceiver that has certainly brought a lot of fun back into amateur radio for me lately, and I hope to share some of the fun with you!

My family goes camping nearly every weekend possible during the warmer Wisconsin months, and I

thought that it would be great to have a portable rig to set up at the campsite. The 30 meter band appealed to me since I prefer CW, and the barefoot restriction on the band makes it attractive for QRP operation. I have since designed 40 and 20 meter versions, details of which I will gladly provide for an SASE.






Photo A. The 30 meter Pee Wee transceiver and keyer.

#### Simple, Inexpensive Design

The transmitter and receiver can be built separately, because they don't share components. They are actually two separate circuit boards joined together. The builder can put together the receiver alone as a WWV monitor, or for some other specific frequency.

I made a special effort to keep things simple and inexpensive. I also tried hard to avoid the coil winding, to keep from discouraging some project builders. With some experimentation, I found that 10.7 MHz IF transformers in the RF preamp and oscillator circuits of the receiver worked adequately at 10.1 MHz. All transformers used in the receiver were inexpensive and readily available from Mouser Electronics. The transmitter has a transformer and coil that have to be wound, but they are simple to build (see construction notes). The side tone during transmit is obtained by leaving the receiver on and lowering its gain by removing power to the preamp and gain control potentiometer. A great way to monitor your own signal! When the rig's NiCds start to die, I hear a sudden slide in the side tone frequency. A loose connection in the antenna or feed line shows up as an abrupt shift in side tone frequency and/or amplitude due to a load change. Except for the audio output stage, the receiver's circuit designs come from the 1977 Radio Amateur's Handbook. It's a single conversion superhet with a 455 kHz IF. It has two local oscillators, a two-frequency, crystal local oscillator, and a tunable local oscillator. The oscillators are zener-regulated for better stability. Their outputs are in series, and are selected by switching power back and forth between them. There's also an AM/CW mode switch. With the tunable AM mode, WWV can be tuned in at 10 MHz. It tunes the entire 30 meter band, which contains many shortwave broadcasts. The receiver's preamplifier and two IF amplifier stages make it quite sensitive, and a manual gain control is incorporated as a basic necessity. The simple but effective 455 kHz variable BFO provides a means of CW tone adjustment from the receiver's front panel. The BFO's power input is zener regulated for stability, but some power-up drift is noticeable and minor adjustments are occasionally needed. The two stage 800 Hz audio active CW filter can be switched in when the band gets congested. My junk box had an abundance of small low capacitance panel mounted variable capacitors in it, so I designed the

printed circuit board with them in mind. These variable capacitors may be expensive and hard to find, so I devised a simple circuit using varactor diodes for frequency control of the tunable local oscillator and BFO.

The LM-386 audio output IC provides plenty of audio output to a set of headphones, or a small speaker. I measured a receiver




Photo B. The internal view of the QRP transceiver.

My first unit was built on a perf board, it was only one frequency, and it did not have a CW filter. After the first few QSOs, I decided the receiver needed some sort of CW filter, so I built a two-stage audio active filter on a seperate small perf board and stuffed it into the rig where I could find some room. I'm embarrassed to show anyone the inside of my first unit, because it was a real rat's-nest of modifications. It performed very well, however, and I was very surprised at what a couple of watts of output power can do! After several comments on the transmitter's signal quality, and some requests for construction plans, I then designed a printed circuit board and cleaned up the rat's nest!

The rig is very simple and a bit of a challenge to operate, especially for those accustomed to all the automation of big rigs. The receiver is quite sensitive, but it only has a manual gain control, and a simple two stage 800 Hz CW audio filter. The transmitter and receiver are crystal-controlled for stability, but the receiver is also tunable, so the rig can double as a WWV monitor.

Photo C. Parts placement.

current drain of approximately 40 milliamps when using a 12-volt bench supply and receiving a moderate signal. (This is a very simple bare-bones receiver!) While listening to a received signal, or the transmitter's sidetone, the listener hears a mirror image as the BFO is adjusted through each side of zero beat. He must make a quick check before replying to a CQer by rotating the BFO knob slightly to see if he is actually on another listener's operating frequency!

The transmitter consists of a two frequency crystal controlled oscillator, a keying transistor, and a power output final. A steady, chirpfree, CW tone is achieved by keying the oscillator stage and leaving power applied to the output final during transmit. R3 and C4 in the keying circuit provide good rise and decay times for proper CW signal shaping. The keying transistor stage simplifies the interfacing of an electronic keyer or a computer.

The transmitter printed circuit board layout has pads to accept a Radio Shack 275-241 relay used for the transmitter's crystal frequency switching. One set of contacts of a DPDT switch changes crystal frequencies in the receiver's crystal local oscillator, while

#### **GORDON WEST'S** DIO SCHOO **21 DAY NOVICE**



2 code topes 112 page book World maps Frequency charts Course certificate Free magazine coupon 50 piece literature set!

\$70 in equipment certificates from ICOM, KENWOOD, and YAESU

\$19.95

COMPLETE NOVICE COURSE	\$49.95
4 code topes, 2 theory topes, 2 text	books,
code oscillator set, examiner test pad	
\$70 discount coupons.	
NOVICE TEXTBOOK	\$4.95
Written by Gordon West, this 112 page	ge book
contains all Novice questions and an	-
NOVICE CODE COURSE	\$39.95
6 tape stereo code course for learn	ing the
code from scratch. Includes certificate	
TECHNICIAN THEORY COURSE	\$19.95
2 theory topes & 2 textbooks.	
GENERAL THEORY COURSE	\$19.95
2 theory topes & 2 textbooks.	
TECHNIGAN/GENERAL COURSE	\$19.95
Combined tech & general course with	4 topes
and 1 book.	
THE COMPLETE GENERAL	\$49.95
4 tapes & 2 books for theory plus	ó tope
stereo code set for CW speed building	ng.
GENERAL CODE COURSE	\$39.95
6 tope stereo code course for CW	speed
<ul> <li>building from 5 wpm to 13 wpm.</li> </ul>	
THE COMPLETE ADVANCED	\$49.95
4 tapes & 2 books for theory plus	6 tope
stereo general or extra class code	course.

#### MADISON SHOPPER

CALL FOR ORDERS 1 (800) 231-3057 1-713-520-7300 OR 1-713-520-0550 **TEXAS ORDERS CALL COLLECT** FAX 1-713-771-7759

#### ALL ITEMS ARE GUARANTEED OR SALES PRICE REFUNDED

New Icom IC 781 ......Trades wanted Kenwood TH215A, TH25AT.....Trade in your old HT New Kenwood TM-621A, 144/220 MHz FM ......Call



Kenwood TS 140S

Call for trade



New Kenwood TM-221A, 45W, mobile......Cal 



Icom 761	
Shure 444D	
HEIL BM10 Boom Mike, wired 8 pin.	
HEIL HM5 Desk Mike	
Cushcraft 124-WB (146 MHz)	
Butternut HF6V, 80-10 vertical	
Hustler G7-144	
Larsen 2-meter on glass	
Anteco 2M, 5/8, Mag. Mount, Comp	
Van Gordon G5RV	
Valor AB5 mobile	
Thousands of panel meters	.95 up CALL
Aerovox 1000 pf/500 V feedthrough caps	
Transformer 120 V Pri., 1050 V/1A. (Sec. #18 Wi	
100 mfd/450V Axial Cap	
831SP-PL259 Silverplate (Amphenol)	1,25
82-61 N Male (Amphenol)	
Double Female UHF	
UG176 RG8X	each .30
GE 6146B	
3-500Z	
GE 12BY7A	
6MJ6	
6KD6	
Cetron 572B	
6JB6A	
8950	
LICED FOUIDMENT	

### **RF POWER** TRANSISTORS

We stock a full line of Motorola & Toshiba parts for amateur, marine, and business radio servicing

В

SEE YOU AT THE ANAHEIM, PORTLAND & BOXBORO HAMFESTS

Partial Listing of Popular Transistors in Stock Matchad Pairs and Quade Available

	Matched Pairs	and Quads Available	
P/N	Net/Ea	P/N	Net/Ea
BFR96	\$ 2.75	SD1407	\$25.00
1310	1.00	SRF2072	12.75
<b>MRF134</b>	16.00	SRF3662	24.00
ARF136	21.00	SRF3800	17.50
ARF137	24.00	U310	1.75
ARF138	35.00	2N1522	11.95
ARF150	87.50	2N3553	2.25
ARF174	80.00	2N3771	3.50
ARF208	11.50	2N3866	1.25
ARF212	16.00	2N4048	11.95
ARF221	11.00	2N4427	1.25
ARF224	13.50	2N5109	1.75
ARF226	14.50	2N5179	1.00
ARF227	3.00	2N5589	7.25
ARF237	2.00	2N5590	10.00
ARF238	12.50	2N5591	13.50
ARF240,	A 15.00	2N5641	9.50
ARF245	27.50	2N2642	13.75
ARF247	26.00	2N2643	15.00
ARF260	7.00	2N5945	10.00
ARF262	8.75	2N5946	12.00
IRF264	10.50	2N6080	6.25
ARF317	56.00	2N6081	8.00
ARF421	24.00	2N6082	9.50
ARF422	36.00	2N6083	9.75
ARF428	50.00	2N6084	11.50
IRF433	11.00	2SC730	1.25
IRF499,/	A 12.50	2SC1307	3.00
<b>RF450</b>	13.50	2SC1946, A	15.00
IRF453	15.00	2SC1947	9.75
IRF454	14.00	2SC1969	3.00
IRF455	11.75	2SC2075	3.00
IRF458	20.00	2SC2097	28.00
IRF460	44.00	2SC2166C	3.50
IRF475	3.00	2SC2290	16.75
IRF476	2.75	2SC2312	4.95

stereo general or extra class code course.
(Specify which CW tapes you want.)
ADVANCED THEORY CLASS \$19.95
4 tope stereo theory course plus fully illus-
trated theory book.
THE COMPLETE EXTRA \$49.95
4 topes & 2 books for theory plus & tope
stereo code set for CW speed building 13
wpm to 22 wpm+!
EXTRA CODE COURSE \$39.95
6 tape stereo code course for CW speed
building from 13 wpm to 22 wpm *.
EXTRA THEORY CLASS \$19.95
4 tope stered theory plus fully illustrated
theory book.
GORDON WEST ELECTRONICS BOOK
200 page marine electronics book plus
marine mobile antenna hints. \$19.95
COMMERCIAL TEST PREP BOOK \$29.95
BRASS CODE KEY & OSCILLATOR \$19.95
PLASTIC CODE KEY & OSCILLATOR \$14.95
COPPER GROUND FOIL 60¢ FOOT
SINGLE CODE TAPES

\$9.95 EACH . BUY 2. GET 3rd ONE FREE

5 wpm Novice Tests
 5 wpm Random Code

5-7 Speed Build
 7-10 Speed Build
 10 Hump Jump

10-12 Speed Build
 12-15 Colls & Numbers

- I 3 Rondom 13 Test Prep 5-15 General Quiz
- 13 Cor Code 13-15 Speed Build 15-17 Speed Build
- 17-19 Speed Build
   20 Random
   20 Test Prep

20 Car Code
 10-24 Extra Quiz

Pass any upgrade & receive \$25 Kenwood rebate \* \* plus a license holder & wall certificate FREE! \* \*

Slow code uses 13 wpm character speed. Same day service. Rdd \$3.00 UPS for courses, or \$1.00 for single topes. 100% return policy.

GORDON WEST RADIO SCHOOL 2414 COLLEGE DR., COSTA MESA, CA 92626 Mon.-Fri. 10-4pm (714) 549-5000

**CIRCLE 273 ON READER SERVICE CARD** 

#### USED EQUIPMENT

All equipment, used, clean, with 90 day warranty and 30 day trial. Six months full trade against new equipment. Sale price refunded if not satisfied.

Call for latest used gear (800) 231-3057

GNU PROD

TE Systems 2m Amp 30-160 watts GaAs fet .....\$229.00 POLICIES

Minimum order \$10.00. Mastercard, VISA, or C.O.D. All prices FOB Houston, except as noted. Prices subject to change without notice. Items subject to prior sale. Call anytime to check the status of your order. Texas residents add sales tax. All items full factory warranty plus Madison warranty.

#### Bird and Belden products in stock. Call today.



**3621 FANNIN** HOUSTON, TEXAS 77004

MP **MRF477** 2SC2509 11.75 9.00 **MRF479** 10.00 2SC2630 28.00 2SC2640 15.00 MRF485 MP-KEN 18.00 **MRF492** 2SC2641 16.00 16.00 2SC2879 **MRF497** 22.00 14.25 **MRF515** 2.50 3N204 2.00 **MRF555** 3.00 3N211 2.00 **MRF607** 2.50 40582 7.50 **MRF630** 4.25 OUTPUT MODULES **MRF641** SAU4 450 MHz 18.00 55.00 **MRF644** 21.00 SAU17A 903 MHz 50.00 **MRF646** 25.00 42.50 SAV6 158 MHz **MRF648** 31.00 SAV7 146 MHz 42.50 **MRF660** 10.75 SAV12 23.50 SAV15 222 MHz **MRF837** 2.25 48.00 **MRF843** 22.50 M57712.M57733 use **MRF846** 37.75 M57737, SC1019 SAV7 **MRF873** 24.50 SC1027 use SAU4 **MRF901** 1.25 MHW710-2/3 61.00 **MRF911** 2.00 MHW820-2 89.50 **MRF966** 2.75 TUBES NE25537 2.75 12**BY7**A 5.75 NE41137 2.50 572B T160L 83.00 PT9847 21.00 14.00 6146B **RF120** 22.00 4CX250B 95.00 13.75 SD1278-1 3-500Z 125.00

Hi-Gain, Matched, and Selected Parts Available MATCHED TUBE FINALS IN STOCK FOR HAM EQUIPMENT WE SERVICE ATLAS, ASTRO & SWAN-CALL FOR INFO

RF Power transistors in stock for Atlas, KLM, Collins, Yaesu, Kenwood, Cubic, Mirage, Motorola, Heathkit, Regency, Johnson, Icom, Drake, TWC, Wilson, GE, etc. Cross-reference on CD, PT, SD, SRF, JO, and 2SC P/Ns. COD VISA MC **Quantity Pricing Available** 

Ship Hand. 1 lb. U.S. or Foreign Sm Pkt Air 8 oz. \$5.00

Orders received by 1 PM PST shipped UPS same day. Next day UPS delivery available

> PARTS ORDERS ONLY - NO TECHNICAL (800) 854-1927

**ORDER LINE and/or TECH HELP** (619) 744-0728 FAX 619-744-1943



VISA

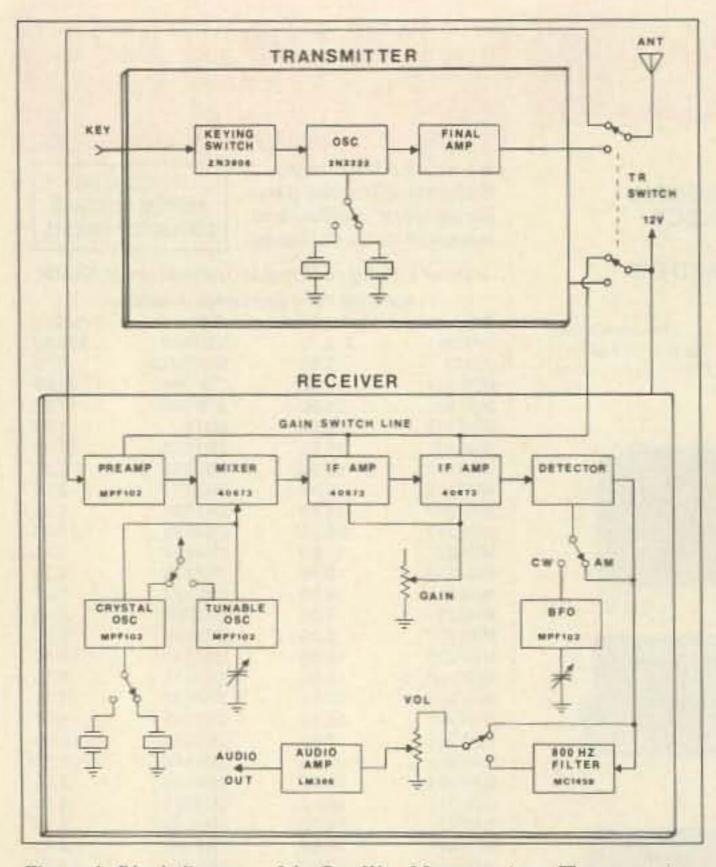


Figure 1. Block diagram of the Pee Wee 30 transceiver. The transmitter and receiver sections are on separate boards.

the other set of contacts switches the relay on the transmitter board. Without this relay, separate switches are needed in the receiver and transmitter for the crystal switching. My choice of output final transistor was simply a matter of which junk box transistor worked best! With a 2N3053 transistor in the output final stage, and a bench power supply set to 12.5 volts, an input power of 2 watts was measured. I found that a 2SC777, which is used in CB transmitters, gives good output power, and needs no heat-sinking due to its large surface area. I calculated a healthy 3 watts of input power to the transmitter final with the 2SC777 installed. This transistor, however, may not be easy to find.

two separate drawings, Figures 2 and 3. Points A and B are direct connections between the two receiver schematics.

Figure 4 is the transmitter's schematic diagram. When built as a transceiver, a DPDT switch takes care of the transmit/receive switching. I put this switch on the rear of rig up high where it's easy to reach. One half of the switch is used for switching the antenna to the receiver and transmitter. The other half switches 12 volts to the receiver's gain control line during receive, and supplies 12 volts to the transmitter during transmit.

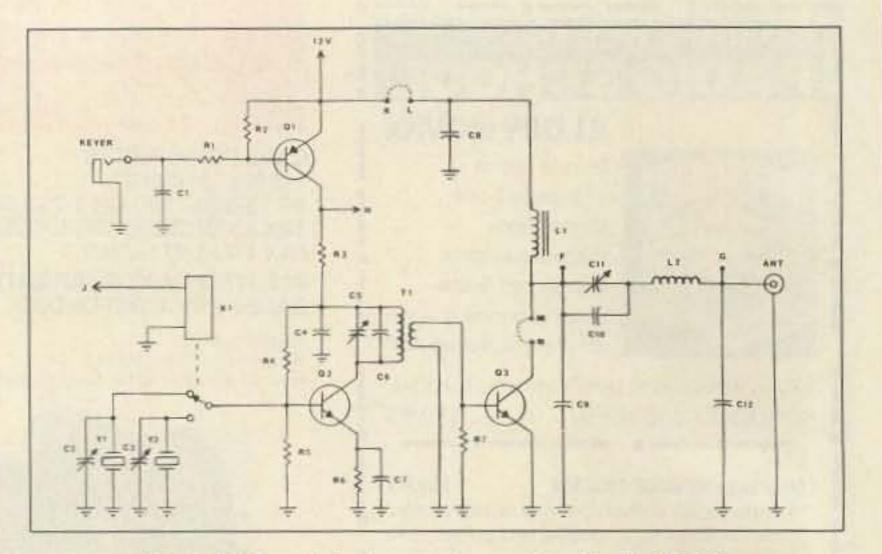


Figure 4. Schematic for the transmitter section of the Pee Wee 30.

#### CONSTRUCTION NOTES

#### **Figures Overview**

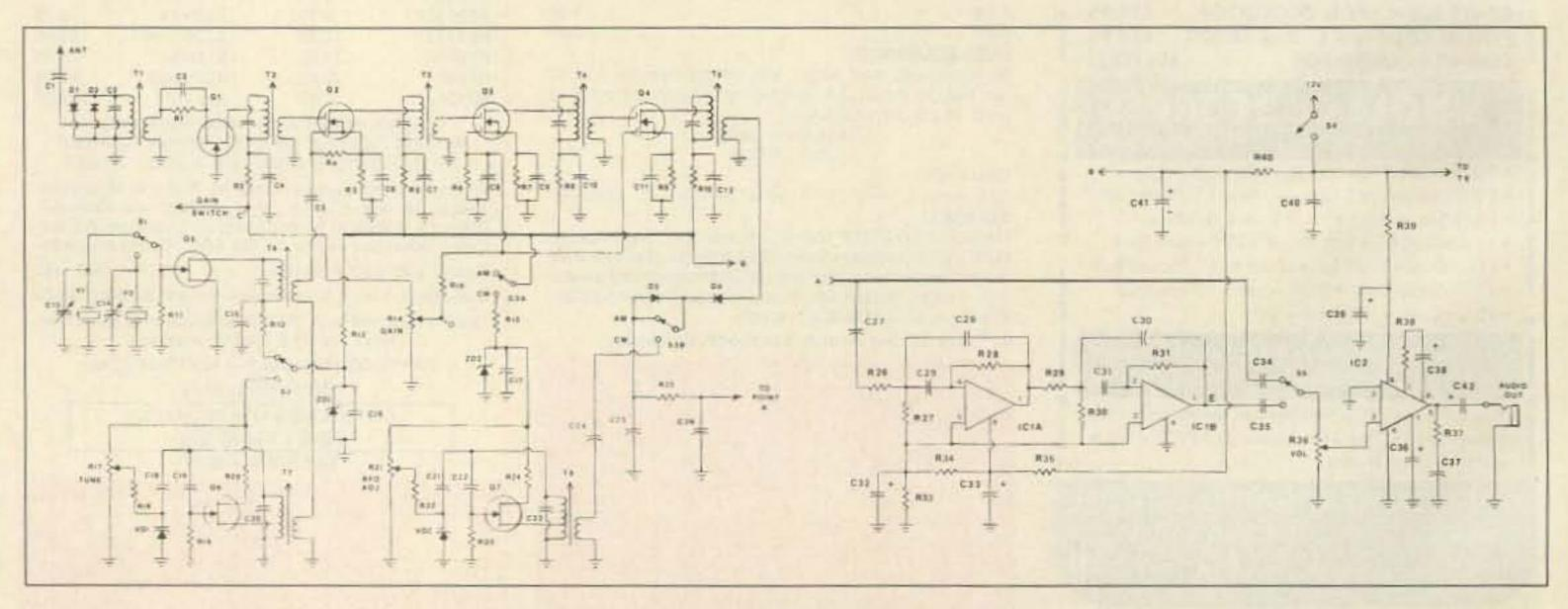
Figure 1 shows a functional block diagram of the transmitter and receiver as separate circuits, and the simple connection between them to form a transceiver. The receiver schematic is divided into former and cut the leads carefully with a sharp knife, and pull the capacitor out through the bottom. Take care to not cut the leads of the transformer windings! Capacitor C2 on the circuit board will now determine the tuning range of this transformer.

You must remove a lead from transformers T4 and T5 before installing them on the PC board, because there are no holes provided for them. Transformers T6 and T7 have a mounting tab on their shield cans that also must be removed. Figure 6 illustrates which leads and tabs to remove. Again, careful around the transformer winding leads!

Capacitors C34 and C35 are not mounted on the PC board. They must be connected between the PC board and switch S5. My first rig had only one capacitor, which was placed between S5 and the volume control R36. That arrangement produced a pop in the earphones when the filter was switched in and out. If you choose to use varactor tuning instead of variable capacitors in the receiver's tunable local oscillator and BFO circuits, then you must make some component connections off of the PC board. This is necessary

#### Receiver

You must remove the internal capacitor from transformer T1. Disassemble the trans[Figure 5 (A), the PC board trace, is continued on page 85.



Figures 2, 3. Schematic for the receiver section of the Pee Wee 30. Points A and B are where the two schematics join together.

		30 Meter Rece	eiver Parts Lis	t	
Capacitors	C1	100 pF Ceramic Disc		R18,R22	47k *
	C2	22 pF Ceramic Disc		R25	1.5k
	C3,C4,C15	.022 µF Ceramic Disc		R26,R29	680k
	C5	39 pF Ceramic Disc		R27,R30,R33,R34	24k
	C6-C12	.047 µF Ceramic Disc		R28,R31	1.8M
	C13,C14	4-34 pF trimmer 7mm		R32	Skipped
	C16,C17,C40	.1 µF Ceramic Disc		R36	10k pot with switch *
	C18,C21	47 pF Silver Mica *		R37	10
	C19	120 pF Silver Mica		R38	1.2k
	C20	33 pF Silver Mica		R39	150
	C22	820 pF Silver Mica		R40	68
	C23	82 pF Silver Mica	All resistors are 1/		$k = 1,000\Omega$ M = 1,000,000 $\Omega$
	C24	.01 µF Ceramic Disc	Transformers	T1,2	10.7 MHz Green
	C25	.0047 µF Ceramic Disc		T3	455 kHz Yellow
	C26,C27	.01 µF 50 VDC Monolythic		T4	455 kHz White
	C28-C31	1000 pF 50 VDC Polystyrene Radial		T5	455 kHz Black
	C32,C33,C36,C38	10 µF 16 VDC Electrolytic Radial		T6	10.7 MHz Blue
	C34,C35	.22 µF 50 VDC Monolythic *		T7	10.7 MHz Orange
	C37	.047 µF 50 VDC Monolythic		T8	455 kHz Black
	C39,C42	220 µF 16 VDC Electrolytic Radial	Crystals	Y1,Y2 = (TX freq	- 455 kHz) HC/25U 30 pF 0.0025 to
	C41	100 µF 16 VDC Electrolytic Radial	Diodes	D1,D2	1N914
Resistors	R1	270		D3,D4	1N34
	R2,R5,R8,R10,			VD1,VD2	ECG612 *
	R12,R20,R24	120		ZD1,ZD2	1N754
	R3,R35	560	Transistors	Q1,Q5-Q7	MPF102
	R4,R16,R19,R23	100k		Q2-Q4	40673
	R6	33k	ICs	IC1	LM1458
	R7,R9	390		IC2	LM386
	R11	47k	Switches	S1-S3,S5	miniature DPDT slide switch *
	R13,R15	220		S4	part of volume control R36 *
	R14,R17,R21	10k pot, linear taper *	*Parts not mount	ed on the PC board.	

#### Table 1.

because the PC board was designed to use variable capacitors for tuning, and varactor stand them up. Solder the 47 pF mica capaci-

potential of the transformer windings, and

tuning was an afterthought.

The point where VD1, R18, and C18 connect in the tunable local oscillator circuit, and the point where VD2, R22, and C21 connect in the BFO circuit must be made above the board. Solder the anode ends of the varactor diodes VD1 and VD2 in the holes at ground

tors C18 and C21 in the holes at the ungrounded side of the transformer windings, and stand them up. The other end of the 47 pF mica capacitors and varactor diode cathodes, and one end of the 47 k $\Omega$  resistors R18 and R22 are connected above the board. These components should be secured to the

side of the transformers with some glue to keep the oscillators from shifting due to mechanical shock or vibration.


The voltage for the BFO's tuning potentiometer R21 is obtained by a connection at the cathode of zener diode ZD2, either above or below the PC board, whichever you prefer. The voltage for the tunable local oscillator's tuning potentiomer R17 is obtained by a connection at the switched side of R20 in the same manner.

If you have variable capacitors and wish to use them for tuning, then omit the 47 pF capacitors C18 and C21, the varactor tuning diodes VD1 and VD2, the 10k potentiometers R17 and R21, and the 47kQ resistors R18 and R22. Place the variable capacitor in parallel with C20 in the tunable local oscillator

#### **Receiver Parts Acquisition**

C13,C14	Mouser 24AA113
C18,C21	Jameco DM15/470
C19	Jameco DM15/121
C20	Jameco DM15/330
C22	Jameco DM15/821
C23	Jameco DM15/820
C26,C27	Jameco MD.01/50
C28,C31	Mouser 23PW210
C32,C33,C36,C38	Digikey P6023
C34,C35	Jameco MD.22/50
C37	Jameco MD.047/50
C39,C42	Digikey P6228
C41	Digikey P6227
R14,R17,R21	Mouser 31CN401
R36	Mouser 31CQ401
T1,T2	Mouser 42IF126
T3	Mouser 42IF101
T4	Mouser 42IF102
T5	Mouser 42IF103
T6	Mouser 42IF129
T7	Mouser 42IF124
T8	Mouser 42IF106
Y1,Y2	Jan Crystals
	Crystal Sockets
	Jan Crystals CE25
D1,D2	Jameco
D3,D4	Mouser
ZD1,ZD2	Jameco
Q1,Q5-Q7	Jameco
Q2-Q4	Jameco
IC1,IC2	Jameco
S1-S3,S5	Radio Shack

Table 2.



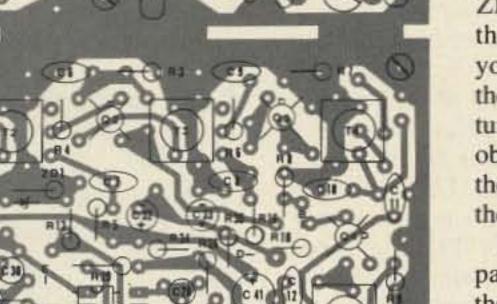


Figure 5 (B). Parts placement of the 30 meter transceiver.

73 Amateur Radio • September, 1988 33

DIGI-KEY	Mouser Electronics
PO Box 677	2401 Hwy 287 North
Thief River Falls MN 56701	Mansfield TX 76063
(800) 344-4539	(817) 483-4422
Jameco Electronics	Jan Crystals
1355 E. Shoreway Road	2400 Crystal Dr.
Belmont CA 94002	PO Box 06017
(415) 592-8097	Ft. Myers FL 33906-6017
	(800) 237-3063

#### Table 3.

circuit, and C23 in the BFO circuit. Very little capacitance is needed. I used variable capacitors with an approximate tuning range of 5–10 pF and they were very adequate.

#### Transmitter

There are two wire jumpers on the transmitter board that have to be installed. As shown on the transmitter's schematic, Figure 4, there's a jumper from points M and N in the collector circuit of the transmitter final, and a jumper from points K and L which connects the 12 volt power input between the keying and final stages. Don't forget them!

When built as a transceiver, Point J on the transmitter schematic is switched 12 volts, brought over from the unused section of the receiver's crystal selector switch S1. I placed a 0.1  $\mu$ F capacitor across these switch contacts in my second rig to kill the annoying pop in the earphones during frequency switching.

I used HC/25U, 30 pF, 0.0025 tolerance crystals in the receiver and transmitter, ordered from Jan Crystals. This type of crystal works well in the receiver. When this type of crystal is used in the transmitter however, they will oscillate approximately 2 kHz lower than their actual frequency. After discovering this problem during the tune

up of my first unit I have since been ordering crystals cut for 2 kHz above the desired transmitter frequency.

Transmitter transformer and coil construction is fairly simple. For coil form material, I purchased some small PVC plastic tubing at the local hobby shop. I then stripped wire from an old unused coil in my junk box. For transformer T1, use a coil form with an ¼" outside diameter. Drill two small holes

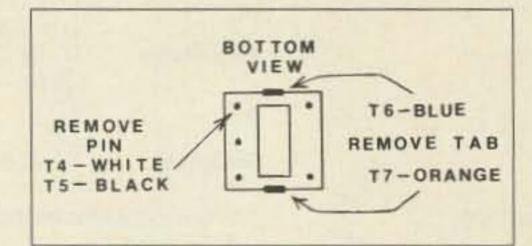


Figure 6. In the receiver, you must remove one pin from both T4 and T5, and one tab from T6 and T7.

through the coil form

ated circuitry as possible. The PC board, measuring  $3.8" \times 4.7"$ , can easily fit into one of the many cabinets available, like Radio Shack's 270-252A, which is  $4 \times 2\% \times 5\%$ . I made my own cabinet, but used the top portion of the Radio Shack cabinet because it's made of steel, and it has a nice paint job. My chassis also opens from the bottom for easy servicing. Ten AA NiCds, which sit in the chassis bottom, power the rig.

#### Options

To omit one of the local oscillators from the receiver circuit, place a jumper on the circuit board where the secondary of the unused oscillator transformer normally is. This is necessary to complete the circuit path for the mixer's local oscillator injection input.

Those who just want AM for monitoring WWV can omit the BFO circuitry and place a jumper where diode D3 is normally installed.

The relay on the transmitter PC board draws an extra 37.5 milliamps of current drain when energized, shortening battery operation time. If a switch is substituted for the relay in the transmitter for frequency switching, then it should be placed as close to the crystals as possible to keep the lead lengths short.

#### 20/40 Meter Operation

The Pee Wee 30 is easily modifiable to 20 and 40 meters. The builder need only change the number of turns in the coils, the values of fixed capacitors C6 and C10, which are in parallel with the trimmer capacitors, and, of course, the crystal frequency. Some experimentation is necessary. I provided extra holes on the transmitter board to accomodate a smaller RF choke in the final circuit, and extra holes for a different size output coil. You can use any transformers with the proper lead spacing in the receiver's front end and oscillator circuits. Those wishing to wind their own coils for another band should look to Amidon Associates' L43 series coil forms. They have the proper lead spacing. I have stripped the 14 turns of wire from the tuned side of a 10.7 MHz transformer used in the receiver preamp and replaced it with 20 turns of #32 gauge wire. The transformer's new tuning range was from 6-8 MHz. 73

#### 30 Meter Transmitter Parts List

Capacitors	C1	.022 µF Ceramic Disc
	C2,C3	4-34 pF trimmer 7MM
	C4	.22 µF 50 VDC Monolythic
	C5,C11	16-100 pF trimmer 10MM
	C6,C10	47 pF Silver Mica
	C7,C9	220 pF Silver Mica
	C8	.1 µF Ceramic Disc
	C12	330 pF Silver Mica
Resistors	R1	2.7k
	R2	10k
	R3	47
	R4	27k
	R5	10k
	R6	470
	R7	47
Transistors	Q1	2N3906
	Q2	2N2222
	Q3	2N3053 or 2SC777
Crystals	Y1,Y2 (TX free	1. @ 2 kHz) HC/25U 30 pF .0025 tol. **
Relays	K1	SPDT 12 VDC Coil PC mount
Coils and		
Transformers	L1	100 µH RF choke
	L2	27 turns of #24 ga. enameled wire
		closely wound on a 5.16" coi form.
	T1	23 turns of #26 ga. enameled wire
		closely wound on a ¼ " coil form, then heat shrink over the coil.
the second se	winding is four over the heat shr	turns of small insulated hook up wire
		nsmitter crystals.
All resistors are	1/4 watt 5% tolera	ance

13.32" apart with a very small drill bit, like the one that drilled the PC board holes. Thread a couple of inches of #26 gauge enameled wire through one hole, and then tightly wind 23 turns to the other hole. Cut the wire, leaving a couple of inches to thread through the remaining hole. Place some heat shrink tubing over the coil to secure it. For TI's secondary winding, wrap four turns of some small gauge insulated hookup wire tightly around the primary coil before installing it on the PC board. L2 is made the same way as the primary of T1. Use a coil form with a 5.16" outside diameter. Drill the small holes 3/8" apart, and wind it with 27 turns of #24 gauge enameled wire. Photo B shows the

All of the front panel controls were mounted as close to their associ(Part II: Alignment and Testing)

#### C2.C3 Mouser 24AA113

Mouser 24AA113
Jameco MD.22/50
Mouser 24AA034
Jameco DM15/470
Jameco DM15/221
Jameco DM15/331
Jameco
Jan Crystals
Crystal Sockets
Jan Crystals CE25
Radio Shack 275-241
Radio Shack 273-102
Heat sink for 2N3053
Mouser 33HS261

Table 5.

# Uniden® \$12,000,000 Scanner Sale

Uniden Corporation of America has purchased the consumer products line of Regency Electronics Inc. for \$12,000,000. To celebrate this purchase, we're having our largest scanner sale in history! Use the coupon in this ad for big savings. Hurry...offer ends October 31, 1988.

### \*\*\*MONEY SAVING COUPON\*\*\*

Get special savings on the scanners

listed in this coupon. This coupon must

COUPON

COUPON Re Re Re Re Re Be Be Be

be included with your prepaid order. 0 Credit cards, personal checks and guan-OUPON tity discounts are excluded from this offer. Offer valid only on prepaid orders mailed directly to Communications Electronics Inc., P.O. Box 1045 - Dept. UNI7, Ann Arbor, Michigan 48106-1045 U.S.A. Hurry... coupon expires October 31, 1988. Coupon may not be used in conjunction with any other offer from CEI. Coupon may be photocopied. Add \$8.00 for shipping in the continental U.S.A. Regency TS2-SA7 .....\$269.95 Regency TS1-SA7 .....\$199.95 COUPON Regency INF1-SA7 .....\$129.95 Regency INF5-SA7.....\$84.95 Regency HX1500-SA7...\$159.95 Regency RH256B-SA7...\$324.95 Bearcat 200XLT-SA7 ... \$259.95 Bearcat 100XLT-SA7 ... \$184.95 Bearcat 800XLT-SA7 ... \$249.95 Bearcat 210XLT-SA7 ... \$177.95 Bearcat 70XLT-SA7.....\$154.95

\*\*\*\*VALUABLE COUPON \*\*\*\*

## \*\*\* Uniden CB Radios \*\*\*

The Uniden line of Citizens Band Radio transceivers is styled to compliment other mobile audio equipment. Uniden CB radios are so reliable that they have a two year limited warranty. From the feature packed PRO 810E to the 310E handheld, there is no better Citizens Band radio on the market today.

PRO310E-SA Uniden 40 Ch. Portable/Mobile CB. \$85.95 PRO330E-SA Uniden 40 Ch. Remote mount CB. \$109.95 NINJA-SA PRO310E with rechargeable battery pack \$99.95 B-10-SA 1.2V AA Ni-cad battery for Ninja (set of 10) \$20.95 KARATE-SA Uniden 40 channel rescue radio \$69.95 PRO510XL-SA Uniden 40 channel CB Mobile \$49.95 PRO520XL-SA Uniden 40 channel CB Mobile \$49.95 PRO540E-SA3 Uniden 40 channel CB Mobile \$97.95 PRO540E-SA3 Uniden 40 channel CB Mobile \$97.95 PRO640E-SA3 Uniden 40 channel CB Mobile \$137.95 PRO710E-SA Uniden 40 channel CB Base \$119.95 PRO810E-SA Uniden 40 channel SSB CB Base \$119.95

### \*\*\* Uniden Radar Detectors\*\*\*

Buy the finest Uniden radar detectors from CEI today. RD7-SA3 Uniden visor mount radar detector \$99.95 RD9-SA3 Uniden "Passport" size radar detector \$114.95 RD9XL-SA3 Uniden "micro" size radar detector \$144.95 RD25-SA3 Uniden visor mount radar detector \$54.95 RD500-SA3 Uniden visor mount radar detector \$74.95

## Bearcat® 200XLT-SA3

List price \$509.95/CE price \$279.95 12-Band, 200 Channel • 800 MHz. Handheld Search • Limit • Hold • Priority • Lockout Frequency range: 29-54, 118-174, 406-512, 806-956 MHz. Excludes 823.9875-849.0125 and 868.9875-894.0125 MHz. The Bearcat 200XLT sets a new standard for handheld scanners in performance and dependability. This full featured unit has 200 programmable channels with 20 scanning banks and 12 band coverage. If you want a very similar model without the 800 MHz. band and 100 channels, order the BC 100XLT-SA4 for only \$194.95. Includes antenna, carrying case with belt loop, ni-cad battery pack, AC adapter and earphone. Order your scanner now.

#### Bearcat® 800XLT-SA List price \$549.95/CE price \$259.95/SPECIAL 12-Band, 40 Channel • No-crystal scanner Priority control • Search/Scan • AC/DC Bands: 29-54, 118-174, 406-512, 806-912 MHz. The Uniden 800XLT receives 40 channels in two banks. Scans 15 channels per second. Size 9¼" x 4½" x 12½." If you do not need the 800 MHz. band, a similar model called the BC 210XLT-SA is available for \$196.95.

## Bearcat® 145XL-SA List price \$189.95/CE price \$98.95/SPECIAL

## \*\*\* Uniden Cordless Phones \*\*\*

A major consumer magazine did a comparison study on cordless phones. The check points included clarity, efficiency and price. Uniden was rated best buy.

XE700-SA Uniden Cordless Phone with speaker ... \$114.95

**\*\*\*Extended Service Contract \*\*\*** If you purchase a scanner, CB, radar detector or cordless phone from any store in the U.S. or Canada within the last 30 days, you can get up to three years of extended service contract from Warrantech. This service extension plan begins *after* the manufacturer's warranty expires. Warrantech will perform all necessary labor and will not charge for return shipping. Extended service contracts are not refundable and apply only to the original purchaser. A two year extended contract on a mobile or base scanner is \$29.99 and three years is \$39.99. For handheld scanners, 2 years is \$59.99 and 3 years is \$79.99. For radar detectors, two years is \$29.99. For CB radios, 2 years is \$39.99. For cordless phones, 3 years is \$34.99. Order your extended service contract today.

#### **OTHER RADIOS AND ACCESSORIES**

BC55XLT-SA Bearcat 10 channel scanner ......\$114.95 BC70XLT-SA Bearcat 20 channel scanner ...... \$169.95 BC175XLT-SA Bearcat 16 channel scanner.....\$156.95 NEW! BC560XLT-SA Bearcat 16 channel scanner ... \$98.95 SPECIALI HX1500-SA3 Regency 55 ch. scanner... \$169.95 MT5100 PLUS-SA Regency marine transceiver ... \$134.95 R1090-SA Regency 45 channel scanner ......\$119.95 UC102-SA Regency VHF2 ch. 1 Watt transceiver ... \$117.95 BPS5-SA3 Regency 16 amp reg. power supply...\$179.95 MA549-SA3 Drop-in charger for HX1200 & HX1500 ... \$59.95 MA518-SA Wall charger for HX1500 scanner ..... \$14.95 MA553-SA Carrying case for HX1500 scanner .... \$19.95 MA257-SA Cigarette lighter cord for HX12/1500 ... \$19.95 MA917-SA Ni-Cad battery pack for HX1000/1200 ... \$34,95 BP205 NI-Cad battery pack for BC200/BC100XLT...\$49.95 B-8-SA 1.2 V AA Ni-Cad batteries (set of eight) .... \$17.95 FB-E-SA Frequency Directory for Eastern U.S.A. .... \$14.95 FB-W-SA Frequency Directory for Western U.S.A. ... \$14.95 SRF-SA Survival Radio Frequency Directory......\$14.95 TSG-SA "Top Secret" Registry of U.S. Govt. Freq. .... \$14.95 EEC-SA Embassy & Espionage Communications ... \$14.95 CIE-SA Covert Intelligenct, Elect. Eavesdropping ... \$14.95 MFF-SA Midwest Federal Frequency directory ..... \$14.95 A60-SA Magnet mount mobile scanner antenna...\$35.95 A70-SA Base station scanner antenna......\$35.95 USAMM-SA Mag mount VHF ant. w/ 12' cable .... \$39.95 USAK-SA 34" hole mount VHF ant. w/ 17' cable .... \$35.95 USAK450-SA34" hole mount UHF ant. w/ 17 cable ... \$35.95 Add \$4.00 shipping for all accessories ordered at the same time. Add \$8.00 shipping per radio and \$4.00 per antenna.

## **BUY WITH CONFIDENCE**

To get the fastest delivery from CEI of any scanner, send or phone your order directly to our Scanner Distribution Center." Michigan residents please add 4% sales tax or supply your tax I.D. number. Written purchase orders are accepted from approved government agencies and most well rated firms at a 10% surcharge for net 10 billing. All sales are subject to availability, acceptance and verification. All sales on accessories are final. Prices, terms and specifications are subject to change without notice. All prices are in U.S. dollars. Out of stock items will be placed on backorder automatically unless CEI is instructed differently. A \$5.00 additional handling fee will be charged for all orders with a merchandise total under \$50.00. Shipments are F.O.B. CEI warehouse in Ann Arbor, Michigan. No COD's. Most items listed have a manufacturer's warranty. Free copies of warranties on these products are available by writing to CEI. Non-certified checks require bank clearance. Not responsible for typographical errors. Mail orders to: Communications Electronics," Box 1045, Ann Arbor, Michigan 48106 U.S.A. Add \$8.00 per scanner for U.P.S. ground shipping and handling in the continental U.S.A. For Canada, Puerto Rico, Hawaii, Alaska, or APO/FPO delivery, shipping charges are three times continental U.S. rates. If you have a Discover, Visa, American Express or Master Card, you may call and place a credit card order. Add 4% for billing to an American Express card. Order toll-free in the U.S. Dial 800-USA-SCAN. In Canada, dial 800-221-3475. FAX anytime, dial 313-971-6000. If you are outside the U.S. or in Michigan dial 313-973-8888. Order today. Scanner Distribution Center" and CEI logos are trademarks of Communications Electronics Inc. AD #080288-SA7

**NEW! Bearcat® 760XLT-SA3** List price \$499.95/CE price \$279.95/SPECIAL **12-Band, 100 Channel • Crystalless • AC/DC** Frequency range: 29-54,118-174,406-512,806-956 MHz Excludes 823.9875-849.0125 and 868.9875-894.0125 MHz The Bearcat 760XLT has 100 programmable channels organized as five channel banks for easy use, and 12 bands of coverage including the 800 MHz. band. The Bearcat 760XLT mounts neatly under the dash and connects directly to fuse block or battery. The unit also has an AC adaptor, flip down stand and telescopic antenna for desk top use. 6-5/16" W x 1%" H x 7%" D. Model BC 590XLT-SA is a similar version without the 800 MHz. band for only \$219.95. CTCSS squelch option now available.

## SALE! Regency® TS2-SA

List price \$499.95/CE price \$309.95/SPECIAL **12-Band, 75 Channel • Crystalless • AC/DC** Frequency range: 29-54,118-175,406-512,806-950 MHz. The Regency TS2 scanner lets you monitor Military, Space Satellites, Government, Railroad, Justice Department, State Department, Fish & Game, Immigration, Marine, Police and Fire Departments, Aeronautical AM band, Paramedics, Amateur Radio, plus thousands of other radio frequencies most scanners can't pick up. The Regency TS2 features new 40 channel per second Turbo Scan<sup>\*</sup> so you wont miss any of the action. Model **TS1-SA3** is a 35 channel version of this radio without the 800 MHz. band and costs only \$219.95.

## Regency<sup>®</sup> RH256B-SA

List price \$799.95/CE price \$329.95/SPECIAL The Regency RH256B is a sixteen-channel VHF land mobile transceiver designed to cover any frequency between 150 to 162 MHz. Since this radio is synthesized, no expensive crystals are needed to store up to 16 frequencies without battery backup. All radios come with CTCSS tone and scanning capabilities. A monitor and night/day switch is also standard. This transceiver even has a priority function. The RH256 makes an ideal radio for any police or fire department volunteer because of its low cost and high performance. A 60 Watt VHF 150-162 MHz. version called the RH606B-SA is available for \$429.95. A UHF 15 watt, 10 channel version of this radio called the RU150B-SA is also available and covers 450-482 MHz, but the cost is \$419.95.

#### 10-Band, 16 Channel No-crystal scanner Priority control Weather search AC/DC Bands: 29-54, 136-174, 406-512 MHz.

The Bearcat 145XL is a 16 channel, programmable scanner covering ten frequency bands. The unit features a built-in delay function that adds a three second delay on all channels to prevent missed transmissions. A mobile version called the BC560XLT-SA featuring priority, weather search, channel lockout and more is available for \$98.95. CEI's package price includes mobile mounting bracket and mobile power cord.

Regency<sup>®</sup> Informant<sup>™</sup> Scanners Frequency coverage: 35-54, 136-174, 406-512 MHz. The new Regency Informant scanners cover virtually all the standard police, fire, emergency and weather frequencies. The INF1-SA7 is ideal for truckers and is only \$149.95. For base station use, the INF5-SA7 is \$94.95. With the purchase of any other scanner in this ad however, you can get the unique INF5-SA7 for only \$79.95. Wow! What a deal.


#### **NEW!** President® HR2510-SA List price \$499.95/CE price \$239.95 10 Meter Mobile Transceiver • Digital VFO Full Band Coverage • All-Mode Operation Backlit liquid crystal display • Auto Squelch RIT • Preprogrammed 10 KHz. Channels

Frequency Coverage: 28.0000 MHz. to 29.6999 MHz. The President HR2510 Mobile 10 Meter Transceiver made by Uniden, sets a new standard in amateur radio communications. Fully Features-The HR2510 has everything that you need. Up to 25 Watt PEP USB/LSB and 25 Watt CW mode. Noise Blanker. PA mode. Digital VFO. Built-in S/RF/MOD/SWR meter. Channel switch on the microphone, and much more! The HR2510 lets you operate AM, FM, USB, LSB or CW. The digitally synthesized frequency control gives you maximum stability and you may choose either pre-programmed 10 KHz. channel steps, or use the built-in VFO for steps down to 100 Hz. There's also RIT (Receiver Incremental Tuning) to give you perfectly tuned signals. With receive scanning, you can scan 50 channels in any one of four band segments to find out where the action is. Order your HR2510 from CEI today.



BC760XLT 800 MHz. mobile scanner Only\$279.95 Copyright @ 1988 Communications Electronics Inc.

For credit card orders call 1-800-USA-SCAN



## **Consumer Products Division**

P.O. Box 1045 C Ann Arbor, Michigan 48106-1045 U.S.A. For orders call 313-973-8888 or FAX 313-971-6000

**CIRCLE 121 ON READER SERVICE CARD** 

Number 12 on your Feedback card

# 73 Review by Bryan Hastings NS1B (ex-KAIHY) Nye Viking RFM-003 RF Power Monitor

Wm. M. Nye Co., Inc. 1614 130th Ave. NE Bellevue WA 98005 Price Class: \$297, with coupler and charger

N ye calls their new product a "power monitor" because of the variety of ways it looks at RF en route from the rig to the antenna (or back). This simple unit—the RFM-003 sports only five controls—is one of the more versatile RF monitoring devices on the market. In addition to SWR, forward, and reverse power measurements, it measures average power, holds peak power measurements for a user-selectable period, and automatically switches power ranges. Its highlight feature is the Amplifier Lock-Out (ALO) circuit, which unkeys a linear amp when it senses too much back RF.

#### **Physical Features**

The Power Monitor package comes in two parts-the dual-meter control box and the RF coupler. The coupler goes in-line between the transceiver (or linear) and the antenna (or tuner). (See photo). This 3" x 2-1/2" x 2" gray metal box has two opposing SO-238 connectors and a supple four-conductor cable about six feet long that connects to a plug on the rear panel of the control box. This coupler is directional, and the RF input and output connections are clearly marked. There are no stiff coax cable connections to hamper meter box positioning around the operating console! The dark gray control box measures 8" x 4" x 3." Attached to it is a wide mounting swivel bracket, rotatable 360° around the width of the unit. This allows the op to mount the meter either from above, as in the case of the lower part of a car's console or lower dash, or from below, as under a ham shack table. It can also be removed, allowing the unit to stand on its own (rubber) feet.



Photo A. The front panel of the RFM-003 and RF coupler.



Photo B. Back panel of the RFM-003 and RF coupler.

position switch for PEAK POWER, PEAK POWER AND

tween the two models is the power scales the RF WATTS dual meters shows up to 500 and 5000 Watts, respectively, on the RFM-005. A ham has to obtain the specific RF coupler for this.

#### **Back Panel**

The two two-position slide switches allow for measuring either forward or reverse power and setting the kind of ALO trip the user wants (again, more on this later). Below them are the two RCA phono jacks to put the ALO circuit in line.

Straying over to the right side of the panel, the user finds two plugs—for 12 VDC external power source and Coupler attachment. Finally, next to the Coupler input is ALO SENSE, a recessed pot.

#### **Powering the Monitor**

The essential functions of the Monitorneedle deflection, LED lighting, and circuit powering itself—can run off a pack of four NiCds secured to the inside back panel of the meter box. The coupler shunts RF energy to the meter box to keep these batteries fully charged. The only function dependent on 12 VDC external power is the meter back-lighting. External power can also charge the NiCds.

#### **The Front Panel**

The SWR upper front panel has two meters side by side labelled SWR and RF WATTS. On the lower front panel, from left to right, is a Hold-Time variable control, six LEDs, and a threeHOLD, and AVERAGE POWER. The Hold-Time control works when the switch is set for PEAK AND HOLD—it "freezes" the RF WATTS needle at its maximum deflection for up to 20 seconds, for easy reading.

The LEDs are arranged in three pairs. The first pair gives the status of the ALO circuit (discussed later). The middle pair deals with peak power measurement—one of them lights when the Monitor samples the RF, and the other lights when the RF WATTS needle holds at a maximum deflection.

The right-most LEDs are low and high RF scale indicators. On the RFM-003, the RF watts scale shows 0–300 W. This, however, *automatically* reverts to a times-ten scale (0–3000 W) when the unit senses RF power beyond 300 Watts, and the red LED lights to indicate that state.

A note on the brother model to the RFM-003, the RFM-005. The only difference be-

	Specifications
Accuracy	±5% of full scale
SWR Threshold	5W for the 5000 W RF coupler
Sample Time	For Peak and Hold, 1ms typical, 3ms maximum.
Hold-Time	.5 to 20 seconds typical
ALO SWR Adjustment Range	Approx. 1.6:1-7:1, factory set at 2:1
ALO Rev. Adjustment Range	For (K) couplers, 40-400 watts, factory setting 100 watts.
	For (C) couplers, 4-40 watts, factory setting 10 watts.
ALO Relay Contact Ratings	5 amps 120 VAC/28 VDC.
Power Consumption	Maximum operating450 mW
	Typical Operating 64 mW
Size	H 5" x W 81/2 x D 53/4 max, values with swivel bracket
	fully extended.
Weight	4 lbs. Shipping 5 lbs.

#### **Be Kind To Your Finals**

Perhaps the most interesting feature on the RFM-003 is the ALO (Amplifier Lock-out) circuit. The user can set a limit—either SWR or reverse power—by first setting the rear panel switch to either SWR or REV and then adjusting the ALO Sense with a tweaker. The beauty of REV-mode ALO is that, once one knows the maximum tolerable reflected power to the

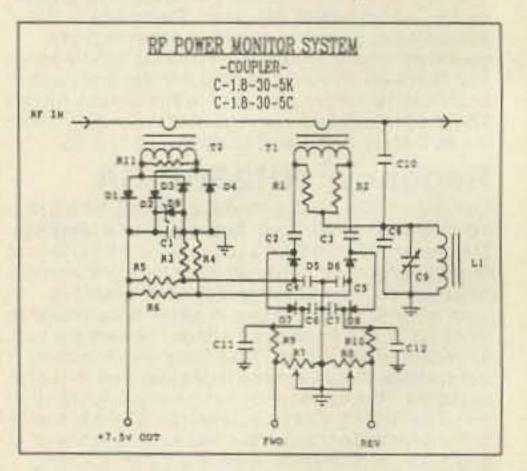


Figure 1. Schematic of the RFM-003 meter box circuit. R10 is located in the upper left section of the diagram. tubes, it's not necessary to go through algebraic gymnastics (see sidebar) to figure the maximum forward power for every new SWR. Just set the ALO sense at that reverse power level and leave it!

When the chosen value exceeds the limit, the ALO relay opens whatever circuit it's in line with—usually the keying relay line between driver and amp.

Opening the relay line, however, sometimes doesn't do the trick. Many QSK amps running in QSK mode don't pay any attention to the driver-amp relay line. They keep chugging along only until they stop sensing RF at their input. For this case, Nye suggests putting the ALO circuit in series with the PTT line.

#### Specs. vs. Observations

I was able to compare a few of the specifications listed in the manual (see sidebar). The driver was the IC-761, which outputs a minimum of five watts—still enough to activate the SWR circuit. Hold-Time did indeed, have a maximum of 20 seconds.

For the ALO reverse adjustment range, however, the minimum setting was 50–55 Watts. This is still in line, since most linear amp finals can handle this minimum level of back power continuously. Those who find the range too high, however, can easily rectify it by replacing a resistor on the meter box PC board with one of a lower value. Contact Nye for more details on this modification.

#### Performance

#### THE VIRTUE OF REV-MODE ALO

The ability to set a reverse power limit is an excellent idea. This allows the op to safely operate under varying SWR conditions. The next few paragraphs explain why.

Many linear amp manuals give reverse power tolerances only in terms of SWR. Bear in mind, however, that SWR is only a *ratio* of forward power to reverse power. For a given SWR, the lower the forward power, the lower the reverse power. The amp finals, however, don't care a whit about forward power in itself (except when they're forced to generate too much of it). They care only about the value of the reverse power, regardless of the SWR/forward power combination from which it results. In other words, higher SWRs than those stated in the manual are OK, provided the amp is run at sufficiently low forward power.

So what explains the seeming inconclusiveness of the SWR tolerance figure? The authors of the linear amp manual evidently assume the amp user will spend most of his time running the *full legal limit*, and they figure the SWR tolerance based on that. A ham doesn't have to run his amp at full bore, however, and is even encouraged not to do this unnecessarily. Lower-than-maximum forward power levels allow higher-than-manual spec. SWRs.

Let's look, for example, at the linear used for the accompanying review, the Barker & Williamson PT-2500A. The manual states that the operator must not run it over 2:1 SWR. (Earlier 2500 manuals state 1.5:1 SWR.) Assuming this was figured at 1000 W of forward power (which a call to Elmer W3FVT at Barker & Williamson confirmed), I calculated the maximum allowable reverse power in the following five steps:

1) SWR = 
$$\frac{1+x}{1-x}$$
, where  $x = \frac{\text{reflected power}}{\text{forward power}}$ 

Plug in the above SWR value and solve for x through cross multiplications:

$$2 = \frac{1+x}{1-x}, 2-2x = 1+x, 1 = 3x, x = .33$$

For 2:1 SWR, then, the square root of forward over reflected power will always equal .33. Squaring both sides gives:

3) 
$$.33^{2} = \frac{(\text{refl. pwr.})^{2}}{(\text{for. pwr.})^{2}}, \qquad .11 = \frac{\text{refl. pwr.}}{\text{for. pwr.}},$$
4) 
$$forward power (.11) = \text{reverse power}$$

Formula 4) figures the reverse power for a given forward power when the SWR is 2.

I have been using the Monitor at my home station for the past few months with no troubles. It ran the gauntlet during the 73 Magazine St. Pierre and Miquelon (FP/) DXpedition on Memorial Day weekend. Wayne W2NSD, Larry NA5E, and myself operated three 100watt stations from a hotel room, feeding three antennas on the same hotel roof. There I found that when the other ops transmitted, the ALO sense LEDs and the SWR meter flickered and deflected madly. This occurred when we experienced only low-level (S-2) mutual QRM while operating on different bands on our rigs (one IC-761 and two IC-735s).

When we returned from St. Pierre, I called the Nye plant and spoke with Chris Mason, one of the developers of the power meter, about this problem. He explained that this was a result of the type of detection circuit in the RF coupler, and that roughly 1% of those who bought the monitor lived close enough to broadcast stations to experience the same trouble. The meter is simply so sensitive that it is triggered by sufficiently strong incoming RF! The meter, of course, doesn't see any difference between this and reflected power.

Chris suggests that those who live near FM broadcast stations install a low-pass filter in their antenna system. Offending AM broadcasts, however, require replacing R11, a 1k $\Omega$  (see RF Coupler schematic, Figure 1) to a lower value, such as 220 $\Omega$  or even 100 $\Omega$ . This does reduce power meter accuracy at low power, though not dramatically—it is within 5% at 20 watts out.

Plugging in the maximum forward power allowed, 1000 Watts, gives:

(1000 W)(.11) = 110 Watts

This is the maximum safe continuous returned power the B & W PT-2500A finals can accept.

Knowing this figure, it's possible to calculate the maximum allowable SWR for any forward power level, and vice versa. Say a ham can't tune his antenna lower than 2.5:1 SWR at the frequency he wants to use. Figure x for SWR = 2.5, as done in 2)

6) 
$$2.5 = \frac{1+x}{1-x}$$
,  $2.5 - 2.5x = 1 + x$ ,  $1.5 = 3.5x$ ,  $x = .43$ 

By the methods used in 3) and 4):

forward power (.18) = reverse power,

reverse power

Plugging in the maximum allowable reflected power of 110 Watts gives a maximum forward power of:

9) forward power =  $\frac{110}{.18}$  = 611 Watts

Considerably more power than most barefoot rigs! This output is certainly worth keeping the amp in line.

The beauty of being able to set a reverse RF limit to unkey the amplifier is not having to refigure the maximum forward power for each new SWR. Even if the linear amp manual gives the tolerance only in terms of SWR, just go through steps 1)–5) once, to determine the maximum back power the tubes can handle. Then set the calculated ALO limit and crank the drive to the amp until that limit is reached. Trim back the drive slightly, and it's set!

#### Conclusions

2)

5)

The RFM-003 commends itself in all areas. The only concern potential buyers of this unit should have is their RF environment. If they live particularly close to AM broadcast stations, they have to be prepared to do the above modification and lose some meter accuracy. The unmodified unit is so accurate, however, that users shouldn't despair over not being able to get their match completely flat. Even though their previous meter may have shown 1:1 on the same system, the RFM is just showing more the reality of the situation.

Takes the fear out of full power antenna tuners, and the guesswork out of PEP measurement with these two <u>MUST SEE</u> PRODUCTS!!

MB-V-A



Discover this durably built, feature packed MB-V-A Antenna You'll find operating conveniences that make tuner. antenna tuning a snap and value engineered to do the job over wide operating ranges. Compare quality, features and the NYE VIKING TWO YEAR WARRANTY.

# RFM-003



Get correct easy to read measurements of PEP for SSB, AM, and Pulse along with full time completely automatic SWR display with this unique Power Monitor System. Two models to choose from: The RFM-003 for 3KW indication and the RFM-005 for 5KW.

# CHECK THE FEATURES:

\* Pi Network. Low Pass Pi Network tuning 1.8-30 MHz. Heavy duty silver plated continuously variable 1 \* (3) Modes - Peak Average and Peak and Hold with a unique non-drift Sample & Hold Analog inductor with 25:1 vernier dial. 7000 volt variable capacitor and 10,000v switch selected fixed capacitors memory circuit

on output side. Tunes 40-2000 ohm loads. Good harmonic suppression!	* (2) Ranges - Automatically switched power scales to 5 KW.
* Automatic SWR. Hands free metering of SWR. No reset or calibration needed. Separate power meter- 300 or 3000 w f.s. automatically switched. Easy to read 2.5" recessed and back-lighted taut band meters.	* Fully Automatic SWR - Full time meter displays ratios directly without drift.
* Antenna Switch. PUSH-BUTTON antenna switching to (4) antennas (2 coax, single wire and twin	* Built-in ALO - Protect your emplifier tube investment with this fest acting lockout
lead). Coax bypassed on first coax output. We designed this switch to take the power. Rated at 10KV and 20 amps.	* Remote Couplers - Six feet remotes the interchangeable calibrated couplers.
* 3 KW Balun. Trifilar wounnd triple core torroid gives balanced output to twin feeders from 200 to 1000 ohms and unbalanced output down to 20 ohms.	* True RMS Conversion - H.F. couplers use forward biased full wave detection.
* Maximum Power Transfer. Match your transmitter output impedance to almost any antenna system for maximum power transfer. Amplifiers only run at their designed Q when properly matched.	* Rugged Construction - Heavy gauge aluminum construction. Top quality glass epoxy PCB. This meter is built to last.
	* Accuracy - Guaranteed to ± 5% F.S.
<ul> <li>Model Options. MB-IV-A1 includes all MB-V-A features less antenna switch and balun. MB-IV-A2 is identical to MB-IV-A1 with the addition of a triple core balun.</li> </ul>	*Warranty - TWO FULL YEARS -
<ul> <li>* 1.8 MHz. will not tune on some entennes.</li> </ul>	<ul> <li>Added Features - Are switchable reverse power all mode metering - Full status LED Display         <ul> <li>Adjustable ALO is switchable SWR/REFL power - Heavy duty Niced batteries charged by the applied             RF for the field and a charger is supplied for fast charging and backlighting of the taut band             meters for the ham shack.</li> </ul> </li> </ul>

## OTHER NYE VIKING PRODUCTS

Phone Patches - Electronic and Memory Keyers - Squeeze Keys - Straight Keys - Code Practice Sets SWR Wattmeter for the blind - Low Pass Filters - All Band Antenna and more ..... ASK FOR A FREE FULL LINE CATALOG.

## TO ORDER, CALL YOUR FAVORITE DEALER

Amateur Electronic Supply Ham Radio Outlet Henry Radio Madison Electronics EGE R & L Electronics

**Barry Electronics** C-Comm Missouri Radio **Quement Electronics Texas Towers** Ham Station



Wm. M. Nye Co. Inc. 1614 130th Ave N.E. Bellevue, WA. 98005 TEL: (206) 454-4524 FAX: (206) 453-5704

**CIRCLE 353 ON READER SERVICE CARD** 

Number 13 on your Feedback card

# PATENTS ARE UNIQUE

## Protecting Your Brainchild

by W. Max Adams W5PFG

**B** riefly speaking, in Federal (English?) language, "The United States of America to all whom these presents shall come: whereas, there has been presented to the Commissioner of Patents a petition praying for the grant of Letters Patent for an alleged new and useful invention..."

Such are the first words on the red-seal, blue-ribbon, riveted front cover page of my patents, numbers 3657603 and 3814950. This article is not a legal advisory on how to obtain patents, rather it is intended to help you get on the right track when your brainchild is *unique* and you want to obtain a US patent.

Later, the first page continues:

"WHEREAS, upon due examination made, the said claimant(s) is (are) adjudged to be entitled to a patent under the law."

Patents are unique in many ways. A US patent, by law, dictates that it contains a "new and useful" invention belonging to "said claimant(s)." This means that your patent claims were successfully defended and are protected by law from others who may later try to claim, use or sell your invention. The Patent Office may also issue patents to anyone making improvements to previously patented inventions, irrespective of the holder of the original patent. Patents are granted for a term of 17 years (14 years for design patents) and may be extended only by a special act of Congress. After a patent expires, "the patentee loses rights to the invention."

street from the patent office and can save you some leg work."

#### **Dealing With The Law**

Your patent attorney will only tell you your idea "has possibilities!" He will initiate a patent search, with advance payment of his fee, and advise you of his findings, then describe the next steps, and the advance payment for performing the next step.

Recently, I followed my previous footsteps, and called the same number I used in 1971. Naturally, I was not remembered. However, when I referenced my two patent numbers, my lawyer fella found something in his files and referred me to Mr. Oscar Mastin (703-557-3341) at the US Department of Commerce, US Patent and Trademark Office, Office of Public Information, Washington DC 20231. (Direct your questions to: 703-557-4636). Mr. Mastin was very polite. Within 5 days I received a free copy of Basic Facts About Patents, which details what patents are, who may obtain them, and many more useful details to help inventors. The booklet answers most of the fundamental questions about patents. What is a patent? "A grant of a property right by the Government to the inventor ... " What types of patents are there? "The patent laws provides for the granting of patents in three major categories; Utility Patents, Design Patents and Plant Patents (... any new and distinct variety of plant, including cultivated . . . )"

article to inform the public that an application for patent on that article is on file. The law imposes a fine on those who use these terms falsely."

Will the Patent Office offer legal help? "The Patent and Trademark Office cannot assist in preparation of application papers, and strongly advises prospective applicants to engage the services of a patent attorney...The Office will answer an applicant's inquiries about the status of any application, but if you have an attorney or agent, correspondence should be forwarded through them."

What about promoting and marketing your inventions? "The Office cannot assist in development and marketing of an invention...Office has no control over...patent promotion organizations. It is advisable to check...."

Basic Facts About Patents also includes information about patent application, disclosure document program, patent searches, and patent fees. Incidentally, the basic filing fee is \$340 and later, the issue fee is \$560. "These amounts are reduced by 50% when the applicant is a small entity..."

The patenting process is long, tedious, and to some degree expensive. Subsequently, many unique ideas are simply passed along and never recognized under the law.

#### **Creative Minds, Capable Hands**

Patents are the result of a creative mind linked to capable hands. One facet of amateur radio is the solder-burning, mechanicallyconstructive, home-brew ideas of creative individuals. Many are asked, "Why don't you get it patented?" Often they reply, "I think I will!"

Silently, you ask yourself, "How do I get a patent?" You answer, "I don't know, better see me a lawyer fella, maybe. Just maybe he'll shed some light on the procedure." The US Patent and Trademark Office maintains a register of attorneys and agents who have met the legal, scientific, and technical requirements, and who have agreed to uphold a standard of professional conduct.

I was lucky. An acquaintance at work had just received his patent.

"Why not give my patent attorney in Washington a call? He will be glad to help you. That's his business. He is just across the Who may obtain a patent? "Patents are granted only to the true inventor."

When can you obtain a patent? "A valid patent may not be obtained if the invention was in public use or on sale in this country for more than one year prior to the filing of your patent application. Your own use and sale of the invention for more than a year before your application is filed will bar your right to a patent just as effectively as though this use and sale had been done by someone else."

What about ownership and sale of patent rights? "The inventor may sell all or part of his interest in the patent application or patent to anyone by a properly worded assignment."

Is your invention protected in foreign countries? "The United States patent protects your invention only in this country."

How can you obtain copies of previous patents? "Printed copies of any patent, identified by its patent number, may be purchased from the Patent and Trademark Office at a cost of \$1.50 each. NOTE: Prices subject to change."

What does "patent pending" mean? "The terms 'patent pending' and 'patent applied for' are used by a manufacturer or seller of an

#### Alternatives

An "electronic" patent, obtained by a private individual (without any assignment), is a very difficult but ego-satisfying achievement. If you have a unique idea, you may want to encapsulate it in plastic, flood the market, then get to work on another brainchild. Next best, file for a patent, and when it becomes eligible for "Patent Pending," keep it that way (if you can afford to do so). Or obtain a copy of a previously issued patent for \$1.50 that becomes available to the world, as I did. An office full of corporate lawyers and engineers can then blow it full of holes, improve it, simplify it, and leave you with a nice document suitable for framing!

In '72, about one year and \$2000 later (including patent office fees), I finished reading the cover page,

"In testimony whereof, I have hereunto set my hand and caused the seal of the patent office to be affixed at the City of Washington this eighteenth day of April, in the year of our Lord one thousand nine hundred and seventytwo, and the Independence of the United States of America the one hundred and ninety-sixth."

At least I can point to the two frames on the wall and proudly say, "Yes sir, at least mine was the FIRST!"


Do not be discouraged by all the legal terms, paperwork, and patience required. If you have a special idea, burn some solder, and go for it!

Number 14 on your Feedback card

# **Beauty and the Best**

Something old, something new from Vibroplex

Vibroplex 98 Elm Street Portland, ME 04101 Price Class: Original Deluxe: \$85 Brass Racer EK-1: \$115



73 Review by Larry Ledlow, Jr. NASE



hat's this? A few months ago I wrote an editorial espousing a no-code ham license. So what am I doing reviewing keyers? Truth is, I like CW. I've always had a sort of affair with this much-maligned mode. And these two offerings from Vibroplex have made my affair so much the sweeter. A CW crafts-

causes the pendulum to vibrate and to touch the dot contact nearest the adjustable mass. After the required number of dits are completed, the operator releases the paddle, and the pendulum oscillations are damped out. Dit speed increases with the mass moved inwards. Easy, huh? The tricky part comes in making dashes.

7.5V battery (Duracell T-175 equivalent) to power the keyer for a year or more and a hex key to adjust paddle tension and spacing.

The Racer had a number of surprises, not the least of which is the way paddle tension is adjusted. Two brass holders located on the back side of the paddle mount contain tiny magnets, which attract steel crossbars on the paddles. By increasing or decreasing the distance between the magnets and the crossbars, tension decreases or increases accordingly. I like this feature a lot. It sure beats complicated spring and screw adjustments found elsewhere. After reading the keyer instructions, I removed the two retaining screws on the base bottom to expose the EK-1's keyer circuit. The PC board is well laid out and provides easy access to all components, including a socketed IC, should the need arise to repair the keyer. Surprisingly, the battery holder does not have any clear polarity markings, and the instructions stress the importance of observing proper battery polarity. Gee, I wonder how many keyers have smoked because users didn't read the instructions or didn't have them available for reference. Even though a + could easily be added with a marking pen, I don't think buyers should have to worry about things like that, especially considering the EK-1's price. The last surprise was the speed (5-50 wpm) adjustment pot, which is slightly recessed on the right side of the base. Considering the fine overall finish of the Racer, to find a bare 500kΩ plastic potentiometer here is a disappointment. The pot on my Racer is very stiff and difficult to adjust. I would certainly expect a slightly larger knob with smoother action on a keyer in this class.

man with proper and elegant tools from Vibroplex can make beautiful music over the airwaves.

Vibroplex has offered quality "tools" for code craftsmen for almost 100 years. Anyone who has tried to send more than 15 words per minute with a straight key knows the limitations of their fist. Before Curtis brought modern, electronic iambic keying to telegraphers, the Vibroplex "bug" was a standard to which all other high-speed sending keys were compared.

Comparing the Vibroplex Original key and their Brass Racer is a bit like comparing a harpsichord and a modern music synthesizer. They both render sweet tones in the right hands, but the skills needed to manipulate them are different. They probably appeal to different types of people. One thing is certain, though: they both represent some of the finest code keys available today.

The marvelously mechanical Original bug first attracted my attention as an object of historical interest. I carefully unpacked my new bug (serial number 54815) only to be overwhelmed by its sheer beauty and intricate mechanical design. The deluxe model's chrome plating and bright red paddle make it a real standout in today's charcoal gray and black ham shack. After some study, I began to appreciate its mechanical operation: springs, levers, and a vibrating mass. Boy, could I have had some fun with a bug in one of my college physics classes!

Bug operation requires somewhat different skills than those developed with most electronic keyers. Pressing the paddle to the right

Users of iambic keyers are used to having the machine make proper length dashes, or dahs. Not so here. The sender must manually close the dash contact for the proper duration. Many programmable electronic keyers offer this semi-automatic operation mode. Minimum speed with a bug is about 15 words per minute.


Remember Elmer's advice to use wrist and fingers, not arm motions to send clean CW? Forget all that with a bug. Bug operation requires free arm movement for proper operation. Do not grasp the paddle, either. The bug should be operated with thumb and two fingertips spaced wider than the paddle and free, easy arm movements back and forth. Now that's different.

No electronics and just a few electrical contacts to keep clean make the Original bug suitable for any environment. Further, a bug in the right hands not only looks good; it sounds great.

As good as the Original bug is, many CW operators will prefer the Vibroplex Brass Racer. The Racer is an attractive key with a triangular, heavy brushed brass foundation mounted atop a walnut base. Model EK-1 includes a Curtis 8044 IC-based electronic keyer built into its base. The Racer's gold tone and black paddles would look good in any shack.

The EK-1 Racer can be used with any positively or negatively keyed transceiver. (Most tube-type rigs use positive keying.) The data sheet that comes with the keyer gives very clear instructions on proper wiring. Aside from a 1/4-inch phono plug, the EK-1 comes with a


Nonetheless, Vibroplex is still the first name in code. Anyone half serious about CW should have at least one of these beauties in their arsenal. They are, after all, simply the best! 73



5417 Jetview Circle • Tampa, FL 33614 Phone: 813-885-6091 • Telex: 289-237 (NAVL UR)

**CIRCLE 151 ON READER SERVICE CARD** 

# **KEEP IT INSIDE**



- Frequency Range 13 MHz to 30 MHz
- Power Limit 1500 Watts P.E.P.
- · Diameter 39 inches
- Wind Survival 70 + MPH
- Surface Area < .89 Sq. Ft.</li>
- Antenna Finish Heat Shrink Tubing
- Coax Connector PL-259
- Antenna Weight 4 lbs.
- Magnetic Design Maximum Efficiency
- 100% Copper One Piece Construction
- Military Spec Vacuum Variable Capacitor Rated at 35,000 Volts
- HI-Q Harmonic Supression
- All Locations Indoors or Outdoors
- Bi-Directional at 0-20 Degrees TOA
- Omni-Directional at 25-90 Degrees TOA
- High Signal to Noise Ratio
  - Direct Feed 52 OHM Coax SWR < 1.5:1
- No Matching Unit, Pretuned Coax. Ground Screen or Radial System

## WA2VMO A BELIEVER WHEN YOU'RE TOLD YOU CAN'T - THE DMQ-5588 SAYS YOU CAN

OPERATION: Apply power to DMQ-5588 and adjust vacuum variable for lowest SWR.

INSTALLATION: DMQ-5588 inside ground floor apartment brick building 100W.

DX CONTACTS MADE BETWEEN 3/88 TO 5/88: 5Z4 P43 PAO TK9 DJ8 GW0 CP5 YS9 ZS6 J37 ZD8 HP9 WP4 IK4 HK6 GM4 I5 EA5 JH1 C6 HK6 IK2 GD4 PJ2 HP4 CE1 5Z4 5T5 KP4 UT4 SP3 CP3 F9 IK3 N91 UA6, UR2 UP1 YT2 UB5 IV3 EA5 TG9 GJ5 ON7 YU1 VO1 DL6 J73 PY8 TI2 LZ1 PY5 OE4 GIO G4 WP4 KL7

Become a Believer! For more information about this exciting new antenna, call or write DMQ today! Limited time intro offer: \$349.50. + Shipping.

221 Slater Boulevard Staten Island, NY 10305 (718) 979-3505



**CIRCLE 360 ON READER SERVICE CARD** 



"the oldest name in amateur radio"

#### Available in three models:

Original Presentation - 24K gold plated brass plate on a highly polished chrome base with bright chrome top parts. Its silky smooth jeweled movements are the same as those used in fine Swiss watches.

Original Deluxe - Same as the Presentation but without the 24K gold plated brass plate.

Original Standard - A neat, crisp textured finish gray base with bright chrome top parts.

1-800-AMATEUR" See your dealer or write for an illustrated catalog detailing our world famous products to:

## The Vibroplex Company, Inc. 98 Elm Street, Portland, ME 04101



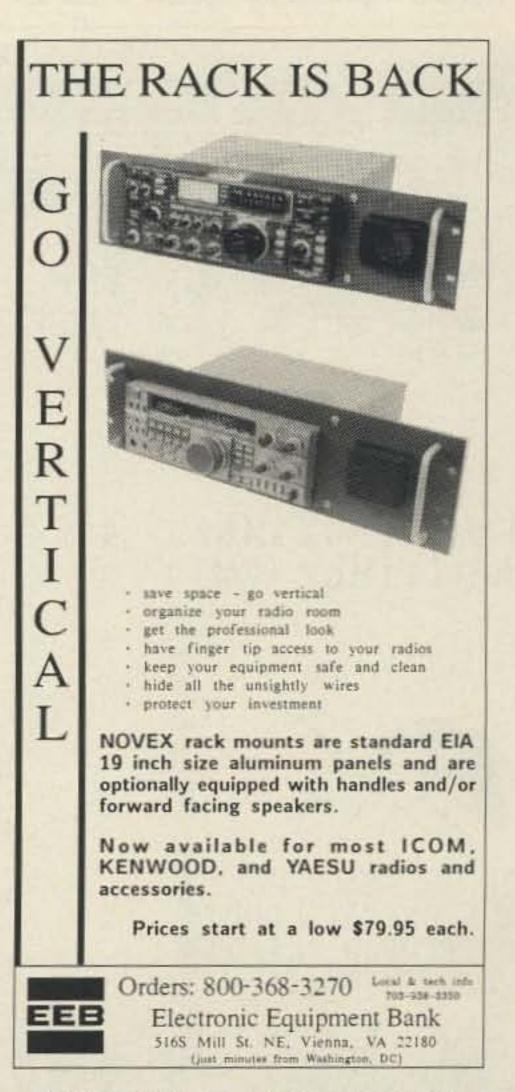
"NOW ORDER

TOLL-FREE

**CIRCLE 361 ON READER SERVICE CARD** 

**Subscription Problems**? **Change of Address?** Our new toll-free number is: 1 - 800 - 525 - 0643Colorado/Foreign Subscribers:

1-303-447-9330



73 Amateur Radio • September, 1988 41

#### Number 15 on your Feedback card

CT-90 Portable Frequency Counter Review Ramsey Electronics, Inc. 2575 Baird Rd., Penfield, N.Y. 14526 Ph: 716-586-3950 Price Class \$170

# 73 Review by Larry R. Antonuk WB9RRT Ramsey CT-90 Review

nly a few years ago, the frequency counter was a relatively exotic instrument. Due to their high cost, counters were found only in broadcast stations, communications shops, and the like. Some fortunate hams actually had access to these hundred-pound marvels-as long as they sneaked into the shop after hours.

Times have changed. Through the miracle of VLSIC semiconductors, manufacturers are now able to produce very small, highly accurate, and easy to use test instruments at prices that are hard to believe.

The Ramsey Electronics CT-90 is just such an instrument. Priced at \$169.95, the CT-90 provides all of the features of the old beige dinosaurs, and then some. The unit measures frequency from 20 Hz to 600 MHz in three overlapping ranges. Gate times of 0.1, 1.0 and 10.0 seconds are available.

The 9-digit, 0.4-inch display has lead-zero blanking and automatic decimal point placement. The CT-90 comes with a temperaturecompensated 1.0 ppm time base, with a 0.1 ppm time base optional. A HOLD button is



The CT-90 Portable Frequency Counter

display for reference. All of these features are packed into a 5.0 x 5.0 x 1.5 inch box and powered by an internal NiCd battery-giving us a total weight of one pound!

Using the CT-90 is simplicity itself. The desired input range (10 MHz, 60 MHz, or 600 MHz) is selected by a front panel switch. Two counter inputs are found on the back of the instrument. One BNC connector is for the 10 provided which lets the operator freeze the and 60 MHz ranges, the other is for the 600

MHz range. Should the user need assistance, the manual gives explicit instructions-even to the point of giving directions for building probes, coupling boxes, and sniffer loops. The collapsible antenna (included) mounts directly to the input connectors. Off-the-air monitoring is adequate for many applications.

The greatest feature of the CT-90 is the NiCd battery pack. The convenience of being able to pick up a frequency counter, unplug it, and carry it around the shop while making measurements cannot be emphasized enough. (Try doing that with that big beige box!)

The CT-90 Portable Frequency Counter is a useful tool in its own right, whether used for adjusting emergency AC generators, setting transmitters on frequency, or for general troubleshooting. The unit will also enhance the value of other test equipment. For instance, using the CT-90 in conjunction with a used or inexpensive signal generator will yield a highly accurate source of RF for receiver repairs.

At only \$169.95, the CT-90 is the ham radio troubleshooter's next logical acquisition after the DVM. 73

THE PX SHACK INC.

(201) 874-6013

ANTENNES

CHINCOTEAGUE ISLAND, JUNE 1988 **DXPEDITION TO GRID FM27** KC2PX/4

4 x 17el 144Mhz 4 x 5el 50Mhz 9el 144Mhz (FM)

VHF & UHF


ANTENNAS

2 x 19el 220Mhz 4 x 21el 432Mhz 4 x 23el 903Mhz 4 x 55el 1296Mhz 4 x 24el 2304Mhz

CONTACT YOUR NEAREST DEALER HAM ACCESSORIES, WESTMINSTER, MD. (301) 876-8064 KJI ELECTRONICS, CEDAR GROVE, N.J. (201) 239-4389 MOUNTAINTOP COMMUNICATIONS, CAMARILLO, CA. DEALER **52 STONEWYCK DRIVE** (805) 482–2807 BELLE MEAD, N.J. 08502 INQUIRES RF ENTERPRISES, MERRIFIELD, MN NVITED (800) 833 - 2482**CIRCLE 29 ON READER SERVICE CARD** 




# RAMSEY ELECTRONICS



#### \$369.95\* INCLUDES 2 HOOK-ON PROBES 20 MHz DUAL TRACE

Features component testing circuit for resistors, capacitors, digital circuits and diodes-TV sync filter-high sensitivity-Zaxis-XY mode-built-in calibrator-5X horizontal magnifier



C 1

#### \$499.95\* **INCLUDES 2 HOOK-ON PROBES 35 MHz DUAL TRACE**

wide frequency bandwidth—optimal sensitivity —delaved triggering sweep—hold off—ALT trigger—single sweep TV sync 5X magnification-XY or XYZ operation-HF/LF noise reduction



NEW COM-3.

#### THE COMMUNICATIONS \$249500\* SERVICE MONITOR THAT WORKS HARDER FOR LESS.

Introducing COM-3... the new service monitor designed by service technicians for service technicians. It works harder for less ... giving you advanced testing capabilities at a very affordable price. FEATURES . Direct entry keyboard with programmable memory Audio & transmitter frequency counter
 LED bar graph frequency/error deviation display • 0.1-10,000 µv output levels • High receive sensitivity, less than 5 µv • 100 KHz to 999.9995 MHz Continuous frequency coverage • Transmit protection, up to 100 watts • CTS tone encoder, 1 KHz and external modulation

## **UNSURPASSED QUALITY • SUITABLE FOR HOBBY, SERVICE & PRODUCTION**

	MODEL	BAND WIDTH	# TRACES	CRT SIZE	VERTICAL SENSITIVITY	MAXIMUM TRIG FREQ	MAXIMUM BANDWIDTH	additional
	2200	20 MHz	[2]	8x10CM	5 mV per div	35 MHz	30 MHz	\$10.00 for each
	3500	35 MHz	[2]	8x10CM	1 mV per div	50 MHz	60 MHz	unit for
1	Street College and	Internet and a land and and	AVENUE DE L'ANNE DE LE		the second s		Concerning the second	shinninn

All include high quality 1:1, 10:1 hook on probes, instruction/service manual with schematic and component layout. 1 year warranty,

## **MINI-100 COUNTER**



CHARGER, NICAD BATTERIES, AC ADAPTER INCLUDED \$119.95

MODEL

**MINI-100** 

CT-78

**CT-90** 

**CT-50** 

## **CT-707 DIGIT 525 MHz**



#### WIRED, INCLUDES AC ADAPTER \$139.95

FREQ RANGE	SENSITIVITY	ACCURACY	DIGITS	RESOLUTION	PRIC
1-500 MHz	Less than 250mv	1 PPM	7	100 Hz, 1 KHz	119.9
20 Hz-550 MHz	< 50mv To 150 MHz	1 PPM	7	1Hz, 10Hz, 100Hz	139.9
10 Hz-600 MHz	< 10mv To 150 MHz < 150mv To 600 MHz	1 PPM	9	0.1Hz, 1Hz, 10Hz	169.9
5 Hz-600 MHz	LESS THAN 25 mv	1 PPM	8	1Hz, 10Hz	189.9
10 Hz 1 25 CHz	< 25 my @ 50 MHz	1 0084	0	0 14+ 14+ 104+	180.0

### CT-90 9 DIGIT 600 MHz



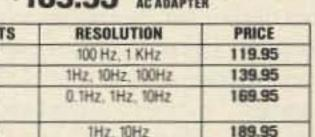
WIRED INCLUDES AC ADAPTER \$169.95

**RAMSEY D-5100** 

AUTORANGING

METER

HANDHELD DIGITAL



## CT-50 8 DIGIT 600 MHz



#### \$189.95 WIRED INCLUDES AC ADAPTER

UALITY TEST GEAR

NCOUNT




#### \$189.95 WIRED INCLUDES AC ADAPTER

## **RAMSEY FREQUENCY COUNTERS**

Ramsey Electronics has been manufacturing electronic ' test gear for over 10 years and is recognized for lab quality products at breakthrough prices. Our frequency counters have features and capabilities of counters costing twice as much.


# CT-1259 DIGIT 1.2 GHz

CT-125	10 Hz-1.25 GHz	< 25mv @ 50 MHz < 15mv @ 500 MHz < 100 mv @ 800 MHz	1 PPM	9	0.1Hz, 1Hz, 10Hz	189.95
CT-90 WITH OV-1 OPTION	10 Hz-600 MHz	< 10mv To 150 MHz < 150mv To 600 MHz	0.1 PPM	9	0.1Hz, 1Hz, 10Hz	229.90





Compact sized reliability and accuracy. This LCD digital multitester easily fits in your pocket, you can take it anywhere. It features full overload protection • 3% digit LCD readout • recessed input jacks · safety probes · diode check function 2000 hours battery life



to allow readings to be logged or referred to before making the next reading. Up to 10 AMP current capability and a continuity function which beeps on zero Ohms.



15 OHZ PRESCRUP

POWER.

.08

\$4995 wired includes AC adapter PR-2 kit \$39.95

**\$69**95 wired PS-2 kit \$49.95

**\$89**95

AC adapter

MasterCard

wired includes

#### The PR-2 is ideal for measuring weak signals from 10 to 1,000 MHz . flat 25 db gain . BNC connectors • great for sniffing RF • ideal receiver/TV preamp

**PR-2 COUNTER PREAMP** 

#### **PS-2 AUDIO MULTIPLIER**

The PS-2 is handy for high resolution audio resolution measurements, multiplies Up in frequency • great for PL tone measurements multiples by 10 or 100
 0.01 Hz resolution & built-in signal preamp/conditioner

### PS-10B 1 GHz PRESCALER

Extends the range of your present counter to 1 GHz • 2 stage preamp • divide by 1000 circuitry . super sensitive (50 mV typical) . BNC connectors • 1 GHz in, 1 MHz out • drives any counter

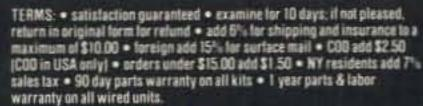
## MINI KITS—EASY TO ASSEMBLE—FUN TO USE—FOR BEGINNERS, STUDENTS AND PROS



## **ACCESSORIES FOR RAMSEY COUNTERS**

Telescopic whip antenna-BNC plug					\$ 8.95
High impedance probe, light loading					
Low pass probe, audio use					
Direct probe, general purpose use	ę,				13.95
Till bail, for CT-70, 90, 125					





RAMSEY ELECTRONICS, INC. 2575 Baird Rd. Penfield, N.Y. 14526

# CHOOSING A QSL CARD

## Which Style and Design Reflects You Best?

## by Jennifer Roe WA60HX

O ne day I said to myself, "Well, it's time again for me to decide which QSL card to buy. Of course, I'd like to design the *ultimate* card which really tells the recipient all about me in just one glance—but no, I think I'd rather have a photo of me at my station. Or maybe a color picture of the green hills of Simi Valley. Gosh, what am I going to do? Possibly this time I'll pick a standard design. Oh, for heaven's sake! There are only 1001 plus "standard designs" to choose from. Now I'm in trouble! Decisions, decisions, decisions. You'd think I was making an investment in a home."

I was determined to tackle this project logically. I picked up 73, QST, World Radio, and CQ, and listed all the QSL card vendors I could find. I dropped a bunch of letters in the mail requesting samples. Most of the samples arrived in the return mail (two to five days, depending on location). The responses were excellent. I laid the samples out on the floor and examined each packet carefully.

#### **Compiling a Shopper's Comparison Table**

The shopper's comparison table which appears was compiled on one contact only. I wrote and requested the samples and based all of the information on the literature and samples I received. It was a challenge to place the information in specific categories. Especially difficult were the terms "standard" and "custom" cards. Some standard cards are completely inflexible, while others have an inflexible design but choices on any or all of the following: paper (color or weight), ink color, report format, and font. Other cards are "standard" in report format and location of design and information, but there is a

#### **KEY FOR TABLES**

- (1) I suggest that you send \$.39 in stamps to help defray the vendors cost of mailing free samples. It is not requested by the vendor.
- (2) The amount is applied to cost of QSL (therefore it is refundable with purchase). In some cases there is an expiration date.
- (3) Shipping and handling included in price. (I assume this means USA delivery only.)
- (4) 3 colors (orange, blue and white).
- (5) Refundable on order over \$20.
- (6) Minimum order \$14.
- (7) ARRL logo at no extra charge.
- (8) Logos included free.
- (9) Extra charge.
- (10) Displayed on sample. No mention in the literature.
- (11) Accepts C.O.D. orders.
- (12) Vendor supplies cuts, logo, font, different stock which makes the "standard card" a design-your own.
- (13) Standard card or sample with a few choices such as font styles, card colors, ink color, stock, etc.
- (14) Grab Bag QSL
  - cus = custom std = standard wks = weeks hrs = hours ? = unsure

choice in the actual design. Oh, help! Design tastes are very individual, so I decided not to

b/w = black and white

			QSL COM	PARISON T	ABLE			
	Brownies' QSLs	Chester QSL Cards	Colorful QSLs	Connor	Constantine	Ebbert Graphics	Gazebo Press	Holiday Graphic
Samples	\$1.00(2)	(1)	1.00(2)	(1)	\$1.00(2)	.50	.50	SASE
Standard	no.(13)	26	5(13)	10(13)	yes(13)	18(13)	yes(13)	yes
Custom Printing	yes	yes	no(?)	yes	no	yes	yes	yes
Custom Artwork	yes	yes	no	no	no	no	no	yes
Photos	no	b/w,color	no	no	no	no	no	no
Other Services	no	no	no	no	no	stamp	no	masters badges, cards
Stock	gloss,	12pt	12pt	90#	(10pt)	(10pt)	semi-	-
	semi-gloss,	cards	king	scott			gloss	
	pearl,	gloss	james	index			high-	
	woodgrain		glossy	(&10pt			gloss	
	(12pt)			gloss)			(10pt)	
Paper Color	5	yes	white	white	yes	white	white	
Ink Color	11	16	4+ rainbow	4	black	4	variety	-
Standard Postcard		A CONTRACTOR	Talloow	ALC ALCON				The last
	ARRL(7)	100(0)	100(0)	ARRL(7)	no	yes(9)	ARRL	1000(9)
Logos Pricing		yes(8) \$33.50/200	yes(9)	L SLIPP Francish 77			\$9.97/100	yes(8)
and a second sec	\$14/100 (3)		\$59.63/250	\$9.85/400	\$8.00/100 (3)	\$19/100		\$12/100
Minimum quantity	100	200 std custom	250	100 gloss 400 matt	100	100	100	100
Delivery	first-in	4-5 wks cus	-		48 hrs	4-6 wks	-	-
	first-out	7-10 day			variety,			
		standard			2 wks single			
Visa/Mastercard	no	yes	no	no	no	no	no	no
Ease of Ordering	2	3+	2+	2	1	2	2-	2-
Type (Font) Styles	A DECK	yes	yes	no	no	yes	no	yes
Written Guarantee	money back	limited			110	limited		yes
Printing Evaluation	Thomey Dack	mineu	8	5	3	6	6	72

judge anything in that area. What I find pleasing might not appeal to others.

The following categories comprise the shopper's comparison table:

Samples: To receive samples, many vendors request the customer to send stamps, money or SASE (self-addressed stamped envelope). I recommend that even if there is no request, include 39 cents in stamps to help defray the vendor's mailing costs.

Standard: Does the vendor have a standard card? I define a standard card as a basically inflexible design. Only personal information (including logos, awards, and affiliations) is changeable. If there were standard cards in the vendor packet, I listed the quantity. If there were flexibilities, such as card or ink color, or font styles, I noted this (13). In some cases no standard cards are offered. However, in my opinion, the samples can be ordered and serve as the standard card.

*Custom Printing:* Does the vendor print cards from the customer's original *cameraready* artwork? (yes/no) Camera-ready is exactly that, the master artwork from which the printer makes the negative for printing. If two-color printing is desired, there are two masters. Anything else is considered a sketch!

*Custom Artwork:* Can the vendor create original artwork from the customer's sketches (ideas), or can the vendor design a card from their own designs—or a combination of the two? (yes/no)

*Photos:* Does the vendor offer photo card printing? Photo cards can be printed in black and white (b/w) or color. Costs of black and white cards vary between \$37.50 and \$77.60 per 1000. Color cards vary between \$189.50 and \$316.37 per 1000. Read the ven-

dor's suggestions on how to choose a photo.

Other Services: Does the vendor offer services and products in addition to QSL card printing? Examples of other services are envelope printing (env), eyeball QSL cards (cards), and rubber stamps (stamp). "Variety" refers to a number of services or products.

Stock: The paper stock available for printing the QSL cards. This can be very confusing because the standards are changing. The thickness value may be given in points (12pt is heavy, 8pt is lightweight), or in pounds (110# is heavier than 90#). The information in parenthesis () has been supplied by a local printer, not the vendor.

Paper Color: The number of colors available. White is counted as a color. If colors are evident in either samples or in the literature, but not specifically listed, "yes" appears in the table.

Ink Color: The number of colors available. Black is counted as a color. If colors are evident in either the samples or in the literature, but not specifically listed, "yes" appears in the table.

Standard Postcard: Does the card meet the new US Postal Service regulations for a postcard? (yes/-) "Yes" means that the vendor has specified that their cards meet this requirement. If not stated in the literature, a dash (-) appears in the table. This is not to infer that the vendor's cards cannot be mailed as a postcard. If you are concerned about this, check with the vendor.

Logos: Does the vendor offer a logos?

logo and more. Costs for logos vary. In some instances the ARRL logo is free. When I could not find any logos mentioned or see one on the sample, "no" appears in the table. This is not to imply that the vendor doesn't have any logos available. I just didn't see any. Check this one out carefully.

*Pricing:* The lowest price quoted in the literature. Where there is a choice, such as \$9.75 for 100 or \$15 for 300, I reported the minimum amount of \$9.75, not the best deal (100 for \$5 with a minimum purchase of 300). The cost of shipping and handling is not included in the minimum cost unless noted with (3). Shipping costs vary with the distance of the vendor to the customer.

Minimum Quantity: This is the minimum quantity which can be ordered. It may vary by design, paper stock, or custom requirement.

Delivery: This is the delivery time quoted on the literature (assuming delivery in the USA). A few vendors do not quote a delivery time. Others state that their delivery time can be sped up with a rush charge added to the price. The method of delivery generally is mail or UPS.

Method of Payment: Does the vendor accept Visa or Mastercard orders? (yes/no) If the table says "no" the only method of payment is check or money order. Never send cash. With the exception of Raum's, none of the vendors will accept C.O.D. orders.

Ease of Ordering: (1 = poor, 2 = average, 3 = excellent) This is my judgment call. I based it on the clarity and presentation of ordering information, the existence of an order blank and return envelope, and the completeness of the order blank and/or price sheet.

ARRL, other logos and emblems, and awards may be offered by the vendor. Where I found a reference only to the ARRL logo, ARRL appears in the table. "Yes" means the ARRL

Type (Font) Styles: Are there different

	KW Litho	Little	Mac's	Marv	The	QSL's	Raum's
		Print	Shack	Mahre	Olde	by	
		Shop		Mahre&	Press	W4MPY	
				Sons			
Samples	2 stamps	(1)	\$1(2)	SASE	.50	(1)	\$1(5)
Standard	no(13)	28	12	no(12)	6(13)	7(13)	26(13)
Custom Printing	yes	yes	yes	yes	yes	yes	yes
Custom Artwork	yes	no(?)	no	yes	no	yes	no
Photos	b/w,color	no	no	no	no	b/w	b/w
Other Services	no	no	по	cards	cards	cards	no
Stock	12pt .	high	(8pt)	pearl	gloss	vellum	glossy
	glossy	gloss		florescent	matt	bristol	(10pt)
	matt	(8pt)		high	(various)	or	
	florsecent			gloss		semi-	
	woodgrain			(10pt)		gloss	
	lightweight					(110# & 10pt)	
Paper Color	yes	white	white&tri-color	-	8	3	yes
			(4)				
Ink Color	any	3	black	variety	7	3	yes
Standard Postcard	4	yes	yes	yes			
.ogos	ARRL(7)	ARRL(7)	ARRL(7)	yes(8)	ARRL(10)	yes	yes(8)
Pricing	\$34.73/	\$20/	\$8.95/100	\$29/	\$4.50/100	\$17.95/	\$11.25/
	200(3)	100(3)		100(3)		500	100(3)
Minimum quantity	200	100	100	100	100	500	100
Delivery	3-4 wks	10 working	3 wks	10 working	none	10-15	4-6wks cus
		days		days		working	3 wks std
		n som finn filler di		THE DUT D. NOT		days	
Visa/Mastercard	no	no	no	по	no	yes	no(11)
Ease of Ordering	2	2-	2+	2-	2-	3	-1
Type (Font) Styles	yes	no	no	yes	yes	yes	no
Written Guarantee		-	-		12	money back	
Printing Evaluation	8+	6	6	6	4	5	7

styles of typeface (fonts)? (yes/no) This is for "customizing" standard cards or creating custom cards. "Yes" means that the literature mentions or shows samples of different font styles. I did not consider the card samples in this instance.

Written Guarantee: The vendor's literature may mention a specific guarantee. "Money Back" means that the customer must be satisfied or the cards will be reprinted or money will be refunded. "Limited" is limited to errors made by the vendor and may be restricted to reprinting the order. Not mentioning a guarantee does not suggest that the vendor won't assume liability for his errors. A reliable vendor (and I must assume that all these are) should guarantee against vendor errors, misspellings, and typos. However, incorrect information on merchandise due to customer error is not covered. I recommend that orders be typed or very carefully printed. Have another person proofread the order to verify that it is readable. Be especially careful of the letters OQDVUMGJ.

Printing Evaluation: (A 1-10 scale with 1 being bad, 5 average, and 10 superior) I am not a printer. Therefore I asked a professional printer (not in competition with the QSL card vendors) to help me judge just the printing jobs. The design and layout were not considered. The evaluation was based only on the overall difficulty level of the printing task and the execution of the task itself.

#### Decisions, Decisions, Decisions!

General usage (one card for everything). Special occasion card (the "show" card). DX card (Lightweight for minimum mailing costs. The county information should be on the card and spell out the state).

4. Standard card, custom card, or photo card?

Standard cards are generally cheapest. Photo cards tend to be the most expensive.

5. What weight of card stock do you want? Lightweight cards are cheaper to send and less expensive to print, but the heavier weight cards are less fragile.

6. Glossy or matt finish?

7. Do you want the report on the face of the card or on the back?

8. What associations are going to be listed on the card (ARRL, other national organizations, clubs, or awards)?

9. Do you want the equipment printed on the card?

#### Keep it Simple

QSL cards are as individual as the hams sending them. A good rule of thumb is to keep it simple. The less busy the design, the more aesthetically pleasing to the eye.

Rather than wait for the ultimate original QSL design, I recommend that the first timer pick an inexpensive, lightweight, standarddesign QSL card. It gets you going quickly with minimum expense, and later the cards can serve as backup cards or DX cards. Also, you can better evaluate your needs after usage.

Be aware of hidden expenses, such as cus-

ment of the vendor and choose the logos you want displayed very carefully. Consider picking a vendor close to your location (less mailing costs). You might be able to save on state tax on an out-of-state vendor, but if they are too far away, the cost of shipping and handling may outweigh the tax savings.

Once you have decided precisely what you want, I suggest that you submit a letter to the vendor requesting them to quote a price and delivery date on that particular design. Include a sample card (if applicable) or the artwork (either a sketch or camera-ready), specifically noting the ink colors, font types, paper color and/or weight, report format, and the quantity. You can request a quote on various quantities (i.e., 100, 250, 500, 1000) to ascertain the best deal for your budget. This gives both you and the vendor an opportunity to review the order to be sure the price is agreeable. (Retain a copy of the letter for your records.) Do not assume anything, ask questions! If you choose a custom card or photo card, seek out the vendor's opinion on your design and/or photo. They can give you a clue as to whether your choice will achieve the results you desire. There's nothing worse than getting stuck with 1,000 QSL cards you're unhappy with.

Take a few minutes to ponder the above questions and check the comparison table for the QSL vendors that most suit your individual needs. Don't contact just one vendor, shop around.

Check other sources of QSL cards, such as the local club or ham radio store. In my area we have a local ham who prints the club card. A nearby store offers several "standard" QSLs. Get to know what's happening locally.

There are many decisions to make before contacting a vendor:

- 1 How many cards do you need?
- a. How many do you send out each month? (Get a minimum of one year's supply.)
- 2. How much can you spend?
- 3. Purpose of card?

tom designs, special paper, two- and threecolor runs, and additional lines of text. Logos and shipping and handling costs can also boost the basic card price. Be alert. To save money, pick a standard design, standard paper, and one ink. Stay within the line allot-

Which card did I choose? I'm not telling. If you want to know, catch me on the air sometime. Do you QSL??? 73

	Ray Evans K7HLR	Rusprint	Samcards	Sandollar Press	Shell Printing	Bud Smith (QSL Samples)	M.Smith VE7FI Hobby Print	WB4BPD QSL's (Gus Browning)
Samples	.50c	SASE	.25c	SASE	(1)	\$1(2)	\$1(2)	(1)
Standard	no(12)	10(13)	7(13)	6	5(13)	8(13)	8	no(13)(14)
Custom Printing	no	по	no	no	no	yes	yes	yes
Custom Artwork	no	no	no	nó	no	yes	no	yes
Photos	no	no	no	no	no	no	no	b/w
Other Services	по	variety	env stamp	stamp	no	no	по	по
Stock	glossy	glossy	glossy	semi-	vellum	matt	(various)	matt
	crystallon	(10pt)	matt	gloss	bristol	glossy		semi-gloss
	calypso (10pt)		(10pt)	(10pt)	(110#)	(Various)		(110#)
Paper Color	4	standard with design	white	white	4	2	yes	by request
Ink Color	3	3	9	black	3	3	2	by request
Standard Postcard		-	- 70. 14 6.4		-	a second and		-
Logos	yes(8)	ARRL(7)	yes(7)	-	ARRL(7)	yes(8)	-	yes(8)
Pricing	\$25/	\$24.95/100	\$15/	\$20.50/	\$8/100	\$14/	\$30/	\$17.50/100
	100 (3)		100 (3)	200 (3)	(3)	100 (3)	250 (3)	
Minimum quantity	100	100	100	200	100	100	250	100
Delivery	Prompt	1-4wks	first-in first-out	3wks	2wks	2-3wks	2-3wks	3-4days
Visa/Mastercard	no	yes	по	no	yes(6)	no	no	no
Ease of Ordering	1+	3	2+	2+	3	2-	1	2-
Type (Font) Styles	yes	no	no	no	no	no	no	no
Written Guarantee	-	money back	-	-	- 12 N. H.	-		
Printing Evaluation	6	8	7	7	6+	5	4	4

## WE SHIP WORLDWIDE WORLD WIDE AMATEUR RADIO SINCE 1950 Your one source for all Radio Equipment!

Antennas

Cushcraft

Hy-Gain Hustler

KLM

METZ

Modey

TONNA

Mini-Products

MODUBLOX

MULTIBAND FT-23/73/33/727R



May We Help You With the Best in Commercial and Amateur Radios? Lew W2BIE, Toni, Kitty WA2BAP, and Jan KB2RV. SEE You Sept. 18-LIMARC, Westbury, NY.



TS440S/AT, R-5000, R-2000, TS-940 S/AT TM 221A/421A, TM-2570A/50A/30A, TR-751A, Kenwood Service Repair, TM-721A, TS-711/811A TM3530A, TH205AT, TH215A, TM-621A, TM-321A, TS140S, TS680S.

Budwig ANT. Products NEL-TECH DVK-100 Digital Voice Keyer FLUKE 77 Multimeter Media Mentors-

Amateur Radio Course \$99.95

VoCom/Mirage/Alinco Tokyo Hy-Power/TE SYSTEMS Amplifiers &

KITTY SAYS: WE ARE NOW OPEN 7 DAYS A WEEK. Saturday & Sunday 10 to 5 P.M.

FT-767GX, FT-757GXII, FT-311 RM,

FRG-8800, FT-736, FRG-9600, FT-211/

Monday-Friday 9 to 6:30 PM Thurs. to 8 PM Come to Barry's for the best buys in town.



ICOM

IC2AT/12AT

**ONV Safety** belts-in stock

**ICOM** IC-R71A, 751A, 781, 28A/H, 38A, 48A, Micro2/4, R-7000, IC-761, IC-375A, 275A/H, 3210A, 475A/

For the best buys in town call:

212-925-7000

Los Precios Mas Bajos en

14076 1-93

Nueva York ....



H, 735, IC-900, IC-228H

CES Simplex Autopatch 510 SA Will Patch FM Transceiver To Your Telephone Great For Telephone Calls From Mobile To Base Simple To Use. 510SA/510SAII

PRIVATE PATCH IV. Duplex 8000

NYE MBV-A 3 Kilowatt Tuner

Private Patien III




YAESU

FT-2/1/709R/H

711RH, FT-2700RH, FT 212/712RH. Landmobile HTs ICOM: U16, H16, V100, U400 YAESU: FTH 2005/2007 ICO2AT-32AT UNIDEN, REGENCY, KING, TAD MARINE ICOM: M5, M55, M700

AVIATION ICOM: A20 H.T





MAIL ALL ORDERS TO: BARRY ELECTRONICS CORP., 512 BROADWAY, NEW YORK CITY, NY 10012 (FOUR BLOCKS NORTH OF CANAL ST.)

#### LARGEST STOCKING HAM DEALER **New York City's** COMPLETE REPAIR LAB ON PREMISES

## "Aqui Se Habla Espanol"

### **BARRY INTERNATIONAL TELEX 12-7670** MERCHANDISE TAKEN ON CONSIGNMENT FOR TOP PRICES

Monday-Friday 9 A.M. to 6:30 P.M. Thursday to 8 P.M. Saturday & Sunday 10 A.M. to 5 P.M. (Free Parking) AUTHORIZED DISTS. MCKAY DYMEK FOR SHORTWAVE ANTENNAS & RECEIVERS. IRT/LEX-"Spring St. Station" Subways: BMT."Prince St. Station" IND-"F" Train-Bwy, Station"

Bus: Broadway #6 to Spring St. Path-9th St./6th Ave. Station.

Commercial Equipment Stocked: ICOM, MAXON, Midland, Standard, Wilson, Yaesu. We serve municipalities, businesses. Civil Defense, etc. Portables, mobiles, bases, repeaters ....

Wanted: Full time Technicians

We Stock: AEA, ARRL, Alpha, Ameco, Antenna Specialists, Astatic, Astron, B & K, B & W, Bencher, Bird, Butternut, CDE, CES, Communications Spec., Connectors, Cushcraft, Daiwa, Digimax, Drake, Eimac, HeilSound, Henry, Hustler (Newtronics), Hy-Gain, Icom, KLM, Kantronics, Larsen, MJF, J.W. Miller, Mirage, Newtronics, Nye Viking, Palomar, RF Products, Radio Amateur Callbook, Saxton, Shure, Telex, Tempo, Ten-Tec, Tokyo Hi Power, Trionyx TUBES, W2AU, Waber, Wilson, Yaesu Ham and Commercial Radios, Vocom, Vibroplex, Curtis, Tri-Ex, Wacom Duplexers, Repeaters, Phelps Dodge, Fanon Intercoms, Scanners, Crystals, Radio Publications,

WE NOW STOCK COMMERCIAL COMMUNICATIONS SYSTEMS HAM DEALER INQUIRES INVITED PHONE IN YOUR ORDER & BE REIMBURSED

**COMMERCIAL RADIOS stocked & serviced on premises.** Amateur Radio Courses Given On Our Premises, Call Export Orders Shipped Immediately. TELEX 12-7670

ALL SALES FINAL

# THE "CREWAT 22"

## Set to fight AIDS on the Air

by Joseph J. Fairclough WB2JKJ

ike Miller N4JPG is not an AIDS sufferer, though he does have AIDS, but an AIDS fighter. Mike is a charter member of "The Classroom Net" which meets daily on 7.238 MHz at 7AM eastern standard time. Using the theme of ham radio, its purpose is to promote education and a better life for young people. Mike contracted the disease several years ago after receiving factor 8, which facilitates the clotting of blood, for mild hemophilia. At that time, unlike now, donated blood was not routinely checked for AIDS.

What is important to Mike is educating people about AIDS and dispelling the many myths surrounding it . . . enter WB2JKJ, the Crew at the radio club of Junior High School 22 on Manhattan's lower east side, and the Classroom Net.

as we like to say, "at the core of the Big Apple." At "the core," the Big Apple has its problems, but it also has its possibilities for a better life for the youngsters involved in ham radio in the classroom-with education through communication.

Our unique program at 22 is designed to promote learning among youngsters that have not been academically successful. However, one must survive to learn.

For years, kids going through the program have known Mike on the air, and have heard stories about his trips as a sea captain to far off places. Many have even spoken to him while he was at sea. They know that he supports the program with both friendship and finances, and that their friend now has this disease that everyone can talk about, but with different answers to the same urgent questions. What to do? Get 30 or 35 kids together at a time, and have a real question and answer period on the air. That's right, smack on 7.238. The "Crew" know and trust Mike. They open up and get right answers to real questions, and at the same time educate those listening on their ham or shortwave radios. Let the kids ask anything and everything in their own language. We opened the session up to friends and community members not in the program, but brought in by the "Crew"

for this special event. Ham radio is on the scene at the time of disaster, and truly, the alarming spread of AIDS through this one New York community is a disaster of monumental proportions.

It sounds like a great idea, a life saving idea, and a wonderful use of ham radio-but will it work? After the first 67 eighth and ninth graders had their first session with N4JPG in early March '88, we knew we had something. Every type of question you could imagine, from how, to why, to where, all in the language of the street, was skillfully handled by Captain Mike. The unanimous comment from the kids was "At last we got somebody that knows the real answers!" Those answers will keep coming. Joe Fairclough WB2JKJ, originator of "Education thru Communication," and Mike Miller N4JPG are now planning for the Fall '88 term. We want to reach all 200 plus that learn via ham radio at 22, and also bring in the other schools around the country that work with our group. We want to go into Loisada and meet with kids younger and older than the "Crew" and introduce them to ham radio, then to N4JPG and the message he has to deliver. Ham radio has saved many lives over the years, and hopefully we can use it now to educate and save many more. 73

For those unfamiliar with the Big Apple: the lower east side of Manhattan Island is a conglomeration of tiny streets, larger boulevards, teeming multi-story housing projects, and tenements left over from the turn of the century. Surrounded by areas of unreal wealth, Loisada or alphabet city, as it is called by its residents, is home to some of the poorest inhabitants of the city. It also has the second highest concentration of AIDS cases in the nation.

Junior High 22 is in the midst of all this, or



Photo A. Mike Miller N4JPG, operating from his shack in Oriental, North Carolina. He is fielding questions put to him about AIDS from the "Crew at 22."



Photo B. Kathy, sixteen and in the eighth grade, asks Mike a question about AIDS-something she "Always wanted to know but didn't know who to ask!"

#### Number 18 on your Feedback card

MFJ Enterprises, Inc. PO Box 494 Mississippi State, MS 39762 1-800-647-1800

Retail Price: \$29.95

# The MFJ Gray Line DX Advantage

re you a big gun DXer, or just a little pistol A like me? With my barefoot rig and fourband vertical antenna in the backyard I need every available "advantage" to work any DX. How about you?

73 Review by Phil Nowak

Did you stop by the MFJ booth this year at Dayton? They were demonstrating a new product for the DXer who owns an IBM PC or compatible. Unfortunately, I missed it at Dayton. Quite by chance, however, I met "Mr. MFJ," Martin F. Jue, at this year's consumer electronics show. This review is a result of that chance encounter.

#### Handy

The MFJ Gray Line DX Advantage is a handy little program for the IBM PC and its clones. When the program arrived in the mail, I couldn't wait to try it out. It's really easy to use. Turn on your computer, bring up your version of DOS, and select an open drive. (It's the A drive on my machine.) Insert the MFJ disk and type the command TERMINAT. That's enough to get you going. A map of the world appears on your screen. If you own a vintage PC like mine, it takes a few seconds. On a 386 machine it comes right up. The first thing you notice is the light and dark areas on the map. When daylight is longest in the midwest, the light area resembles a bell. During the short days in December, the dark area resembles a bell. Right now, during the summer, the line separating the light and dark areas resembles a sine wave. As the seasons change, so does the shape of the curve. Clever program. The light area represents that part of the earth where the sun is shining, while the dark area represents night. The line or edge between day and night is called the gray line. Astronomers refer to this line as the terminator. According to the 1987 ARRL Radio Amateur's Handbook, "Propagation along the gray line is very efficient." You can see the gray line worldwide at a glance while running the DX Advantage. If you dig around a bit in the handbook, you'll find that this applies to the lower bands such as 160 meter, 80 meter, and 40 meter.

Time. The map will display UTC as 2030 hours and my local time as 1530 hours, the time difference between Chicago and Greenwich, England.

There are two ways to get the local time for your city to line up with the time displayed on the map. The first way is to lie to your computer. Set its clock to UTC and everything will line up. The second way is to change the parameter file to select your time zone. I'll discuss this method later.

Don't like to wait? There's an accelerator mode that speeds up the process. Just hit the F9 function key. Each change in the display represents a six-minute real time change. The time associated with each city will increase by six minutes every time a new gray line is calculated. You can increase or decrease the interval by pressing either the plus or minus key, respectively. The interval range is from pause to one week. I kept pushing the plus key until every change represented one week in real time. It was fascinating. The display went from summer to winter in just a couple of minutes. It gave me the feeling I could tinker with time and the solar system. Move over, Dr. Who.

I use Wordstar and open TERMINAT.PAR as a non-document file. This tells the wordprocessor not to add any extra text control characters. You can tell which options the program will use because they are enclosed by "<" and ">". (Less than and greater than signs.) For example, when your program arrives, the selected time will look like TIME 0>. Remove these signs from around TIME 0 and place them around your time zone. I placed them around TIME CENTRAL to make TIME CEN-TRAL>. This causes your map display to function in real time for your location. It's better than lying to your computer.

Use the same technique to select a city. If your home QTH doesn't appear on the map, just look up its latitude and longitude and add it to the list of cities. Remember to enclose it with the less than  $(\langle \rangle)$  and greater than (>)symbols.

The DX Advantage also runs in a "pop-up" mode. Both Wordstar and the DX Advantage are resident in memory as I type this review. When I press the ALT key and the T key at the same time, the map appears on the screen. The ESC key returns to Wordstar or whatever else is running. I tried loading Wordstar first, but that didn't work. When I loaded the DX Advantage first, then Wordstar, everything worked as advertised. The manual does caution you about using the program in a pop-up mode. It may not work with everything that way.

#### **Feature Packed**

This program has lots of interesting features. You can just let it run in real time, which it gets from the clock in your computer. You can sit there and watch the time change minute by minute while you work DX. You may notice your local time is incorrect. MFJ sends the program out with the local time set to Universal Coordinated Time (UTC) which may not match your local time. An example will illustrate this. I live in Chicago and start running this program at 2030 hours Central Standard

The function keys act as toggles. Press to start, press again to stop. Another interesting feature is the position of the sun. Function key F8 toggles it on and off. I discovered that the sun only gets as far north as Key West, Florida on the longest day of the year. This means the sun was directly overhead on June 20 at noon in Key West. After that it starts its southward journey for the rest of the year.

#### **Files and Maps**

The DX Advantage comes with three different world maps. The default map is a file named LANDMASS.MAP. This map works best in all graphic modes. The program supports the CGA, EGA, and HERCULES modes. The CGA mode has some limitations, such as lower resolution. The TIMEZONE.MAP shows all twenty-four world time zones. The LAT-LONG.MAP shows latitude and longitude worldwide. These maps lose something in the CGA mode.

Each map can show a combination of up to 24 cities, zones, and areas. A zone is a time zone with a label attached to it, such as the central time zone. An area is an ocean such as the Pacific. You can actually customize what you want to appear on your map display.

The TERMINAT.PAR is an ASCII file containing all the goodies the TERMINAT.EXE program uses. You can make changes to this file using a wordprocessing program. You can even change the starting and ending dates for daylight savings time. CAUTION! Make sure you make a backup copy of the MFJ disk before making any changes.

The manual is well written and easy to understand. After you play with the program a few minutes, the manual will make a lot of sense.

#### School Tool

While the program was written for hams, it's also a fine educational tool. In a school science class, kids could see directly why days are short in winter and long in summer. Looking at the position of the sun on the map display, even very young children can understand why it's cold in winter and warm in summer. More inquisitive young minds might wonder why communication is better along the terminator. What more could you ask of a simple product? It lets the OM work that gray line DX while it teaches his kids about the real world.

Thank you, Mr. M.F.J. for sending me this product for review. I found it entertaining, useful, and educational. You can order the DX Advantage from your favorite ham store or direct from MFJ Enterprises at the above address.

Hmmm, I stayed up pretty late writing this review. Time to check the DX Advantage. Look at that, a gray line from my house to Tokyo! Konbanwa. 73

73 Amateur Radio • September, 1988 49



430/50	MHz CONVE	RTER
RXC431		20dB 99
WILAM TECHN WILAM TECHN		NICS INC.
(3	315) 769-8334	
(: ci	Line and the second second	DER SERVICE CAR
(i c Mor Unive	315) 769-8334 IRCLE 319 ON REAL	re! -7000
(i c Mor Unive	nitor Mo	re! -7000 ERMINAL
(i ci Mor Unive COMMUNI	TSALM TSALM *Baudot	re! -7000 ERMINAL *Sitor A
(3 cm Mor Unive COMMUNI *CW *Sitor B *ASCII Low	TDM-Moore *ASCII High	re! -7000 ERMINAL *Sitor A *FDM *Literal
(3 Contractions) (3 Con	TDM-Moore	re! -7000 ERMINAL *Sitor A *FDM *Literal *Databit

5-1000 MHz PREAMPLIFIERS

G

11

22

20

13dB

NF

3dB

4

4

3

WLA21M

WLA22M

WLA23M

WLA24M

P(1dB) \$

57

61

87

109

8dBm

12

12

18



CIRCLE 348 ON READER SERVICE CARD



## R-7000 Widespan Panadaptor

Panadaptor especially designed for the R-7000 receiver. For use with a standard scope. Variable span width from 1 to 10 Mhz.

## **KENWOOD TS940 OWNERS**

Grand Junction, CO 81504

(303) 434-9405

Assembled & Tested

CIRCLE 306 ON READER SERVICE CARD

VISA

Are you frustrated tuning in SSB & CW signals because of the too fast main tuning rate of 10 Khz/revolution???

Try the NEW Copyrighted Giehl Electronics Software Kit!!

#### Features:

- Main tuning rate of 2 Khz/revolution LSB, USB, CW & FSK
- Main tuning rate of 20 Khz/revolution AM & FM
- Tuning rate automatically increases when the knob speed exceeds 2 turns per second to make the long

QSY's fast

Split dot CW problems solved

Easy to install (simply remove the old IC chip from its

socket and plug in the new Giehl Electronics IC chip). •Complete instructions

Send check or money order for \$25 to:

### Giehl Electronics P.O. Box 18335, Cincinnati, Ohio 45218

NEW! MORSE TITOR,

## **Made Easy & Fun**

Introducing the most Comprehensive and Easyto-Use code course available today! —MORSE TUTOR is available for IBM PC, XT, AT, PS/2 and compatibles.

## FEATURING!

- ★ 1-100 word/minute code speeds
- Standard or Farnsworth modes
- Adjustable code frequency
- Over 1 Billion possible random QSOs
- \* Letter, number, and punct. mark coverage
- Self calibrating/menu driven design
- \* Display text—while listening or after copying

To Upgrade or learn CW, Send check or M.O. for \$19.95 + \$2 S&H to:



**CIRCLE 339 ON READER SERVICE CARD** 

50 73 Amateur Radio • September, 1988

This military-grade surveillance decoder offers the ultimate in sophistication and performance for the serious teletype listener. No computer required. Too many features to list here. Write for complete technical specifications. From

\$999.00 net. Huge 70 Page SWL Catalog Available for \$1 Refundable

Universal Radio 1280 Aida Drive Dept. 73 Reynoldsburg, OH 43068 Toll Free: 800 431-3939 In Ohio: 614 866-4267

## **HF MOBILE ANTENNA BOOK**

EXPLORE 40 YEARS OF MOBILEERING IN THIS 116 PAGE COMPENDIUM

This book will help anyone, novice or expert, put together an efficient, top-notch HF mobile installation.

Everyone thinking about installing a mobile transceiver from 10m FM to 100 w SSB should read this book.

- Learn about the fascinating history of HF radio from 1948 to today.
- ★ Read about early receivers that were fix-tuned converters fed into auto broadcast receivers.
- Hear about the introduction of the Gonset super-G
- Explore discussions on safe power installation, coil homebrewing and multiband antennas.

Send \$10 shipping & handling included to:

DON JOHNSON W6AAQ Box 595, Esparto, CA 95627 CA res. add 6% sales tax

CIRCLE 359 ON READER SERVICE CARD

Uncover unknown elusive signals. Complete with all cables, & 90 day warranty. \$349.95 Shipped. Pa. res. add 6%.

## **GTI Electronics**

RD 1 BOX 272 Lehighton, Pa. 18235 717-386-4032

**CIRCLE 326 ON READER SERVICE CARD** 

#### Discover CAROLINA WINDOM 80-10M High performance Use transmatch **Proven Results** \$70 Beam? 132' overall Matching XFMR Passport To a world Line Isolator Vert Radiator Of new ideas And exceptional Coax fed HF wire antennas Assembled \$69.95 Rugged new baluns Full range of HF, VHF mobile antennas, ducks, wire, coax, parts, line, accessories. SEE WHAT WE'RE DOING NOW! Contact Jim, W4THU-free discount catalog Send \$1 for catalog by 1st Class mail. Box 6159, Portsmouth, VA 23703 (Dealer Inquiries Welcome) 804-484-0140 **CAROLINA WINDOM** SEE THE REVIEW IN JUNE '88 WORLD RADIO MAGAZINE. Enthusiastic users say it's the best wire antenna. Outperforms wire antennas previously used. Knock-you-socks-off performance on 80-10. A \$70 beam? If you hear one, you'll want one. Made with pride by the RADIO WORKS in VA/USA


**CIRCLE 150 ON READER SERVICE CARD** 

# SELECT 5 BOOKS





1740P \$10.00



1259 \$12.95







# PACKET RADIO HANDBOOK

for only \$3.95 (values to \$126.70) and get a Free Gift!



1487P \$11.95

Reference Guide

Manufacturers

Publications

**CIRCLE 128 ON READER SERVICE CARD** 

to Electronics

Cost Advesti

# RANSMITTE 2701P \$17.95







1367P \$17.95




1665P \$19.95



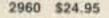
2792 \$21.95

## Electronics projects . . . ideas . . . the latest technology all at up to 50% off publishers' prices

Membership Benefits • Big Savings. In addition to this introductory offer, you keep saving substantially with members' prices of up to 50% off the publishers' prices. . Bonus Books. Starting immediately, you will be eligible for our Bonus Book Plan, with savings of up to 80% off publishers' prices. • Club News Bulletins. 14 times per year you will receive the Book Club News, describing all the current selections-mains, alternates, extras-plus bonus offers and special sales, with hundreds of titles to choose from. . Automatic Order. If you want the Main Selection, do nothing and it will be sent to you automatically. If you prefer another selection, or no book at all, simply indicate your choice on the reply form provided. As a member, you agree to purchase at least 3 books within the next 12 months and may resign at any time thereafter. . Ironclad No-Risk Guarantee. If not satisfied with your books, return them within 10 days without obligation! . Exceptional Quality. All books are quality publishers' editions especially selected by our Editorial Board.











ASERS

and the second

2905 \$19.95

10.421418

MICROWAVE

OVEN

1482P \$15.95



2861 \$14.95



2865 \$21.95



1667P \$14.95 HOME ELECTRONICS FIX-IT BOOK

2883 \$25.95

1594 \$18.95

1988 ELECTRONICS BOOK CLUB\*, Blue Ridge Summit, PA 17294-0810

## FREE when you join!

**Reference Guide to Electronics** Manufacturers' Publications

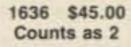
A time- and money-saving list of product literature from all the major electronics suppliers. (a \$6.95 value!)

ELECTRONICS BOOK CLUB

Blue Ridge Summit, PA 17294-0810

Please accept my membership in the Electronics Book Club® and send the 5 volumes listed below, plus my FREE copy of Reference Guide to Electronics Manufacturers' Publications (2683P), billing me \$3.95 plus shipping and handling charges. If not satisfied, I may return the books within ten days without obligation and have my membership canceled. I agree to purchase at least 3 books at regular Club prices (plus shipping and handling) during the next 12 months and may resign any time thereafter.

Name		
Address		
City	and the second s	
State/Zip	Phone	
Signature		
must remit in U.S. currency. 1	oreign applicants will receive special order This order subject to acceptance by the E guired for all new members under 18 years of ag	Electronics Book Club®
	mbers are followed by a "P" for paperback.	STAR-988






CET

COMMUNICATIONS

EXAM BOOK



2655P \$16.95




2910 \$24.95

25 FUN-TO-BUILD

LEARNING ELECTRONICS

2839P \$7.95

141510



2925 \$15.95

2653P \$12.95

#### Continued from page 61

they have to interest all amateurs, so that's no block to anything I might want to broadcast. There isn't anything I might be able to say on the air that won't interest some amateur somewhereright?

But let's say that RAIN takes this League attack seriously. The solution to their problem is ultra simple-all they have to do is stop "broadcasting." Note, I said nothing about their stopping transmissions. No such thing.

No, you can say just about anything you want on the air-except you can't play music (and you can even send that legally if you do it the way I say)-and not have a worry in the world about the FCC monitors getting their (and your) bowels in an uproar. Easy-instead of making it a one-way transmission, just have a shill so you'll have a two-way contact. Then you can read the toady endless bulletins, with no proscriptions-no worry about how related to amateur radio the stuff is. Duck soup.

I seriously doubt that the FCC monitors check the ham bands anymore. The FCC seems to wish we'd go away, so they don't want to waste money upsetting us over anything as trivial as a world ham broadcasting network. Heck, with some repeaters sounding worse than anything I've ever heard on CB in my life, I know the FCC is out to lunch. The next step might be for the League to get their OBS chaps to set up camp on the RAIN frequencies-a return to the old repeater war days mindset. Yes, I know about the intentional interference prohibition. I also know there isn't a DX operator who doesn't knowingly violate that rule virtually every day he operates, so don't bleeding-heart me with that weak oar. Has the League met its match this time? This confrontation at Dayton could be the straw which will spark a frenzy of organization by RAIN, ending up with America having two (2) national organizations. Unless the spark burns the straw, of course. Should I sit up here in New Hampshire fanning the flameslet you and him fight? Or should I throw some cold water to separate the combatants? Should I try to take this seriously? I'm pretty adaptable, but I don't think I could manage that wild a swing.

League's W1AW and OBS system up and going, but they don't have a magazine. You can't make it go for long without a magazine. Ask the old NARC boys, if any are still around.

#### NARC

The National Amateur Radio Council was formed soon after WWII by the phone ops to fight the League's iron-fisted opposition to expanding the phone bands. CW Forever was the League cry. Hmmm, where have I heard that before? Can't remember, but it was somewhere.

The NARC grew rapidly and crushed the League opposition, achieving its aims-the expansion of the phone bands. The 80 m and 20 m phone bands were doubled. 40 m phone was opened. The League fumed, helplessly. But once their goals were won, the NARC faded away. I wish someone would write the history of NARC. I don't recall it ever being published. It sure didn't get into QST, I

vaunted information age now, so accumulating data is all the rage. I've catered to this penchant with the Truly Exhaustive Index to 73. This, for the first time, makes it easy to find virtually anything published in 73 quickly and simply.

What I think is really needed is on-the-air bulletin boards. It would make it possible for any amateur to instantly access any wanted information. I'm thinking in terms of contest rules, contest results, hamfest details (like who's speaking, how much the flea market costs, ticket prices, hours), FCC rule filing dates and details, DXpedition operating times, frequencies, QSL managers, commercial and foreign intruders in our ham bands for us to monitor and complain about, satellite schedules, repeater lists, etc.

The problem with any service like this is that it costs a bundle to get the information togetherplus the cost of the equipment to handle it. Since one can't charge for an over-the-air ham service.

## "If we depend on it being done voluntarily,

ly works, I'd like some details.

The RAIN approach, from that standpoint, is a good one. No emergency system is worth anything unless it's in common everyday use. When an emergency does occur, we'll all know where to tune in, and when (if our clocks are still running), if they establish a standrd frequencies and time for broadcasts. There's a whopping earthquake scheduled for California. When it hits, where will you tune for information?

We know of one other inevitable disaster which is coming-a terrorist nuclear bomb in Manhattan. That could, like the California earthquake, come at any time and we're as helpless in preventing it. So we should get as prepared as we can. I admit that the prospect of a bunch of retired old hams grabbing their walkers to try to cope with these emergencies isn't confidence-inspiring.

So, with at least four amateur radio broadcasting networks already in action, should we get the FCC to put a lid on this? Shall we let it proliferate until we have to set aside a sub-band for ham news services?

I don't want to suggest anything which will rile the League HQ chaps or my fellow League members. Hey, I'm looking forward to getting my 50-year pin this year! I sure don't want to screw that one up. You won't find a stronger League supporter than me-not even among the petrified minds of some directors. Shouldn't I get something more than a little lapel pin after fifty years? American Express just sent me a huge coffee table book in honor of my thirty-year membership. I keep watching their ads to see if I'm going to turn up there as an unknown card holder from 1958. Not yet. Maybe I'm not unknown enough.

RAIN has a very major problem. I suspect it's a fatal weakness. They have their version of the

## it's unlikely to be done well or to continue for long."

guarantee you that.

Other than for entertainment, what information might realistically be broadcast over an amateur radio network? Well, most ham news isn't of time value, so there's no practical reason for rushing it onto the air. Most news can wait for the ham magazines. But, yes, there are some timely new items which it makes sense to broadcast.

Much of the news in the Westlink Report-\$22.50/yr (26X) by first class mail, 28221 Stanley Ct, Canyon Country CA 91351is of time value. This information is broadcast by cooperating amateurs via repeaters in virtually every locality in America. It covers late-breaking FCC news, DXpeditions, propagation reports, satellite news, hamfests, and etc.

Another good source is the W5YI Report-\$23/yr (24X) Box 565101, Dallas TX 75356-5101. W5YI also runs a huge VEC network, which is driving the League crazy.

Of course we're getting into the

there's no one to pay the tab. If we depend on it being done voluntarily, it's unlikely to be done well or to continue for long. Catch 22. Besides, the chap with the deep pockets needed to fund such a project would undoubtedly drop dead of shock when vigorously attacked by the League, blowing the whole deal.

Yes, when there's an emergency, an amateur radio broadcasting service could be of great benefit. It might save us from the officious self-appointed hams with Haig complexes who tend to try and take over, usually screwing things up worse than if they shut up.

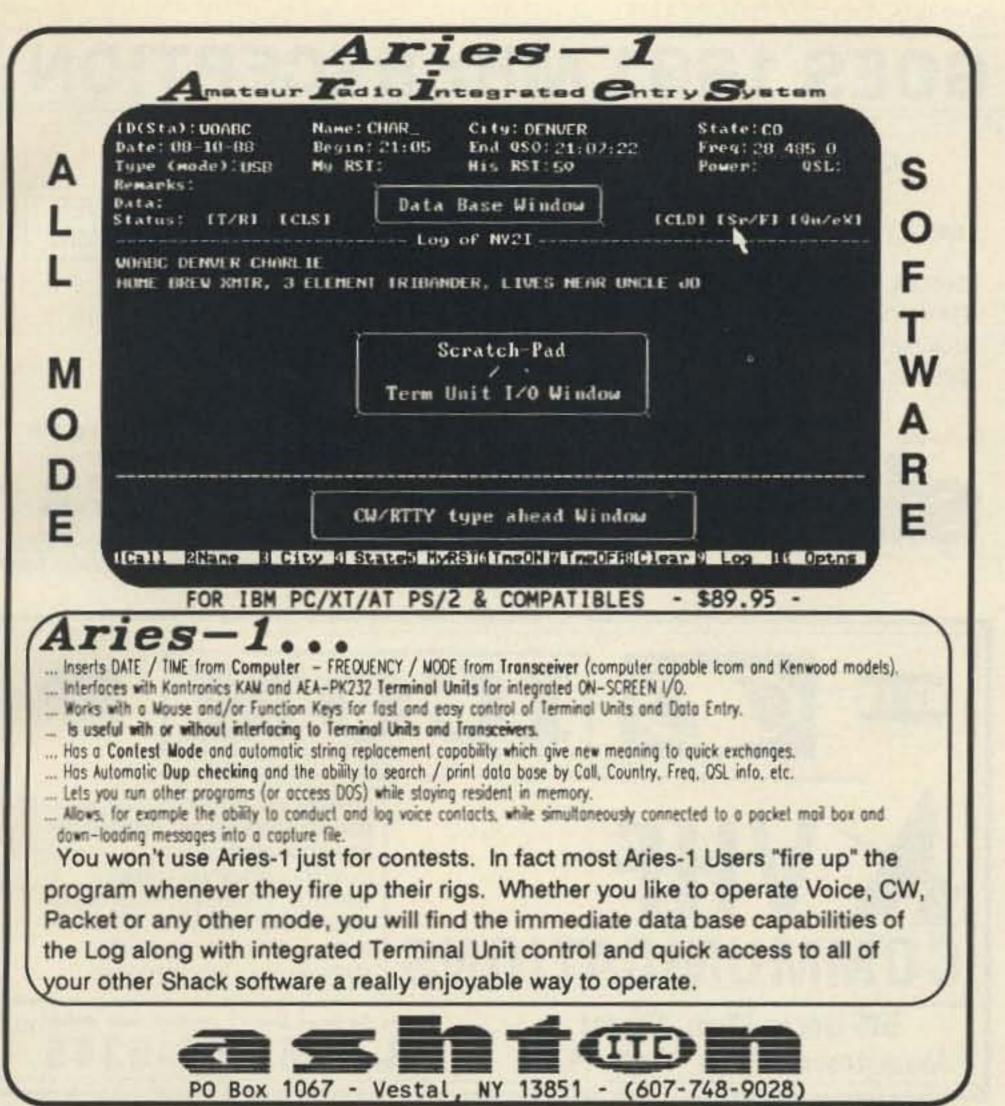
It would be nice if the League could get an emergency organization set up which works. Now I admit that I'm out of touchheck, I only get on the air a few hours a week, and I only read four other ham magazines and the two ham reports, so there may be a secret emergency network out there ready to spring into action when a hurricane, earthquake or Amtrak crash happens. If there is such, and it honest-

#### **FCC Rules**

Now, about the FCC rules. Let's not mess with them. If we try to favor one group or another with new rules, we'll end up with even more restrictive rules. Who knows, we could get as regulated as France, which is even worse than the USSR, when it comes to that.

You think about this ham broadcasting business for a while and then this fall I'll run an opinion poll to see what you think. Listen to the broadcasts. Let me know about any regular broadcasts or relays of broadcasts in your area so I can make a list. 73

52 73 Amateur Radio · September, 1988



# ALL BAND ANTENNAS MULTI BAND TRAP ANTENNAS

TRAP DIPOLES           Model Bands         Traps         Length         Price           D-42         10/15/20/40         2         55'         \$64.95           D-52         10/15/20/40/80         2         105'         \$9.95           D-56         10/15/20/40/80         6         82'         114.95           D-68         10/15/20/40/80         8         146'         149.95           D-68         10/15/20/40         1         28'         49.95           VS-51         10/15/20/40/80         2         49'         64.95           VS-52         10/15/20/40/80         3         42'         74.95           VS-64         10/15/20/40/80         3         42'         74.95           VS-64         10/15/20/40/80/160         4         73'         94.95           *Can be used without radials         *Permanent or Portable Use         *           *Can be used without radials         *Permanent or Portable Use         *           ALL TRAP ANTENNAS are Ready to use - Factory assembled - Commercial Quality-Handle full power - Comes complete with: Deluxe Traps, Deluxe center connector, 14         pa Stranded CopperWeld ant. wire and End Insulators. Automatic Band Switching - Unter usually nover required - For all Transmitters, Receivers & Transceivers - For all class amateurs - One feed			-	-		-0	-
D-42         10/15/20/40         2         55         \$64.95           D-52         10/15/20/40/80         2         105'         69.95           D-56         10/15/20/40/80         6         82'         114.95           D-68         10/15/20/40/80/160         8         146'         149.95           D-68         10/15/20/40/80/160         8         146'         149.95           VS-41         10/15/20/40/80         2         49'         64.95           VS-52         10/15/20/40/80         2         49'         64.95           VS-53         10/15/20/40/80         3         42'         74.95           VS-64         10/15/20/40/80/160         4         73'#''         94.95           'Can be used without radials         *Permanent or Portable Use           *Can be used without radials         *Permanent or Portable Use           ALL TRAP ANTENNAS are Ready to use - Factory assembled - Commercial Quality-Handle full power - Comes complete with: Deluxe Traps, Deluxe center connector, 14           ga Stranded CopperWeld ant. wire and End Insulators. Automatic Band Switching - Immer usually never required - For all Transmitters, Receivers & Transceivers - For all class amateurs - One feedline works all bands - Instructions included - 10 day money back guarantee!           SINGLE BAND DIPOLES (Kit form):	TRAP	DIPOLES		~			
D-42         10/15/20/40         2         55'         \$64.95           D-52         10/15/20/40/80         2         105'         69.95           D-56         10/15/20/40/80/160         6         82'         114.95           D-68         10/15/20/40/80/160         8         146'         149.95           D-68         10/15/20/40/80/160         8         146'         149.95           TRAP VERTICALS-"SLOPERS":*         VS-41         10/15/20/40/80         2         49'         64.95           VS-52         10/15/20/40/80         2         49'         64.95         55'         VS-53         10/15/20/40/80         3         42'         74.95         55'         VS-64         10/15/20/40/80/160         4         73'#'         94.95           VS-64         10/15/20/40/80/160         4         73'#'         94.95         5'           VS-64         10/15/20/40/80/160         4         73'#'         94.95           *Can be used without radials         "Permanent or Portable Use         *           ALL TRAP ANTENNAS are Ready to use - Factory assembled - Commercial Quality-Handle full power - Comes complete with: Deluxe Traps, Deluxe center connector, 14 ga Stranded Copper/Weld ant. wire and End Insultators. Automatic Band Switching - Inner usually never required - For all Transmitter	Model	Bands		Traps	Length	Price	
D-52         10/15/20/40/80         2         105'         69.95           D-56         10/15/20/40/80/160         6         82'         114.95           D-68         10/15/20/40/80/160         8         146'         149.95           D-68         10/15/20/40/80/160         8         146'         149.95           VS-41         10/15/20/40         1         28'         49.95           VS-52         10/15/20/40/80         2         49'         64.95           VS-53         10/15/20/40/80         3         42'         74.95           VS-64         10/15/20/40/80         3         42'         74.95           VS-64         10/15/20/40/80/160         4         73''''         94.95           *Can be used without radials         *Permanent or Portable Use         *Can be used without radials         *Permanent or Portable Use           ALL TRAP ANTENNAS are Ready to use - Factory assembled - Commercial Quality - Handle full power - Comes complete with: Deluxe Traps, Deluxe center connector, 14           ga Stranded CopperWeld ant. wire and End Insulators. Automatic Band Switching - Tuner usually neiver required - For all Transmitters, Receivers & Transceivers - For all class amateurs - One feedline works all bands - Instructions included - 10 day money back guarantee!           SINGLE BAND DIPOLES         (Kit form): <t< td=""><td>D-42</td><td>10/15/20/40</td><td></td><td></td><td></td><td>\$64.95</td><td>1110</td></t<>	D-42	10/15/20/40				\$64.95	1110
D-56         10/15/20/40/80/160         6         82'         114.95           D-68         10/15/20/40/80/160         8         146'         149.95           TRAP VERTICALS-"SLOPERS":*         49.95         49.95           VS-41         10/15/20/40         1         28'         49.95           VS-52         10/15/20/40/80         2         49'         64.95           VS-53         10/15/20/40/80         3         42'         74.95           VS-64         10/15/20/40/80         4         73'*         94.95           VS-64         10/15/20/40/80         4         73'*         94.95           VS-64         10/15/20/40/80         4         73'*         94.95           VS-64         10/15/20/40/80/160         4         73'*         94.95           *Can be used without radials         "Permanent or Portable Use         *           *Can be used without radials         "Permanent or Portable Use         *           ALL TRAP ANTENNAS are Ready to use - Factory assembled - Commercial Quality-Handle full power - Comes complete with: Deluxe Traps, Deluxe center connector, 14         ga Stranded CopperWeld ant. wire and End Insulators. Automatic Band Switching - Tuner usually never required. For all Transmitters, Receivers & Transceivers - For all class amateurs - One feedline works all bands - Instructions include	D-52	10/15/20/40/80	)	2	105'		
D-68         10/15/20/40/80/160         8         146'         149.95           TRAP VERTICALS-"SLOPERS":         VS-41         10/15/20/40         1         28'         49.95           VS-52         10/15/20/40/80         2         49'         64.95         VS-53         10/15/20/40/80         3         42'         74.95           VS-64         10/15/20/40/80         3         42'         74.95         VS-64         10/15/20/40/80/160         4         73''         94.95           *Can be used without radials         *Permanent or Portable Use         *         *         *         49.95         94.95         10/15/20/40/80/160         4         73'''         94.95         10/15/20/40/80/160         4         73'''         94.95         10/15/20/40/80/160         4         73'''         94.95         10/15/20/40/80/160         4         73'''         94.95         10/15/20/40/80/160         4         73'''         94.95         10/15/20/40/80/160         4         73'''         94.95         10/15/20/40/80/160         10/16/13/160         10/16/14/160         10/16/14/160         10/16/14/160         10/16/14/160         10/16/14/160         10/16/14/160         10/16/14/160         10/16/14/160         10/16/160         10/16/160         10/16/160         10/	O TRACES			6	82'		711
VS-41       10/15/20/40       1       28'       49.95         VS-52       10/15/20/40/80       2       49'       64.95         VS-53       10/15/20/40/80       3       42'       74.95         VS-64       10/15/20/40/80/160       4       73'       94.95         *Can be used without radials       *Permanent or Portable Use         *Can be used without radials       *Permanent or Portable Use         ALL TRAP ANTENNAS are Ready to use - Factory assembled - Commercial Quality-Handle full power - Comes complete with: Deluxe Traps, Deluxe center connector, 14 ga Stranded CopperWeld ant, wire and End Insulators. Automatic Band Switching - Tuner usually never required - For all Transmitters, Receivers & Transceivers - For all class amateurs - One feedline works all bands - Instructions included - 10 day money back guarantee!         SINGLE BAND DIPOLES (Kit form):         Model       Band       Length       Price         D-10       10       16       \$17.95         D-15       15       22'       18.95         D-20       20       33'       19.95         D-40       40       66'       22.95         D-80       80/75       130'       25.95	D-68		1	8	146'		
VS-52       10/15/20/40/80       2       49'       64.95         VS-53       10/15/20/40/80       3       42'       74.95         VS-64       10/15/20/40/80/160       4       73'''       94.95         *Can be used without radials       *Permanent or Portable Use         *Can be used without radials       *Permanent or Portable Use         ALL TRAP ANTENNAS are Ready to use - Factory assembled - Commercial Quality-Handle full power - Comes complete with: Deluxe Traps, Deluxe center connector, 14 ga Stranded CopperWeld ant. wire and End Insulators. Automatic Band Switching - Tuner usually never required - For all Transmitters, Receivers & Transceivers - For all class amateurs - One feedline works all bands - Instructions included - 10 day money back guarantee!         SINGLE BAND DIPOLES       (Kit form):         Model       Band       Length       Price         D-10       10       16       \$17.95         D-15       15       22'       18.95         D-20       20       33'       19.95         D-40       40       66'       22.95         D-80       80/75       130'       25.95	TRAP	VERTICALS-"S	LOPER	S":*		6	
VS-53 10/15/20/40/80 3 42 74.95 VS-64 10/15/20/40/80/160 4 73 4 94.95 *Can be used without radials *Feedline can be buried if desired *Permanent or Portable Use ALL TRAP ANTENNAS are Ready to use - Factory assembled - Commercial Quality- Handle full power - Comes complete with: Deluxe Traps, Deluxe center connector, 14 ga Stranded CopperWeld ant. wire and End Insulators. Automatic Band Switching - Tuner usually never required - For all Transmitters, Receivers & Transceivers - For all class amateurs - One feedline works all bands - Instructions included - 10 day money back guarantee! SINGLE BAND DIPOLES (Kit form): Model Band Length Price D-10 10 16 \$17.95 D-15 15 22 18.95 D-20 20 33 19.95 D-40 40 66 22.95 D-40 40 66 22.95 D-40 80/75 130' 25.95	VS-41	10/15/20/40		1	28'	49.95	- 11
VS-53 10/15/20/40/80 3 42 74.95 VS-64 10/15/20/40/80/160 4 73 3 94.95 *Can be used without radials *Feedline can be buried if desired *Permanent or Portable Use ALL TRAP ANTENNAS are Ready to use - Factory assembled - Commercial Quality- Handle full power - Comes complete with: Deluxe Traps, Deluxe center connector, 14 ga Stranded CopperWeld ant. wire and End Insulators. Automatic Band Switching - Tuner usually never required - For all Transmitters, Receivers & Transceivers - For all class amateurs - One feedline works all bands - Instructions included - 10 day money back guarantee! SINGLE BAND DIPOLES (Kit form): Model Band Length Price D-10 10 16 \$17.95 D-15 15 22' 18.95 D-20 20 33' 19.95 D-40 40 66' 22.95 D-40 40 66' 22.95 D-40 80/75 130' 25.95	VS-52	10/15/20/40/80	1	2	49'	64.95	
VS-64 10/15/20/40/80/160 4 73 94.95 *Can be used without radials *Feedline can be buried if desired *Permanent or Portable Use ALL TRAP ANTENNAS are Ready to use - Factory assembled - Commercial Quality- Handle full power - Comes complete with: Deluxe Traps, Deluxe center connector, 14 ga Stranded CopperWeld ant. wire and End Insulators. Automatic Band Switching - <u>Tuner usually never required</u> - For all Transmitters, Receivers & Transceivers - For all class amateurs - One feedline works all bands - Instructions included - 10 day money back guarantee! SINGLE BAND DIPOLES (Kit form): <u>Model Band Length Price</u> D-10 10 16 \$17.95 D-15 15 22' 18.95 D-20 20 33' 19.95 D-40 40 66' 22.95 D-80 80/75 130' 25.95	VS-53	10/15/20/40/80	)		42 /	74.95	
*Feedline can be buried if desired *Permanent or Portable Use ALL TRAP ANTENNAS are Ready to use - Factory assembled - Commercial Quality - Handle full power - Comes complete with: Deluxe Traps, Deluxe center connector, 14 ga Stranded CopperWeld ant. wire and End Insulators. Automatic Band Switching - <u>Tuner usually never required</u> - For all Transmitters, Receivers & Transceivers - For all class amateurs - One feedline works all bands - Instructions included - 10 day money back guarantee! SINGLE BAND DIPOLES (Kit form): <u>Model Band Length Price</u> D-10 10 16' \$17.95 D-15 15 22' 18.95 D-20 20 33' 19.95 D-40 40 66' 22.95 D-40 80/75 130' 25.95	VS-64	10/15/20/40/80	/160	4	73 H		1.
Model         Band         Length         Price           D-10         10         16'         \$17.95           D-15         15         22'         18.95           D-20         20         33'         19.95           D-40         40         66'         22.95           D-80         80/75         130'         25.95	ALL TRU Handle ga Strar Tuner un class an	AP ANTENNAS are full power - Comes ided CopperWeld a sually never require nateurs - One feedli	Ready to complete ant. wire d For all	o use - Fa with: Del and End I Transmit	ctory assemble uxe Traps, Deli Insulators. Auto tters, Receivers	d - Commercia uxe center con omatic Band S & Transceive	witching - rs - For all
D-10         10         16'         \$17.95           D-15         15         22'         18.95           D-20         20         33'         19.95           D-40         40         66'         22.95           D-80         80/75         130'         25.95	SING	LE BAND	DIPC	LES	(Kit for	m):	
D-10         10         16'         \$17.95           D-15         15         22'         18.95           D-20         20         33'         19.95           D-40         40         66'         22.95           D-80         80/75         130'         25.95		Model	Band		Length	Price	
D-20 20 33 19.95 D-40 40 66 22.95 D-80 80/75 130 25.95		D-10	10			\$17.95	
D-40 40 66 22.95 D-80 80/75 130 25.95		General States and Sta					
D-80 80/75 130' 25.95					and the second sec		
		2 TO 10 TO 1					
		D-80 8	160		130' 260'	25.95	

includes assembly instructions, Deluxe center connector, 14ga Stranded CopperWeid Antenna wire and End insulators.

Any single band, or Trap antenna with "Pro-Balun" instead of Deluxe Center Connector; Add \$8.00 to antenna price.

#### COAX CABLE: (includes PL-259 connector on each end)

Туре	Length	With antenna purchase	Separately
<b>RG-58</b>	50'	\$8.00	\$11.95
<b>RG-58</b>	90'	12.00	16.95
RG-8	50'	20.00	25.95
RG-8	100'	33.00	39.95

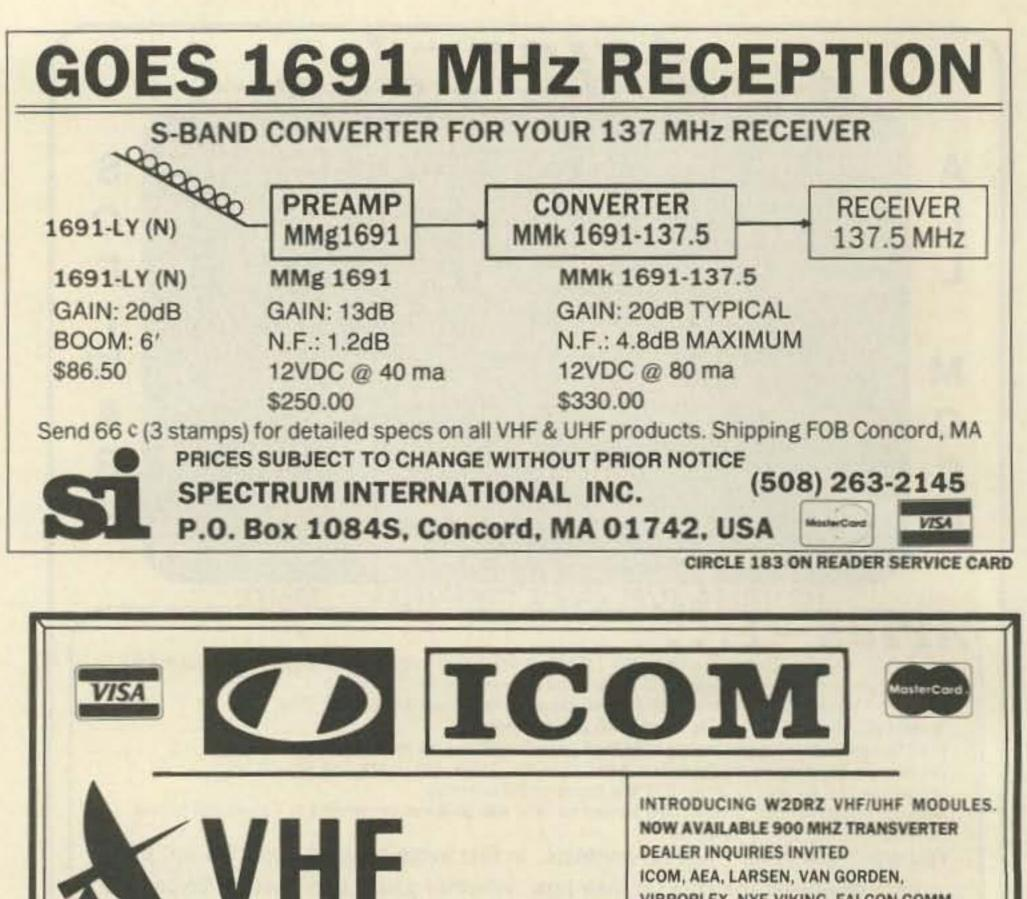
ALL BAND-LIMITED SPACE ANTENNA Only 70 feet overall length CIRCLE 338 ON READER SERVICE CARL Works ALL Bands 160 thru 10 Meters Sealed, weatherproof lightweight short- Perfect for ALL classes of Amateurs eners ublize NO rust terminals Install as Flat-top, Sloper, Perfect match for your Antenna Tuner with balanced line output Inverted "V", or almost any configuration Shorteners provide full 135 feet Handles Full Power Works with all transmitters, tranceivers, electrical length; with only 70 feet - Heathkit physical length receivers, etc. Completely Factory assembled—Ready
 Utilizes Heavy 14 guage stranded CopperClad (CopperWeid) antenna to Install-NO adjustments necessary CATALOG INCLUDES 100 feet of 450Ω Feedline wire, (30% copper; 70% high-strength steel) NO rust, Will not stretch like copper Feedline can be shortened Heathkit Model AS-2 \$49.95 (U.S. Postpaid) DELUXE CENTER CONNECTOR NO RUST Brass Terminals Featuring superior quality electronic prod- NO Jumper Wires Used NO Soldering ucts in kit and assembled form. Innovative Built-in Lightning Arrestor With SO-239 Receptacle home products, test instruments, self- Handles Full Power study electronics courses. Challenging Completely Sealed & Weatherproof CE-1 and educational kits for first-time as well Easy Element Adjustments \$8.95 Commercial Quality as seasoned builders. Quality ready-touse electronic products for homeowners, "PRO-BALUN" PB-1 sports enthusiasts and professionals. \$17.95 1:1 For Dipoles, Beams & Slopers Handles Full legal power All from Heath Company, a leader in the Broadband 3 to 35 Mhz. changing electronics market. Lightweight, Sealed & Weatherproof Deluxe connectors require NO soldering NO jumper wires Minimizes coax & harmonic radiation Send NOW for your FREE Heathkit Catalog. **DELUXE ANTENNA TRAPS:** Completely Sealed & weatherproof - Solid brass terminals - Handles Full Send to: 1 1/4" Diameter Power - NO jumpers - NO Soldering. Heath Company, Dept. 011-672 Instructions included. Benton Harbor, Michigan 49022 For 4-band Dipole Ant. 40/20/15/10 \$38.00/pr. 108 full-color For 5-band Dipole Ant. pages packed with 80/40/20/15/10 the latest in high \$38.00/pr. Name quality electronic products SEE YOUR DEALER, OR ORDER DIRECT FROM FACTORY. Address All orders shipped US Postpaid. VISA / MC - give card #, Exp. date, Signature City Heathkit SPI-RO MANUFACTURING, INC. Heath Dept 105, P.O. Box 1538 State Zip Company Hendersonville, NC 28793 A subsidiary of Zenith Electronics Corporation CL-792 Dealer Inquiries Invited

**CIRCLE 134 ON READER SERVICE CARD** 

73 Amateur Radio • September, 1988 53



CIRCLE 336 ON READER SERVICE CARD



ICOM, AEA, LARSEN, VAN GORDEN, VIBROPLEX, NYE-VIKING, FALCON COMM, LEADING EDGE, ARRL PUBLICATIONS, KAGLO, HAMTRONICS, PROWRITER, ELEPHANT DISKS, DEBCO, TRIONYX

Western New York's finest ... amateur radio dealer !

PH.(716)664-6345

CIRCLE 298 ON READER SERVICE CARD

The XP-706-US Multiband

## In the final analysis quality is less expensive

The unique design of the XP-706-US antenna system gives you MONOBAND PER-FORMANCE in a Multiband beam. The antenna USES NO TRAPS of loading coils that rob power and limit bandwidth. Sommer Antennas use the FULL surface area of the elements on ALL bands.

Our commitment to use only the finest materials insures that your investment will last for years. Our system uses a Double rectangular boom, CAST aluminum element mounting brackets, all stainless hardware and a high power balun.

Monoband performance on a Multiband beam is yours when you move up to Sommer, the last beam you'll have to buy. We believe Sommer is your best antenna value when compared to the construction and performance of other multi and monoband antenna systems.

H.J. Theller Corp. P.O. Box 5369 Spartanburg, SC 29304 (803) 576-5566



**CIRCLE 270 ON READER SERVICE CARD** 

WEATHERFAX ---> PC

UNICATIONS

915 North Main Street

Jamestown, New York 14701



Receive & Transmit AM/FM Radio Faxcimile View Satellite Image on Graphic Display Zoom and Pan Around Image Print to Epson (IBM) Compatible Printer Works with Hercules, CGA, EGA Monitors Plug In Board for IBM PC or Compatible

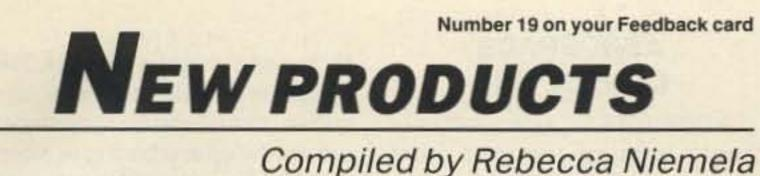
# \$599.00


COMPUMAX

26 W. Boylston St. W. Boylston, MA 01583 (617) 835-2722

**CIRCLE 80 ON READER SERVICE CARD** 

54 73 Amateur Radio • September, 1988






## PRODUCT OF THE MONTH DATAK CORPORATION

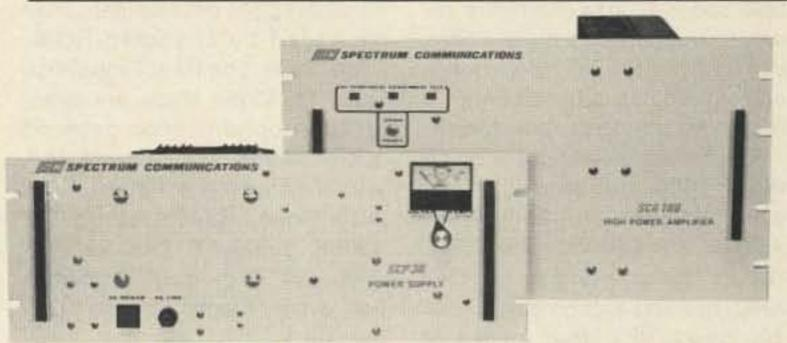
Direct Etch™ from Datak allows the use to try different circuit layouts without changing the master art or refabricating. To make a circuit, patterns and donuts are first rubbed down with a ball point or spoon burnisher. Connecting traces are cut to length and transferred. The final circuit is spray or tank-etched in any standard etchant. The resist is removed by soaking the board in mineral spirits, then rubbing with a soft cloth.

The DE-973 Direct Etch™ set has 69 sheets of plastic etch



## RAD-COM

Rad-Com's Soft-Control software lets the user control the radio remotely from a PC keyboard via serial link. Using Soft-Control's simple menu, maintains the radio's memory channels, and add, delete, edit, save, and restore data from disk. Soft-Control is available now for the Kenwood TS-440S and IBM PC or compatible. Other versions will be available soon. Price, \$59.95. Rad-Com, 7958 Limewood, Pleasanton CA 94566. 415-462-4609. For more information circle Reader Service number 203.



## SPECTRUM COMMUNICATIONS CORP.

The Spectrum SCA100 150W VHF/100W UHF High Power Amplifier can be used with any 10-40W transmitter, repeater, or base station. It features massive, "behind the panel" heatsinks, automatic Hi VSWR Shutdown/"Bypass Mode" with 3x automatic reset circuit, and auto amp bypass in case of power failure or overheating. With tight RF shielding and heavy duty construction, this design includes new final transistors, which provide more stability. On 100W UHF the amplifier is available for 420-450 MHz; on 150W VHF, for 144-148 MHz.

With a 30W input, the High Power Amplifier is \$499 and with a 6– 10W input, \$640. Type accepted versions are available for commercial service.

The SCP30 is the companion power supply for the SCA100 High Power Amplifier. It is heavy duty with conservative ratings,

resist patterns that transfer by pressure directly onto a copperclad circuit board. Patterns include DIPs, "D," edge card and DIN connectors, TOs, .050" to .250" donuts, .014" to .125" wide traces, transistors, and a wide range of surface mount patterns. Each pattern is available separately as a refill set. The DE-973 costs \$34.95. Refill sets of two sheets cost \$2. Call Terry Pflueger, 201-863-7667, or write The DATAK Corporation, 3117 Paterson Plank Road, North Bergen NJ 07047. For more information circle Reader Service number 201.

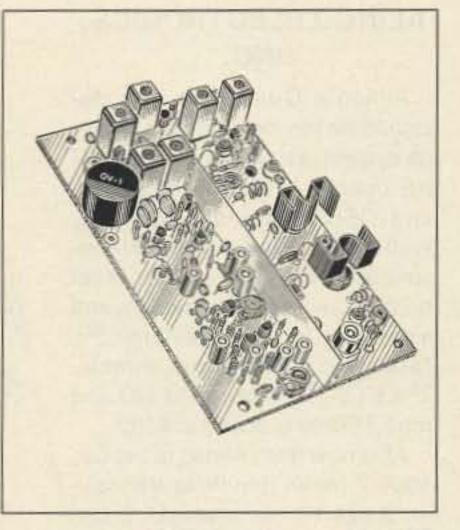
## HAMTRONICS, INC.

Hamtronics has a series of transmitters for the 902– 928 MHz band which complements the R901 FM Receiver. The TA901 Exciter, a version of the TA451 UHF FM, runs a minimum of 1.5W output, with doubler, driver, and output stage line-up using surfacemount microwave transistors and capacitors.

The LPA901 Power Amplifier uses a standard heatsink and broadband power module, which re-

quires no tuning, to produce 8 to 10W output and requires only 100mW of drive from the Exciter.

The TA901 and the LPA901 are both available at \$269 each, wired and tested. For more information on 900 MHz transmit-



ters, call Jerry Vogt at 716-392-9430. For a catalog, send \$1 for postage (\$2 overseas) to Hamtronics, Inc., 65-F Moul Rd., Hilton NY 14468-9535. For more information circle Reader Service number 202. has an output of 13.8VDC @25A continuous, 30A @70% duty cycle and 115/230VAC input. The 150W/100W Amplifier with the SCP30 power supply is priced at \$895. Contact Spectrum Communications Corp., 1055 W. Germantown Pike, Norristown PA 19403-9616; 215-631-1710. TELEX 846-211. For more information circle Reader Service number 216.



## **MOTRON ELECTRONICS**

The MoTron Auto-Kall HF-Alert is a calling/alerting system designed for use with HF SSB/CW. It will also work on VHF/UHF, FM/ AM, CB, and marine HF/VHF. 225 code combinations are possible. The HF-Alert allows the user to be contacted by radio without his having to constantly monitor the bands.

The HF-Alert comes with mobile mounting bracket, 117 VAC power supply for base operation, and an audio patch-cord. It is easily set up by connecting the patch-cord from the radio's external jack to the HF-Alert's audio input. A builtin speaker is provided or an external speaker can be used. The calling signal is sent either by directly keying a CW transmitter or by placing the microphone next to the speaker. Price, \$129.95. *MoTron Electronics, 695 W. 21st Ave., Eugene OR 97405; 1-800-338-9058 or 503-687-2118.* For more information circle Reader Service number 207.

73 Amateur Radio • September, 1988 55




## UNIVERSAL SHORTWAVE RADIO

Universal's M-7000 is a code receiver-converter that accepts multiple codes from a shortwave receiver and converts these codes into a display on a video monitor or into hard copy from a printer. It requires no computer or software.

The codes/modes supported by the M-7000 are: Morse, 5–120 wpm; Baudot, 45–250 baud; ASCII, 75–1200 baud; TOR, SITOR Modes A and B, AUTOR; ARQ, two and four channels, 86– 200 baud; VFT, four modes of FDM; Three Shift, Russian Cyrillic on video; Facsimile, four drum speeds and three I.O.Cs for printout on a parallel dot matrix printer. As other codes develop, they may be added by changing ROM. Price, \$999. The Real Time Clock and FAX Video Mode are available as options. For detailed specifications, call or write Universal Shortwave Radio, 1280 Aida Drive, Reynoldsburg OH 43068; 1-800-431-3939 or 614-866-4267. For more information circle Reader Service number 208.

## ELECTRONIC SPECIALISTS, INC.

The Soft-Start AC Power series was designed for equipment with large start-up current and surgesensitive requirements, such as large power transmitters or ultra hi-fidelity vacuum tube power amplifiers. A Soft-Stop (ramp-down) option and manually adjustable response-time option are available. Soft-Start models begin at \$300. Electronic Specialists, Inc., PO Box 389, 171 S. Main St., Natick MA 01760; 800-225-4876. For




# AEROSPACE

LOGWRITE is a new amateur radio logging program from Aerospace Consulting. It has a split-screen feature that allows the user to use the computer keyboard to jot down notes or copy code while using the program to keep the log book records. LOG-WRITE is entirely menu-driven and fully compiled. It runs on all IBM PCs and compatibles.

Log information is entered into blocks at the top of the screen, while the rest of the screen is used for text and program prompts. The program contains a 400-line buffer. Other standard features are wordwrap and backspace-correct. The user can print, edit, and search for callsigns or prefixes, and have the time and date of contacts automatically recorded. Price, \$24.95 (PA residents add \$1.50 sales tax). Contact Aerospace Consulting, PO Box 156, Gwynedd PA 19436. MasterCard and Visa orders are accepted at 1-800-345-4156, Ext. 54. For more information circle Reader Service number 215.

## **QRZ INDUSTRIES**

QRZ Industries introduces the Voice Box and the Mini Voice Box kits, especially designed for DXers and contesters. The Voice Box digitizes and stores an operator's natural voice, which can then be recalled. A total of 8 different phrases and operator voices can be recorded for up to 32 seconds. The Voice Box uses a 32 kHz sampling rate and several filters. It keys the PTT line to the transmitter or transceiver during playback and allows normal VOX operation. It has a switchable built-in micro-



complete insructions for installing the board in a suitable enclosure. Some standard off-board components (pushbuttons, toggle switches, microphone, etc.) are required. Introductory price, \$95 for the Voice Box and \$55 for the Mini Voice Box kits. Add \$10 for

more information circle Reader Service number 205. phone preamp to accommodate a wide variety of microphones. The audio output level to the transmitter is continuously adjustable.

Currently, the Voice Box and the Mini Voice Box are only in kit form. The kits consist of assembled, tested, working boards with S&H, \$5 for C.O.D., SC residents add 5% sales tax. Please state name of publication where seen when placing order or requesting information. *QRZ Industries, PO Box 160, Piedmont SC 29673.* For more information circle Reader Service number 210.

## AMERICAN RELIANCE INC.

American Reliance announces their new Telecom Test Set, the AR-180T. It measures level, noise, AC and DC voltage, DC current, and resistance. The unit will also generate four precision tones for frequency response measurements.

For the AC voltage and level measurements, a true RMS AC converter is used. For noise measurements, the unit incorporates a built-in "C-Message" noiseweighing filter. The AR-180T is switchable between either 600Ω terminated or bridge measurements at an impedance of 1 megohm. An audible continuity beeper is included. The suggested list price is \$249.95, which includes test leads, carrying case, operator's manual, battery, and spare



fuse. American Reliance Inc., 9241 E. Valley Blvd., Rosemead CA 91770; 818-287-8400. For more information circle Reader Service number 209.

## ALINCO ELECTRONICS, INC.

Alinco's Quad Pod was designed for the medium-size antenna system, especially light-weight HF beams, VHF/UHF antennas, and OSCAR antenna systems. With motor mounts, dual-wall construction, four guy points, steel bolts, aluminum construction, and a provision for thrust bearings, the Quad Pod is stable and durable. The ETS-150 is priced at \$83 and the ETS-210 is priced at \$150.

Also new from Alinco is the DJ-100T 2 meter handheld tranceiver. It has 10 memories, LCD display, dip switch programmable sub-tones, built-in converter, multiple battery packs, 16-button DTMF pad, BNC connector, and it has easily expandable frequency coverage. Price, \$299. Write or call Alinco Electronics, Inc.,



20705 S. Western Ave., Suite 104, Torrance CA 90501; 213-618-8616. For more information circle Reader Service number 204.

56 73 Amateur Radio • September, 1988

# Index: September 1988 Issue #336

10 meter band	apagalapa 14
1N914	2
2N3053	3
2SC777	
30 meter QRP transceiver	
339 comparator	
3CX800 triodes	
4-1000A	8
4022 selector	
4066 bilateral switch	27 2
4503 tri-state buffer	
555/7555 clock	
7289 cavity amp	
8877 amp	
9M8PV, Andy	
A Index	
A61AB	
AC9E, Dan Eggert	
Alford Slot antenna, correction	
aluminum foil antenna	
Amateur Satellite Report 178	
Amplifier Lock-Out Circuit	
AMSAT NA	
AMSAT OSCAR	
AMSAT-DL	
antenna systems congruency	
antenna tuning	
ARRL Antenna Handbook	7
ARRL Radio Amateur's Handbook	49
ATV User Net	60
Australia	
balloon supported antennas	. 18-20
hallong laughter	9, 60
balloon launches	43
BNC connector	
BNC connector	40
BNC connector Brass Racer Butternut Electronics, Inc.	40
BNC connector Brass Racer	40
BNC connector Brass Racer Butternut Electronics, Inc. Classroom Net CMOS CHIPS	40, 10, 10, 10, 10, 10, 10, 10, 10, 10, 1
BNC connector Brass Racer Butternut Electronics, Inc. Classroom Net	40, 16, 16, 28, 57, 28, 28, 28, 28, 28, 28, 28, 28, 28, 28
BNC connector Brass Racer Butternut Electronics, Inc. Classroom Net CMOS CHIPS coax CT-90 portable frequency counter	48, 57
BNC connector Brass Racer Butternut Electronics, Inc. Classroom Net CMOS CHIPS coax CT-90 portable frequency counter CURTIS 8044 IC Keyer	40 16 48, 57 28 10 42 40
BNC connector Brass Racer Butternut Electronics, Inc. Classroom Net CMOS CHIPS coax CT-90 portable frequency counter CURTIS 8044 IC Keyer CW keyers	48, 57
BNC connector Brass Racer Butternut Electronics, Inc. Classroom Net CMOS CHIPS coax CT-90 portable frequency counter CURTIS 8044 IC Keyer CW keyers Cycle 21	48, 57 28 10 42 40 40 40 77
BNC connector Brass Racer Butternut Electronics, Inc. Classroom Net CMOS CHIPS coax CT-90 portable frequency counter CURTIS 8044 IC Keyer CW keyers Cycle 21 DARA scholarship	48, 57
BNC connector Brass Racer Butternut Electronics, Inc. Classroom Net CMOS CHIPS coax CT-90 portable frequency counter CURTIS 8044 IC Keyer CW keyers Cycle 21	48, 57

Table Vinde Cl	
dipole	
Dominican Republic .	
DPDT switch	
DROs	
DX Advantage	
DX Bulletin	
DX Net Control	60
State (Structure 2 is 1 is the Description of the Structure)	, 23, 60, 68, 74, 75, 77
education	
El Salvador	
Encomm, Inc.	
England	
F2CW, Jacky Calvo	
FCC	
FETS	
Field Day	
FN27	
FN42	
FP/W2NSD	
French Guiana	
frequency counter	
Frontier Microwave am	
FSTV Contest	
G5RV	and a series of the second of the second s
Germany	
dround systems	74-75
	74-75
ground-plane antennas	
ground-plane antennas Gunnplexers	
ground-plane antennas Gunnplexers Henry 2004	74, 75 87 87
ground-plane antennas Gunnplexers Henry 2004 HF mobil operation	74, 75 87 87 22
ground-plane antennas Gunnplexers Henry 2004 HF mobil operation HF5B antenna	74, 75 87 87 22 
ground-plane antennas Gunnplexers Henry 2004 HF mobil operation HF5B antenna HI3UD	74, 75 87 87 22 
ground-plane antennas Gunnplexers Henry 2004 HF mobil operation HF5B antenna HI3UD HI500UD	74, 75 87 87 22 
ground-plane antennas Gunnplexers Henry 2004 HF mobil operation HF5B antenna HI3UD HI500UD horizontal antennas	74, 75 87 87 22 16 83 83 74, 75
ground-plane antennas Gunnplexers Henry 2004 HF mobil operation HF5B antenna HI3UD HI500UD horizontal antennas IC-251/275A/375A/475	74, 75 87 87 22 16 83 83 74, 75 A/575H
ground-plane antennas Gunnplexers Henry 2004 HF mobil operation HF5B antenna HI3UD HI500UD horizontal antennas IC-251/275A/375A/475 IC-735	74, 75 87 22 16 83 83 74, 75 A/575H 87 37
ground-plane antennas Gunnplexers Henry 2004 HF mobil operation HF5B antenna HI3UD HI500UD horizontal antennas IC-251/275A/375A/475 IC-735 IC-761 driver	A/575H
ground-plane antennas Gunnplexers Henry 2004 HF mobil operation HF5B antenna HI3UD HI500UD horizontal antennas IC-251/275A/375A/475 IC-735 IC-761 driver impedance	A/575H 87 37 4/575H 87 37 11
ground-plane antennas Gunnplexers Henry 2004 HF mobil operation HF5B antenna HI3UD HI500UD horizontal antennas IC-251/275A/375A/475 IC-735 IC-761 driver impedance ionosphere	A/575H
ground-plane antennas Gunnplexers Henry 2004 HF mobil operation HF5B antenna HI3UD HI500UD horizontal antennas IC-251/275A/375A/475 IC-735 IC-761 driver impedance ionosphere Ireland	74, 75 87 22 16 83 83 74, 75 A/575H 87 37 11 4, 77 9
ground-plane antennas Gunnplexers Henry 2004 HF mobil operation HF5B antenna HI3UD HI500UD horizontal antennas IC-251/275A/375A/475 IC-735 IC-761 driver impedance ionosphere Ireland Jameco Electronics	74, 75 87 87 22 16 83 83 74, 75 A/575H 87 37 37 11 4, 77 9 34
ground-plane antennas Gunnplexers Henry 2004 HF mobil operation HF5B antenna HI3UD HI500UD horizontal antennas IC-251/275A/375A/475 IC-735 IC-735 IC-761 driver impedance ionosphere Ireland Jameco Electronics Jan Crystals	A/575H 87 37 4,75 A/575H 87 37 11 4,77 9 34 34
ground-plane antennas Gunnplexers Henry 2004 HF mobil operation HF5B antenna HI3UD HI500UD horizontal antennas IC-251/275A/375A/475 IC-735 IC-761 driver impedance ionosphere Ireland Jameco Electronics Jan Crystals Japan	74, 75 87 87 22 16 83 83 74, 75 A/575H 87 37 
ground-plane antennas Gunnplexers Henry 2004 HF mobil operation HF5B antenna HI3UD HI500UD horizontal antennas IC-251/275A/375A/475 IC-735 IC-735 IC-735 IC-761 driver impedance ionosphere Ireland Jameco Electronics Jan Crystals Japan KARL	74, 75 87 22 16 83 83 74, 75 A/575H 87 37 11 4, 77 9 34 34 34 83, 87 83
ground-plane antennas Gunnplexers Henry 2004 HF mobil operation HF5B antenna HI3UD HI500UD horizontal antennas IC-251/275A/375A/475 IC-735 IC-761 driver impedance ionosphere Ireland Jameco Electronics Jan Crystals Japan	74, 75 87 22 16 83 83 74, 75 A/575H 87 37 11 4, 77 9 34 34 34 83, 87 83
ground-plane antennas Gunnplexers Henry 2004 HF mobil operation HF5B antenna HI3UD HI500UD horizontal antennas IC-251/275A/375A/475 IC-735 IC-735 IC-735 IC-761 driver impedance ionosphere Ireland Jameco Electronics Jan Crystals Japan KARL	74, 75 87 87 22 16 83 83 74, 75 A/575H 87 37 37 37 37 37 37 37 37 37 37 37 37 37

LF351 Bi-FET op amp ..... 27 MFJ Enterprises, Inc. ..... 49 Microwave Modules MMT ...... 87 NFØR, David F. Gauding. ..... 14 

	terminator	49
	THL-250U	87
	TL081 Bi-FET op amp	27
	TL081/091 sensors	
	TL081/2N3904	
	TL091 NFET op amp	
	TL091/2N3906	
	Trevose Electronics	
	tribander	
	troubleshooting	
	United Arab Emirates	
	Universal Permit Application	82
	USATVS ATV Conference	60
	USSR callsign system	82
	USSR stations	
	Vanuatu	83
	vertical antenna 12, 16, 49, 74-75,	1000
	VHF QSO party	
	VIBROPLEX	
	VLSIC semiconductors	
	VALUES AND CONTRACTOR AND	
	VP2ML, Chod Harris	
	W1GV, Stan Gibilisco	
	W1XU, Jim Gray	77
	W1ZM, NNNCEN/0WAJ, Gerard J.	
	Scarano	23
	W3ZC, John Lawson	10
	W4RNL, L.B. Cebuk	27
	W5PFG, W. Max Adams	39
	W5YI Report	
	W6AAQ, Don Johnson	
	W7XU, Arliss N. Thompson	
	WA4BLC, Bill Clarke	
	and a second	
	WA4QXH, Steve Roberts	
	WA5ZIB, Andy MacAllister	
	WA6OHX, Jennifer Roe	
	WB2JKJ, Joseph J. Fairclough 48,	
4	WB2JKJ	
	WB9RRT, Larry R. Antonuk	42
	WBØQCD, Mike Stone	60
	WEISarc	83
	Westlink Report	52
	whip antenna	68
		36
	WWV monitor	530
	Wyman Research transmitter	10.00
	Yaesu FT-757GX	
	Yaesu FT-101	
	yagi	
	YS1GMV, Mario Moran Vega	
	YS1TG, Mario Giolitti Tona	83
	Zener	27

Number 21 on your Feedback card



## **QSL** Correction

W3GXK is NOT the QSL manager for FP/W2NSD.

Please send all FP/W2NSD QSLs to WGE Center, Route 202 North, Peterborough NH 03458.

## RTTY.BAS Program Correction

The RTTY Loop Program published in the January 1988 issue of 73 has some mistakes. In order for the program to run, there must be an @ after the word PRINT on six lines. On the line that begins with "310," place an @ after each PRINT. The other five lines are corrected as follows:

720 CLS:PRINT@229, ''LOADING'';A\$ 830 CLS:PRINT@229, ''SAVING'';A\$ 850 PRINT@293,''ARE YOU SURE(Y/N)'';:INPUT S\$ 870 PRINT@293,'': OPEN''O'',F,A\$ 960 PRINT@269,'';:GOTO 210

## From the Hamshack

In addition, the bold dots on the lines that begin with "120" and "310" should be asterisks—\*. Glenn Little Goosecreek, SC.

### Congratulations!

A note to let you know that one of your subscribers (me) was selected Security Engineering Officer of the Year for 1987 by the U.S. State Department.

What is interesting is that this is the second year in a row that a ham has taken this award, which is the highest award earned in this business. Last year it was won by Ken Cosher, whose call I forget, and who is now doing the job and is on the air from Athens, Greece.

Security engineers in the State Department are responsible for everything from technical deterrence against terrorists to protecting our embassies and consulates from extremely sophisticated bugging operations. A lot of the knowledge we gain about RF as a result of amateur radio serves us very well, especially in the latter area.

Frank Bates AA6C American Embassy, Ankara

## Vote on the S

I enjoy the new column "Welcome, Newcomers!" and respect anyone who is willing to take on the responsibility of instructing

newcomers. The things that are taught now are always remembered. Good and bad.

When I was preparing for my first ticket, I was strongly urged by my Elmer to avoid adding an "s" to the numbers 73 and 88. These terms are already plural and the addition of an "s" is a redundancy (and an "s" is even worse). An "s" after 73 is no more appropriate than adding an "s" after QSB.

I have noticed since the beginning that KA1HY (now NS1B), does recommend the use of the "s" following the 88 and 73. I fear that he is teaching bad manners. Keep up the good work. Brent Tyndall NW

## Brent Tyndall NWØT Springfield MO

A number of readers have had similar comments. I believe the "s" is a matter of convention. Some use it, some don't. Why don't we vote on it? Send your votes in by 1 October...de NA5E



**CIRCLE 167 ON READER SERVICE CARD** 

Number 22 on your Feedback card

# **DEALER DIRECTORY**

## CALIFORNIA

#### Burbank

New HAM store open and ready to make a DEAL. We carry all lines, ship UPS, and are open Sunday. A-TECH ELECTRONICS, 1033 Hollywood Way, Burbank CA 91505; (818)845-9203.

#### San Diego

Hard to find parts, surplus electronics, standard line items. Hams, hobbyists, industrial professionals—from nuts & bolts to laser diodes...Electronically speaking, Gateway's got it! M-F 9-5:30 Sat. 9-5. GATEWAY ELEC-TRONICS, 4633 Convoy St., San Diego CA 92111; (619)279-6802.

## **COLORADO**

#### Denver

Hard to find parts, surplus electronics, standard line items. Hams, hobbyists, industrial professionals—from nuts & bolts to laser diodes...Electronically speaking, Gateway's got it! M-F 9-5:30 Sat. 9-5. GATEWAY ELEC-TRONICS, 5115 N. Federal Blvd. #32, Denver CO 80221; (303)458-5444.

## DELAWARE

#### New Castle

Factory authorized dealer! Yaesu, ICOM, Ten-Tec, KDK, Kenwood, AEA, Kantronics, Santec. Full line of accessories. No sales tax in Delaware. One mile off I-95. DELAWARE AMA-TEUR SUPPLY, 71 Meadow Road, New Castle DE 19720; (302)328-7728.

## MASSACHUSETTS

Littleton

Reliable hamstore servicing New England. Full line of Kenwood and ICOM stocked and serviced. AEA, ARRL Publications, Anphenol, Alpha Delta, Austin, Avanti, Alinco, Ameco, Bencher, B&W, Cushcraft, Carol Cable, Daiwa, Hustler, KLM, Kenpro, Larsen, Rohn, RF Concepts, Tokyo Hy-power, Trac Keyers, Vibroplex, Welz, etc. TEL-COM, INC., 675 Great Road (Rt. 119) Littleton MA 01460; (508)486-3400, (3040).

## MISSOURI

#### St. Louis

Hard to find parts, surplus electronics, standard line items. Hams, hobbyists, industrial professionals—from nuts & bolts to laser diodes...Electronically speaking, Gateway's got it! M-F 9-5:30 Sat. 9-5. GATEWAY ELEC-TRONICS, 8123 Page Blvd., St. Louis MO 63130; (314)427-6116.

## **NEW HAMPSHIRE**

#### Derry

Serving the ham community with new and used equipment. We stock and service most major lines: AEA, Astron, B&W, Cushcraft, Encomm, Hy-Gain, Hustler, ICOM, Kenwood, KLM, Larsen, Mirage, Mosley; books, rotors, cable and connectors. Business hours Mon.-Sat. 10-5, Thursday 10-7. Closed Sun./Holidays. RIVEN-DELL ELECTRONICS, 8 Londonderry Road, Derry NH 03038; (603)434-5371. Electronic components—ICs, Transistors, Capacitors, Switches, etc...available at extremely low prices. SANTECH ELEC-TRONICS, 11 Revere Place, Tappan NY 10983 (914)359-1130.

## NORTH CAROLINA

#### Greensboro

9a.m. to 7p.m. Closed Monday. ICOM our specialty-Sales & Service. F&M ELECTRON-ICS, 3520 Rockingham Road, Greensboro NC 27407; (919)299-3437.

## OHIO

#### Columbus

Central Ohio's full-line authorized dealer for Kenwood, ICOM, Yaesu, Ten-Tec, Info-Tech, Japan Radio, AEA, Cushcraft, Hustler, and Butternut. New and used equipment on display and operational in our 4000 sq.ft. store. Large SWL department, too. UNIVERSAL AMATEUR RADIO, 1280 Aida Drive, Reynoldsburg (Columbus) OH 43068; (614)866-4267.

## PENNSYLVANIA

#### Trevose

Same Location for over 38 years. HAMTRON-ICS, DIV. OF TREVOSE ELECTRONICS, 4033 Brownsville Road, Trevose PA 19047; (215)357-1400.

#### Wilmington

Delaware's friendliest ham store. Also Shortwave supplies. AMATEUR & ADVANCED COMMUNICATIONS, 3208 Concord Pike, Wilmington DE 19803; (302)478-2757.

## FLORIDA

### STUART

Radio Shack Computers and all other equipment. Nationwide. Best prices. Call FREE on orders over \$50. Cotronics Inc., Radio Shack Dealer, 2200 S.E. Federal Highway, Stuart, FL 34994 (407) 286-3040.

## HAWAII

#### Honolulu

Kenwood, ICOM, Yaesu, Hy-Gain, Cushcraft, AEA, KLM, Tri-EX Towers, Fluke, Belden, Astron, Etc. HONOLULU ELECTRONICS, 819 Keeaumolu Street, Honolulu HI 96814; (808)949-5564.

## IDAHO

#### Preston

Ross WB7BYZ has the largest stock of amateur gear in the Intermountain West and the best prices. Call me for all your ham needs. ROSS DISTRIBUTING, 78 S. State, Preston ID 83263; (208)852-0830.

### **NEW JERSEY**

#### Eatontown

Electronics Supplies for amateurs. Ten-Tec, Barker and Williamson, Cushcraft, Hustler, etc. ATKINSON AND SMITH, 17 Lewis St., Eatontown NJ 07724 (201) 542-2447.

#### Lyndhurst

Finally a ham store in NJ. Located ¼ mile south of Rt. 3. Mon.-Wed. 11:30-7:30, Thursday 11:30-9, Friday 11:30-7:30, and Saturday 9-3. Visa/MC. ABARIS SYSTEMS, 276 Oriental Place, Lyndhurst NJ 07071; (201)939-0015.

## **NEW YORK**

#### Jamestown

Western New York's finest amateur radio dealer featuring ICOM-Larsen-AEA-Hamtronics-Astron. New and used gear. VHF COMMUNI-CATIONS, 915 North Main St., Jamestown NY 14701, (716)664-6345.

#### New York

New York City's Largest Full Service Ham and commercial Radio Store. BARRY ELEC-TRONICS, 512 Broadway, New York NY 10012; (212)925-7000.

#### Tappan

Attention: Manufacturers, Dealers, and Hobbyists;

## TENNESSEE

#### Memphis

M-F 9-5; Sat 9-12; Kenwood, ICOM, Ten-Tec, Cushcraft, Hy-Gain, Hustler, Larsen, AEA, Mirage, Ameritron, etc. MEMPHIS AMATEUR ELECTRONICS, 1465 Wells Station Road, Memphis TN 38108; Call Toll Free: (800)238-6168.

## TEXAS

#### Dallas

In Dallas since 1960. We feature Kenwood, ICOM, Yaesu, AEA, Butternut, Rohn, amateur publications, and a full line of accessories. Factory authorized Kenwood Service Center. ELEC-TRONIC CENTER, INC., 2809 Ross Ave., Dallas TX 75201; (214)969-1936.

#### Houston

Hard to find parts, surplus electronics, standard line items. Hams, hobbyists, industrial professionals—from nuts & bolts to laser diodes...Electronically speaking, Gateway's got it! M-F 9-5:30 Sat. 9-5.GATEWAY ELEC-TRONICS, 10645 Richmond Ave. #100, Houston TX 77042; (713)978-6575.

#### Southwest Houston

Full line of Equipment and Accessories, in-house service, Texas #1 Ten Tec Dealer! MISSION COMMUNICATIONS, 11903 Alief-Clodine, Suite 500, Houston TX 77082; (713)879-7764.

## DEALERS

Your company name and message can contain up to 25 words for as little as \$199 yearly (prepaid), or \$50 for three months (prepaid). No mention of mail-order business permitted. Directory text and payment must reach us 60 days in advance of publication. For example, advertising for the April '88 issue must be in our hands by February 1st. Mail to 73 Amateur Radio, Hope Currier, WGE Center, Peterborough, NH 03458.

# **UNCLE WAYNE'S CODE TAPES**

We've had so many phone calls from people wanting our famous 73 code tapes that we've decided to bring them back! Isn't it about time you dust off that keyer and sharpen up your code skills? Order now...

## "Genesis"

5 wpm-This is the beginning tape, taking you through the 26 letters, 10 numbers and necessary punctuation, complete with practice every step of the way. The ease of learning gives confidence even to the faint of heart.

## "The Stickler"

6+ wpm-This is the practice tape for those who survived the 5 wpm tape, and it's also the tape for the Novice and Technician licenses. It is comprised of one solid hour of code. Characters are sent at 13 wpm and spaced at 5 wpm. Code groups are entirely random characters sent in groups of five-definitely not memorizable!

## "Back Breaker"

13+ wpm-Code groups again, at a brisk 13+ wpm so you'll be really at ease when you sit down in front of a steely-eyed volunteer examiner who starts sending you plain language at only 13 per. You'll need this extra margin to overcome the sheer panic universal in most test situations. You've come this far, so don't get code shy now!



# SAVE OVER 75% ON **BEL RADAR DETECTOR** BEL Narns You of Radar from Ahead or Behind!

## COMPUHETERODYNE **RADAR DETECTOR**

MCROEVE XKR-VI )

PART 1

CITY

起赶北

High-Quality Performer! Rely on this miniaturized, yet incredibly sensitive BEL MicroEye Radar Detector. It employs the latest microprocessor-controlled circuitry to warn you of radar from ahead or behind. Order this Model 864 today at HUGE savings!

- Computeterodyne Circuitry Detects Distant K- or X-Band Radar.
- 4 LEDs and Audio Alarm Alert You.
- Duration and Frequency of Beeps and Soft Clicking Sounds Increase as Radar Gets Closer. City/Highway Sensitivity Switch. 12V Unit Plugs into Car Lighter. Mounts on Dash or Visor. Measures 11/4"H x 31/4"W x 41/2"D. **1-Year Limited Factory Warranty.** Mfr. List: \$139.95 Value Price . . Item H-3837-7410-947 Shipping, handling: \$5.00 ea. Check Local Laws for Possible Use Restrictions. Credit card customers can order by phone, 24 hours a day, 7 days a week. Toll-Free: 1-800-328-0609 SEND TO: COME Authorized Liquidator 1405 Xenium Lane N/Minneapolis, MN 55441-4494 Send\_\_\_\_Radar Detector(s) Item H-3837-7410-947 at \$29 each, plus \$5.00 each for insured shipping, handling. (MN residents add 6% sales tax. VA residents add 4.5% sales tax. Sorry, no C.O.D.s). □ My check or money order is enclosed. (No delays in processing orders paid by check.) CHECK: D MALE D CON D CON D Acct No. \_ PLEASE PRINT CLEARLY Name\_\_\_\_ \_ Apt. #. Address State Phone J Sign Here


## "Courageous"

20+ wpm-Congratulations! Okay, the challenge of code is what's gotten you this far, so don't quit now. Go for the Extra class license. We send the code faster than 20 per. It's like wearing lead weights on your feet when you run; you'll wonder why the examiner is sending so slowly!

## **Code Tapes**

Genesis	\$6.95
I The Stickler	\$6.95
Back Breaker	\$6.95
Courageous	\$6.95
Postage a	and Handling \$1.00
Name	Call
Address	
City	State Zip
	UVISA Check/MO
Card #	Exp. Date
	ur order to 73 Magazine, er, Peterborough NH 03458

# DELTA LOOP ANTENNAS



## **DL-TRI "Big Horn"**

- · "Open and Close the Band" with our Delta design, full wave DX performance monoband, duoband and triband antennas
- High Quality construction using 6061-T6 Aluminum and Stainless Steel hardware
- Heavy duty design "Quiet" DX reception
- Excellent Gain, FB Ratio and SWR
- 50 ohm gamma feed
   2kw power
- · Monobanders: (other models available) DL 202: 2 el. 20 meter, 9 ' boom \$329. DL 152: 2 el. 15 meter, 6 ' boom \$249.
- DL 103: 3 el. 10 meter, 9 ' boom \$309. DL 1015: 5 el. duobander \$489.
- 3 el. 10m. 2 el. 15m., 9' boom
- DL-TRI: 7 el. tribander \$769.
- 3 el. 10m. 2 el. 15m. 2 el. 20m. 13.5 ' boom - wt. 81# - 12.7 sq. ft.
- See our Product Review in June 1988 CQ Magazine by Lew McCoy, W1ICP

Write: DELTA LOOP ANTENNAS 44 OLD STATE ROAD, UNIT #18 NEW MILFORD, CT 06776 (203) 355-3718 Phone: (800) 223-3718

73 Amateur Radio • September, 1988 59

# ATV

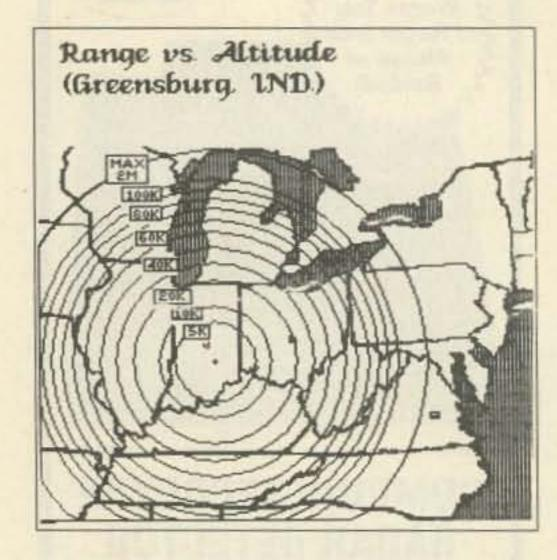


Photo A. The balloon's flight range and altitude chart.

### Mike Stone WBØQCD P.O. Box H Lowden, IA 52255

In the real world, TV stations do occasionally go "off the air." Yes, there was no June ATV in 73 *Magazine*. I hope a lot of you wrote to 73 to ask what happened. If you didn't, and if you would like to see this column continue, take pen in hand and write your comments to 73. Thanks. Number 23 on your Feedback card

## Ham Television

may also contact ATVer John Shaffer W3SST in that area. We will have a number of ATV guest speakers at a Saturday (September 24) evening conference and possible banquet. If you are within driving distance, come over and attend our ATV Workshop sessions. The last one we had in York was a great success!

### Helium Balloon Special Event Launched

The W9PRD Indiana helium filled weather balloon, carrying a two meter CW ID beacon and a 439 MHz ATV transmitter, was launched successfully from Greensburg, Indiana on Saturday June 4. Hundreds of ATVers saw the two computer generated graphic pictures designed, and the module built, by Bill Brown WB8ELK from Findley, Ohio. Launch time was 8:59 AM, right on schedule from Germantown's private airport near St. Paul, Indiana. Power on FSTV was 1.5 watts peak on a Wyman Research transmitter. No 4.5 or on-carrier audio subcarrier was sent. ATV polarization was horizontal from a beach ball "omni" antenna. The two meter frequency for the CW beacon was at 144.340 MHz FM, and it was vertically polarized. Power on two meters was three times higher than last year's Ohio WB8ELK balloon flight, at 400 milliwatts on a Johnson HT transmitter. The balloon itself stood 6'5" in diameter on the ground and expanded to 34' at 100,000 feet. Ascent was tracked at approximately 20-25 knots at 750 feet per second. Maximum "burst" height was 120,000 to 130,000 feet at 23.6 miles upward. 87 cubic feet of helium was used at an approximate cost of \$200 The capsule, a styrofoam container housing the electronic components, was 16" by 8" by 8." It weighed 2.3 pounds. With 7.5 hour lithium batteries by SAFT, it gave the unit 12-15 VDC power. This special battery can handle an improved -67 degree operating temperture over the Ohio 1987

flight. Long strips of reflective aluminum dangled below the balloon to help radar readings on a local weather radar tracking system. The balloon traveled south toward Louisville, Kentucky during its voyage (about 60 some miles from where it took off). Chase teams followed the balloon while stations from all over the country gave their sight and audio beam readings to Net Controls W9PRD, WB8ELK, WA3USG, and W9NTP on 3.871 and 7.155 MHz. The 7.155 MHz frequency drew a lot of oppostion, as it is an Advanced class and above frequency.

P3 to P4 pictures were received in Iowa at 80,000 feet 300 miles away. After the flight, WBØQCD, N9AEP, W9DNT, WDØBCE, WBØOLX, KAØJAW, and WØRPK in DesMoines reported hearing the CW ID some 450 miles away! I will list more callsigns that heard or saw the balloon with computerized pictures in next month's column. There might be another flight scheduled for late this summer or early fall. Stay tuned to 3.871.

#### ATV Regional DX HF Coordination

The 75 meter 3.871 MHz frequency has been a pretty popular ATV talk hotspot. The mornings and late evenings for midwest and eastern ATV Dxers is an especially good time to check out UHF band propagation and to keep in touch with each other. If you suspect or participate in a band enhancement of full-fledged opening, coordinate your DXing activities on 75 meters! 144.340 MHz FM or 144,310 MHz on SSB is also used extensively for talk communications. Until we all can agree on a General class operating frequency, 7.155 MHz is the place to be on 40 meters. To direct TV pictures in an organized manner, it is important to declare a DX Net Control in your local area.

ing a new version for the 902–928 MHz band. This information will be presented in the next issue of 73 Magazine. You can also sign up for a subscription to The ATVers Journal, Spec-Com, for just \$20 per year (PO Box H, Lowden IA 52255).

#### August Fast Scan TV Contest

If you are serious about entering and working this annual FSTV Contest, send the USATVS an SASE at the *Spec-Com* address mentioned earlier, and we will send you all the latest information about the event, including a contest entry form and logsheet! Check into the 75 meter National ATV Users Net on 3.871 MHz on Tuesday evenings for more information and updates. Many will be monitoring that frequency during the entire contest day and night for any DX openings.

The 7th Annual USATVS sponsored "North American Fast Scan TV QSO and DX Contest" will be conducted during the week of August 29 through September 4, 1988, from Monday morning (0001 Eastern time zone) to Sunday night (2400 Eastern time zone). Those in the Central, Mountain, and Pacific time zones may start the contest on the Eastern time zone start/end times. As in past years, the object of the contest is to work as many Fast Scan UHF TV stations as possible on the 420, 902, 1240 and above amateur radio bands, and to work as far as possible to obtain the best TV signal and audio transmissions. But most importantly, to have fun!

#### August Fast Scan TV Contest

As we move toward fall, with summer DX openings falling behind us, we find August at the peak of Fast Scan UHF TV longrange DXing. The Spec-Com Journal and The USATVS sponsor a live Fast Scan TV UHF Operation contest each year in late August. Included is some limited information about the annual FSTV contest event. Please send an SASE to me for more details or check into the Tuesday night USATVS sponsored National ATV User Net on 75 meters (3.871 MHz WB8ELK Net Control).

#### Hamfest and ATV Conference

It appears that we will be holding our annual Fall USATVS ATV Conference and Workshop this year in York, Pennsylvania, in cooperation with the 33rd annual York, PA Hamfest on September 24 and 25, 1988 at the York Fairgrounds. Talk-in is on 146.37/.97 or 147.93/.33 repeaters. For a flyer and additional information on the York, PA Hamfest, write York Hamfest, P.O. Box W, Dover, PA 17315, or call 717-528-8412. You

### More Slot Antenna Information Coming

In next month's column, I will cover the continued success of W9DNT and K4NHN with their Alford Slot antennas. Note that there was a serious error in the W9DNT dual Slot graphics printed a few months ago. The circumference of the Slot antenna was shown to be 4 inches. However, it has a 4-inch *diameter*—not circumference. Sorry for the error.

The May 1988 issue of The Spec-Com Journal featured two pages on W9DNT's Slots, includ-

#### **Scoring Details**

The contest scoring is understandably a bit complicated, but it makes sense if you list it properly on paper. Try a few samples before actually working the contest. Contact Scoring: The USA is broken down into six zones. The geographical boundaries are used only for selecting Regional Area Winners (see USATVS Contest Information and Logsheet). Simplex contacts are highly recommended, although an ATV/R station is allowed. A substantial penalty exists for "repeater or relayed" contacts. For the first time, a special 500 points bonus exists for the promotion of "FM signal contacts!"

Initial contact Received Base score: 100 points. Color, add 50 points. Audio (of any type i.e. subcarrier, on-carrier, independent carrier, or another band, such as

two meters), add 25 points. Initial contact Transmit Base score: 100 points. Color sent and received, add 50 points. Audio sent and received, add 25 points. Add both Received and Transmit scores. Add a 500 point bonus on both the R/T signals if contact was made on true two-way FM. If AM slope detection of the transmitted FM signal is received, the receiver takes a reduced 300 point bonus (the transmitting FM station gets to claim 500 on both T/R). Deduct 50% if contact was made through a repeater. Then take this score times a Band Multiplier times 2 for the 900 MHz band, times three for 1240 MHz band, times four for 2300 band, etc. Finally, take this total score times a DX Multiplier in 25 mile increments: Times 2=25 plus miles, times 3=50, times 4=75, times 5=100 plus miles, etc. This will be your final score.

The USATVS suggests that when submitting your ATV Contest logsheets, list (left to right) as follows: Number of Contact, Time, Callsign, Name and Location, Miles, P/C/A Signal, Receive Base, (FM RCV Bonus), Color, Audio, Subtotal, P/C/A/ Signal, Transmit Base, (FM XMT Bonus), Color, Audio, Subtotal, Combined R/T Base Subtotal, Penalty,

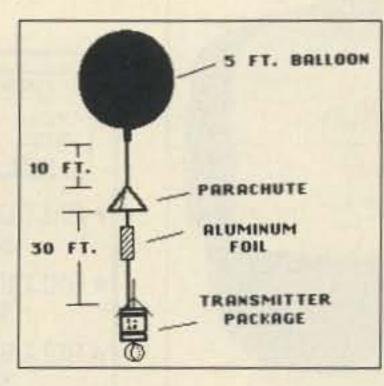


Photo B. A diagram of the W9PRD Indiana helium filled weather balloon.

Subtotal, Band Multiplier, Subtotal, DX Multiplier, Final Score and Comments.

Declare your station as a Single-Operator Entry or a Multi-Operator Entry (list all operators) and note your location. All TV contacts must be made on recognized UHF Fast Scan Television operating frequencies. Callsign station ID and signal report "exchanges" should be done on the TV Video picture. Use USATVS standard P-Signal, Color and Audio report signals (1-5 levels). Newly introduced, Color signal reports include C1=Weak Intermittant Color to C3=Good Locked Color to C5=Excellent bright and bold, full

color. An A1–A5 Audio reading report, i.e., A1=Very weak, low-level, intermittant audio to A3=Good readable audio to A5=Full quieting audio signals, should be used. Log readings such as P5/C5/A5 may be listed and accepted on your contest logsheets.

Only one Ham-TV station per contact per band may be claimed in the logsheet, although you may work and log the station as many times as you wish to obtain the highest possible score. Circle claimed entries at the final score. A contacted station may be worked again on another band for additional contacts. Crossband contacts are allowed. All submitted logsheets must be completed in final scoring. The use of signal enhancers, color processors, preamps and amplifiers is authorized. Contacts with Remote Transmitter stations may count for receive only. Repeater contact distance must be calculated to the repeater transmitting site only, and not onto the viewed station (a possible advantage for close range stations). Absolutely verified and confirmed (on/off tested) SYNC bar sighting contacts may count as a legitimate contact. Non-video TV picture but "on-carrier" (modulated within a TV signal) may be counted for audio level scoring only).

There will no doubt be some last minute changes, so keep in touch via the 75 meter HF ATV Users Net or obtain the official USATVS ATV Contest Entry/Logbook sheet. You don't have to be a member of the USATVS or a subcriber to The Spec-Com Journal to enter or win this contest. All USATVS sponsored North American FSTV Contest entrants will receive framable 8" by 10" certificates! The station with the farthest verified contact wins a 1-year subscription to Spec-Com and certificate. First Place winners from each of the six regions will receive 2-year subscriptions and certificates of recognition. The First Place winner for the country receives a 3-year subscription to Spec-Com, a certificate, a trophy award wall plaque, and all fame and notoriety in 73 and Spec-Com! Contest postmarked log entry submission end date is September 10, 1988.

Good luck on the contest! Dust off those amplifiers, get up the biggest antenna array that your tower can handle, and have plenty of coffee! This year's annual contest promises to be one of the best ever!

# AMATEUR TELEVISION

## NOVICES: NOW YOU CAN TRANSMIT VIDEO WITH OUR NEW TX23-1

Did you know that you as well as all classes of licensed amateurs can easily transmit live action color and sound video just like broadcast TV with our TX23-1 transmitter. Use any home TV camera and/ or VCR, computer, etc. by plugging the composite video and audio into the front 10 pin or rear phono jacks. Call or write now for our complete ATV catalog including downconverters, transceivers, linear amps, and antennas for the 70, 33, & 23cm bands.



Only \$299

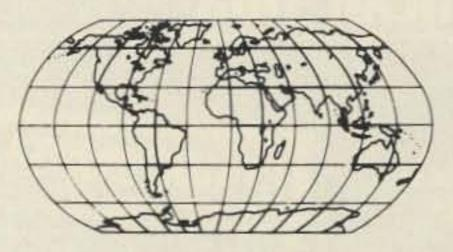
Tom (W6ORG)

Maryann (WB6YSS)

TX23-1 one watt ATV transmitter crystaled for 1289.25 MHz runs on 12-14 Vdc @ .5A. PTL T/R switching. 7x7x2.5". Transmitters sold only to licensed amateurs for legal purposes verified in the latest Callbook or with copy of license sent with order.

(818) 447-4565 m-f 8am-5:30pm pst. P.C. ELECTRONICS 2522 Paxson Ln Arcadia CA 91006

# THE WORLD IS YOURS FOR Only \$5.00

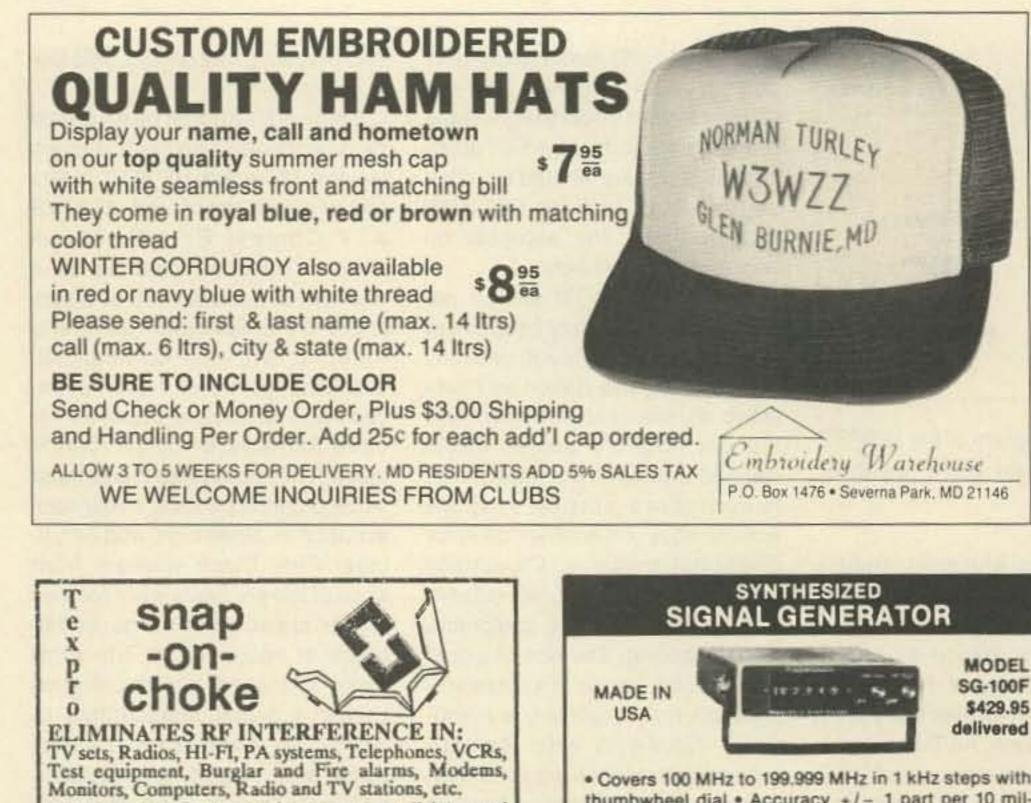


Yes, places you've never even heard of! Nearly 400 DX countries gleaned from the Awards Lists of dozens of IARU members—more countries than any other map available anywhere! ARRL's DXCC map doesn't even come close!

73 Magazine offers readers our giant DX Map of the World for the absurdly low price of only \$5.00 plus \$1 postage & handling.

## Order now ....

Please Print! Name			Call	
Address				
City			State	Zip
□ AE	□ мс	🗆 VISA	Chec	k/Money Order
Card#	_		_Exp. Date	
Mail your orde	and the second second	azine, WGE C Attn: Uncle W		rborough, NH 03458



• Covers 100 MHz to 199.999 MHz in 1 kHz steps with thumbwheel dial • Accuracy +/- 1 part per 10 million at all frequencies • Internal FM adjustable from 0 to 100 kHz at a 1 kHz rate • External FM input accepts tones or voice • Spurs and noise at least 60 dB below carrier • Output adjustable from 5-500 mV at 50 Ohms • Operates on 12 Vdc @ ½ Amp • Available for immediate delivery • \$429.95 delivered • Add-on accessories available to extend freq range, add infinite resolution, AM, and a precision 120 dB attenuator • Call or write for details • Phone in your order as fast COD shipment.

## **VANGUARD LABS**

196-23 Jamaica Ave., Hollis, NY 11423 Phone: (718) 468-2720 Mon.-Thurs.

QEP's NOT TOO LATE SALE Your not too late, copper prices WILL drive up the price of coax even more. Better buy it NOW.
• BELDEN 9913 low-loss 500 ft Roll \$200.00 or 42¢/ft.
• BELDEN 8214 (foam) 500 ft Roll \$165.00 or 36¢/ft.
• BELDEN 8267 RG-213 500 ft Roll \$200.00 or 46¢/ft.
AMPHENOL SPECIALS PL-259 silver (mica filled) \$1.25 UG-21D 'N' male cable end 2.75 UG-21D 'N' (fitted for 9913) 3.50 UG-23D 'N' female cable end 3.95 UG-29A 'N' Barrel (jack-jack) 4.50 UG-57B 'N' Barrel (plug-plug) 5.20 UG-58A 'N' Chassis receptacle 3.50 UG-83U 'N' Plug to UHF Jack 8.00 UG-146 'N' Jack to UHF Plug 6.95
Copper-clad 14 ga. (7x22) 7¢ a foot (any length) Identical to Belden 8000
VISA & MASTER CARD ACCEPTED SHIPPING IS ADDITIONAL Call TOLL FREE 1-800-USA-9913 in NJ 201-887-6424
110-4 Route 10 East Hanover N.J. 07936 **** SAME DAY SHIPPING ****
TNX JIM N2GKW & BILL KA2QEP CIRCLE 30 ON READER SERVICE CARD

Send personal check with order, we ship same day First Class. 30-day money back warranty. Quantity discounts.

EASY TO USE: fits over and snaps onto small, large and

ribbon cables. No need to rewire connectors. Unique,

WORKS IN "COMMON MODE", filters current induced in the braid of shielded cables and ground wires!

Special ferrite material effective 0.5 - 200 MHz.

DOES NOT VOID EQUIPMENT WARRANTY

Package of 4 chokes

with inst. instructions

\$12.99

+ \$2.00 shipping

Available from your dealer or order direct from:

computeradio

Tel: (201) 227-0712

Box 282, Pine Brook, NJ 07058

split ferrite core design fits up to RG8U coax cables.



**CIRCLE 349 ON READER SERVICE CARD** 

**CIRCLE 194 ON READER SERVICE CARD** 

FREE CATALOG!!

## MAGGIORE ELECTRONIC LAB.

## Manufacturers of Quality Communications Equipment

Hi Pro Repeaters

 Repeaters Links Remote Base VHF,UHF Receivers Transmitters Antennas



 Standard and Computerized Controllers Standard and Computerized **Auto Patches** Duplexers

## EXPANDABLE REPEATER SYSTEM

• A NEW CONCEPT IN REPEATER DESIGN, THE HI Pro "E" IS AN EXPANDABLE REPEATER WITH THE FOLLOWING FEATURES: A BASIC REPEATER WHICH WOULD IN-CLUDE A COMPLETE RECEIVER, TRANSMITTER, COR, FRONT PANEL CONTROLS AND INDICATORS, LOCAL SPEAKER AND MIC JACK AND CAPABLE OF FUTURE EXPANSION. ALL HOUSED IN AN EXTREMELY RUGGED, ENCLOSED, 19-INCH RACK MOUNTABLE CABINET.

 THIS SYSTEM CAN BE EXPANDED AT TIME OF PURCHASE OR CAN BE AN AFTER-PURCHASE ADD ON. THE ADD ONS ARE—HIGHER POWER, 110/220 VAC POWER SUPPLY, IDENTIFIER, AUTO PATCH, OR COMPUTER CONTROLLERS. IN ADDITION TO THESE ADD ONS AN ADDITIONAL RECEIVER AND TRANSMITTER CAN BE MOUNTED INTERNALLY FOR USE AS CONTROL LINKS, REMOTE BASE OR DUAL BAND OPERATION, ETC.

AN EXTENSION PANEL IS AVAILABLE FOR LOCAL MONITORING OF THE REPEATER AND CONTAINS ALL NECESSARY METERING, STATUS LIGHTS AND INDICATORS. ALL ADD ONS ARE AVAILABLE FROM THE COMPANY AND ARE COMPLETE INCLUDING INSTRUCTIONS.



SUPERIOR RECEIVER AND TRANSMITTER SPECIFICALLY DESIGNED FOR REPEATER SERVICE.

ADJUSTABLE TRANSMITTER POWER, FROM 1 TO 25 WATTS MINIMUM OUTPUT WITH EXTREMELY COOL OPERATION.-AUTOMATIC BATTERY BACK UP SYSTEM CAPABILITY WITH BATTERY CHARGING AND REVERSE POLARITY PROTECTION .-NOW WITH A FULL COMPLIMENT OF INDICATORS AND STATUS LIGHTS. - 100% DUTY CYCLE ADVANCED REPEATER SQUELCH NO CHOPPING, POPPING, OR ANNOYING REPEATER KEY UPS DURING LIGHTNING STORMS .- DIE CAST ALUMINUM R.F. ENCLOSURES - SMALL SIZE 51/4 x 19 x 13 "-HIGH QUALITY LONG LIFE DESIGN.



ASK ABOUT OUR COMPUTER CONTROL SYSTEM, AND MICROCONTROL AUTO PATCH, AND REPEATER KITS.

600 WESTTOWN RD. TELEX: 499-0741-MELCO WEST CHESTER, PA 19382 PHONE 215-436-6051

## WRITE OR CALL FOR OUR COMPLETE CATALOG

REPEATER

TROUBLESOME RECEIVER

IN YOUR PRESENT

FROM THE

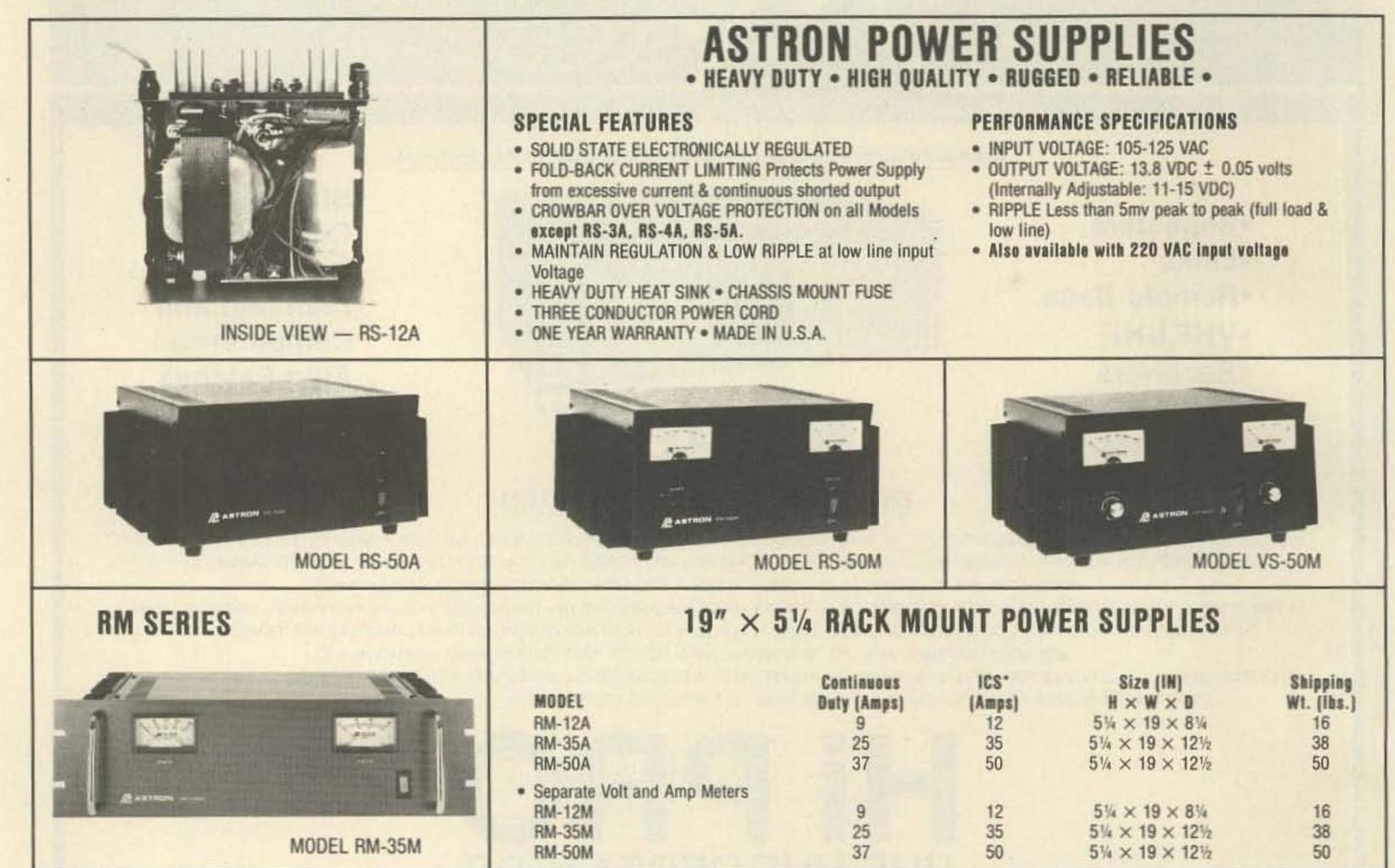
EXCITER BOARD

COOL OPERATION

**CIRCLE 47 ON READER SERVICE CARD** 



9 Autry Irvine, CA 92718 (714) 458-7277



RS-A SERIES	MODEL	Continuous Duty (Amps)	ICS* (Amps)	Size (IN) H $\times$ W $\times$ D	Shipping Wt. (lbs.)
	RS-3A	2.5	3	$3 \times 4\% \times 5\%$	4
The second s	RS-4A	3	4	$3\% \times 6\% \times 9$	5
	RS-5A	4	5	$3\frac{1}{2} \times 6\frac{1}{8} \times 7\frac{1}{4}$	7
	RS-7A	5	7	$3\frac{3}{4} \times 6\frac{5}{2} \times 9$	9 10
Constant and Constant	RS-7B	5	7	$4 \times 7\frac{1}{2} \times 10\frac{3}{4}$	
A REAL PROPERTY AND A REAL	RS-10A	7.5	10	$4 \times 7\frac{1}{2} \times 10\frac{3}{4}$	11
atten mit	RS-12A	9	12	4½ × 8 × 9	13
	RS-12B	9	12	4 × 7½ × 10¾	13 18 27 46
	RS-20A	16 25	20	5 × 9 × 10½	18
MODEL DC 74	RS-35A	25	35	5 × 11 × 11	21
MODEL RS-7A	RS-50A	37	50	6 × 13¼ × 11	TRN .
RS-M SERIES	MODEL	Continuous	ICS*	Size (IN)	Shipping
	MODEL	Duty (Amps)	(Amps)	$H \times W \times D$	Wt. (lbs.)
	Switchable volt and Amp meter		10	11	10
NHA NHA	RS-12M	9	12	4½ × 8 × 9	13
The second se	Separate volt and Amp meters				
B assessment	RS-20M	16	20	$5 \times 9 \times 10\frac{1}{2}$	18
	RS-35M	16 25 37	35	5 × 11 × 11	18 27 46
MODEL RS-35M	RS-50M	37	50	6 × 13¾ × 11	46
VS-M AND VRM-M SERIES	<ul> <li>Separate Volt and Amp Meters to Full Load</li> </ul>	<ul> <li>Output Voltage adjustat</li> <li>Continuous</li> </ul>	ble from 2-15	volts • Current limit adjustable fr ICS* Size (IN)	om 1.5 amps Shipping
	MODEL @13.8	Duty (Amps) SVDC @10VDC @5VDC		(Amps) H × W × D @13.8V	Wt. (lbs.)
The second	VS-12M 9	5 2		12 4½×8×9	13
and the second s	VS-20M 16	9 4		20 5 × 9 × 10½	20
Contraction of the local division of the loc	VS-35M 25	15 7 22 10		35 5 × 11 × 11	29
and an and the second s	VS-50M 37	22 10		50 6 × 13 <sup>3</sup> / <sub>4</sub> × 11	13 20 29 46
	Variable rack mount power sup	nlies			
	VRM-35M 25	15 7		35 5½ × 19 × 12½	38
MODEL VS-35M	VRM-50M 37	22 10		$\begin{array}{cccc} 35 & 5\frac{14}{19} \times 19 \times 12\frac{12}{12} \\ 50 & 5\frac{14}{19} \times 19 \times 12\frac{12}{12} \end{array}$	38 50
RS-S SERIES	Built in speaker		2.172.2		Ser Land
IIO-O OLIIILO	The second se	Continuous	1001	01 (191)	Oblasta
	MODEL	Continuous	ICS.	Size (IN)	Shipping
	RS-7S	Duty (Amps)	Amps	H X W X D	Wt. (lbs.)
	RS-10S	75	10	4 × 7½ × 10¾	10
	RS-12S	7.5 9	10 12	4 × 7½ × 10¾	12
A AAAAAAAAAAAAAAAAAAAAAAAAAAAAAAAAAAAA	RS-20S	16	20	$4\frac{1}{2} \times 8 \times 9$ 5 × 9 × 10 <sup>1</sup> / <sub>2</sub>	13 18
MODEL RS-12S	10-200	10	20	J A J A 10/2	10
WODEL 03-123					

\*ICS-Intermittent Communication Service (50% Duty Cycle 5min. on 5 min. off)

Setting a new standard of efficiency in moderately priced kilowatt amplifiers



## PLUS OTHER QUALITY AMERITRON PRODUCTS: AL-1200 and AL-1500 Amplifiers—

1500W CW output AL-84 Amplifier—400W CW output RCS-4 HF Remote Wireless Switch RCS-8V DC-UHF Remote Switch PIN-5 QSK Switch

## AMERITRON® AL-80A LINEAR AMPLIFIER

The Ameritron AL-80A combines the time proven economical 3-500Z with a heavy duty tank circuit to achieve nearly 70% efficiency from 160 to 15 meters. It has wide frequency coverage for MARS and other authorized services. Typical drive is 85 watts to give over 1000 watts PEP SSB and 850 watts CW RF output. A Pi-L output circuit for 80 and 160 gives full band coverage and exceptionally smooth tuning.

The AL-80A will provide a signal output that is with  $\frac{1}{2}$  "S" unit of the signal output of the most expensive amplifier on the market—and at much lower cost. Size:  $15\frac{1}{2}$ " D. x 14" W. x 8" H. Weight: 52 lbs.

## ATR-15 TUNER

The Ameritron ATR-15 is a 1500 watt "T" network tuner that covers 1.8 through 30 MHz in 10 dedicated bands. Handles full legal power on all amateur bands above 1.8 MHz.

Five outputs are selected from a

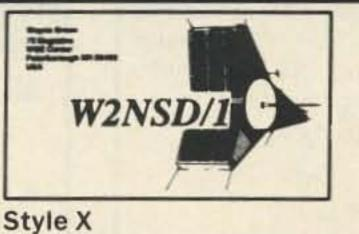
heavy duty antenna switch. The ATR-15 has a peak reading watt meter, SWR bridge and a dual ratio balun. Size: 6" H. x 131/4" W. x 16" D.

Available at your dealer-Send for a catalog of the complete AMERITRON line.

AMERITRON, Division of Prime Instruments, Inc. 9805 Walford Avenue • Cleveland, Ohto 44102 • (216) 651-1740

# QSL Cards





W2NSD/1	THE CORD. MARK
le Y	Reverse

THE		
PHIX 080		
NPT	I Way Mede	
	1	
	1	
	1	

QSLS

Now you can get the highest quality QSL cards without spending a fortune! We put these cards on our press as filler between jobs; it gives the pressmen something to do and lets us print QSLs for you at an absurdly low price.

Not that we skimp: All three styles are produced in two colors (blue globe or satellite with black type). At these prices, you can start the new year out right by QSLing all those disappointed hams who've been waiting for your card. Tell 'em the card was printed by Wayne!

1	11-2-1	Reverse				
	OSL Cards					
Style:	W I	$\Box X \Box Y$				
Quantity:	□ 100	@ \$8.97				
	250	@ \$19.97				
	□ 500	@ \$39.97				
	For FIRS	and Handling T CLASS MAIL prompter delivery.	add an additional			
Please prin	Please print!					
Name		C	all			
Address	11 11					
City		State	Zip			
	п мс		Check/MO			
Card #		Ex	p. Date			
Mail your order to	73 Magazine, WGE (	Center, Peterborough NH	03458, Attn: Uncle Wayne.			
		Permission	n granted to photocopy			







Monday through Friday 9 a.m. through 5 p.m. EST Please have your mailing label in front of you, as well as your cancelled check or credit card statement if you are having problems with payment.

- Complete log editor included
- → Handles 4000 contacts with 512K
- → Demo-version available \$5.00
- + HF Version to be available soon!

## **ATFAB Computers and Electronics**



P.O. Box 4766 Maineville, OH 45039 (513) 683-2042 Accepted

**CIRCLE 357 ON READER SERVICE CARD** 



## FREE IBM - PC SOFTWARE CATALOG

- · For Hams, Electrical Engineers and Finicky PC Users.
- Hundreds of programs tested to IDS's rigid standards.

. IDS's president is a HAM, W3INB, and hard to please. Only 30% of the programs submitted for testing make it to the catalog.

. He's also a Cheapskate! .

Programs Include:

CW CODE PRACTICE · CONTEST LOG · accurate BEAM HEADINGS · GRAPHIC on-screen-plotting CALCULATORS · CIRCUIT DESIGN AIDS · supertested PROPAGATION FORECASTING • TERMI-NAL EMULATION

NONE OF OUR DISKS COST OVER \$3.95!!

Please send your Name and Address (we would be grateful for \$.65 cash or stamps for postage, but not required) to:

**INTERCON Data Systems** Dept. 7, P.O. Box 696 Gambrills, MD 21054-0696

**CIRCLE 358 ON READER SERVICE CARD** 

66 73 Amateur Radio • September, 1988

# N6KWQSL Cards

The finest QSL Cards at reasonable prices. Basic cards, map cards, cartoon cards, photo cards and more. Your idea converted to ink, or use standard designs. 525 ink colors, any type of card stock. Photos in b/w or beautiful color. Have a card that fits your style. Call or write for free samples and details. Postage appreciated.

> Chuck Miller N6KW KW Litho - Dept. 73 P.O. Box 17390 Ft. Worth, TX 76102 (817) 332-3658

MAO Electronics Company PO BOX 6871, ALEXANDRIA VA 22306 CHUCK 703-360-5145 MARY MICROPROCESSOR, DIGITAL, & LINEAR IC'S FAST AND COURTEOUS SERVICE

MAIL ORDER SPECIALS FRANKLIN ACE 1000/1200 KEYBOARDS \$15 ACECALC OR DATAPERFECT SOFTWARE \$10

80 COLUMN CARDS \$40 7.37 MHz TURBO KIT FOR IBM PC'S \$50 HARDWARE RESET KIT FOR IBM PC/XT \$10 27256-20 \$5 68764 \$6 80287 \$100 SSI-201 & SSI-202 DTMF CHIPS \$7

NO MINIMUM ORDER, LIMITED QUANTITY

**CIRCLE 320 ON READER SERVICE CARD** 



DEALER INQUIRIES, PLEASE CALL

#### Number 24 on your Feedback card

# HAMSATS

## Amateur Radio Via Satellite

Andy MacAllister WA5ZIB 14714 Knightsway Drive Houston, TX 77083

Cinq, quatre, trois, deux, un, feu...allumage. It's up! AMSAT OSCAR 13 is now in orbit and available for use!

On the morning of June 15th, Europe's largest Ariane launcher rose majestically from the jungles of French Guiana, Thousands of amateurs around the world monitored the launch via the AMSAT Launch Information Service on the HF bands or through VHF and UHF repeaters connected via phone lines to the network. Others saw the launch live from Kourou using C-band satellite TV dishes or on cable from C-SPAN. The live transmission direct from the launch site gave excellent information on the launch vehicle statistics with detailed descriptions of the payloads. With the AMSAT broadcasts and the available TV coverage, mission V-22 was quite a multi-media event. Although weather was a concern in the days prior to June 15th, on the morning of the launch, skies were clear and all systems were GO. As the countdown proceeded smoothly, it looked like the launch would go off without a hitch. At just under six minutes to go, however, the countdown was stopped. A red light had come on. Seven minutes later, after a minor ground equipment misconfiguration problem had been resolved, the count continued. Listening to a countdown in French is different, but the result is the same. In a magnificent blast, the strange, yet powerful, rocket began its ascent. With a mixture of liquid and solidfuel engines blazing and insulation panels falling away like a molting skin, the sight was impressive. Ground cameras did a good job, but the chase helicopter shots were better. All looked well for the ambitious Ariane 4 program. There are many changes in the Ariane 4 compared to earlier Ariane launchers. They include a longer first stage, a new equipment bay, larger payload fairings, and structural improvements in the second and third stages. Several variations of the strapon booster system allow the rocket to be configured for different payloads. Up to 8160 pounds can be sent to Geostationary Transfer Orbit. The June 15th launch included two solid-rocket boosters and two liquid-fuel types. The combined mass of the payload for this mission, V-22, was 7720 pounds. The Ariane 4 will be the workhorse for Arianespace operations through the 1990s.

At the control center, there were no congratulations and cheers until the last satellite was deployed. The HM-7 third stage engine was responsible for three of Ariane's four failures. Everything was perfect this time. The payloads were deposited into the desired GTO with exceptional accuracy. The orbit had a perigee, or



Figure 1. Final orbit after last kick motor burn. Apogee is over the equator, drifting toward the north.

space. Many recall that AMSAT OSCAR 10's engine did not fire correctly. A wiring error caused the engine to use all the fuel in one burn.

OSCAR 13's first burn was flawless. It lasted 50 seconds and raised perigee to 680 miles. Within the final orbit also allows better coverage for those in the southern hemisphere.

Following the final burn, OS-CAR 13 was spun down from 60 rpm. Both spacecraft stability during the kick-motor burns and fuel tank flushing required the high spin rate. It also helped flush the fuel tanks. Normal operation and reorientation, however, doesn't require a high rotational speed.

OSCAR 13's health is good. Telemetry reports all temperatures, voltages and currents with-



Photo A. OSCAR 13 spaceframe in construction in Colorado.

low point, of 137 miles and an apogee, or high point, of 24,593 miles.

Phase 3C, now A-O-13, was one of the three satellites awaiting further orbit modification. The European Space Agency's Meteosat P2 weather satellite and Pan American Satellite 1 were the primary payloads. Both were boosted to their final geostationary destinations at 10 degrees West and 45 degrees West respectively.

OSCAR-10 remained in GTO till June 22nd. AMSAT-DL, (West Germany), fired the liquid fuel kick motor while the new hamsat was at apogee over the Indian Ocean. This was the second time ever that an amateur radio satellite had fired a rocket motor in out this maneuver, the satellite would have lasted only a few months until atmospheric drag took its toll. Even if no further orbit modifications were desired, at least the satellite was safe from an early demise.

The second burn, in early July, lasted much longer, boosting the inclination close to 57 degrees and further raising the perigee to over 1300 miles. All of the remaining fuel was used in this five minute burn. The originally planned perigee was 930 miles. Studies by AMSAT-DL showed a better perigee to be in the range between 1200 and 1500 miles. Although the proton radiation is 10– 20 percent greater at the higher perigee, the electron density drops by 50 percent. This change in specification. The experience gained from the operation of OSCAR 10 allowed appropriate design modifications for the new satellite. Thermal blankets are positioned more precisely, and the new radiation-hard memory, donated by the Harris Corporation, provides 1000 times better resistance to irreversible memory damage. Onboard programming immediately logged and corrected the few "soft errors" in the memory chips caused by solar flares.

The satellite is ready for use. There was a frequency chart in the June 1988 Hamsat column. A table of the transponder frequencies can also be found in AMSAT President Vern Riportella's article "Introducing Phase 3C: A New More Versatile OSCAR" in the June 1988 issue of *QST*. The values shown will be fine tuned after the satellite's circuitry has stabilized.

Mode B downlink frequencies were used during the orbital maneuvers and testing phase of the satellite. This activity on two meters gave many a chance to listen to the newest hamsat via the general beacon on 145.812 MHz. Signals were weak because they issued from the omni-directional

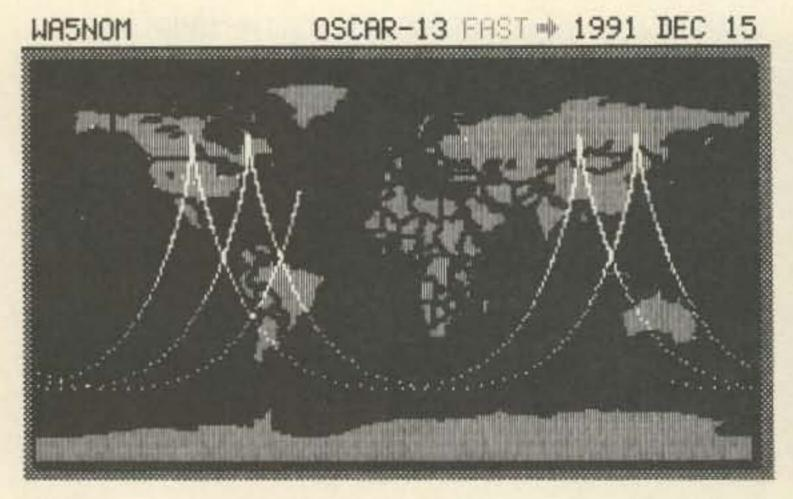


Figure 2. Three and a half years after launch. Apogee is at 57° north latitude.

two-meter whip antenna instead of the gain array. When the satellite was in close, less than 13,000 miles, it was possible to copy signals using simple antennas.

Telemetry heard included 400 baud BPSK (bi-phase shift keyed), RTTY at 50 baud (set wpm to 66) and CW at 10 wpm (words per minute). The PSK data is the most common. RTTY can be heard at 15 and 45 minutes after the hour. The CW is activated at 0 and 30 minutes after the hour. The schedule can be changed whenever necessary.

Most amateur stations are

Write: PO Box 27, Washington DC 20044 for details on membership dues.

The general beacon gives information on satellite activities in addition to transmitting telemetry. Possible messages include OSCAR 10 and OSCAR 13 operating schedules and the latest information on satellite control activities and system status.

Like OSCAR 10, the ground track of OSCAR 13 will change during its lifetime. For now, the apogees occur near the equator drifting to the north. In about three and a half years, they will be at their most northerly point. In December 1991, most of the northern hemisphere will have simultaneous satellite access when OSCAR 13 is at an apogee. Since the majority of the amateur population is in the northern hemisphere, activity will



Figure 3. Seven years after launch. Apogee over the equator, drifting southward.

be at its peak and DX opportunities will be excellent. Seven years from now, the apogees will be back over the equator and trending southward. By then the satellite will have reached its operational life expectancy. Even though this may seem to be bad news, it is not. By 1995 the amateur space program should be well into developing an upgraded Phase 3 spacecraft or the first Phase 4 geostationary spacecraft.

Get ready for some great times on OSCAR 13. Well over 130 countries were active on OS-CAR 10. With more VHF and UHF gear available and a more favorable orbit than on OSCAR 10, overseas activity will increase. Unlike the HF bands, DX contacts via satellite are usually relaxed. There is more conversation, with less hit-and-run activity. Come on up and enjoy the fun via satellite!

#### **Field Day**

For satellite chasers or clubs just looking for bonus points, Field Day 1988 on the hamsats was great. Our Field Day group used a KLM 14-element crossed yagi for two meters and a Cushcraft 16 element crossed yagi for 70 cm, and thoroughly enjoyed the OSCAR 10 contacts.

For RS operation via Mode A, we used the two-meter crossed yagi with 20 Watts for the uplink, while a barely functional multiband vertical with the help of a Janeil preamp pulled in the 10meter downlink. Although limited to Modes A and B, we logged more contacts than we had on any previous Field Day. With the potential of OSCAR 13's modes, just choosing the gear and antennas will be a chore in 1989. Let's hope so!

not set up for 400 baud PSK reception and decoding. The RTTY downlink provides data on 60 of the 64 available telemetry channels. Amateur Satellite Report number 178 gives updated details on the equation conversion values. This publication is available to members of AMSAT NA.




Photo B. Preparing OSCAR 13 for final tests in West Germany.



Photo C. The WA5ZIB satellite station at Field Day 1988.

Normal State       State       State         Normal State       State       State <th>Complete Parts List for HF Amplifiers Described in         AN758 - 300 Watts       EB63 - 140 Watts         AN762 - 140 Watts       EB27A - 300 Watts         AN779 - 25 Watts       EB104 - 600 Watts         DOWER SPLITTERS and COMBINERS         2-30MHz         MOTOROLA Engineering Bulletins         Matt       2-Port         1200 Watt       4-Port         1200 Watt       5.95   </th> <th>FERROXCUBE DEVICES         Yi200-20/4B RF Choke       1 20         56-590-65-3B Ferrits Bead       2 0         HEAT SINK MATERIAL       2 0.00         Model 99 Heat Sink (6 5x12x1.6)       2 0.00         Ch5-6 Copper Spreader (6x6x1/4)       2 0.00         Add 200 additional shipping       2 0.00         Wateo atock Hard-to-Find parts       2 0.00         Chip Capacity Mica Capacitors       2 0.00         Yealen atock Hard-to-Find parts       5 0.00         Chip Capacity Mica Capacitors       2 0.00         Seman Strands Strands       5 0.00         Seman Strands       5 0.00         Mini-Circuit Mixers       5 0.00         Sen - 1       6 5.00         Atot 1 2 00 for shipping and handling.         &lt;</th> <th>IF YOU BUY, SELL OR COLLECT OLD RADIOS, YOU NEED ANTIQUE RADIOS, YOU NEED ANTIQUE RADIOS LARGEST-Circulation Monthly Magazine Atticles - Classifieds - Ads for Parts &amp; Service Also: Early TV, Ham Equip., Books, Telegraph, 40's &amp; 50's Radios &amp; more Free 20-word ad each month. Don't miss out Free Sample. 6-Month Trial - \$11.</th>	Complete Parts List for HF Amplifiers Described in         AN758 - 300 Watts       EB63 - 140 Watts         AN762 - 140 Watts       EB27A - 300 Watts         AN779 - 25 Watts       EB104 - 600 Watts         DOWER SPLITTERS and COMBINERS         2-30MHz         MOTOROLA Engineering Bulletins         Matt       2-Port         1200 Watt       4-Port         1200 Watt       5.95	FERROXCUBE DEVICES         Yi200-20/4B RF Choke       1 20         56-590-65-3B Ferrits Bead       2 0         HEAT SINK MATERIAL       2 0.00         Model 99 Heat Sink (6 5x12x1.6)       2 0.00         Ch5-6 Copper Spreader (6x6x1/4)       2 0.00         Add 200 additional shipping       2 0.00         Wateo atock Hard-to-Find parts       2 0.00         Chip Capacity Mica Capacitors       2 0.00         Yealen atock Hard-to-Find parts       5 0.00         Chip Capacity Mica Capacitors       2 0.00         Seman Strands Strands       5 0.00         Seman Strands       5 0.00         Mini-Circuit Mixers       5 0.00         Sen - 1       6 5.00         Atot 1 2 00 for shipping and handling.         <	IF YOU BUY, SELL OR COLLECT OLD RADIOS, YOU NEED ANTIQUE RADIOS, YOU NEED ANTIQUE RADIOS LARGEST-Circulation Monthly Magazine Atticles - Classifieds - Ads for Parts & Service Also: Early TV, Ham Equip., Books, Telegraph, 40's & 50's Radios & more Free 20-word ad each month. Don't miss out Free Sample. 6-Month Trial - \$11.
CABBLE ELIMINATING whatever signal is causi NOTE: If picture and sound are equally a Is interference and CAN be removed by our I only picture is affected, this usual interference and CAN be removed by our	NNEL viewing, e company.Image: Company.Image: Company.Abul Movie Movie Movie BEFOREImage: Company.Image: Company.BEFOREImage: Company.Image: Company.Image: Company.BEFOREImage: Company.Image: Com	ELIMINATOR * 30 each	A.R.C., P.O. Box 2-E4, Carlisle, MA 01741 CIRCLE 271 ON READER SERVICE CA Half-Square QRV-DX Monobander Work DX with No Tower and No Amplifier. Work DX with No Tower and No Amplifier. Cut noise, cut near sigs, build DX sigs, kill QRM. O Meters 15 Meters 20 Meters 40 Meter \$29.95 \$39.95 \$49.95 \$69.95 Coax Feed, Broadside Pattern, Low Profile, Ready to Use Highest DX Gain per Dollar To order add \$5 Postage & Handling by 1st class mail Dept 7, Provo, UT 84603-1144 (801) 373-8425
	TV OR BROADCAST TV SE TUNING TO ANY FREQUENCY REQUIRED	STAR CIRCUITS - (DEPT. F)	CIRCLE 90 ON READER SERVICE CA



EXTERNAL ADJUSTMENTS ALLOW PRECISE TUNING TO ANY FREQUENCY REQUIRED THREE MODELS AVAILABLE:

MODEL 26-Tuneable to channels 2 thru 6 [54-108 Mhz] MODEL 1422-Tuneable to channels 14(A) thru 22(I) [120-174 Mhz]

MODEL 713-Tuneable to channels 7 thru 13 [174-216 Mhz]

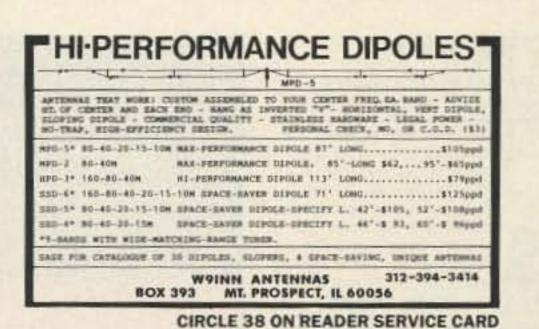


AEA, ALINCO, AMECO, AMP SUPPLY, APHA DELTA, ANTECO, ARRL, B&B INSTRUMENTS, BARKER & WILLIAMSON, BENCHER, BOMAR, BUTTERNUT, BEE, CUSHCRAFT, COMMUNICATION SPECIALISTS, CRB RESEARCH, DAIWA, DIAMOND, HENRY, HUSTLER, HAM RADIO, INTL. CRYSTAL, INTL. WIRING & CABLE, KANTRONICS, KACHINA, KENPRO, KDK, KLM/MIRAGE, LUNAR, LARSON, MOBILE MARK, MFJ, NEUTECH, NCG, NYE, PERIPHEX, QST, RF INDUSTRIES, RADIO PUBLICATIONS, RADIO AM. CALLBOOK, SAMSON, SPI-RO, SMILEY ANTENNA, SANTEC, SYN. TEXTILES, 73 MAG, STANDARD, TAD, TEN-TEC, VALOR, VECTOR, GORDON WEST, WELZ, YAESU, AND ICOM. In house service available.

Just write, or give us a call!

(713) 879-7764 Telex 166872 MCON UT

**CIRCLE 187 ON READER SERVICE CARD** 



P.O. BOX 8067

PEMBROKE PINES, FLORIDA 33084

#### Already know START COPYING the code? Start copying words CW THE EASY WAY!

instead of letters! Time-proven, easy-to-learn methods. Increase skills and speed at the same Time! 3-step program.

## The QSO-TRAINER Code Course.

Start copying words the very first day! Ideal, moderate speed. Two 60-min tapes and complete written instructions. \$14.95 + S&H.

## The QSO-MASTER Practice Tapes.

The "plateau" buster! 8, 10, 12, & 14 wpm. Two 60-min tapes and complete instructions. \$12.95 + S&H.

## □ The QSO-PRO<sup>™</sup> Practice Tapes.

Go all the way to Extra! 16, 18, 20, & 22 wpm. Two 60-min tapes and complete instructions. \$12.95 + S&H.

Order yours today! Shipping & Handling (S&H): 1 = \$2.00; 2 = \$3.00; 3 or more = \$3.50. IL, IN, MI, MN, OH, WI add sales tax. Send Check, Money Order, Visa, or Master Card to:

AVC INNOVATIONS, INC. • DEPT 7A P.O. Box 20491 • Indpls, IN 46220-0491

**CIRCLE 329 ON READER SERVICE CARD** 



CIRCLE 313 ON READER SERVICE CARD



## YOUR HAM DOLLAR GOES FURTHER AT ...

## CALL OR WRITE FOR SPECIAL QUOTE

When it comes to FAST DELIVERY HONEST DEALING and PROMPT/DEPENDABLE S.E.R.V.I.C.E back-up We don't just advertise if - WE GIVE IT!

In 1937, Stan Burghardt (WØIT), because of his intense interest in amateur radio, began selling and servicing amateur radio equipment in conjunction with his radio parts business. We stand proud of this long-lasting tradition of Honest Dealing, Quality Products and Dependable "S-E-R-V-I-C-E"!

Above all, we fully intend to carry on this proud tradition with even more new product lines plus the same "fair" treatment you've come to rely on. Our reconditioned equipment is of the finest quality with 30, 60 and even 90-day parts and labor warranties on selected pieces. And always remember:

## - WE SERVICE WHAT WE SELL -

AEA	Belden	Icom
Alinco	Bencher	Jerold/
Ameritron	Bird	Kantror
Amphenol	Butternut	KDK/En
Amp Supply	Centurion	KLM
Antenna	CES	Larsen
Specialists	Cushcraft	MFJ
Astron	Daiwa	Mirage
B&W	Hustler	Moseley

Nye Palomar rold/Delhi Radio Callbook ntronics Rohn K/Encomm Telex/Hygain Ten-Tec Trio-Kenwood Unadilla/Reyco seley Yaesu



we'll-treat-you

SELECTION

SERVICE

and

SATISFACTION!

9-5 P.M. (CST)

**OPEN SATURDATS** 

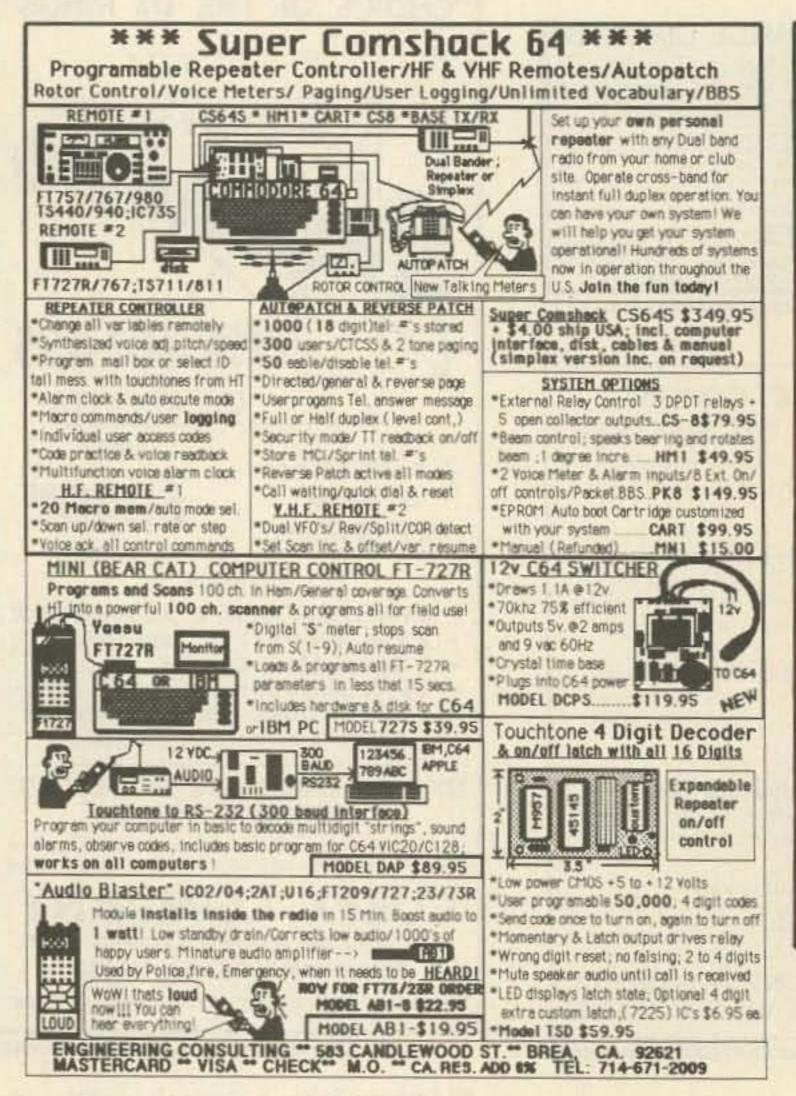
182 N. Maple P.O. Box 73 Watertown, SD 57201





**CIRCLE 92 ON READER SERVICE CARD** 

Write today for our latest Bulletin/Used Equipment List.



## PERFORMANCE AND VALUE WITHOUT COMPROMISE

# **KRP-5000** REPEATER

#### 2 METERS-220-440 Word is spreading fast-Nothing matches the KRP-5000 for total performance and value. Not GE, not even Motorola."

RF performance really counts. Enjoy high performance operaments, su the KRP-5000 receiver gives you 7 helical resonators, 12-poles of IF fillering, and a precise Schmitt trigger squeich with automatic threshold switchma The transmitter gives you clean TMOS FET power



tion with, remote programmability sequential tone paging. autopatch, reverse autopatch, 200-number autodial remote squeich setting, status inputs, control outputs, and fieldprogrammable Morse messages

Call or write for the full performance story ... and the super value price!

**Micro Control Specialties** 23 Elm Park, Groveland, MA 01834 (508) 372-3442 TELEX: #4932256 KENDEDOM FAX: #5083737304

#### The first choice in Transmitters - Receivers Repeaters Repeater Controllers Power Amplifiers Voice Mail Systems

**CIRCLE 295 ON READER SERVICE CARD** 

# Dx

### Number 25 on your Feedback card

### Chod Harris VP2ML PO Box 4881 Santa Rosa CA 95402

### United Arab Emirates - A61AB

The United Arab Emirates is a loose organization of poorly defined states on the southern end of the war-torn Persian Gulf. The UAE shares a disputed boundary with Oman on the east, and with Saudi Arabia on the south and west. As with most of the countries in the region, the UAE's economy centers around oil, and the UAE has enjoyed the prosperity that oil revenues have brought to the region. However, it remains a conservative Moslem state in many ways, despite its gleaming skyscrapers and wide thoroughfares.

### A6 Very Rare On CW

Amateur radio activity from the UAE has been very scarce over the past ten years. Only a handful of operators have made contacts from A6, including A6XB in February, 1979, and A6XJC in 1983. More recently, A61AA and A61AB have been giving out coveted A61 contacts to a few deserving DXers. In The DX Bulletin's 1987 Most Wanted Countries survey, the UAE ranked number 12, with 53% of responding DXers saying they needed A6. UAE steadily climbed the Most Wanted list, from 41st position in 1977, to 30th in 1980. The UAE are even rarer on CW. Previous A61 hams seldom used CW, and neither current licensee is proficient in the mode. Of all the countries that have been on the air on CW since the start of the CW DXCC on January 1, 1975, the UAE is second only to Vietnam XV on the CW Most Wanted list.

## Hams Around the World

Spratlys, Jacky looked elsewhere for a suitable DXpedition location. In discussions with DX Hall of Fame member Kan JA1BK, the call A61AB came up.



Jacky Calvo F2CW dons Arab dress for presentation of his A61AB CW DXpedition slides, at the International DX Convention in Visalia, California.

Kalib A61AB received a donated 205BA 5-element 20-meter beam almost a year ago, and he had yet to put the antenna on his tower. Kan suggested a deal: He would arrange for the donation of a complete kilowatt station to A61AB, consisting of a Kenwood TS-440S transceiver and Kenwood amplifier, if A61AB could arrange official permission for Jacky to go to the UAE, set up the station and the antenna, and operate as long as possible. had visions of a delay of a few weeks, far past the time for his departure.

On this unsettling note, Jacky attempted to explore the tourist facilities of Abu Dhabi. Not speaking Arabic proved a significant handicap, but Jacky did manage to find the old-time market, now enclosed in the center of a brandnew building.

Thanks to the oil wells peppering the Persian Gulf around the island city of Abu Dhabi, the entire city is brand-new, including dozens of mosques elaborately decorated in gold, gems, and crystal. Jacky's conclusion: "No great tourist paradise."

### A61AB At Last!

Finally, Sunday evening rolled around, and Jacky presented himself at the QTH of Kalib A61AB. The two amateurs inspected the 20-meter beam and home-made, self-supporting tower, but it was too late for tower work. Jacky anxiously asked if, since he couldn't work on the tower, could he operate for a while?

Kalib led Jacky to his Yaesu FT-757GX station. Jacky quickly put up a 20-meter antenna, and then looked for a key. There wasn't any! Jacky's CW keyer and paddle were still locked in customs. What to do? Meanwhile another major potential problem disappeared, when Kalib had no trouble getting the gear out of customs, including Jacky's keyer! By Tuesday evening, the beam was up and running. "My contract is finished," Jacky said, and then settled down to some serious operating. He would arrive at A61AB at 9 AM, and, with meal breaks, operate straight through to 10 PM, when he returned to his hotel in town.

"I had no trouble working Europe, but the path to the USA was very difficult, because the European hams would not stand by. Between the QRM, tuner-uppers, and even RTTY interference, stateside contacts were relatively few," Jacky explained at the International DX Convention in Visalia, California, in April.

"Sometimes the same operator would call again with a different call. Perhaps they don't know that I can identify amateurs by their fist. I can certainly recognize the same fist several QSOs in a row. Some of these jokers may find themselves 'not in log,'" he threatened.

### The Last Weekend

Jacky received his final disap-

### An Opportunity

Early this year, one of the top CW operators in the world had an opportunity to do something about the demand for United Arab Emirates on CW. Jacky Calvo F2CW spent 12 days in Abu Dhabi, the capital city of the state.

In early 1988, Jacky, a veteran of a recent Clipperton DXpedition, was discussing a possible trip to Spratly 1S. When Chinese and Vietnamese ships exchanged gunfire over passage through the The deal was quickly accepted, and Kan assembled, packed, and shipped the gear ahead of time to Abu Dhabi, including Jacky's CW paddle and keyer.

### **Initial Setbacks**

Soon after his arrival in Abu Dhabi on Saturday, Jacky called his host A61AB about going to his house and operating. Jacky was especially anxious to get on the air before the end of the weekend, as more DXers can operate on the weekends than during the week. He immediately received two pieces of bad news. Kalib's schedule precluded Jacky coming over to his house to operate until late Sunday evening. Jacky would have to wait nearly 24 hours after arriving in the UAE before making his first contact.

The second disappointment was more ominous: The radio gear was still in customs. Kalib was confident that the gear could be claimed on Monday, but Jacky Fortunately an experienced and resourceful DXpeditioner such as Jacky was not at a loss for long. As Bert 5A@A did in a similar situation, Jacky stripped two wires and started tapping them together: CQ CQ CQ DE A61AB. "It reminded me of my first CW QSOs," Jacky said.

His sending was not up to his usual polished fist, but Jacky persevered, and quickly made his first QSO, a prearranged schedule with his sponsor JA1BK. Kan's response to the jury-rigged key: "Is that CW?"

Two hours later, Jacky put down the two pieces of wire, and headed back to his hotel, since he wasn't allowed to stay overnight in the home of his Moslem host. Jacky made 150 contacts in two hours clicking those wires together, a remarkable feat.

### **The Next Week**

The remainder of the week passed very quickly for Jacky. He first attended to the reason for his presence: assembling, tuning, and erecting the 20-meter beam, "I rationed myself to one hour of work on the beam, and one hour of operating," he explained. pointment of the trip when he learned that he would not be able to operate during his final days in the UAE, over the weekend of March 5 and 6. His host was returning to his studies at the university 100 miles away, and under the restrictions of his guest operator privileges, Jacky was not permitted to operate A61AB unless Kalib was present.

So Jacky wrapped up his A61AB CW DXpedition on Friday evening, after making 3476 QSOs in 35 hours of actual operating time. He made almost all the QSOs on 20 meters, with a handful on 15 meters.

Upon his return to Japan, Jacky quickly answered all QSL requests. However, as of the end of May, the DXCC desk at ARRL Headquarters had not received required documentation to accept these CW A61AB cards for DXCC credit. At the Visalia convention, Jacky was confident that the appropriate paperwork would be available soon.

At Visalia, Jacky showed obvious frustration over making only 3500 contacts in 12 days in Abu Dhabi, but he did a fine job under the restrictions of his host, and he certainly pleased a lot of CW DXers.






## BACK TO BASICS - • - • But far more advanced - - • -

The AR-501, triple mode CW terminal in a small package, is a powerful gear to practice and play with. For the Novice, SWL and Amateur radio operators it detects Morse code between 5 to 30WPM. Just plug the AR-501 to your receiver to start translating the Morse code onto full 32 character LCD display. Very simple and easy to operate. You ask; for code practice?, both receive and transmit? Yes, the AR-501 does just that. It will improve your cord reception and keying technique at the speed you want. More?. it operates as an electronic keyer both standard and iambic. More Yet? How about a printer port? You bet, the AR-501 provides parallel printer port for hard copy. You can Log the QSO, and Practice. It will help you immeasureably. We even offer a standalone Nicad operated thermal printer as an option. ACCESSORIES SUPPLIED: The AR-501 Radio telegraph terminal comes complete with Receiver cable, DC Power cable, Miniature Phone plug, Miniature stereo phone plug, Spare fuse, Wall receptacle style power adaptor and Instruction manual. ACCESSORIES AVAILABLE: CC-501 Parallel printer cable — \$30.00/DPU-411 Standalone Thermal printer with 8K buffer.—\$235.00

ORDERING INFORMATION: For fastest service, call 800-523-6366 from 9 A.M. to 4 P.M. P.S.T. Send mail orders to: ACE Communications, Inc. 22511 Aspan Street, Lake Forest, CA 92630. VISA and MasterCard orders and certified or cashier's check or money order shipped within 48 hours of receipt. Rush service by UPS/Overnight, UPS/2nd Day Air and Federal Express is available at extra shipping charges. Purchase orders accepted from Government agencies. CA residents add 6% sales tax. COD is \$3.00 extra. WARRANTY INFORMATION: The AR-501 covered by One Year Warranty. Extended warranty service available at the following rates: 3 Years—\$25.00, 2 Years—\$15.00. SATISFACTION GUARANTEE: If, for any reason, the ORIGINAL PURCHASER, is not satisfied with the unit purchased, a full refund of the purchase price will be issued if the unit and all accessories are returned to us UNDAMAGED WITHIN 25 DAYS of the date of original purchase (Invoice date). This policy excludes any additional freight that may be incurred, and in no event modifies or limits the limited warranty.



## SPECIALISTS IN FAST TURN P.C. BOARDS

PROTO TYPE P.C. BOARDS AS LOW AS \$25.00

- SINGLE & DOUBLE SIDED
- PLATE THROUGH HOLES
- TEFLON AVAILABLE
- P.C. DESIGN SERVICES FOR MORE INFORMATION.

Midland Technologies

34374 EAST FRONTAGE ROAD BOZEMAN, MT 59715 (406) 586-1190

**CIRCLE 252 ON READER SERVICE CARD** 



 Encoder / Decoder-use with SSB / CW / FM / AM. Novice to extra . Encoder sends 2 strings of "dits" at precise speed, 225 combinations . Decoder mutes speaker until signaled . Built-in speaker . Alarm enable output . Mobile mounting bracket . 13.8 VDC . Easy to hook up . Great for mobile to base use. HF traffic nets, etc. Send or call for complete info



### COMMODORE OWNERS!!

12 Volt C64, Vic20 mobile/portable power supplies. Take your computer on Field Day, Vacation, Anywhere!

> 12 V pwr supply \$42.95 Add \$6 postage/handling

### PACKET RADIO !!

Everything you need to get on packet with your Commodore.

Includes Digicom-64, Public Domain TNC emulator disk and all parts to build packet modem.

VHF kit: \$29.95 Assembled: 79.95 VHF/HF kit: 39.95 Assembled: 89.95

DEVCOM 336 Joya Loop Los Alamos, NM 87544 (505) 672-9742

WD4BUM'S 1/4 WAVE MAG. MOUNT ANTENNAS ONLY \$13.00 Complete with strong chrome plated maganet & 15" RG58 coax a PL259 is installed. ORDER- M300 for 2 Meters

> - M301 for 220 Mhz - M302 for 440 Mhz

SEND CHECK, M.O., VISA or M.C.

### To: MOBILE ANTENNAS and ACCESSORIES LAKEVIEW CO. P.O. Box 5706 • Anderson, SC 29623 1-803-226-6990

Catalog available - Dealers welcome

### **CIRCLE 311 ON READER SERVICE CARD**

## **IRON POWDER and FERRITE PRODUCTS**

J.



Fast, Reliable Service Since 1963

Small Orders Welcome

Free 'Tech-Data' Flyer

Toroidal Cores, Shielding Beads, Shielded Coil Forms Ferrite Rods, Pot Cores, Baluns, Etc.

12033 OTSEGO STREET, NORTH HOLLYWOOD, CALIFORNIA 91607



### THE RF CONNECTION

### "SPECIALIST IN RF CONNECTORS AND COAX"

Part No.	Description	Price
PL-259/USA	UHF Male Phenolic, USA made	\$ .60
83-1SP-1050	PL-259 Phenolic, Amphenol	.85
83-822	PL-259 Teflon, Amphenol	1.50
PL-259/ST	UHF Male Silver Teflon, USA	1.50
UG-175	Reducer for RG-58	.20
UG-176	Reducer for RG-59 & MINI 8	20
UG-21D/U	N Male RG-8, 213, 214, Amphenol	2.95
UG-21B/U	N Male RG-8, 213, 214, Kings	4.00
9913/PIN	N Male Pin for 9913, 9086, 8214	
Southern .	fits UG-21D/U & UG-21B/U N's	1.50
UG-21D/9913	N Male for RG-8 with 9913 Pin	3.95
UG-218/9913	N Male for RG-8 with 9913 Pin	4.75
UG-146/U	N Male to SO-239, Teflon USA	5.00
UG-83/U	N Female to PL-259, Tefion USA	5.00

"THIS LIST REPRESENTS ONLY A FRACTION OF OUR HUGE INVENTORY"

### THE R.F. CONNECTION 213 North Frederick Ave. #11 Gaithersburg, MD 20877 (301) 840-5477

PRICES DO NOT INCLUDE SHIPPING PRICES SUBJECT TO CHANGE VISA, MASTERCARD, ADD 4% UPS C.O.D. ADD \$2.25 PER ORDER



### **Bring things down for** safety and convenience.

Never climb your tower again with this elevator system. Antennas and rotator mount on HAZER, complete system trams tower in vertical upright position. Safety lock system operates while raising or lowering. Never can fall.

Complete kit includes winch, 100 ft. of cable, hardware and instructions. For Rohn 20 and 25 G Towers.

Hazer 2-Heavy duty alum. 12 sq. ft. load	\$297.00 ppd.
Hazer 3-Standard alum. 8 sq. ft. load	\$213.00 ppd.
Hazer 4-Heavy galv. steel 16 sq. ft. load	\$278.00 ppd.
NEW for ROHN 45 and 55 1	Towers

Hazer 8-Heavy duty galv. steel 16 sq. ft. load Ball Thrust Bearing TB-25 for any of above

CALL \$64.50 ppd.

Send for free details of aluminum towers specifically engineered for use with the Hazer. Two sizes; M-13 (13" wide) and M-18(18" wide). All bolted construction, no welds. Easy to install hinge base, walk up erection. Complete tower UPS or air freight shippable. Pre-assembled or kit form.

Satisfaction guaranteed. Call today and charge to Visa, MasterCard or mail check or money order.

**GLEN MARTIN ENGINEERING INC.** Rte 3, Box 322 Boonville, MO 65233 (816) 882-2734 FAX 816-882-7200 **CIRCLE 72 ON READER SERVICE CARD**  **1 ANTENNA = 9 BANDS** 

**CIRCLE 4 ON READER SERVICE CARD** 

The GARANT GD-6 dipole was tested and recommended by TCA (The Canadian Amateur; similar to QST) in June 1985. The GD-6 and GD-8 were tested and recommended as first choice in a test of three wire antennas by the CNIB (Canadian National Institute for the Blind.) TCA and CNIB confirmed that the GARANT GD-antennas need no tuner on all bands tested. MODEL BANDS I ENGTH

	or mean	
GD-8:	80-40-20+17-12-10M	137
GD-8:	80-40-30-20-17-15-12-10M	137
GD-7:	160-80-40-20-17-12-10M	255'
GD-9:	160-80-40-30-20-17-15-12-10M	255

Choose between 500W PEP or 2KW versions. Install as a horizontal dipole or an inverted-V. SWR usually better than 1.5:1. No tuner needed if properly installed. See letters of our ham customers in our data report. The GD-windom dipoles are no dummy load antennas. Our special GD-balun (500W or 2KW) matches the low impedance (50 $\Omega$ ) coax feedline to the high impedance windom-type antenna. All GARANT GD-windom dipoles come with a 3-year limited warranty and a 10-day money-back guarantee. Who else has that much confidence in his products?

VE2MNL, Michel: "I have installed my GD-7. Only one antenna to cover 7 bands with practically perfect SWR on all bands. VE1AZZ, Gordon on his GD-8: "I find the SWR exactly as you claimed." VE7TH, John on his GD-9: "FB on all bands. Great for DX." VE7BKU. Rob on his GD-8: "A great antenna Excellent bandwidth." VEIVCO, Stu: "Very pleased with the GD-6/2KW. In less than six months operation have logged over 85 different countries. Recommend it to anyone considering a wire antenna.



Write or phone for our free data report on all our GARANT GD-windom dipoles with technical data, actual SWR curves, customer comments, and our low factory direct prices. Take advantage of our sale prices. We ship worldwide & accept VISA or MASTERCARD GARANT ENTERPRISES 227 COUNTY BLVD., Dept. 28 THUNDER BAY, ON. P7A 7M8, CANADA

INFO HOTLINE 1-807-767-3888

**CIRCLE 115 ON READER SERVICE CARD** 

Number 26 on your Feedback card

# **AERIAL VIEW**

### Antenna News

Arliss N. Thompson W7XU Route 3, Box 224 Sioux Falls, SD 57106

### **Ground Systems** for HF Verticals

"The antenna here is a vertical." So goes a commonly heard comment during QSOs on the HF bands. Although hams frequently consider the vertical a second class antenna and malign it as an antenna that "radiates equally poorly in all directions," the vertical is very effective in the proper setting. This month's Aerial View aims to dispel some of the misconceptions surrounding ground system requirements for quarterwave vertical antennas, and give hints on optimizing vertical performance.

### Q & A Time

Q. Why do vertical antennas require ground systems?

A. The ground system of a

effects of the surrounding countryside on a vertical's DX performance. This relationship explains why some hams in regions of poor soil conductivity have poor results with verticals even after they installed an elaborate system of quarter-wavelength radials.

Q. How big does an effective ground plane need to be?

A. At least 120 radials, each 1/2-wavelength long. Such a system is obviously impossible, however, for all but a fortunate few. Ground conductivity plays an important role here-many more radials are necessary if the ground has poor conductivity (in the desert or in a typical city, for example) than if the conductivity is high (salt water). The rule of thumb is to install as many radials as possible.

Note, however, that for any given number of radials, there is an optimum length for those radials. In other words, four radials each 50 feet long are not equivalent to 20 radials that are each 10 feet long, even though 200 feet of wire is involved in both cases. N2MF (QST, June 1985, pp. 28-30) discussed details for optimizing radial systems in this regard. See some of his results in Table One. Bear also in mind that, when using a vertical shorter than a quarter-wavelength, the importance of a good radial system increases. This is due to the low radiation resistance of electrically short verticals. Since efficiency is related to the ratio of radiation resistance to ground losses, it becomes increasingly important to minimize ground losses as radiation resistance drops. Owners of trap verticals take note.

sounds like a lot of work. How much difference will it actually make?

A. Based on Edward's (N2MF) work, a system of four radials, each 0.1-wavelength long, results in a signal approximately 4 dB down from a system of 100 radials that are each 0.4-wavelength long when installed over poor ground. Going to a radial system of 120 radials, each 0.5-0.6-wavelength long, doesn't improve the antenna's efficiency over that of the 0.4wavelength, 100 radial system, but could lower the wave angle as much as 10 degrees compared to the four radial system (Devoldere, J., Low-Band DXing, ARRL, 1987, p.2-23). There's somewhat less improvement with good-excellent ground conductivity, but, for maximum performance, a radial system is almost always necessary.

may be bare or insulated (the latter will probably last longer when exposed to the elements), and should be copper whenever possible. Steel electric fence wire, although inexpensive, corrodes rapidly, and so loses its effectiveness as a conductor, when in contact with the earth.

Q. How should I install the radials?

A. Place them directly on the surface of the ground (anchored with nails or wire hooks if necessary) or bury them a few inches. They should radiate from the base of the antenna like spokes from a wheel, but, if necessary, bend the wires to conform to the space available.

Q. Isn't it true that a vertical that is 1/2-wavelength in height doesn't require a ground system?

A. No. A 1/2-wavelength tall vertical presents a high

## "...ground rods... hardly improve the RF ground at high frequencies."

Some Misconceptions

impedance at its base, so ground

losses are less critical for antenna

efficiency than with a 1/4-wave

antenna. As I mentioned above,

however, the ground system

serves more than one purpose.

To get maximum performance

from a vertical, install it in a loca-

tion that exhibits good ground

conductivity. If only a rudi-

mentary radial system is possible

quarter-wave vertical acts as an electrical mirror image that allows that antenna to be resonant on the same frequency as an ungrounded half-wave antenna. Currents induced in the ground by the vertical radiator are returned to the base of the antenna through the ground. Since current flowing through a lossy conductor means lost power, the best ground system is a low-loss one. Low ground losses mean improved antenna efficiency. For most hams, that means an extensive ground (radial) system around the base of the antenna. A good ground system requires, in most instances, a fair amount space around the base of the antenna-often not available in settings such as city lots.

Hams also often overlook another important aspect of the ground system: its effect on a vertical's low angle of radiation. Good ground conductivity for many (up to 100!) wavelengths around the antenna is necessary to maximize low angle radiation. In most instances, however, it's impractical to extend the radial wires of a ground system to the point where they begin to significantly affect the angle of radiation-and there's also the problem of the often profound

Q. A good ground system

001110	11100	011000	

Q. How about ground rods?

A. Using a ground rod, or even several rods tied together, in place of a radial ground system is a common misconception propagated by some antenna manufacturers. While ground rods are effective DC grounds, they hardly improve the RF ground at high frequencies. They are worth a try if the ground conductivity larly high, or if no radial possible, but they are no lent to even a minimal r tem under most circums

Q. What gauge wire use for the radials?

A. Since the current the ground system is among the various rad size is unimportant if more than 4-6 radials.

	internet provide a provide provide the providet the provide the provide the provide the provide the provide the providet the prov
is particu-	in an area of poor soil conditions,
system is	it's likely a 1/2-wave vertical will
ot equiva-	be more efficient than a 1/4-wave
radial sys-	antenna. Poor conductivity in
stances.	the far field, however, may pre-
should I	vent either antenna from being a
	good low angle radiator. In that
flowing in	case, a horizontal antenna mount-
s divided	ed at a reasonable height above
dials, wire	ground will likely outperform
there are	either of the verticals, even in
The wire	DX applications.
	the the send former
1.1.1.1.1.1.1.1	Up, Up and Away
and the second	Q. What sort of ground system
1000	do I need for non-ground-mount-
	ed verticals?
	A. Verticals mounted above
and the second second second	around are around plane anten

bove ground are ground-plane antennas. If a ham can place the antenna a moderate distance above the earth, it's possible to use a simulated ground that's considerably simpler than the standard radial system used for ground-mounted antennas. A

Number of	Optimum length (fraction
radials	of wavelength)
4	0.10
12	0.15
24	0.25
48	0.35
96	0.45
120	0.50

typical simulated ground (known as a ground plane) is four wires, each ¼-wavelength long, radiating horizontally from the base of the antenna. Together with the ¼-wavelength vertical antenna, they form a resonant -wavelength system.

While just one radial and the vertical alone would form a resonant system, other radials are needed to cancel out the horizontal component of the radiated signal. Even two radials, recommended by the installation instructions that come with some multi-band HF trap verticals, still doesn't give complete cancellation of the signal's horizontal component. Use four wires if possible.

Note also that, unlike the case with the grounded antenna, radial length is critical here. Cut the ground-plane antenna radials a 1/4-wavelength.

Q. How high should I mount the ground of a ground-plane antenna?

A. The old adage, "the higher, the better," usually holds true here. If the radials of the ground plane are close to the earth or nearby structures, there may be associated losses due to capacitive coupling to those objects. Also, like horizontal antennas, its height above ground affects a ground plane antenna's angle of radiation.

an- tenna when the ground system requirements are considered. The ground plane antenna has reduced needs in that area, but, even so, its radials take up as much room as a dipole. Mounted well above ground, however, a

"... ground conductivity far from the antenna controls how well a vertical functions as a low-angle radiator."

This explanation for this involves the summation and cancellation of the direct and ground-reflected waves at various wave angles. Various editions of the ARRL Antenna Book contain graphs and text that further explain this effect.

### **Take Home Messages**

First, unless the antenna is located in a salt marsh or by the ocean, a properly installed ver- tical is not a limited-space ground-plane antenna can be a good low-angle radiator.

Second, ground conductivity far from the antenna controls how well a vertical functions as a lowangle radiator. Long radials can lower the angle of radiation by improving ground conductivity, but short radials have little effect in that regard. In short, a ham living on a small city lot may very well find more DX on his horizontal dipole than on a vertical installed with a marginal radial system, even though the vertical is commonly considered a DX antenna.

Third, ground rods are no substitute for even a few radials, let alone an extensive ground system. Going from no radials to an extensive radial system will give the same effect as more than doubling transmitter output power in areas of poor soil conductivity. If an electrically short vertical is involved, the change in performance will be even more dramatic.

Last but not least, the amateur with only two square feet of backyard and absolutely no room for radial systems or horizontal antennas should go ahead and try a vertical. It will very likely exhibit low efficiency, will not be a particularly effective DX antenna, and quite likely will "radiate equally poorly in all directions," but you *will* make contacts. Just keep its limitations in mind.

### Address change

Please note my new address above. I welcome any comments and questions regarding past and future columns!



P.O. Box 6522 220 N. Fulton Ave. Evansville, IN 47719-0522

### Store Hours MON-FRI: 9AM - 6PM SAT: 9AM - 3PM CENTRAL TIME

SEND A SELF ADDRESSED STAMPED ENVELOPE (SASE) FOR NEW AND USED EQUIPMENT SHEETS

WARRANTY SERVICE CENTER FOR: ICOM, YAESU, TEN-TEC

FOR SERVICE INFORMATION CALL (812) 422-0252 MONDAY - FRIDAY 9:00 AM - 12:00 NOON





### FT-747GX

- 100 Watts of Economical Performance
- Dual VFO's, 20 Memories
- Receives from 100 kHz-30 MHz
- Built-in CW Filter + More



### FT-212 RH

- 2 Meter Mobile
- Optional, Internal Digital
- Voice Recorder
- RX 138-174 MHz
- TX 144-148 MHz
- 45 Watts Output
- FT-712 RH Available for 70cm



### IC-32AT

- New Dual Band HT
- RX-138-174 MHz
- 440-450 MHz • TX-140-150 MHz
- 440-450 MHz
- 5 Watts Output on Both Bands
- Full Duplex & 40 Memories



### IC-228A

- 25 Watt, 2 Meter FM Mobile
- RCV 138-174 MHz
- TX 140-150 Mhz
- 20 Memories





### PARAGON

- Full Featured Synthesized HF Transceiver
- General Coverage Receiver
- · 100w Output
- · SSB, CW, FSK, Optional FM
- 62 Programmable Memories
- Made In USA

## VHF/UHF AMPS

- High VSWR and Overdrive Protection
- 5 Year Warranty, 6 Months on RF Transistors
- All Units have GaAsFET Receive Pre-amps

Multi-Mode Data Controller

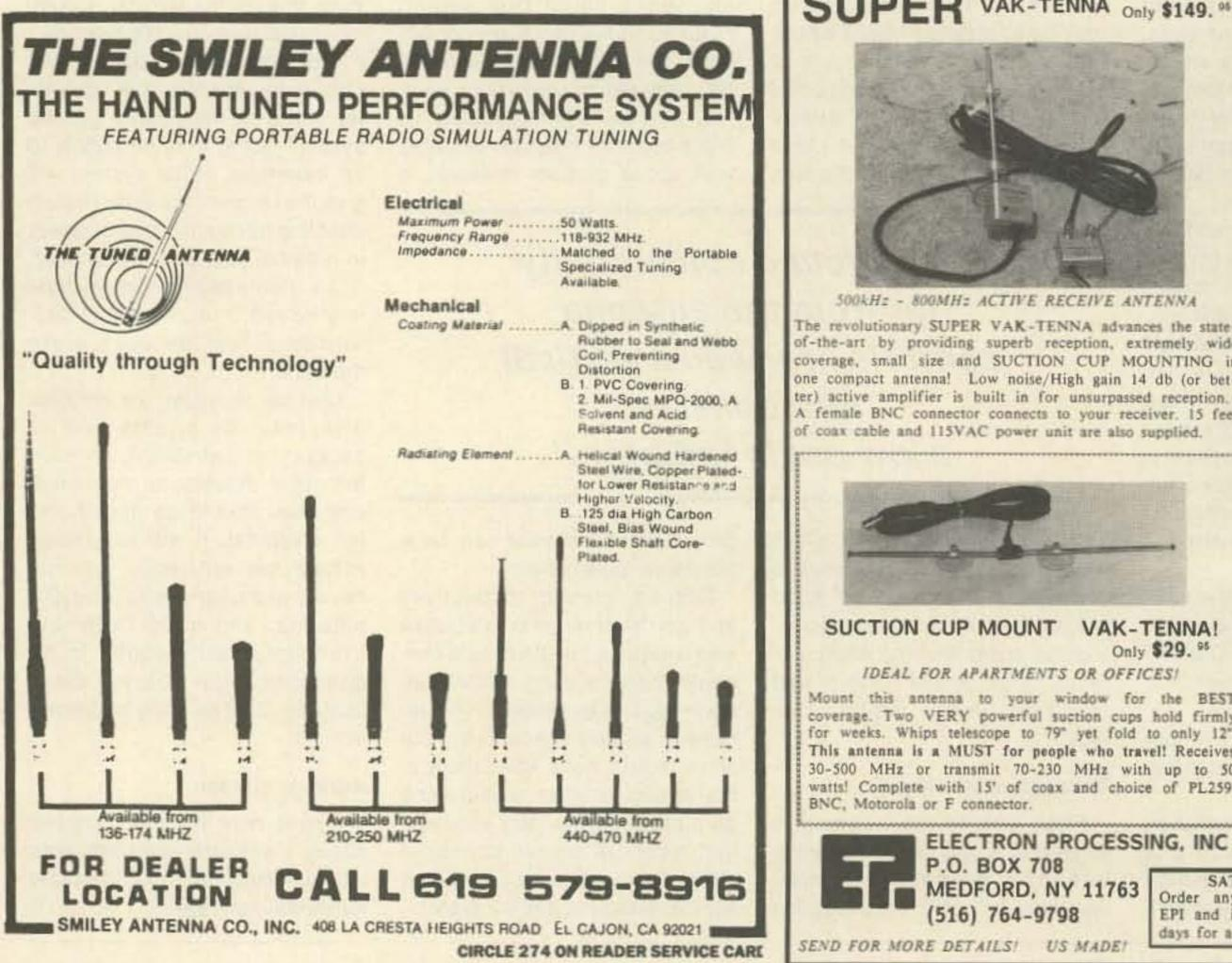
Packet, RTTY, ASCII, CW, WEFAX.

SSTV. Contest Memory Keyer



Indiana and Information Call 1-812-422-0231

MFJ-1278



ON IBM XT<sup>\*</sup>

AND CARDS

SYSTEM #3 \$799.00

MOTHERBOARD WITH BIOS CON-

TAINING 256K OF RAM UPGRAD-

ABLE TO A FULL 640K OF RAM. FLIP TOP CASE. XT/AT LOOK ALIKE KEY-

BOARD. 150 WATT POWER SUP-

PLY. COLOR GRAPHICS CARD WITH

RGB AND COMPOSITE OUTPUTS.

BATTERY BACKUP. TWO FLOPPY


COMPOSITE MONITOR.

## SUPER VAK-TENNA Only \$149. 44



500kHz - 800MH: ACTIVE RECEIVE ANTENNA

The revolutionary SUPER VAK-TENNA advances the stateof-the-art by providing superb reception, extremely wide coverage, small size and SUCTION CUP MOUNTING in one compact antenna! Low noise/High gain 14 db (or better) active amplifier is built in for unsurpassed reception. A female BNC connector connects to your receiver, 15 feet of coax cable and 115VAC power unit are also supplied.



SUCTION CUP MOUNT VAK-TENNA! Only \$29. 95

### IDEAL FOR APARTMENTS OR OFFICES!

Mount this antenna to your window for the BEST coverage. Two VERY powerful suction cups hold firmly for weeks. Whips telescope to 79" yet fold to only 12". This antenna is a MUST for people who travel! Receives 30-500 MHz or transmit 70-230 MHz with up to 50 watts! Complete with 15' of coax and choice of PL259. BNC, Motorola or F connector.



Kathy Sec "These products are A-OK!"

### SIGNAL INTENSIFIERS Priced from \$29. 95 A HEARING AID FOR YOUR RECEIVER OR SCANNER! The State of the Art in WIDEBAND preamps! Make small antennas perform like BIG ones! Fully Assembled and BUILT TO LAST! - 110 VAC or 12 VDC powered! VHF/UHF or MF/HF available! Many models! Send for specs! CONTRACTOR OF ET AMPLIFIER

Add \$3 Shipping/Handling. NY add Sales Tax.

SATISFACTION GUARANTEED! Order any product (except software) from EPI and if not satisfied return it within 15 days for a full refund (less shipping/handling).

**CIRCLE 291 ON READER SERVICE CARD** 

### Special OUTSTANDING PRICES **COMPATIBLE SYSTEMS!** SYSTEM #1 \$299.00 1999991 MOTHERBOARD WITH BIOS AND ZERO K OF RAM UPGRADABLE TO A FULL 640 K RAM, FLIP TOP CASE. XT/AT LOOK ALIKE KEY-BOARD. 150 WATT POWER SUP-PLY WITH ALL THE POWER NEEDED TO RUN EXTRA DRIVES

(\*) · IBM IS A REGISTERED TRADEMARK OF INTERNATIONAL BUSINESS MACHINES CORP.

Seagate ST-225, 20 MHz hard drive with control card available with any system for \$319.00. Offer good thru 2/29/88. Call for customized systems.

## SYSTEM #2 \$499.00

MOTHERBOARD WITH BIOS AND ZERO K of RAM UPGRADABLE TO A FULL 640K OF RAM. FLIP TOP CASE. MULTI I/O CARD WITH TWO DISK XT/AT LOOK ALIKE KEYBOARD, 150 DRIVE PORTS, ONE PARALLEL WATT POWER SUPPLY. DUAL DISK PORT, ONE SERIAL PORT AND ONE DRIVE CARD WITH CABLES. ONE SERIAL PORT OPTION, ONE GAME FLCPPY DRIVE DS DD 360K. A COLOR PORT, CLOCK AND CALENDAR WITH GRAPHICS CARD WITH RGB AND COMPOSITE OUTPUT. (ALL YOU NEED DISK DRIVES DS DD 360K AND A IS A MONITOR)

SHIPPING INFORMATION: PLEASE INCLUDE 10% OF ORDER FOR SHIPPING AND HANDLING CHARGES (MINIMUM \$2.50, MAXIMUM \$10) CANADIAN ORDERS, ADD \$7.50 IN US FUNDS, MICHIGAN RESIDENTS ADD 4% SALES TAX, FOR FREE FLYER, SEND 22° STAMP OR SASE.

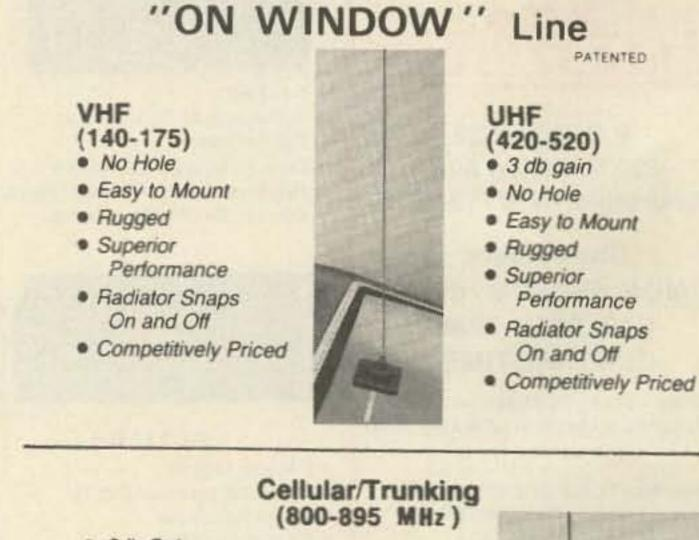
#### DEALER FOR HAL-TRONIX, INC. TEN-TEC & MFJ P.O. BOX 1101 DEPT. N HOURS: 12:00-6:00 EST Mon-Sat 12671 DIX-TOLEDO HWY SOUTHGATE, MICH. 48195 PHONE (313) 281-7773

**CIRCLE 175 ON READER SERVICE CARD** 

'HAI

HAROLD C. NOWLAND

W8ZXH




Look at our MOBILE MARK

- 3db Gain
- No. Hole
- Easy to Mount
- Rugged Goes through Car Wash Without Removal
- Superior Performance
- Broad Bandwidth
- Small Size
- Competitively Priced

EMARK, NC . COMMUNICATIONS ANTENNAS brings imagination and innovation to antennas ..... and has been

since 1948!!



3900-B River Road Schiller Park, IL 60176 312-671-6690

**CIRCLE 163 ON READER SERVICE CARD** 

76 73 Amateur Radio • September, 1988

Number 27 on your Feedback Card

# PROPAGATION

## by Jim Gray W1XU

Jim Gray W1XU P.O. Box 1079 Payson, AZ 85541

### A Look at the Recent Past

In late June and early July (as this is being written) the Solar Flux has reached a value of 193 which is the highest since Cycle 21. Normally, you would think that this would bring spectacular DX-but not so! There are some mitigating circumstances: the time of year and the magnetic field of the earth. Unfortunately, these high values of solar flux have been accompanied by high values of the "A" index - the planetary magnetic field index. These have been running anywhere from 10 to 30, which indicates an unsettled to active magnetic field. As you know, when the earth's magnetic field is disturbed like this, HF propagation suffers. Deep fading conditions on a given path, higher than usual QRN, and some paths being closed entirely. Also, when the sun shows great activity (there have been large sun spot groups visible on the disk, frequent solar flares and proton events) the earth's ionosphere can become over-ionized! When over-ionization occurs (and this increases as the sun climbs above the horizon and peaks at local noon sun time-lasting until late afternoon) HF signals are absorbed rather than reflected/refracted. Finally, to add the icing to the cake, the earth is farther from the sun at this time of the year than it is in winter, although the northern hemisphere is tilted toward the sun. Longer hours of daylight mean more signal absorption over longer periods, and HF suffers accordingly. The ideal conditions

of equal day and night hours (spring and fall equinoxes) are the best for HF.

The other side of the coin, of course, is the absolutely splendid effect on VHF-UHF conditions that the active sun produces. Maximum usable frequencies rise above 50 MHz, meaning that six meters is open on occasion, and indeed we have had some really good openings on six, in June and July. Rarely, but frequently enough to be exciting, auroral conditions exist during times of peak solar activity-especially flare activity-and auroral propagation in the high latitudes takes place on the two-meter band and above. To summarize the condition for the summer, VHF/UHF are above average in activity, while HF suffers badly. The one right spot for HF has been the sporadic E activity when short skip on 10, 12 and 15 meters reigns supreme in the summertime.

### Outlook for September

Fortunately, this is all behind us now, and you are looking at a month when DX activity on the HF bands should be superb! The Fall Equinox approaches (September 22nd), solarflux levels and the sun spot count is higher than ever, and the high absortion levels of summer are gone. Now, you'll be having fun on all HF frequencies from 20 through 10 meters. These bands will be open until well after local darkness in the evening hours, and they will open early in the morning. It looks like the first and last weeks of the month will be very good, while the middle two weeks will be only fair to poor. It is likely that the "A" index will remain high

on many days, which is not exactly to our liking, but it's one of those things we have to expect. All evidences point to an early peak of Cycle 22, and perhaps a longer than usual period of peak activitywhich may not be quite as high as in the previous cycle, but certainly high enough to provide maximum enjoyment for DXers.

October will be very good, too, from all appearances, and the various contests that month will probably set all-time records for high scores. By now, we hope you have used the summer to good advantage and that your HF antenna arrays are in place and ready for action...because you'll be in the middle of it this fall!

I think you'll find the bands somewhat better than this daily chart for September shows, but I'm hedging my bets a little bit in view of the somewhat unusual nature of the solar behavior for the last month or two.

It looks like the period between about the 10th and 24th will not be very good...but I could be very wrong. Your best plan will be to check with WWV frequently at 18 minutes past the hour to get the latest reports of A and K index values, and the Solar Flux values.

You will find that when the A index is below 10 and the Solar Flux is above 150, DX conditions should be superb. Try the other chart for a look at maximum usable frequencies to plot the best times from your area to the DX points of interest, and choose the time of day that seems most likely to produce results. You will notice that some paths will be very difficult, while others will be open for most of the day and night.

Make the best of your opportunities, and be prepared to be flexible because the days suggested to be F, P or G may not work out that way at all. I think we'll be lucky to find a correct call about 75–80% of the time.

Let me know how these forecasts are working for you.

EASTE	RI	V	UN		EL	)	21	A	E	2	10	):
GMT	00	02	04	06	08	10	12	14	16	18	20	22
ALASKA	15	20	+	-	-	-	20	20	1	-	-	15
ARGENTINA	20	20	40	40	-	12	4	-		10	10	15
AUSTRALIA	15	-	20	-	-	48	20	20				15
PANAMA	15	20	40#	40+	40	14	20	20.	20	10	15	15
WESTERN EUROPE	40	40	404	40	+	-	20	15	10	10	20	20
HAWAII	15	20	20	40	40	40	20	20	-	-	10	10/1
INDIA	T.	-	-	-	-	-	20	20	14	-	-	+
JAPAN	15	20	-	1	-	-	20	20	-		-	15
MEXICO	15	20	40*	40*	40	-	20	20	20	10	10	15
PHILIPPINES	-	-	-	-	-	-	20	20	$\sim$	-	-	-
PUERTO RICO	15	20	400	40%	40	-	. 20	20	20	10	10	_15
SOUTH AFRICA	20	-	-	10	+	-	1	-	15.	.15	10	20
U.S.S.R.	40	40	+	1	-	-	-	15	25	20	-	-
WEST COAST	40	80	020	-	-	-	1-1	20	20	20	15	40
CENTR	A	L	U	VIT	E	D	ST	A	TE	S	TC	):
ALASKA	15	-	-	-	-	-	-	-	-	-		15
ARGENTINA	15	20	20	40	40	-	-	-	-	-	10	15
AUSTRALIA	15	20	20	20	-	40	80	-	-	-	-	15
PANAMA	15	20	20	40#	40=	-	-	15	15	10	10	15
WESTERN EUROPE	-	40/80	40/80	-	-	15/20	15	15	20	20	20	
HAWAII	15	20	20	40	40	40*	80	20	-	-	10	15
INDIA	-	-	-		721	-	-	20	-	-	-	
JAPAN	35			-			-					_
MEXICO	15	20	20	40*	40*	-	-	15	15	10	10	15
PHILIPPINES	15	20	-	-		-	-	20	-	-		
PUERTO RICO	15	20	20	40#	40*	-		15	15	10	10	15
SOUTH AFRICA	20	-	-	-	-	-	-	-	-	15	15	20
U. S. S. R.	-	-	-		-		120	20	15	20	-	-
WESTE	RN	J	UN	JIT	E	D	ST	A	TE	S	тс	):
ALASKA	10/15	15	15	20	20	20	40	40	-	-	-	15
ARGENTINA	10/15	20	20	40	-	-	-	-	-	-	15	10/1
AUSTRALIA	10	15	15	20	20	40-	40	40+	20	20	23/20	15
PANAMA	20	20	-0/20	40/20	40	-	141	20	15	15	10	10
WESTERN EUROPE	-	-			-	-	-	-		15/20	15/20	-
HAWAII	10	15	20/15	40	40#	404	40	40	-	30	20	20
INDIA	15/30	15/20			-	-	-	-	20-		-	
JAPAN	10/19	15	15	20	20	20	40-	50-	-	-		15
MEXICO	20	20	49/20	40/20	40		+	20	15	15	10	10
PHILIPPINES	15/20	15/20	-	30+	-	-0-	-01-	-	-30	20	-	TV:
PUERTO RICO	20		40/20	40/20	40	-		20	15	15	10	10
SOUTH AFRICA	20	20	-	+	-	-	+	+	-	15		20/1
U. S. S. R.	-	-	-		-	-	-	-	20	-		-
EAST COAST	40	AG I	-	-	-	1.00	-	20	20	20	15	D4

SUN	MON	SEF	TEM	BER	FRI	SAT
				1	2	3
	-	-	-	G		G
4	5	6	7	8	9	10
G	G	G	0	G-F	F	F-P
11	12	13	14	15	16	17
F-P	F-P	F-P	F	F	F-P	P
18	19	20	21	22	23	24
Р	P-F	F	F-0	G	F	F-P
25	26	27	28	29	30	12-20
F	F-G	G	0	G-F	F	

\* Possible 80 meter opening — Difficult path

		which is a set of the
HF Equipment Regular SALE IC-781 Xcvr/Rcvr/ps/tuner/scope 5995.00	IC-475A 25W 440 FM/SSB/CW w/ps 1399.00 1099 IC-475H 75W 440 FM/SSB/CW1599.00 1289	MasterCard V/SA' V/SA' Nand-helds Regular SALE 289.00 259 <sup>95</sup> 10-2AT with TTP
IC-761 Xcvr/Rcvr/ps/tuner	IC-575A 25W 6/10m xcvr w/ps 1399.00 1249	IC-3AT 220 MHz, TTP 349.00 299 <sup>95</sup> IC-4AT 440 MHz, TTP 349.00 299 <sup>95</sup> IC-02AT/High Power 409.00 349 <sup>95</sup> IC-03AT for 220 MHz 449.00 349 <sup>95</sup> IC-04AT for 440 MHz 449.00 389 <sup>95</sup> IC-02AT for 2m w/TTP 329.00 289 <sup>95</sup>
HM-36         Scanning hand microphone         47.00           SP-20         Ext. speaker w/audio filter         149.00         139 <sup>95</sup> FL-101         250         Hz         1st         IF         CW filter         73.50           FL-53A         250         Hz         2nd         IF         CW filter         115.00         109 <sup>95</sup> FL-102         6         kHz         AM filter         59.00	IC-471H 75W 430-450 Closeout 1399.00 989 <sup>95</sup> PS-35 Internal power supply 219.00 199 <sup>95</sup>	IC-u4AT 440 MHz, TTP 369.00 299 <sup>95</sup> IC-2GAT for 2m, TTP 429.00 379 <sup>95</sup> IC-4GAT 440MHz, TTP 449.00 399 <sup>95</sup> IC-32AT 2m/440MHz 629.00 559 <sup>95</sup> IC-u2A for 2m w/o TTP
EX-310 Voice synthesizer	AG-35 Mast mounted preamp 99.95 AG-35 (Purchased with IC-471H) 99.95 9 <sup>95</sup> SM-6 Desk microphone	Reg. \$299 - Closeout \$25995Aircraft band handheldsRegular SALEIC-12AT 1W 12GHz FM HT/batt/cgr/TTP473.00 36995A-2 5W PEP synth. aircraft HT525.00 47995A-20 Synth. aircraft HT w/VOR625.00 56995Accessories for all except microsRegular
IC-751A         9-band         xcvr/.1-30         MHz         rcvr 1699.00         1449           PS-35         Internal power supply         219.00         199 <sup>55</sup> FL-32A         500         Hz         CW filter (1st IF)         69.00	UT-15S UT-15S w/TS-32 installed 96.00 VHF/UHF/1.2 GHz Mobiles Regular SALE IC-37A 25w 220 FM/TTP mic Closeout 499.00 349 <sup>95</sup> IC-47A 25w 440 FM/TTP mic Closeout 549.00 399 <sup>95</sup> PS-45 Compact 8A power supply 145.00 134 <sup>95</sup>	BP-7         425mah/13.2V         Nicad         Pak         use         BC-35         79.00           BP-8         800mah/8.4V         Nicad         Pak         use         BC-35         79.00           BC-35         Drop in desk charger for all batteries         79.00         80         80         80         90 <t< td=""></t<>
FL-63A       250 Hz CW filter (1st IF)       59.00         FL-52A       500 Hz CW filter (2nd IF)       115.00 109 <sup>95</sup> FL-53A       250 Hz CW filter (2nd IF)       115.00 109 <sup>95</sup> FL-33       AM filter	UT-16/EX-388 Voice synthesizer 34.99 SP-10 Slim-line external speaker 35.99 IC-28A 25W 2m FM, TTP mic 469.00 409 <sup>95</sup> IC-28H 45W 2m FM, TTP mic 499.00 439 <sup>95</sup> IC-38A 25W 220 FM, regular mic 459.00 369 <sup>95</sup> IC-38A 25W 220 FM, TTP mic 489.00 389 <sup>95</sup>	LC-02AT Leather case for DIx models w/BP-7/8 54.50 Accessories for IC and IC-O series Regular BP-2 425mah/7.2V Nicad Pak - use BC35 49.00 BP-3 Extra Std. 250 mah/8.4V Nicad Pak 39.50 BP-4 Alkaline battery case
	IC-48A 25W 440-450 FM, regular mic 459.00 369 <sup>95</sup> IC-48A 25W 440-450 FM, TTP mic 509.00 449 <sup>95</sup> HM-14 Extra TTP microphone 59.00 UT-28 Digital code squelch 39.50 UT-29 Tone squelch decoder 46.00 HM-16 Speaker/microphone 34.00	CP-1 Cig. lighter plug/cord for BP3 or Dlx 13.65 CP-10 Battery separation cable w/clip 22.50 DC-1 DC operation pak for standard models 24.50 MB-16D Mobile mtg. bkt for all HTs 25.99 LC-2AT Leather case for standard models 54.50 RB-1 Vinyl waterproof radio bag 35.95
IC-735 HF transceiver/SW rcvr/mic 1099.00 959 <sup>95</sup> PS-55 External power supply 219.00 199 <sup>95</sup> AT-150 Automatic antenna tuner 445.00 389 <sup>95</sup> FL-32A 500 Hz CW filter 69.00	IC-228A 25W 2m FM/TTP scan mic 509.00 449 <sup>95</sup> IC-228H 45W 2m FM/TTP scan mic 539.00 479 <sup>95</sup> UT-40 Pocket beep function 45.00 IC-900A Transceiver controller 639.00 569 <sup>95</sup> UX-19A 10m 10W band unit 299.00 269 <sup>95</sup> UX-29A 2m 25W band unit 299.00 269 <sup>95</sup>	HM-9 Speaker microphone.47.00HS-10 Boom microphone/headset.24.50HS-10SA Vox unit for HS-10 & Deluxe only24.50HS-10SB PTT unit for HS-1024.50SS-32SMP Commspec 32-tone encoder27.95For other HT Accessories not listed please CALL
EX-243         Electronic keyer unit         64.50           UT-30         Tone encoder         18.50           Other         Accessories         Regular           IC-2KL         160-15m         solid           PS-15         20A         external           power         supply         175.00	UX-29H 2m 45W band unit 349.00 319 <sup>95</sup> UX-39A 220MHz 25W band unit 349.00 289 <sup>95</sup> UX-49A 440MHz 25W band unit 349.00 319 <sup>95</sup> UX-59A 6m 10W unit 349.00 319 <sup>95</sup> UX-129A 1.2GHz 10W band unit 549.00 499 <sup>95</sup>	Receivers         Regular SALE           R-71A 100kHz to 30MHz receiver\$999.00 869*5         \$999.00 869*5           RC-11 Infrared remote controller         70.99           FL-32A 500 Hz CW filter         69.00           FL-63A 250 Hz CW filter (1st IF)         59.00           FL-44A SSB filter (2nd IF)         178.00 159*5
PS-30         Systems p/s w/cord, 6-pin plug         349.00         319 <sup>95</sup> MB         Mobile mount, 735/751A/761A         25.99           SP-3         External speaker         65.00           SP-7         Small external speaker         51.99           CR-64         High stab. ref. xtal for 751A         79.00           PP-1         Speaker/patch         179.00	IC-3200A 25W 2m/440 FM w/TTP 695.00 529 <sup>95</sup> UT-23 Voice synthesizer	EX-257 FM unit
SM-6         Desk microphone         47.95           SM-8         Desk mic - two cables, Scan         89.00           SM-10         Compressor/graph EQ, 8 pin mic         149.00           AT-100         100W 8-band auto. antenna tuner         445.00           AT-500         500W 9-band auto. antenna tuner         589.00	Larsen PO-MM Magnetic mount 22.00 IC-1200A 10W 1.2GHz FM Mobile 699.00 549 <sup>95</sup> IC-1271A 10W 1.2GHz SSB/CW base 1269.00 1129 AG-1200 Mast mounted preamplifier 105.00 PS-25 Internal power supply 125.00 114 <sup>95</sup> EX-310 Voice synthesizer 59.00	R-7000 25MHz to 2GHz scan rcvr 1199.00 1049         RC-12 Infrared remote controller 70.99         EX-310 Voice synthesizer 59.00         TV-R7000 ATV unit 139.00 129*5         AH-7000 Radiating antenna 99.00 (13)
AH-2       8-band tuner w/mount & whip       659.00       589 <sup>95</sup> AH-2A       Antenna tuner system, only       519.00       449 <sup>95</sup> GC-5       World clock       91.95       89 <sup>95</sup> VHF/UHF       base       multi-modes       Regular       SALE         IC-275A       25W       2m       FM/SSB/CW       w/ps       1299.00       1149         IC-275H       100W       2m       FM/SSB/CW        1399.00       1229	TV-1200         ATV interface unit         139.00         129*5           UT-15S         CTCSS encoder/decoder         96.00           RP-1210         1.2GHz         10W         99 ch         FM xcvr 1529.00         1349           RP-2210         220MHz         25W repeater         1649.00         1469           RP-3010         440MHz         10W         FM repeater         1299.00         1149	HOURS Mon. thru Fri. 9-5:30; Sat. 9-3 Milwaukee WATS line: 1-800-558-0411 answered evenings until 8:00 pm Monday thru Thursday. WATS lines are for Quotes & Ordering only, use Regular line for other Info & Service dept.
IC-375A 25W 220 FM/SSB/CW 1399.00 1099	All Prices in this list are subject to change without notice.	lisconsin (outside Milwaukee Metro Area)

In Wisconsin (outside Milwaukee Metro Area) Order Toll Free: 1-800-558-0411 1-800-242-5195 EUR ELECTRONIC SUPP 4828 W. Fond du Lac Avenue; Milwaukee, WI 53216 • Phone (414) 442-4200 **AES® BRANCH STORES** – **Associate Store** 

WICKLIFFE, Ohio 44092 28940 Euclid Avenue Phone (216) 585-7388 Ohio WATS 1-800-362-0290 Outside 1-800-321-3594

ORLANDO, FIa. 32803 CLEARWATER, FIa. 34625 LAS VEGAS, Nev. 89106 621 Commonwealth Ave. Phone (407) 894-3238 Fla. WATS 1-800-432-9424 Outside 1-800-327-1917

1898 Drew Street Phone (813) 461-4267 No In-State WATS **No Nationwide WATS** 

1072 N. Rancho Drive Phone (702) 647-3114 No In-State WATS Outside 1-800-634-6227

CHICAGO, Illinois 60630 ERICKSON COMMUNICATIONS 5456 N. Milwaukee Avenue Phone (312) 631-5181

15 min. from O'Hare!

## **RF POWER AMPLIFIERS**

- Lowest NF GaAs FET Preamp
  - Finest Quality Military Construction
    - Off-The-Shelf Dealer Delivery

For the past five years, Amateurs worldwide have sought quality amplifier products from TE Systems. Renowned for the incorporation of high quality, low-noise GaAs FET preamplifiers in RF power amplifiers, TE Systems offers our fine line of products through select national distributors.

ТΕ

SYSTEMS

All amplifiers are linear (all-mode), automatic T/R switching with adjustable delay and usable with drive levels as low as 1/2 Watt. We incorporate thermal shutdown protection and have remote control capability. All units are designed to ICAS ratings and meet FCC part 97 regulations. Approx. size is 2.8 x 5.8 x 10.5" and weight is 5 lbs.

Consult your local dealer or send directly for further product information.



TE SYSTEMS P.O. Box 25845 Los Angeles, CA 90025

(213) 478-0591

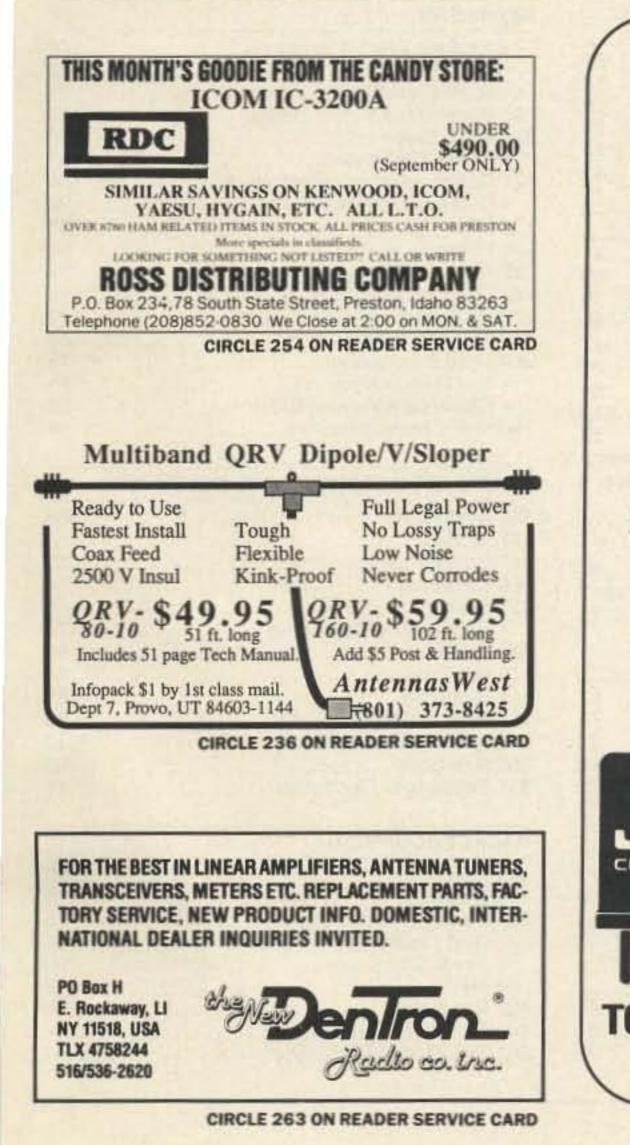


### SPECIFICATIONS

	Freq.	Po	wer —	-Pre	amp —	DC	Power	RF
Model	MHz	Input	Output	NF-dB	Gain-dB	+Vdc	A	Conn.
0508G	50-54	1	170	.6	15	13.6	28	UHF
0510G	50-54	10	170	.6	15	13.6	25	UHF
1409G	144-148	2	160	.6	15	13.6	25	UHF
1410G	144-148	10	160	.6	15	13.6	25	UHF
1412G	144-148	30	160	.6	15	13.6	20	UHF
2210G	220-225	10	130	.7	12	13.6	21	UHF
2212G	220-225	30	130	.7	12	13.6	16	UHF
4410G	420-450	10	100	1.1	12	13.6	19	N
4412G	420-450	30	100	1.1	12	13.6	19	N

Models also available without GaAs FET preamp (delete G suffix on model #). All units cover full amateur band - specify 10 MHz bandwidth for 420-450 MHz amplifier.

Amplifier capabilities: 100-200 MHz, 225-400 MHz, 1-2 GHz, Military (28V), Commercial, etc. also available - consult factory.



RELY ON JAN	Cleveland Institute
the second se	CIE Cleveland Institute of Electronics
FOR 3-WAY HELP:	Accredited Member National Home Study Council
<ol> <li>TECHNICALLY CORRECT CRYSTALS TO YOUR SPECS.</li> <li>OUICK TURNAROUND WITH HUGE INVENTORY, PROMPT SERVICE, AND OUR EMERGENCY ORDER PLAN.</li> <li>LOW PRICES.</li> </ol>	CIE is the world's largest independent study electronics school. We offer ter courses covering basic electronics to advanced digital and microprocesso technology. An Associate in Applied
QUARTZ CRYSTALS FOR TWO-WAY — INDUSTRY MARINE — AMATEURS SCANNERS — CBs MICROPROCESSORS	Science in Electronics Engineering Technology is also offered. Study at home — no classes. Pro grams accredited and eligible for VA benefits.
Image: Stress of the stress	CIE Cleveland Institute of Electronics 1776 East 17th St., Cleveland, Ohio 4411 YES! I want to get started. Send me my CIE schoo catalog including details about the Associate Degre program. Print Name Address Apt. City State Apt. City State Zip Age Area Code/Phone No. Check box for G.I. Bulletin on Educational Benefits Check box for G.I. Bulletin on Educational Benefits Veteran Active Duty MAIL TODAY! AAR93
CIRCLE 22 ON READER SERVICE CARD	CINCLE 157 ON READER SERVICE CA

RON est independent ol. We offer ten electronics to microprocessor iate in Applied cs Engineering ered. no classes. Proeligible for VA **Electronics** Cleveland, Ohio 44114 id me my CIE school the Associate Degree Apt. Zip Educational Benefits MAIL TODAY!

EADER SERVICE CARD

Number 28 on your Feedback card

# 73 Advertiser's Product Index A convenient service for our Readers.

### RS#Company

Page

### RS#Company

#### RS#Company Page

### Page

### AMPLIFIERS

	Ameritron	
53	Barker and Williamson	21
99	Communications Concepts	69
	Dentron	
	Electronic Equipment Bank	88
	GTI Electronics	
	Heath Co	53
354	ICOM	er 2
	Kenwood Cov	er4
	Kenwood	7
	Kenwood	8
151	Naval Electronics	41
349	Naval Electronics	62
142	RF Enterprises	84
	TE Systems	79
	Yaesu	er 3

### ANTENNAS, TOWERS, CABLE AND ACCESSORIES

	AEA	
89	Antennas West	. 41
90	Antennas West	. 69
	Antennas West	
	Barker and Williamson	
	Bilal	
46	Butternut Electronics	
212		
	Cubex Company	
	Delta Loop Antennas	
	Dentron	
	DMQ	
	Liber of the Equipriterit Durin Transition	
	Electron Processing	
	Garant Enterprises	
	Gem Quad Products	
72	Glen Martin	. 73
	Heath Co.	. 53
270	H.J. Theiler	. 54
	Hustler Antennas	
354	ICOMCo	ver 2
	Jo Gunn Enterprises	. 66
:	do dani Lincipiloto	
	KenwoodCo	ver 4
:	Kenwood	ver 4
::	Kenwood	ver 4
	Kenwood	ver 4 7 8 73
23	Kenwood Kenwood Kenwood Lakeview Co.	ver 4 7 8 73 13
• • 23 24	Kenwood Kenwood Kenwood Lakeview Co. Larsen Antennas MFJ	ver 4 7 8 3
	Kenwood Kenwood Kenwood Lakeview Co. Larsen Antennas MFJ Maxcom	ver 4 7 8 73 3 3 26
23 24 101 163	Kenwood Kenwood Kenwood Lakeview Co. Larsen Antennas MFJ Maxcom	ver 4 7 8 73 3 3 26 76
23 24 101 163 167	Kenwood Kenwood Kenwood Lakeview Co. Larsen Antennas MFJ Maxcom Mobile Mark Orion Hi-Tech	ver 4 7 8 73 13 3 3 26 76 57
23 24 101 163 167 29	Kenwood Kenwood Kenwood Lakeview Co. Larsen Antennas MFJ Maxcom Mobile Mark Orion Hi-Tech PX Shack	ver 4 7 8 73 13 3 3 26 76 57 42
23 24 101 163 167 29 30	Kenwood Kenwood Lakeview Co. Larsen Antennas MFJ Maxcom Mobile Mark Orion Hi-Tech PX Shack	ver 4 7 8 73 13 3 3 26 76 57 42 62
23 24 101 163 167 29 30 150	Kenwood Kenwood Lakeview Co. Larsen Antennas MFJ Maxcom Mobile Mark Orion Hi-Tech PX Shack QEP Radio Works	ver 4 7 8 73 13 3 3 3 3 3 
23 24 101 163 167 29 30 150 115	Kenwood Kenwood Kenwood Lakeview Co. Larsen Antennas MFJ Maxcom Mobile Mark Orion Hi-Tech PX Shack QEP Radio Works RF Connection	ver 4 7 8 73 13 3 
23 24 101 163 167 29 30 150 115 142	Kenwood Kenwood Kenwood Lakeview Co. Larsen Antennas MFJ Maxcom Mobile Mark Orion Hi-Tech PX Shack QEP Radio Works RF Connection RF Enterprises	ver 4 7 8 73 13 3 
23 24 101 163 167 29 30 150 115 142 274	Kenwood Kenwood Lakeview Co. Larsen Antennas MFJ Maxcom Mobile Mark Orion Hi-Tech PX Shack QEP Radio Works RF Connection RF Enterprises Smiley Antennas	ver 4 7 8 73 13 3 
23 24 101 163 167 29 30 150 115 142 274 183	Kenwood Kenwood Lakeview Co. Larsen Antennas MFJ Maxcom Mobile Mark Orion Hi-Tech PX Shack QEP Radio Works RF Connection RF Enterprises Smiley Antennas Spectrum International	ver 4 7 8 73 13 3 
23 24 101 163 167 29 30 150 150 142 274 183 134	Kenwood Kenwood Lakeview Co. Larsen Antennas MFJ Maxcom Mobile Mark Orion Hi-Tech PX Shack QEP Radio Works RF Connection RF Enterprises Smiley Antennas Spectrum International Spiro Manufacturing	ver 4 7 8 73 13 3 
23 24 101 163 167 29 30 150 115 142 274 183 134	Kenwood Kenwood Lakeview Co. Lakeview Co. Larsen Antennas MFJ Maxcom Mobile Mark Orion Hi-Tech PX Shack QEP Radio Works RF Connection RF Enterprises Smiley Antennas Spectrum International Spiro Manufacturing Star Circuits	ver 4 7 8 73 13 
23 24 101 163 167 29 30 150 150 150 142 274 183 134 • 256	Kenwood Kenwood Kenwood Lakeview Co. Larsen Antennas MFJ Maxcom Mobile Mark Orion Hi-Tech PX Shack QEP Radio Works RF Connection RF Enterprises Smiley Antennas Spectrum International Spiro Manufacturing Star Circuits Unadilla/Antenna Etc.	ver 4 7 8 73 13 3 
23 24 101 163 167 29 30 150 150 150 142 274 183 134 256 141	Kenwood Kenwood Kenwood Lakeview Co. Larsen Antennas MFJ Maxcom Mobile Mark Orion Hi-Tech PX Shack QEP Radio Works RF Connection RF Enterprises Smiley Antennas Spectrum International Spiro Manufacturing Star Circuits Unadilla/Antenna Etc. Unadilla/Antenna Etc.	ver 4 7 8 73 13 3 
23 24 101 163 167 29 30 150 115 142 274 183 134 256 141 38	Kenwood Kenwood Lakeview Co. Larsen Antennas MFJ Maxcom Mobile Mark Orion Hi-Tech PX Shack QEP Radio Works RF Connection RF Enterprises Smiley Antennas Spectrum International Spiro Manufacturing Star Circuits Unadilla/Antenna Etc. Unadilla/Antenna Etc.	ver 4 7 8 73 13 3 
23 24 101 163 167 29 30 150 150 150 150 150 142 274 183 134 • 256 141 38 319	Kenwood Kenwood Lakeview Co. Larsen Antennas MFJ Maxcom Mobile Mark Orion Hi-Tech PX Shack QEP Radio Works RF Connection RF Enterprises Smiley Antennas Spectrum International Spiro Manufacturing Star Circuits Unadilla/Antenna Etc. Unadilla/Antenna Etc. W9INN Antennas	ver 4 7 8 73 13 
23 24 101 163 167 29 30 150 150 150 150 150 142 274 183 134 • 256 141 38 319	Kenwood Kenwood Lakeview Co. Larsen Antennas MFJ Maxcom Mobile Mark Orion Hi-Tech PX Shack QEP Radio Works RF Connection RF Enterprises Smiley Antennas Spectrum International Spiro Manufacturing Star Circuits Unadilla/Antenna Etc. Unadilla/Antenna Etc.	ver 4 7 8 73 13 

	-		 -	_
3 Mag	azi	ne		
- 0-	1			

• Code Tapes	24		4	21	16	4		1	1		4				4			1	3	. 5	9
• DX Map	i,	-				4		2		2		2	5	à	2	21		.,	.,	. 6	1
· Getting Rich		-					-		1					÷				.,		. 8	6
<ul> <li>Moving</li> </ul>			-								Ļ,						.,	.,		. 6	6
• 73 QSL Cards .								Ļ		.,				ų,						. 6	5
<ul> <li>73 Subscription</li> </ul>																				1	7

### REPEATERS, CONTROLLERS, ETC

1	Advanced Computer Controls	93
	CES/Tri H	26
12	Connect Systems	.1
10	Communications Specialists	.2
	Creative Control Products	
	Hamtronics	25
354	ICOM Cove	er 2
47	Maggiore Electronics	63
	Micro Computer Concepts/	
	R&L Electronics	50
295	Micro Control Specialties	70
142	RF Enterprises	84

### TRANSCEIVERS, RECEIVERS

	ACE Communications	
65	AEA	92
243	AXM Inc	13
	Heath Co.	53
354	ICOM	. Cover 2
	Kenwood	. Cover 4
	Kenwood	
	Kenwood	8
	PC Electronics	61
142	RF Enterprises	84
	Yaesu	

		-
	Heath Co.	53
	Kenwood	7
٠	Kenwood	8
	Kenwood	Cover 4
	MFJ	
	Ramsey	
	Vanguard Labs	
	Yaesu	

### KEYS, KEYERS

335 Ace Systems	
• Heath Co	
24 MFJ	
142 RF Enterprises	
361 Vibroplex	

### **MISC ACCESSORIES**

AEA	92
Computer Radio	62
GTI Electronics	50
ICOM	Cover 2
Kenwood	Cover 4
Kenwood	7
Pacific Gable	66
HF Enterprises	84
Stone Mountian Engineering	95
	Computer Radio

## BOOKS, MAGAZINES, QSL CARDS, TAPES, COURSES

	ARRL	85
329	AVC Innovations	69
		69
157	Cleveland Institute	79
359		50
128	Electronics Book Club	51
		50
	Gordon West	31
	Heath Co.	53
	N6KW QSL Cards	66
	W5YI Marketing	88

### KITS

194	All Electronics 6
	CBC International 1
	Giehl Electronics
•	Hamtronics 2
	Heath Co 5
34	Ramsey Electronics 4

### POWER SUPPLIES, BATTERIES

89	Antennas West	41
90	Antennas West	69
236	Antennas West	79
302	Antennas West	85
303	Antennas West	13
304	Antennas West	21
16	Astron	64
	Control Products Unlimited	15
	Heath Co.	53
354	ICOM	er 2
	Kenwood	er4
	Kenwood	7
	Kenwood	8
	Periphex	
142	RF Enterprises	
	Yaesu Cov	
112	E.H. Yost	13

### COMPONENTS

	_
194 All Electronics	62
4 Amidon Associates	73
53 Barker and Williamson	21
345 Computer Radio	62
Electronic Equipment Bank	59
Heath Co.	53
22 Jan Crystals	79
320 MAO Electronics	66
252 Midland Technologies	73
68 Periphex	29
RF Parts	31
and the second	

### TOOLS, TEST EQUIPMENT

<ul> <li>Electronic Equipment Bank</li> </ul>			-	-	5			+		2	9	ų
<ul> <li>Electronic Equipment Bank</li> </ul>	4	5			 	 1	-	-	-	÷	2	2
75 Fair Radio Sales	1	1				 -	-		-	1	8	ķ

### RETAILERS

	Amateur Electronic Supply	78
	Associated Radio	88
41	Barry Electronics	47
92	Burghardt Amateur Radio	70
350	C & S Sales	93
	COMB Distributors	59
121	Communications Electronics	35
	Delaware Amateur Supply	22
	EGE	96
	Hamtronics, PA	81
	Madison Electronics	31
187	Mission Consulting	69
	PX Shack	42
	RF Enterprises	84
254	Ross Distributing	79
	The Ham Station	75
	Universal Amateur Radio	50
	VHF Communications	54

### COMPUTER HARDWARE AND SOFTWARE

338 Ashton ITC	53
357 AT Fab	66
343 Comm Pute Inc.	13
	54
311 Devcom	73
	70
339 GGTE	50
	76
	53
	66
	13
	66
	17
	183

### PACKET EQUIPMENT


the second se		the second se
65	AEA	92
	Electron Processing	
	GLB Electronics	
		53
	MFJ	100 C
	Pac Comm	
	RF Enterprises	
	Zeltwanger Electronics	

# **NEW FROM GLB**

### **GLB NETLINK 220 HIGH-SPEED DATA TRANSCEIVER**

GLB Electronics is pleased to announce a fast digital-in, digital-out data radio, intended to further the development of the international amateur packet network.

Netlink radios are specifically intended for use in remote, unattended applications for long term service. Compatible with any digital format, they turn around (transmit to receive and receive to transmit) in less than a millisecond while holding keying transients within the channel. A digital sampling AFC tracks transmitted signals in frequency to maintain low error rates over long periods of time. In addition, they utilize crystal ovens and temperature-compensated circuitry for reliable operation at unheated sites.



#### FEATURES:

Conservative design Data-transparent operation Digital sampling AFC 5 Helical resonator front end High-speed squeich supplies DCD Oven-controlled oscillators PTT. DCD & PWR LEDS PIN diode antenna switching Transmitter timeout timer Compatible with TNC2 controllers Complies with all applicable Sections of Part 15 FCC Rules

Request our FREE catalog Contact GLB for additional into and available options We offer a complete line of transmitters and receivers strips, preselector preamps, CWID'ers & synthesizers for amateur & commercial use.

#### SPECIFICATIONS:

Data rate: 0 - 19.200 baud Data format: any format incl NRZ and NRZI Modulation FSK Signal levels: TTL or RS232C Frequency: 220 to 225 Mhz Rx bandwidth: 30 Khz Turnaround time: 1 ms TX T ms RX Power output 2 W min Fuse 3 Amp

> See us at DAYTON Booth 318

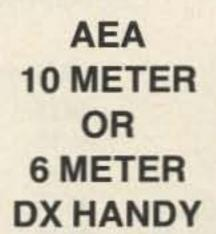
Digital sensitivity: 5 uv for 1 error/K Squeich response time: 1 ms Spunous output -60 dbc max Power: 12 VDC Operating temperature range

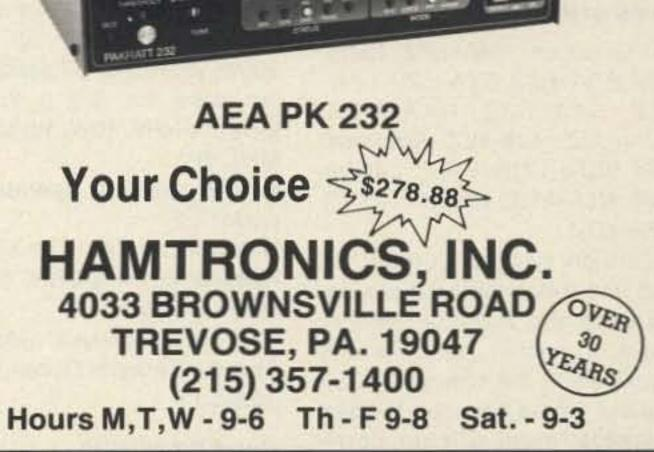
-30 to +60 degrees C Antenna connector: BNC RS232 connector: DB25S Dimensions: 12 × 10 × 4 in. Weight 5 lbs 8 oz.

\$ 699.95 Amateur net List price \$ 799.95 MC & Visa welcome.

> 151 Commerce Pkwy., Butfalo, NY 14224 716 675 6740 9 to 4

## ORDER TOLL FREE (800)426-2820





Authorized Sales & Service --- Yaesu 

Kenwood 

Icom

Minute PN-22

# FEEDBACK

**GLB ELECTRONICS, INC.** 

In our continuing effort to present the best in amateur radio features and columns, we've decided to go directly to the source-you, the reader. Articles and columns are assigned feedback numbers, which appear on each article/column and are also listed below. These numbers correspond to those on the feedback card opposite this page. On the card, please check the box which honestly represents your opinion of each article or column.

Do we really read the feedback cards? You bet! The results are tabulated each month, and Larry (our editor in chief) takes a good, hard look at what you do and don't like. To show our appreciation, we'll draw one feedback card each month and award the lucky winner a free one-year subscription (or extension) to 73. To save some money on stamps, why not fill out the Product Report card and the Feedback card and put them in an envelope. Toss in a damning or praising letter to the editor while you're at it. You can also enter your QSL in our QSL of the Month contest. All for the low, low price of 25 cents!

### Feedback# Title

- 1 Welcome, Newcomers
- 2 Never Say Die
- 3 QRX
- 4 Antenna Systems
- 5 Aluminum Cloud
- 6 Review: Butternut Butterfly
- 7 Balloon Supported Antennas
- 8 Book Review: HF Mobileering
- 9 Mars & Amateur Radio
- 10 Auto VIM: Part 2
- 11 Pee Wee Thirty Transceiver
- 12 Review: Nye Viking RFM-003 RF Power Monitor
- 13 Patents are Unique
- 14 Review: Beauty and the **Best by Vibroplex**

### Feedback# Title

15 Review: Ramsey CT-90 16 Choosing a QSL Card 17 "The Crew at 22" 18 Review: The MFJ Gray Line DX Advantage **19 New Products** 20 Index: 9/88 21 Letters 22 Dealer Directory 23 ATV 24 Hamsats 25 DX 26 Aerial View 27 Propagation 28 Ad Index 29 73 International 30 Ham Help 31 Above and Beyond 32 QTH DX 33 Barter 'N' Buy 34 Special Events

Number 29 on your Feedback card

# 73 INTERNATIONAL

edited by Richard Phenix



The following is from the 3rd Edition (1985) of the Amateur Radio Operational Manual of the Radio Society of Great Britain.

### Union of Soviet Socialist Republics

ITU allocation: EKA-EKZ, EMA-EOZ, ERA-ESZ, EXA-EZZ. LYA-LYZ, RAA-RZZ, UAA-UQZ, UUA-UZZ, 4JA-4LZ. Byelorussian SSR: EUA-EWZ. Latvian SSR: YLA-YLZ. Ukrainian SSR: URA-UTZ.

Callsign system: Current 1st, 2nd and 3rd class callsigns are made up of a two-letter republic prefix, a number (which is only significant in the case of RSFSR stations, where it denotes the geographical area) a letter corresponding to the administrative region and two serial letters, e.g., UB-5-M-AA. The two serial letters are AA-VZ for individual stations and WA-ZZ for club stations. N.B. Older two-letter calls do not follow these rules.

### **USSR** stations in Antarctica

4K1A	Molodezhnaya
4K1B	Mirny
4K1C	Vostok
4K1D	Novolazarevskaya
4K1E	Komsomolskaya
4K1F	Leningradskaya
4K1G	Bellingshausen
4K1H	Russkaya

Licence notes: Four licence classes. 1st class: all bands, 200W. 2nd class: all bands, 40W. 3rd class: 1.8, 3.5, 5, 7, 14, 28 MHz and VHF, 10W. 4th class: 1.8 MHz, 5W.

Foreign amateur operation: Apply to RSF.

National society: Radio Sport Federation of USSR, Box 88, Moscow D-362.

[Our correspondent, UA9MA, is from the Yaraslov Oblast, number 168–Ed.]

### **Notes From FN42**

The amended, updated, draft Universal Permit Application form promised for September will now appear next month, providing that USSR material (or something else) doesn't come along...and slightly delayed thanks to Leonard M. Mendel K5OVC for putting us in touch with our Russian correspondent, Gennady Kolmakov, a few months ago. The Wiesbaden Amateur Radio Club has sent a crisply efficient of papers to amateur radio lications, the US State Departnt, FCC, ARRL, DARC, and ers, concerning a letter from Deutsche Bundespost FTZ of-(reference S 21-3 B 3581) to US Army Amateur Radio Lise Management Office, HQ, Signal Command. The letter ounced that US Novice class nse holders will no longer be ible to receive a reciprocal ss A license in West Germany. Club says those operators are e latest target of German Govmental bureaucracy" and is atly disturbed by the implied icism, calling it "an unproed attack...totally unwarrantand an adverse decision ade without fully considering consequences on internationevels." he WeisARC wrote a very temate letter of protest to the FTZ parently without effect. This in-

### Basic Russian for CW QSOs Send a true international goodwill gesture

[The following is adapted from a paper by K1KI reprinted from *In The DARC*, printed by the Dallas Amateur Radio Club. Thanks to Editor Cliff White WB5DYA for permission to use the article.]

The intent of the following is to provide a person with no knowledge of the Russian language a series of words, phrases and sentences useful for CW QSOs. Most Russian amateurs know just enough English to carry on basic QSOs (name, QTH, rig, and weather). Conversations tend to be very short, because few people know enough Russian to carry on even a basic QSO. You will find that even a few words in Russian will make QSOs a bit longer and more enjoyable, and that you will begin to get to know a few friends as a result. Even if you find some words sent back to you impossible to understand, your attempt to speak their language will be well received. Although Russian is not the native language of many of the peoples of the Soviet Union, virtually all Soviets understand it.

### A Simple QSO:

- ZDR (abbreviation for zdrawstwujte). Greetings or hello.
- Wamm signal 599. Your signal is 599.
- Moe imaa Scott. My name is Scott.
- Moj QTH Dallas.

My QTH is Dallas.

- Kak slymmite? How copy?
- Znaim tolxko neskolxko predlovenij po russki.
   I only know a few sentences in Russian.
- Moe rig 500w i 4 element lumn.
   My rig is 500w and a 4 element beam.
- Povalujsta QSL. Moaa QSL wam budet.
   Please QSL. My QSL will be coming to you.
- Spasibo za QSO.
   Thanks for the QSO.

Each administrative region is also assigned a three-digit number, commonly called the *oblast number*. This is often printed on USSR QSL cards and is significant in some RSF awards.

Prefi	xes	Union republic	set
UA	RA	Russian Soviet	publ
-		Federated	
		Socialist Republic	men
		(RSFSR)	othe
110	00	and the second	the L
UB	RB	Ukraine	fice
UC	RC	Byelorussia	the
	-	(White Russia)	cens
UD	RD	Azerbaijan	5th
UF	RF	Georgia	anno
UG	RG	Armenia	licer
UH	RH	Turkmen	eligi
UI	RI	Uzbek	Clas
UJ	RJ	Tadzhik	The
UL	RL	Kazakh	"the
UM	RM	Kirghiz	ernn
UO	RO	Moldavia	grea
UP	RP	Lithuania	criti
UQ	RQ	Latvia	voke
UR	RR	Estonia	ed''
UT	RT	Ukraine	"ma
UV	RV	RSFSR	the
UW	RW	RSFSR	al le
UY	RY	Ukraine	TI
UZ	RZ	RSFSR	pera
		(club stations)	app

- •DSW (abbreviation for do swidaniaa). Good-bye.
- •Poka.
- So long. See you later.

### Some weather words:

Weather—pagoda Nice/good—horommo Cool—prohladno Warm—teplo Rain—dovdx 5 degrees C—5 grad Stormy—bryno Foggy—tumanno Lightning—molniaa

### A Few More Russian Phrases...

- Vy govorite po anglijyski?
   Do you speak English?
- dobryj denx. Dobroe utro.
   Good day. Good morning.
- Dobryj wemner. Dobroj nomnx.
   Good evening. Good night.

Beautiful—krasiwo Hot—varko Cold—holodno Windy—wetreno Snow—sneg Cloudy—oblamno Sunny—solnemno Frost—moroz

•Mne nuvno wamm QSL. I need your QSL. •Aa ne ponimaim. I don't understand.

The underlined letters represent special Russian characters and should be sent as a single character. For instance, "mm" should be sent as "dadadadah," "mn" as "dadadadit.", and "aa" as "didadidadi'.

One caution: Russian amateurs really are restricted in the topics they are permitted to talk about. Talking politics, religion and other "sensitive" issues is forbidden. Some stations will interpret this much more strictly than others. Remember, too, that mail in the Soviet Union may be read and censored by the authorities. Beware of what items are permitted to be received by mail, and which ones are not (stamps, money, magnetic tapes). Your post office can give you a detailed list.

Despite these caveats, there's still much that you and a Soviet ham can talk about. You will hopefully establish a close relationship with a Soviet amateur, exchange addresses, and begin to learn more about each other.

formation is given here at the request of the WeisARC so that interested readers who become fully informed on this rather complex issue may submit their own protests "to the US State Department, FCC, ARRL, DARC, German Government, FTZ and any others" where appropriate.

Whatever the outcome, it is impressive that the Weisbaden group has taken such a firm and friendly position on our behalf.

QSOing with Japan on September 15th? Be respectful if your opposite number is over 60it's Respect for the Aged Day over there. If you are over 60, demand respect. You might get it. And send Happy (whatevers) as follows: September 1, Army Day, Chile; 3-Independence Day, Qatar (and for Brazil on the 7th; Costa Rica, El Salvador, Guatemala, Honduras and Nicaragua, 15th; Mexico and Papua, New Guinea, 16th; Chile, 18th; Belize, 21st; and Mali, 22nd); 5-Labor (Labour) Day, USA (Canada); 9-National Liberation Day, Bulgaria; 10-National Day, Belize (and Chile, 11th; Lebanon, 22nd; Yemen Democratic Republic, 26th); 12-Revolution Day, Ethiopia; 17-National Heroes Day, Angola; 21-Federal Thanksgiving Day, Switzerland; 23-National Holiday, Saudi Arabia; 24-Anniversary of the Third Republic, Ghana, and Autumnal Equinox Day, Japan; 25-Referendum Day, Rwanda; 28-Confucius Day, Taiwan; and 30-guess who celebrates Botswana Day, today.

tant difference since that makes him the son of both his mother (last name Giolitti) and his father (last name Tona). In the same way, YS1AZ and YS1FB are not sons of single mothers either, as is indicated by the single last name—their correct names are: Francisco Call Rosales and Francisco Dorja Rodriguez, respectively.

Korea (Republic of). KARL Awards for the Olympic Games, for all hams and SWLs: Class A-Contact with one 6K (special events) station and at least one with each of five HL call areas; Class B-Compose "SEOUL" with last callsign letters of HL stations, including one with 6K or any HL station with call number 88; Class C-Compose "SEOUL OLYMPICS" with last letters from any five DXCC countries, including at least one HL station. From September 1 through October 5, 6K24SO (Olympic Village), 6K88SO (Olympic Park), 6K88BYC (Busan Yacht Center), and HL88\_ \_\_\_\_\_ stations will be operating. Proofs of contacts/receptions from January through October 5, 1988, will qualify. Apply to KARL, CPO Box 162, Seoul 100, Korea, between October 1, 1988 through October 5, 1989, providing GCR plus 10 IRCs or US\$5 and your QSL card. Endorsements may be applied for for specific bands, modes and other pertinent data. Malaysia. A greeting from Bintulu, Sarawak, from Andy 9M8PV (see photo and QSL card). Andy gets our Most Isolated QTH Award for 1988, and will retain the title thereafter until someone successfully challenges him. Bintulu, population "under 10,000," is at the mouth of the Kemena River, at the end of a secondary road from Miri (population 25-100,000), 200 km away and near the border with



HI500UD in December 1987. Front to back: HI3LRR, HI3MMT, HI3JMP, HI3LFE with his head turned away.

Brunei. Nearest town is Pandan, same size, 30 km upriver and apparently not on any road at all. The MIQTHA has been a tradition of this column since September of this year, and the Award is a year's subscription to 73 Amateur Radio plus the privilege of writing two reports for us during the next 12 months, one to two doublespaced pages long, each. (There is no penalty for not writing them!) But do!

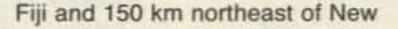
Vanuatu. The Republic of Vanuatu (an 80-island, 136,000-population archipelago 300 km west of Caledonia, has deposited an official instrument of accession with the International Telecommunications Union, bringing ITU membership to 164.




DOMINICAN REPUBLIC Lorenzo Fernandez HI3LFE, Secretary

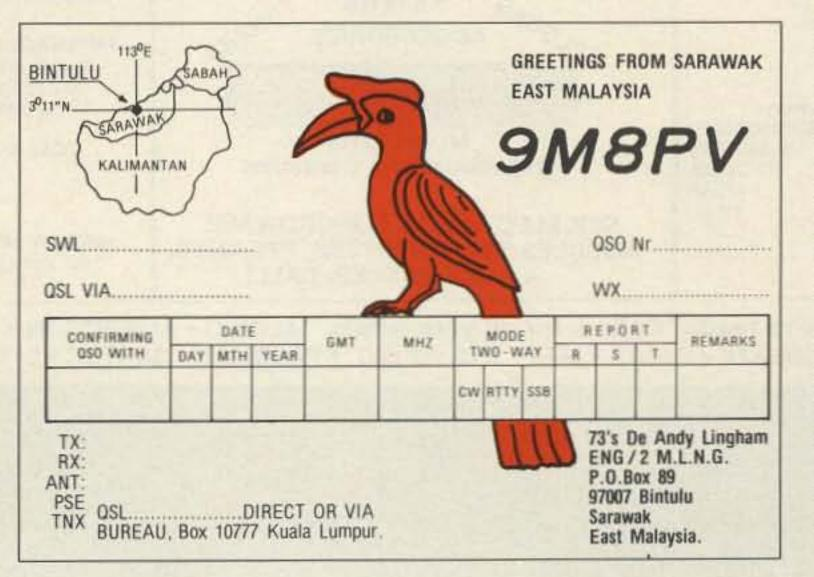
### Roundup

El Salvador. Mario Moran Vega YS1GMV (pictured in the story by W9ELR, "San Salvador Earthquake"-April issue, p. 12) writes of the tremendous gratitude of "the YS Gang ... for the massive and fast help" received from "the whole world." He writes of the difficulty of getting 73 Amateur Radio, but says "It is worth the pain as it always [is] a great magazine." [So why not become our official El Salvadoran correspondent and get a free year's subscription in return for three reports per year on amateur activities in your country? Will you do this? You could then also help the ham world learn even more about Spanish customs-such as the one about which your letter reminds us.-Ed.] He notes that the "Mario Tona YS1TG" referred to in the earthquake story is really Mario Giolitti Tona-an all-impor-





Sarawak's Andy 9M8PV in his QTH.



Union Dominicana de Radioaficionados Inc. Seccional Santiago (HI3UD) Apartado Postal 449–3 Santiago Dominican Republic

On the 24th and 25th of September, HI3UD will operate portable HI4 from Tuna Key, a 1square-km island at 19° 30+' N. Latitude and 71° 30+' W. Longitude. On December 3rd and 4th, HI500UD will operate again. At both times the bands and frequencies will be as below. (These also were the same for the HI2UD transmissions June 3–5 during a DXpedition to the island reef of Saona.)

10 meters around 28,450 SSB, 28,050 CW; 15 meters around 21,250 SSB, 21,050 CW, 21,090 RTTY; 20 meters around 14,250 SSB, 14,050 CW, 14,090 RTTY; 40 meters around 7,045 SSB, 7,015 CW; 80 meters around 3,785 SSB, 3,640 CW.

A special QSL card was sent out in 1987 and different ones will be sent in each year, 1988–1992. Stations which contact HI500UD every year will receive a commemorative diploma of the Fifth Centennial of the Discovery of the American Continent in 1492.

QSLs via HI8LC. 73

## rf enterprises

We Specialize In Antennas & Towers.

· We Ship Worldwide.

## ANTENNAS KLM

World Class Antennas for the Serious Amateur! KT34A.....\$395.00 KT34XA.....\$585.00

Monobanders: 80-10 Meters! High Performance VHF & UHF antennas.

## hy-gain


Tribanders TH7DXS TH5Mk2S Explorer-14 TH3JrS Monobanders

205BAS (Special!) 204BAS 105BAS 155 BAS 103 BAS

VHF, OSCAR & VERTICAL ANTENNAS! SPECIAL: 66BS 6 Meter Beams! Call For Prices!

### cushcraft

The "A4 SS" - The A4 tribander with all stainless steel hardware - \$319.00! Add 30 or 40 meters with stainless hardware The "A744SS" - \$79.00 A3/A3SK Stainless Kit..... AT43 Add-on Kit A3SK & A4SK Stainless Kits..... AV3 & AV5 Verticals AP8 & APR 18..... 40-2CD 2-el. 40 Mtr. Beam ..... Monobanders For 10, 15, & 20 In Stock! 617-6B 6 Mtr BOOMER A50-5, A50-6 .... -------A147-11, A147-20T ..... 215WB & 230WB 15 & 30 el 2 Mtr ..... AOP-1 Satellite System ..... 4218XL & 3219 for 144-146 MHz ..... 220B, 424B BOOMERS.



Model 585 PARAGON NEW! 200W Full featured HF Transceiver.

#### **OTHER TEN-TEC PRODUCTS:** Model 561 Corsair II


Model 425 Titan Linear Amplifier Model 229A 2KW Antenna Tuner Model 2510 Satellite Station

Model 525D Argosy SPECIAL! Full line of filters, power supplies, mobile antennas, and accessories in stock.

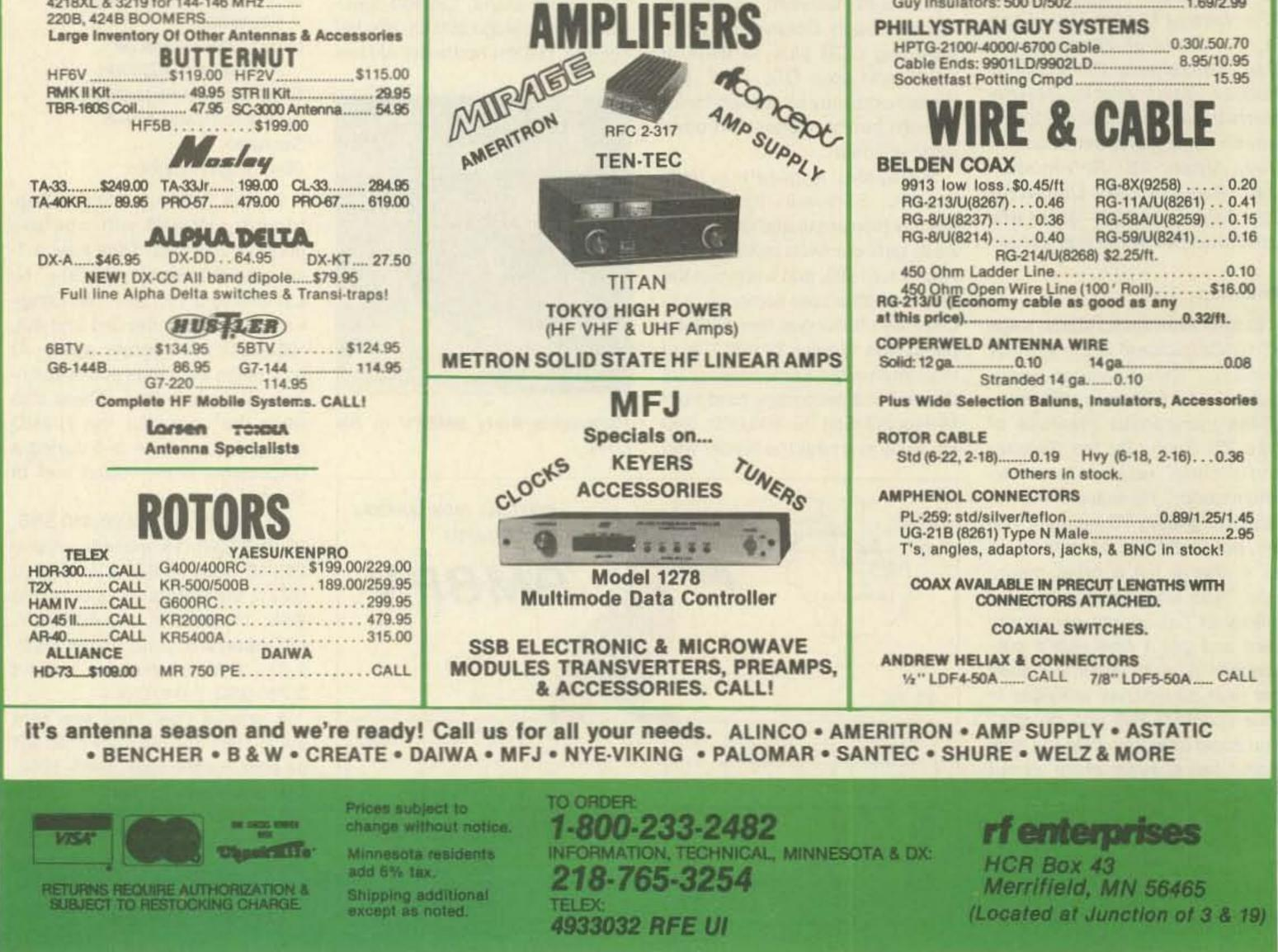
### ASTRON POWER SUPPLIES

Rack mount and speaker models in stock!

RS-4A\$36.95	RS-7A 47.95	RS-12A 67.95
RS-20A 84.95	RS-35A 129.95	RS-50A 186.95
RS-20M 102.95	RS-35M 146.95	RS-50M 206.95
VS-20M 119.95	VS-35M 169.95	VS-50M 224.95



FT-757 GXII All Mode Transceiver



## TOWERS

### HY-GAIN

Crank-up, self-supporting, galvanized steel towers. SS rated at 9 ft; HD at 16 ft.

**HG-37SS** HG-52SS CALL Free Shipping HG-54HD HG-70HD

### ROHN

Self-supporting: Ratings: HDBX at 18 ft, HBX at 10 ft, BX at 6 ft.

HBX 40\$225.00	HDBX 40 282.00
HBX 48 305.00	HDBX 48 380.00
HBX 56	BX 64 429.00

Galvanized steel with base and rotor plate. Today's best buy. Freight additional but you save with our volume shipper's discount!

GUYED TOWERS: Complete and ready to install.

25G	 \$55.00	
15G	 132.00	All accessories!
55G	 165.00	Call for current prices

### FOLD-OVER TOWERS:

FK2548\$1045.00	FK4544	1385.00
FK2558 1095.00	FK4554	1465.00
FK2568 1145.00	FK4564	1575.00
Prices 10% higher in we	stern states.	

### ROOF TOWERS & CLIMBING BELTS ..... Call! **TOWER HARDWARE**

Guywire: 3/16EHS / 1/4 EHS, per ft	\$0.15/0.18
CCM Cable Clamps: 3/16 / 1/4	0.39/0.49
Turnbuckles: 3/8" E & E/E & J	6.95/7.95
½" E & E/E & J	12.95/13.95
Thimbles: 1/4" (3/16 & 1/4" cable)	0.39
Earth Anchor: 4 ft. Screw-in	
Preformed "Big Grips": 3/16 & 1/4	
Guy Insulators: 500 D/502	1.69/2.99

**CIRCLE 142 ON READER SERVICE CARD** 

	TENTRONIN COORE
JOIN ARRL	<b>TEKTRONIX SCOPE</b> AN/USM-281C (mil-TEK 7603N11S) Oscilloscope with 8x10 cm display and two AM-6565 (7A15N11) single trace and one TD-1085 (7B53AN11) dual time basePlug-ins. Performs to 65 MHz but 100 MHz mainframe accepts standard 7000-series plug- ins for full versatility. Deflection 5 mv to 10 V/div in 11 steps. Sweep 0.05 us to 5 S/div in 25 steps;
BENEFITS FOR YOU	WRITE or CALL for probe and adapter availability!
QST, QSL Bureau, Awards, Low Cost Insurance, Operating Aids, Government Liaison and More—Much More!	Prices F.O.B. Lima, O. • VISA, MASTERCARD Accepted. Allow for Shipping • Write for latest Catalog Supplement Address Dept. 73 • Phone 419/227-6573
Name         Call           Street            City         Prov./State         PC/Zip	FAIR RADIO SALES 1016 E. EUREKA · Box 1105 · LIMA, OHIO · 45802 CIRCLE 75 ON READER SERVICE CARD
\$25 in U.S. \$33 elsewhere (U.S. funds) Licensed amateurs, or age 65 or over, upon submitting proof of age, may request the special dues rate of \$20 in the U.S. \$28 elsewhere, in U.S. funds) Persons age 17 and younger may qualify for special rates, write for application. For postal purposes, fifty percent of dues is allocated to QST, the balance for membership.	OuicKit G5RV, Loop, & Dipole Kits         Fast & Easy to Build         • Full Size G5RV         • Full Size G5RV         • Failsafe visual instructons
Expires Bank. No Expires The American Radio Relay League	<ul> <li>No measuring / cutting</li> <li>Finish antenna in minutes Quality Components</li> <li>Presoldered Amphenol PL259</li> <li>Kinkproof Superflex wire</li> <li>Fully insulated, wx sealed, no-corrode, low noise design</li> <li>dipole coverage 40-10</li> <li>Quarter Size G5RV \$19.95 dipole coverage 20-10</li> <li>Marconi Adapter kit \$ 4.95</li> <li>Antenna Launcher kit \$14.95</li> <li>200' Dacron 250# line \$11.95</li> <li>Loops, dipoles, feedlines, etc.</li> </ul>
225 Main St. Newington, CT. 06111 USA 73	Fastest Antennas in the West U AntennasWest (801) 373-8425 Dept 7, Provo, UT 84603-1144

**CIRCLE 302 ON READER SERVICE CARD** 

(Continued from: Pee Wee, page 32.)

Number 30 on your Feedback card

# HAM HELP

## Your Bulletin Board

We are happy to provide Ham Help listings free, on a space available basis. To make our job easier and to ensure your listing is correct, please type or print your request clearly on a full (8½ x 11) sheet of paper. Double space and use upper and lower case letters where appropriate. Also, write numbers carefully—a 1, for example, can be read as an I or an i or a 7. Thanks.

I need a 9.0 MHz USB/LSB crystal filter assembly for a Drake TR-3.

Bob Bartolotta K1YFE 25 Colony Street Ansonia, CT 06401

Does anyone have ideas for the use of a Probescope Panoramic Indicator or an RTTY test scope? I have the manuals and schematics. Thanks.

> Donald R. Lehto WA7WOC P.O. Box 1411 Carefree, AZ 85377

I am looking for the following manuals/catalogs:

73 Magazine Feb. 1970. (Electronic Keyer Information)
 Hewlett Packard Catalogs older

than 1980.

3) A manual for a Marconi instrument T72300.

4) Substitution information for the battery used in the 1707B oscilloscope. Battery HP stock #10103B. Does anyone know its voltage or ampere/hour?

Please state manual costs before shipment.

> Kevin G. Neal HCR 62 - 222 Flippin, AR 72634

Is there anyone who has built (or purchased) the K2RIW amplifier (*QST*, Apr., May, 1972) for the 440 MHz band?

> Gerald Rose 524 N. Quaker Lane Alexandria, VA 22304 703-370-1880




Figure 5 (A). The actual size of the PC board trace. 73 Amateur Radio • September, 1988 85

# UNADILLA REYCO/INLINE<sup>TM</sup>

## **Amateur Antenna Baluns**

For 20 years, preferred by Amateur, Commercial and Military Operators. First with built-in lightning arrester-minimizes TVI, maximizes power.







W2AU 1:1 & 4:1 \$17.95

W2DU-HF \$19.95

W2DU-VHF \$19.95

### W2AU Broadband Ferrite Core Baluns

For medium power (1000 watts RF min.) and broadband operation 3-40 MHz.

### W2DU Non-Ferrite Very High Power Baluns

### W2DU-HF (High Power)

\*1.8-30 MHz

\*3000-9000 watts with 1:1 antenna SWR \*1500-5000 watts with 2:1 antenna SWR

W2DU-VHF (High Power and Extended Range)

\*30-300 MHz

\*2000-4000 watts with 1:1 antenna SWR \*1200-2400 watts with 2:1 antenna SWR

W2AU 1:1

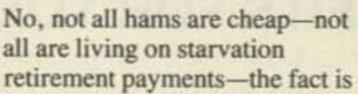
\*50 to 50 or 75 to 75 ohms \*For dipoles, V's, beams, quads

W2AU 4:1

or order direct \*200 to 50 or 300 to 75 ohms \*For high impedance antennas such as folded dipoles **CIRCLE 256 ON READER SERVICE CARD** To request informational brochure, call

## **Getting Rich In The Ham Market**

Every time two hams get together at least one says how about if we were to make this great product to sell to hamsnot realizing that the ham "industry" is probably one of the best possible ways to guarantee poverty.





that some ham firms are doing remarkably well selling to those few hams who are alive and well-and to the handful of newcomers who blunder into our hobby.

The whole trick to survival in the ham market is in getting your sales message to your potential customers-this is called marketing. Marketing includes making sure your literature is as good as (or even better than) your product-and that your sales pitch reaches those few live hams who are your best potential customers.

I'll bet you thought I was never going to mention 73. Advertising is going to be one of your biggest sales expenses, so give it the serious thought it rates. Advertising is a very well-developed art-billions have been spent on research to find out what works and what doesn't. Indeed I'm working on a video just on how to advertise. In the meantime, if you can take it, I'll mercilessly criticize your literature and your adsa service no other ham magazine can provide at any price because none of them have anyone with anything even remotely like the 35 years I've had in advertising to hams. Unless you fall into it, it's unlikely you're going to find an ad agency able to help you sell to hams-which is, to be kind, a unique group.

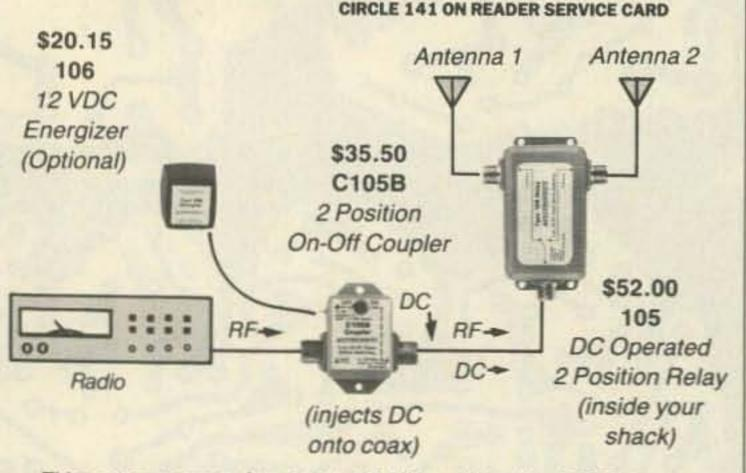


Purchase from any of over

300 dealers nationwide

## 508-475-7831 ANTENNA'S ETC. PO Box 215 BV, Andover, MA 01810-0814

## Switch All Your Antennas **Over One Coaxial Feedline**



This system operates from 1.5 to 180 MHz and handles 1250 RF watts. Use our antenna switching kit and eliminate excess coax runs.

With this kit and a single run of coax, you can switch between your antennas remotely. Use to add an antenna at modest cost, or change array direction.

Other types and combinations of relays are available. Please call or write us for more information, and save on your coax runs!

30 day MONEY BACK GUARANTEE on all products Unadilla/Reyco/Inline is now a Division of ANTENNA'S ETC.

Presuming that sales are of some importance to you, where do you think you'll do best? There are four ham magazines-one for advanced builders-one for contest fanatics-one for ARRL fans-and then there's 73-which appeals to active hams with small construction projects, with the only world DX column, with columns and news about all of the new ham activities such as packet, RTTY, Oscar and so on. The 73 readers buy circles around other magazine readers because they're active and motivated.

So if you decide to try and fight the odds with a ham product, give it your best shot with 73-and let me help you win with powerful, sales-oriented literature and ads. A little mail order business at home is a great way to become independentmillions are doing it. Remember, small business is the real strength of America. . . and it's about the only practical way to have a crack at making big money these days.

Write or call the 73 advertising people-Richard, Ed, or Jimand let's get you started with power ads which will make you money.

> ...Wayne W2NSD/1

73 Amateur Radio WGE Center Peterborough, NH 03458 (603) 525-4201

Number 31 on your Feedback card

# **ABOVE AND BEYOND**

### VHF and UHF Operation

Pete Putman KT2B 3335 Fieldstone Dr. Doylestown PA 18901

### FN27...Yet Again!


Well, we did it. After swearing never to attempt a major multi-operator VHF contest again, and vowing not to tear my station apart for the 15th time in eight years...SCORE members made a return pilgrimage to Chincoteague Island for the 1988 June VHF QSO Party.

Perhaps such a return was inevitable. After last year's operation (when the equipment was modest and the band conditions anything but!), the second-guessing commenced in earnest. Could we have broken Top Ten with more power? Higher antennas? More antennas? More operators? More towers? Higher-powered operators using more antennas? The list goes on ....

As 1987 turned into 1988, I decided enough was enough. Like General MacArthur, I foolishly stood atop the ruins of my January SS station and cried, "I shall return!" and wingnuts to prevent pinwheeling.

### Antennas

Ivars Lauzums KC2PX provided virtually every antenna used from his stock of F9FT Tonna yagis. The 5-element six meter beam reviewed in the July '87 73 was the antenna of choice for this trip. Although it's a "short" yagi with a % wavelength boom, tests showed it played very well when stacked in pairs. We reasoned it might work even better in an "H" configuration. As an added bonus, the dimensions of both the six and two meter H frames were identical... 12' by 12'.



effort. 220 was the only band that didn't use four yagis, as mast space limited us to a stacked pair of the new Tonna 19-element long booms.

The IC-475A driving a prototype THL-250U amplifier, courtesy of Encomm, Inc, represented 70 cm. Over 250 watts output fed four stacked Tonna 21-element yagis. We also had a Henry 2004, but felt that constant retuning of the plate line during use wouldn't be worth the extra 4 dB or so. Plus, it meant straining the 220 volt supplies to the limit!

903 consisted of an SSB Electronics LT-33S running barefoot to four 23-element Tonnas. Higher power for 33 cm was a priority for this operation, but with all the details, it slipped through the cracks.

1296 was represented by an IC-251 driving an SSB Electronics LT-23S, which in turn fed a single 7289 cavity amplifier at about 45– 50 watts output. The antenna system here was by far the most impressive, with four 55-element yagis in an "H" pattern. 220 elements on 23 cm is quite a bit of aluminum!

We also had the LMW-13S transverter on 2304 with a Frontier Microwave 10 watt amplifier feedjust about all of Europe. Ken Birmingham WB2IFC worked nearly 200 stations from Chincoteague...using just over 20 watts!

Dame Fortune smiled on us-Ivars located another tower trailer. This particular unit, built years ago by Trevose Electronics in Pennsylvania for emergency service, stood 100 feet tall fully cranked up. Tom Kirk KA2VAD bought it, and we spent the better part of a Saturday restringing the outside lift line to make it work.

The balance of the group was: Bill Radice K2OWR, a longtime veteran of VHF contests, Steve Katz WB2WIK, familiar to readers as the VHF editor of *CQ Magazine*, and Rich Whiten WB2OTK, one of the big guns on six meters from South Carolina. Jim Jarvis N2EA was also to come along, but unfortunately hurt his back and neck the day before.

Bill arrived first at the site on Thursday, 9 June. He set up at the Curtis Merritt Harbor area with his mobile trailer home, expecting to see the rest of the gang before midnight. Was he wrong! Our party didn't get started until nearly 9:30 PM from my house, with a van, pickup truck, station wagon, and rental truck bringing the bulk of the equipment, antennas, and accessories. I drew the unenviable assignment of towing the 100 foot beast, which had a tendency to fishtail above 50 miles/hour, so it was a slow, slow trip....We finally pulled in at 3:30 AM and collapsed in the mobile trailer to rest for a full day of antenna work. 73

### Early Planning

The plan seemed a cinch. We'd recruit more operators, bring more aluminum, run more power, and separate the six meter station from the rest of the group by at least five miles. Seriously, we planned on bringing two tower trailers and several sections of Rohn 25 to allow more flexibility, especially on the UHF bands, where rotor control was crucial during the active hours.

By March, a more ambitious plan superseded the first. We decided to run stacked antennas on as many bands as possible-including six meters! We put in a great deal of work assembling beams and constructing H-frames in the next few months. Mike Crawford WA2VUN (whose accomplishments as a welder and tower aficionado have been wellchronicled in 73) came up with a clever design for both the 6 and 2 meter frames, using 1/8" wall 2" diameter aluminum tubing with 5/8" stubs welded on. These stubs then slid inside the cross brace, and the assembly was secured using %" X 2 1/2" stainless bolts

Photo A. A close-up view of the "rat's nest" tower, which contains yagis for 220, 432, 903, 1296, and 2304 MHz!

### Rigs

I lined up equipment for each station. On six meters, we ran a Microwave Modules MMT 50-28 driving a 4-1000A through an intermediate amplifier, A Yaesu FT-101 was to be the IF stage. Deb Davis at ICOM made a tremendous effort to secure one of their IC-575H transceivers. It would have been an ideal test of the rig's capabilities, but circumstances and delivery dates didn't work in our favor.

An ICOM IC-275A driving a pair of 3CX800 triodes at over 1 kW output to four 17-element Tonna yagis was the 2 meter rep for the trip. Impressive in any amateur's book! 220 consisted of an IC-375A (reviewed earlier) followed by a rather impressive 8877 amplifier built by Tom Richmond WB2IEY, who agreed to come along for the ing four 25-element Tonnas. In addition to all this, Tom Hodge WA2YTM came down from Rochester with some neat gear for 3.5 and 10 GHz, using Dielectric Resonance Oscillators (DROs) for 9 cm and a pair of Gunnplexers on 10 Gigs.

Band conditions had been stellar on six for days preceding the event. A spectacular opening occurred on Monday, June 6, with openings from the east coast of the US and Canada to

(Continued next month.)



Photo B. Pete KT2B logging QSOs and updating dupe sheets on a AMQ portable PC. Using the computer allowed the contesters to produce clean logs ½ hour after the contest was over.



**SEND \$2 FOR CATALOG AND WHOLESALE LIST** 

### HAM RADIO LICENSE SELF STUDY GUIDES

It is easier than ever to become a ham radio operator! All of the questions and answers that appear on all amateur radio license examinations are known and published! All manuals contain all word-for-word questions, multiple choices with correct answer identified. A short explanation tells you why each answer is correct!

### WRITTEN TEST PREPARATION

WITT I MIT I MO	1 1 111-1 /111/11/01				
NOVICE	(302 Questions)	\$4.95			
TECHNICIAN	(288 Questions)	\$4.95			
GENERAL	(286 Questions)	\$4.95			
ADVANCED	(507 Questions)	\$4.95			
EXTRA CLASS	(441 Questions)	\$4.95			
(plus \$1.50 shipping charges each)					
ALL 5 MANUALS (Postpaid) \$22.95					
MORSE CODE TEST PREPARATION					
The code teacl	ner (0-5 wpm)	\$9.95			
(2 cassette tapes—add \$1.50 shipping)					
3-15 wpm	(Speed Builder)	\$4.95			
13 wpm Test P	\$4.95				
12-22 wpm	(Speed Builder)	\$4.95			
20 wpm Test Prep Tape \$4.95					
(plus \$1.00 shipping charges per tape)					
ALL 6 TAPES	(0-22 wpm)	\$29.95			
(Six tapes 0-22 wpm shipped postpaid)					
ALL MANUALS/CODE TAPES \$49.95					
All orders shinned same day received					

All orders shipped same day received Credit card phone orders—10 a.m.-2 p.m.

> W5YI MARKETING P.O. Box #565101 Dallas Texas 75356 Tel: (817) 548-9594

# the 230A Linear Amplifier

## Something new in a high power, high quality, HF linear amplifier


The Advanced Radio Devices (ARD) 230 series represents a new generation in high power linear amplifiers. Utilizing microprocessor control, the 230 provides full "HANDS OFF"

automatic operation.

- » Full power is always available
- » Completely automatic
- » Microprocessor controlled tuning
- » No time limit for QRO
- » Full QSK
- » LCD metering

= = =

- » VSWR readout
- » Microprocessor controlled protection
- » Automatic tube monitoring
- » Easy modification for 10 meters
- » RS-232C output for external control
- » Modular construction
- » Export/commercial versions available
- » Remote antenna switching control
- » Remote control up to 250 feet away
- » UPS shippable (3 boxes)



Frequency: all amateur (1.8 - 21 MHz) Drive: 50 - 80 watts for full output **Output: 1500 watts PEP** Input Impedence: 50 ohms unbalanced Input VSWR: 1.5:1 (higher on WARC) Output Impedence: 50 ohms unbalanced Harmonic Supp: greater than -45 dB Intermod prods: more than -35 dB down Duty: CCS (cont. commercial svc.) Tubes: EIMAC 3CX800A7 (two) ALC: 0 to -6 VDC **Output Configuration: Pi-L** AC Power: 230 VAC at 20A Size (WHD in inches) & Weight Microcontroller: 10x6x9 at 5 lbs RF/AC unit: 14x22x13 at 86 lbs

## Orders: 800-368-3270 Electronic Equipment Bank 516S Mill St. NE, Vienna, VA 22180

(just minutes from Washington, DC)



### Leon Fletcher N6HYK 274 Webster Drive Ben Lomond, CA 95005

### Land of the Rising Sun

Many American hams know a fair amount about Japan (JA-JS), yet there are many surprising details about that fascinating country not widely known.

For example, while Japan's great economic growth is com-

mon knowledge, many people are not aware of the extent of that achievement. Japan leads the world in building ships, passenger cars, television sets, and radio receivers. Its rate of growth in manufacturing exceeds that of all other non-Communist countries. It is first place in daily newspaper circulation and number of television transmitters. More people use motorcycles for transportation than anywhere else. Its fishing industry is more productive than that of any other country.

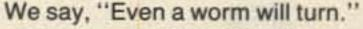
## Qth is Japan

Number 32 on your Feedback card

ticipating in what Americans call "pep rallies." Workers motivate themselves to greater output by chanting slogans, poems, and songs. Typical is the company hymn, "Grow, Matsushita, Grow, Grow, Grow."

In addition, in many Japanese companies, all employees at all levels, from the newest laborers to veteran executives, participate in decision making. In their view, the tilizers, making the country selfsufficient in rice, and nearly so in fruits and vegetables.

It is also well known that education is afforded major emphasis in Japan. According to the editors of the Time-Life book, Japan, the Japanese are "the world's most educated people." Although attendance is not required, more than 90 percent of Japanese youth graduate from high school. (In the United States, only 44.7 percent of our youth complete four years of high school.) On tests taken by students in 19 industrialized countries, the Japanese scored highest on most




Hamming in Japan also provides some surprises. For example, when 20 meters is open to the Orient, there are so many Japanese on the air that many American operators get the impression that almost everyone in Japan must be a ham. Actually, there are only 33,043 Japanese hams, or one out of every 3,674 residents, which is about one-seventh of the United States' ratio of one ham for every 544 residents. But as the typical US DXer knows, Japanese hams are persistent, diligent, and committed. They love to contest. They compete

with a vengeance. They chase QSL cards like gold.

Yet apparently few American hams realize that the skills in speaking English so many Japanese hams demonstrate often come not from real knowledge of our language, but from weekend cram courses which specialize in teaching just enough English to handle bare-boned QSOs.

As previously noted, some economists predict that by the year 2000, Japan will be the foremost economic power in the world. In preparation for that era, Japan is planning several "megaprojects." On a 1,100 acre landfill in Tokyo Bay, a "subcity" of 24 highrise buildings, condos, and shopping centers will be built for 44,000 residents and 115,000 workers. Nearby, a 245-acre manmade island will provide the headquarters for international satellite communications. A \$6.4 billion roadway crossing the bay will include the world's longest bridge and the world's longest underwater tunnel. Ashore, Japan intends to build some 3,700 miles of new roads, more than 50 commuter airports, and 15 international airports.



Today Japan is the third richest country in the world. Some economists predict that by the year 2000, just 12 years from now, Japan will be the foremost economic power in the world.

It is also widely know that Japan is a very crowded country. It is slightly smaller than California, but has nearly five times the population. In Tokyo, the typical couple lives in a two-room apartment of only 400 square feet. In suburbia, the average family lives in a house about the size of one of our twocar garages. But Japan also leads the world in the rate of housing construction.

Despite such cramped living quarters, Japan ranks first among larger countries on the "Physical Quality of Life Index." Even so, it also leads the world in the consumption of alcoholic beverages.

Behind those rankings, which were reported in George Kurian's *New Book of World Rankings*, are Japan's well-known, but unusual, management techniques. In many firms employees start every workday by enthusiastically par-



NAGANO 399-07 JAPAN JCC#0915

decision itself is not as important as insuring that everyone is informed and committed.

While many Americans have heard about these curious processes, fewer know that the techniques have been unified in a system of management called "Theory Z." Theory Z was named by an American management consultant, William Ouchi. He says the theory is based on the concept "that involved workers are the key to increased productivity."

Many Americans know that this theory is now being used in various forms and degrees by some of our own companies. The diversity of those firms is surprising: They include Hewlett-Packard, Intel, Rockwell International, United Motors, and others.

The Japanese have also incorporated innovations into their agriculture. The typical Japanese farm covers only 2.5 acres. At the start of this century, the country produced only 80 percent of the food needed by its residents. Today, Japanese farmers use scientific methods and chemical fersubjects.

To help insure academic achievement, Japan has more than 20,000 private schools specializing in preparing youngsters for the tough high school entrance exams. They attend these private schools every morning before going to their regular schools, or late in the afternoon and early evening, and many return for still more concentrated study. Some of these schools even have dormitories for students who study too late at night to return home.

It is generally known that the Japanese are big on proverbs, but it is less well known that many of their wordings, which seem so quaint to Americans, are in essence quite common proverbs in our country. For example: The Japanese say, "Ichi ni yojo, ni ni kusri," which translates as "Sanitation first, medicine next." We say, "An ounce of prevention is worth a pound of cure." They say, "Hotokeno-kao mo sando," meaning "Even Buddha is provoked upon being importuned three times."

All that does not include the tunnel and bridge completed this year which, for the first time, have tied together Japan's four major islands.

But DXers should really cheer for Japan's most spectacular proposal ever: the construction of an island 270 miles square, larger than Singapore and Hong Kong combined. The island would provide homes for about a million people, and would be an independent new country!

### Number 33 on your Feedback card

# BARTER 'N' BUY

QSLs TO ORDER. Variety of styles, colors, card stock. W4BPD QSLs, PO Drawer DX, Cordova SC 29039, BNB260

THE DX'ERS MAGAZINE Up-to-date, informative, interesting. Compiled and edited by Gus Browning W4BPD, DXCC Honor Roll Certificate 2-4. Send for free sample and subscription information today. PO Drawer DX, Cordova SC 29039. BNB261

POST CARD QSL KIT Converts post cards, photos to QSLs! Stamp brings circular K-K Labels, PO Box 412, Troy NY 12181-0412. **BNB498** 

COMMODORE and AMIGA CHIPS Worldwide Distribution. Low prices. Power supplies, diagnostics, parts, etc. Kasara Microsystems, Inc., 38 Murray Hill Drive, Spring Valley, NY 10977. Call toll free 1-800-248-2983 or 914-356-3131. BNB529

SUPERFAST MORSE CODE SUPEREASY. Subliminal cassette. \$10. LEARN MORSE CODE IN 1 HOUR. Amazing new supereasy technique, \$10. Both \$17. Moneyback guarantee. Free catalog: SASE. Bahr, Dept 73-5, PO Box 15433, Rio Rancho, NM 87174. **BNB531** 

SB-220 OWNERS!-Enhance performance-add new features. 14 step-by-step mods which include: tuned-input 6- and 160meter operation, heavy-duty power supply mods, full QSK operation, solid-state bias control, and many more. Source of parts included. One time 50% rebate for new mods submitted and two free updates. 10 pages of tech info on the 3-500Z. Order today-\$10 per copy plus \$1 postage. SASE for info. Bob Kozlarek WA2SQQ, 69 Memorial Place, Elmwood Park NJ 07407. BNB581

Battery Inserts: ICOM BP2/CM2\$17.95, BP3/ CM3 \$16.95, BP5/CM5 \$23.95, BP7/BP8 \$29.95, Kenwood: PB21 \$11.95, PB24 \$19.95, PB25/25H/26 \$24.95, Azden 300 \$19.95, Tempo S1/270 \$21.95, S1.2.4,5,15/ 450 \$22.95, Ten-Tec 2991 \$24.95, Standard BP1/C118 \$24.95, Regency 1000 \$19.95, 3XAA Phone \$5.75, Inserts installed: ICOM/ Ken add \$4.00, Rebuilding: Yeasu FNB3 \$34.95, FNB4 \$37.95, Standard BP11 \$27.00, others available. SASE/catalog. In PA add 6% Add \$3 Shipping/order. CUNARD ASSOCIATES, Dept. 7, R.D.6 Box 104, Bedford PA 15522. BNB628

ROSS \$\$\$\$ NEW SPECIALS: KENWOOD TS-440S \$989.90, TW-4100A \$479.90, TS-140S \$784.90, TM-721A \$629.90, TM-3530A \$409.90, TS-780 \$769.90, AEA PK-64A/ WHFM \$214.90, ICOM IC-290H \$489.90, IC-471A \$739.90, IC-27A \$339.90, IC-2AT \$249.90, IC-781 \$5939.90, YAESU FT-270RH \$299.90, FT-73RTT \$295.90, FT-747GX \$754.90. All L.T.O. (Limited Time Offer) LOOKING FOR SOMETHING NOT LISTED?? CALL OR WRITE. Over 8780 hamrelated items in stock for immediate shipment. Mention ad. Prices cash, F.O.B. PRE-STON. WE CLOSE AT 2:00 SATURDAYS & MONDAYS. ROSS DISTRIBUTING COMPA-NY, 78 SOUTH STATE, (P.O. Box 234) PRE-STON ID 83263. 208-852-0830. BNB654

K1BV DX AWARDS DIRECTORY. Complete rules for over 830 certificates, 99 countries. 200 pages. \$14.60 Postpaid. Ted Melinosky, 525 Foster St., South Windsor CT 06074-2936. BNB672

**QSL & RUBBER STAMPS - TOP QUALITY!** States, World Maps, USA, Key, Shuttle, Globe QSLs. Report Form Rubber Stamps. More! Samples \$1.00 [Refundable With Order]. Ebbert Graphics D-7, Box 70, Westerville OH 43081. BNB675

\$269.90 TM-421A \$309.90, TM-411A \$299.90, ETO 374A \$1795.90, YAESU FT-ONE/W 3 CW FL. 1 AM FL. \$1299.00, FV-200 VFO \$99.90, FP-107E \$109.90 DD-1 DIS-PLAY \$129.90 AMERITRON AL-1200 \$1199.90. LOOKING FOR SOMETHING NOT LISTED ?? CALL OR WRITE, WE HAVE OVER 300 USED ITEMS in stock. MENTION AD. PRICES CASH, FOB PRESTON, WE CLOSE AT 2:00 SATURDAYS & MONDAYS. ROSS DISTRIBUTING COMPANY, 78 SOUTH STATE, P.O. BOX 234, PRESTON ID 83263; 208-852-0830. BNB709

DIGITAL AUTOMATIC DISPLAYS All radios. GRAND SYSTEMS, POB 3377, Dep't A, Blaine, Washington 98230. BNB728

IAMBIC KEYER Need a small, low cost, lowcurrent-drain keyer? This four-IC CMOS unit will have you slinging strings of dots and dashes in no time. Designed by Paul Newland AD7I, the unit features dot and dash memory, side tone generator and key circuit current amplifier. Although the low level sidetone generator and keyer curent amplifier were touted as options in the original article, the kit we offer includes both of these functions. Order #151-KIT \$19.95 or assembled & tested board for \$29.95 #151-ASY. Add \$2.50 for shipping per order. Calif. residence add 6% sales tax. Visa & M/C accepted. A & A Engineering, 2521 W. La Palma, #K, Anaheim, CA 92801: 714-952-2114. For more info on kit see June 88 QST. BNB732

HAM TRADER YELLOW SHEETS. In our 27th year. Buy, Swap, Sell ham radio gear. Published twice a month. Ads quickly circulate--no long wait for results. Send #10 SASE for sample copy. \$13 for one year (24 issues). P.O.B. 2057, Glen Ellyn, IL 60138-2057. **BNB741** 

E-Z CODE Complete novice code course on 90 minute tape by master instructor \$8 postpaid. Practice tapes at most speeds from 5 to 20 wpm \$7 postpaid. E-Z CODE, Box 29013, Atlanta GA 30359. BNB744

\$\$\$\$\$ SUPER SAVINGS \$\$\$\$\$ on electron-

1988 "Blossomiand Blast" Sunday, October 2, 1988. Write "Blast," P.O. Box 175, St.Joseph, MI 49085. BNB764

WANTED: Hallicrafter SX-117 Receiver in good, bad or partially complete condition, write Joe Karr N9FAU, 3800 Cheyenne Ct., Racine, WI 53404, BNB765

INDIVIDUAL PHOTOFACT FOLDERS. #1 to #1400, \$4.00. #1401 up, \$6.00. Sams books, \$7.00. Postpaid. Aleen Loeb, 414 Chestnut Lane, East meaddow, NY 11554. BNB766

VHF TO MICROWAVE PARTS: GaAsFETS, MMIC's, transistors etc. SASE: WA31AC, 7148 Montague St., Philadelphia, PA 19135. BNB771

HAM PLAQUES Your callsign custom routed and finished in cedar, approx. 4 x12. Perfect for wall or desk. Money back guarantee. \$14.95 ea. plus \$2.50 postage. (In WI add 5%). Send check and QSL to: Country Carver, P.O. Box 18727, Milwaukee, WI 53218. BNB772

CALL LETTERS Attractive Magnetic Call Letter Strip for your car in lieu of expensive license plates. White on black with letters approx. 1 inch high. Send \$9 + \$1 shipping and handling with your call and address to Bob Johnson, P.O. Box 14305, Columbus, OH 43214. BNB773

TRADE DRAKE W-4 WATTMETER for your RX-100 Palomar antenna bridge. N5AX, 2749 Apollo Dr., Barstow, CA 92311. BNB774

HAMLOG COMPUTER PROGRAM Full features. 17 modules. Auto-logs, 7-band WAS/ DXCC. Apple \$19.95. IBM, CP/M, KAYPRO, TANDY, C128 \$24.95. 73-KA1AWH, PB 2015, Peabody, MA 01960. BNB775

WANTED: Allied Radio AX-190, SX-190, All Knight-Kits, Manuals, Lafayette CB, S.W., Ham. Hallicrafters SX-133 with R-51 Speaker, HA-19 Cal., HT-33B Linear Amp., Hammarlund HQ-180 with S-200 Speaker. Allied, Lafayette, Heath, Radio Shack Catalogs., QST Magazines 1920-1929 with yearly Handbook. Anthony J. Mignogna, 25432 Second Street, El Toro, CA 92630. BNB776

MARCO: Medical Amateur Radio Council operates daily and Sunday nets. Medically oriented amateurs (physicians, dentists, veterinarians, nurses, therapists, etc.) invited to join. For information, write MARCO, Box 73's, Acme, PA I56I0, BNB612

WRITTEN EXAMS SUPEREASY. Memory aids from psychologist/engineer cut studytime 50%. Novice, Tech, Gen: \$5 each. Advanced, Extra: \$10 each. Moneyback guarantee. Bahr, Dept 73-5, PO Box 15433, Rio Rancho, NM 87174. BNB624

**RECHARGEABLE BATTERIES** NICd Packs/Inserts/Rebuilding. Exact Replacement Packs: Yaesu FNB2 / Wilson BP4 \$22.95, Santec 142/1200 \$21.95, Motorola: HT220-Slim \$29.95, HT220-Omni \$34.95. GE: PE/MVP \$48.75, RCA TacTec \$59.95, COMPUTER CODE PROGRAM. New. Best value. Does everything! Free details: SASE. Bahr, Dept 73-5, PO Box 15433, Rio Rancho, NM 87174, BNB691

CHASSIS AND CABINET KITS SASE: K3IWK, 5120 Harmony Grove Road, Dover PA 17315. BNB698

CALL SIGN BADGES: Custom license plate holders. Personal, distinctive. Club discounts. SASE. WB3GND, Box 750, Clinton MD 20735. 301-248-7302. BNB699

ROSS \$\$\$\$ USED September SPECIALS: KENWOOD TS-930S/WAT & 2 CW FILTERS \$1499.90, TH-415A \$269.90, TR-3600A

Barter 'N' Buy advertising must pertain to ham radio products or services. Individual (noncommercial) ..... 25c per word Commercial ..... 60c per word Prepayment required. Count only the words in the text. Your address is free. 73 cannot verify advertising claims and cannot be held responsible for claims made by the advertiser. Liability will be limited to making any necessary corrections in the next available issue. Please print clearly or type (double-spaced).

No discounts or commissions are available. Copy must be received in Peterborough by the first of the second month preceding the cover date. Make checks payable to 73 Magazine and send to: Hope Currier, Barter 'N' Buy, 73 Magazine, WGE Center, Peterborough NH 03458.

ic parts, components, supplies and computer accessories. Free 40-page catalog for Self Addressed & Stamped Envelope. Get on our mailing list. BCD ELECTRO, P.O. Box 830119, Richardson TX 75083 or call 214-343-1770. BNB749

HAM RADIO REPAIR, all makes, models. Experienced reliable service Robert Hall Electronics, Box 280363, San Francisco, CA 94128-0363; 408-729-8200. BNB751

HF MOBIL AMP: 50 to 100 watts input, 660 PEP output, 2 to 30 MHz. Retail \$599, Guaranteed, Micro Products, 497 W. Austin Giddings TX 78942; 409-542-0990. BNB755

HAM HOLIDAY in VP5. Join cycle 22 fun from rare DX QTH Turks & Caicos Islands. We supply transceivers, antenna, process license and offer accomodations as low as 7 nights \$390 each double occupancy in private bungalow. Direct Pan Am service, 80 minutes Miami. Details VP5D, P.O. Box 100858, Ft. Lauderdale FL 33310. BNB760

WANTED: Ham Equipment and other property. The Radio Club of Junior High School 22 NYC, Inc. is a nonprofit organization, granted 501(C)(3) status by the IRS, incorporated with the goal of using the theme of ham radio to further and enhance the education of young people. Your property donation or financial support would be greatly appreciated and acknowledged with a receipt for your tax deductible contribution. Your card is invited for our "QSL of the Week Award" contest and please join the "Classroom Net" on 7.238 at 7AM daily. Contact WB2JKJ using the callbook or telephone 516-674-4072, 24 hours seven days a week. Thank you! BNB762

R-390A Receiver Parts: info SASE. CPRC-26 military Manpack Radio, 6 meter FM, with antenna, crystal, handset: \$22.50, \$42.50/ pair. Military-spec TS-352 Voltohm/Multimeter, leads, manual: \$12.50, \$4.50/piece shipping, \$9 maximum. Baytronics, PO Box 591, Sandusky, OH 44870. BNB763

WANTED: Shortwave Handy or Mobile Transceiver. DL4KBY P.O. Box 1824, D-5020 Frechen 1, West Germany, BNB777

HAM KIT/64 for the C-64/128. A memu driven disk containing CODE MASTER/64 a versatile code practice program, with CPO direct code key connection fully adjustable speed and characters, optional Farnsworth.

Also ANTENNA TAPEMEASURE a comprehensive antenna construction aid with graphics, line of sight and more. FREE bonus minimuff program. Send \$19.95 to: SOLAR WIND SOFTWARE 301 OJAI RD., BOX 188, SANTA PAULA, CA 93060. BNB778

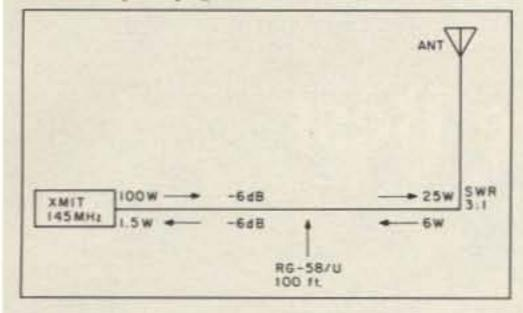
WANT 73 MAGAZINE JAN. 1961, DEC 1964 issues. W9SS, 5006 N. Second St., Loves Park, IL 61111-5809, BNB779

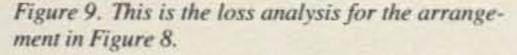
LABORATORY Equipment, Electronic Test Equipment, Components, Unusual Items.-Industrial and Government Surplus and priced Cheap! Send 50¢ for catalog to: Lehman Scientific Equipment, R.D. 1, Box 580, Wrightsville, PA 17368. BNB780

WANTED: Microwave Systems News (MSN). RF Design and QEX Magazines (1980present). Call collect 519-742-4594 (Ontario) after 6PM Eastern time. BNB781

WANTED: MILITARY SURPLUS RADIO EQUIPMENT. WE NEED ARC-164, ARC-114, ARC-115, ARC-116, ARC159, ARC186, ARN-118, RT-1159A, APN-171, GRR-23, GRR-24, COLLINS GRC-171, 718U-5, 719A, TOP DOLLAR PAID OR TRADE FOR NEW AMATEUR GEAR, WRITE OR PHONE BILL SLEP, 704-524-7519, SLEP ELECTRONICS COMPANY, HIGHWAY 411, OTTO, NC 28763. BNB782

### Continued from page 12





Why are reports from the fringes improved with the higher SWR antenna with the radials?

A knowledgeable member of the committee examined the data that was gathered and reasoned that without the radials the total impedance that the whole antenna system saw was a simple impedance divider consisting of the antenna impedance of  $25\Omega$  and the ground resistance of  $25\Omega$ . This situation is the same situation that exists with any divider. Therefore, 50 percent of Joe's radiating power was being radiated by the antenna into the ether and 50 percent was going into heating up the ground. When the radials were installed the ground resistance went to zero, essentially and the load that the antenna system saw consisted only of the antenna impedance. Since the antenna impedance was 25 $\Omega$ , working in a 50 $\Omega$  system the SWR had to come out to be 50:25 or 2:1. The major difference being that all of the transmitter power output was going into antenna radiation except for losses in the transmission line.

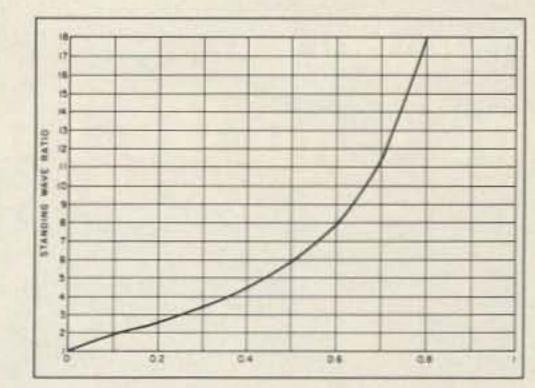


Figure 10. Ratio of reflected power based on SWR.

When Joe was operating with radials and experiencing the higher SWR his radiated power was 88.5 watts. Compare this with the 45.5 watts from an antenna system with an SWR of 1:1. How can this be? Isn't reflected power lost and dissipated in the finals of the transmitter?

The answer to both of these questions is "No." As stated earlier, as long as you can provide a conjugate match with the transmitter output tuning or other matching circuit (Transmatch), the impedance that the reflected wave sees at the transmitter end of the transmission line is 0±jX. No power is absorbed. It looks like a short circuit where the electric field collapses and the magnetic field increases. This causes total re reflection of the reflected wave back towards the antenna and is additive to the transmitter supplied power. The reflected power wave never reaches the finals. The reflected wave does cause a change in the input impedance of the antenna system that must be tuned out. If this is not done, the finals will dissipate power that it cannot deliver to the antenna system due to a mismatch between the transmitter and the antenna system.

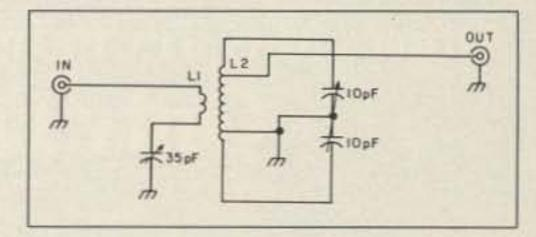


Figure 11. VHF transmatch.

the QTH of a fellow amateur. It shows the relative unimportance of SWR as a standalone entity.

This fellow is interested in packet. And since packet is usually operated simplex on VHF, he decided to run a lot of power: 100 watts. An 8-9 year old Ringo Ranger was on his roof and was fed with 100 feet of RG 58/U. After some power supply agonies, we got the rig on the air and measured an SWR of 1.2:1 at the input to the transmission line. We were encouraged, just like Joe Ham. Since the antenna and connectors had been exposed for a long time, I suggested an up close inspection. We took the SWR meter with us and hooked it up right at the base of the antenna. The transmitter was turned on and the SWR measured 3:1 between the antenna and the feed line. How can this be? The SWR was so good at the input end and so bad at the antenna transmission line junction. I got out the ARRL Antenna Book and on page 76, lo and behold, there appeared almost the exact situation that we had. It was surprising to me that the loss in 100 feet of RG 58/U at 150 MHz is 6dB. Refer to Figure 6 to see that RG 58/U is not very good at these frequencies. Of the original 100 watts in, only 25 watts reached the antenna. The rest was dissipated in the coax. From Figure 10 it can be seen that a mismatch of 3:1 means that 24% of the power will be reflected, or  $0.24 \times 25$  watts = 6 watts. Of the 25 watts reaching the antenna, 6 watts would be reflected. In its travel from the antenna back to the input, this 6 watts will see the same 6dB attenuation as the incident wave. So 6 watts attenuated by 6dB means that 1.5 watts arrives back at the input as the measured reflected power wave. 100 watts measured going in and 1.5 watts measured coming back yield an SWR of 1.2:1.

### **The Bottom Line**

What were the actual powers radiated in each of these instances?

The power output of Joe's rig was 100 watts as measured into a dummy load. In order to get to the antenna, Joe had to run 100 feet of RG 8/U.

From the chart, the loss per 100 feet of RG 8/U at 7.0 MHz is 0.42 dB. This means that when Joe's transmitter output of 100 watts gets to the antenna, there is only 90.9 watts left. The rest is lost in the coax. In the first instance when Joe was operating without radials with an SWR of 1:1, a  $25\Omega$  RF ground return, 50% of his usable power went into the ground, or a loss of an additional 3.0 dB for a total loss of 3.42 dB.

When Joe was operating without radials and a good SWR his total radiated power was down to 45.5 watts from his original 100 watts.

When ground radials were installed the forward line loss of 0.42 dB still existed. The only other loss experienced was an additional loss due to the 2:1 SWR. What does this mean?

The incident power wave suffers a loss due to transmission line attenuation. In an unmatched antenna system there is an additional loss that the *reflected* power wave suffers in its travel from the antenna back to the transmitter end of the transmission line. The additional loss amounts to about 0.11 dB (from the graph for a total loss of 0.53 dB.

### **Feedline Radiation**

What about feed line radiation with the higher SWR?

Hogwash! The feed line is completely enclosed in the outer shield of the coax. One way a feed line can radiate, and not to any significant amount, is for the transmission line to be asymmetrically placed with relation to the antenna. If Joe had wrapped his coax around the radiating element, a current would have been induced in the outer skin of the shield.

Another way a feed line can radiate is when the currents in the two conductors are unequal. This happens when you feed a balanced antenna with unbalanced transmission line. Feeding an inverted V directly with coax is the most common situation of this type of condition. The cures are either to use a balun (explained later), or to detune the transmission line by selecting line lengths from the *ARRL Antenna Book*, Chapter 3, Fig. 3-49. But this has no relationship to the SWR. The only time feed lines radiate is when something else is wrong.

### A True Story

Another scenario follows. This is a true story and it concerns an antenna situation at The cure? Replace the RG 58/U with lower loss cable, such as RG 8/U, to reduce the line losses and use a VHF Transmatch to accommodate the mismatch at the antenna.

By itself the SWR looked excellent. But by itself the SWR is by *no* means a measure of antenna system efficiency.

### **Insertion Loss**

You don't get something for nothing. Adding a Transmatch, or any kind of matching device will cost you. The cost is called "insertion loss" and it means exactly what it says. If you insert something in the antenna system, there is a price to pay.

The widely used Transmatch insertion loss has been pegged at 3% by Lew McCoy, the inventor. Other types of antenna tuners will probably be about the same. [Part two in next month's issue of 73]73

# Others May Try to Imitate, But... Only One Can Be The Best



## Morse Code - Baudot - ASCII - AMTOR - Packet - Facsimile - Navtex

Amateur Net Price \$319.95

It's a lesson you learn very early in life. Many can be good, some may be better, but only one can be the best. The PK-232 is the best multi-mode data controller you can buy.

## **1** Versatility

The PK-232 should be listed in the amateur radio dictionary under the



## **3** Proven Winner

No matter what computer or terminal you plan to use, the PK-232 is the best choice for a multi-mode data controller. Over 20,000 amateurs around the world have on-air tested the PK-232 for you. They, along with most major U.S. amateur magazines, have reviewed the PK-232 and found it to be a good value and excellent addition to the ham station.

word Versatile. One data controller that can transmit and receive in six digital modes, and can be used with almost every computer or data terminal. You can even monitor Navtex, the new marine weather and navigational system. Don't forget two radio ports for both VHF and HF, and a no compromise VHF/HF/CW internal modem with an eight pole bandpass filter followed by a limiter discriminator with automatic threshold control.

The internal decoding program (SIAM<sup>tm)</sup> feature can even identify different types of signals for you, including some simple types of RTTY encryption. The only software your computer needs is a terminal program.



PC Pakratt Packet TX/RX Display

Facsimile Screen Display

## **2** Software Support

While you can use most modem or communications programs with the PK-232, AEA has two very special packages available exclusively for the PK-232....PC Pakratt with Fax for IBM PC and compatible computers, and Com Pakratt with Fax for the Commodore 64 and 128.

Each package includes a terminal program with split screen display, QSO buffer, disk storage of received data, and printer operation, and a second program for transmission/reception and screen display of facsimile signals. The IBM programs are on 5-1/4" disk and the Commodore programs are plug-in ROM cartridges.

No other multi-mode controller offers the features and performance of the PK-232. Don't be fooled by imitations. Ask your friends, or call the local amateur radio store. We're confident the PK-232 reputation will convince you that it's time to order your very own PK-232.

Call an authorized AEA dealer today. You deserve the best you can buy, you deserve the PK- 232.

## Advanced Electronic Applications, Inc.

P.O. Box C-2160 Lynnwood, WA 98036 206-775-7373





## **GEM QUAD PRODUCTS (1987) LTD.**

Fiber Glass Quad Antenna For 10, 15, and 20 Meters

Boissevain, Manitoba, Canada RØK ØEØ P.O. Box 291, Telephone (204) 534-6184

# "The '850 Found a New Friend"





### The industry standard RC-850 Repeater Controller can now talk with your computer.

And there's so much for them to say!

The '850 computer interface improves the management of your voice repeater system. It allows you to command and program interactively from your terminal or personal computer using a MODEM or packet TNC. Even preview and edit repeater messages by typing words from the controller's vocabulary directly into message slots.

Retrieve and catalog data relating to your site measurements, equipment status, and repeater and command activity. Download and print out the information programmed into your controller. And view your system "front panel" on your computer screen.

You'll find the RC-850 controller on the leading voice repeaters around the world. ACC pioneered remote programming of repeaters - and continues to pioneer with remote computer access. While the rest of the world just talks about catching up, ACC continues to lead the way in advanced repeater technology.

Now, with its computer interface, the '850 can be best friends with your computer.



**CIRCLE 1 ON READER SERVICE CARD** 

Number 34 on your Feedback card

# Special events

### Ham Doings Across the Country

### **PUSAN KOREA** SEP 1-OCT 5

During the Seoul Olympic Games, the Pusan Kyong Nam Branch of KARL will be operating 6K88BYC for members of KARL, Olympic participants, and visiting hams. There are special awards for the three classes: A = HL5AP, B = HL88AP, C =HL5AP and HL88AP. Contact Byong-joo Cho HL5AP, P.O. Box 4, Haeundae, Postal No. 612-600, Pusan, Korea. C.C.

### ANAHEIM CA SEP 2-4

Hamcon 88, sponsored by the Orange County Council of Amateur Radio Organizations, will be held at the Disneyland Hotel. The convention includes technical sessions and forums, VEC exams, Woulf Hong, banquet, Sunday T-hunt, and the latest equipment. Contact Hamcon Inc., PO Box 3695, Huntington Beach CA 92605.

### **TITUSVILLE PA** SEP 3-4

N3GCN will operate from Titusville, Pennsylvannia, from 1400Z to 2230Z daily to commemoall modes and bands from 1500Z to 0500Z daily on the beginning date until 2359Z on September 9. For a QSL, send your QSL and a large SASE to W6LMN Trustee, PO Box 751, San Mateo CA 94401.

### **ORANGE CA** SEP 3-9

The Rockwell (Autonetics Electronics Systems) RC will operate WB200YPX to celebrate the anniversary of the Constitution. Suggested frequencies: 25 kHz from low end of general phone bands; 50 kHz from low end of CW bands; Novice CW-7.115, 21.115, 28.115. Special QSL card for SASE to Dan Violette KI6X, 1122 E. Sail Ave., Orange CA 92665.

### ATLANTIC CITY NJ SEP 7-10

Southern Counties ARA will operate K2BR from the Miss America Pageant on the suggested frequencies: Phone, 25 kHz inside lower general class band; CW, 65 kHz lower band; and Novice, 28.100-28.500 MHz. For QSL, send an SASE #10 via SCARA, PO Box 121, Linwood NJ 08221.

146.25/.85 RPT. For QSL, send SASE and QSL to Pufferbilly QSL, PO Box 127, Boone IA 50036.

### **TUSCALOOSA AL SEP 10**

Using callsign KC4GS, the West Alabama ARS will operate a special event station honoring college football and coach Paul "Bear" Bryant. The club will operate in the bottom 25 kHz of the general 80-40-20-15 meter bands and monitor the club repeater on 147.90/.30 MHz. QSL and SASE for 81/2 x 11 certificate to WAARS (Bear Station), PO Box 1741, Tuscaloosa AL 35403 or callbook address of WD4DAT.

### MILFORD CT **SEP 10**

The Greater Bridgeport ARC will operate WA1RJI at the 17th annual Engine 260 Antique Fire Apparatus Show and Muster at Eisenhower Park. Phone frequency, 14.300 from 1400Z to 2200Z. For special certificate, send 9 x 12 SASE to GBARC, %Sterling House Community Center, 2283 Main St., Stratford CT 06497.

### STIRLING NJ **SEP 11**

The Tri-County Radio Association is sponsoring their annual indoor Hamfest/Flea Market from 8 AM to 3 PM in the Passaic Township Community Center. Cost \$3, tables \$8 (\$10 with power), reserved tailgating. Talk-in on 147.855/.255, 146.52, and 444.975/.449/.975. Call Dick Franklin W2EUF, 201-232-5955 or write POB 182, Westfield NJ 07090.

space indoors for vendors. Food, prizes, parking. Contact John Varljen K3HJH, 174 Oak Hills Hts., Butler PA 16001; 412-283-9403.

### LAPORTE IN **SEP 11**

The LaPorte and Michigan City ARCs will hold their Summer Hamfest at the Fairgrounds. Inside tables, tailgating. Talk-in on 146.52. For information and registration, contact LaPorte ARC, PO Box 30, LaPorte IN 46350. For table reservations, contact Tom KA9ZUM, same address.

### LOS ANGELES CA **SEP 15-OCT 2**

Special event station W6LAF, sponsored by the L.A. Area Council of ARCs, will be on the air 1700-0500 UTC from the L.A. County Fair. Suggested frequencies: 3900, 7250, 14250, 21350, 28450 plus two meter packet and phone, 220 phone and 440 ATV and phone. Announcements will be via the W6FXN repeater 145.460 and the LAACARC. For embossed certificate with the fair logo and theme "Making Tracks," send QSL and 45 cents in stamps to W6LAF, PO Box 1770, Covina CA 91722.

### SANTA ROSA CA **SEP 17**

The 6th annual SCRA Ham Radio flea market, formerly held in Sebastopol, is in Santa Rosa this year. Free admission. Tables, \$7 at door, \$5 in advance. VEC exams, exhibits, radio clinic, door prizes, auction. Sonoma County Radio Amateurs, Inc., Box II6, Santa Rosa CA 95402.

rate the 3rd year of the Oil Creek and Titusville Railroad. Suggested frequencies are CW: lower 25 kHz of Novice subbands; SSB: lower 25 kHz of General bands 80 to 15; also Novice SSB 28.350. For special QSL send SASE or IRCs to N3GCN/ OL2T, RFD 1, Box 143-G, Titusville PA 16354. DX: QSL to K3HWL, c/o 3rd District QSL Bureau:

### WATERFORD CT SEP 3-5

The Tri-City ARC will operate KA1BB from the Waterford, Connecticut I-95 weigh station to promote safe Labor Day driving. This is in conjunction with the 6th annual Stay-Awake Coffee Stop offered by BSA Troop 24, Niantic, CT. Operation will be from 1700Z to 2300Z in the middle of the 80, 40, 20, and 15 meter general class phone and CW bands. Talk-in to Coffee Stop on FM 146.52 direct and CB Channel 19. QSL with SASE via Tri-City ARC, PO Box 686, Groton CT 06340. For information, contact Bob Dargel KA1BB, 8 Willow Lane, East Lyme CT 06333; 203-739-8016/1300.

### SAN MATEO CA SEP 3-9

The San Mateo RC, station W6LMN operating as W200LMN, will celebrate the 200th anniversary of the US Constitution. It will operate

### PUT-IN-BAY OH SEP 9-11

The Oliver Hazard Perry Expeditionary Force will occupy Perry's Victory and International Peace Memorial to commemorate the 175th anniversary of The Battle of Lake Erie and Canadian-American peace and friendship. WD8LKI will operate on suggested frequencies 28.365, 21.365, 14.265, 7.265, and 3.965 MHz. For certificate, send QSL and large SASE to Como. Wills, 30372 Bates Road, Perrysburg OH 43551-3828.

### **UNIONTOWN PA SEP 10**

Uniontown ARC W3PIE, celebrating its 50th year, will hold its 39th Annual Gabfest on the Club grounds. Registration, \$3 each or two for \$5. Talk-in on 147.045/.645 and 145.17/144.57. U.A.R.C. Gabfest, %John T. Cermak WB3DOD, PO Box 433, Republic PA 15475. 412-246-2870.

### **BOONE IA SEP 10**

The Boone A.R.E.S. will operate KOCY from 1400Z to 2300Z in conjunction with the 12th annual "Pufferbilly Days" commemorating the railroad. Frequencies: 7.260, 14.300, 28.385, 145.01 packet, and

### MILTON WI **SEP 11**

The Tri-County ARC W9MQB will hold its 2nd annual Fall-Fest from 7 AM to 2 PM outdoors by the Black Hawk Technical College between Janesville and Beloit. Admission, \$2. Bring your own tables. Talk-in on 144.85/145.45. Tri-County ARC, PO Box 321, Milton WI 53563.

### JOLIET IL **SEP 11**

The Bolingbrook ARC will hold its 4th annual Ham/Computerfest at the Inwood Recreation Center in Joliet. Indoor and outdoor displays, with VEC testing, seminars, dealers, guest speakers. Talk-in on 147.33 and 224.54. Contact Ed Weinstein WD9AYR, 7511 Walnut, Woodridge IL 60517; 312-985-0527.

### **BUTLER PA SEP 11**

The Butler Hamfest will be at the Butler Farm Show Grounds from 9 AM to 4 PM. Huge outdoor flea market with free set-up. Tables and

### WICHITA FALLS TX **SEP 17**

The Wichita ARS will have a "Swap 'Til You Drop" Hamfest from 7 AM to 6 PM. Flea market, exhibitors, VEC exams. Tickets \$7 at door, \$6 in advance. WARS Hamfest, PO Box 4363, Wichita Falls TX 76308.

### **BARRIE ONTARIO SEP 17**

The theme of the Packet Radio Symposium, sponsored by Hex-9 Barrie ARC, is "Educate for 88." Basic packet operation. Talk-in on 146.25/146.85 VE3LSR. Inquire Hex-9 Group, Box 254, Barrie, Ontario CANADA L4M 4T2. \$5 pre-register via packet VE3FJB-1.

### **NEW KENSINGTON PA SEP 18**

The Skyview ARS K3MJW Hamfest will feature prizes and flea market. Talk-in on 146.04/.64. Admission \$2. For more information, contact John Thompson WB3FYP, 1014 Cable Ave., Pittsburgh PA 15238; 412-828-5966.

### HADDONFIELD NJ **SEP 18**

The South Jersey Radio Association is holding their 40th SJRA Hamfest from 8 AM to 2 PM. Admission, \$3; tailgating or table, \$5. VEC testing, door prizes. Talk-in on 144.69/ 145.29. Contact Alan Sherman WB2OEZ, Hamfest Chairman, 609-768-8380 or SJRA, PO Box 1026. Haddonfield NJ 08033.

### **OLD WESTBURY NY SEP 18**

The LIMARC ARRL Long Island Hamfair will be at the NY Institute

of Technology. Tailgating \$5, admission \$3. Non-hams and children free. Talk-in on 146.25/.85. Call Mark Nadel NK2T, 516-796-2366.

### GOSHEN NY SEP 24

The Orange County ARC is sponsoring its 3rd Hamfest. \$2 at door, indoor tables \$5 in advance or \$6 at door; outdoor space \$3 in advance or \$4 at door. VEC testing. Talk-in on 146.760. Call 914-564-0688 or write Barbara N2AWI, RD 2 Box 447, Wallkill NY 12589.

### SANTA FE NM **SEP 24**

The Northern New Mexico ARC Hamfest will feature vendors, tailgate flea market, and programs for hams. Admission, \$5. Children under 12, \$3. Talk-in on 146.22/.82. Contact Clem Burke W5IXR, Box 73, Ojo Sarco NM 87550.

### LAKE ISABELLA CA SEP 24-25

The Bonnet Brigade, ladies' auxillary of Simi Settlers ARC, will operate WA6OHX 24/1500 UTC to 25/ 1900 UTC as part of their 1st annual

Reunion Raid. HF freq. are: 14288, 7233, and 3888 kHz. The YL-only station will QSL contacts with specially designed cards. QSLs via WA6OHX.

### ANTIOCH CA SEP 24-25

The Delta ARC will operate KA6SIP to celebrate the Antioch Rivertown Jamboree. Frequencies: SSB, 7.260, 14.260, 21.360; 10 meter Novice 28.360; FM, 146.540/S; and packet 145.01. For commemorative QSL, send QSL and #10 env. to Tom Deeble KA6SIP, 2224 Carmel Ct., Pittsburg CA 94565.

### Here Systems INTRODUCES THE Opto Keyer OFFERING BUILT-IN SPEAKER BATTERY OPERATED OPTO ISOLATED OUTPUT WITH NO MECHANICAL T/R SWITCHING REVERSE POLARITY PROTECTION SPECIA INTRO: SELF COMPLETING DOTS AND DASHES S&H \$3 - COD'S ADDITIONAL \$2 **POWER LOGIC** LED INDICATES KEYING AND BATTERY STATUS OUR WARRANTY IS THE BEST IN THE BUSINESS: All products guaranteed for 1 year under our ZERO CUSTOMER COST warranty. No charge for shipping and repairs. Ace Systems A [814] 965-5937 WSA. RD 1 BOX 83; WILCOX, PA 15870 **CIRCLE 335 ON READER SERVICE CARD** W



The QSYer's effortless, lightning-fast frequency selection opens up your rig to its full potential. Whether you're contesting, DXing, ragchewing, or mobiling-you'll do it better, faster, and easier-and have more fun-with a QSYer.

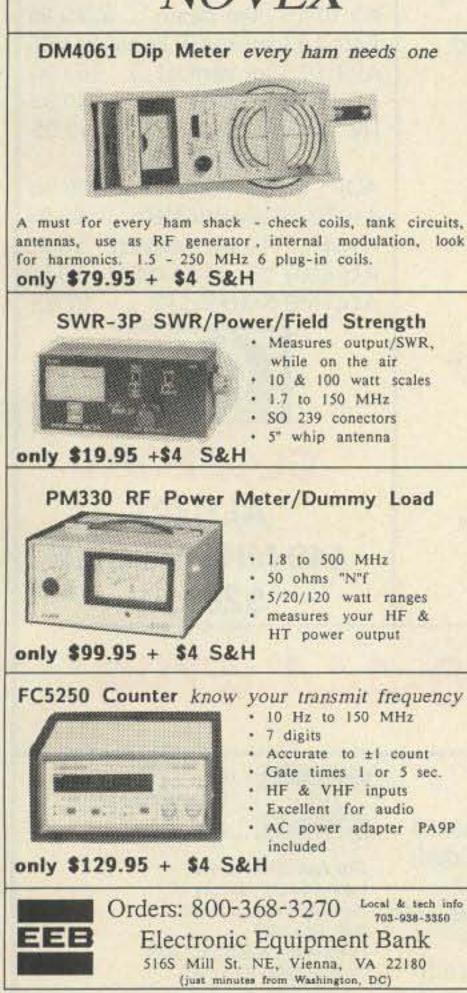
Order the KW-QSYer for the Kenwood 940, 440, 140, 711 and 811; the 757 QSYer for the FT-757GX; the 757-II QSYer for the FT-757GXII; the 767 QSYer for the FT-767GX; the 747 QSVer for the FT-747GX; or the 735 QSVer for the IC-735. (Kenwood rigs must have the appropriate Kenwood IC-10 or IF-10 interface installed.)

Still only \$89.50 plus \$2.50 S&H (Visa/MC accepted) from:

Stone Mountain Engineering Company Box 1573 • Stone Mountain, GA 30086 404-879-0241

**CIRCLE 347 ON READER SERVICE CARD** 

## NOVEX





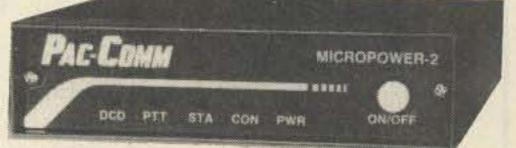


TINY-2 is our new low-cost highperformance standard for packet controllers. Thousands already in use, worldwide. A perfect beginner's unit. Complete, wired \$119.95 and tested, only

**BENEFITS** and features of both units:

- $\Box$  Conveniently portable size, 5x7" at only 18 oz.!
- Tiny enough for briefcase/portable, yet large enough for easy experimentation or repair.
- □ 1-year limited warranty, excellent customer support.
- □ RS-232 and TTL compatible—all connectors supplied.

□ Latest AX.25 software, TCP/IP (KISS) module included.



**MICROPOWER-2** is our remarkably compact, 18-ounce unit using upgraded TAPR TNC-2 technology that requires less than 40 milliamps! For very portable operation, solar or battery, you need not pay more for a TNC that's about the size of your HT! Was \$179.95, \$159.95 now at a low \$159.95

- □ Fully compatible with ROSE & NET/ ROM EPROMs.
- □ 32K RAM, 32K ROM, 4.9 mHz CPU.

Xtal controlled modem, compatible with use on 10m HF/VHF/UHF.

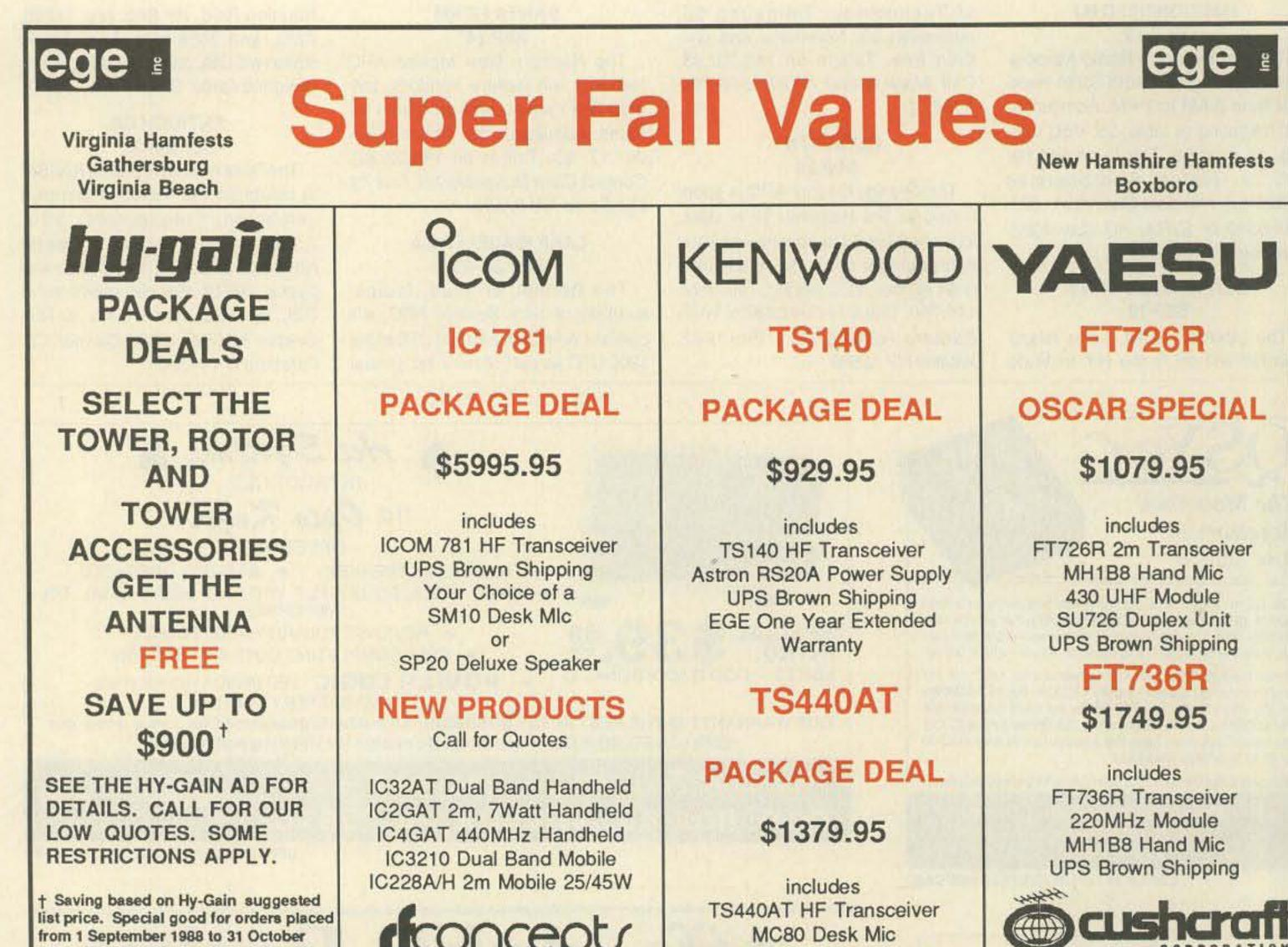
TO ORDER, toll-free with major charge card, call: 1-800-223-3511

Technical support line: DacComm

813-874-2980

	2 ☐ MicroPower-2 ☐ 2		Packet Catalog.
Name		Call	
Address		City	A IT SHE
State	Zip	Card Number	Exp. Date
	ntee. Add \$3. sbipping/bo give number, expiration		

CIRCLE 152 ON READER SERVICE CARD



from 1 September 1988 to 31 October 1988. Free Shipping on items shipped directly from Hy-Gain.	rconcepu	Astron RS20A Power Supply	CORPORATION
MFJ	CALL FOR DISCOUNTS Model Band IN-Out List 2-23 2m 2-30 \$112	UPS Brown Shipping EGE One Year Extended Warranty	A3 10-15-20m beam \$249.95 A4S 4 Element HF beam 344.95 AP8 10-80m vertical 153.95 ARX2B 2m Ringo 40.95
1278 TNC PACKAGE DEAL \$239.95	2-2172m2-1702992-1172m10-1702992-4172m45-1702993-222202-20112	TEN-TEC	R4 Vertical 4 Band 249.95 FOR OSCAR AOP1 Oscar Pack 159.95 416TB 16 ele 435MHz 66.95
includes 1284 Starter Package UPS Brown Shipping	3-211 220 2-110 299	PARAGON	A14410T 10 ele 144MHz 56.95 A14420T 20 ele 144MHz 80.50 A14TMB Stacking Kit 27.95
Kantronics		PACKAGE DEAL	
KAM PACKAGE DEAL \$336.95	CALL FOR OUR PACKAGE DEALS	\$2245.00 includes 585 Paragon	CLOSEOUT
includes KAM Terminal Unit Kanterm PC UPS Brown Shipping	25G, 45G and BX Towers Buy the Antenna and Rotor and save	NEW 961 Power Supply 705 Desk Mic UPS Brown Shipping	ALR72T 440 MHz MOBILE \$269.95

## Orders & Quotes Toll Free 800-444-4799

Prices are subject to change without notice or obligation



1988 Buyers Guide/Catalog Available-Send \$1

### EGE VIRGINIA 14803 Build Ameri

14803 Build America Drive, Bldg B Woodbridge, Virginia 22191 Information: (703) 643-1063 Service Dept: (703) 494-8750 Fax: (703) 494-3679

Store Hours: M - F 10-6; Sat: 10-4 Order Hours: M - F 9-7; Sat: 10-4 EGE NEW ENGLAND 8 Stiles Road Salem, New Hamshire 03079 New England (NH Included) Toll Free: 800-444-0047 Info & Service: (603) 898-3750

Store Hours: MTuWF: 10-5 Th: 12-8; Sat: 10-4





Our Associate store: Lacombe Distributors Davis & Jackson Road P.O. Box 293 Lacombe, Louisiana 70445 Phone: (504) 882-5355 A high-performance HF rig... with a great receiver and full-power transmitter. Light in weight and low in price.

This is Yaesu's FT-747GX.

Whether you're a novice or a veteran, it's a great way to start. And a great way to go.

**DX ready.** The 747 packs a full 100-watt RF punch on 160 to 10 meters, with continuous receive from 100 kHz to 30 MHz.

And its control panel is refreshingly simple. So you can hop around the band *fast* to nail those DX stations. While other guys are warming up their amplifiers, you can be working the DX!

Multimode versatility. The FT-747GX is ready to go on LSB, USB, CW, and AM. With provision for the FM-747 FM unit—great for watching 10-meter repeaters. You get 20 memories to store frequency and mode. Dual VFOs with split frequency operation for DX-pedition work. And manual band scan plus auto-resume memory scan via the microphone up/down buttons.

**Great receiver.** Utilizing a directly-driven mixer, the FT-747GX receiver features superb overload protection. You also get factoryinstalled narrow CW *and* AM filters. A one-touch noise blanker. All-mode squelch. RIT. And a 20-dB attenuator for local QSOs.

Lightweight construction. Housed in a metallized high-impact plastic case, the FT-747GX weighs in at about 7¼ pounds! With the loudspeaker mounted on the front panel for maximum audio transfer. And internal heatsinking for the transmitter, rated at full power for FM, packet, RTTY, SSTV, and AMTOR when used with a heavy-duty power supply.

Available options. FC-1000 or FC-757AT Automatic Antenna Tuners. FL-7000 500-watt Automatic, Solid-State Linear Amplifier. TCXO-747 Temperature-Compensated Crystal Oscillator. FAS-1-4R Remote Antenna Selector. FRB-757 Amplifier Relay Box. FP-700 Standard Power Supply. FP-757HD Heavy-Duty Power Supply. MMB-38 Mobile Mounting Bracket.

**Discover the price/performance leader.** Check out Yaesu's low-cost FT-747GX at your Yaesu dealer today. Because now, Yaesu puts priceless DX into *your* price range.

Yaesu USA 17210 Edwards Road, Cerritos, CA 90701 (213) 404-2700. Repair Service: (213) 404-4884. Parts: (213) 404-4847. Prices and specifications subject to change without notice.



**CIRCLE 165 ON READER SERVICE CARD** 

# Fill your logbook. Without emptying your pocketbook.




# KENWOOD

... pacesetter in Amateur Radio

# 220: FIM for All

WD6DJY



Kenwood brings you a wide range of 220 MHz gear designed for every need. Choose from two types of mobile and two types of HT. The TH-315A is a

TH-315A

Full-featured

HT

550

full-featured HT covering 220-225 MHz. Ten memory channels and 2.5 watts of power. (5 W with PB-1 or 12 V DC.) Uses the same accessories as the TH-215A for 2 meters or TH-415A 440 MHz. For truly "pocket portability," choose the TH-31BT, a thumb-wheel programmable, 1 watt unit. For mobile use, select the TM-321A or TM-3530A.

The TM-321A is the 25 W, 220 MHz, 14-memory version of the super popular, super compact TM-221A. The 25-watt TM-3530A has 23 memories, a 15 telephone number memory and auto dialer. Direct keyboard frequency entry and front panel DTMF pad enhances operating convenience. Novice to Amateur Extra, these transceivers will put



TM-3530A Full-featured mobile transceiver

### The TM-321A comes with 16-key DTMF mic. A complete line of accessories is available for all models.

Complete service manuals are available for all Kenwood transceivers and most accessories. Specifications and prices are subject to change without notice or obligation.

# KENWOOD

**KENWOOD U.S.A. CORPORATION** 2201E. Dominguez St., Long Beach, CA 90810 P.O. Box 22745, Long Beach, CA 90801-5745