

VHF AND ABOVE ANTENNAS!

Wide-band discone Hot VHF/UHF HT antenna Tri-band vertical Great VHF RFDer

HOWE-BREW:

Uniden 10FM split mod! New life for Bird elements PC monitor adaptor

REVIEWS:

2m/220 NHz mobile marvel Deluxe data decoder Smallest full-featured HT!







HOME IS WHERE YOUR IC-725 IS

Fixed, mobile or portable, ICOM's new IC-725 delivers band-commanding performance. The easy-to-operate IC-725 reflects ICOM's world-renown excellence in circuit designs, versatility and dependability. Your enjoyment is also guaranteed with ICOM's one full year warranty!

SMALL SIZE, BIG PERFORMANCE!

Extraordinary Performance! Includes: 160
through 10 meter operation • 100 watts output

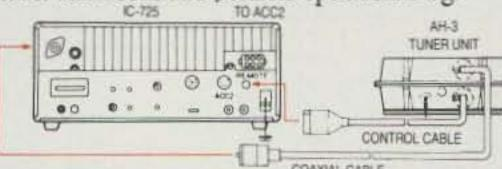
Shortwave reception from 100kHz to 33MHz
 SSB, CW and AM modes (FM optional)

Sensitive 105db dynamic range receiver • Low noise DDS switching • Panel-selectable RF preamp and attenuator • Dual VFO's • Selectable AGC • Rugged full duty cycle finals.

GLOBE-SPANNING OPERATION!

Full Featured Operation! 26 tunable memories with Band Stacking Registers which enable you to store a frequency, switch bands, and return to the stored frequency • 10Hz digital frequency display • Three tuning rates • Three scan modes • Highly effective Noise Blanker • RIT • Semi-QSK CW • Optional narrow CW filter • Built-in AH-3 controller • IC-725 measures only 9.0 x 3.7 x 9.4 inches (H, W, D).

Optional AH-3 automatic and remote antenna tuner for mobile and portable operation. Plugs



directly into the IC-725. Wide impedance matching range. Mating whip unit (AH2-B) bolts to auto's frame, works 80-10 meters.

OCOM First in Communications

ICOM America, Inc., 2380-116th Ave. N.E., Bellevue, WA 98004
Customer Service Hotline (206) 454-7619
3150 Premier Drive, Suite 126, Irving, TX 75063 / 1777 Phoenix Parkway, Suite 201, Atlanta, GA 30349

ICOM CANADA, A Division of ICOM America, Inc., 3071 - #5 Road, Unit 9, Richmond, B.C. V6X 2T4 Canada

All stated specifications are subject to change without notice or obligation. All ICO radios significantly exceed FCC regulations limiting spurious emissions. 7251288

CIRCLE 354 ON READER SERVICE CARE




LOOKING FOR AN AUTOPATCH OR REPEATER CONTROLLER?


	PRIVATE PATCH V	510SA-II	510SA
Auto-dialer	90 phone numbers	None	None
Last number redial	Yes	No	No
Hook flash	Yes	No	No
Programming keyboard	Built-in	Plug-in	None
Programming digital display	Yes	No	No
Noise filter	5 pole	2 pole	2 pole
Regenerated DTMF dialing	Yes	No	No
DTMF decode LED	Yes	No	No
Selectable VOX simplex, sampling simplex, duplex and repeater controller operating modes Number of keyboard selectable sampling	Yes	No	No
mode VOX enhancement ratios	8	2	None
Operates through repeaters	Yes	No	No
Method of connection to base radio	Internal or External	Internal Only	Internal Only
CPU program memory	8k	2k	2k
Busy signal disconnect	Yes	No	No
Dialtone disconnect	Yes	No	No
Selectable three digit repeater mode on/off code	Yes	No	No
Remotely controllable internal aux relay	Yes	No	No
Optional CTCSS board available	Yes	No	No
Optional voice delay board available	Yes	No	No
Warranty	1 Year	6 Mo.	6 Mo.

When you compare Private Patch V to the competition, the choice is clear!

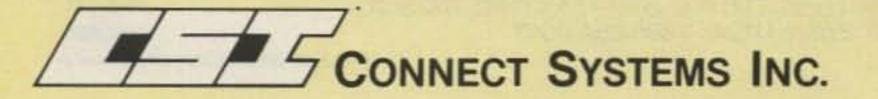
ADDITIONAL FEATURES

- USER PROGRAMMABLE CW ID
- DIAL ANY PRE-SELECTED NUMBER BY PRESSING THE MIC BUTTON FIVE TIMES.
- COMPLETE PATCH STATUS BEEPS
- FRONT PANEL STATUS LEDS
- HALF DUPLEX PRIVACY MODE (with beeps)
- SELECTABLE CONNECT CODE 1-5 DIGITS
- SELECTABLE TOLL OVERRIDE CODE 2-5 DIGITS
- SELECTABLE DISCONNECT CODE 1-5 DIGITS
- SELECTABLE TOLL RESTRICTION:
 - First digit lockout
 - Prefix lockout
 - Digit counting
- SELECTABLE ACTIVITY/TIMEOUT TIMERS
- RINGOUT
 - (Receive your calls in the mobile)
- RING COUNTING
 - (Ringout alerts after pre-selected no. of rings)
- REMOTE BASE
- (Use your base radio from any telephone)
- LAND TO MOBILE SELECTIVE CALLING
- INTERNALLY SQUELCHED AUDIO
- MOV LIGHTING PROTECTORS
- SELECTABLE TONE OR PULSE DIALING





Note built-in programming keyboard and digital display just above keyboard.





Have you been trawling the bounding main for a new product? We have just netted it—the TP-38 microprocessor controlled community repeater panel which

provides the complete interface between the repeater receiver and transmitter. Scuttle individual tone cards, all 38 EIA standard

THE PARTY NAMED IN COLUMN TWO IS NOT THE PARTY NAMED IN COLUMN TWO IS NAMED IN COLUMN TWO I

CTCSS tones are included as well as time and hit accumulators, programmable timers, tone translation, and AC power supply at one low price of \$595.00. The TP-38 is packed like a can of sardines with features, as a matter of fact the only additional option is a DTMF module for \$59.95. This module allows complete offsite remote control of all TP-38 functions, including adding new customers or deleting poor paying ones, over the repeater receiver channel.

Other features include CMOS circuitry for low power consumption, non-volatile memory to retain programming if power loss occurs, immunity to falsing, programmable security code and much more. The TP-38 is backed by our legendary 1 year warranty and is shipped fresh daily. Why not set passage for the abundant waters of Communications Specialists and cast your nets for a TP-38 or other fine catch.

\$595.00 each \$59.95 DTMF module \$149.95 Digital CTCSS modu

Now available with Digital CTCSS

COMMUNICATIONS SPECIALISTS, 426 West Taft Avenue • Orange, CA 92665-4296 Local (714) 998-3021 • FAX (714) 974-3420

Entire U.S.A. 1-800-854-0547

VISA

MFJ multi-mode data controller



9 modes for only . . . \$249.95

Amateur radio's most versatile multimode data controller - the MFJ-1278 -lets you join the fun on Packet, AMTOR, RTTY, ASCII, CW, Weather FAX, SSTV, Navtex and gives you a full featured Contest Memory Keyer mode . . . you get 9 modes . . . for an affordable \$249.95.

Plus you get MFJ's new Easy
Mail™ Personal Mailbox so you and your
ham buddies can leave messages for
each other 24 hours a day.

You'll find it the most user friendly of all multi-modes. It's menu driven for ease of use and command driven for speed.

A high resolution 20 LED tuning indicator lets you tune in signals fast in any mode. All you have to do is to center a single LED and you're precisely tuned in to within 10 Hz - and it shows you which way to tune!

Plus you get 32K RAM, KISS for TCP/IP, high performance HF/VHF/CW modems, software selectable dual radio ports, AC power supply and more.

All you need to join the fun is an MFJ-1278, your rig and any computer with a serial port and terminal program.

You can use the MFJ Starter Pack to get on the air instantly. It includes computer interfacing cable, terminal software and friendly instructions ... everything you need. Order MFJ-1282 (disk)/ MFJ-1283 (tape) for C-64/128/VIC-20; MFJ-1284 the IBM or compatible; MFJ-1287 for Macintosh, \$24.95 each.

Packet

MFJ's new generation packet mode gives you genuine TAPR software and hardware plus many MFJ enhancments like the Easy Mail™ Personal Mailbox.

A new KISS interface makes the MFJ-1278 TCP/IP compatible.

Radio Magazine ("HF Modem Performance Comparisons") prove the TAPR designed modem in the MFJ-1278 gives better copy with proper DCD operation under all tested conditions than the other modems tested.

New AMTOR mode!

Now MFJ-1278 has a new AMTOR mode, making it the only controller to feature **nine** digital modes.

MFJ-1278 transmits and receives
AMTOR and includes all AMTOR modes:
ARQ (Mode A), FEC and MODE S (Mode B).

Baudot RTTY

You can copy all shifts and all standard speeds including 170, 425 and 800 Hz shifts and speeds from 45 to 300 baud. You can copy not only amateur RTTY but also press, weather and other exciting traffic.

You can transmit both narrow and wide

shifts. The wide shift is a standard 850 Hz shift with mark/space tones of 2125/2975 Hz. This lets you operate MARS and standard VHF FM RTTY.

ASCII

You can transmit and receive 7 bit ASCII using the same shifts and speeds as in the RTTY mode.

CW

You get a Super Morse Keyboard mode that lets you send and receive CW effortlessly, including all prosigns -- it's tailor-made for traffic handlers.

A huge type ahead buffer lets you send smooth CW even if you "hunt and peck".

You could store entire QSOs in the message memories, if you wanted to! You can link and repeat any messages for automatic CQs and beaconing. Memories also work in RTTY and ASCII modes.

A tone Modulated CW mode turns your VHF FM rig into a CW transceiver for a new fun mode. It's perfect for transmitting code practice over VHF FM.

An AFSK CW mode lets you ID in CW.
You also get a random code generator
that'll help you copy CW faster.

Weather FAX

You'll be fascinated as you watch WEFAX signals blossom into full fledged weather maps on your Epson or IBM graphics compatible printer.

Automatic sync and stop lets you set it and leave it for no hassle printing.

You can save FAX pictures and WEFAX maps to disk if your terminal program lets you save ASCII files to disk.

Pictures and maps can be saved to disk or printed to screen in real time or from disk if you have an IBM or Macintosh with the MFJ Starter Pack.

You can transmit FAX pictures right off disk and have fun exchanging and collecting them.

Slow Scan TV

The MFJ-1278 introduces you to the exciting world of slow scan TV.

You can print slow scan TV pictures on any IBM or Epson graphics compatible printer. If you have an IBM or Macintosh you can print to screen and save to disk with the MFJ Starter Pack.

You can transmit slow scan pictures right off disk. If your terminal program lets you save ASCII files you can save pictures from over-the-air QSOs.



MFJ ENTERPRISES, INC.

Box 494, Miss. State, MS 39762 601-323-5869 Telex: 53-4590 MFJSTKV You can transmit and receive 8.5, 12, 17, 24, and 36 second black and white format SSTV pictures using two levels.

Contest Memory Keyer

Nothing beats the quick response of a memory keyer during a heated contest.

You'll score valuable contest points by completing QSOs so fast you'll leave your competition behind. And you can snag rare DX by slipping in so quickly you'll catch everyone by surprise.

Message memories let you store contest call, name, QTH, rig info -- everything you used to repeat over and over.

You get iambic operation, automatic incrementing serial numbering, weight control to penetrate QRM and more.

More Features

Turn on your MFJ-1278 and it sets itself to match your computer baud rate. Select your operating mode and the correct modem is automatically selected.

Plus... printing in all modes, threshold control for varying band conditions, tune-up command, lithium battery backup, RS-232 and TTL level serial ports, watch dog timer, FSK and AFSK outputs, output level control, speaker jack, key paddle jack, test and calibration software, Z-80 at 4.9 MHz, 32K EPROM, and socketed ICs. FCC approved. 9x1½x9½ in. 12 VDC or 110 VAC.

Get yours today and join the fun crowd!

New Firmware Update

A new KISS/AMTOR/Navtex Firmware update is available to MFJ-1278 owners.

MFJ's powerful update is the most reasonably priced mulit-mode upgrade by any manufacturer. Contact your dealer or MFJ for yours today!

MFJ Packet Radio



MFJ-1274 \$14995 MFJ-12708 \$12995

MFJ-1270B super clone of TAPR's TNC-2 give you more features than any other packet controller -- for \$129.95.

You can double your fun by operating both VHF and HF packet because you get high performance switchable VHF/HF modems.

You get the Easy Mail™ Personal Mailbox with soft-partitioned memory so you and your ham buddies can leave messages for each other 24 hours a day.

In MFJ's new WeFAX mode you can print full fledged weather maps to screen or printer and save to disk using an IBM compatible or Macintosh computer with an MFJ Starter Pack.

A new KISS interface lets you run
TCP/IP. They also come NET ROM
compatible -- no modification needed!

You also get 32K RAM, a one-year unconditional guarantee and you can use 12 VDC or the included 110 VAC power supply.

For dependable HF packet tuning, the **MFJ-1274** gives you a high resolution tuning indicator that's accurate to within 10 Hz - and it's only \$20.00 more. Add \$5 each shipping/handling.

or to order call toll free 800-647-1800

One Year Unconditional Guarantee

Welcome, Newcomers!

VHF-AND-ABOVE ANTENNAS

VHF is not just a name for the band of TV channels from 2 to 13. It means Very High Frequency, and it applies to that band of frequencies from 30 MHz to 300 MHz. Of course, the frequencies for TV channels 2-13 are contained in this range, as well as many other services. The amateur radio service has three VHF bands, and many bands above VHF. The next segment of the spectrum above VHF is UHF (300-1000 MHz), and above that, the microwave bands (1000-300,000 MHz).

73 Magazine has in the past devoted issues to antennas covering the whole radio frequency spectrum. The subject of antennas has become so broad, however, that we can't begin to do justice to its entirety in a single issue. Therefore, this issue focusses on VHF-and-above antennas, and the September issue will focus on antennas for 30 MHz and below.

From Heah to Theah

Why divide the spectrum at 30 MHz? The reason is that propagation characteristics change radically at this point. The ionosphere refracts waves below 30 MHz back to Earth, which in turn refracts the waves back to the ionosphere. Waves often travel around the Earth in this vertical zig-zag pattern. It is this kind of propagation—sky wave propagation—which allows us to hear transcontinental shortwave stations, and distant AM stations at night.

Waves above 30 MHz pierce the ionosphere and zip out into the Cosmos. Unsuspecting alien societies in different solar systems may hear all about a VHFer's new rig or the latest Star Trek film. Earth-bound VHFers, however, have to hear about it via the tropospheric wave. This wave is useful only when there is a direct clear path between the transmitter and receiver. This is the kind of propagation used for television, or between a ham's mobile transmitter and a repeater. Normally, only line-of-sight tropo propagation is available to VHF-and-above enthusiasts.

However...

One late spring night I was watching Channel 5 on TV, which normally receives a Boston station located about 80 miles away from my home. All of a sudden, I was hearing (though not seeing well) strictly Canadian news. After a few minutes, the TV station identified its location as Ottawa—over 300 miles away! For a brief period, its signal overrode the Boston station located only a quarter of the distance away. How could this happen?

We chose this month for VHF-and-above antennas for a very good reason. The spring and summer in the Northern Hemisphere, with all its active weather, creates conditions which allow VHF-and-above tropo waves to propagate well beyond line-of-sight—sometimes thousands of miles!

The most common DX VHF-and-above propagation mode is tropospheric bending and ducting. The above-mentioned Ottawa station came into southwestern New Hampshire through a tropo duct. Another useful mode is sporadic E.

There are other DX VHF-and-above propagation modes which occur throughout the year, but the two above produce the most spectacular DX with even a relatively simple station set-up.

Go Forth and Propagate

Fascinated with VHF-and-above propagation and antennas? There are many fine sources of information on this, several of which are in 73. Arliss Thompson's "Aerial View" column is an excellent monthly antenna tutorial for beginners. Chuck Houghton's "Above and Beyond" column discusses the latest happenings in the world of VHF and above, and it's ideal for those beyond the beginner level. And, of course, there's The ARRL Antenna Handbook.

Hope to see you on VHF-and-above
DX! 73 . . . de NS1B

GLOSSARY

Radio Frequency Spectrum—The portion of the electromagnetic wave spectrum with wavelengths ranging from 30 kilometers to 1 millimeter. The corresponding frequencies are 10,000 cycles/second (10 kHz) to 3000 billion cycles/second (3000 GHz).

Propagation—The transfer of energy through a medium, such as the atmosphere, or space.

lonosphere—An upper-atmosphere layer, ranging 75-200 miles above the Earth's surface. So called because molecules at that level are ionized (i.e., they lose electrons) by solar rays passing through them.

Sky Wave—A radio wave that travels up to, and is refracted back to Earth by, the ionosphere. A single-skip sky wave—one that is refracted just once by the ionosphere—can travel up to several thousand terrestrial miles. They are mainly responsible for worldwide radio communications.

Tropospheric Wave—A wave that travels through the troposphere, the lower part of the atmosphere that extends up six miles from the Earth's surface, by reflection.

Repeater—A machine that receives a signal and simultaneously retransmits it on a different frequency. They are normally used to extend the range of line-of-sight signals. They are very popular for mobile-to-mobile VHF-and-above communications.

DX—"Long Distance." The distance that qualifies as DX varies from band to band.
VHF-and-above DX are distances well beyond the range of line-of-sight.

Tropospheric bending and ducting—The condition in which radio waves are refracted when passing through two layers in the troposphere that have sharply contrasting temperatures and moisture content. A duct is formed by a layer of moist cool air over warm dry air, which in turn sits on the Earth. Since the wave is refracted both by the moist, cool air layer, and by the Earth, the warm dry air layer acts as the duct, or waveguide. Waves of up to 10,000 MHz have travelled hundreds of miles by ducting. Ducted VHF waves have been detected from several thousand miles away!

Sporadic E—This is propagation whereby sky waves are refracted by dense patches of ions in the E-layer of the ionosphere. Waves up to 430 MHz are known to have been propagated via sporadic E. Since this layer is in the lower ionosphere, wave skip distances are shorter (typically 400–1300 miles). This is also known as "short skip."

Editorial Offices

WGE Center Peterborough NH 03458-1194 phone: 603-525-4201

Advertising Offices

WGE Center Peterborough NH 03458-1194 phone: 800-225-5083

Circulation Offices

WGE Center

Peterborough NH 03458-1194 phone: 603-525-4201

Manuscripts

Contributions in the form of manuscripts with drawings and/or photographs are welcome and will be considered for possible publication. We can assume no responsibility for loss or damage to any material. Please enclose a stamped, selfaddressed envelope with each submission. Payment for the use of any unsolicited material will be made upon publication. A premium will be paid for accepted articles that have been submitted electronically (CompuServe ppn 70310,775 or MCI Mail "WGEPUB") or on disk as an IBM-compatible ASCII file. All contributions should be directed to the 73 editorial offices. "How to Write for 73" guidelines are available upon request. US citizens must include their social security number with submitted manuscripts.

73 Amateur Radio (ISSN 0889-5309) is published monthly by WGE Publishing, Inc., a division of Wayne Green Enterprises, Inc., WGE Center, Peterborough NH 03458-1194.

Subscription Information

One Year (12 issues) \$24.97; Two Years (24 issues) \$44.98. Canada, Mexico and Foreign Surface: One Year \$31.75 (US Funds); Two Years \$57.00 (US Funds). Foreign Airmail: One Year \$39.00 (US Funds); Two Years \$70.00 (US Funds). Send new or renewal notices, inquiries, and change of address to 73 Amateur Radio, P.O. Box 58866, Boulder CO 80322-8866. Allow 4-6 weeks for subscription and change of address processing. For Customer Service, call toll-free at 1-800-525-0643. Colorado/Foreign subscribers call 1-303-447-9330. For renewals and changes of address, please include the address label from your most recent issue of 73. For gift subscriptions, include your name and address as well as those of the gift recipients. Second class postage paid at Peterborough NH 03458, and at additional mailing offices. Canadian second class mail registration number 9566. Microfilm Edition-University Microfilm, Ann Arbor MI 48106.

Postmaster: Send address changes to 73 Amateur Radio, P.O. Box 58866, Boulder CO 80322-8866.

Binding Contract: See where natural ham curiosity gets you? Upon finishing reading the first sentence, you have formally contracted with 73 Magazine to be our grass-roots ad sales person. Recognizing that we give you more ham fun for the buck than the rest, it should be a cinch to make this clear to every dealer and manufacturer you contact to exhort them to advertise with us. Remember: More ad pages = more articles.

So where does ham curiosity lead to?-more great home-brew for you!

73 AMATEUR RADIO (ISSN 0889-5309) is published monthly by WGE Publishing, Inc., a division of Wayne Green Enterprises, Inc., WGE Center, 70 Rte. 202N, Peterborough, NH 03458-1194. Second-class postage paid at Peterborough, NH and additional mailing offices.



APRIL 1989

Issue # 343

TABLE OF CONTENTS

FEATURES 20 Hamfest Survival Guide 52 Stay With the State Of The Art HOME-BREW 12 Powerful Crystal Set 18 Quick and Easy 2m/440 MHz Antenna 22 How to Feed an Apple to an IBM Monitor

26 WA6TEY 144/220 MHz RDF Quad Antenna

32 Slingshot for Two 34 FM Split for the Uniden HR2510

48 Revamp Bird Elements

REVIEWS

14 Procomm's Wideband Supercone Continuous coverage from 100 MHz to 1.2 GHz. W1XU, W7KTK 24 Kenwood TM-621A 28 Aries-1 Choice logging program for RTTYers......KEØKB 38 The Delta Loop DL-102

41 Austin Suburban Tribander High performance from 144 to 440 MHz..... W1XU

44 The Universal M-7000 A digital decoder's delight. .

64 MFJ-1278 Multi-Mode Controller Inexpensive quality data controller. N1BLH

70 Kenwood TH-25AT

DEPARTMENTS

FEEDBACK... FEEDBACK!

It's like being thereright here in our offices! How? Just take advantage of our FEEDBACK card on page 17. You'll notice a feedback number at the beginning of each article and column. We'd like you to rate what you read so that we can print what types of things you like best. And then we will draw one Feedback card each month for a free subscription to 73.

96 Ad Index

54 Above and Beyond

49 Aerial View

66 Ask Kaboom

106 Barter 'N' Buy

87 Circuits

79 Dealer Directory

81 DX

17 Feedback

89, 107 Ham Help

76 Hamsats

74 Homing In

96 Index: 4/89

98 Letters

86 Looking West

6 Never Say Die

84 New Products 110 Propagation

88 QRP

9 QRX

108 QTH-DX

103 73 International

94 Special Events

100 Tech Tips

Cover: Kenwood's 2m/220 MHz mobile rig and

Procomm's wide-band discone antenna.


4 Welcome Newcomers



Dayton action-be there in '89!

NEVER SAY DIE

Wayne Green W2NSD/1



Did the 220 MHz Loss Get Your Attention?

Judging from some recent letters, the August loss of 40% of the 220 MHz band actually managed to get the attention of some old-timers. Good grief, is it possible that Wayne may be right?

Yes, I warned you that unless we made some substantial changes, the FCC was going to start whittling down our ham bands. I also mentioned that, once we lose a ham band, we aren't ever going to get it back.

If we'd gone to the FCC with a realistic plan for the use and development of 220, I think we might have been able to hold on to it. But the FCC is well aware of the drop in new licensees and the age of the average ham, so they took the practical approach. It was us or UPS, and UPS had more political clout.

So, what can we do?

Well, if we want to stop the blood-letting, we've got to get some growth. We need to figure out how to attract youngsters, or we're dead.

The Joy of Building

One thing we haven't tried yet is to get youngsters interested in amateur radio for the same reasons we did when we were young: building. I've been writing in my editorials for several years asking you to build small home construction projects and write 'em up so I can publish them in 73. That's why I started 73 in the first place 28 years ago.

One of the reasons I got fired from CQ had to do with my insisting on publishing construction projects. The publisher wanted to publish just monthly columns. Much cheaper. So when I

was fired as editor and decided to start 73, my basic idea was to publish as many construction projects as I could. And I did.

It's more difficult today, I grant you. When I started 73 back in 1960, there were over 850 ham radio stores, all carrying parts. Most of them had long counters of parts bargains, so we all loaded up with everything we thought we'd need. I had drawers full of resistors, more drawers of capacitors, cartons of tubes, sockets, connectors, jacks, terminal strips, boxes of chassis and panels—plus a machine shop with a metal brake, a drill press, and a metal punch... and I used 'em.

I had cartons of variables pots, coils, coil wire, high voltage wire, power transformers, audio transformers. When I moved to New Hampshire in 1962, it took four large truck loads to move all my stuff up here. I'd been stocking up on parts for 25 years, and you wouldn't believe my junk box. Hams used to bring their wives to see my Brooklyn cellar workshop and say, "And you thought my ham shack was a mess!" I had four garages full of ham equipment and parts.

I had surplus by the ton. Transmitters, test equipment, Teletypes, receivers, transceivers. As for parts, if I found a bargain, I'd buy a dozen just in case. I had cartons of toggle switches, microswitches, push-button switches, slide switches, and relays of every kind from microminiature to high power kluges.

Getting Parts for Building

Alas, the same 1963 Incentive Licensing fire storm that killed off the growth of amateur radio—and that killed about 90% of the ham dealers and 99% of the manufacturers—also virtually wiped out our parts suppliers. Today you have a choice of a few odds and ends from Radio Shack or some mail order houses, such as Ramsey, and some surplus houses, such as Meshna. You don't just go out and buy parts any more.

With the loss of our consumer electronic industry to Japan, the need for parts to be made in the US has almost disappeared. Today most of the parts we see are imported from Japan. American defense contractors who have to use American-made parts are forced in many cases to use virtually custom-made parts, even for simple items such as one-Watt resistors. This increases the cost from about a half cent to a couple of dollars each. Such are the insanities of military contracts. We're blowing millions on such crazy things.

You've read about the Akihabara section of Tokyo where there are hundreds of small shops selling electronic parts. The Japanese youngsters throng to Akihabara by the thousands to buy parts so they can build. The Japanese ham magazines have a wealth of interesting construction projects, which may be one of the reasons why there are so many young Japanese hams.

About the last bastion for ham parts in America are at hamfests such as Dayton. There you'll find the long counters piled high with parts—just about anything you could want. There were some in Atlanta, but Dayton is King.

Now I realize that getting parts is difficult, but I also know that if you want to get them badly enough, you'll find a way. What do you need parts for? I want you to get busy and start building small construction projects and writing 'em up so I can publish them in 73 and help us get youngsters into building.

You have time to write. Yes, you need some relaxation, but the average family watches TV 7.5 hours a day. We're not talking relaxation here, we're talking wasted lives. It's no wonder our kids have no concept of working or achievement. Look at the examples we're setting for them!

If you'd get at it, you could whip up at least one construction project a month. I'd not only pack 73 with them, I'd start getting ads for parts. Some entrepreneurs would start importing parts from Japan and we'd have more parts to work with. Who knows, we might eventually get kids into building and end up with enough engineers and technicians to get back some consumer electronic manufacturing. The next thing you know, we'd start seeing some parts being made in America again. If I get too many construction

continued on p. 90

STAFF

PUBLISHER/EDITOR Wayne Green W2NSD/1

EDITOR IN CHIEF Bryan Hastings NS1B

MANAGING EDITOR Hope Currier

SENIOR EDITOR Linda Reneau

INTERNATIONAL EDITOR Richard Phenix

> ART DIRECTOR Marilyn Moran

JAPANESE TRANSLATOR
David Cowhig WA1LBP

ASSOCIATES

Mike Bryce WB8VGE
Leon Fletcher N6HYK
Jim Gray W1XU
Chod Harris VP2ML
Dr. Marc Leavey WA3AJR
Andy MacAllister WA5ZIB
Bill Pasternak WA6ITF
Peter Putman KT2B
Mike Stone WBØQCD
Arliss Thompson W7XU

1-603-525-4201

1-800-225-5083

SALES MANAGER Ed Verbin

ADVERTISING SALES Jim Ball

SALES SERVICES MANAGER Rebecca Niemela

WGE PUBLISHING, INC.

CHIEF FINANCIAL OFFICER Tim Pelkey

CIRCULATION DIRECTOR Rodney Bell

TYPESETTING/PAGINATION Steve Jewett KA1MPM, Susan Allen, Linda Drew, Ruth Benedict

GRAPHICS SERVICES
Richard Clarke, Manager
Dale Williams


GRAPHICS PHOTOGRAPHER
Dan Croteau

Editorial Offices
WGE Center
Peterborough, NH 03458-1194
603-525-4201
Subscription Customer Service
1-800-525-0643

Colorado/Foreign Subscribers call 1-303-447-9330

Wayne Green Enterprises is a division of International Data Group.

Reprints: The first copy of an article—\$3.00 (each additional copy—\$1.50). Write to 73 Amateur Radio Magazine, WGE Center, Rt. 202 North, Peterborough, NH 03458. ATTN: Article Reprints. Entire contents © 1989 by WGE Publishing, Inc. No part of this publication may be reproduced without written permission from the publisher.



QSL OF THE MONTH

To enter your QSL, mail it in an envelope to 73, WGE Center, 70 Rte. 202 N., Peterborough NH 03458, Attn: QSL of the Month. Winners receive a one-year subscription (or extension) to 73. Entries not in envelopes cannot be accepted.

KENWOOD

... pacesetter in Amateur Radio




#1 Rated Historical Report of the Complete all band, all mode

TS-940S Competition class HF transceiver

TS-940S—the standard of performance by which all other transceivers are judged. Pushing the state-of-the-art in HF transceiver design and construction, no one has been able to match the TS-940S in performance, value and reliability. The product reviews glow with superlatives, and the field-proven performance shows that the TS-940S is "The Number One Rated HF Transceiver!"

- 100% duty cycle transmitter. Kenwood specifies transmit duty cycle time. The TS-940S is guaranteed to operate at full power output for periods exceeding one hour. (14.250 MHz, CW, 110 watts.) Perfect for RTTY, SSTV, and other long-duration modes.
- First with a full one-year limited warranty.
- Extremely stable phase locked loop (PLL) VFO, Reference frequency accuracy is measured in parts per million!

1. CW VBT Desired signals (CW) Interfering signals (SSB) CW VBT



- This function should only be used during operation in the CW mode

 1) CW Variable Bandwidth Tuning. Vary the
- from nearby SSB and CW signals,

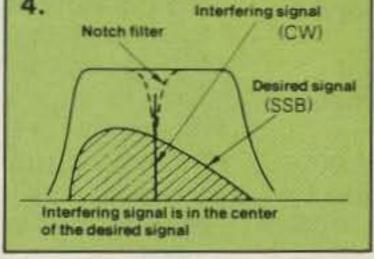
 2) AF Tune. Enabled with the push of a button, this CW interference fighter inserts a tunable, three pole active filter between the SSB/CW demodulator and the audio amplifier. During CW QSOs, this control can be used to reduce interfering signals and noise, and peaks audio frequency response for optimum

Hi-Cut
SLOPE
TUNE
TUNE
Interfering
signal
(SSB)
SSB SLOPE TUNE

Lo-Cut
SLOPE
TUNE

Desired
signal
(SSB)
Interfering
signal
(CW)

SSB SLOPE TUNE



- 1) CW Variable Bandwidth Tuning. Vary the passband width continuously in the CW, FSK, and AM modes, without affecting the center frequency. This effectively minimizes QRM ment of the high or low frequency slopes of the from nearby SSB and CW signals.

 2) AF Tune. Enabled with the push of a button.
 - 4) IF Notch Filter. The tunable notch filter sharply attenuates interfering signals by as much as 40 dB. As shown here, the interfering signal is reduced, while the desired signal remains unaffected. The notch filter works in all modes except FM.

- Complete all band, all mode transceiver with general coverage receiver. Receiver covers 150 kHz-30 MHz. All modes built-in: AM, FM, CW, FSK, LSB, USB.
- Superb, human engineered front panel layout for the DX-minded or contesting ham. Large fluorescent tube main display with dimmer; direct keyboard input of frequency; flywheel type main tuning knob with optical encoder mechanism all combine to make the TS-940S a joy to operate.
- One-touch frequency check (T-F SET) during split operations.
- Unique LCD sub display indicates VFO, graphic indication of VBT and SSB Slope tuning, and time.
- Simple one step mode changing with CW announcement.
- Other vital operating functions. Selectable semi or full break-in CW (QSK), RIT/XIT, all mode squelch, RF attenuator, filter select switch, selectable AGC, CW variable pitch control, speech processor, and RF power output control, programmable band scan or 40 channel memory scan.

Optional accessories:

 AT-940 full range (160-10m) automatic antenna tuner • SP-940 external speaker with audio filtering • YG-455C-1 (500 Hz), YG-455CN-1 (250 Hz), YK-88C-1 (500 Hz) CW filters; YK-88A-1 (6 kHz) AM filter • VS-1 voice synthesizer • SO-1 temperature compensated crystal oscillator • MC-43S UP/DOWN hand mic. • MC-60A, MC-80, MC-85 deluxe base station mics. • PC-1A phone patch • TL-922A linear amplifier • SM-220 station monitor

 BS-8 pan display • SW-200A and SW-2000 SWR and power meters • IF-232C/IF-10B computer interface.

KENWOOD U.S.A. CORPORATION

2201 E. Dominguez St., Long Beach, CA 90810 P.O. Box 22745, Long Beach, CA 90801-5745

Complete service manuals are available for all Kenwood transceivers and most accessories. Specifications, features, and prices are subject to change without notice or obligation.

CW performance.

KENWOOD

... pacesetter in Amateur Radio

Double Take!



TM-621A/721A

144/220 and 144/450 MHz **FM Dual Banders**

Once again, Kenwood brings you another Dual Bander First! The TM-621A is the first 144/220 MHz FM Dual Bander, The Kenwood TM-621A and TM-721A (144/450 MHz) redefines the original Kenwood "Dual Bander" concept. The wide range of innovative features includes a dual channel watch function, selectable full duplex operation, 30 memory channels, extended frequency coverage, large multi-color dual digital LCD displays, programmable scanning, and more!

- Extended receiver range (138.000-173.995 MHz) on 2 m; 70 cm coverage is 438.000-449.995 MHz; 1-1/4 m coverage is 215-229.995 MHz. (Specifications guaranteed on Amateur bands only. Two meter transmit range is 144-148 MHz. Modifiable for MARS/CAP, Permits required.)
- Separate frequency display for "main" and "sub-band."
- Call channel function. A special memory channel for each band stores frequency, offset, and sub-tone of your favorite channel. Simply press the CALL key, and your favorite channel is selected!

- 14 memory channels and one call channel for each band store frequency, repeater offset, CTCSS, and reverse. Channels "A" and "b" establish upper
- 45 Watts on 2 m, 35 watts on 70 cm. 25 watts on 1-1/4 m. Approx. 5 watts low power.
- Automatic Band Change (A.B.C.) Automatically changes between main
- Dual watch function allows VHF and UHF receive simultaneously.

- and lower limits for programmable band scan. Channels "C" and "d" store transmit and receive frequencies independently
- for "odd splits."
- and sub-band when a signal is present.
- Each function key has a unique tone for positive feedback.

- 30 multi-function memory channels.
 Dual antenna ports.
 - TM-621A has auto offset.

 - Full duplex operation.
 - CTCSS encode/decode selectable from front panel or UP/DWN keys on microphone. (Encode built-in, optional TSU-6 needed for decode.)
 - Programmable memory and band scanning, with memory channel lock-out and priority watch function.
 - Illuminated front panel controls and keys.
 - 16 key DTMF mic. included.
 - Handset/remote control option (RC-10).
 - · Frequency (dial) lock.
 - Supplied accessories: 16-key DTMF hand mic., mounting bracket, DC cable.



TM-721A shown with optional RC-10.

Optional Accessories:

 RC-10 Multi-function handset/remote controller • PS-430 Power supply • TSU-6 CTCSS decode unit • SW-100B Compact SWR/power/volt meter • SW-200B Deluxe SWR/power meter . SWT-1 2m antenna tuner • SWT-2 70 cm antenna tuner • SP-40 Compact mobile speaker . SP-50B Deluxe

mobile speaker • PG-2N DC cable • PG-3B DC line noise filter . MC-60A, MC-80, MC-85 Base station mics. . MA-700 Dual band (2 m/70 cm) mobile antenna (mount not supplied) • MB-11 Mobile bracket MC-43S UP/DWN hand mic.
 MC-48B

16-key DTMF hand mic. Complete service manuals are available for all Kenwood transceivers and most accessories. Specifications, features and prices are subject to change without notice or obligation.

KENWOOD

KENWOOD U.S.A. CORPORATION COMMUNICATIONS & TEST EQUIPMENT GROUP P.O. BOX 22745, 2201 E. Dominguez Street Long Beach, CA 90801-5745 KENWOOD ELECTRONICS CANADA INC. P.O. BOX 1075, 959 Gana Court

Mississauga, Ontario, Canada L4T 4C2

QRX.

Home-brew Contest Deadline

You haven't yet gotten around to writing up your home-brew project to submit to our Home-brew IV contest? Now you have a reprieve-we have moved forward the deadline for article submissions for this contest by three months. Please note that the new deadline is July 1, 1989. (See announcement in box.) Ham fame and fortune still await you-but only for a few more months!

Looking West

Bill Pasternak WA6ITF's Looking West FM column has

gone bi-monthly. Bill has agreed to become our primary QRX news supplier using the facilities of the worldwide Westlink all-volunteer organization.

U4MIR Comes To Life

Stations around the world have been reporting hearing and working U4MIR. According to Hans ZS6AKV, stations in southern Africa worked the new Mir station as early as Thursday, February 9. Since then, stations in Britain, Eastern Canada, and Europe have reported contacts.

Alex has made most of the contacts on 145.550 MHz simplex, and a few on 145.650 MHz simplex. Alex has kept the same operating hours as Musa U2MIR-1900 UTC and later, in the period between the cosmonauts' dinner hour and lights-out. Mir's operations schedule is on Moscow time, which is three hours ahead of UTC.

Bill VE3EFX reports that the new operator's name is Alexander, or "Sasha." His English is poor and he seems to have trouble with callsigns-please speak slowly and distinctly, and stick to standard ICAO phonetics.

Pat G3IOR reports that a new crew will go up in April, and is now receiving amateur radio instruction. Continue to QSL via Boris Stepanov UW3AX, PO Box 679, Moscow 107207, USSR.

Nomadness Grows!

Those of you who have been reading 73 in '88 will be familiar with Steve Roberts N4RVE and his roving piece of tech-wiz-

Atlas Radio Busted!

On January 26 1989, Postal Inspector Martin Biegelman arrested Michael J. Harrison, 36, at his residence of 431 Windsor Place, Oceanside, New York. Harrison was charged with mail fraud and wire fraud. He was arraigned in US District Court, Eastern District of NY, Brooklyn NY on January 26th 1989 before US Magistrate Allyne Ross. Harrison was released on a \$25,000 Personal Recognizance Bond.

Victims of this fraud should contact Martin Biegelman via letter and include the following information: magazine issue of advertisement appearance, product order date, product(s) ordered, copy of front or back of check or money order sent, form of US mail used, whether or not the person received what was ordered, what representations or misrepresentations were made by Michael Harrison and/or any other person from Atlas/Dentron, etc., what efforts were made by the victim to contact Harrison, and Harrison's response(s), and any other pertinent facts. Please send this info, including copies of advertisements, letters, receipts, etc., to Martin Biegelman, Postal Inspector, PO Box 160, Hicksville NY 11802-0160.

Mail fraud and wire fraud each carries a five-year prison sentence and a \$250,000 fine.

> ardry, the Winnibiko II. Steve and YL Maggie have temporarily alit in Silicon Valley while he is putting together the Winnibiko III. This new recumbent bicycle will feature, in addition to commercial communications devices to run his freelance business from the road, a packet station, HF, 2 meters, and an OSCAR Mode B setup, complete with collapsible yagis, and much, much more!

> Steve and Maggie will again take to the road in the next few months-and they are looking for free spirits with the needed skills to join them in their bicycling odyssey! They plan a full-time on-the-road venture with a variety of profit centers. This may be the only way to make a living by riding a human-powered ham shack while sharpening your professional skills and expanding your range of contacts. Sound like a dream? Well...it is. Steve's made this dream a reality for five years.

> If this strikes a chord and you want to discuss it, please write to Steve ASAP at 98 Sudbury Drive, Milpitas CA 95035. E-mail users can leave a message for Steve on GEnie. His username is WORDY.

No Code Rererevisited

Two of amateur radio's premier organizations are saying the time has come for nocode. Tucson Amateur Packet Radio (TAPR), and AMSAT North America, both issued statements that call for the creation of a code-less entry-level class of amateur license.

After careful consideration, AMSAT's Board of Directors gave its unanimous support for a code-free license for operation in the VHF and higher bands. The Board noted AM- SAT's very deep concern for preserving the UHF and VHF spectrum which they feel will come under increasing attack from outside commercial interests, such as the recent case on the 11/4 meter band.

TAPR president Andy Freeborn NOCCZ and the TAPR board voted to support an amateur-initiated proposal to the FCC to provide for a no-code license class. TAPR says it recognizes the controversial nature of this issue, but that it also feels the adoption of a code-less entrylevel license is critical for the future of amateur radio.

Taiwan Packet Radio

During a recent visit to Taipei, Taiwan, two US hams, Wayne Wilson WB8TSO and Denton Bramwell K7OWJ, took part in the first authorized packet radio operation from Taiwan. DU1JMG in Manila was the first station to connect. They left behind their equipment for the China Radio Association club station. Look for Tim Chen, BV2A or BV2B, on 20 meter packet radio.

903 Record?

On 27 November 1988, Dave Halliday KD5RO worked Al Ward WB5LUA on 902 MHz EME (moonbounce) from his QTH to establish a possible DX record on that band. Dave's station consisted of a 10-foot TVRO dish modified for Az-El positioning, and mounted on a single section of Rohn 25G tower. He fed this system with 220 Watts from N2WK's Hi-Spec amplifier. Al WB5LUA used a 24-foot dish fed with about 170W from a TWT amp. Terrestrial distance for the QSO: 1239 miles.

Rehab Radio Growing

Radio Time at the St. Judes Hospital station in Fullerton, California, will soon be supplemented by a mini version of Rehab Radio at the nearby Childrens Hospital of Orange County. The radio activities will be used to stimulate confined youngsters and encourage interaction. Most QSOs will be held on 2 meters for portability.

Needed are those of you willing to spend

Continued on page 11

KENWOOD

... pacesetter in Amateur Radio





TH-25AT/45AT

New Pocket Portable Transceivers

The all-new TH-25 Series of pocket transceivers is here! Wide-band frequency coverage, LCD display, 5 watt option, plus...

- Frequency coverage: TH-25AT: 141-163
 MHz (Rx); 144-148 MHz (Tx). (Modifiable for MARS/CAP. Permits required.)
 TH-45AT: 438-450 MHz.
- Automatic Power Control (APC) circuit for reliable RF output and final protection.
- 14 memories; two for any "odd split" (5 kHz steps).
- Automatic offset selection (TH-25AT).
- 5 Watts from 12 VDC or PB-8 battery pack.
- Large multi-function LCD display.
- Rotary dial selects memory, frequency, CTCSS and scan direction.
- T-ALERT for quiet monitoring. Tone Alert beeps when squelch is opened.
- Band scan and memory scan.
- · Automatic "power off" circuit.
- Water resistant.
- CTCSS encoder / decoder optional (TSU-6).
- Supplied accessories: StubbyDuk, PB-6 battery pack for 2.5 watts output, wall charger, belt hook, wrist strap, water resistant dust caps.



Optional accessories:

PB-5 7.2 V, 200 mAh NiCd pack for 2.5 Woutput
PB-6 7.2 V, 600 mAh NiCd pack
PB-8 12 V, 600 mAh NiCd for 5 Woutput
PB-9 7.2 V, 600 mAh NiCd for 5 Woutput
PB-9 7.2 V, 600 mAh NiCd for 5 Woutput
PB-9 7.2 V, 600 mAh NiCd for 5 Woutput
PB-9 7.2 V, 600 mAh NiCd with built-in charger
BC-10 Compact charger
BC-11 Rapid charger
BT-6 AAA battery case
DC-1/PG-2V
DC adapter
HMC-2 Headset with VOX and PTT
SC-14, 15, 16 Soft cases
SMC-30/31 Speaker mics
TSU-6 CTCSS decode unit
WR-1 Water resistant bag

KENWOOD

KENWOOD U.S.A. CORPORATION 2201E. Dominguez St., Long Beach, CA 90810 P.O. Box 22745, Long Beach, CA 90801-5745

Complete service manuals are available for all Kenwood transceivers and most accessories. Specifications, features, and prices are subject to change without notice or obligation.

An important part of their therapy is to prepare cards and letters to send to you in return. Those taking part will probably receive a most unusual and certainly very special QSL, but only if you take the time to send out your own card after your QSO. Anyone interested in this very worthwhile project should write to April Moell WA6OPS, PO Box 2508, Fullerton CA 92633. [Ed Note: April Moell WA6OPS is the wife of 73 Magazine "Homing In" columnist Joe Moell KØOV.]

Work In 7P-Land

Interested in working in a rare DX spot? VITA is looking for someone with both radio and computer expertise to facilitate installation of equipment both at telecom in Maseru and user sites in Maseru and rural areas, and to train system users. Interested parties should contact Dr. Gary Garriott, 1815 N. Lynn St., Arlington VA 22209 (703) 276-1800.

Dateline Moscow

Computer viruses are the latest of typical Western ills to hit the Soviet capital. The viruses have invaded systems in at least five government-run institutions. Sergei Abramov, a computer specialist with the USSR Academy of Sciences, told Radio Moscow the first computer virus in the Soviet Union was found last August. Authorities traced the virus source to a group of Soviet and foreign schoolchildren in a summer camp at the institute.

Private Radio Docket 88-527

The FCC has proposed a one megahertz expansion of the 6 meter repeater subbands, from 52-54, to 51-54 MHz. Due to the increasing number of repeaters in the 6 meter band, the Six Meter Club of Southern California and the Southern California Repeater and Remote Base Association (SCR-RBA) filed for this regulatory change.

The FCC put forth an indefinite commentary period, to give those hams who may currently use 51–52 MHz for non-repeater operation an opportunity to preserve the present band plan.

British Polar Trek

At you read this, Lawrence G4DMA and Morag GM1ILL Howell will have left for Canada once again—to Ward Hunt Island in the beginning of March for a combination of providing communications for a British Polar expedition and a 6 meter DXpedition. This year, they have gear that will permit them to run 150 Watts on 6 meters, and they will use two rhombic antennas for the high frequency links back to the United Kingdom.

The group of scientists making the polar assault will carry British PRC-319 military man-pack radio sets with the ability to run up to 50 Watts PEP out in the 2–4 MHz range. When not in communications there, Lawrence and Morag will monitor and operate 14.345 (the European VHF Net 20 Meter Intercom), 28.885 MHz (the normal 10 meter to 6 meter crossband channel), 50.110 MHz, 144.123 plus AO-13 satellite, and other bands available to them. Their callsigns will be GM1ILL/VE8 and GM4DMA/VE8.

All their communications equipment for the trek has now been environmentally tested by

Lawrence and Morag will remain at the base camp to maintain a communications link with the outside world, and carry out scientific experiments. Sir Randolph Fiennes is the team leader, and the goal of the expedition is to achieve an unsupported walk of about 450 miles to the geographic North Pole by at least two people. The Howells will maintain radio contact with the walking party on various frequencies during the entire expedition. Bad weather aborted their 1988 trek attempt.

Truly Turbo

The British are working on a neural network computer, a device whose memory is organized in much the same way as a human brain. US DARPA has estimated that the human brain contains 10¹¹ neurons, each having roughly 1000 dendrites, giving the brain a storage potential of 10¹⁴ interconnects. Since nerves fire at 100 Hz, the human brain thus has the potential to make 10¹⁶ interconnects per second. This is far, far

greater than the CRAY XMP1-2 supercomputer with its potential of 50 x 10° interconnects per second. It's estimated that even a fly's brain can manage some 10° interconnects per second!

Just In . . .

The Soviet/US Goodwill HF contest will take place 9 April from 0000-2400 GMT. It is for the US and the USSR only. There are two classes: one operator all bands; and multi-operator, one transmitter. Modes and bands: SSB, CW, and mixed on 10, 15, and 20 meters. US hams should call "CQU." US exchanges should include QSO number plus the state. One QSO equals one point—no multipliers. You can work the same station on different bands.

See CQ Magazine and the DX Bulletin for further info.

Thanks

To all who contributed to this month's QRX column. They are Westlink, Indianapolis Star News, Worldradio, G8AUU, AMSAT-NA, Art Unwin KB9MZ, KD5RO, N6BVU, K5ZMS, G3VA, NT2X, and W2RS (via N6VV 10m packet). Keep your news items and photos rolling in to 70 Rt 202 N, Peterborough, NH 03459-1194, Attn: QRX

\$\$ HOME-BREW IV \$\$

73 Magazine again invites all home-brewers to turn their hot solder into cold cash and prizes, and to get their name in print to boot. All projects have a chance to appear in the magazine, and we will handsomely reward the authors of the best of these.

Now for the bounty. Ramsey Electronics sweetened the pot from their line of frequency counters. First prize is \$300, a 10-year subscription to 73, and a CT-125 1.25 GHz frequency counter. Second prize is \$150, a two-year sub, and a CT-90 600 MHz frequency counter. Third prize is \$75, a two-year sub, and a CT-70 525 MHz frequency counter. All this is in addition to the payment every author receives for publishing in 73.

Contest Rules

- 1. Entries must be received by 1 July 1989.
- 2. To enter, write an article describing your best home-brew construction project and submit it to 73. If you've never written for 73, send an SASE for a copy of our Writer's Guide, or download it from CompuServe (Hamnet forum, Library 0., filename "73WRIT"). Be sure to state on the submission that it is for the Home-brew IV contest.
- 3. Here's the real challenge: The total cost of your project must be under \$73, even if all the parts were bought new. Be sure to include a detailed parts list with prices and sources.
- 4. Our technical staff will evaluate each project on the basis of originality, usefulness, reproducibility, economy of design, and clarity of presentation. The decision of the judges is final.
- All projects must be original. That is, they must not be published elsewhere. There is no limit to the number of projects you may enter.
 - All purchased articles become the property of 73 Magazine.
 - 8. Mail your entries to:

73 Magazine WGE Center 70 Rte. 202 N

Peterborough NH 03458-1194 Attn: Home-Brew IV

73 Amateur Radio • April, 1989 11

Powerful Crystal Set

A "something for nothing" radio.

by Pete Haas

This crystal set has several improvements on a classic design. The speaker volume, though not ear-shattering, is plenty loud. The cumulative effects of several "tweaks" will allow the set to drive a speaker. Here's a description of each improvement.

Ferrite Tuning Coils: I used a ferrite bar instead of larger air-core coils, because the bar has a much higher Q. The main tank circuit coil is wound on a flat ferrite bar. More iron surface area is exposed compared to a round slug and fewer turns of wire are needed. In general, the fewer turns of wire needed in a tank circuit, the higher the quality will be. A junked AM pocket radio is a good source for a ferrite bar. The exact dimensions of the bar aren't critical. Just find one that's close to the one described here. The coil has multiple taps so you will have some leeway.

Antenna Matcher: The use of an antenna matcher is essential, since the characteristics of long wire antennas vary according to many factors. The big factor is antenna length, but height above the ground, gauge of wire, resistance in the actual antenna connections, moisture content of the air, and solid ground connection, all also figure into the picture. (Yes, a crystal set will work without an earth ground, but try it with and without. There's an increase in volume with the use of a good earth ground.) The matcher here is simply a

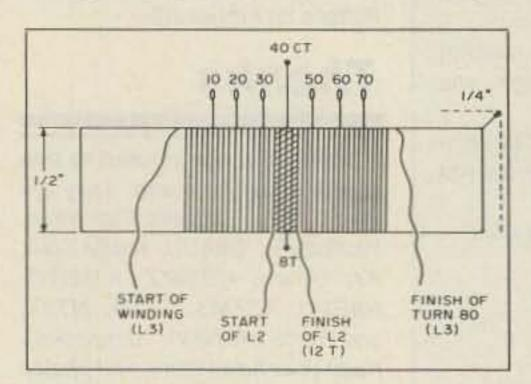


Figure 1. Hand-winding of the ferrite tuning coil.

loopstick and a variable capacitor in the 250–365pF range. It markedly increases the crystal set's efficiency and allows just about any length of wire to be used as an antenna. If you have an outdoor CB or scanner antenna with a long coax run of 50 feet or more, you can use the coax as a long wire antenna by attaching it with a clip lead to the crystal set. Just be sure to temporarily disconnect the shield from its earth ground.

"... several 'tweaks' will allow the set to drive a speaker."

Voltage Doubler Detector: The voltage doubler produced slightly louder volume over a full-wave bridge rectifier. Technically, it's still a half-wave rectifier, but the circuit configuration uses both halves of the RF wave to charge two capacitors which fire off in series to produce twice the voltage—just like batteries do when placed in series. The

voltage doubler increases volume before going through an audio step-down transformer.

Walkman Type Loudspeakers: These are passive but highly efficient loudspeakers that plug into the cassette player's headphone jack. The speakers have small powerful samarium cobalt magnets, and cones made of thin, very lightweight plastic such as Mylar. They don't rate well as hi-fi producers but they are capable of fairly loud volume with only a few milliwatts of drive.

Dual Tuning Circuit: Since two tank circuits are used, the received radio signal will have twice the current as compared to a conventional crystal set.

Selectivity Switch: This crystal set has a choice of wide or narrow selectivity. Adding a tap to L1 effectively reduces the number of turns, increasing the Q, and in turn the set's selectivity. If you want to tune in a weak radio signal that's right next to a powerful signal, the narrow position will help a lot. For maximum sensitivity and general bandscanning, use the wide position.

Construction

Dual 365 pF variables are hard to find, so I used two separate ones. There's a slight

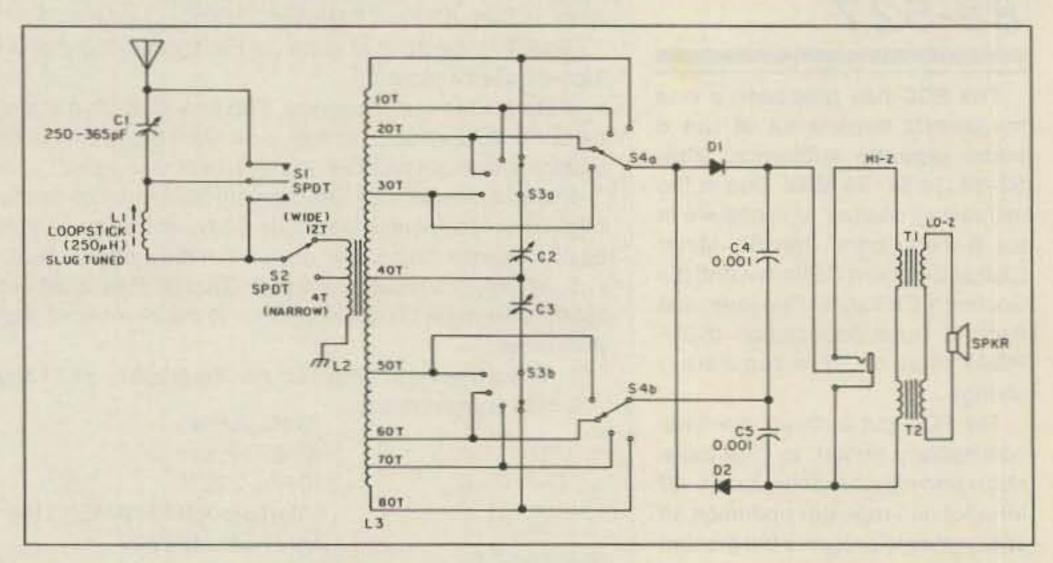


Figure 2. Schematic of the crystal set.

advantage to this. When you have a radio station tuned in for the loudest signal you may find that the mesh of the two capacitors isn't quite the same. That's because L3, which is wound by hand, does not have exactly the same inductance value on either side of the center tap. (L3 is wound on a flat ferrite bar salvaged from an old AM radio using 5/44 Litz wire. If you carefully unwind the original winding on a ferrite bar coil, you can reuse it to construct L2 and L3.)

The diodes can be any general purpose small signal germanium types. Use an ohmmeter to pick out ones with the lowest forward resistance. This will insure the loudest possible audio at the speakers.

The very high impedance transformers can be found at hamfests and in surplus parts catalogs like Meshna's. You can also use two or three transformers obtained from old tube-type radios or televisions. Connect the high impedance primaries and the low impedance secondaries in series. Though it requires more room in the project cabinet, this provides an excellent speaker driving system.

"Powering Up"

Once construction is complete, attach an antenna of at least fifty feet and hook up a good earth ground. A cold water pipe is an excellent choice. You may want to use crystal headphones to do the initial tuning. The earphone volume will be astounding. When you

Parts List


C1, C2, C3	365 pF variables.
L1	Loopstick antenna coil (Miller 6300) or 11'2" of 5/44 Litz wire on a 5/16" OD slug tuned form (scramble wound). Coil is ¾" long. Litz wire is available from Midco, 660 North Dixie Hwy, Hollywood FL 33020.
L2	12 turns 5/44 Litz wire over center of L3, tapped at 8th turn.
L3	80 turns 5/44 Litz wire on 1/4" x 1/4" x 3" ferrite bar (length not critical)
	salvaged from an AM transistor radio. Tapped at 10, 20, 30, 40, 50, 60, & 70 turns. See Figures.
C4, C5	0.001 mF.
D1, D2	Germanium diodes.
S1, S2	SPDT switch.
S3, S4	2-pole, 4-position rotary switches.
T1, T2	Very high impedance transformer with $\approx 8\Omega$ secondary. Try a 4800/3.2 Ω or similar, cat. #JT-19 (75¢) from John Meshna Jr., Inc., PO Box 62, E. Lynn MA 01904 (\$20 minimum per order).

switch to the loudspeaker, some retuning will be necessary since the speaker/transformer combination presents more of a load and reduces the tuned circuit's Q. Using the least amount of inductance off L3 (the fewest turns of wire) will generate the loudest received audio.

There are a lot of tunable adjustments on this radio, so preserve every bit of RF energy by properly matching each component to the next. Spend some time using all the various combinations of coil taps and capacitor settings. Optimum settings will change from one end of the AM band to the other. Try the narrow selectivity and notice how radio signals tend to snap in and out as compared to a conventional crystal set where a strong station takes up half of the dial. Because of this set's exceptional sensitivity and wide tuning range, you may also hear some older cordless phone signals around 1700 kHz. The audio will have the characteristic buzz from the FM carrier, but there is also an AM component in the signal and you'll be able to make out what's being said on both sides of the conversation. Enjoy!

Simply The Finest In Battery Charging Equipment Quality . . . By Design

- Automatically erases memory and rapid charges any Nicad battery up to 15 volts.
- Greatly prolongs battery life.
 Changing radios, simply reprogram the Charger. Never outdated.
- Front panel Rotary Switch selects up to three different user insertable socketed program modules.



GMS 403 (Top Inside View) 000:

GMS 403 (3 Program Slots)

- Full THREE Year Warranty.
- · Proven 8 Year Old Design.
- Front panel Status Indicator alerts operator if Nicad capacity is low.
- Rapid but cool charge cycle.
 Automatic Shutoff never overcharges batteries.

* NEW PRODUCT *

Same as our time proven GMS 403 except it can accommodate up to 14 different program modules.

ATTENTION GMS 403 OWNERS

If you own a GMS 403, it can easily be user upgraded to a GMS 403A by ordering our Module Extension Kit.



GMS 403A (14 Program Slots)

Control Products Unlimited, Inc.

5 Somerset Dr., Coatesville, PA 19320

(215) 383-6395

Round-trip to Europe* on G.A.P. Airwaves for only \$169.00 Introducing THE CHALLENGER DX-V A Unique Multiband Antenna that Utilizes the Patented **G.A.P.** Center Launch Technology The Revolution in Antenna Design That. . . but has NO!!! · Operates all five bands 80*-40-20-15-10m Traps · Launches RF from an - Coils elevated G.A.P. Transformers Provides 1500 W peak Baluns operation . Resistors Assembles in less than 30 minutes · or Base Insulators Comes pre-tuned. No adjustments are necessary Has short Radials 3 (11 25' & 4 (11 15' Is self-standing with a drop in Ground Mount Is only 31 Feet High Has a bandwidth (less 2:1) 80 MTR 150 KHZ "also Asia, South America, 40-20-15-10 MTR North America, Australia, Total Band Africa and Antarctica. *Three portions of 80m band available: Low - Ctr Nominally 3.6 mts Mid — Ctr Nominally 3.8 mhz Best of all the **ENTIRE** antenna is always active!! Top — Ctr Nominally 3.9 mhz G.A.P. **ANTENNA PRODUCTS** To Order Call—(407) 388-2905 6010-Bldg J 169.00 plus shipping & handling Florida residents add 6% tax N. Old Dixie Highway Vero Beach, FL 32967

CIRCLE 373 ON READER SERVICE CARD

73 Review by Jim Gray W1XU and Peter Pedersen W7KTK

Procomm's Wideband Supercone

Procomm/Digitrex Dist. 1948 Coventry Thousand Oaks CA 91362 Phone: (805) 479-2397 Price Class: \$100

Full VHF/UHF TX/RX coverage on a single antenna!

friend and fellow ham, on first seeing this unusual antenna on our tower, commented that, "It ought to be called the 'star burst' antenna!" The Wideband Supercone, a discone antenna, was introduced to the public at Dayton Hamvention '88, and it immediately caught our attention. We received one a month later and have been using it since.

Light, Attractive, Easy to Install

The Supercone is a "simulated" solid discone antenna made up of a series of horizontal radial spokes which form the disc, and a series of drooping radial rods which form the cone. The cone and disc skeleton are made up of stainless-steel rods, and attach to a milled aluminum and brass center "hub." The Supercone is shipped unassembled within a stout mailing tube. Along with the assembly instructions, Procomm includes some general information to help the user understand exactly what it is he or she has received.

One major difference between this supercone and other discones is the central vertical "whip" extending upward from the center of the disc. This is a separate vertical ground plane antenna for 10 meters.

The Supercone is both a transmitting and receiving antenna. It weighs about two pounds, and it's easy to install. The width of the base of the cone is 37". With its "whip" vertical antenna, it is 69" tall. A central support element of aluminum tubing attaches to the center hub portion to allow the Supercone to mount on a standard 11/4" diameter TV-type mast.

Continuous VHF/UHF Coverage

The Supercone covers from approximately 100 MHz to 1.2 GHz in the discone portion, with added coverage of the 10 meter amateur band provided by the above mentioned, helically-wound whip. As with all discones, frequency coverage in the VHF and UHF portion of this antenna is continuous rather than discrete. That means that ANY frequency within its range may be covered with a very low VSWR in the transmitting mode.

For receiving, the discone is almost ideally suited for use with a multi-band, multi-mode transceiver and, of course, with a scanner capable of covering its wide range. Essentially, the Supercone is a neat, compact, one-antenna installation for your shack.

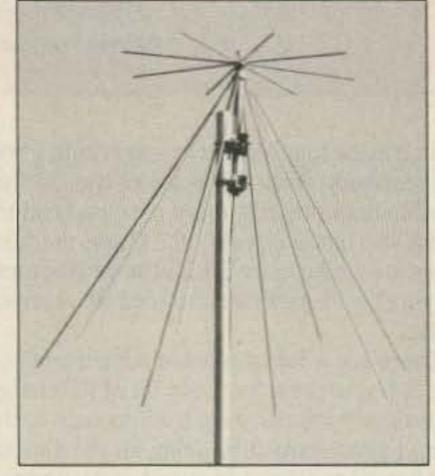


Photo A. The Wideband Supercone antenna mounted on galvanized water pipe. This Supercone covers 100 MHz-1 GHz continuously.

Fast Assembly

Our test antenna arrived in June, and we erected and tested it immediately upon receipt. From shipping container to tuneup, you can assemble the Supercone in about 15 minutes.

Because of its small size and "skeleton" structure, wind loading is negligible. Procomm doesn't take any chances, howeverthe "spokes" or rods that form the shape of the antenna are stainless steel. This eliminates many common weathering problems (more on this later).

We set the assembled discone on its "legs" in the shack for preliminary trimming of the 10-meter whip section. The discone portion needs NO TUNING AT ALL. After attaching a short length of 50Ω coax to the hub's SO-239 UHF-type connector (which mates with the PL-258 standard coax fitting), we attached the aluminum center tubing to the drilled and tapped central hub with a pair of 6-32 machine screws.

W7KTK's Evaluation

As of February, the Wideband Supercone has been in use for six months on 148 and 440 MHz. The feedline is 69 feet of Andrews 50Ω Heliax "hard line" with a six-foot length of RG8U coaxial cable connecting the antenna termination to the Heliax. We installed the antenna at the 50-foot level of my 65-foot tower, using a 5-foot, up-turned "L" arm to support it away from the tower legs.

The VSWR was brought as close as possible to 1:1 (as measured by a Bird "Thruline"

wattmeter) on the 10 meter band while still standing on its legs in the shack. After raising it to the 50-foot level, we found that the VSWR was about 2:1 at the end of the feedline, probably due to the difference in its resonant frequency between the ground and the mounting location above ground. Heating of the plastic cap and sheath around the helically-wound short vertical antenna occurred at its tip (highvoltage end) with 100 Watts RF input applied to the transmitter end of the feedline. The heating caused a softening and deformation of the cap and the plastic sheath.

We removed the 10 meter vertical portion, and conducted further tests on 122.8 MHz (aircraft "Unicom" frequency), 147 MHz (a nearby repeater frequency in the 2 meter band), and 444.5 MHz (a 70-mile-distant repeater frequency in the amateur 70 cm band). The measured VSWR by the Bird wattmeter was 1.2:1 at 122.8 MHz, 1.1:1 at 147 MHz, and 1.1:1 at 444.5 MHz. This is a very creditable performance.

The "expand-to-five" attachment and the several whip antennas needed for operation on the HF bands may be practical, but we did no tests on them.

Improvements and Suggestions

The aluminum tubing support required a bit of re-working to provide a stable attachment to the center hub so that it wouldn't wobble. It was simple to replace the two-screw support with a three-screw support arrangement, with each machine screw fitted into a tapped and threaded hole 120 degrees from each other around the periphery of the hub. We understand from Ray Lukaszewicz that this has become a permanent "fix" on antennas now being delivered. The antenna mounting is now rigid and strong.

After six months of use, we have noted some galvanic action between the threaded ends of the stainless steel radial rods and the aluminum/brass center hub, as evidenced by a deposit of whitish aluminum oxide that nearly prevented easy disassembly of the antenna when it was taken down. The factory informed us that a small packet of conductive no-oxidation grease, similar to the type electricians use for joining aluminum tubing and protecting telescoping joints, now ships with every antenna. This is an inexpensive and simple addi-

continued to p. 43

MADISON SHOPPER

CALL FOR ORDERS 1 (800) 231-3057 1-713-520-7300 OR 1-713-520-0550 TEXAS ORDERS CALL COLLECT FAX 1-713-771-7759

ALL ITEMS ARE GUARANTEED OR SALES PRICE REFUNDED

New Icom IC 781 Trades wanted Kenwood TH215A, TH25AT.....Trade in your old HT New Kenwood TM-621A, 144/220 MHz FM......Call



Kenwood TS 140S

Call for trade



New Kenwood TM-721A, mobile ICOM 28H/TTM

410.00



IC 781	Call
Icom 761	2300.00
Shure 444D	56.95
HEIL BM10 Boom Mike, wired 8 pin.	69.00
HEIL HM5 Desk Mike.	62.00
NYE MB5A Tuner	569.00
Alpha Delta Transitrap HV	33.00
CSI Private Patch IV	469.00
Ameco PT 3 Pre Amp	99.00
Larsen 2-meter on glass:	49.95
Anteco 2M, 5/8, Mag. Mount, Comp.	
Van Gordon G5RV	
Valor AB5 mobile	79.00
Thousands of panel meters	95 up CALL
Aerovox 1000 pt/500 V feedthrough caps	
Transformer 120 V Pri., 1050 V/1A. (Sec. #18 Wil	re)50.00
100 mfd/450V Axial Cap	
120 mfd/450V Axial Cap	
Arista SWR Bridge 3-30 MHz	19.95
831SP-PL259 Silverplate (Amphenol)	1.50
82-61 N Male (Amphenol)	
82-202-1006 N Male (9913)	
Double Female UHF	
UG176 RG8X	
Receiving tubes 50-90% off list price	
Santec Boom Mike/Headset (fits ICOM)	
Rohn SA 25G 67 (67 inside arm)	each 125.00
LICED COLUMNICATE	

USED EQUIPMENT

All equipment, used, clean, with 90 day warranty and 30 day trial. Six months full trade against new equipment. Sale price refunded if not satisfied.

Call for latest used gear (800) 231-3057

Don's Corner:

Have you tried the new "Delta Loop" Antenna? I have and it works great!

Contact Delta Loop Antenna P.O. Box 8063 New Fairfield, CT 06812

See CQ June '88 Review

GNU PROD

TE Systems 2m Amp 30-160 watts GaAs fet\$229.00

POLICIES

Minimum order \$10.00. Mastercard, VISA, or C.O.D. All prices FOB Houston, except as noted. Prices subject to change without notice. Items subject to prior sale. Call anytime to check the status of your order. Texas residents add sales tax. All items full factory warranty plus Madison warranty.

Bird and Belden products in stock. Call today.

Electronics Supply

3621 FANNIN HOUSTON, TEXAS 77004



GET YOUR BEARINGS STRAIGHT



At last! A map dedicated to the radio amateur. Announcing the Azimuth-Equidistant wall map from Athe Great Circle Map Co.

An azimuth map provides information about heading and range to any place on Earth. No longer will you have to guess at which way to aim your beam antenna for that rare DX.

Each map is specially drawn with your station at the exact center. The rest of the world is spread out around you. To use the map, simply find the target station and read the compass heading from the border of the map. To find the range, count the number of rings from the center. Each ring is spaced 1000 miles apart. Voila! You now know the true heading and range to the target station.

The maps are custom drawn with computer accuracy for your location and are personalized with your station's call sign at the lower right. Each map measures 35"x23", is brightly colored, and is printed on high quality poster stock making it suitable for framing.

To order, send \$39 check or money order and your station's call sign and location (if you live in a large city, state which side of town) to:

Great Circle Map Co. P.O. Box 691401 • San Antonio, TX 78269

DEALER INQUIRIES INVITED

CIRCLE 346 ON READER SERVICE CARD


BENEFITS FOR YOU

QST, QSL Bureau, Awards, Low Cost Insurance, Operating Aids, Covernment Linicon and More Much Morel

Name	tion to be a second	Call
Street		
City	Prov./State	PC/ZIP
proof of age, may requ	here (U.S. funds) Licensed amateurs uest the special dues rate of \$20 in the bunger may qualify for special rates,	e U.S. \$28 elsewhere, in (U.S. funds)
proof of age, may require Persons age 17 and yo	uest the special dues rate of \$20 in th	e U.S. \$28 elsewhere, in (U.S. funds) write for application.
proof of age, may require Persons age 17 and your For postal purposes, fi	uest the special dues rate of \$20 in the ounger may qualify for special rates,	write for application. ST, the balance for membership.

225 Main St. Newington, CT. 06111 USA

73



"You're miles ahead with Larsen." Rick Woodsome, Communications Consultant Woodsome and Associates, Boulder, Colorado

When the directors of the Coors International Bicycle Classic needed a sophisticated mobile communications system, they turned to communications consultant Rick Woodsome. As a communications specialist, Woodsome knows what it takes to make a communication system work.

That's why he turned to Larsen Antennas.

"You don't pull off the largest sports event in the Western Hemisphere without good communication. And you don't have good communication without the right equipment.

"Larsen antennas were instrumental in making last summer's Coors Classic an overwhelming success. They were key to our entire communication network.

"Without Larsen, it would have been uphill all the way."

Rick Woodsome




See your favorite amateur dealer or write for a free amateur catalog. IN USA: Larsen Electronics, Inc., 11611 N.E. 50th Avenue, P.O. Box 1799, Vancouver, Washington 98668 (206) 573-2722. IN CANADA: Canadian Larsen Electronics, Ltd., 149 West 6th Avenue, Vancouver, B.C. V5Y 1K3 (604) 872-8517.



THE AMATEUR'S PROFESSIONAL.

Larsen Külrod* and Külduckie* antennas provide amateurs the same advantages enjoyed by commercial two way radio users. Both combine top performance with the long range dependability

you want. See your dealer for the complete line of arsen antennas and permanent and tempo-



rary mounts. You can buy with confidence, because they're all backed by Larsen's No Nonsense Warranty for a full six months.

For a professional approach to amateur radio,

CIRCLE 23 ON READER SERVICE CARD

tune in to Larsen.

FEEDBACK

In our continuing effort to present the best in amateur radio features and columns, we recognize the need to go directly to the source—you, the reader. Articles and columns are assigned feedback numbers, which appear on each article/column and are also listed here. These numbers correspond to those on the feedback card opposite this page. On the card, please check the box which honestly represents your opinion of each article or column.

Do we really read the feedback cards? You bet! The results are tabulated each month, and the editors take a good, hard look at what you do and don't like. To show our appreciation, we draw one feedback card each month and award the lucky winner a free one-year subscription (or extension) to 73.

To save on postage, why not fill out the Product Report card and the Feedback card and put them in an envelope? Toss in a damning or praising letter to the editor while you're at it. You can also enter your QSL in our QSL of the Month contest. All for the low, low price of 25 cents!

Feedback# Title

- 1 Welcome Newcomers
- 2 Never Say Die
- 3 QRX
- 4 Home-brew: Powerful Crystal Set
- 5 Review: Procomm's Wideband Supercone
- 6 Home-brew: Quick n' Easy 2m/440 MHz antenna
- 7 Hamfest Survival Guide
- 8 Home-brew: How to Feed an Apple to an IBM Monitor
- 9 Review: Kenwood TM-621A
- 10 Review: Aries-1
- 11 Home-brew: Slingshot for Two
- 12 Home-brew: FM Split for the Uniden
- 13 Review: The Delta Loop DL-102
- 14 Review: Austin Suburban Tribander
- 15 Review: The Universal M-7000
- 16 Home-brew: Revamp Bird Elements
- 17 Aerial View

Feedback# Title

- 18 WA6TEY 144/220 MHz RDF Quad Antenna
- 19 Stay With the State of the Art
- 20 Above and Beyond
- 21 Review: MFJ-1278 Multi-Mode Controller
- 22 Ask Kaboom
- 23 Review: Kenwood TH-25AT
- 24 Homing In
- 25 Hamsats
- 26 Dealer Directory
- 27 DX
- 28 New Products
- 29 Looking West
- 30 Circuits
- 31 QRP
- 32 Special Events
- 33 Ad Index
- 34 Index 4/89
- 35 Letters
- 36 Tech Tips
- 37 73 International
- 38 Barter 'n' Buy
- 39 Ham Help
- 40 QTH DX
- 41 Propagation

THE SMILEY ANTENNA CO. THE HAND TUNED PERFORMANCE SYSTEM FEATURING PORTABLE RADIO SIMULATION TUNING Maximum Power 50 Watts Frequency Range 118-932 MHz. THE TUNED ANTENNA Specialized Tuning Available. Mechanical Coating Material A Dipped in Synthetic Rubber to Seal and Webb Coil, Preventing "Quality through Technology" Distortion B. 1 PVC Covering Mil-Spec MPQ-2000, A Solvent and Acid Resistant Covering Radiating Element A. Helical Wound Hardened Steel Wire, Copper Plated+ for Lower Resistance and Higher Velocity. B. 125 dia High Carbon Steel, Bias Wound Flexible Shaft Core-Plated. Available from Available from Available from 440-470 MHZ 136-174 MHZ 210-250 MHZ "See us at Dayton" FOR DEALER 79-8916 LOCATION SMILEY ANTENNA CO., INC. 408 LA CRESTA HEIGHTS ROAD EL CAJON, CA 92021 I

CIRCLE 274 ON READER SERVICE CARD

PORTABLE ANTENNA MODEL AP-10 Designed for **APARTMENTS** MOTELS **VACATIONS** PRICE Add \$3.00 Shipping and Handling Quick Simple Installation. Operates on 2, 6, 10, 15, 20, 30 and 40 meters. All coils supplied. Only 22-1/2 inches long. Weighs less than 2 lbs. Supplied with 10 ft. RG 58 coax and counter poise. Whip extends to 57 inches. Handles up to 300 watts. VSWR-1.1:1 when tuned Witte for more details and other 8&W products ALL OUR PRODUCTS MADE IN USA Barker & Williamson Quality Communication Products Since 1932 At your Distributors write or call 10 Canal Street, Bristol PA 19007 V/SA* (215) 788-5581

Low-Cost Easy-to-Build Antenna

For 146/440 MHz.

by Bob Witmer W3RW and Ed Clegg W3LOY

This easy-to-build antenna provides improved performance in range on both bands over the standard antenna ("rubber duck") currently supplied with the dualband, hand-held transceiver. In addition, at less than 2 feet tall, it's space-efficient for mobile operation.

The Challenges

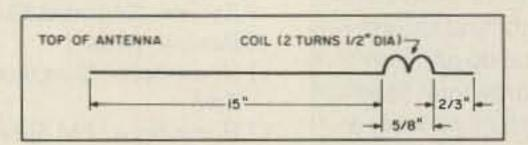
The recent popularity of compact dualband 146/440 MHz FM transceivers has created an antenna problem for those owners who desire improved performance over the standard antenna. Improved performance antennas are available separately for both bands, but you have to change antennas when you change bands. This is hardly convenient.

We discovered, quite by accident, that this antenna, originally designed just for gain performance over a quarter-wave on 440 MHz, had dual-band capability.

How It Works

The antenna works in different modes on each of the bands. On 146 MHz, the performance is virtually identical to a quarter-wave whip. At this frequency, depending on the ground plane configuration, the performance can be significantly superior to the rubber duckie antenna, even within a small fraction of a dB of a conventional quarter-wave located in the same ground plane environment. The SWR characteristics and bandwidth also behave similarly to a quarter-wave monopole.

The real virtues of this antenna appear in the 440 MHz application. Many have been surprised to find that they were able to get some measure of performance when they operated on 440 MHz with a conventional 146 MHz whip. The fact is that a 146 MHz whip looks like a \(\frac{4}{3} - \text{wave whip when used at 440} \) MHz. It presents a very acceptable SWR to the rig. Any piece of wire will radiate to some degree, in some direction. And there's the rub-some direction. Most of the radiation from a 34-wave vertical whip over a ground plane is directed up into the sky! It will send a nice signal at about 48 degrees above the horizon. That's not where we want our signal to go most of the time!



Dimensions for the dual-band antenna.

The easy-to-build antenna, while occupying essentially the same space as the 146 MHz vertical whip, behaves quite differently on 440 MHz than the above sky-warmer. The secret is in the current distribution resulting from the addition of the "curly-Q" inductor inserted into the lower part of the whip. Because of the resulting current distribution, the antenna behaves similarly to the classical %wave vertical, which not only provides several dB of gain over a quarter-wave whip, but also directs its radiation along the horizon where we want it to go. (For a copy of the current distribution plots and MININEC radiation simulations for this antenna, send an SASE to the authors at 146 Forest Trail Dr., Lansdale PA 19446).

The curly-Q inductor not only establishes the ideal current distribution, but also performs the impedance matching required to make a highly reactive, high impedance %-wave whip look like the $35-60\Omega$ resistive load we want to match to our 50Ω rigs!

Construction

The antenna is simple to build. Actual dimensions vary slightly, depending on the application, but in any case appear to be non-critical. Forming the base loading coil is the hardest part of construction. When constructing my mobile antenna, I worked with a stainless steel whip and formed it as such. It was difficult. I used 18-gauge Copperweld wire to construct the antenna for my 146/440 MHz handheld. It was considerably easier to form!

The easiest way to start construction of a mobile antenna is to obtain a quarter-wave VHF commercial high-band mobile antenna uncut for the operating frequency. This should provide you with all the material you need. Simply measure the antenna for the location of the loading coil, form the loading coil, and mount the antenna on the mounting base. Construction of a hand-held version is

similar. Use any conductor material which will give you the desired size and structural integrity.

When selecting the material for your dualband antenna, remember that you have to attach it to the antenna connector on your handheld. When I used 18-gauge Copperweld wire, I chose a BNC connector with a screw stud, left over from a broken 2 meter rubber duck. I formed a loop in the bottom of the antenna, and attached the connector and screw stud with a matching nut.

Adjustment

The next step is to trim the antenna for optimum 2 meter band operation. 440 MHz SWR usually does not appear to need adjustment since observed SWRs have not been higher than 2:1.

Performance

Mobile performance of my magnet-mounted version on 2 meters is indistinguishable from that of a regular quarter-wave whip. 440 MHz performance approaches that of a commercial "5 dB gain" antenna.

Performance of the portable version, which I have used on my 146/440 MHz handheld, shows a noticeable improvement on both bands over the standard antenna supplied with the rig.

On a 35-mile path with 3 Watts, 440 MHz operation proved superior to that with 30 Watts into the 2 meter whip, and gave barely detectable difference when compared with an expensive commercial vertical collinear!

SWR was not measured on the handheld. Complexities associated with antenna SWR on handhelds precluded such measurement. I have used this antenna with my HT, however, for quite some time, with no troubles.

Summary

This low-cost antenna is space-efficient and easy to build. It gives you greater range and versatility over the antenna supplied with your handheld transceiver.

For information on the availability of a commercial grade Clegg dual-band antenna, contact Viatek, Inc., 350 Main St. E., Allentown PA 18106. Phone (215) 395-7222.

JAMES MILLEN

MANUFACTURERS

P.O. BOX 4215, ANDOVER, MA 01810-4215 USA (508) 475-7831



GRID DIP METERS "Dipper"

The James Millen Grid Dip Meters, Model #90651-A A.C. Powered and the Model #90652 Solid State Battery operated, are compact and completely self-contained laboratory - service quality test equipment units. The "Dipper"

covers the range of frequencies between 1.7 MHz and 300 MHz in seven calibrated uniform length scales with generous overlaps plus an arbitrary scale for use with special application inductors.

#90651 A #90652	\$350.00 \$350.00

Low Frenquency Inductors for #90651-A Only

#46702	925-2000	Hz	\$ 35.00
#46703	500-1050	HZ	35.00
#46704	325- 600	HZ	35.00
#46705	220- 350	HZ	35.00



TRANSMITTING CONDENSERS 16000 Series

Another member of the "Designed for application" series of transmitting variable air capacitors is the 16000 series with voltage ratings from 3KV to 13KV in single or dual sections. Rigid, heavy channelled aluminum end frame

and thick, round edge polished plates. Ceramic supporting structure and insulator, brass nickle plated hardware. Constant impedance, heavy current, multiple finger rotor contact. Prices range between \$50 and \$80 each. Other styles and capacitances are also available.

YOUR INQUIRIES ON OTHER JAMES MILLEN PRODUCTS ARE WELCOMED

PERFORMANCE AND VALUE WITHOUT COMPROMISE

KRP-5000 REPEATER

2 METERS-220-440

Word is spreading fast-"Nothing matches the KRP-5000 for total performance and value. Not GE, not even Motorola."

in tough repeater environments, so the KRP-5000 receiver gives you 7 helical resonators, 12-poles of IF filtering, and a precise

Schmitt trigger squelch with automatic threshold switching. The transmitter gives you clean TMOS FET power.

RF performance really counts Enjoy high performance operation with remote programmability, sequential tone paging, autopatch, reverse autopatch, 200-number autodial, remote squeich setting, status inputs, control outputs, and fieldprogrammable Morse messages.

> Call or write for the full performance story ... and the super value price!

Micro Control Specialties 23 Elm Park, Groveland, MA 01834 (508) 372-3442 TELEX: #4932256 KENDECOM FAX: #5083737304

The first choice in

Transmitters - Receivers Repeaters Repeater Controllers Power Amplifiers Voice Mail Systems



KRP-5000 Repeater shown with PA-100 Amplifier

CALL US NOW!

YOUR HAM DOLLAR GOES FURTHER AT ...

CALL OR WRITE FOR SPECIAL QUOTE

When it comes to FAST DELIVERY, HONEST DEALING and PROMPT/DEPENDABLE S.E.R.V.I.C.E back-up We don't just advertise it - WE GIVE IT!



"AMERICA'S MOST RELIABLE AMATEUR RADIO DEALER"

SELL-TRADE

New & Reconditioned

HAM EQUIPMENT

Call or Write Us Today For a Quote! You'll Find Us to be Courteous, Knowledgeable and Honest

PHONE (605) 886-7314 FAX (605) 886-3444

In 1937, Stan Burghardt (WØIT), because of his intense interest in amateur radio, began selling and servicing amateur radio equipment in conjunction with his radio parts business. We stand proud of this long-lasting tradition of Honest Dealing, Quality Products and Dependable "S-E-R-V-I-C-E"!

Above all, we fully intend to carry on this proud tradition with even more new product lines plus the same "fair" treatment you've come to rely on. Our reconditioned equipment is of the finest quality with 30, 60 and even 90-day parts and labor warranties on selected pieces. And always remember:

— WE SERVICE WHAT WE SELL —

en Icom	Palomar
cher Jerold/Delhi	Radio Callbook
Kantronics	RF Concepts
ernut Kenwood	Rohn
urion Larsen	Telex/Hygain
MFJ	Ten-Tec
ncraft Mirage/KLM	Unadilla/Reyco
a Moseley	Yaesu
	cher Jerold/Delhi Kantronics ernut Kenwood turion Larsen MFJ ncraft Mirage/KLM

Write today for our latest Bulletin/Used Equipment List.



VISA" 182 N. Maple P.O. Box 73

Watertown, SD 57201

we'll treat you

SELECTION

SER-VICE

SATISFACTION!



The Future of **Amateur Communications**

CALL FOR A QUOTE!

Hamfest Survival Guide

Make the most of your time and money.

by William E. Newkirk WB9IVR and Robert L. Burton, Jr. AA4QA

H amfests are the social event of the amateur radio world. Many people who go to hamfests don't think of the little things that could increase the enjoyment, comfort, and value of their trip. Here are some of the ones we've thought of.

Good Advice

 Wear loose fitting, comfortable clothes.
 It gets very hot inside the exhibit hall because of all the people.

 Park away from the crowd. Hamfest drivers are some of the worst we've ever seen. They get to talking on the mobile rig and run right into things. Look for a parking place away from the congestion, with trees for shade.

3. Pack a cooler full of food and iced drinks. The food at hamfests is often expensive and bad. With the heat and activity, dehydration can be a problem. If you have heart problems, take at least a 10-minute rest every hour.

4. If you are in the market for new gear, remember most retailers give 20% discounts at hamfests. But get there early in the day to do your shopping. By late afternoon, the good stuff has usually been sold.

Always barter, even when buying new equipment! People come to a hamfest to get a good deal, and the sellers know it. Expect to get even bigger discounts on used gear.

6. If you are a Novice, don't be afraid to ask someone for help. Buying your first rig can be a little overwhelming. If you don't know anyone there, go to a club table or the QCWA (Quarter-Century Wireless Association) booth and ask for help. If you have an Elmer, but you can't locate him, have him paged or ask someone with a handy-talkie to call him.

7. Don't be shy about asking questions. Ask as many questions as you can! Talk to everyone. What is this for? Who are those guys in the funny orange vests? Why is that guy wearing a dish on his head? Hamfests are a great place to meet people with like interests and to learn from each other.

8. If you don't want to buy any equipment,

check out the books. In the dealer section (i.e., "new gear"), many companies sell a wide selection of how-to books as well as operating aids and maps, call directories, and software.

9. When buying used gear: a) don't buy military surplus unless you are a collector; b) don't buy any gear over 20 years old; and c) don't buy any gear too big to carry.

Good Used Rigs

Heathkit HW-101, SB-10X series (e.g., SB-102, SB-104, etc.) gear can be fixed with very little test equipment, and the manuals are great. Prices range from \$100-150 for a 5-band transceiver in working condition, with manuals, to \$30-75 for gear in not so good condition. Keep in mind that most of this gear can be repaired and parts are available.

What follows is a typical event from the results of bargaining:

1. Old HW-101 5-band rig, less manual and power supply. I paid \$35; the man was asking \$50. (Rigs of this vintage all had separate power supplies, typically requiring 250 volts, 6 volts, 450-700 volts DC to operate.)

 HW-102 power supply bought for \$10 two aisles over from the first purchase.

Manual bought with power supply, total cost \$45.

Repairs: three new filter capacitors \$4
each, \$12 total; three new final amplifier
tubes (I bought these just to be sure) \$6 each,
total \$18.

5. Total cost of 5-band radio = \$45 + \$12 + \$18 = \$75.

Other Good Tube Rigs

Drake TR-3/TR-4. Five bands, 300 Watts output, used price, \$200-300. Power supply and speaker or headphones are separate. Last variant was the TR-4cw with provisions for optional CW filter. Noise blanker optional. Another popular product line was the R-4n and the T-4Xn series. The last produced variant was the R-4C and T-4XC. The T-4XC needs a separate power supply, and the receiver needs a speaker or headphones. The

receiver can be set up to accommodate any frequency in the HF spectrum from 500 kHz to 30 MHz (except 5-6 MHz). The receiver's VFO can control the transmitter for a general coverage receiver/transmitter combination. The FS-4 synthesizer eliminates the need for a small army of crystals on the R-4x receiver. The FS-4 is a rare item.

Swan 500 transceiver. Five bands, 500 Watts output, used price \$250-400.

Collins 32S-()/75S-() and KWM-2(). Five bands, 100 Watts output, used price of \$400 and up (collector's item). This product line was discontinued in the mid 70s, but the popularity of the units in their prime has created a small but dedicated support system of after-market companies.

National NCX-5. Five bands, 180 Watts output, used price \$150 to \$300. NCX-3. Three bands (10, 15, 20), used price \$100 up.

Newer Transceivers

Kenwood TS-5x0 series. Solid-state with tube finals. 100 Watts output, \$300 and up. TS-120. Solid-state, 100 Watts output. Has a typical used price of \$200 and up. TS-130. Like TS-120, but includes 1979 WARC reassignments (10, 18, 24 MHz), somewhat better receiver. Has a typical used price of \$300-400.

ICOM IC-701, 720, and 721. All solidstate. 100 Watts output. \$300 and up. Some units may be remote-controlled by optional controller.

Drake TR-7. Solid-state, 100 Watts output, used price of \$500 and up.

Yaesu FT-10X series. This is the choice of illegal operators in the US. Originally, it came with one band set up for the 27 MHz Citizen's Band. The FT-101 and follow-ons are good gear and work well. They have up to 100 Watts output and are all solid-state except for tube finals. They sell used for \$300 and up.

New Transceivers

Kenwood TS-140/TS-680. All bands plus general coverage receiver. 180 Watts output. \$800 - 1000, depending on options.

TS-680 includes 50-54 MHz operation in place of a built-in VOX circuit. **TS-440**: All bands with lots of extras, 180 Watts output, but \$1000+. **TS-430**: All bands, older version of the TS-440. \$600+ if you can get someone to part with one.

ICOM IC-735. Like the TS-430/440. In the \$800—1000 price class. It has an excellent receiver section.

Problems with Old Gear

Tube Gear must run off high-voltage, and it isn't portable. It may take some work to get it running. Of course, you may get lucky. Many new hams find tube gear a cheap way to get on the air. All of the models mentioned work well and have parts and tubes available for them. There are companies that produce and market solid-state replacements for tubes! When looking for older gear, Heathkit is one of your best bets.

Home-brew. If you're interested in homebrew, there are some nice designs out there, but the cost is equivalent to purchasing good used gear. Home-brew takes a lot of work. Still, you should consider this if you want a modification you can't buy, and have a lot of patience.

New gear is very nice, but the prices are going up and up with the price of the yen. Get to the hamfest early and shop around. Try to get the best price and buy it now before the price goes up again.

Testing Gear Without Power

When checking out a piece of gear, there are many things to look for. Here are some common items to check for when you are examining flea market gear. First, we cover evaluating a rig when you don't have a power source, then we give a checklist for testing the rig with power.

- 1. Is the equipment clean? Is the paint in good condition? Little or no rust?
- 2. Is the operating (maintenance and service) manual with the radio? Is it complete, without missing or unreadable pages?
- 3. Check the fuse. Is it good, and of the correct value?
- Check for missing cabinet/chassis screws.
 - 5. Check inside for loose hardware.
- 6. Is the control panel labeling clear and readable?
- Check for smooth switch operation. For example, if the band switch is hard to move, or turns roughly, it might need repair or replacement.
- 8. Be sure that the controls turn without binding or backlashing, and that they have no loose couplers or universal joints. Check the main frequency tuning knob, and especially the driver and final amplifier output knobs on tube transmitters. If they wobble or move too freely, the couplers are loose and perhaps defective.
- Check the frequency dial for excessive wear. For example, a part of the frequency dial's lettering may be worn off.
- 10. Check for missing but needed connectors, like the octal plugs used for connecting other gear to the rig. Another special item is

the TS-520's VFO jumper plug, needed when no remote VFO is used. This is very important. You can't operate a radio until all the connectors and cables are installed for proper input, output, and bypass hookups, no matter how pretty it looks! These items may be available at the show.

- Check for missing components, like noise blankers, crystals, or crystal decks for receiver local oscillators, tubes, dial cords, and bandswitch drive chains.
- 12. Check for broken, sprung, or bent meter pointers or movements, cracked meter cases, and out of place meter scales. If any knobs are broken or cracked, you will probably find replacements at the hamfest.
- 13. Check the tubes. Are any cracked? Are they all marked with their tube types? Or is this in the manual? Many good tube sets will have the proper tube type designator stamped next to its socket. However, this may be covered by years of dust, so bring a small rag to clean around the tube socket. Don't handle the tubes with your fingers whenever possible, since oils from your fingers can deposit on the tubes and heat up and weaken that part of the tube.
- 14. Check ON/OFF switch continuity through the power cord with a volt-ohmmeter. This should be open when the power switch is off and a low ohm reading when the power switch is on.

Testing Gear with Power

- 1. First, check all the items above.
- Check for voltage programming before plugging in the power supply (set adjustable units to the current voltage in your area).
 Most late models have a selector switch in back near the power connection.
- 3. If possible, check power supply output voltages before connecting the unit. Make certain the cable from a separate power supply has all the proper voltages on the proper pins of a connector before hooking up the rig.
- Apply power and see if all pilot lamps, displays, and indicators illuminate properly.
- If possible, check for proper operating voltages inside of unit.

Receivers

- 6. You should hear at least some static in the receiver's speaker. This noise should increase if you touch your finger or screwdriver to the antenna input. You should be able to hear some signals on most bands, in most cases. A working calibrator with minimum static implies the antenna isn't connected to the radio (bad T/R relay? cold solder joint?) but doesn't indicate problems elsewhere in the receiver.
- 7. Check both speaker and headphone outputs. You may need a spade lug to an appropriate phone/phono jack, or other adapter, so headphones can double up for this job.
- Check for excessive hum in audio (bad power supply, filter section).
 - Check the controls for noisy operation.
- 10. Does the receiver hear signals in all receive modes—upper sideband, lower sideband, and AM?
 - 11. A radio may have a problem only on

- USB due to a bad switch, crystal, or oscillator.
- 12. Do the switchable filters affect speaker noise or selectivity?
- 13. Check the notch filters, Q-multipliers, etc., and how they affect the received signal.
- 14. Check the passband filter tuning. How does it affect the received signal?
- Check AGC FAST/SLOW control, and how it affects the received signal.
- 16. Check the receiver calibration with WWV (10 MHz, 15 MHz AM) or CHU (7.335 MHz USB). If your receiver is tuned, you should hear the same pitch for either sideband setting on WWV.
- 17. Check RIT/clarifier controls for clean operation.

Transmitters

- 18. Test output power using a common light bulb of sufficient wattage. This way, you can quickly check tube transmitter output on all bands (though a dummy load and wattmeter would be better). This may be wired to a connector and plugged into the antenna terminal. For many rigs, like the TS-520/FT-101/T-4XC, use a 100 Watt lamp. Rigs like the TR-3/TR-4 require a 150-200 Watt lamp. Most solid-state power amplifiers in the amateur radio market will probably reduce power because of the bulb's reactance; this results in poor output even when everything is really in good shape.
- Make sure the input current to finals is close to the normal values given in the operation manual.
- 20. Use a frequency counter or receiver of known quality to check the transmitter's frequency calibration.
- 21. If possible, bring a small receiver (e.g. a Ten-Tec Argonaut) and an attenuator to attach to it, to avoid front-end overload. Attenuators are inexpensive to put together, and you can find the plans for them in the *Handbook* and other sources. Use this setup to estimate audio quality and distortion of the signal of the transmitter in question.
- 22. Using the setup in #21 estimate sideband suppression on sideband modes.
- 23. Again with the setup in #21, check for key clicks, backwave, splatter, and harmonic radiation.
- 24. Does the peak power output correspond to the minimum plate current? If not, this can indicate that you may need to adjust neutralization on the final amplifier.
- 25. Check the XIT/transmitter offset controls; do they vary transmitter frequency?
- 26. How well does the speech processor work?
- 27. Check the idle current on the final amplifier. On many tube transmitters, go to SSB and key the transmitter, but don't modulate. The plate current displayed on the meter will be the idle current. For many finals using 6146-type tubes, this is around 60 mA.

We hope you find the information in this guide to be helpful the next time you go to a 'fest. See you there! 73

How to Feed an Apple to an IBM Monitor

Feed a digital RGB monitor from your Apple for under ten bucks.

by W.K. McKellips WB4DCV

I n the times before PC clones (1980), I ■ bought the Apple II+ and paid a bundle for it. I didn't buy a monitor then because it cost too much. Instead, I bought a little addon RF modulator so I could feed the computer output into the antenna jack on an old Zenith black and white TV I had sitting around.

The setup worked, but the text on the screen was like a message from Mars. I even had a little static in there with it. What I most definitely needed was a real monitor! But that meant spending more money . . .

When the next hamfest came along, off I went and came back with a pretty little composite color monitor. Wow! Now the text was readable. The colors were great and I was in computer heaven-for about six months. Strange! I noticed that the text still wasn't as sharp as the monitors at work. I was told I needed an RGB job. So I bought one.

Getting In Deeper

Now I was really in for it. In order to feed my Teknika RGB monitor, I needed an RGB adapter card. I'd also need an eight-wire cable with a DIN plug on one end and a DB-15 plug on the other. The salesman at the computer store didn't think his card would match the monitor to my old Apple II + . I'd have to have a special cable made. He knew a guy in the next town that used to make cables, but he

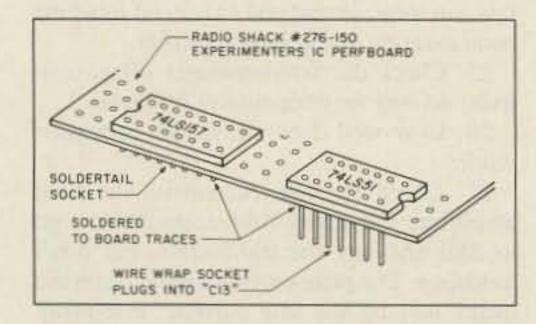



Figure 1. Edge of the Radio Shack #276-150 perfboard, on which the video adapter circuit is wired. Remove the 74LS51 IC from its socket on the motherboard, insert socket plugs, and reinsert the chip into the socket.



The adapter and cable that plugs into the Apple motherboard and an the IBM monitor.

wasn't sure if the guy was still alive. The rut got deeper and deeper.

Ham Ingenuity

Enter the Ham Spirit. I was truly tired of the crude graphics, and was determined to have a good, crisp, single-color display for my word-processing and databasing.

I consulted my Teknika owner's manual and noted which pins on the DIN connector

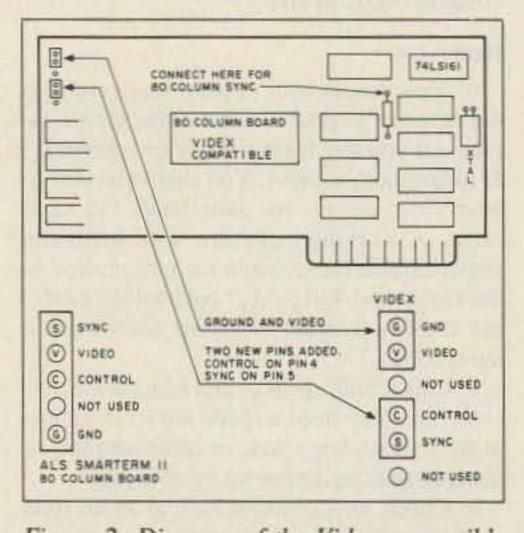


Figure 2. Diagram of the Videx compatible 80 column board. The solder pads in the upper left corner of the card are the connection points to the adapter. Lower left of the figure shows the adapter connection points for the ALS Smarterm II 80-column card.

went where. I then looked over the schematic for the Apple. Duck soup! On the Apple motherboard, the IC at location C13 is a 74LS51. The combined vertical and horizontal synchronizing signals leave the 74LS51 on pin 8 and mix with video at the base of Q3, a 2N3904. If you have an Apple-type monitor, you're already there. You've got your combined negative horizontal and vertical synch. All you need is some positive video from the Apple output jack. In the meantime, I'll show you how to feed an IBM style monitor.

Only Two Ingredients

All you need to do is take the combined synch, separate the vertical from the horizontal, and invert. This is neatly done with a single 74LS157 and a transistor. Grab the video and give it a little boost and you have all the ingredients for your IBM RGB!

I didn't want to dig into the printed circuit motherboard, so I assembled the adapter on a small Radio Shack experimenter's board (RS #276-150). Ninety-nine cents seemed like a good price to pay for an adapter board. My version was hand-wired, but a printed circuit board would look prettier.

The board is about two by three inches with the input leads soldered on one side, and the monitor cable leads on the other side. It plugs into the Apple motherboard, and the cable is wedged into the cable slot at the back of the Apple to give the leads slack. The "case ground" wire in the cable is grounded to the bottom plate with a small alligator clip.

Making the Connections

See Figure 1. We make the necessary connections by pushing a wire-wrap 14-pin socket through the holes on the Radio Shack board and carefully soldering each pin to the board. Try to find a wire-wrap socket with the shortest pins so the assembly won't set so high on the motherboard. While we're at it, solder a 16-pin soldertail socket on there, too. The wire-wrap sockets are also available at Radio Shack.

Now plug the original 74LS51 into the

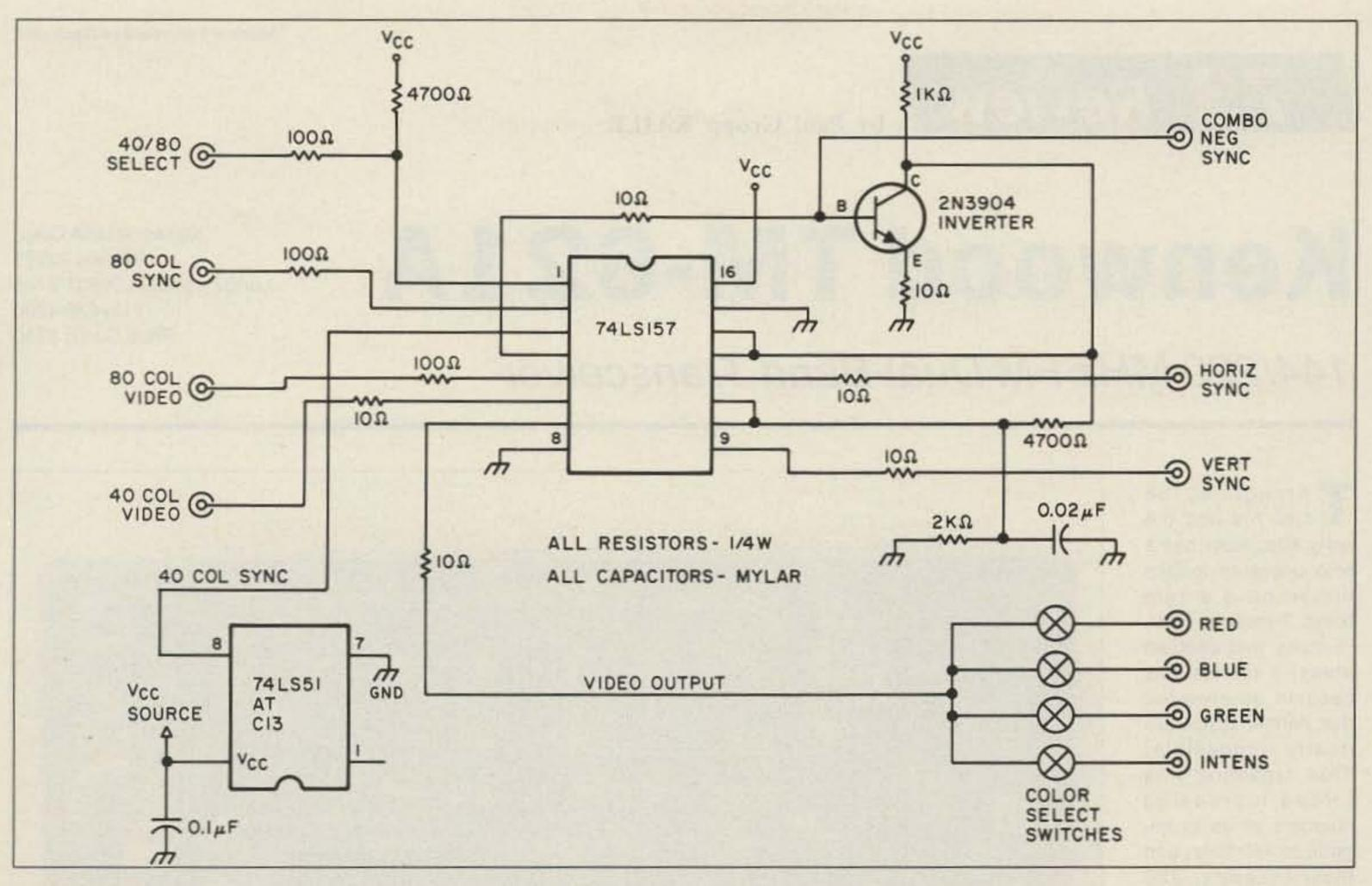


Figure 3. Schematic of the video adapter.

wire-wrap socket and plug the wire-wrap socket into the motherboard socket at position C13. Please note the IC is oriented with pin one facing the keyboard. The pins on the wire-wrap socket are larger than IC pins, so be careful when you ease it into the socket at C13.

To get our signals, we run three wires from the 74LS51 socket to our 74LS157. These furnish ground, VCC, and 40 column synch.

Circuit Operation, In Brief

For our project the 74LS157 is a fancy four-pole double throw switch. Two of the "switches" switch from 40 column to 80 column synch with video to match. The 2N3904 inverts the signal, and the other two 'LS157 sections are wired to separate the horizontal from the vertical synch.

Switching from 40 to 80 Columns

Your 80 column card, if you have one, makes it possible for you to switch from 40 to 80 column mode. If you don't have one, then ignore all the 80-column connections. Just run a wire from your 40 column video, "V40" to an RCA plug, and plug it into your Apple video output jack.

Figure 2 shows samples of ALS Smarterm II and Videx control sockets. The ALS card switches your adapter board automatically when you type "PR#3." The Videx compatible board has six solder pads for a control socket. There is a miniature 2-pin connector on the top two pads. The first is ground, the second one down is video. The third one is VCC. Install another miniature 2-pin connector on the fourth and fifth solder pads. Pin four will be our 80 column control wire (it's a ground). Run a small wire from pin five (formerly unused) to the top of the 2200Ω resistor located in the top right hand corner of the Videx board. That's where you'll find the 80 column synch. We don't use pad six.

The Video Adapter Board

On the Videx board, you automatically go to 80 column mode when you plug your cable into it. A high on the control line gives you 40 columns, and a ground or low, switches you to 80 columns. If your 80 column board doesn't have a control signal, then use a miniature switch to ground the control line for 80 column mode.

Video output on the adapter board is divided up between Intensity, Red, Blue, and Green output. The output impedance for the 'LS157 is mismatched to the cable line, but since my monitor cable is only three feet long, there is no apparent degradation of the signal. See Figure 3.

Note that in IBM monitor mode, you would use the horizontal and vertical synch outputs. For an Apple monitor, use the combo synch output and don't use the HORIZ or VERT outputs at all!

On my version, I mounted a small DIP switch in series with the red, blue, green, and "intensity" outputs. This allowed me to have an all-green or all-amber text screen, as desired. As it turns out, I didn't like the green-

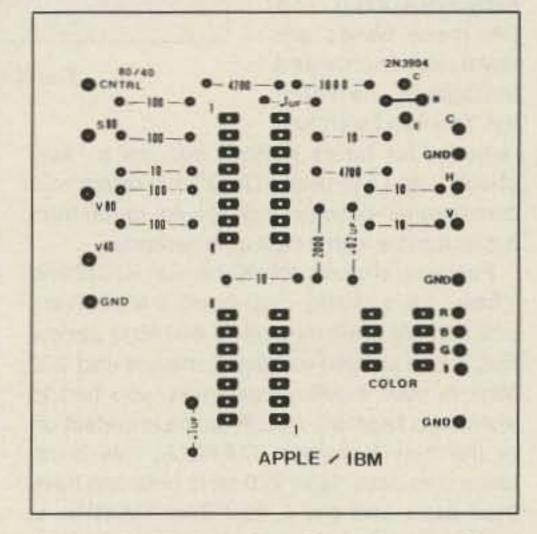


Figure 4. Suggested perfboard parts placement for the adapter.

screen effect, but there may be some people who do, so I'm including that circuit in the diagram. Juggle the switch settings to get any single color, or white, as you want.

The adapter, as shown, runs perfectly on my Teknika MJ-22 in IBM mode. There isn't any reason why it shouldn't work equally well on any other make of RGB monitor. If one is willing, or if one is Scotch (as I am!), just check the users manual that comes with the monitor, and prepare a cable. The adapter board schematic shows where the wires go. If one exercises the Ham Spirit, one can build it. If one builds it, one saves much money! 73

Kenwood TM-621A

For Box 22745

Long Beach CA 90801-9745

(213) 639-4200

Price Class: \$730

144/220 MHz FM Dual-Band Transceiver

hroughout the late 70s and the early 80s, most hams who operated mobile did so on a single band: 2 meters. Now, in many metropolitan areas, 2 meters has become so crowded that normal QSOs are nearly impossible. This crowding has forced increasing numbers of us to migrate to 440 MHz, and most recently, 220 MHz. With the notable exceptions of NYC and LA, these bands are relatively uncrowded throughout the country. You can listen to a

repeater for hours without hearing a "kerchunk," and the term "QSO" still refers to a conversation between individuals, rather than a round-table with a cast of thousands.

For several years now Kenwood, ICOM and Yaesu have made dual-band transceivers which cover the 2 meter and 440 MHz bands. But, if you wanted to have 2 meters and 220 MHz in your mobile installation, you had to install two separate rigs. With the introduction of the new Kenwood TM-621A, this is no longer the case. Now 220 MHz fans can have their cake and eat it, too! The TM-621A is identical in features and packaging to the 144/440 MHz Kenwood TM-721A.

Features and Controls

With the power turned off, a casual observer might conclude that the TM-621A is just another compact 2 meter transceiver. Turn it on and the dual frequency displays light up, suggesting that something more interesting might be going on here. The TM-621A is a dual-band radio in the sense that it can receive on two frequencies simultaneously, and a variety of unique controls and displays are provided to support this type of operation.

The frequency display on the left is referred to as the "main display," and the slightly smaller one on the right is referred to as the "sub display." Either band can be monitored on either display, although you can't monitor



The Kenwood TM-621A—the world's first 2m/220 MHz dual-band mobile rig in a single box.

the same band on both displays. The sub display functions as a dumb monitor receiver. It can monitor the VFO or memory frequency of your choice, but that's about it. All transmitting is done from the main display, and the various scanning features are active here. Each display has a separate S-meter.

"Because the two receivers are truly independent, full duplex operation (on separate bands) is possible."

Obviously, useful monitoring of two bands simultaneously requires some special controls, and Kenwood has provided them. Each display has its own VFO knob, used either to tune up and down the band, or to select a memory. The MAIN SQUELCH is located concentric with the volume control, while the SUB SQUELCH is a sliding control located near the bottom of the front panel.

The BALANCE control adjusts the relative audio level of the main and sub receivers (the receiver audio is mixed internally before it is sent to the single internal speaker or rear panel audio output jack). The MUTE switch drops the audio level of the sub receiver by about 20 dB, allowing you to give your attention to the main receiver without disturbing the setting of the BALANCE control.

Pressing the DUAL switch deactivates the sub receiver, causing the TM-621A to function like a conventional single band transceiver. This is useful for public service or emergency operation where you are only interested in one band.

The BAND switch exchanges the frequencies in the main and sub displays. The ABC (automatic band change) switch activates an entertaining mode which performs the same function whenever a signal is received on the sub display frequency. This first appears to be a mere gimmick, but it is actually quite useful. Suppose, for example, you are waiting for a friend to call you on the sub display frequency. Without ABC, you'd have to switch bands manually to answer a call, since the rig can't transmit on the sub frequency. The ABC considerately handles the job for you.

Because the two receivers are truly independent, full duplex operation (on separate bands) is possible. You don't have to do anything special to use this feature. Just grab the mike and start transmitting—the sub receiver remains active. On simplex frequencies, or in an area with linked 2 meter and 220 MHz repeaters, full-duplex operation can be quite an enjoyable experience.

That completes our tour of the controls and features relating to dual-band operation. The rest of the controls are comparable to those found on any other full-featured transceiver. Describing them here in detail would require several pages. Suffice it to say that nearly every conceivable feature is provided for, including scanning, automatic offset selection according to the ARRL band plan, and

CTCSS encode and decode (with an optional accessory).

Connections and Accessories

The TM-621 has the same 8-pin mike connector found on every Kenwood radio produced in recent years, so any mike or TNC cables wired for Kenwood gear will work here without modification. The MC-48B DTMF microphone is furnished as standard equipment.

As with many other compact radios, all connections to the rear panel (with the exception of external speakers) are made via pigtail leads. The large heat sink fins simply do not allow room for conventional antenna and power connectors.

Tantalizingly, there is a knockout on the rear panel for a third antenna connector, and unused space and mounting holes inside the rig for another power amp board. One might speculate that some future version triband radio is planned for the same chassis. But bear in mind that this would require a complete redesign of the rest of the radio's boards, since there is absolutely no way that they could be easily modified for this application.

There are separate antenna connections for 2 meters and 220 MHz, which means that you'll either have to use separate antennas for each band, or attach an accessory duplexer and dual-band antenna. At press time, no manufacturers were offering duplexers or dual-band antennas for 144/220 MHz.

In general, the manual provided with the TM-621A was well written and complete. However, I was dismayed to note that the adjustment instructions Kenwood usually provides for low power output, mike gain, beeper level, etc. were absent. I hope this doesn't reflect a trend!

Circuit Configuration

The TM-621A offers generous out-of-band frequency coverage (receive-only as shipped from Kenwood). It covers from 138 to 173.995 MHz, and from 215 to 229.980. This extended coverage is useful for monitoring a variety of public service transmissions, including NOAA weather at around 162 MHz. Power output is rated at 45 Watts on 2 meters, and 25 Watts out on 220 MHz.

You might naturally wonder if performance compromises were necessary to obtain dualband operation in such a small package. An

(WxHxD) 5.9" x 2" x 8.6" (150 x 50 x 219 mm.) **Dimensions**

Weight 3.97 lbs. (1.8 kg.)

Power requirements

Receiver circuitry

Spurious response

RF output power

Sensitivity

Selectivity

Audio output

(12 dB SINAD)

13.8 VDC ±15%; <9.5A TX, >0.6A RX

Dual-conversion superhet 144 MHz: less than 0.2 µV 220 MHz: less than 0.18 µV -6 dB: more than 12 kHz -60 dB: more than 24 kHz

Better than 60 dB More than 2 W into 8Ω

(5% distortion) 144 MHz: 45 Watts 220 MHz: 25 Watts

Table 1. Manufacturer's Specifications.

examination of the schematics and block diagrams provided with the TM-621A quickly puts those fears to rest. From an RF point of view, there are in fact two separate transceivers inside the single box. On the receive side, each band has its own bandpass filters, RF amps, mixers, and IF stages. On the transmit side, each band has separate PLL, VCO, drive, PA, antenna switch, and low-pass filter circuits. The only shared circuitry is in noncritical areas like microprocessor control and audio amplification. Because Kenwood was free to design separate RF sections for each band, there is no reason to believe that any compromises were made. Indeed, the performance specifications (shown in Table 1) bear this out. The specs are as good as (and in some cases, better than) specs from Kenwood's much larger single band radios.

"I have never experienced problems with desense or squelch breaking when transmitting on one band while listening to the other."

In Use

For several months now, the TM-621A has been installed in the headliner of my 1976 Ford van. Separate %-wave Larsen antennas are mounted about six feet apart on the roof. I have never experienced problems with desense or squelch breaking when transmitting on one band while listening to the other.

Surprisingly, the mounting bracket is simply attached to the radio with four screws. This isn't a problem for permanent in-dash installations, but when the radio is mounted under a dash, the slip-in locking bracket that Kenwood provides with many of its other mobile transceivers would be a better choice. It would allow the radio to be more easily removed for security.

The amber display was readable under all conditions—even bright sunlight. The front

panel controls are reasonably well-lighted, which is fortunate. I counted no less than 22 switches and controls, nine of which are mounted in a straight line across the front panel. Unless you are very talented, operating this radio by touch alone is not something that will come easily. After a few days of use, I was able to operate frequently-accessed controls like the BAND, AMC, VFO and MR/M switches by touch. Even after several months of use, I find it necessary to

look at the front panel to operate controls like SHIFT, SCAN, and MUTE.

In my noisy van, audio performance from the tiny internal speaker was inadequate. Connecting two external 51/4" speakers solved the problem, providing more than enough punchy, intelligible audio under any conditions.

Basic RF performance was superb. I made no attempt to confirm the manufacturer's claimed specifications, I did carefully examine real-world performance. I compared the 2 meter section to the ICOM IC-28H, and the 220 MHz section to the Kenwood TM-3530A. In all cases, the TM-621A matched or out-performed the specific units in my possession.

I often commute along a stretch of highway that is bombarded with severe leakage from the cable TV service that runs parallel to the road. Several radios I have owned or borrowed suffer ill effects, including desense and squelch breaking. The TM-621A completely ignored the problem. I noticed similar improvements in intermod rejection during my frequent visits to the RF-laden cities of Boston and Cambridge.

Out-of-band receiver performance was excellent. I frequently listen to NOAA weather broadcasts, and the TM-621A is significantly more sensitive than earlier generation extended coverage radios.

Conclusions

If you have any interest in 220 MHz, the TM-621A deserves your attention. It is an ideal radio for Novices; you can operate 220 MHz now, and when you upgrade you can immediately begin using 2 meters without buying yet another radio. Hams with higher class tickets will appreciate the full duplex capabilities and the many features designed to make it easier to use to use two bands simultaneously.

The TM-621A is not inexpensive, and with a little shopping around you might be able to find separate 2 meter and 220 MHz rigs that together are slightly less expensive. But you'd be missing the many useful features that make a dual-band radio a much more convenient choice. Unless you buy radios by the pound, and like the idea of having two microphones constantly getting tangled up together, the TM-621A's superb performance, unique features and compact size make it a radio worthy of serious consideration. 73

WA6TEY 144/220 MHz RDF Quad Antenna

T-Hunters take note! Here's a simple project that gives you a highly directional gain VHF RDF antenna.

by Dr. "Kuby" Kubichek N6JSX

he TEY Quad antenna has no capaci-L tance or inductive matching networks. Matching networks cut down the efficiency of the antenna by adding more electrical components into the RF line. Major physical distinctions of this quad design from other designs are:

- The Bazooka balun (an RF choke).
- 2. The diamond shape, which is sturdy and easy to construct.
- 3. The use of discarded TV antennas.
- 4. Versatility. By dropping all 220 references, you can construct a 2 meter monobander.

Compared to a yagi, the WA6TEY Quad antenna is small. It is lightweight, with low wind loading, and has good directivity. It's easy to build, and inexpensive, costing about ten dollars in materials.

Gain is about 6 dB for the 4-element quad. It has a full-wavelength driver, a true 50Ω load with no capacitive or inductive matching devices, and it is broad-banded with low VSWR across the band. The front-to-back ratio is good, with an average of more than 4 S-units difference.

Great for T-Hunting

About 60% of the mobile direction finders or T-hunters in the Los Angeles area use the 2 meter, 4-element version quad. Quads are used by T-hunters because they have the most gain for their size and they exhibit directivity no matter what the polarizations of the radiated signal are.

Promise Fulfilled

This quad was designed by Ray Frost WA6TEY, a pioneer of VHF quad designs, and a renowned T- and jammer-hunter. At our last meeting in August 1985, Ray asked me not let his quad design die with him. In September, Ray became a Silent Key after a hard fight with cancer. He had built an estimated 300 base 2 meter quads in single and paired configurations. The most notable of Ray's designs is the Mobile Direction Finding Quad. Ray gave them all to promising

new amateurs in Southern California, never asking for, nor accepting, any remuneration for his quads. Ray only asked that the quad recipient "be a GOOD amateur."

Just before Ray passed away, he gave me all his antenna design notes and reference materials and told me to expand them. Ray was one of the prime authors that spearheaded the successful passage of Public Law 97-259. This law allows the FCC to enlist the assistance of amateurs for monitoring the

". . . a change in polarization can make quite a difference in the S-meter level."

bands for rule violations and for gathering evidence. I was truly fortunate to be Ray's last T-hunting partner, as he was an outstanding teacher of the HUNT. Ray was revered as one of the best hunters during his time, and many people will surely miss him.

The History of the WA6TEY **Quad Antenna**

The goal of this antenna was to allow directable 220 HT communication. This would minimize overheard communications between cooperating hunters when they are exchanging information concerning strategies for nailing an illegal signal. At the time this antenna was designed, most of the amateur community was rock-bound and avoiding the 220 band due to this equipment restriction.

The most obvious physical feature of this quad is the reverse spacing between elements. This design was an experiment by Ray to see if he could obtain good directivity, match, and usability of the 220 band. But the surprising trade off to the 2 meter side of this antenna proved to be a real improvement to the 2 meter T-hunting capability. True, the gain of the 2 meter antenna was reduced slightly, but the front-to-back ratio was increased. The really big plus was the reduction of side lobes and thus the enhancement of a very dominant directive frontal lobe. The advantages are clear in the world of mobile flutter and the need for speedy good directive resolution.

Polarization Makes a Difference

The feedpoint of the antenna determines the polarization characteristics of the antenna. On a diamond-shaped quad, the feedpoint on either end of the horizontal spreaders will give the antenna vertical polarization. Putting the feedpoint on the vertical spreader will give horizontal characteristics.

Another technique commonly used for quick polarization changes is the construction of the boom and mast with PVC and PVC "T" section. This allows free ninety degree or less rotation of the quad for polarization change. This is important because a change in polarization can make quite a difference in the S-meter level. It will also often indicate a very definite peak on the meter. This allows you to make a more refined and accurate beam bearing. This polarization comparison technique can also give some insight as to multipath and reflections being seen. Most multipath and reflections are usually some other polarization, than that of the actual transmitting antenna. When the antenna is in an opposite polarization configuration, the signal may appear to have a broad peak on the S-meter-as much as twenty-five degrees.

Considerations Before Building

The more metal on the spreaders, the less dowel to treat. This is important to remember, especially in Southern California, where the heat, wind, rain, and smog, weather antennas quickly.

Before construction, decide if the permanent mast is to be metal (conductive) or plastic/wood (non-conductive). Be sure to use the the appropriate mast when tuning so that you will make the proper compensations.

If you decide to use PVC with a center



... at last ... your shack organized!

A beautiful piece of furniture - your XYL will love it!

\$199.50 S-F RADIO DESK Deluxe - Ready to Assemble

Designed with angled rear shelf for your viewing comfort and ease of operation.

FINISHES: Walnut or Teak Stain. Floor Space: 39" Wide by 30" Deep

Additional Information on Request Checks, Money Orders, BankAmericard and Master Charge Accepted.

F.O.B. Culver City. (In Calif. Add 6% Sales Tax.) ___ DEALER INQUIRIES INVITED ___

S-F Amateur Radio Jervices

CIRCLE 73 ON READER SERVICE CARD

ATV CONVERTERS . HF LINEAR AMPLIFIERS



AMATEUR TELEVISION CONVERTERS ATV2 420-450 344 0 \$ 44.95 Kit \$ 49.95 Kit ATV3 420-450 (GaAS-FET) ATV4 902-928 (GaAS-FET) \$ 59.95 Kit

AUDIO SQUELCH CONTROL for ATV \$ 39.95 Kit.

2 METER VHF AMPLIFIERS \$ 79.95 Kit 35 Watt Model 335A 75 Watt Model 875A \$119.95 Kit Available in kit or wired and tested

HF AMPLIFIERS per MOTOROLA BULLETINS

Complete Parts List for HF Amplifiers Described in the MOTOROLA Bulletins. AN758 300W \$160.70 EB63 140W \$88.65 . \$ 93.25 EB27A 300W . \$139.20 # 83.79 EB104 600W \$448 15

NEWII 300 WATT 10-150 MHz Amplifier

POWER SPLITTERS and COMBINERS (2-30MHz) 2-Port \$ 59.95 600 Watt 1200 Watt 4-Port. \$ 69.95 100W 420-450 MHz PUSH-PULL LINEAR AMPLIFIER - SSB-FM-ATV

KEB67-PK (Kit) \$129.95 KEB67-PCB (PC Board). \$ 18.00 KEB67-I (Manual)

For detailed information and prices, call or write for

FERROXCUBE DEVICES

VK200-20/4B RF Choke \$ 1.20 56-590-65-3B Ferrite Bead

HEAT SINK MATERIAL

Model 99 Heat Sink(6.5x12x1.6) \$ 22.00 CHS-6 Copper Spreader(6x6x1/4) \$ 18.00 Add \$2.00 additional shipping.

We also stock Hard-to-Find parts

CHIP CAPACITORS METALCLAD MICA CAPACITORS RF POWER TRANSISTORS \$209.20 MRF141G MRF151G \$186.80 MINI-CIRCUIT MIXERS \$ 6.50 \$ 7.95 SBL-1X ARCO TRIMMER CAPACITORS

Add \$ 2.00 for shipping and handling





121 Brown Street * Dayton, Ohio 45402 * (513) 220-9677 FAX (513) 429-3811



CIRCLE 99 ON READER SERVICE CARD

PACKET RADIO SOFTWARE

FOR COMMODORE 64 / 128 COMPUTERS

PACKET TNC INTERFACE PROGRAM (\$34.95)

TNCLINK-64/128 provides a menu-driven operating environment for Packet Radio operation of any TNC requiring external software. FAST Machine Language program is more than a terminal emulator. Features include:

- Computer data transfer rates of up to 1200 baud
- User defined split-screen size and colors
- Complete Disk and printer support
- Operating setups can be saved on disk
- Ten 256-character message buffers
- 8192 character receive and transmit buffers

PACKET NETWORK MAPPING PROGRAM (\$29.95)

PATHFINDER-64/128 monitors a Packet frequency and forms a table of all active paths between stations heard. Up to 128 calls are stored in a table which can be saved on disk. This allows you to quickly find the best paths to use for accessing stations. Features include:

- Find all stations and digipeaters available to you
- Find one or two digipeater paths between stations
- · Highlight stations used as digipeaters
- · Print lists of calls, paths, or digipeaters

PC VERSION NOW AVAILABLE

Terms: To order send check or Money Order. Money back guarantee. Mass. residents add 5% sales tax. Add \$2.50 shipping per order.

> ZELTWANGER ELECTRONICS P.O. BOX 4995 NATICK, MA 01760

> > **CIRCLE 351 ON READER SERVICE CARD**

ASSOCIATED RADIO

8012 CONSER BOX 4327 **OVERLAND PARK, KANSAS 66204**









WE'LL BUY YOUR EXTRA RIG





STATIONS-ESTATES ETC. Call 913/381-5900 FAX 913 648 3020

SEND \$2 FOR CATALOG AND WHOLESALE LIST



73 Review by Tom Guntzel KEØKB

Aries-1

Deluxe RTTY logging program.

Ashton ITC PO Box 1067 Vestal NY 13851 PH: (607) 748-9028 Price Class: \$90

onsider me an ardent RTTY enthusiast. Having recently upgraded my computer equipment to a PC compatible and my TU to a PK-232, I was anxious to find a software package that would take full advantage of both.

Searching the ads of various publications led me to a program called Aries-1. The ad touted the software's ability to insert the time and date (from the computer) and the frequency and mode (from the transceiver if properly interfaced) into a real time logging program. It would also operate in a special contest mode which would automatically check for dupes as well as allow for abbreviated log entries. All this while supporting all the operating functions of a PK-232 or KAM. Additionally, the program would allow the user to enter data into the logger and control all functions with a mouse as well as with the keyboard. The Aries package had the features I was looking for, and it quickly became a new addition to my software library.

Quick Startup

After a quick look at the well-written manual, I had the software up and running. I found that modes could be quickly changed with a function key or mouse click and that the default values built into the program were adequate for normal operation (they can be changed with the addition of a special file on the program disk). While not spending a lot of time in the CW, AMTOR, or packet modes, I did verify that they operate as expected. Checking into a local packet BBS was as easy as a mouse click away. Aries shines brightly on the RTTY bands and has all the features necessary to make operation simple and enjoyable.

Using the Program

The top few lines of the screen contain the fields that can be filled in when using the logging program. The data can be entered from the keyboard or the mouse. As soon as a station's call is entered into the ID field, a check is made of the log for a similar entry. If a match is found the information from the most recent matching entry is put onto the screen. This process takes only a few seconds because the complete log base is in memory at all times. As the QSO progresses all fields in the logger can be filled in and, when ready, a single command writes the log information to disk.

While in the normal mode, writing the log data to disk erases all the data fields, preparing the logger for the next entry. In the contest mode, the logger behaves differently. Fields that would not normally change (mode, band, power, RST, etc.) are not erased after being written to disk. This makes contest logging an easy task.

The use of a mouse shortens the number of keystrokes required to fill in the fields in the logger. In fact, it's possible to have a complete QSO or contest exchange, depending on how your buffers are loaded, without having to type in any information. If you point the mouse cursor to the field that you want data entered into, and then click the mouse after that data has been received and is on your screen, the data

"(With a mouse), it's possible to have a complete QSO or contest exchange . . . without having to type in any information."

automatically goes into the log. As soon as a call is entered into the ID field, a dupe check is initiated. The call is also put into the call exchange buffer. This way, when the F4 key is pushed, the station you are working and your call are automatically sent. The ability to use a mouse is an important and unique feature of the Aries-1 software. It makes contest operating a real ease and day-to-day operation a snap.

Practice Makes Perfect

The technique needed to click the mouse at the right time to get the data you want entered into the logger takes a little practice. The mouse must be clicked after the data you want to enter is on the screen and a space has occurred, but before the next space occurs. In other words, when the mouse is clicked, the most recent letters between spaces are entered into the field you have selected.

Another useful function in the Aries-1 is what the authors call "replaceable string parameters." Using them lets you customize your stored buffers in a way that would make them seem as if you are entering them from the keyboard. For instance, one of the replaceable parameters is for the "Name" field in the logger. If you have a buffer stored that has the control code for "Name" in the proper

place and you have entered a name in that field of the log, when that buffer is transmitted, the name is inserted in the proper place.

The log entry number is also a replaceable string parameter. During a contest you can have an automatically incrementing QSO number both for your log functions and to transmit as part of your exchange.

Log Management

The software also operates in a manual mode allowing you to use it as a logger alone. This feature enables you to use the package as your station logger regardless of the mode you are operating. Previously mentioned fields are supported in the manual mode. Additionally, the remainder of the screen becomes a scratch pad-anything typed will appear on the screen, a handy feature for CW QSOs.

The versatility of the log management module is hard to equal in other on-line logging programs. You can search the logs and create new logs with the results. You can change or delete records, and print logs in long or short form. These are just a few of the program's features. The log management section is also capable of creating outputs that are dBASE III compatible.

The original version of Aries that I received had a few faults in both the software and the manual. Most of those have since been corrected. Remaining shortcomings are the absence of a QSO buffer (one is promised in an upcoming version) and the inability of the contest logger to do any type of scorekeeping.

My station equipment consists of a Leading Edge D2 computer with a monochrome monitor, and an ICOM 751A which is not interfaced to the computer. Thus, I'm not able to comment on the appearance of the screen in color nor the part of the software that imports data from the radio. Ashton is currently working on expanding that portion of the software to include more control of the radio and additional memories.

Ashton's president is Tom Ashton NY2I. I have spoken with him several times and he is very interested on feedback concerning his product. He continues to update his software. Revisions are free during the first ninety days, and available at reduced rates thereafter.

During a recent RTTY contest I used this software to make and log over 300 QSOs. It performed flawlessly, is easy to use and lives up to its advertising claims 100 percent. It has been a welcome addition to my software collection.

10 METER DX IS HOT!

AND YOU CAN WORK IT WITH THE NEW RANGER AR 3500



- Compact Mobile Transceiver
- Microprocessor Controlled Design
- All Mode SSB/CW/AM/FM
- Effective Noise Blanker
- Five Selectable Memory Channels
- · Programmable Band Scan
- Large Six Digit Frequency Readout
- Split Frequency Repeater Operation
- Dynamic Mic & Power Cable
- · Mic with Frequency Scanning Buttons (optional)
- Limited 1 Year Factory Warranty by Clear Channel Inc. Issaguah, WA

SPECIFICATIONS

Frequency Range: 28.0000-29.9999 MHz in 100 Hz steps

Sens.: SSB/CW .15 µV, FM/AM .3 µV Power: SSB 25W PEP, 30W, CW, 8W FM/AM

Input: 12.5 V, 6A DC

Dimensions: 2.4"×7.7"×11" Wt: 3 Lbs.

We made a special purchase of these fine transceivers and thus able to offer them at a very attractive price

Our Regular Price \$369.95 Special! \$299.95

AVAILABLE OPTIONS

100 Watt model(call for	details)
Mic w/ Freq. Scan. Buttons *	
SP-1 Speech Processor*	30.00
CW Auto break-in & pwr control*	30.00
Service Manual AR3300/AR3500	
3 Element Beam, 26-30 MHz	
Penetrator Mobile Ant	
Antron A-99 Vertical Base Ant	
RS7A Pwr Supply for 30W Ranger	
RS35A Pwr Supply for 100W Ranger	.142.95

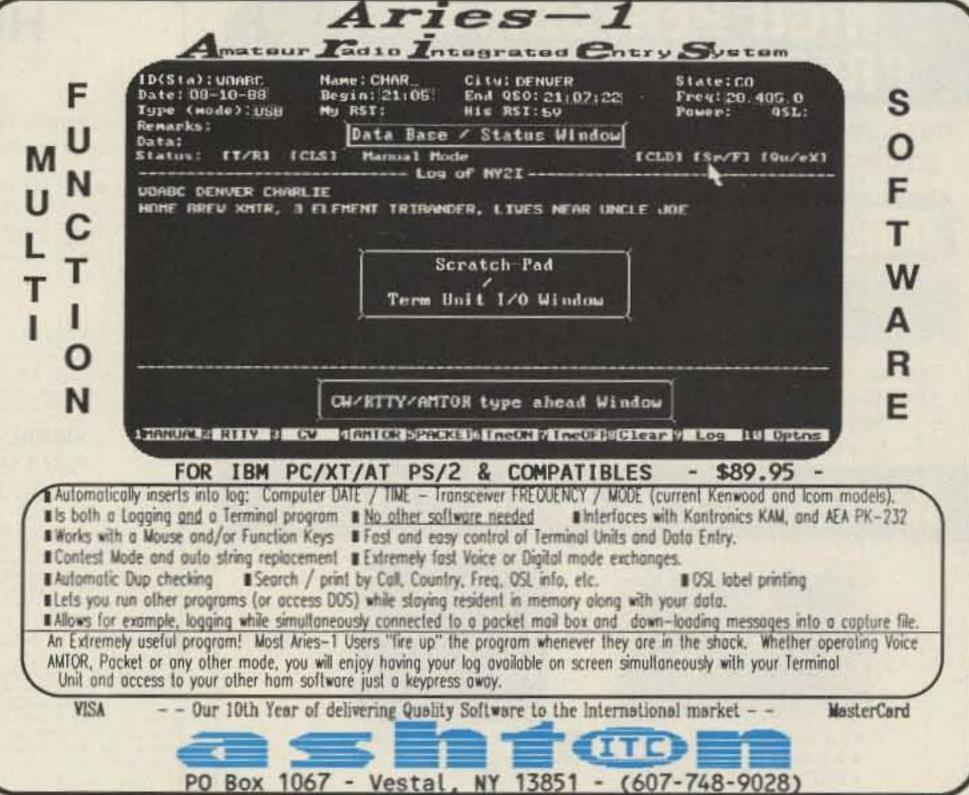
"sale price with radio purchase only

Offer limited to available stock Send a SASE for detailed brochure

Quantity Pricing Available Foreign Orders Accepted Orders received by 1 PM PST shipped UPS same day. Next day UPS delivery available COD / VISA / MC No extra charge for C.O.D. or VISA Mastercard Orders ORDER DESK ONLY - NO TECHNICAL (800) 854-1927

ORDER LINE and/or TECH HELP (619) 744-0700 FAX (619) 744-1943





CIRCLE 338 ON READER SERVICE CARD

EVERY ISSUE of 73 on microfiche!

The entire run of 73 from October, 1960 through last year is available.

You can have access to the treasures of 73 without several hundred pounds of bulky back issues. Our 24x fiche have 98 pages each and will fit in a card file on your desk.

We offer a battery operated hand held viewer for \$75, and a desk model for \$200. Libraries have these readers.

The collection of over 600 microfiche, is available as an entire set, (no partial sets) for \$180 plus \$5 for shipping (USA). Annual updates available for \$10.

Your full satisfaction is guaranteed or your money back. Visa/MC accepted.

BUCKMASTER PUBLISHING

"Whitehall" Route 3, Route 56 Mineral, Virginia 23117

> 703-894-5777 800-282-5628

CIRCLE 365 ON READER SERVICE CARD Multiband QRV Dipole/V/Sloper

Ready to Use Fastest Install Coax Feed 2500 V Insul

Tough Flexible Kink-Proof

Full Legal Power No Lossy Traps Low Noise Never Corrodes

QRV- \$49.95 51 ft. long Includes 52 page Tech Manual.


QRV- \$59.95 Add \$5 Post & Handling.

Infopack \$1 by 1st class mail. Box 50062-S. Provo, UT 84605

Antennas West **= (801)** 373-8425

CIRCLE 89 ON READER SERVICE CARD

DOWN EAST MICROWAVE



MICROWAVE ANTENNAS AND EQUIPMENT

 Loop Yagis * Power Dividers * Linear Amplifiers * Complete Arrays . Microwave Transverters . GaAsFET Preamps TROPO • EME • Weak Signal • OSCAR • 902 • 1269 • 1296 2304 • 2400 • 3456 M Hz

2345LY 45el loop Yagi 1296MHz 1345LY 45el loop Yaqi 2304MHz 3333LY 33el loop Yagi 902MHz 18.5dBl Above antennas assembled and tested. Kits available

MICROWAVE LINEAR AMPLIPHIERS SSB · ATV · REPEATER · OSCAR

2316 PA 1W in 18W out 1240-1300MHz 13.8V 10W in 35W out 1240-1300MHz 13.8V 1W in 20W out 900-930MHz 3335PA 10W in 40W out 900-930MHz 23 LNA Preamp 0.7dB N.F. 1296MHz \$80 33 LNA Preamp 0.9dB N.F. 902MHz \$80

Add \$5 for shipping - UPS/48

LMW 1296 and 2304MHz Transverter kits in stock



Write For FREE Catalog DOWN EAST MICROWAVE BIII Olson, W3HQT Box 2310 RR1, Troy, ME 04987 U.S.A.

(207) 948-3741



Subscription **Problems?**

Change of Address?

Our new toll-free number is:

1-800-525-0643

Colorado/Foreign Subscribers:

1-303-447-9330

HIGH PERFORMANCE PRESELECTOR-PREAMP

The solution to most interference, intermod, and desense problems in AMATEUR and COMMERCIAL systems.



±600 Khz@144 Mhz: -28dB

±1.6 Mhz@220 Mhz: -40dB

±5 Mhz@450 Mhz: -50dB

Typical rejection:

Request our free catalog.

· 40 to 1000 Mhz - tuned to your frequency

5 large helical resonators

· Low noise - High overload resistance • 8 dB gain - ultimate rejection > 80 dB

. 10 to 15 volts DC operation


Size - 1.6 x 2.6 x 4.75" exc. connectors

FANTASTIC REJECTION!

Price - CALL bipolar w/RCA jacks Connector options: BCN \$5, UHF \$6, N \$10

SUPER HOT! GaAs Fet option \$20

AUTOMATIC IDENTIFIERS





ID-2

For transceivers and repeaters - AMATEUR and COMMERCIAL

Automatic operation - adjustable speed and amplitude

Small size - easy installation - 7 to 15 volts DC

· 8 selectable, reprogrammable messages - each up to 2 min. long

· Wired, tested, and programmed with your message(s)

Model ID-1 - \$54.95 Model ID-2 w/2 to 10 minute timer - \$79.95

We offer a complete line of transmitter and receiver strips and synthesizers for amateur and commercial use.

GLB ELECTRONICS, INC.

151 Commerce Pkwy., Buffalo, NY 14224 716-675-6740 9 to 4

CIRCLE 17 ON READER SERVICE CARD

Mastercard and VISA welcome

HEAR MORE DX!

APARTMENT ANTENNAS

MOUNT WITH SUCTION CUPS!

The VAK-TENNA line of antenna's are ideal for apartment dwellers and travellers. They mount on glass with two powerful suction cups and hold firm for months!

VAK-TENNA \$29.95


For 2mtr & 220 or VHF+UHF Scanners

Collapsible dipole is rated to 50 watts. Complete with 15' of coas and choice of BNC, PL250 and other connectors. Telescoping sections extend to 70" and collapse to 12"



SUPER VAK-TENNA \$149.95

For shortwave and scanner reception (not for transmitting). Receives 0.5-800MHz with an internal 14th amplifier. Powered by HIVAC (DC and must mount versions available.) Antenna, power unit, 15' cable supplied. Female BNC connector provided for connection to your receiver



Contact up to three receivers to one antenna

without loss of signal 0.5-800MHz with 22db or

better isolation. 115VAC powered (DC avail) BNC-\$69.95, UHF/SO239- \$74.95, N - \$89.95

ULTIMATE MOBILE SPEAKER MOUNTS WITH SUCTION CUPS!

This handy speaker mounts on your windshield and

allows your rig to overcome road noise. Compact 4.5" x 3.25" and made of rugged black ABS with a quality speaker Reception is greatly improved

Mini plug version \$29.95. SUB-Mini plug \$34.95

TAPE SAVER

WHEN ORDERING Please add:

\$4 conterminate USA shipping/handling

SATISFACTION GUARANTEED

Order any product (except software) from EP1

and if not estimied return it within 15 days for

\$7 AK,Hl,Canada shipping/handling

NY address add sales tax.

SIGNAL INTENSIFIERS

RECEIVER PREAMPLIFIERS

Assure the best possible reception with a SIGNAL INTENSIFIERS. We have MANY MODELS available, including the following RFP-40

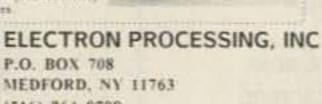
[BNC,PL259] \$59.95 ("N", TNC) \$74.95 1-1300MHa with 15 db gain and 2.9db noise figure. Powered by 115VAC (12VDC avail+\$4) For receive use only

RFTR-SSB

Internal RF bypass relay allows this SIGNAL INTENSIFIER to operate in the antenna lead of your transceiver. Designed to cover 20-50MHz with 13db gain and 2.9db of Transmitter power rating 1-50 watt. IDEAL FOR CB and 10mtr!

NEW! RFTR-M \$50.05

Marine mere can now benefit from SIGNAL INTENSIFICA-TION! The RFTR-M improves reception of VHF (150-100MHz) marine transcrivers



(516) 764-9798

SEND FOR MORE DETAILS!

a full refund (less shipping/handling)



MANY MORE PRODUCTS! US MADE!

CIRCLE 291 ON READER SERVICE CARD

Rob, WA3QLS

SEE US AT DAYTON

Delaware Amateur Si

Paul, WA3QPX

AEA • ALINCO • AMERITRON • CUSHCRAFT • ICOM

KANTRONICS
 KENWOOD
 MFJ
 MOSLEY
 SANTEC

TELEX HY-GAIN • TENTEC • YAESU • AND MORE!

71 Meadow Road, New Castle, Del. 19720

Factory Authorized Dealer!

9-5 Daily, 9-8 Friday, 9-3 Saturday

)-441-7008 Large Inventory, Daily UPS Service

> **New Equipment Order & Pricing** 302-328-7728 SERVICE, USED GEAR INFO

Prices are subject to change without notice or obligation. Products are not sold for evaluation.



Katherine, KA3IYO






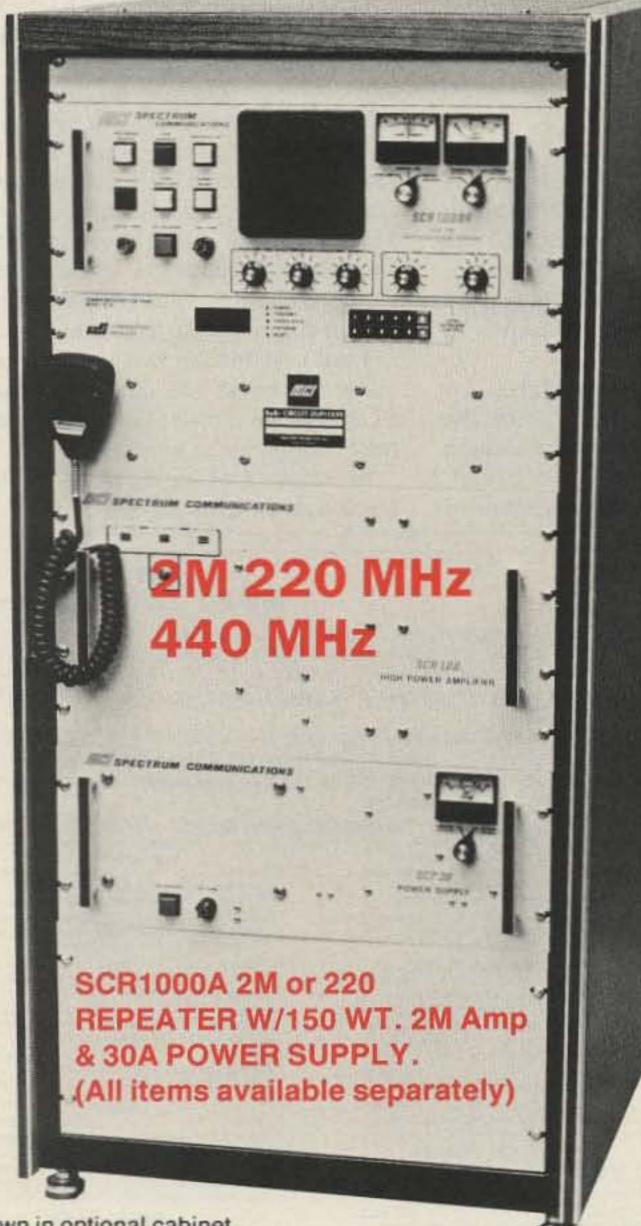
NO Sales Tax in Delaware! one mile off I-95

Please send all reader inquiries directly.

For the Finest in Repeaters, Go with the Leader—



Basic SCR77



Shown in optional cabinet.

Call or write today for details and prices! Get your order in A.S.A.P.!

Sold Factory Direct or through Export Sales Reps. only.

SPECTRUM

We've got the greatest design/performance "Know-how"—15 years in the business—with constant improvements in our Repeaters & Link Units!

For that new Machine—Spectrum now makes 3 lines of Repeaters—the world famous Deluxe SCR1000A, the Low Cost line of SCR77s, and the new State of the Art Microprocessor Controlled SCR7000X Line of Repeaters which will be out very soon.

The SCR77 Repeaters maintain the quality of design, components and construction which have made Spectrum gear famous throughout the world for years. However, all of the "bells & whistles" have been eliminated—at a large cost savings to you! The SCR77 is a real "workhorse" basic machine designed for those who want excellent, super-reliable performance year after year—but no frills!

Of course, if you do want a Full Featured/ Super Deluxe Repeater with Full panel metering and controls, and a complete list of 'built-in' options, then you want our SCR1000A or the SCR7000X.

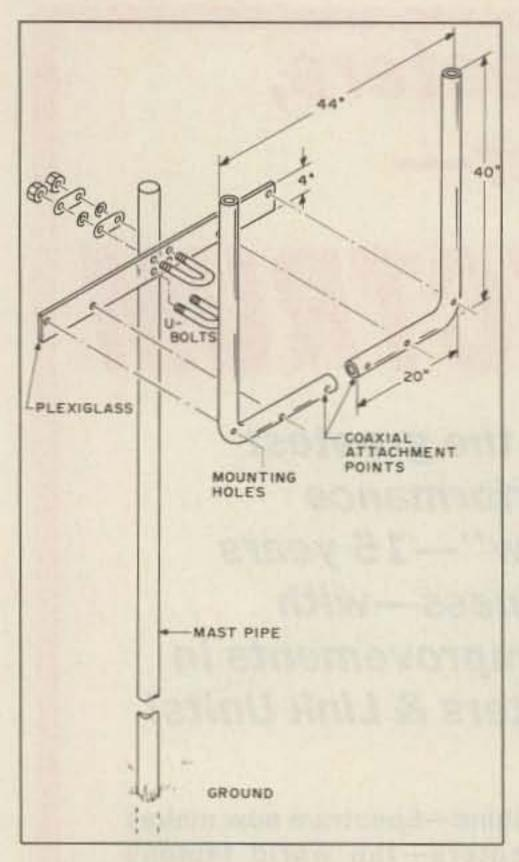
All three available with: Autopatch/Reverse Patch/Landline Control; TouchTone Control of various repeater functions; 'PL'; "Emergency Pwr./ID"; Tone & Timer Units; Sharp RX Filters; Power Amps; etc.

See us at Dayton Booth #320—321

Complete Line of VHF/UHF Rcvr. & Xmtr. Boards & Assys. also available. Plus ID, COR, DTMF Control Bds., Antennas, Duplexers, Cabinets, etc. Inquire.



FAX: (215) 631-5017



Assembly of the 2-meter "Sling-shot" antenna.

would like to be able to say that I ran a ream of calculations through my IBM PC to arrive at the design for this antenna, but I cannot. I used an abacus.

Slingshot for Two

Big 2-meter signal for under \$5.

by David Younker KA80GD

Actually, I was considering building an expanded quad loop-two wavelengths long but open at the top center. My friend and coworker Henry Higgins (an SWLer) suggested, however, that by reducing each element for 34-wave, I could do without the matching network.

He was right. The radiation pattern changes, however, from bi-directional broadside to the loop to bi-directional in the plane of the vertical elements.

Construction Procedure

(HF&VHF)

To build the two meter version, obtain a length of electrical conduit ten feet long. Cut the conduit in half and bend each length into the shape of an"L" with 20 inches on the short side and 40 inches on the long side. Have a person from the hardware store do the bending for you, or you may end up with collapsed bends, as I did.

Drill mounting holes as diagrammed, or work out your own arrangement. I bolted the antenna to a piece of Plexiglas™, but a length of painted wood will serve as well. Next, attach the antenna to the mast with a pair of muffler clamps. Then, attach the coax and operate.

Results

SWR on the sling-shot, untrimmed, is 1.5:1 across the top two MHz of the band. I get reliable coverage over a forty mile radius of the home base. Limited experimentation with a six meter version with KD8FW on the receiving end some sixty miles away gave better results than my two element beam at thirty feet (for operation on 2m).

With both the six and two meter versions, the horizontal section was a half wave or more above ground level. I have not tried any other elevations and will not until I put up the 15/10 meter job that I have planned for the summer. Fifteen meters would appear to be the upper limit for this design-after fifteen the dimensions begin to get unwieldy.

Total cost for the two meter version was under five bucks-\$3.60 for the conduit and \$1.30 for the muffler clamps. I already had the Plexiglas in the junk box.

My thanks for Charles Woods for his assistance with the diagram.

UNADILLA ANTENNA (508) 475-7831 9am-5pm EST-(508) 474-8949 24HR FAX THE BIG SIGNAL W2DU

For over 20 years, preferred by Amatuer, Commercial and Military Operators. Assembled with all stainless steel hardware and built-in lightning arrester minimizes your TVI, maximizes your power.

Amateur Antenna Baluns

Transformer Baluns For medium power (1000 watts RF minimum) and broadband operation 3-40 MHz.

W2AU 1:1 50/50 or 75/75Ω Dipoles, V's Beams, Quads

(1:1 & 4:1)

W2AU 4:1 200/50 or 300/75Ω Hi-Impedance Antennas (ie:Folded Dipoles)

Non-Transformer Baluns

W2DU-HF 1.8-30 MHz 3000-9000W 1500-5000W

W2DU-VHF 30-300 MHz w/1:1 SWR 2000-4000W w/2:1 SWR 1200-2400W

Contact Your Local Ham Dealer Today!!!

Call or write direct for our informational brouchure on

our other fine products

Traps-Antenna Kits-Filters-Center Insulators-ENDsulators**-Coaxial Relays All products come with a 30 Day Warranty

-NOTICE-

We are the NEW manufacturers of the original JAMES MILLEN™ Products

(508) 475-7831 9am-5pm EST



FREE IBM-PC™ Software Catalog

INTERCON is celebrating the beginning of our 3rd year in business THANKS to YOU. Through May, IDS will include a FREE beautiful reusable hard-carrying case with all orders for 3 or more disks. It protects your disks in the mail, your briefcase or anywhere. And we will give you 1 for every 6 disks you order. HAPPY BIRTHDAY from INTERCONI

HAM Software SPECIAL!! Full-length catalog with 100's of TESTED, TESTED, and TESTED programs for "finicky," hard-to-please HAMs and E.E.'s is FREE. Just send your Name and Address. (\$1 for postage appreciated but not required.) Or: Order from the Sample List below:

Only \$3.95 per Disk Unless Other	erwise Noted Only \$3.95 per Disk
COMMUNICATIONS (PC) PROCOMM (2 Disk Set) (Disk #200) Simply put, PROCOMM is the best! A MUST (\$7.90) for terminal and HAM Packet Radio operators	HAM and OTHER RADIO BANDAID (CGA) (Disk #950) Lists Beacons, Logging program, C.W. practice, MUF prediction & Beam Headings! Only UR freqs!
COMMUNICATIONS DIAGNOSTICS (Disk #3110) Test and change COM1/COM2 serial port parameters EASILY Even test and-to-end.	PC-HAM #3 (Basic) (Disk #955) Computer Formulas, database for WAS, DXCC, QSO, & QSL log. Satellite data: Sweepstakes model!
COMPUTER UTILITY COMPUTER ANALYZER (Disk #3100) Benchmarks your "real" system environment,	PC-HAM #4 (Basic; CGA) (Disk #960) 7 super progs: 3 antenna designers (HF to VHF); Bearings/Distance to DX Prefixes; RTTY; more
COLOR (CGA) EMULATOR (Disk #3101) A lifesaver for monochrome monitor owners who	PC-HAM #5 (CGA) (Disk #966) 2 programs: FREQLIST has "special" freqs LF-VHF; IBM-PC control BOTH Kenwood TS-440 & TS-711.
want to run color (CGA) software. Great! CP/M EMULATORS (Disk #3125) Run CP/M programs (incl. Z80MU) on your PC.	M.U.F. 1.0 (CGA) (Disk #975) The BEST HF propagation utility IDS has seen! ACCURATE beam headings. Great graphics. A "MUST."
PC PROFESSOR—BASIC TUTORIAL (Disk #3525) Outstanding, nice color, easy and funt Learn to program, debug, and comprehend BASIC tast!	TIME OUT TICKLER (CGA) (Disk #700) Reminds you of tomorrow's sked, next month's contest.
CALENDAR DRAW (CGA) (Disk #660) Create 8x11" paper monthly calendars with nice art in seconds! Remember HAMFESTS, skeds, etc.	and next year's hamfest. WHEN you want! TIME CLOCK #1 (CGA) (Disk #710) Detailed (EGA) world or USA map. Shades nightime areas. Great for HAMSI Also 10 other PC clocks.
CAR SIGNS (Disk #665) Make those yellow i shaped signs "Baby (HAM) Inside," "W3NB," etc. Make unique QSLs, tool	MISCELLANEOUS FILE EXPRESS (2 Disk Set) (Disk #400) Database program Make QSO/QSt, fields, search on (\$7.90)
DIGITIZED PICTURES (CGA) (Disk #680) Convert " MAC" graphics to DOS formet, Includes many pictures (Space Shuttle, Mickey Mouse, etc.). Great for ATV/SSTV use or just print them.	ANY into Print OSLs, WAS/DXCC lists, Check here for IDS "HAM-ALL Macro" (FREE wiset) (FREE)
PC PICTURE GRAPHICS (CGA) (Disk #650) Hundreds of pre-drawn artwork for your ATV/SSTV camera/printer. Easy callsign placards, etc.	FORMS (Disk #375) Make QSL's, Awards, Certificates, etc. Great for professional looking business forms, too.
COMPUTER ASSISTED DESIGN (Drafting) PC KEY-DRAW3 (CGA) (Disk #615) Simple & funt Draws precision drafting symbols, fonts, sine waves, etc. No mouse reg'd. 1st rate.	GREAT UTILITIES #1 (CGA) (Disk #3000) 11 great ones: BOMBSQUAD, FLUSHOT anti-viruses; INSULTer generates up to 22 million insults: 75m SSB and 2m FM will never be the same More
CALCPLUS (CGA) (Disk #1500) Ur PC becomes a graphics SCIENTIFIC CALCULA- TOR, runs RPN, plot results on screen or printer!	AMTAX88 (Disk # 560) Easily the BEST personal income tax preparation program we've seen. Who needs "H & R"? Write off that PC (etc) BEFORE APRIL 15th ARRIVES!
Mail to: INTERCON Data Systems, P.O. Box	Diaka
NAME:	
STREET:	S&H \$ 3.50
CITY.	CT 7ID Total 6



MARK YOUR CALENDARS RIGHT NOW FOR OUR 10th ANNUAL

FAROUT A.R.C. HOSPITALITY BLITZ

THE PARTY THAT'S GOT THE OTHERS BEAT

*COMPLIMENTARY REFRESHMENTS

- * SNACKS
- * MUSIC
- * GOOD TIMES
- * GREAT!! PEOPLE
- * PLUS MANY OTHER EXCITING ACTIVITIES

FRIDAY APRIL 28th 8:00 P.M. TILL 12 MIDNIGHT
"KNIGHTS OF COLUMBUS PARTY DOWN ROOM" 267 BAINBRIDGE STREET
DAYTON, OHIO
JUST THREE BLOCKS EAST OF "STOUFFERS HOTEL"

FOR MORE INFORMATION, PLEASE DROP US A LINE AT:

FAROUT A.R.C. C/O BLITZ CHAIRMAN P.O. BOX 9181 DAYTON, OHIO 45409-9181

(IF YOU DESIRE A QUICK RESPONSE, PLEASE INCLUDE YOUR HOME TELEPHONE NUMBER; WE'LL CALL YOU COLLECT!)

WHILE IN DAYTON FOR OUR BLITZ!
YOU MAY WANT TO TAKE IN THE "DAYTON HAMVENTION"
TAKING PLACE AT HARA ARENA

FM Split for the Uniden HR2510

Modify this rig for easy 10m repeater operation!

by Richard Thomas WB9WDH and Thomas Dick WA9QDZ

In addition to surplus CBs that are easily modified for ten meter operation, there are many new quality inexpensive ten meter FM radios now on the market. One of the best examples of these new rigs is Uniden's President Model radio. It operates in AM, SSB, FM, and CW modes. It sells for about one third the cost of a regular ham-band transceiver. Its one notable drawback, however, is that its FM operation is not designed for the split frequency operation necessary for repeater operation. This article shows you how to modify the Uniden for easy split frequency operation.

Circuit Workings

Uniden opted to use one filter for receive and transmit, using switching diodes to go from one state to the other. Receive is turned on in all modes except FM with the diode D105. In the transmit mode, D105 is turned off and diodes D106, D120, and D109 are biased on, effectively isolating the filter (FT102) from the receive circuit and using it to filter SSB and AM transmit audio. In FM operation, no audio is passed through this filter. All this action takes place on the main board of the Uniden.

On the original model, modulation is done in the VCO on the microprocessor board. D1 and D2 of the new bypass filter that




Photo A. Installation of the bypass section of the mod on the main board of the Uniden.

we use (Figure 1) turn on through radio parts R11, R18 and R13. RF flows through D1, C1, and D2 around the filter. DC passes through R1 and R2 of the bypass network to an 8 volt transmit source via the beep switch. The 10.6975 MHz frequency is passed through to the transmit mixer




Photo B. Installation of the crystal and the relay. This is at the front of the Uniden, the left side as you face the rig.

to derive the operating frequency.

In order to get the offset for repeater operation, we chose to change back and forth between the regular crystal at X101 (10.6975 MHz) and the new one (10.7975 MHz). The crystal shift is done with relay K1 and X101A (10.6975 MHz) and X101B (10.7975 MHz). X101B is 100 kHz higher, so when it is mixed in the transmit mixer, the difference in output is 100 kHz lower than the original crystal at the operating frequency. The K1 relay power is taken from the FM mode switch wire (brown wire) so that the relay is turned off in all modes except FM. This allows the relay to be energized when the beep switch is in the IN position, making offset operation possible. Take note that the beep switch must be in the OUT position for operation on SSB and AM. The our position also shuts off the offset crystal X101B for simplex operation on FM. The beep feature will be eliminated.

Before you try to modify the Uniden President, make sure it transmits and receives on the same frequency. This is called tracking. You can check for this problem on the air but be sure the RIT knob is absolutely vertical. If it does not transmit and receive on the same frequency, return it to Uniden for repair before making any modifications.

It takes very little to make the necessary changes: one crystal for 10.797.5 MHz, one subminiature DPDT DIP relay from Radio Shack (part #275-213A), and several resistors and ceramic capacitors. Total cost for all items should run less than \$20. For another \$15.75 plus postage you can get a service manual (part #SMHR2510) from Uniden (Sales Dept., 9319 Castelgate Dr., Indiana-

polis IN 46256). Let's take this modification step by step.

Dramatis Personae

First, order a crystal for 10.7975 MHz fitting the characteristics of a crystal for the Cybernet board (holder HC 18, PT#/OF = RMF-9, R.T. Tol. = 50 CL PF + 30 RS = 20). You can order the crystal from Crystek Corporation (PO Box 06135, Ft Myers FL 33906, PH: 800-237-3061.) While you are waiting, go to Radio Shack and get one relay (Radio Shack part #275-213A) plus any of the other parts you don't have around the ham shack (see Figure 1).

Build The Bypass

When the crystal comes you are ready to go to work. Disconnect the power cord from the rig. Remove the top and bottom covers by taking out the screws. Be sure that you don't have anything around the work area that could short out against components in the chassis. Build the bypass network as found in Figure 1 between D106 and D120 near FT102 (see Photo A). Make the leads between components as short as possible. Attach one wire about 8" long to the junction of R1/R2/C1. Connect the power cord and turn the radio on. Try to receive and transmit on SSB. If you wired everything correctly the radio should work. If it doesn't, don't proceed until you have cleared up the mistake.

Beep Switch Mod

Turn the radio off and unplug the power cord. We are going to modify the beep switch at this time. Locate the beep switch on the front panel of the radio. This will keep you properly oriented. Now remove the four




Photo C. Plug from the mode switch. The wire from pin 16 of the newly installed relay runs to the brown wire of this plug.

rews in the side of the face plate. This will low the face of the rig to fall away. Pull down as far as possible. Locate the back the beep switch (Figures 2 and 3) and olate all six landings of the switch by cutting e three trace runs with a sharp knife (see igure 3). Brighten the copper foil around e switch landings so that it will take solder. repare four pieces of wire ten inches long, referably in four different colors. Solder wire to each of four landings: B1, B2, C1, c2. Put the face of the rig back on. Insert ne screws. Reattach the power cord and turn ne rig on. The rig should still work on all nodes.

telay/Crystal Mod

Now turn off and disconnect the power ord again. Turn the rig upside down and ocate the VCO assembly, which hides the older leads for crystal X101. Remove the vires attached to VCO assembly. (Be sure to ote where they go so that you can put them pack.) Remove the whole VCO assembly and hen unsolder crystal X101.

Turn the radio over on the other side. Mount the Radio Shack relay against the netal sides of the cans for L116, L118, and _117 (Photo B) using double-sided tape with he pins of the relay pointing away from the poard and pins 1 and 16 facing toward the outside edge of board. Connect a wire from oin 13 of the relay to the empty hole of X101 that is farthest from the front of the rig. Connect a wire from pin 4 of the relay to the empty pin hole of X101 that is nearest to the front of the radio. Now replace the VCO assembly.

Next, connect a wire from pin 16 of relay to the brown wire of the plug from the mode switch. This plug is in the area of X101 in the left front corner of the main board (see Photo C). Connect a wire from C2 of the beep switch to pin 1 of the relay. Connect a wire from B2 of the beep switch to any good chassis ground. Connect a wire from B1 of the beep switch to resistor R93 on the side next to FT102 (Photo D). Connect wire C1 of the beep switch to the wire that is attached to the common junction of R1/R2/C1. Make the joined wires as short as possible and tape the solder connection carefully. Then solder the crystal removed from X101 to pins 11 and 6 of the relay. Solder the new crystal to relay pins 9 and 8, being careful not to

short out any of the leads to the case.

Mod Checkout

Attach the power cord and turn on the rig. Check the voltage on the relay to see that it turns on and off when the beep switch is depressed and out. Set the LED readout for 29.000 MHz of your Uniden. With the beep switch out and the radio in the FM mode, key the transmitter and read the transmit frequency with a counter. It should be within 1 kHz or less of what the LED readout on the radio shows. If it isn't, you have made a mistake. Go back and check your work carefully.

If the transmit frequency is not the same as that indicated by the readout (but within 1 kHz), adjust L117 to obtain the same frequency as that displayed by the LED readout. Put the ra-

dio in lower side band (LSB) mode. Set the RIT in the dead center position, i.e. the vertical or the 12 o'clock position. Generate a signal with a 100 kHz generator like that found in older analog ham receivers. Bring the radio close enough that the signal can be heard in your Uniden radio. Zero beat the Uniden radio with this signal using L118. It should take no more than one turn. Then change the rig to upper side band (USB) mode. Zero beat again using L116. This reestablishes receiver tracking.

That concludes the modification of the radio. Replace its covers. The beep switch must be out to transmit on AM or Side Band, and for FM simplex. The beep switch should be depressed when you want to transmit on the offset frequency characteristic of ten meter repeaters.

Postscript

We suggest one additional modification for

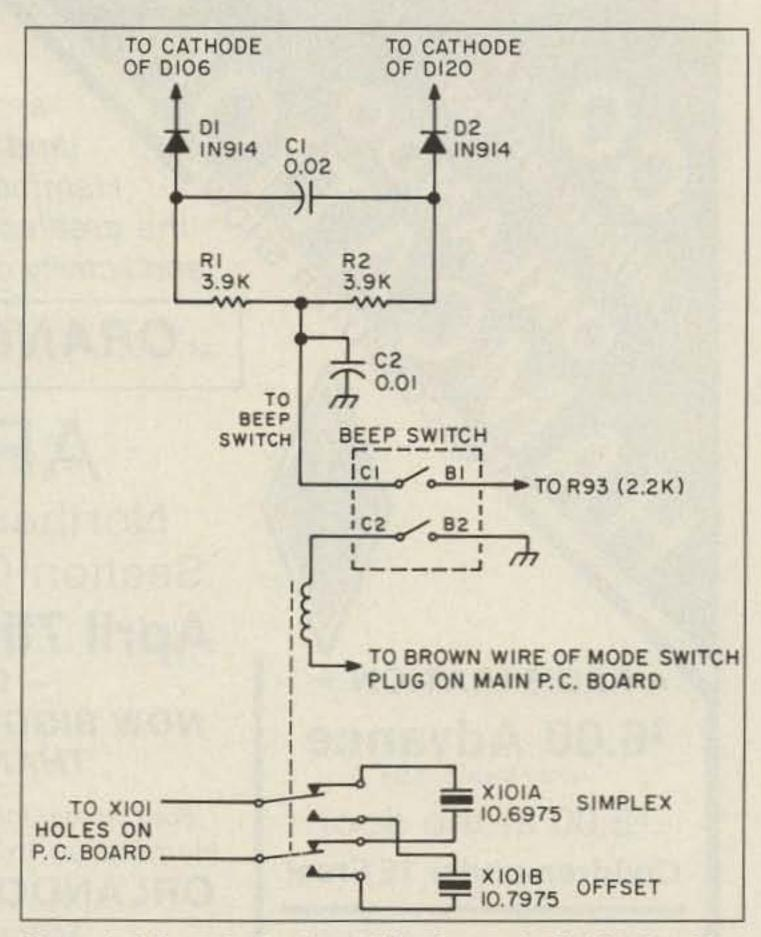


Figure 1. Schematic for the modification to the Uniden President 10m rig for easy repeater operation.

the operator who switches from one mode to another frequently and may forget to reset the beep switch. The installation of an additional relay identical to the one already used will help to reduce the chance of operator error for the true purist. It disables the bypass function when the mode switch is in any position other than FM. The relay coil for this new relay should be connected in parallel to the other relay coil that switches the X101 crystals. You can use either pair of normally open contacts of this relay. They should be connected in series with the power lead that runs from the bypass network to the beep switch. The mounting of this relay is not critical.

Here's hoping to satisfy all those 10 FM repeater users out there who wanted to buy this fine and inexpensive radio, but held off because there was no easy split operation on it. Now there is-

Enjoy! 73

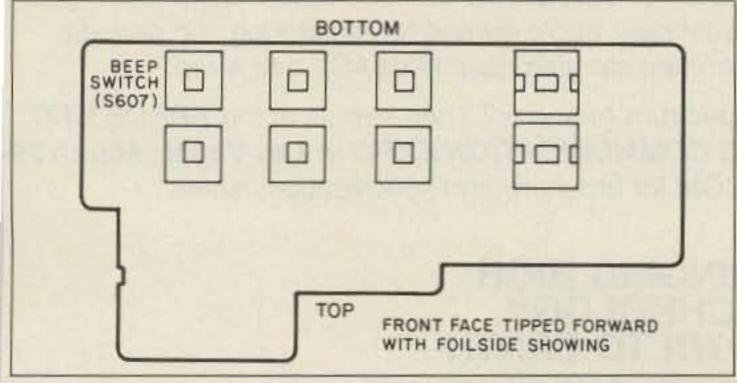


Figure 2. Board in the Uniden toward the front panel, on which the beep switch sits.

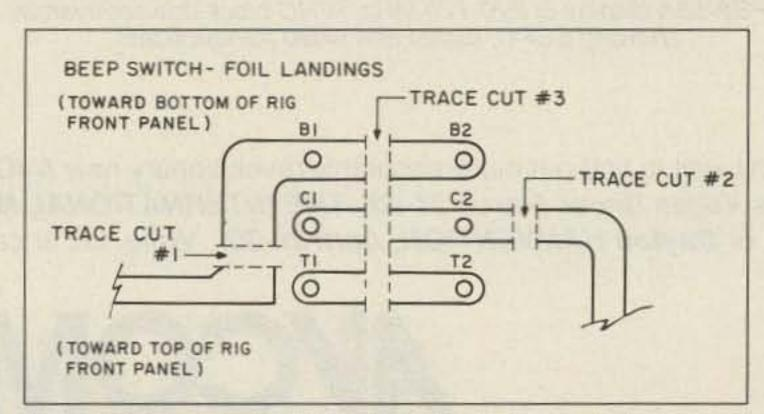


Figure 3. Close-up of the foil landings for the beep switch. You need to cut three traces to modify this switch to have it switch on and off the split feature.

next vacation around the south-land's most popular Hamfest, at the hub of the greatest entertainment and activity center in the east.

Hamcation only minutes away from Florida's main attractions!

- * Disney World * EPCOT Center
- ★ Sea World ★ Wet n' Wild ★ Water Mania ★ Boardwalk & Baseball
 - * Gatorland Zoo * Xanadu
 - * Church Street Station

at ORANGE COUNTY CIVIC CENTER

(at INTERSTATE 4, EXIT 29) ____

ARRL

Northern Florida Section Convention

April 7th, 8th, 9th

NOW BIGGER & BETTER THAN EVER!

- ★ 24 Hour RV Sites at nearby campground
- ★ Continuous Forums Saturday and Sunday
- * FCC EXAMS Sunday at 9:00 am

 *FREE Novice Exam all others \$4.00

Form 610 provided. Register for exams on Saturday. Bring credits and license.

(\$25.00 for all three days)
Commercial Exhibit Areas

For General Information & Tickets - Registrants and Exhibitors contact: Hamcation Information • P.O. Box 547811, Orlando, FL 32854

ORLANDO HAMCATION & COMPUTER SHOW


Sponsored by: Orlando Amateur Radio Club, Inc.

HAMCATION CHAIRMAN: Larry Gilbreath

General Information: (407) 657-9052 Commercial Information: (407) 898-1027

CIRCLE 96 ON READER SERVICE CARD

A New Spectrum Analyzer From AVCOM



* REGISTRATION *

\$6.00 Advance

(Until March 15th)

\$8.00 at the door

Children under 12 Free!

"C'mon down and enjoy

our Southern Hospitality"

PSA-65A display of 270-770 MHz TVRO block downconverter showing SCPC, digital and video transponders.

The newest in the line of rugged **spectrum analyzers** fro AVCOM offers amazing *performance* for only \$2,675.

AVCOM'S new **PSA-65A** is the first low cost general purpose portable spectrum analyzer that's loaded with features. It's small, battery operated, has a wide frequency coverage and is accurate - a *must* for every technician's bench. Great for field use too.

The PSA-65A covers frequencies thru 1000 MHz in one sweep with a sensitivity greater than -90 dBm at narrow spans. The PSA-65A is ideally suited for 2-way radio, cellular, cable, LAN, surveillance, educational, production and R&D work. Options include frequency extenders to enable the PSA-65A to be used at SATCOM and higher frequencies, audio demod for monitoring, log periodic antennas, carrying case (AVSAC), and more.

Can't wait to find out more about this revolutionary new AVCOM Spectrum Analyzer? Then see us at the SPACE/STTI Las Vegas Show, March 21-23, THE INTERNATIONAL MOBILE COMMUNICATION EXPO in Las Vegas, March 29-31, or Dayton HAMVENTION, April 28-30. Write, fax or call AVCOM for brochure and specifications sheet.

A COMBRINGING HIGH TECHNOLOGY DOWN TO EARTH

500 SOUTHLAKE BOULEVARD • RICHMOND, VIRGINIA 23236 • 804-794-2500 FAX: 804-794-8284, TLX: 701-545

RAMSEY ELECTRONICS

Quality Test Gear & Electronic Kits for Professionals and Hobbyists



THE COMMUNICATIONS \$249500 SERVICE MONITOR THAT WORKS HARDER FOR LESS.

Introducing COM-3... the new service monitor designed by service technicians for service technicians. It works harder for less...giving you advanced testing capabilities at a very affordable price. FEATURES . Direct entry keyboard with programmable memory · Audio & transmitter frequency counter · LED bar graph frequency/error deviation display . 0.1-10,000 uv output levels . High receive sensitivity, less than 5 µv • 100 KHz to 999.9995 MHz Continuous frequency coverage • Transmit protection, up to 100 watts • CTS tone encoder, 1 KHz and external modulation

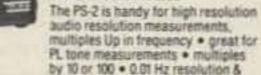


\$4995 AC adepter

PR-2 kit \$39.95



\$6995 wired PS-2 kit **\$49.95**





\$8995 wired includes

PS-10B 1.5 GHz PRESCALER

built-in signal preamp/conditioner

PR-2 COUNTER

The PR-2 is ideal for measuring weak

25 db gain . BNC connectors . great

signals from 10 to 1,000 MHz . flat

for sniffing RF . ideal receiver/TV

PREAMP

preamp . 3 db NF

PS-2 AUDIO

MULTIPLIER

Extends the range of your present counter to 1.5 GHz . 2 stage preamp . divide by 1000 circuitry . super sensitive (50 mV typical) • BNC connectors • 1,5 GHz in, 1,5 MHz out · drives any counter.

CT-70 7 DIGIT 525 MHz



\$139.95 MIRES INCLUDES

CT-50 8 DIGIT 600 MHz



\$189.95 MIRES INCLUDES

CT-90 9 DIGIT 600 MHz



\$169.95 WIRED INCLUDES CT-125 9 DIGIT 1.2 GHz



qual 1009

Our counters are full featured, from audio to UHF, with FET high.

fi	dance input, proper wave shaping circuitry and durable high ity epoxy glass, plated-thru PC Board construction. All units are manufactured in the USA.
C	CESSORIES FOR COUNTERS
	Telescopic whip antenna—BNC plug

FREQUENCY COUNTERS

over 10 years and is recognized for its lab quality products at break-

through prices. All of our counters carry a full one year warranty on parts and labor. We take great pride in being the largest manufac-turer of low cost counters in the entire USA. Compare specifications.

High impedance probe, light loading 16.95 Tilt bail for CT-70, 90 & 125 Nicad pack for CT-70, 90 & 125

MODEL	FREQ RANGE	SENSITIVITY	ACCURACY	DIGITS	RESOLUTION	PRICE
CT-70	20 Hz-550 MHz	< 50 my To 150 MHz	1 PPM	7	1 Hz. 10Hz, 100Hz	139.95
CT-90	10 Hz-600 MHz	< 10mv To 150 MHz < 150mv To 600 Mnz	1 PPM	9	0.1Hz, 10Hz, 100 Hz	169.95
CT-50	5 Hz-600 MHz	LESS THAN 25 mv	1 PPM	8	1Hz, 10Hz	189.95
CT-125	10 Hz-1.25 GHz	< 25mv @ 50 MHz < 15mv @ 500 MHz < 100mv @ 800 MHz	1 PPM	9	0.1Hz, 1Hz, 10Hz	189.95
CT-90 WITH GV-1 OPTION	10 Hz-600 MHz	< 10mv To 150 MHz < 150mv To 600 MHz	0.1 PPM	9	0.1Hz, 1Hz, 10Hz	229.90

MINI KITS—EASY TO ASSEMBLE—FUN TO USE

TONE DECODER

tone decoder on a single PC board. Features: 400-5000 Hz adjustable range via 20 turn pot, voltage regulation, 567 IC. Useful for touchtone burst detection, FSK, etc. Can also be used as a stable tone encoder. Runs on 5 to 12 volts.

\$5.95 Complete kit, TD-1

40 WATT 2 mtr PWRAMP

Simple Class C power amp features 8 times power gain 1 W in for 8 out, 2 W in for 15 out, 5 W in for 40 W out, Max output of 50 W, incredible value, complete with all parts, less case and T-R relay.

PA-1, 40 W pwr amp kit \$2 7.95

TR-1, RF sensed T-R relay kit 6.95

See music come alive! 3 different lights flicker with music. One light each for, high, mid-range and lows. Each individually adjustable and drives up to 300 W. runs on HOVAC

\$8.95 ML-1 Kit.

VOICE ACTIVATED SWITCH

COLOR ORGAN

Voice activated switch kit provides switched output with current capability up to 100 mA Can drive relays, lights. LED or even a tape recorder motor. Runs an 9 VDC.

VS-1 KIT \$6.95

Converts any TV to video monitor. Super stable, tunable over ch 4-6. Runs on 5-15V accepts std video signal. Best unit on the market! Complete kit. VD-1

A

LED BLINKY KIT

Alternately flashes 2 jumbo LEOs. Use for name badges, buttons, warning panel lights.

Runs on 3 to 15 volts.

\$2.95 BL-1 Kit.

UNIVERSAL TIMER Provides the basic parts and PC board required to provide a source of precision timing and pulse generation. Uses 555 timer IC and includes a range of parts for most timing needs. UT-5Kit \$5.95

WHISPER LIGHT

on 6-15 VDC

An interesting kit, small mike picks up sounds and converts them to light. The louder the sound, the brighter the light. Includes mike, controls up to 300 W, runs on 110 VAC

MAD BLASTER

Produces LOUD ear shat-

tering and attention get-

ting siren like sound. Can

supply up to 15 watts of

obnoxious audio Runs

MB-1Kit \$4.95

WL-1Kit \$6.95

WIRELESS MIKE



Transmits up to 300' to any FM broadcast radio. uses any type of mike. Runs on 3 to 9V Type FM-2 has added sensitive mike preamp stage.

FM-1Ka \$3.95 \$4.95 FM-2 Kit.

SIREN

Produces upward and downward wait. 5 W peak audio output, runs on 3-15 voits, uses 3-45 ohm speaker.

Complete kit, SM-3 \$2.95

SLEUTH

A super sensitive amplifier which will pick up a pin drop at 15 feet! Great for monitoring baby's room or as general purpose amplifier. Full 2W rms output, runs on 6 to 15 volts, uses 8-45 ohm speaker.

\$5.95 BN-9 Kit

60 Hz TIME BASE Runs on 5-15 VDC

TB-6Kit \$5.50 TB-6 Assy. \$9.95

MasterCard

Low current (25ma) 1 min/month accuracy



TELEPHONE TRANSMITTER

Low cost with professional performance. Features include; self phone line powered, tunable from 76 to 100 MHz. polarity antisensitive. compact size (" x 1 "). easily installs anywhere on the phone line or inside the instrument itself PB-1 KIT

TERMS: • satisfaction guaranteed • examine for 10 days; if

not pleased, return in original form for refund • add 6% for shipping and insurance to a maximum of \$10.00 • foreign add 15% for surface mail • COB add \$2.50 (COO in USA only) • orders under \$20.00 add \$1.50 • NY residents add 7% sales

tax • 90 days parts warranty on all kits • 1 year parts &

\$14.95

labor warranty on all wired units.



FM RECEIVER

For built-in applications or hobby experimentation. Full fledged superhetrodyne receiver. microvolt sensitivity. 10.7 MHz IF, Integrated Circuit detector, 50 mw audio amplifier, 9V external power source, operation on standard FM broadcast band as well as large portions on each side, compact (6" square), for bug detection or reception

FR-1 KIT \$14.95 FM MINI MIKE

A super high performance FM wireless mike kit! Transmits a stable signal up to 300 yards with exceptional audio quality by means of its built in efectret mike. Kit includes case, mike, on-off switch,

superinstructions. This is the finest unit available. FM-3Kit \$14.95 FM-3 Wired and Tested

antenna, battery and

NEW

MICROWAVE INTRUSION ALARM A real microwave

doppler sensor that will detect a human as far as 10 feet away. Operates on 1.3 GHz and is not affected by heat, light or vibrations. Drives up to 100 ma output, normally open or closed, runs on 12 VDC.

\$16.95 Kit. MD-3

NEW SPEECH SCRAMBLER

Communicate in total privacy over your telephone or radio. This scrambier kit features

full duplex operation using frequency inver-sion. Runs on a 9 volt battery. Both mike and line or speaker output/ inputs. Easy to connect to any radio-telephone use requires no direct. connection! Easy to build, uses IC DBM circuitry . Can also be used to descramble most com. scramblers.

Complete \$29.95 kit, SS-7 Case kit.

12.95 CSS-7

PHONE ORDERS CALL 16-586-3950

FAX 716-586-4754

RAMSEY ELECTRONICS, INC., 2575 Baird Rd., Penfield, N.Y. 14526

ALL NEW KITS



s89.95

PERSONAL SPEED

New low cost microwave doppler radar kit "clocks" cars. planes, boats, horses, bikes, baseballs, models, runners or virtually anything that moves. Operates at 2.6 GHz with over 1/4 mile range. LED digital readout displays speeds in miles per hour, kilometers per hour or feet per second! Earphone output permits listening to actual doppler shift. Uses two 1 lb coffee cans for antenna (not included) and runs on 12 VDC. Easy to build-all microwave circuitry is PC stripline. Kit includes deluxe ABS plastic case with speedy graphics for a professional look. A very useful and

RADIOS

40 & 80 METERS HAM RECEIVERS

Sensitive all mode, AM, CW, SSB receivers for 3.5—4.0 or 70—75 MHz. Direct conversion design using NE602 IC as featured in QST and ARRL handbooks. Less than 1 µv sensitivity, varactor diode tuned, 50 mw audio output. Runs on 9VDC, has RF gain control. This kit is very easy to build, lots of fun and educational-ideal for the beginner or the old pro. The optional matching case kit features a rugged ABS plastic case with screened graphics. Included are machined aluminum knobs for a well-finished professional look

kit HR-4

80 Meter receiver

\$24.95

\$12.95

QRP TRANSMITTER KITS, 40 & 80 METERS

Operate a mini ham shack. These little CW rigs are ideal mates to our 40 and 80 meter receivers. Features include smooth variable luming, one watt output and excellent keying characteristics. Runs on 12 VDC and is VSWR protected. See how far you can stretch your signal with one of these mini rigs. Optional ABS cases are available.

rig. QRP-80

AIRCRAFT RECEIVER KIT



Hear exciting aircraft communications -- picks up planes up to 100 miles away. Receives 110-136 MHz AM air band, varactor tuned superhet design with AGC, ceramic filter and adjustable squelch. Runs on 9V battery, 50 mw audio output, 1 µv sensitivity. Optional matching ABS plastic case lets you take it anywhere, features screened graphics and machined aluminum knobs for a real professional look. Compact-great for airshows or for just plain hanging around the airport.

kit AR-1

\$24.95

\$12.95

SHORTWAVE RECEIVER KIT

4-11 MHz in 2 MHz bands, varactor tuned, superhet design with AGC. RF gain control, and 50 mw audio output. Uses new Signetics mixer chip for less than a microvolt sensitivity, runs on 9V battery. This is a fascinating scout, school or club project, and will provide hours. of fun even to the most serious DX'er. Add the optional case kit and you have a real nice looking.

\$24.95

Receiver case \$12.95

PACKET RADIO

shortwave set.

Commodore C64/128 packet radio interface. Uses famous German Digicom software. Features EXAR IC chip set for reliable operation—runs HF or VHF tones. Includes FREE disk software. PC board, all necessary parts and full documentation.

Complete kit, PC-1 \$49.95

FM COMMUNICATIONS/2 METER RECEIVER

Sensitive superhet FM receiver tunes any 5 MHz segment from 135—175 MHz. Listen to 2 mtr ham operations, high band police calls, weather or mobile phone calls! Easy to build receiver features variactor funing. IC mixer stage, ceramic IF filters and dual conversion design with adjustable squeich. Less than 1 µv sensitivity, runs on 9 V battery, with 50 mw audio output. Optional ABS case with screened graphics and machined aluminum knobs provide a nice professional look

Complete \$29.95 Receiver case \$12.95

NEW MINIKITS—NEW MINIKITS

BROADBAND PREAMP

A sensitive all purpose preamp, ideal for scanners, TV sets, VHF, UHF rigs, counters, etc. Features low noise, 4 db NF, 20 db gain, 100 KHz-1 GHz operation, Runs on 9-12 VDC, 50 ehms input.

Complete \$12.95

LIGHT BEAM COMMUNICATORS

Transmits modulated infrared light up to 30 feet without lenses. up to 1/4 mile using lenses. Uses 30 KHz carrier for hum-free operation, transmits thru windows, etc. Ideal for "bugs" or listening to IR remote controls. Transmitter has sensitive mike input, receiver uses PIN detector and drives speaker output. Units operates on

Transmitter kit. 18-6 Receiver kit.

9-12 VDC

\$8.95 sg.95

HIGH POWER I M **WIRELESS MIKE**

A high power unit that will transmit up to 1/2 mile to any FM broadcast radio. Sensitive input accepts any type of mike, will pick up normal voices 10 feet away using the available mini-electric mike cartridge. Operates on 9-12 VDC

FM-4kit Sensitive.

microphone \$2.95

sg.95

2 MTR & 220 BOOSTER AMP



 30 WATTS OUTPUT LOW NOISE PREAMP

 LOW COST RUGGED CAST ALUMINUM

CASE ONE YEAR WARRANTY Here's a great booster for any 2 meter or 220 MHz hand-held unit. These power boosters deliver over 30 watts of output allowing you to hit the repeaters full quieting while the low noise preamp remarkably improves receptions. Ramsey Electronics has sold thousands of 2 mtr amp kits but now, we offer completely wired and tested 2 mtr as well 220 MHz units. Both have all the features of the high priced boosters at a fraction of the cost. PA-10 2 MTR POWER BOOSTER (10 X power gain)

Fully wired & tested \$59.95 PA-20 220 MHz POWER BOOSTER (8 X power gain) Fully wired & tested \$59.95

73 Review by Alan C. Merrill W1FYR

Delta Loop Antennas, Inc. 12 Brush Drive New Fairfield, CT 06812 Price Class: \$300

The Delta Loop DL-102

Take advantage of the versatile 10-meter band.

seven foot box arrived by UPS one sunny fall afternoon. "Ha!" said I, "My new 10 meter Delta Loop beam!" Hearing this, my XYL said, "What, another antenna? You already have ten, how come you need another one?" I said, "M'love, you grossly exaggerate!" (I really only have nine.) "But this is special..." And at the time, I really did not know how true that statement was.

Mil-Spec

The thing that impressed me the most upon opening the box was the overall high quality of the unit. This antenna is built to last. As I continued to build the unit, this fact became even more obvious. For example, all of the tubing is 6061-T6 aluminum. There are no castings, and all the hardware is mil-spec stainless steel. This is perhaps to be expected, as Bob Hobert KA1UJ, the President of Delta Loop Antennas, Inc., has a great deal of experience in building aircraft and missile parts.

The Delta Loop

What is the DL-102? By definition, it is a V-shaped beam, commonly called the Delta Loop, with the element tips connected together with copper wire. The boom supports the "arms (elements)." The Delta Loop is not a new idea. The 1970 edition of the ARRL Antenna Book discusses it in some detail, giving dimensions for a number of the HF bands.

In this version, the elements are attached to the boom (5' long) by heliarc welded element "horn" clamps. A mast mounting bracket attaches the boom to the supporting mast. The

manufacturer recommends using 11/2" ID galvanized water pipe for the mast, and the bracket is designed to accept this.

The bracket also has two sets of holes drilled to allow U-bolt mounting if you don't want to go with the 2" OD water pipe. That 2" OD water pipe is great stuff, but it is heavy. I will probably use it on my permanent installation as it is reasonably priced and generally available at plumbing stores.

The antenna exhibits the same general broadband characteristics and electrical properties as full-wave loop antennas such as the quad. Some of the other interesting specifications are weight: 21 lbs., element arm length: 12 ft., boom length: 5 ft., turning radius: 7 ft., surface area: 2.9 sq. ft., and element spacing: 1/8 wavelength. It also has an adjustable gamma match with a rating of 2 kW, a 50Ω input impedance, and an SWR at resonance of 1.1:1. The gamma match is factory pretuned and wired. All you need to do is connect your coax to the bracket.

Tunerless Operation

The factory setting was just about right for my location. My solid state rig liked much of the 10-meter band, with the protective SWR circuit only shutting it down on the last 500 kHz of the upper band edge. On the lower end, at 28.000, we saw only 1.6 to 1. At 28.200, we were looking at an SWR of 1.2 to 1. From 28,200 to 28,700 it was a nice 1.1 to 1. At 29.000 it was 1.6 to 1. I suspect most solid state rigs would handle a large part of the 10 meter band without an antenna tuner. My older Kenwood 820S with a tube final took the entire band in stride.




Photo A. The five-foot boom and mast mounting bracket, showing the clamp for the coax and the overall sturdy construction.

Full wave antennas are supposed to be broadband, and this one certainly is. The gamma is easily adjustable, so you can favor one end of the band or the other, and the way to do this is clearly spelled out in the instructions.

Performance

An antenna can look like a million bucks but unless it performs for you, you might as well go back to a wire dipole. As a quick comparison, the DL-102 outperformed my tribander, which is up a lot higher. And, of course, it left a ground-mounted vertical in the dust. The Delta Loop consistently gave us about two to three S-units over the tribander on both transmit and receive.

The first call I gave on ten meter AMTOR brought a W6 back to me with a 589 report. On the next call on AMTOR I found a W7 maritime mobile in the area of Colon, Panama. We had a great chat for about an hour. All this when ten was only marginally open! My subsequent experiences with this great antenna were no less satisfying.




Photo B. The boom, with the heliarc welded, heat treated, element "horn" clamps that support the "V" arms. The black cable connects between the coax support and the gamma match, which is prewired.

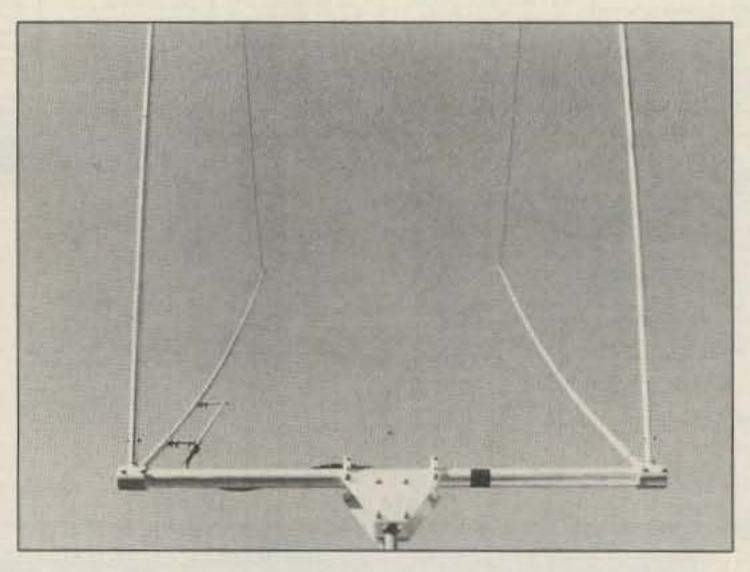



Photo C. The full antenna showing the elements and the copper wire connecting the upper end of the elements.

Cleveland Institute of Electronics

Accredited Member National Home Study Council



CIE is the world's largest independent study electronics school. We offer ten courses covering basic electronics to advanced digital and microprocessor technology. An Associate in Applied Science in Electronics Engineering Technology is also offered.

Study at home - no classes. Programs accredited and eligible for VA benefits.

CIE Cleveland Institute of Electronics 1776 East 17th St., Cleveland, Ohio 44114 YES! I want to get started. Send me my CIE school catalog including details about the Associate Degree program.

Print Name City_____State___Zip___ Age____ Area Code/Phone No.___ Check box for G.I. Bulletin on Educational Benefits □ Veteran □ Active Duty MAIL TODAY!

AAR100

CIRCLE 157 ON READER SERVICE CARD

TRANSISTORS MICRO, CAPS.

BRICK MODULES UHF RELAYS



SEE YOU AT DAYTON

Tel. 1-716-692-5451

POWER AMPLIFIERS

1.2 GHz (linear) 1watt in, 18 watt out 900 MHz linear 1 watt in, 16 watts out 900 MHz Brick type 1/2 watt in, 10 watts out Can be used on ATV

440 MHz (linear) 1/4 watt in, 18 watt out 220 MHz 1/2 watt in

144 MHz 33 watts output

440 MHz \$109.00 220 MHz & 144 MHz \$99.00 PRE-AMPS

or Mgf. 1402. \$19.00 to \$60.00. Some are imported. 210 Utica St.

Tonawanda, NY 14150

Single & Dual Gate. Uses either NEC41137

\$179.00

\$199.00

\$65.00

900 MHz TRANSMITTERS TRANSCEIVERS T/R Switchboxes

KITS

(R.F.)



SEE YOU AT DAYTON

CIRCLE 81 ON READER SERVICE CARD

73 in 1988

How often have you asked yourself, "Where did I see an article/review on that rig?" Or wanted to locate a fabulous article but could remember only the name of the author and/or callsign?

Now you have an excellent resource-73's compiled Index for 1988. This is a complete listing of all of our reviews, features, and columns, and a complete keyword listing for every issue from January through December 1988.

The index is available in a printed format, on an MS-DOS 54" floppy disk (ASCII format), or by direct upload (have your credit card number ready). The hard-copy is two dollars, and the floppy costs five. Uploading costs five dollars at 1200 baud, and \$7.50 at 300 baud. Send your check or money order. along with your name and address, to:

> 1988 Index 73 Magazine WGE Center, 70 Route 202N Peterborough, NH 03458-1194

ANTENNA ANALYSIS

The new MN program will analyze almost any antenna made of wire or tubing. Compute forward gain, F/B, beamwidth, sidelobes, current, impedance, SWR, nearfields, and far-fields, in free space or over realisticallymodeled earth. Plot antenna radiation patterns on your graphics screen. MN can compute the interaction among several nearby antennas. The 5-1/4" MN disk contains over 100 files, including libraries of antenna and plot files, a file editor, and extensive documentation. MN is an enhanced, easy-to-use version of MININEC for IBM-PC. \$75 (\$80 CA & foreign).

YAGI OPTIMIZER

The remarkable new YO program automatically adjusts Yagi element lengths and spacings to maximize forward gain, optimize pattern, and minimize SWR. Radiation patterns at band center and edges are updated on your screen during optimization. YO is extremely fast, computing several trial Yagi designs per second with 8087. YO is a complete Yagi design package for IBM-PC, containing models for gamma and hairpin matches, element tapering, mounting plates, and frequency scaling. A library of Yagi files and extensive documentation are included. \$90 (\$95 CA & foreign).

To order, send a check to: Brian Beezley, K6STI, 507-1/2 Taylor, Vista, CA 92084

A CURE WAS FOUND FOR THESE DISEASES :

REFLECTED POWER-ITCH

KNOB-ITUS

QRM-DEAFNESS


SWITCH-CANKER

SUPER TUNER-BLUES

BUTTON-PHOBIA

7. CROSS NEEDLE-EYES

THE CURE IS:



MAXCOM

MAXCOM

AUTOMATIC ANTENNA MATCHER FOR ALL S.S.B. RADIOS

* ONE SHOT GUARANTEED TO LAST AT LEAST FIVE YEARS!

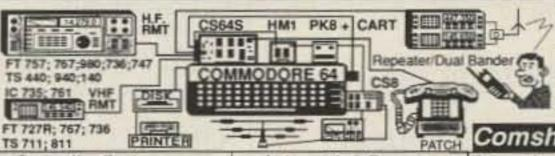
MAXCOM, INC. BOX 502, FT. LAUD., FL. 33302 305-523-6369

* MAXCOM is a registered trademark and is owned by Maxcom Electronics, Inc. THE BOTTOM LINE: "MAXCOM WORKS"

CIRCLE 101 ON READER SERVICE CARD

Engineering Consulting's computer controlled Ham Shack Ultra Comshack 64 Repeater Controller

HF & VHF Remote Base * Autopatch * CW Practice * Rotor Control *Voice Meters*Paging*Logging*Polite ID's*Packet BBS input



Controller Features Change variables remotely from touchtones or Packet *Unlimited voice messages 'Alarm Clock, auto execute Individual user codes Disk & Printer logging of

users, tel #'s, lapsed time *Rotating Polite ID's *16 External relay controls *2-tone & sub tone Paging *CW Practice with voice *Security mode, T.tone mute *Automatic mode selection *Voice announces each user *Talking S Meter; Voltmeter

Allows H.T. to scan 100

Channels & programs

H.T. for field use! Digital "S"

Meter; comment fields; auto

resume & delay; Scan Lock-

outs; Loads FT727 in 15 sec.

Hardware, cables, & disk

included for C64 or IBM

Model 727

Autopatch & Reverse *Quick dial & answer *Directed,general page *Selected restricted patch

*20 Macro memories *Monitor & lock modes *Operate splits, combine HF

*Telephone control input **Dual Combined Remotes**

*Rotor control speaks deg.

Simplex version available on request Comshack 64 Options External relays; 3 DPDT relays +5 *1020 (18 digit) tel #'s stored Open Col. Tr. Sw...CS 8\$79.95

Model CS64S

\$ 349.95

Includes: Interface,

disk, cables, Manual

*Rotor control D.C. to digital display & Voice; for all rotors.HM1\$49.95 *Packet & BBS; Voice Meters & Alarm Inputs; 8 On/Off PK8 .\$149.95 *Slave Packet interface & cable Links PK8 to 2nd C64 PK1\$49.95 *Scan up/down; 100Hz steps *EPROM Autoboot, custom PROM cart with your system. CART.\$ 99.95 *C64 & 1541 12V.Switching supply & VHF radios as Dual VFO's crystal controlled ...DCPS..\$119.95 *System Manual ;Refunded with purchase of CS64S.....MN1...\$ 15.00

call sign when logging on Touchtone Decoder Computer Control 4 digit sequence; & QUAD expansion 4 relay option YAESU FT-727R C64 OR IBM

TSDQ QUAD 8/20 V & audio in; Field Program 50,000 Codes; Mom. & Latching; DPDT Relay; Wrong digit reset; LED for digit valid & latch; inc. 24 Pin connector

QUAD option adds: four 2 Amp. relays; 5 digit master on/off control for each relay.

TSDQ \$79.95 QUAD \$99.95

Decode-A-Pad Touchtone to RS232 300 Baud Interface

For all computers Inc. Basic Program or

use any terminal program! Decodes all 16 touchtone digits; Digit valid & data LED; requires 12V & audio.

DAP \$89.95

AUDIO BLASTER IC02;04;2AT;F1727; U16;FT209;109;73;23 AB15 -- Minature Audio Amp. Module installs inside all H.T's, 1 watt audio amp ! When it needs

to be loud! Installs in 15 Min. Used by Model AB1S \$22.95 police, fire!

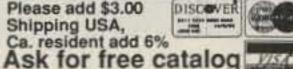
PENGINEERING TELEPHONE: CONSULTING 714-671-2009 583 CANDLEWOOD ST. FAX:714-255-9984 BREA, CA. 92621



V. C64 Switcher Crystal control 60 HZ @ 9 VAC: 5 Volts @ 2 A. Plugs into C64; 75% Eff.Power C64 & 1541; runs cool!

DCPS \$119.95

Please add \$3.00 Shipping USA, Ca. resident add 6%



1000 WATTS MOBILE LINEAR 160 M - 15 M



MA 1000B


THE IDEAL MOBILE HF LINEAR AMPLIFIER

- 100% Solid State
- Broadband Operation -No Tuning Needed
- 60 Watts Drive, 600 W
 PEP Output
- Remote Band Switching
- Five 5-Pole Tchebycheff
 Filters
- Overheat Protection
- Rugged And Compact,
 Only 10" × 17.5" × 4.5"
 And 17 Lbs
- 10 M Kit Available For Commercial And Offshore Use
- Retails For Less Than A Dollar/Watt

Write For More Information Or Call Your Local Dealer Dealer Inquiries Invited.

MAGNUS ELECTRONICS 262 CARLTON DRIVE CAROL STREAM, IL 60188

DELTA LOOP ANTENNAS



DL-TRI "Big Horn"

- "Open and Close the Band" with our Delta design, full wave DX performance monoband, duoband and triband antennas
- High Quality construction using 6061-T6 Aluminum and Stainless Steel hardware
- . Heavy duty design . "Quiet" DX reception
- . Excellent Gain, FB Ratio and SWR
- 50 ohm gamma feed 2kw power
 DL 202: 2 el. 20 meter, 9' boom \$329.
 DL 152: 2 el. 15 meter, 6' boom \$249.
 DL 103: 3 el. 10 meter, 9' boom \$309.
- DL 1015: 4 el. duobander \$489.
 2 el. 10m. -2 el. 15m., 9' boom
- DL-TRI: 7 el. tribander \$769.
 3 el. 10m. -2 el. 15m. -2 el. 20m.
 13.5' boom wt. 81# 12.7 sq. ft.
- See our Product Review in this issue of 73
 Magazine

Write: DELTA LOOP ANTENNAS, INC. 12 BRUSH DR., P.O. BOX 8063 NEW FAIRFIELD, CT 06812 (203) 746-6368

QRV Antenna Emergency Packs

EmergencyPacks contain

QRV All Band kink-proof wx-sealed multi-band Dipole-V-Sloper antenna,

70' coax feedline, Quick Launch system, rotproof dacron support braid,

52 p Tech Manual. Complete. Ready for Action. One person installs in 15 minutes. Infopack \$1 by 1st class mail.

EmergencyPack
80-10 s 9 9 9 5
102 long s 9 9 5
51 long s 8 9 5
51 long Add \$10 5 & H.

Fastest Antennas in the West Box 50062-S, Provo, UT 84605

Antennas West (801) 373-8425

CIRCLE 304 ON READER SERVICE CARD

CB-TO-10 METERS

We specialize in CB radio modification plans and hardware. Frequency and FM conversion kits, repair books, plans, high-performance accessories. Over 12 years of satisfied customers! Catalog \$2.

CBC INTERNATIONAL P.O. BOX 31500X, PHOENIX, AZ 85046

KENWOOD DICOM YAESU

We want to be Your Radio Store
Full Line of Amateur Radio and Computer Interfacing

& Accessories. - Tim W7IQY or Preben K7KMZ



1-800-942-8873 (801) 467-8873

1057 E. 2100 So. Salt Lake City, Utah 84106

CIRCLE 343 ON READER SERVICE CARD

How about back-to-front? It is a two-element beam. From all I could see, it performed as well as or better than most of its horizontal-element ilk. Though S-meters at best give you a rough comparison, I was happy to see several S-units difference as the beam was swung 180 degrees. As the null on the side of the beam was reached, I just about lost the weaker signals, and others dropped several S-units, all of which was about what I expected from a beam with a driven element and a reflector. Typical performance for well-designed loop antennas should be 6 to 7 dB forward gain, and a frontto-back of around 20 dB. Any given field situation may show a vast difference from these "typical" figures. Gain figures are rather illusive and, unfortunately, can be made to say most anything you want them to, depending upon how you measure them. The bottom line is that the old saw about "the proof of the puddin' is in the eatin" certainly holds here. The "eatin" was good!

Withstands the Elements

The Delta Loop has weathered several ice storms here in southern New Hampshire, and has come through them with flying colors. I suspect that, because of the "V" shape of the elements, this beam's ability to withstand rotten weather is probably very good to excellent. Another nice feature of the DL-102 is that it has a surface area of only 2.9 square feet, which means it can be rotated by a good TV rotator or by a lightweight ham unit such as the Alliance U-110.

A Picture Says 1000 Words

My only complaint was with the instruction sheet. The pictures of the beam for construction purposes were not good—it was difficult to see many details. Being a visual type person rather than a verbal type, at least in putting things together, I found this annoying. Also, a sheet with line drawings of the various parts, with labels, would have made things easier. Nevertheless, it is a very easy beam to put together and the written instructions were very complete, so this complaint is certainly a minor one. In a recent conversation with the President of Delta Loop Antennas, Inc., I was advised that the new printing of the instruction sheet will correct the photograph problem.

One very nice thing about the beam was the machining. All parts fit perfectly! I did not have to re-drill or re-bore any holes. I probably spent a little over two hours, with time out for coffee breaks, telephone calls, and chats with my XYL.

During the next several years, as Solar Cycle 22 peaks and then begins to wane, 10 meters is going to be a great band to work, with its variety of legal modes. I remember past solar cycle peaks when we were routinely "working the world" on 10 meters and running relatively low power. Don't miss out on the fun!

An A1 Antenna

To sum it all up, if you are serious about ten meters, this is the beam for you. And from the way it is built, it should last well into Solar Cycle 25!

73 Review by Jim Gray WIXU

Austin Suburban Tribander

High performance from 2m to 70cm.

ow would you like a slim, small, easilyerected antenna that covers the three most-used VHF/UHF bands? The Austin Custom Antenna "Suburban Tribander" may be exactly what you've been looking for, if you haven't already found it.

This unique antenna covers the 2 meter, 223 MHz, and 440 MHz amateur bands with a very low VSWR. The Tribander covers these three bands with a single feedline of 50Ω characteristic impedance. Obviously, if you have

three separate radios, you will have to use a coaxial switch to select the radio you intend to use. A better arrangement might be one of the new duo-banders covering these two bands. Those of you who may still have

the Drake VHF-UHF triband rigs available will find this antenna ideal.

The Suburban Tribander is vertically polarized and consists of half-wavelength radiating elements protected by an attractive "radome" of PVC plastic. The dimensions are such that you can use it either for a fixed station installation or on your automobile, since it measures less than four feet in length and less than an inch and a half in diameter. The weight is negligible. The antenna is a civilian version of similar antennas designed for military and government use, and has the desirable features of simple, economical mounting and excellent weather protection.

One feature I've never seen before is the tapered "sleeve" mounting system used here. There is a two-foot-long stainless steel mounting tube inside which the base of the antenna makes a sliding fit. It can be easily removed, yet will never come loose by itself. The sleeve can be bracketed to your support pole by either U-bolts or by hose clamps (as in my case), or even by a pair of angle pieces welded back-to-back along their angles.

Form An Attachment

Austin will supply mounting hardware if you need it, including bumper mounts with stainless steel straps, ratchet lay down for marine antennas, bulkhead stand off for marine antennas, and stainless steel scroll clamps. In addition, you can order a magnetic mount fitted with an SO-239 and Motorola Type 3/4" thru hole SO-239 fitting, a male quick disconnect stud for 500SS/FG series mounts, and a large male quick disconnect for the

> "stick." Austin also provides a variety of low-loss cables.

> The Suburban Tribander is a groundindependent antenna on all three bands, and provides an angle of radiation of 1 degree or less above the horizon.

The VSWR was less than 1.35:1 on all bands, measured at the center frequency. The mobile version, called the Metropolitan, uses the vehicle body for decoupling, and a 4 MHz bandwidth is achieved on all bands. Its performance equals or exceeds that of a half-wave dipole.

Shack Test

"(The antenna) can

be easily removed,

yet will never come

loose by itself."

I mounted the Suburban Triband antenna at the top of a 30 foot telescoping TV type mast, using a pair of hose clamps to secure it near the top. No pretuning was required. I connected a long piece of RG-58 cable that happened to be handy and had been used for other antennas I've used in the past. Unfortunately, I didn't have a 220 MHz rig to try that band, but I can certainly vouch for its fine performance on both 440 MHz and 2 meters.

The antenna support is nearly surrounded by pines rising to 60 feet or more. In addition to that, my QTH is approximately 75 miles to the test repeater, one which covers both bands.

Although my elevation is about 5,000 feet above sea level, there are nearby mountains Austin Custom Antenna PO Box 357 Tenney Road Sandown NH 03873 (603) 887-2926 Price Class: \$70



The Austin Suburban Tribander 2m/1.25m/ 70cm antenna.

rising to 7,000 or more feet ASL, some of which block the antenna in the directions that I want to use. Not to worry. The Surburban Tribander was able to bring up both the 147.36 machine's and the 444.5 machine's full quieting into the receiver—this with a transmit power as low as 2 Watts!

I then tried the impossible—or so I thought by tuning to the input of a repeater behind the mountains and 100 miles distant. To my surprise, I brought it up with no difficulty on 2 meters (scratchy reception) though not at all on 440 MHz. That didn't surprise or discourage me in the least, as I need an 11-element beam to provide solid signals to and from that location.

Go For It

Do I recommend this antenna? You bet! The Suburban Tribander is a simple, high-performance antenna that will yield excellent performance for years to come. 73

Uniden® \$12,000,000 Scanner Sale

Uniden Corporation of America has purchased the consumer products line of Regency Electronics Inc. for \$12,000,000. To celebrate this purchase, we're having our largest scanner sale in history! Use the coupon in this ad for big savings. Hurry... offer ends September 30, 1989.

MONEY SAVING COUPON

Get special savings on the scanners listed in this coupon. This coupon must

be included with your prepaid order. Credit cards, personal checks and quantity discounts are excluded from this offer. Offer valid only on prepaid orders mailed directly to Communications Electronics Inc., P.O. Box 1045 - Dept. UNI6, Ann Arbor, Michigan 48106-1045 U.S.A. Coupon expires September 30, 1989. Coupon may not be used in conjunction with any other offer from CEI. Coupon may be photocopied. Add \$11.00 for shipping in the continental U.S.A. Regency TS2-T\$259.95 Regency INF5-T.....\$79.95 Regency R2060-T1\$114.95 Regency UC102-T\$109.95 Regency RH606B-T.....\$419.95 Regency RH256B-T....\$294.95 Bearcat 200XLT-T\$249.95

****VALUABLE COUPON ****

Bearcat 100XLT-T\$184.95

Bearcat 800XLT-T\$249.95

Uniden HR2510-T\$229.95

Uniden PRO500D-T1.....\$32.95

Bearcat 760XLT-T

List price \$499.95/CE price \$244.95/SPECIAL 12-Band, 100 Channel • Crystalless • AC/DC Frequency range: 29-54,118-174, 406-512, 806-956 MHz. Excludes 823.9875-849.0125 and 868.9875-894.0125 MHz. The Bearcat 760XLT has 100 programmable channels organized as five channel banks for easy use, and 12 bands of coverage including the 800 MHz. band. The Bearcat 760XLT mounts neatly under the dash and connects directly to fuse block or battery. The unit also has an AC adaptor, flip down stand and telescopic antenna for desk top use. 6-5/16" W x 1%" H x 7%" D. Model BC 590XLT-T is a similar version without the 800 MHz. band for only \$194.95. Order your scanner from CEI today.

NEW! Regency® Products

	Marie State
R4030-T Regency 200 ch. handheld scanner	\$254.95
R4020-T Regency 100 ch. handheld scanner	\$189.95
R4010-T Regency 10 channel handheld scanner.	\$114.95
R1600-T Regency 100 channel mobile scanner	\$244.95
P200-T Regency 40 channel CB Mobile	\$38.95
P210-T Regency 40 channel CB Mobile	\$56.95
P220-T Regency 40 channel CB Mobile	\$79.95
P300-T Regency 40 channel SSB CB Mobile	\$137.95
P400-T Regency 40 channel SSB CB Base	\$174.95
PR100-T Regency visor mount radar detector	\$54.95
PR110-T Regency "Passport" size radar detector	\$114.95
PR120-T Regency "micro" size radar detector	\$144.95
MP5100XL-T Regency 40 Ch. marine transceiver	.\$139.95
MP5510XL-T Regency 60 Ch. marine transceiver	. \$159.95
MP6000XL-T Regency 60 Ch. marine transceiver	. \$209.95
MP2000XL-T Regency handheld marine trans	\$189.95

Regency® RH256B-T

List price \$799.95/CE price \$299.95/SPECIAL 16 Channel • 25 Watt Transceiver • Priority The Regency RH256B is a sixteen-channel VHF land mobile transceiver designed to cover any frequency between 150 to 162 MHz. Since this radio is synthesized, no expensive crystals are needed to store up to 16 frequencies without battery backup. All radios come with CTCSS tone and scanning capabilities. A monitor and night/day switch is also standard. This transceiver even has a priority function. The RH256 makes an ideal radio for any police or fire department volunteer because of its low cost and high performance. A 60 Watt VHF 150-162 MHz. version called the RH606B-T is available for \$429.95. A UHF 15 watt, 16 channel version of this radio called the RU156B-T is also available and covers 450-482 MHz, but the cost is \$454.95.

*** Uniden CB Radios ***

The Uniden line of Citizens Band Radio transceivers is styled to compliment other mobile audio equipment. Uniden CB radios are so reliable that they have a two year limited warranty. From the feature packed PRO 810E to the 310E handheld, there is no better Citizens Band radio on the market today.

PRO310E-T Uniden 40 Ch. Portable/Mobile CB\$83.95
PRO330E-T Uniden 40 Ch. Remote mount CB\$104.95
PRO500D-T Uniden 40 Channel CB Mobile \$38.95
KARATE-T Uniden 40 channel rescue radio \$53.95
GRANT-T Uniden 40 channel SSB CB mobile \$166.95
MADISON-T Uniden 40 channel SSB CB base \$244.95
PC122-T Uniden 40 channel SSB CB mobile\$119.95
PRO510XL-T Uniden 40 channel CB Mobile\$38.95
PRO520XL-T Uniden 40 channel CB Mobile \$56.95
PRO530XL-T Uniden 40 channel CB Mobile \$79.95
PRO540E-T Uniden 40 channel CB Mobile \$97.95
PRO640E-T Uniden 40 channel SSB CB Mobile \$137.95
PRO710E-T Uniden 40 channel CB Base \$119.95
PRO810E-T Uniden 40 channel SSB CB Base \$174.95

*** Uniden Radar Detectors**

Buy the finest Uniden radar detectors from CEI today.	
TALKER-T Uniden talking radar detector\$184.95	
RD7-T Uniden visor mount radar detector \$99.95	
RD9-T Uniden "Passport" size radar detector\$114.95	
RD9XL-T Uniden "micro" size radar detector \$144.95	
RD25-T Uniden visor mount radar detector \$54.95	
RD500-T Uniden visor mount radar detector \$74.95	

Bearcat® 200XLT-T

List price \$509.95/CE price \$254.95/SPECIAL

12-Band, 200 Channel • 800 MHz. Handheld

Search • Limit • Hold • Priority • Lockout

Frequency range: 29-54, 118-174, 406-512, 806-956 MHz.

Excludes 823.9875-849.0125 and 868.9875-894.0125 MHz.

The Bearcat 200XLT sets a new standard for handheld scanners in performance and dependability.

This full featured unit has 200 programmable channels with 10 scanning banks and 12 band coverage. If you want a very similar model without the 800 MHz. band and 100 channels, order the BC 100XLT-T for only \$189.95. Includes antenna, carrying case with belt loop, ni-cad battery pack, AC adapter and earphone. Order your scanner now.

Bearcat® 800XLT-T

List price \$549.95/CE price \$259.95/SPECIAL

12-Band, 40 Channel • No-crystal scanner

Priority control • Search/Scan • AC/DC

Bands: 29-54, 118-174, 406-512, 806-912 MHz.

The Uniden 800XLT receives 40 channels in two banks.

Scans 15 channels per second. Size 9¼" x 4½" x 12½."

If you do not need the 800 MHz. band, a similar model called the BC 210XLT-T is available for \$178.95.

Bearcat® 145XL-T

List price \$189.95/CE price \$94.95/SPECIAL 10-Band, 16 Channel • No-crystal scanner Priority control • Weather search • AC/DC Bands: 29-54, 136-174, 406-512 MHz.
The Bearcat 145XL is a 16 channel, programmable

scanner covering ten frequency bands. The unit features a built-in delay function that adds a three second delay on all channels to prevent missed transmissions. A mobile version called the BC560XLT-T featuring priority, weather search, channel lockout and more is available for \$94.95. CEI's package price includes mobile mounting bracket and mobile power cord.

President® HR2510-T

List price \$499.95/CE price \$239.95/SPECIAL 10 Meter Mobile Transceiver . Digital VFO Full Band Coverage . All-Mode Operation Backlit liquid crystal display . Auto Squelch RIT • Preprogrammed 10 KHz. Channels Frequency Coverage: 28.0000 MHz. to 29.6999 MHz. The President HR2510 Mobile 10 Meter Transceiver made by Uniden, has everything you need for amateur radio communications. Up to 25 Watt PEP USB/LSB and 25 Watt CW mode. Noise Blanker. PA mode. Digital VFO. Built-in S/RF/MOD/SWR meter. Channel switch on the microphone, and much more! The HR2510 lets you operate AM, FM, USB, LSB or CW. The digitally synthesized frequency control gives you maximum stability and you may choose either pre-programmed 10 KHz. channel steps, or use the built-in VFO for steps down to 100 Hz. There's also RIT (Receiver Incremental Tuning) to give you perfectly tuned signals. With receive scanning, you can scan 50 channels in any one of four band segments to find out where the action is. Order your HR2510 from CEI today.

NEW! President® HR2600-T List price \$599.95/CE price \$299.95/SPECIAL 10 Meter Mobile Transceiver • New Features Delivery for this new product is scheduled for June, 1989. The new President HR2600 Mobile 10 Meter Trans-

The new President HR2600 Mobile 10 Meter Transceiver is similar to the Uniden HR2510 but now has repeater offsets (100 KHz.) and CTCSS encode.



BC760XLT 800 MHz. mobile scanner SPECIAL!

** Facsimile Machines & Phones **

FAX3300-T Pactel Fax machine with phone \$1,099.95	
XE750-T Uniden Cordless Phone with speaker \$99.95	
XE550-T Uniden Cordless Phone\$79.95	
XE300-T Uniden Cordless Phone\$69.95	ì

If you purchase a scanner, CB, radar detector or cordiess phone from any store in the U.S. or Canada within the last 30 days, you can get up to three years of extended service contract from Warrantech. This service extension plan begins after the manufacturer's warranty expires. Warrantech will perform all necessary labor and will not charge for return shipping. Extended service contracts are not refundable and apply only to the original purchaser. A two year extended contract on a mobile or base scanner is \$29.99 and three years is \$39.99. For handheld scanners, 2 years is \$59.99 and 3 years is \$79.99. For radar detectors, two years is \$29.99. For CB radios, 2 years is \$39.99. For cordless phones, 3 years is \$34.99. Order your extended service contract today.

OTHER RADIOS AND ACCESSORIES

BC55XLT-T Bearcat 10 channel scanner	\$114.95
BC70XLT-T Bearcat 20 channel scanner	
BC175XLT-T Bearcat 16 channel scanner	
R2060-T Regency 60 channel scanner	
TS2-T Regency 75 channel scanner	
UC102-T Regency VHF 2 ch. 1 Watt transceiver	
BPS5-T Regency 16 amp reg. power supply	
BP205-T Ni-Cad batt. pack for BC200/BC100XLT.	\$49.95
B8-T 1.2 V AA Ni-Cad batteries (set of eight)	\$17.95
FBE-T Frequency Directory for Eastern U.S.A	\$14.95
FBW-T Frequency Directory for Western U.S.A	\$14.95
RFD1-T Great Lakes Frequency Directory	\$14.95
RFD2-T New England Frequency Directory	\$14.95
RFD3-T Mid Atlantic Frequency Directory	\$14.95
RFD4-T Southeast Frequency Directory	\$14.95
RFD5-T N.W & Northern Plains Frequency Dir	\$14.95
ASD-T Airplane Scanner Directory	\$14.95
SRF-T Survival Radio Frequency Directory	. \$14.95
TSG-T "Top Secret" Registry of U.S. Govt. Freq	\$14.95
TTC-T Tune in on telephone calls	\$14.95
CBH-T Big CB Handbook/AM/FM/Freeband	\$14.95
TIC-T Techniques for Intercepting Communications.	\$14.95
RRF-T Railroad frequency directory	\$14.95
EEC-T Embassy & Espionage Communications	\$14.95
CIE-T Covert Intelligence, Elect. Eavesdropping	
MFF-T Midwest Federal Frequency directory	\$14.95
A60-T Magnet mount mobile scanner antenna	
A70-T Base station scanner antenna	
A1300-T 25 MHz1.3 GHz Discone antenna	
USAMM-T Mag mount VHF ant. w/ 12' cable	\$39.95
USAK-T %" hole mount VHF ant. w/ 17' cable	\$35.95
Add \$4.00 shipping for all accessories ordered at the s	same time.
Add \$11.00 shipping per radio and \$4.00 per ant	enna.

BUY WITH CONFIDENCE

To get the fastest delivery from CEI of any scanner. send or phone your order directly to our Scanner Distribution Center." Michigan residents please add 4% sales tax or supply your tax I.D. number. Written purchase orders are accepted from approved government agencies and most well rated firms at a 10% surcharge for net 10 billing. All sales are subject to availability, acceptance and verification. All sales on accessories are final. Prices, terms and specifications are subject to change without notice. All prices are in U.S. dollars. Out of stock items will be placed on backorder automatically unless CEI is instructed differently. A \$5.00 additional handling fee will be charged for all orders with a merchandise total under \$50.00. Shipments are F.O.B. CEI warehouse in Ann Arbor, Michigan. No COD's. Most items listed have a manufacturer's warranty. Free copies of warranties on these products are available by writing to CEI. Non-certified checks require bank clearance. Not responsible for typographical errors.

Mail orders to: Communications Electronics," Box 1045, Ann Arbor, Michigan 48106 U.S.A. Add \$11.00 per scanner for U.P.S. ground shipping and handling in the continental U.S.A. For Canada, Puerto Rico, Hawaii, Alaska, or APO/FPO delivery, shipping charges are three times continental U.S. rates. If you have a Discover, Visa, American Express or Master Card, you may call and place a credit card order. 5% surcharge for billing to American Express. Order toll-free in the U.S. Dial 800-USA-SCAN. In Canada, dial 800-221-3475. FAX anytime, dial 313-971-6000. If you are outside the U.S. or in Michigan dial 313-973-8888. Order today. Scanner Distribution Center" and CEI logos are trademarks of Communications Electronics Inc. Sale dates 3/8/89 - 9/30/89 AD #030889-T Copyright @ 1989 Communications Electronics Inc.

For credit card orders call 1-800-USA-SCAN

COMMUNICATIONS ELECTRONICS INC.

Consumer Products Division

P.O. Box 1045 Ann Arbor, Michigan 48106-1045 U.S.A. For orders call 313-973-8888 or FAX 313-971-6000

Continued from p. 14

tion for protection against corrosive atmospheres, such as air containing salt and industrial pollutants.

The 28 MHz operation could be improved by further "pruning" of the helically wound portion to achieve a low VSWR at resonance, and at the 50-foot elevation. This is something to take into account at installation. Resonant frequency at 28 MHz may vary by as much as 100-200 kHz between ground adjustment and elevated installation, particularly as inductively-loaded whips (such as the short, helicallywound antenna) have typically narrow bandwidths around their determined center frequencies. For narrowband antennas, height makes a very big difference in resonant frequency. Of course, the discone itself, without the vertical whip, needs no tuning or pruning whatsoever.

The Verdict

Hams, CBers, law enforcement agencies, utility stations, businesses, and military groups will find the Supercone a very useful antenna. The Supercone is an attractive and useful adjunct to any station particularly interested in covering the VHF and UHF portions of the radio frequency spectrum. We believe it performs satisfactorily over a wide band of frequencies for both transmitting and receiving in the VHF/UHF bands up to 1.3 GHz. The price of the Supercone, which includes a whip antenna for 28 MHz, is reasonable, considering the antenna's light weight, rugged construction, small size, low end-loading, and overall performance. 73



THE AMAZING WEATHER COMPUTER THAT YOU CAN HOLD IN THE PALM OF YOUR HAND.

DIGITAR's new TWR-3 Micro Weather Station includes a computer, precision wind vane and speed sensor with mounting hardware, and 40 feet of cable. For only \$159.95. With the optional, automatic-emptying RG-2 Rain Collector (\$49.95) you can even monitor rainfall!

- * WIND SPEED
- WIND DIRECTION
- . WIND CHILL
- * WIND GUST RECORD
- TEMPERATURE
- * METRIC / STANDARD
- NICAD READY HULOW TEMP RECORD
 - . ONE YEAR WARRANTY

. TIME OF DAY

* AUTO SCAN

* RAINFALL (Optional)

M/C & VISA

MAGNAPHASE INDUSTRIES, INC.

1502 PIKE STREET N.W. MADE IN U.S.A. AUBURN, WA 98001

ORDERS ONLY: 800-322-1502 INFORMATION: 206-735-0374 FAX: 206-735-9044

CIRCLE 336 ON READER SERVICE CARD

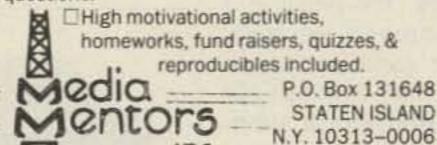


YOU'LL KNOW THEY'RE LEARNING

Carole Perry's (Dayton 1987 Ham of The Year) "Introduction To Amateur Radio" package allows children of all abilities to achieve success.

Ready-to-teach package contains: Teacher's Manual with 26 lesson plans, Code Practice Oscillator for Morse Code practice, Spacecode audiocassette which follows lesson plans. \$99.95

- FREE Video Tape Showing Classroom Use
- Any motivated teacher can teach the program. ☐ Ham Radio program is used as a motivational tool to teach skills in other subject areas.
- 24 hour Hotline is available for help and questions.



718-983-1416

CIRCLE 241 ON READER SERVICE CARD



RF POWER AMPLIFIERS

- Lowest NF GaAs FET Preamp
 - Finest Quality Military Construction
 - Off-The-Shelf Dealer Delivery



For the past five years, Amateurs worldwide have sought quality amplifier products from TE Systems. Renowned for the incorporation of high quality, low-noise GaAs FET preamplifiers in RF power amplifiers, TE Systems offers our fine line of products through select national distributors.

All amplifiers are linear (all-mode), automatic T/R switching with adjustable delay and usable with drive levels as low as 1/2 Watt. We incorporate thermal shutdown protection and have remote control capability. All units are designed to ICAS ratings and meet FCC part 97 regulations. Approx. size is 2.8 x 5.8 x 10.5" and weight is 5 lbs.

Consult your local dealer or send directly for further product information.



TE SYSTEMS

P.O. Box 25845 Los Angeles, CA 90025 (213) 478-0591

SPECIFICATIONS

	150.50	Freq.	— Ро	wer	Pre	amp	DC	Power	RF
	Model	MHz	Input	Output	NF-dB	Gain-dB	+Vdc	A	Conn.
	0508G	50-54	1	170	.6	15	13.6	28	UHF
	0510G	50-54	10	170	.6	15	13.6	25	UHF
EW	1409G	144-148	2	160	.6	15	13.6	25	UHF
*	1410G	144-148	10	160	.6	15	13.6	25	UHF
	1412G	144-148	30	160	.6	15	13.6	20	UHF
	2210G	220-225	10	130	.7	12	13.6	21	UHF
	2212G	220-225	30	130	.7	12	13.6	16	UHF
	4410G	420-450	10	100	1.1	12	13.6	19	N
	4412G	420-450	30	100	1.1	12	13.6	19	N

Models also available without GaAs FET preamp (delete G suffix on model #). All units cover full amateur band - specify 10 MHz bandwidth for 420-450 MHz amplifier.

Amplifier capabilities: 100-200 MHz, 225-400 MHz, 1-2 GHz, Military (28V), Commercial, etc. also available - consult factory.

73 Review by Peter Ferrand WB2QLL

The Universal M-7000

Decodes all standard digital modes—and then some.

Universal Radio 1280 Aida Drive Reynoldsburg OH 43068 PH: (614) 866-4267 Price Class: \$1,000

art of the magic of radio has always been exploring the frequency spectrum, just turning the dial and not knowing what you will hear next, or from where in the world it will come. It's the magic of seeking out new knowledge, and the challenge of a hunt requiring luck, skill, and perseverance. The result is a fascination with amateur radio that began for many of us as a kid playing with a shortwave receiver.

The Spirit of Challenge

You won't find much of that spirit with a 2 meter HT, and digital radios and million Watt transmitters have made most shortwave

broadcasting mundane, but the spirit of challenge and discovery comes to life with the Universal M-7000.

The M-7000 is a communications terminal capable of receiving almost any standard digital mode on the air, including several that you have probably never heard of (see Figure 1).

You won't be able to make sense out of all the noises on the dial, for many are encrypted, and many more are not text or pictures, but if you're fascinated with finding new stations, the M-7000 has ample tools to pick out almost any signal. You can display Russian text in Cyrillic, nonprinting RTTY codes, such as line feeds, and if all else fails, you can display signals in binary (yes, with ones and zeros on the screen).

Stations around the world available with the M-7000 include marine and diplomatic traffic, news services, facsimile weather and news photos, military communications, and of course, amateur radio.

One of a Kind

The M-7000 is the only machine available that combines all these modes. Fred Osterman, the owner of Universal Radio, says that commercial and military users constitute many of the buyers of the M-7000. The M-



Photo A. Fore . . .




Photo B. ... and aft of the M-7000.

7000 is ideally suited for training operators in varied modes.

The M-7000 combines the features of several previous DES units into one unit with added functions, while maintaining the same overall design and operational philosophy. I have owned half a dozen of the previous units, and

> "Diversity reception is a unique feature of the M-7000."

the M-7000 represents a step forward in all respects.

The complexity presented by two 16-button keyboards and an array of lights and switches is a consequence of the designers' decision to allow the operator as much flexibility as possible. Each of the buttons on the keypad is dedicated to two functions, one normal and the other shifted, controlled by a shift toggle switch on the front panel.

Other functions are controlled by other toggle switches, and LEDs provide information on signal strength, decoding, and errors. A

program mode allows you to change system constants, such as interfacing, printer parameters, selective calling, and memories, as well as diagnostics and calibration.

Complete Documentation

All of this is very well explained by the two manuals that come with the M-7000. The first is "Getting Started," written by Osterman. The other is a reference manual so complete it even has schematics and alignment instruction (Hooray!). A reference card is included (see Figure 2), and that information is duplicated on the help screen.

The manuals con-

firm that those who are unwilling to read them will not be able to take advantage of the M-7000's versatility. Even so, it only takes a few minutes with the "Getting Started" manual for you to begin receiving digital transmissions. Once the unit has been set up for a particular signal, the setup can be repeated the next time.

Getting Started

There are two time-consuming aspects to operating the M-7000, and both are a reflection of the hobby itself. First, in order to use all the control functions, you need at least a rudimentary understanding of the principles behind the mode you are trying to copy. Sufficient information is in the manuals, but it takes some experience, too.

The second aspect involves the nature of the transmissions. The "Getting Started" manual provides a terrific head start by listing frequencies and mode settings for an assortment of stations transmitting in all the modes the M-7000 is capable of receiving. In theory, all you have to do is set up your receiver and let the M-7000 soak up all the neat information. But frequency and mode listings aren't enough. Most of the transmissions are directional for point-to-point services, and frequen-

RC-1000 REPEATER CONTROLLER

From Micro Computer Concepts

- Complete RX-TX-Phone Line Interface
- Repeater Control
- Autopatch
- · CW ID
- Tailbeeps
- Remote Base/Tape
 12 V AC/DC Oper.
- · Reverse Patch
- DTMF Decoder

- Pulse/Tone Dialing
 90 Day Warranty

Wired & Tested w/manual ...\$219.95 Distributed by:

R & L Electronics 575 Main St. / Hamilton, OH 45013

1-800-221-7735 MasterCard |

in Ohio 513-868-6399



CIRCLE 348 ON READER SERVICE CARD

· Full Size GSRV

· Half Size G5RV

OuicKit G5RV, Loop, & Dipole Kits,

- Fast & Easy to Build
- · Everything included · Failsafe visual instructors
- * No measuring / cutting
- * Finish antenns in minutes Quality Components
- * Presoldered Amphenol PL259
- Kinkproof Superflex wire
- . Fully insulated, wx sealed.
- no-corrode, low noise design Fastest Antennas in the West

Antennas West

dipole coverage 40-10 · Quarter Size G.SRV \$19.95 dipole coverage 20-10 Marconi Adapter kit \$ 4.95 * Antenna Launcher kit \$14.95 300' Dacron 250# line \$11.95

dipole coverage 80-10

\$34.95

524.95

. Loops, dipoles, feedlines, etc. Add \$5 Shipping & Handling Catalog \$1 by 1st class mail (801) 373-8425 Box 50062-S. Provo. UT 84605

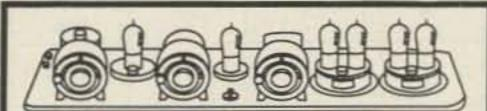
CIRCLE 302 ON READER SERVICE CARD

AXM Incorporated Serving the radio amateur who needs more than an amateur radio. 11791 Loars Street, Suite B Garden Grove, California 92640 Tel: (714) 638-8807 FAX (714) 638-9556 Larsen Antennas Electronics Repco COMMUNICATIONS SPECIALISTS, INC. RITRON Standard uniden.

ATRILECTRIC

NO SAUTHE DIS

CIRCLE 243 ON READER SERVICE CARD



IF YOU BUY, SELL OR COLLECT OLD RADIOS, YOU NEED...

Antique Radio's Largest-Circulation

Monthly Magazine Articles - Classifieds - Ads for Parts & Services Also: Early TV, Ham Equip., Books,

Telegraph, 40's & 50's Radios & more... Free 20-word ad each month, Don't miss out!

Free Sample. 6-Month Trial - \$11. 1-Year: \$19 (\$28 by 1st Class). Foreign - Write.

A.R.C., P.O. Box 2-E4, Carlisle, MA 01741

CIRCLE 271 ON READER SERVICE CARD

SPECIALISTS IN FAST TURN P.C. BOARDS

PROTO TYPE P.C. BOARDS AS LOW AS \$25.00

- SINGLE & DOUBLE SIDED
- PLATE THROUGH HOLES
- TEFLON AVAILABLE
- P.C. DESIGN SERVICES

FOR MORE INFORMATION




Midland Technologies

34374 EAST FRONTAGE ROAD BOZEMAN, MT 59715 (406) 586-1190

CIRCLE 252 ON READER SERVICE CARD

Power Pole® Connectors

Tired of looking for power connectors for all those rigs? The Power Poles system is for you!



- 15 30 60 amp @600 volt AC/DC ratings
- Genderless! All connectors mate.
- Polarity is determined when multiple poles are assembled.
- Cannot be mated incorrectly!
- Silver plated contacts mean low resistance 600 micro ohms/PP30)
- · Easy to assemble, crimp and/or solder.
- · Dovetail assembly allows "stacking" multiple poles as

Powerpak 15 - 4 or 30 - 4 with 2 red & 2 black poles

(\$2.50 shipping and handling up to 50 pks. \$10 min. order)

Distributed By: Reighcon Systems 626 S. Blue Sky Dr., Cedar City, UT 84720 Dealer Inquiries Welcome (801) 586-2302

CIRCLE 347 ON READER SERVICE CARD

PC HF FACSIMILE \$79.95

A complete facsimile reception system for your IBM PC or compatible. Receive grayscale images in up to 16 shades or psuedo color depending upon your graphics card and printer. Includes:

Demodulator Software

50 Page Manual Tutorial Cassette

Requires:

PC with 320K HF receiver Serial port Graphics card



Software Systems Consulting 1303 S. Ola Vista San Clemente, CA 92672 (714) 498-5784

CIRCLE 250 ON READER SERVICE CARD

Monitor More!

Universal M-7000

COMMUNICATIONS TERMINAL

- *CW
- **★**Baudot *Sitor A
- *Sitor B *TDM-Moore ★FDM
 - *ASCII High *Literal
- *ASCII Low ★Bit Inversion ★Var. Speed
 - *Databit
- ★FAX AM/FM ★Packet
- *Diversity

This military-grade surveillance decoder offers the ultimate in sophistication and performance for the serious teletype listener. No computer required. Too many features to list here. Write for complete technical specifications. From \$999.00 net.

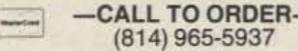
Huge 70 Page SWL Catalog Available for \$1 Refundable

Universal Radio 1280 Aida Drive Dept. 73 Reynoldsburg, OH 43068 Toll Free: 800 431-3939 In Ohio: 614 866-4267





- Built in Sidetone
- · Battery or DC powered
- Reverse Polarity Protection
- Self Completing Dots and Dashes
- 1 YEAR ACE SYSTEMS WARRANTY





Wilcox, PA 15870

Join Barry Electronics as an authorized Dealer

*Continental U.S. PA Res. add 6% tax

DAYTON HAMVENTION **BOOTH # 523**

GIVE YOUR EARS A BREAK!



Auto-Kall AK-10

- · Complete ready to use DTMF selective calling unit
- Use with FM or AM transceiver, scanner, etc.
- Built-in speaker Automatic speaker reset
- · Easy programming with switches · Call light
- Unrestricted 3-digit code, all 16 digits Wrong number reset
- 12 VDC mobile or base with 117 VAC power pack (included)

MoTron Electronics

695 W. 21st Ave. Eugene, OR 97405



(\$3.00 Shipping/ Handling U.S.A)

Call Toll Free 1-800-338-9058 or (503) 687-2118

CIRCLE 127 ON READER SERVICE CARD

73 Amateur Radio • April, 1989 45

SPECIFICATIONS	
Modes & Spreds:	
ASCII	75, 110, 150, 300, 600, 1050, 1200 & 1800 Baud Plus variable non- standard rates from 30 to 251 Baud in 2 baud increments
Packet	300 & 1200 Baud (AX 25)
Blaudot	45, 50, 57, 75 & 100 Baud Flui variable non-standard rates from 30 to 251 Baud in 2 baud increments.
Sitor	Mode A (ARQ) and Modes B (FEC collective and selective) - 100 Baud (with AUTOR automatic feature)
ARQ Moore	2 channel TDM 88, 96 & 100 Baud 4 channel TDM 172, 192 & 200 Baud
ARQ-E	ARQ-E 48, 64, 72, 86, 96, 144 and 192 Baud
ARQ-E3	ARQ-E3 48, 64, 72, 86, 96, 100 192 and 200 Baud
Morse	5 to 120 wpms auto ranging (in 3 ranges)
Bit Inversion	Baudot based codes only - decoder any combination of bit inversions
Three Shift Cyrillic	Available in Baudot and Baudot based codes (video display only)
Literal Display Mode	ASCII. Baudot, SITOR and ARQ in all speeds available in these modes (video display)
Databit Display Mode	Synchronous and Asynchronous from 30 to 251 bands.
Filter Tones	High tone (mark = 2125). Low tone (mark = 1275) fixed shifts of 60, 85, 170, 425, 850, and 1200 Hz, are provided, plus a variable function

Figure 1. M-7000 Specifications.

cies vary with days of the week, propagation, and interference. Listings go out of date quickly as stations change schedules, frequencies, and modes to suit the needs of what is usually a very narrow audience. Some of these channels will only have traffic on them for a few minutes a day, and sometimes they will transmit an idle signal for hours at a time.

Even digital radios don't read out the same frequencies when offset into the sideband or RTTY modes, and some listings are reported in USB and some in LSB, so there is always a possibility of signals plus or minus 3 kHz.

Figuring Out the Mode

The real challenge, of course, is figuring out what's being sent by a signal you stumble upon as you tune around the dial. This is a trial and error process which requires practice as you learn to determine by ear which mode is being used. Osterman says he's working on a tutorial cassette tape of the sounds of the various modes, which will save you days of empirical learning.

To some degree, the M-7000's computer helps by having a mode in which it finds the shift and speed of a RTTY signal. It can select automatically between SITOR A and SITOR B. For the more arcane modes, the error and data LEDs signal when a station is tuned in. All of these, however, can be fooled.

The M-7000 also receives FAX transmissions and works almost identically to the Info-Tech M-800 which I previously reviewed for 73 Amateur Radio. Video FAX is an option which, though providing screen resolutions far inferior to what the M-7000 will produce with a printer, is of great benefit in setting up the equipment and checking out signals without wasting a lot of paper.

You may be surprised to find your two-way ham operations enhanced with the M-7000. It's easy to run receiver audio to both the M-7000 and your RTTY unit, or better yet, to a separate receiver. The nature of RTTY recep-

tion is such that one will usually work better than the other, and the M-7000 offers much more opportunity for tinkering with adjustments.

Diversity reception is a unique feature of the M-7000. The unit accepts audio from two different receivers, which should be connected to two different antennas. The M-7000 switches between the two receivers, depending on which is stronger. The theory is that signals will not fade on both antennas at the same time.

Sometimes it helps and sometimes (especially with a high noise environment) it doesn't, but diversity reception is fascinating to watch. You should try it, especially if you want accurate copy over long periods.

Connections and Interactions

The basic hookup of the M-7000 is simple. It needs audio from a receiver and it supplies video to a composite CRT video display. Digital modes are critical, and quality counts. A high quality receiver makes a big difference, and a high quality monitor and double-shielded coax will reduce noise.

The M-7000 can accommodate either a serial or parallel printer, but FAX operation requires an Epson compatible parallel printer. For careful tuning, especially of the more complex modes, an oscilloscope is almost essential. Any conventional audio or RTTY monitor scope can be hooked up to the M-7000.

You can easily control nearly all the M-7000 functions by sending it an ASCII code from your computer. You can transfer data from the M-7000 to your computer in ASCII text as well, of course. You can save data in ASCII text files in your computer's hard disk drive or on floppy disks, and read, edit, or print them out later. Any communication program will suffice for M-7000 control and data transfer, as will any computer, as long as it has an RS-232 compatible port.

Besides the ability to save your data, control with a personal computer allows you to program the M-7000 for your favorite modes. There are 10 memories built into the M-7000 which are accessible through the keypad, but you'll probably want to set up many more

with your computer. You can even send the M-7000 a code that transfers the status line settings and time of day to the computer so that you don't have to write down the settings. The status line can always be displayed at the bottom of the video monitor's screen.

You could write a short program to control the M-7000, or you could try one of the many programs available that allow sequences of keyboard characters to be programmed with a single key press.

Problems and Solutions

The only flaw of the M-7000 I've discovered in about a half a year of use is a slight amount of RFI from the computer circuitry in the unit. I've heard much worse from other gear, but I was very surprised that the noises were readily receivable, especially between 10 MHz and 20 MHz.

An antenna with a shielded feedline located some distance from the shack would likely solve the problem. The only trouble with that, however, is that I've always used open-wire feeders as the simplest way to get all-band operation into a city lot. You must use shielded video and printer cables to reduce other RFI problems.

The standard 16-button keypad saves money and provides control flexibility, but you have to constantly check the reference card to remember what does what, unless you have a gifted memory or have been using the M-7000 a long time. Keypads with easily changeable labels would be wonderful. Using a computer to set up the M-7000 with macro commands is a way around this.

Universal provides good service, a newsletter for purchasers, a computer bulletin board exchange of station loggings, and firmware updates as new functions are developed. I must quibble a bit about the price of the updates. While I appreciate them, at \$70 a single ROM chip, they do add up.

The M-7000 gives you the chance to have fun listening to what the rest of the world is up to. You feel a real sense of accomplishment when you print out a station for the first time. Also, you'll have something else to talk about the next time you're on the air.

BI	Frame Lett	Frame Right	ARQ-E3		-			Mark
Manual	Auto Sync	Manual Sync	ARG-E3	A	1	2	3	Freq.
BI Automatic	Blt/Char			ARQ-E A	4	5	6	Space Freq.
Split Screen	Blt/Char Down		N N		7	8	9	Shift
Databit Display	Literal Display	Program	Help	E	Tall	0	Baud	1197-10
	LEFT KE	YBOARD		-		RIGHT KEY	BOARD	DE E
SRO	Status	Screen	CIII		NOR/REV	Filter	Start	Memory
Line/Gray	Print	Print	cw		POS/NEG	Tune	Stop	Select
Speed Up	Scroll Up	UOS/PAR IOC	SITOR	NOR	Shift	VFT Group	ATC	ARQ Channel
Speed Down	Scroll Down	Case Change Direction	ARQ-M	MAL	Shift Down	Shift	Input Select	Auto Tune
ASCII	Screen	BAUDOT	PACKET		Alphabet	Demod. Mode	AGC	FAX

Figure 2. The M-7000 front panel, and the function charts for its two keyboards.

1988 CALL DIRECTORY (On microfiche)

Shipping per order \$3

BUCKMASTER PUBLISHING

Mineral, Virginia 23117

703: 894-5777 800: 282-5628

CIRCLE 7 ON READER SERVICE CARD



CIRCLE 268 ON READER SERVICE CARD

Add \$2.50 Ship. & Hand.

IL RES. ADD 6.75% TAX

Allow 1-2 Weeks Delivery.

N6KW QSL Cards

Fox Valley Station

Aurora, IL 60504

(312) 805-5972

The finest QSL Cards at reasonable prices. Basic cards, map cards, cartoon cards, photo cards and more. Your idea converted to ink, or use standard designs. 525 ink colors, any type of card stock. Photos in b/w or beautiful color. Have a card that fits your style. Call or write for free samples and details. Postage appreciated.

Chuck Miller N6KW KW Litho - Dept. 73 P.O. Box 17390 Ft. Worth, TX 76102 (817) 332-3658

NEW IN TIME FOR DAYTON



\$54.99

\$3.50 S/H* measures 5" x 51/4" x 11/2"
*continental U.S. PA res. add 6% tax

- The full function OPTO lambic keyer is small enough to be carried anywhere.
- Powered by battery or DC power source up to 15V.
- The unique OPTO isolator eliminates problems encountered with electro-mechanical switching devices.
- •1 YEAR ACE SYSTEM WARRANTY DEALER INQUIRIES WELCOME



-CALL TO ORDER-(814) 965-5937



ACE Systems RD#1 Box 83
Wilcox, PA 15870

PC Slow Scan \$149.95

A complete slow scan television station for your IBM PC or compatible. Send and receive images in up to 10 shades of gray depending upon your graphics card and printer.

Includes:

Demodulator Software Modulator 75 Page Manual Tutorial Cassette

Requires:

Ham transceiver PC with 640K Parallel Port Graphics Card Tape Recorder Serial port Slow Scan Formats: 8,12,17,23,34,36,48,72 sec.



Software Systems Consulting 1303 S. Ola Vista San Clemente, CA 92672 (714) 498-5784

CIRCLE 244 ON READER SERVICE CARD

Let the Sun Power your Station!



The \$289.95 Bullet-Tested QRV Solar Power Supply keeps your repeater on the air round the clock or powers your 100w HF station 60 hrs a month. Control circuit speeds charge, protects gel cells & sealed batteries. Fully assembled, QRV, portable. Easily expanded.

Add \$10.5&H Air Mail Into \$1 Antennas West

(801)373-8425 Box 50062-S Provo UT 84605

CIRCLE 303 ON READER SERVICE CARD

"CHOICE OF THE DX KINGS"



2 ELEMENT— 3 BAND KIT SPECIAL ONLY

\$24995

FOB Calif.

CONTENTS

- . 8 Fiberglass Arms, 1 pc. White 13 ft.
- 2 End Spiders (1 pc. castings)
- 1 Boom/Mast Coupler, 2" to 2"
- 16 Wraplock Spreader Arm Clamps
 1 CUBEX QUAD Instruction Manual

(Boom and wire not included)

MK III 2 EL COMPLETE "PRE-TUNED"

QUAD ONLY \$299.95
2-3-4 or more element Quads available. Send 50¢ (cash or

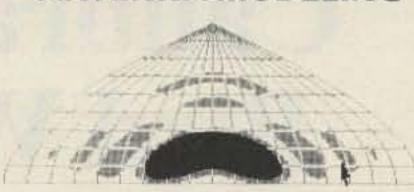
stamps) for complete set of catalog sheets, specs & prices

P.O. Box 732A, Altadena, California 91001

Phone: (818) 798-8106 or 449-5925

YOU CAN'T SAY "QUAD"BETTER THAN "CUBEX"

ANTENNA MODELING



Easy to use, with menus, and optional mouse. Enter parameters, and get a color coded sinusoidal projection of a MW or SW antenna. Move over the projection with a mouse or cursor and read the gain at that point.

LONG WIRE PRO models long wires, vee s, dipoles, and rhombics displaying a sinusoidal projection. \$40

VERTICAL PRO models single verticals or arrays displaying a sinusoidal projection, a ground wave plot, and the impedance of each element. \$80

IBM PC compatible, DOS 2.0 or higher, 256K, CGA or EGA color required. International orders add \$5 shipping.




EPSILON CO

Box 715, Trumbull CT, 06611, (203) 261-7694

CIRCLE 324 ON READER SERVICE CARD

THE MULTIPLE RECEIVER SOLUTION



4 Channel Signal-to-Noise Voter

- · Expandable to 32 Channel by Just Adding Cards
- · Continuous Voting
- . LED Indicators of COR and Voted Signals
- Built-in Calibrator
- Remote Voted Indicators Pinned Out
- 4½ x 6 Double Sided Gold Plated 44 Pin Card
- Remote Disable Inputs
- · MORE

Built, tested and calibrated with manual

\$350.00

Rack mount version also available For more information call or write:

DOUG HALL ELECTRONICS

SEE US AT DATON Voter Department 815 E. Hudson Street Columbus, Ohio 43211 (614) 261-8871

CIRCLE 48 ON READER SERVICE CARD

NEW! ™ORSE © U © OR, Made Easy & Fun

Introducing the most Comprehensive and Easy-to-Use code course available today!

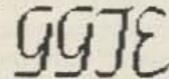
—MORSE TUTOR is available for IBM PC, XT, AT, PS/2 and compatibles.

FEATURING!

- ★ 1-100 word/minute code speeds
 ★ Standard or Farnsworth modes
- Adjustable code frequency
- Over 1 Billion possible random QSOs
- Letter, number, and punct. mark coverage
- * Self calibrating/menu driven design
- ★ Display text—while listening or after copying To Upgrade or learn CW, Send check or M.O. for \$19.95

To Upgrade or learn CW, Send check or M.O. for \$19.9 + \$2 S&H to:

"Morse Tutor is, quite simply, a suberb value" Bryan Hastings, KA1HY July, 1988, 73 Magazine



JULY '88 P. 49

21881 Summer Circle, Dept. MTS Huntington Beach, CA. 92646

CA. Residents add \$1.20 sales tax

NOW AVAILABLE THRU UNCLE WAYNE'S BOOKSHELF,
THE ARRL & FINE DEALERS EVERYWHERE

CIRCLE 339 ON READER SERVICE CARD

Calibration and Repair for Bird Wattmeter Elements

Follow these simple, easy steps—and save big money!

by Francis Kelson HL9BK/K2KSY

ome time ago, I received some burned out and well-used Bird and Sierra wattmeter elements.

As I looked over the elements, I wondered if it was possible to gain access to the passive and active elements inside for replacement or restoration. At 55 bucks per, I figured it was worth my time and effort to check it out, since I had well over a thousand dollars worth laying on the bench in front of me. My investigations paid off handsomely.

The front data plates of most elements are simply glued to the face. Take a sharp-edged instrument, insert it beneath the edge of the plate, and peel it back. Some units have the data plates mounted on with rivets-it's quite simple to drill or buff off the heads to remove the plate. Be sure to keep the data plates since you can reuse them. If the plate is destroyed upon removal, you can replace it with an adhesive metallic tape. When cut to the proper diameter, the tape makes an excellent cover and shield.

A Peek Within

Removing the plate exposes the head of a screw that holds the front brass housing to the unit. You'll notice just below this screw a small hole with just the right diameter to permit the entrance of an alignment tool. If the meter's error is linear (that is, always off by the same amount), a simple tweak of the element's variable resistor, located within, brings the meter within specifications. If there is no variable resistor, remove the mounting screw in the center. This should let the brass housing drop out. There you will find a fixed resistor, which you should replace with a Helitrim 7138 mini variable for future calibration.

Diode Fixes

If the meter's element does not work over the specified frequency range, or if it gives no measurement indication at all, its diode may be defective. As with all wattmeters, the diode is usually the culprit in a failed element. It functions to rectify the incoming signal and to provide something of a DC level. The signal is then filtered as usual by a capacitor, which is followed by one or two load resistors.

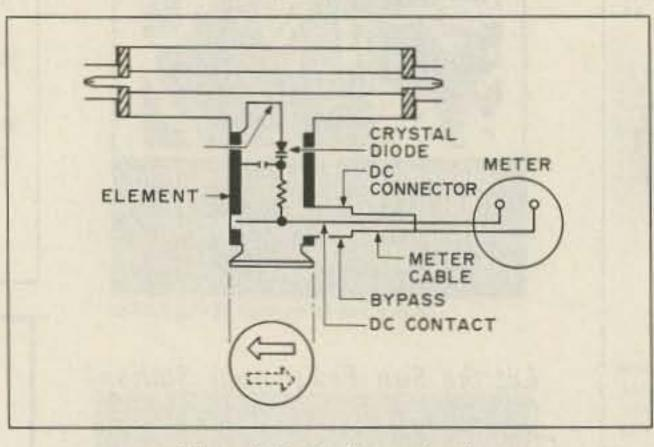


Figure 1. Basic element circuit.

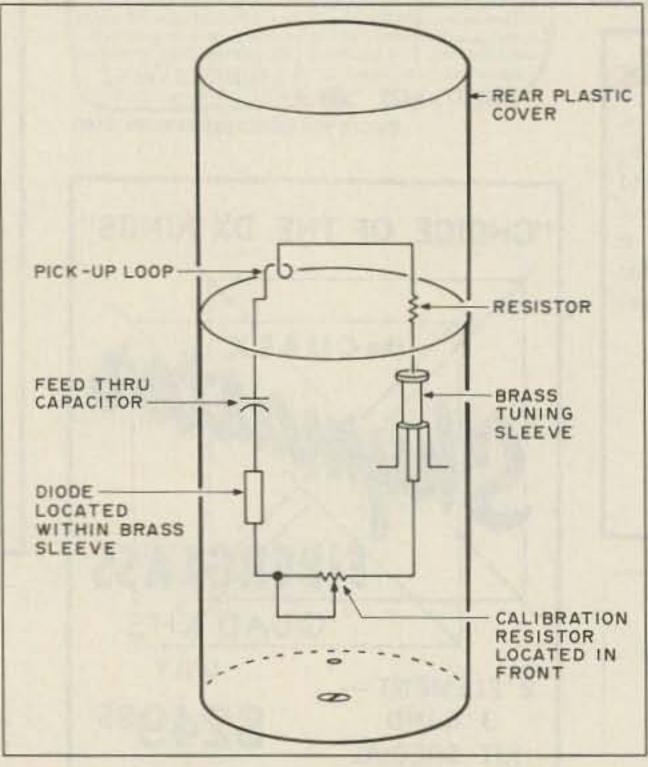


Figure 2. Circuit for the AN/URM -120 element.

To get to the diode, first remove the brass housing in front of the unit, described before. Observe the variable or fixed resistor, and also notice the two recessed screws. Remove them. Then grasp the front housing with one hand and with the other, rotate the plastic cap on the rear. Then exert an outward pressure to force the cap to pop off; this too can be easily replaced.

With the plastic cap removed, notice the two screws in the rear. Desolder the resistor in the front housing. Remove the two screws in the rear and all the components can easily be removed through the rear of the unit.

Check the diode for its proper front-to-

back ratio. If it's incorrect, replace it with a suitable diode with the desired frequency response. Remember that diodes and resistors are frequency responsive. If they've been overheated or burned, their main characteristics have changed.

With the rear plastic cap removed, the first item seen is the diode and load resistor. In some cases, as with the 2 through 30 MHz elements, notice the small ferrite block with several turns of #18 enamel wire wrapped around it. This will also be in shunt with a 6Ω resistor. The resistor needs to be desoldered to check the continuity of the coil, which is around 7Ω . This is used to establish the low frequency response along with a feed-through capacitor, which is normally trouble free. Refer to Figure 1 for the concept details.

Something Old, Something New

Some of the older folk should recognize the element shown in Figure 2the AN/URM-120. It goes all the way back to WWII and is still in use today. Plug those monsters in through the top of the meter housing and rotate the whole slug for forward or reverse.

One of the major wattmeter companies miniaturized the old 120 and created a slug the size of the Bird elements. This one is called the CU2214/U and works considerably better than its older, larger grandfather.

In Figure 2, notice the brass sliding sleeve located on the right side. This is used for frequency response. Within the brass shield, adjust the enclosed diode, the feedthrough capacitor, and the pick-up loop exactly like the CU

753, 754, 755 slugs that went into the AN/ URM-120. The CU2214/U slugs are accessed in the same manner as the Bird elements.

Bird and Sierra wattmeters are known and respected throughout the amateur fraternity and engineering fields. The wattmeters are ruggedly constructed and better able to withstand the rigors of military and amateur service-much better than their digital cousins, more so in higher density RF fields. Although the initial money outlay for wattmeter and elements is high, you can now dramatically reduce further expenses on elements with the tech ingenuity hams are famous for! 73

AERIAL VIEW

Antenna News

Arliss Thompson W7XU RR 3, Box 224 Sioux Falls SD 57106

Predicting Reliable VHF/ **UHF** Coverage

Those of you familiar with the bands above 50 MHz know that, under the proper conditions, some interesting long distance communications are possible at those frequencies. An F2 opening to Europe on 6 meters or a long distance tropo opening on 1296 MHz should excite even the non-VHFer, but unfortunately such openings are not as frequent as we would like. A typical comment on this subject from a ham whose primary interest is HF communications might be something like this: "Sure, the band openings are fun, but I want to work stations more than once a month. Who wants to sit around and listen to receiver hiss all day? Except for rare occasions, you can't work anyone much beyond line-of-sight at those frequencies. Give me 80 meters and you can have everything higher than 30 MHz."

In an effort to counter some of the misconceptions expressed by hams such as the one above, D. W. Bray K2LMG, published an article in the November 1961 issue of QST entitled "A Method for Determining VHF Station Capabilities." Bray's work, which later appeared in The Radio Amateur's VHF Handbook and in the

latest edition of The ARRL Antenna Handbook, showed hams how to estimate the capabilities of their stations and how to determine what sort of coverage they could expect on a day-to-day basis at VHF and above. To do this, the reader had to determine station gain through the use of a number of nomograms, then refer to another nomogram to estimate path loss. If station gain exceeded the path loss, then it should be possible to communicate over the given distance on a daily basis (99 percent reliability, assuming smooth earth between the stations). In brief, his work was a graphical demonstration of the fact that relatively minor changes in station capabilities can yield big improvements in reliable coverage, and that in fact VHF/UHF frequencies are good for much better than line-ofsight communications on a dayto-day basis between wellequipped stations. However, although the concept was interesting, it was rather tedious going through the calculations and working your way through the graphs, especially if you wanted to test a number of possible station configurations.

This month's column is devoted to an effort to model K2LMG's work on a computer. Use of the computer greatly simplifies the analysis and allows proposed changes in the station setup to be

evaluated in moments with minimal effort.

How the Program Works

With this program, the user enters the distance between the transmitting and receiving stations, plus some information about the two stations, then the computer calculates the minimum transmitting antenna gain needed for reliable communications under those circumstances. The need to specify the distance between the stations is obvious: greater transmission distances incur greater losses. It is also necessary to specify the frequency band of operation because losses over a given path increase with frequency. The program asks the user to enter the mode of operation since some modes of operation inherently require greater signal-to-noise ratios than others for effective communication (CW does have its advantages).

Lines 30 through 340 of the program also require the user to enter 7 of the 8 parameters that determine station gain. Those factors are: transmitter power output, transmission feedline loss, transmitting antenna height, receiver sensitivity, receiving feedline loss, receiving antenna gain, and receiving antenna height. The transmission and receiving feedline losses are negative factors that detract from overall station gain while the other items serve to increase it. Later in the program the computer takes this information and converts it into decibels of gain or loss and balances that against the path loss in dB.

Entering the above parameters

is pretty straightforward, except possibly for the receiver sensitivity. Transmitter output in Watts should be readily available, and you probably have a good estimate of feedline losses (if not, that information is available in the various handbooks). The program requires that the receiver sensitivity be entered in dBm (decibels below a milliwatt), a figure that may or may not appear in your rig's manual. If the receiver sensitivity is known for a given signalto-noise ratio, you can calculate receiver sensitivity using the formula:

Receiver sensitivity (dBm) = {10 x log (E x E)} - 107 - S/N where E is the receiver sensitivity in microvolts for a given signal-to-noise ratio, S/N, assuming 50Ω impedance. For instance, if your receiver has a sensitivity of 0.1 microvolts for a 10 dB signal-tonoise ratio, the sensitivity in dBm will be -137. If the only information you have available is your equipment's noise figure you can refer to Bray's nomogram to determine effective receiver sensitivity. (Note that the nomogram gives receiver sensitivity in dBw, not dBm. Since the program uses dBm, use of the nomogram will require the conversion dBm = dBw - 30. Also, that nomogram includes receiving line loss, so if it used to determine receiver sensitivity you will need to enter "0" when the program asks for receiving feedline loss).

Once the above data is entered into the program, the computer does the work. In lines 400-520, the antenna height gain is calculated. At lines 600-610 and at 820.



```
10 CLS
20 PRINT "A program for estimating transmitting antenna gain for
          VHF/UHF operation. ": PRINT: PRINT
305PRINT "Enter frequency band (use upper case letters A,B,C,D,E,F)
400PRINT "
                                 A - 50 MHz
50 PRINT
                                 B - 144
                                 C - 222
60 PRINT
70 PRINT "
                                 D - 432
80 PRINT
                                 E - 902
90 PRINT "
                                 F - 1296
100 INPUT FS
118 PRINT "Enter mode of operation (A.B.C)
120 PRINT
130 PRINT
                                  B - SSB"
150 PRINT "
                                  C - AM"
168 INPUT MS
170 PRINT "Enter distance in miles (>10) between transmitting and
           receiving stations."
180 INPUT D
190 PRINT "Enter transmitting station data:"
200 PRINT "
                  Power output (watts)"
210 INPUT TP
                  Feedline loss (dB)"
220 PRINT
238 INPUT TFL
248 PRINT
                 Antenna height (feet)"
258 INPUT TAH: PRINT: PRINT
260 PRINT "Enter receiving station data:"
270 PRINT
                  Receiver sensitivity (a negative number
                  expressing sensitivity"
275 PRINT "
                  in dB below 1 milliwatt (dBm))"
280 INPUT RS:RS=-RS
285 RS=RS+30
298 PRINT "
                  Feedline loss (dB)"
300 INPUT RFL
310 PRINT
                 Antenna gain (dBd)"
328 INPUT RAG
330 PRINT
                  Antenna height (feet)"
340 INPUT RAH
400 'Calculate antenna height gain'
410 IF TAH =30 THEN THG=20 asteris LOG(TAH/30)/2.302585
420 IF TAH <= 30 THEN GOTO 470
430 IF 20 < D THEN THG=14.95 | asteris | LOG(TAH/30)/2.302585
440 IF 55<D THEN THG=13.29|asteris|LOG(TAH/30)/2.302585
450 IF 65 D THEN THG=11.63 asteris LOG(TAH/30)/2.302585
468 IF 88 O THEN THG=9.97 asteris LOG(TAH/30)/2.302585
478 IF RAH <= 38 THEM RHG=28 asteris LOG(RAH/30)/2.302585
488 IF RAH <= 38 THEN GOTO 688
490 IF 20 CD THEN RHOw14.95 asteris LOG(RAH/30)/2.302585
500 IF 55 (D THEN RHG=13.29 asteris LOG(RAH/30)/2.302585
510 IF 65 D THEN RHG=11.63 asteris LOG(RAH/30)/2.302585
520 IF 80 D THEN RHG=9.97 asteris LOG(RAH/30)/2.302585
600 'Add 4 dB ground reflection gain, receiving antenna'
610 RAG=RAG+4
700 'Calculate effective receiver sensitivity (ERS)'
710 ERS=RS-RFL+RAG+RHG
800 'Calculate effective transmitting gain (ETG), including 4 dB
     transmitting antenna ground reflection gain'
810 TPDB=10 asteris LOC(TP)/2.302585
820 ETG=TPDB-TFL+THG+4
900 'Calculate path loss (PL) at 50/144 MHz'
910 PL=1.078 asteris D+127.59
920 IF D>38.5 THEN PL=.523 asterisiD+148.97
930 IF D>72.6 THEN PL=.295 asteris D+165.52
940 IF D>104 THEN PL=.077 asteris D+188.28
950 IF D>125 THEN PL=197.93
960 IF D>223.5 THEN PL=.179 asteris D+157.93
970 IF D>411 THEN PL=.127 asteris D+179.31
1000 'Adjust PL for increasing frequency'
1010 IF F$="C" THEN PL=PL+3.76
1828 IF F$="D" THEN PL=PL+9.54
1030 IF FS="E" THEN PL=PL+15.94
1848 IF FS="F" THEN PL=PL+19.88 ELSE PL=PL
1180 'Allowance for loss due to fading'
1110 IF D<100 THEN PL=PL+(D/100) asteria 7 ELSE PL=PL+7
1200 'Allowance for signal-to-noise ratios required for different modes
1210 IF M$="B" THEN PL=PL+3
1220 IF M$="C" THEN PL=PL+7 ELSE PL=PL
1300 'Calculate needed transmitting antenna gain'
1310 TAG=PL-ERS-ETG
1400 'Print results'
1410 CLS
1420 IF F$="A" THEN FR$="50"
1430 IF FS="B" THEN PRS="144"
1448 IF FS="C" THEN FRS="222"
1450 IF F$="D" THEN FR$="432"
1460 IF FS="E" THEN FRS="902"
1470 IF FS="F" THEN FRS="1296"
1480 IF M$="A" THEN MM$="CW"
1490 IF M$="B" THEN MM$="SSB"
1500 IF MS="C" THEN MMS="AM"
1518 PRINT "(A) ": PR$: "MHz", "(B) Mode: ": MM$
1520 PRINT "(C) Distance between stations", D, "miles"
1538 PRINT "(D) Transmitter output power", TP, "watts"
1548 PRINT "(E) Transmission feedline loss", TFL, "dB"
1550 PRINT "(P) Transmitting antenna height", TAH, "feet"
1560 PRINT "(G) Receiver sensitivity ",-RS+30,"dBr
1570 PRINT "(H) Receiving feedline loss ",RPL,"dB"
1580 PRINT "(I) Receiving antenna gain ",RAG-4,"dB"
                                           ,-RS+30, "dBm"
1590 PRINT "(J) Receiving antenna height", RAH, "feet"
1600 PRINT: PRINT
1610 PRINT "Calculated minimum transmitting antenna gain (dBd) needed"
1620 PRINT " to overcome path loss (assuming need to maintain high"
1630 PRINT " reliability) is:":PRINT:PRINT
1648 PRINT TAG, "db": PRINT: PRINT
1650 PRINT "Enter 'X' to exit or 'A,B,C,D,E,F,G,H,I,J' to change
             any of the values above.
1660 INPUT R$
1678 IF R$="X" THEN END ELSE PRINT "enter new value"
1680 IF RS="A" THEN PRINT "(A)50 (B)144 (C)222 (D)432 (E) 902
                            (F)1296": INPUT F$:GOTO 900
1690 IF RS="B" THEN PRINT "(A)CW (B)SSB (C)AM": INPUT MS: GOTO 900
1700 IF R$="C" THEN INPUT D:TAG=TAG-4:RAG=RAG-4:GOTO 400
1710 IF R$="D" THEN INPUT TP:GOTO 800
1720 IF RS="E" THEN INPUT TFL:GOTO 800
1730 IF RS="F" THEN INPUT TAH: TAG=TAG-4: RAG=RAG-4: GOTO 400
1740 IF B$="G" THEN INPUT RS:RS=-RS+30:GOTO 700
1750 IF R$="H" THEN INPUT RPL:COTO 780
1760 IF RS="I" THEN INPUT RAG:GOTO 600
1778 IF R$="J" THEN INPUT RAH: TAG=TAG-4: RAG=RAG-4: COTO 470
```

Program that determines reliable VHF/UHF coverage. It uses seven need to make some modifications user-entered parameters that determine station gain. This programs was in the listing. In the past, I have written in GW-BASIC, but should be easily modifiable to run in other forms received requests to rewrite a proof BASIC.

4 dB of additional gain is added in, due to ground reflection gain for the transmitting and receiving antennas. The effective receiver sensitivity is calculated in lines 700-710 and, as noted in the program, the effective transmitting gain is determined in lines 800-820.

Program lines 900-970 calculate the path loss at VHF for the distance between the transmitting and receiving stations. Note that the relationship between path loss over real earth and distance is not a linear one. Bray's article contains some graphs that demonstrate this clearly, and show why relatively minor changes in your station may lead to a notable increase in effective range.

The path loss calculated above is adjusted for increased losses at higher frequencies in lines 1000-1040. Further on, allowances are made for fading (plus or -17 dB from the average level at 100 miles) and required signal-to-noise ratios for modes other than CW.

Finally, in lines 1300-1310, the needed transmitting antenna gain is calculated. If a negative number appears here in the printout, it simply means that station gain could be reduced to the degree indicated while still maintaining contact. Lines 1400-1640 print to the screen the initial conditions specified and the calculated transmitting antenna gain needed for those conditions. Subsequent portions of the program allow a change to be made in any of the initially specified parameters and a new gain figure is then calculated. An example:

Frequency: 144 MHz

Mode: SSB Distance: 100 miles Power out: 10 W

Transmitter feedline loss: 2 dB Transmitting antenna

height: 30 feet

Receiver sensitivity: -142 dBm Receiving feedline loss: 2 dB Receiving antenna gain: 10 dB Receiving antenna height: 50 feet Needed transmitting antenna

gain: approximately 6.8 dB

Other Thoughts

This program was written on a Tandy 1000SX in GW-BASIC. If you have an IBM-compatible computer, you should be able to enter the program as is and have it work. If your computer uses a different version on BASIC, you may gram so that it would run on a Commodore or some other manufacturer's computer. Unfortunately, I do not have access to those machines and cannot supply such listings. I may be able to point out one potential source of difficulty in translating the program, however, and that deals with the calculation of logarithms. Although the program listing has lines containing statements such as "LOG (X)," the computer actually calculates the natural (base e) log, not the base 10 log that is implied. That is why the correction factor of 2.302585 appears in lines using the LOG function. If your computer calculates base 10 logarithms with the LOG command you will need to remove the above noted correction factor to get proper results. It's an easily made correction, but it's an example of what changes may be necessary when translating between different versions of BASIC. (If your computer executes the command "PRINT LOG(100)" and comes back with "2", you know it is already doing base 10 logs).

I am interested in reader-suggested improvements to this program. One likely area for improvement concerns the modeling of the path loss curves that appeared in the original article. While this version of the program gives reasonable linear approximations of the path loss curves, they are just that, approximations. Perhaps some reader has better data and skills in this regard.

Other Business

Fred Sontag N@CAO/KA2XAE sent along some interesting information regarding the February 1989 "Aerial View" column on simple 17m antennas. It seems that Fred has an experimental license to operate on 17 meters and states that he and other members of his experimental group are getting good results with easily built antennas, including dipoles, vee-beams, a modified Butternut ground-mounted vertical, and a G5RV antenna. The experimental group (Bill Orr W6SAI/KM2XDW, California; Stu Cowan W2LX/ KM2XDU, New Hampshire; Bob Stankus WS4I/KB2XCQ, Virginia; Phil Galasso K2PG/KA2XUK, New Jersey; and Fred NOCAO/ KA2XAE, Missouri) hold schedules regularly on Saturdays and Sundays at 1600 and 1900 UTC on 18.111 MHz. While you won't be able to join them on the air until this summer (when the band is scheduled for release to US hams), they welcome signal reports from listeners. 73

wooden dowel for rigidity, drill the vertical and horizontal spreader holes with an offset up to 1/2". Then you can use one solid metal spreader support for adding stability. The 1/2" offset will not make any significant changes in the antenna's performance.

How to Build a Basic Quad

- 1. If you want only the 2 meter antenna, omit all 220 references.
- 2. Study all diagrams and illustrations before continuing. Cut and drill all the hardware.

NOTE: If you're building a dual-band version, be sure to connect the appropriate radios to the coax ends during tune up.

- 3. Before tuning, install all aluminum spreader supports, the metal mast, and hardware that you are going to use. (This allows you to compensate for any reflection.) Make the Bazooka Balun, and firmly tape down the coax and balun to the spreader, boom, and mast.
- 4. Tune up the antenna with as little surrounding metal as possible, and with the quad pointing away from any near structures. Construct the reflector and driver of both bands by dimensions. Do not solder; tape the coax baluns into place.
- Tune-up procedure. For dual-band only: tune up the 220 band antenna first, then the 2 meter band. Because of interaction between the band elements, you will have to refine your tuning on both driv-

For tune-up, use 146.000 MHz and 223.000 MHz. Adjust the driver feedpoints. By increasing or decreasing reflector wire length, you can obtain the lowest SWR reading at the selected frequency. HINT: Adjust the drive's best SWR and trim up with reflector, then go back to the driver and retrim, etc. You can usually expect the following results:

Reflector and Driver Only SWR

144.100	1.7:1223.500	1:1
145.000	1.4:1223.000	1:1
145.500	1:1222.500	1:1
148.000	1:1222.000	1.3:1

6. Permanently install and solder the directors to the specified dimensions. SWR will probably go up, which will require going back to step four and tuning/trimming up again to obtain the best SWR.

Typical Results

144.100	2.3:1224.000	1.2:1
145.000	1.4:1223.500	1:1
145.500	1:1223.000	.1:1
147.500	1:1222.500	.1:1
148 000	1 2-1222 000	1 4-1

- 7. When SWR is as low as you can get it, solder and fasten down the reflector. Recheck the SWR and trim with the driver. Then solder the driver but don't fasten it down.
- 8. Measure all spreader elements to insure a proper diamond shape. Straighten and align spreaders so they line up.

9. If you have a field strength meter or a distant visual repeater, adjust the front lobe for directivity. First, move the horizontal driver spreaders left or right to obtain maximum indication on the field strength or S-meter reading. When sighting down the vertical spreaders, the antenna of the meter or repeater is hidden by the spreaders. This alignment is critical for the accuracy of the beam bearing.

10. You now have a finished antenna! Preserve the antenna in any fashion you deem necessary for your environment. I recommend caulking the coax on the driver feed connections with silicon, brushing marine spar varnish over a coat of paint, and pegging the spreader wooden dowels.

See you on the hunt! 73

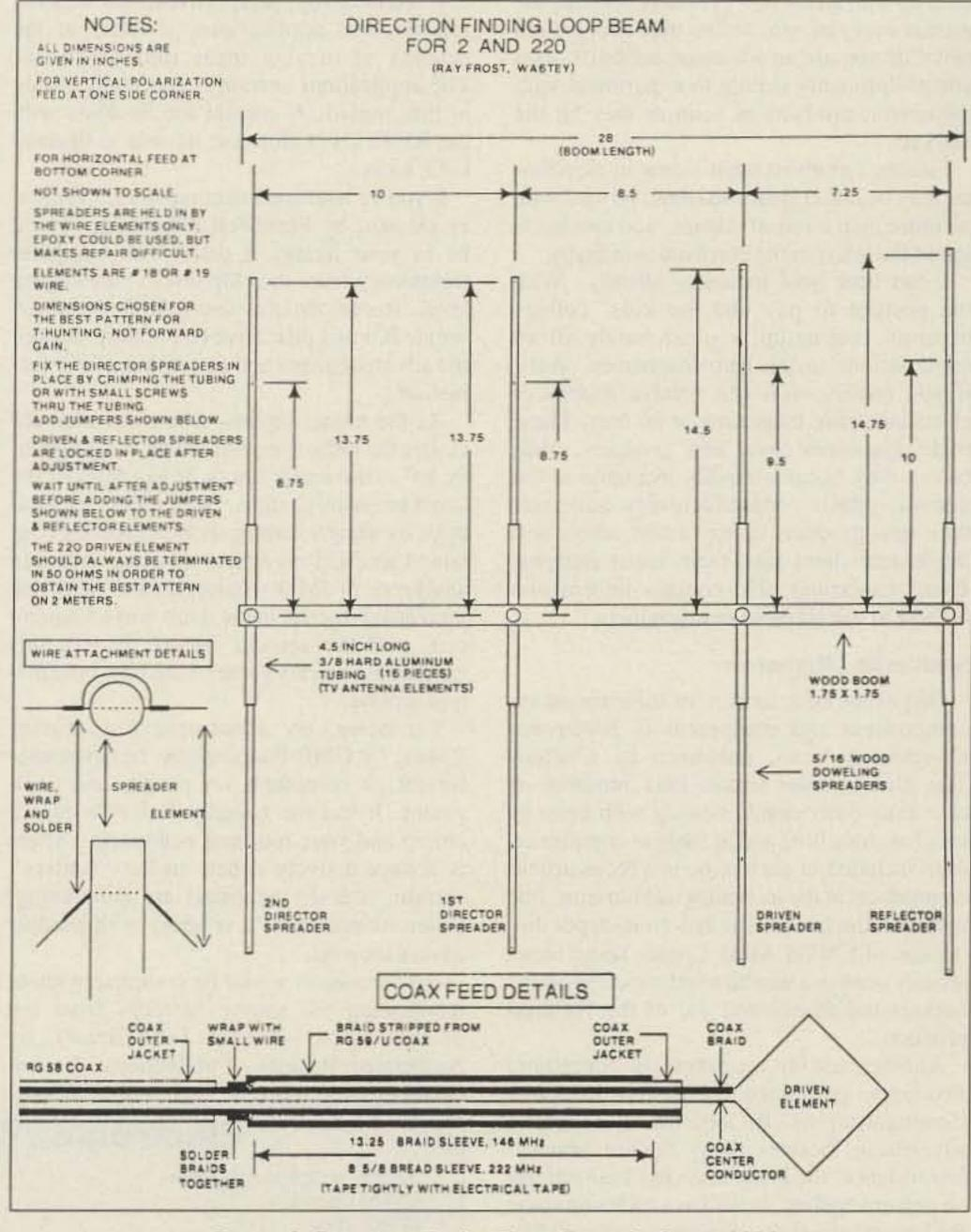


Figure 1. Direction Finding Loop Beam for 2m and 220.

	BASE DIMENS		ATTEMPT ATTEMPT OF THE PARTY OF	many - the seems
Elements	Y	Z*4	Element Spacing	Bazooka
2 meters, 146.000 MH	Hz			
reflector	14.75	86.4	7.25	13.25
driver	14.5	82.0	8.5	
directors	13.75	77.6	10	
1-1/4 meters, 223.000	MHz			
reflector	10	57.0	7.25	8.66
driver	9.5	53.5	8.5	
directors	8.75	50.0	10	

Stay With the State Of The Art

Cheap way to stay on the cutting edge.

by Peter Doherty W1UO

lectronics is a fast-moving industry. Did Lyou ever wonder about how you might keep up with all the new products flooding the market every month, before they become old news? If you are an advanced hobbyist, then you are probably itching to experiment with the newest products as soon as they hit the market.

Finding out about what's new in electronics may be easier than you think. Armed with no more than a roll of stamps, you can be on top of the latest in the electronics industry.

I can hear you moaning already. With the postage to pay and the kids' college expenses coming up, you can barely afford subscriptions to the ham magazines. Well, if you qualify, you can receive dozens of electronic trade magazines at no cost. These trade magazines cover new products, often before they become readily available to the general public. Manufacturers advertise their new products in hopes that others will implement them into their latest designs. These magazines also contain information on how to use all these new products.

Sources and Resources

One of the best sources of information on components and equipment is Electronic Component News, published by Chilton. This glossy, color tabloid lists hundreds of new items each month, dealing with items as small as capacitors and as large as computers. Also included in each issue is a focus article on products at the technological horizon. For instance, the latest issue has an in-depth discussion of CMOS Array Logic. These focus articles contain a wealth of information on the background theory and use of the featured products.

Another useful magazine is Electronic Products, published by Hearst Business Communications. It, too, has a wealth of advertising, besides many feature articles. For instance, the latest issue has four articles on power supplies, as well as articles on static RAMs and electroluminescent displays. The "Products Highlights" section contains brief discussions on the latest in product technology, with good descriptions and prices, while the IC Update section contains the latest lists of new integrated circuits rolling out of the foundries.

Electronic Manufacturing, published by Lake Publishing, focuses more on the actual assembly of electronics instead of the individual components used. Recent articles looked at cabinets, enclosures, and EMI/RFI shielding. This magazine also contains a "New Products" section. If you need to know how to build and where to enclose your latest electronic creation, this is the place to look.

When it gets down to the actual design, a

good source of information is Electronic Design, by Hayden Publishing. With sections devoted to design perspectives, innovations, reports, and applications, it looks at the process of turning ideas into hardware. The applications section is especially handy in this regard. A current article deals with the 80386 CPU chip and its role in desktop CAE tools.

If you're interested in computers, Computer Design, by PennWell Publishing, would be to your liking. It deals with computer technology from the chip level to the system level. Recent articles featured Gallium Arsenide ICs and disk drive technology. Again, the advertisements abound with useful information.

As the name implies, Microwaves & RF covers the radio spectrum, from low frequency RF to the upper limits. It has news of the latest projects, designs, and product technology. Its design feature section recently contained an excellent article on using spectrum analyzers in IMD measurements. With the increasing interest in the microwave frequencies, and the age-old interest in RF, this magazine presents some of the best information around.

For news, try Electronic Engineering Times, by CMP Publications. In newspaper format, it comments on people and companies. It has the friendly feel of a cup of coffee and your morning newspaper. There is always a lively debate in the "Letters" section, and the editorials are stimulating. Given its audience, it is heavy with product advertisements.

No discussion would be complete without mentioning the source of ideas from out of this world-NASA Tech Briefs, by Associated Business Publications. It contains great information on the research of ingenious individuals. Many of the products and ideas are not even on the market yet; they're waiting for some entrepreneur to turn them into reality. Not only does this magazine have sections on electronic components, circuits, and systems, but it also covers physical science, materials, computer programs, mechanics, machinery, fabrication, mathematics, and life sciences. A recent issue featured NASA technology applied to solar powered vehicles. For technology and ideas pushing the outer limits, this magazine makes for fascinating reading.

Getting Connected

It's not hard to tap into this wealth of information. If you are a qualified person, all the above publications are FREE. What qualifies you? You or your company must be involved in the field that the magazine focuses on. First, write to the magazine you're interested in, preferably on company letterhead, and ask for a subscription form. If your line of work is not in electronics, but if you're a dedicated experimenter, then it's up to you to convince the publisher of your qualifications. If you don't qualify for a free subscription, you'll be asked to pay for it. When you receive your subscription card, just fill it out and send it back. About every six to twelve months, you'll be asked to renew your subscription by filling out a new card.

The following list is not exhaustive, but it's a good place to start. Be forewarned, as your name will be put on free subscription mailing lists and magazine offers will flood in. With all the new products and ideas to experiment with, the hardest thing will be finding the time to read all this good information! 78

Electronic Trade Magazines

Electronic Component News Chilton Company

Chilton Way

PO Box 2010 Radnor PA 19089

Electronic Products Hearst Business Communications, Inc.

645 Stewart Ave. Garden City NY 11530

Electronic Manufacturing Lake Publishing Corp. PO Box 159 17730 W. Peterson Road Libertyville IL 60048

Electronic Design/Microwaves & RF Hayden Publishing Co., Inc. 10 Mulholland Drive Hasbrouck Heights NJ 07604

Electronic Servicing and Technology PO Box 12901 Overland Park, KS 66212-9981

Computer Design PennWell Publishing Company PO Box 417 119 Russell St. Littleton MA 01460

Electronic Engineers Times CMP Publications, Inc. PO Box 2010 Manhasset NY 11030

NASA Tech Briefs NASA STI Facility

Manager, TU Division PO Box 8757 Baltimore MD 21240

275 Washington St. Newton, MA 02158 RF Design 6300 S. Syracuse Way Suite 650

Englewood, CO 80111

EDN

52 73 Amateur Radio • April, 1989

THE MOST AFFORDABLE REPEATER

ALSO HAS THE MOST IMPRESSIVE PERFORMANCE FEATURES (AND GIVES THEM TO YOU AS STANDARD EQUIPMENT!)

KIT, ONLY \$675
WIRED \$975
VHF OR UHF



FEATURES:

- SENSITIVITY SECOND TO NONE! GaAsFET front end on vhf models gives 12dB SINAD of 0.12uV (vhf), 0.15uV (220). UHF model 0.25uV std, 0.1uV with optional helical resonator preamp.
- •SELECTIVITY THAT CAN'T BE BEAT! Both 8-pole xtal filter & ceramic filter for > 100 dB at only $\pm 12 kHz$. Helical resonator front end to combat desense & intermod.
- CLEAN, STABLE TRANSMITTER, up to 18W output standard; 50W with accessory power amplifier.
- •FCC TYPE ACCEPTED for commercial high band and uhf.
- Courtesy beep, field-programmable CWID, flutter-proof squelch, automatic frequency control to compensate for off-frequency transmitters (all standard features).
- •Full range of options available, such as autopatch, phone line or radio remote control, sub-audible tones, duplexers.

HIGH PERFORMANCE TRANSMITTERS & RECEIVERS FOR REPEATERS AUDIO & DIGITAL LINKS, TELEMETRY, ETC.

•FM EXCITERS:

Kits \$99, W/t \$179. 2W continuous duty. TCXO & xtal oven options available.

•TA51 for 10M, 6M, 2M,

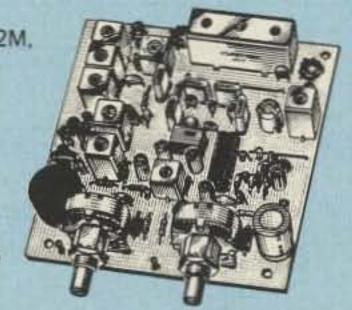
150-174, 220 MHz.

•TA451 for uhf.

FCC type accepted for commercial bands.

- Call for latest information on 900 MHz transmitters.
- •VHF & UHF AMPLIFIERS. For FM, SSB, ATV. Output from 10 to 50 Watts. Several models, kits starting at \$79.

•R144/R220 FM RECEIVERS for 2M, 150-174, or 220 MHz. GaAs FET front end, 0.12uV sensitivity! Both crystal & ceramic filters plus helical resonator front end for exceptional selectivity: > 100dB at ± 12kHz (best available anywhere)! Flutter-proof squelch. AFC tracks drifting transmitters.



- •R451 UHF FM RCVR. Similar to above. Tuned line front end, 0.25uV sens. (0.1uV with optional hel. res. preamp). Kit \$149, w/t \$229.
- •R901 FM RCVR FOR 900 MHZ. Triple-conversion, GaAs FET front end, 0.2uV sens. Kit \$169, w/t \$259.
- •R76 ECONOMY VHF FM RCVR for 10M, 6M, 2M, 220. Without hell res or afc. Kits only \$129.
- •Weather satellite & AM Aircraft receivers also avail.

FCC TYPE-ACCEPTED TRANSMITTERS & RECEIVERS AVAILABLE FOR HIGH-BAND AND UHF. CALL FOR DETAILS.

- Send \$1 for 36 page catalog by return mail. (Send \$2.00 or 4 IRC's for overseas mailing)
- Order by phone or mail
 Min \$3 S & H per order
- •Use Visa, Mastercard, Check, or UPS COD.

GaAs FET PREAMPS at a fraction of the cost of comparable units!



FEATURES:

- Very Low Noise: 0.7dB VHF, 0.8dB UHF
- •High Gain: 13-20dB, depending on frequency
- •Wide Dynamic Range: to resist overload
- •Stable: new-type dual-gate GaAs FET
- * Specify tuning range desired: 26-30, 46-56, 137-150, 150-172, 210-230, 400-470, or 800-960 MHz.



GaAs FET Preamp

similar to LNG, except designed for low cost & small size. Only 5/8 "W x 1-5/8"L x 3/4"H. Easily mounts in many radios.

* Specify tuning range desired: 25-35, 35-55, 55-90, 90-120, 120-150, 150-200, 200-270, or 400-500 MHz.



GaAs FET Preamp with features similar to LNG series, except automatically switches out of line during transmit. Use with base or mobile transceivers up to 25W.

*Specify tuning range desired: 120-175, 200-240, or 400-500 MHz.

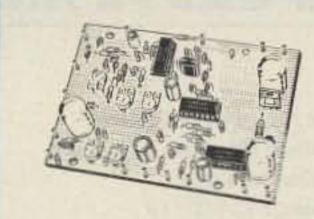
HELICAL RESONATOR PREAMPS

Low-noise preamps with helical resonators reduce intermod & cross-band interference in critical applications.

MODEL HRA-(*), \$49 vhf, \$84 uhf.

* Specify tuning range desired: 142-150, 150-162, 162-174, 213-233, 410-454, or 454-475.

ACCESSORIES



COR-3 REPEATER CONTROL-LER kit. Features adjustable tail & time-out timers, solid-state relay, courtesy beep, and local speaker amplifier.....\$49

CWID kit. Diode programmed, adjustable tone, speed, and timer, to go with COR-3.....\$59

NEW COR-4 kit. Complete COR and CWID all on one board for easy construction. CMOS logic for low power consumption. Many new features. EPROM programmed; specify call letters..\$99

NEW TD-3 SUBAUDIBLE TONE DECODER/ENCODER kit. ...\$24

TD-2 DTMF DECODER/CON-TROLLER kit. Full 16 digits, with toll-call restrictor, programmable. Can turn 5 functions on/off. Great for selective calling, tool\$79

AP-3 AUTOPATCH kit. Use with above for repeater autopatch. Reverse patch and phone line remote control are std.\$79

AP-2 SIMPLEX AUTOPATCH Timing Board kit. Use with above for simplex operation.\$39

MO-202 FSK DATA MODULA-TOR kit. Run up to 1200 baud digital signals through any fm transmitter with full handshakes. Radio link computers, telemetry gear, etc. \$39

DE-202 FSK DEMODULATOR kit. For receive end of link.\$39

9600 BAUD DIGITAL RF LINKS.
Low-cost packet networking system, consisting of new MO-96 Modem and special versions of our 220 or 450 mHz FM Transmitters and Receivers. Interface directly with most TNC's. Fast, diode-switched PA's output 15 or 50W. Call for info on the right system for your application!

RECEIVING

Contra Maria	Antenna Input Rang	Receiver ge Output
000	28-32 50-52 50-54	144-148 28-30 144-148
VHF MODELS Kit with Case \$59 Kit less Case \$39 Wired w/case \$89	136-138 144-146 145-147 146-148 220-222 220-224 222-224	28-30 28-30 28-30 28-30 28-30 50-54 28-30
UHF MODELS Kit with Case \$69 Kit less Case \$49 Wired w/case \$99	432-434 435-437 432-436 432-436 439-25 902-928 902-922	28-30 28-30 144-148 50-54 61:25 422-448 430-450

See catalog for full line of 2w transmitting converters for vhf & uhf. Kits only \$79. Linear Amplifiers avail. up to 50 w.

hamironics, inc.
65-J MOUL ROAD+HILTON NY 14468-9535

Phone: 716-392-9430 Hamtronics Is a registered trademark

A BOVE AND BEYOND

VHF and UHF Operation

Chuck Houghton WB6IGP San Diego Microwave Group 6345 Badger Lake San Diego, CA 92119

10 GHz **Contest Preparations**

For the upcoming 10 GHz AR-RL microwave contest, I would like to cover a few items related to system improvements that can increase your contacts and provide ease of operation. Most of the first items are related to the tripod and antenna system, and how to properly aim a dish antenna at a remote station. In another column, we will cover the use of a grid square direction and distance location program that you can run on your computer, using BASIC.

Also, with news of involvement of amateurs in your local area who are putting on nets for VHF/UHF and microwave activity, we will create a common ground and larger sharing of ideas and construction notes. This assistance can be put to great advantage. We'll cover the antenna and what can be done to improve on the base, and work our way to the feed or system transceiver.

Tripod for a Dish Antenna

A tripod that will support a microwave dish antenna should be sturdy, yet still small enough to be carried or packed in a car trunk for transportation. Camera or general purpose photographic tripods are good for a start, but they are not sturdy enough to hold a small dish antenna. In a pinch, heavily weighted, you can make them work. One possible source of surplus tripods in your area is your local television station, college, or vocational school. Also, check your local land surveyors, as any

from eight to 16 inches in diameter. My tripod uses a setting circle 16 inches wide from the front plate of a radar O-scope. Some people have taken two protractors and placed them back to back to form the setting circle. Whatever you use, mount it in the clear to be able to set your antenna pointing to any compass heading you desire.

Once you have secured your setting circle to the bottom part of the mount, attach a pointer to a part of the mount that will rotate and not be in the way when the mount is turned full circle. Select a spot that will not get in the way

built one out of wood! The equipment is relatively simple, and the finished product works very well. The ball got rolling when several Solfan microwave burglar alarm units came my way for free, motivating me to get them in use on the 10 GHz ham band (10000-10500 MHz). A brief literature search found that others did this with minimal hardware and effort. I was soon on the air talking to myself through a second Solfan at home on the workbench. A first QSO attempt with W6OYJ on Mt. Soledad eight miles away failed. A trip to WB6IGP's test bench soon showed why sirens went off in the neighborhood during transmission-several turns with a screwdriver put it right back on frequency. A few days later, I had my first X-band contact with W6OYJ!

proach when I couldn't locate a

dish antenna or suitable tripod-I

Now I was hooked on the excitement of working other hams full duplex with just a few milliwatts. This excitement wore off, however, when it became apparent that the reliable line-of-sight range was about 25 miles with the small Solfan horn. A dish was the obvious answer, but a search through the local surplus markets turned up nothing. Contest time rapidly approached, so I decided to shift my efforts into building a dish.

The RSGB VHF/UHF Manual has the most comprehensive discussions on dish design parameters. The first decision to make: how large should the dish be? I had to keep it as small as possible,

"... keep the dish accuracy to within 1/16 of a wavelength (0.07")."

of them might just have a surplus tripod available for relatively little outlay. Kerry Banke N6IZW, one of our local group members, picked up an excellent wooden tripod at a local surveyor's shop for next to nothing. It has adjustable legs, and folds up to a very small unit about 21/2 feet long. Check out your local shops to see what you can find. You just might get lucky.

Once you have acquired your tripod, fix a compass setting circle on top of the mount. The compass dial or setting circle should be

when you unlock the mount to lock in a microwave signal. All you need is a short piece of metal or plastic to serve as a pointing indicator. This will be your compass setting pointer, and the dish and pointer are set up to magnetic north first before using.

The rest of this month's column is devoted to Jack N6XQ, and his novel 10 GHz antenna system. Take it away, Jack!

Home-brew Odyssey-10 GHz Antenna System

I came up with a different ap-

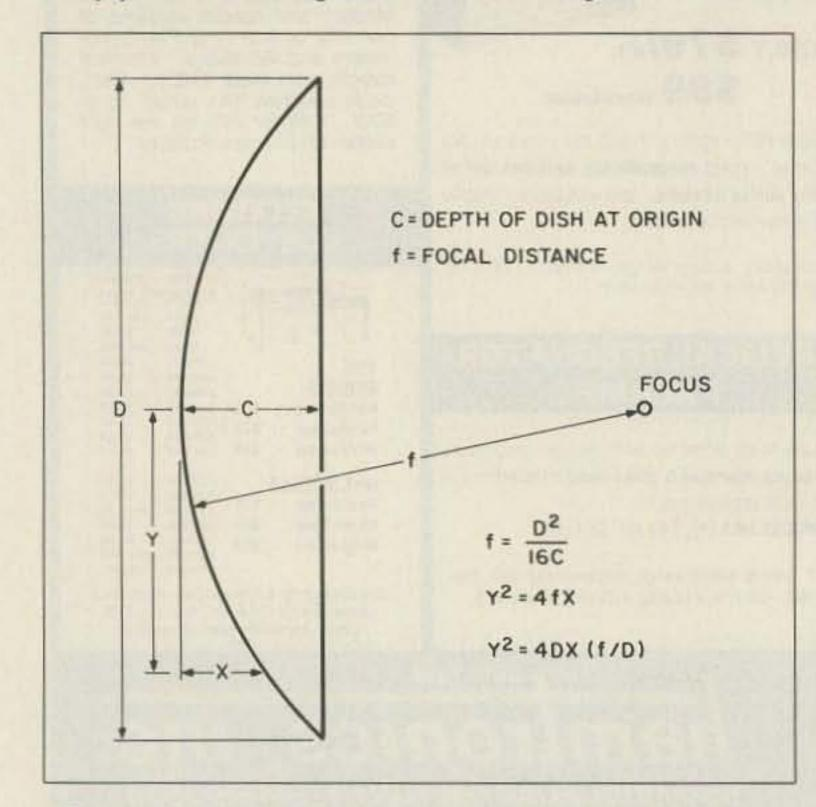


Figure 1. Plan for the paraboloid, showing the relevant dimensions.

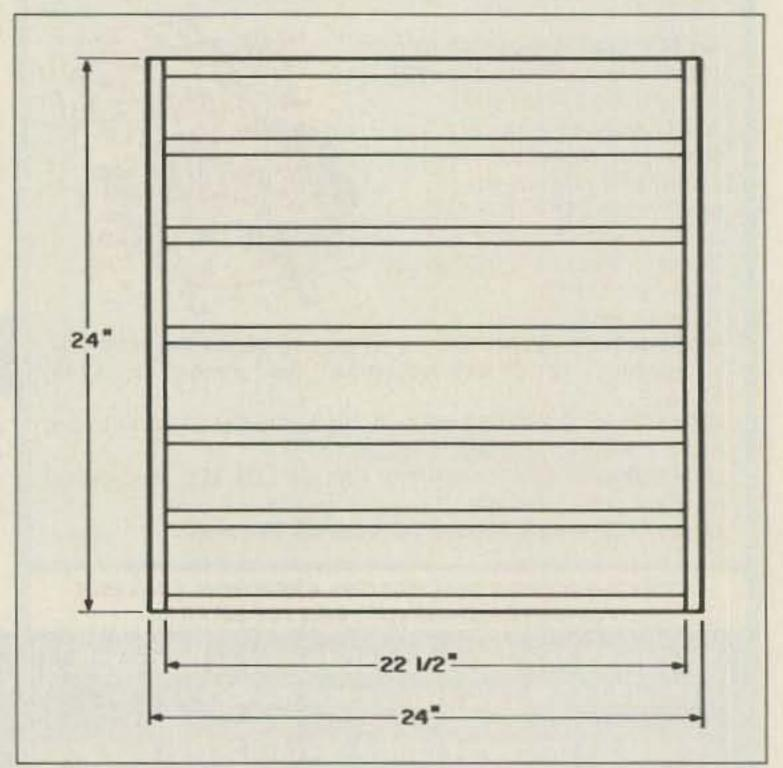


Figure 2. Dish frame layout.



Photo A. Tripod construction with base stabilizer about one foot from the bottom end. Three hinges hold the three legs onto the wood base.

since most 10 GHz contacts are made from high, unobstructed locations, requiring portable equipment. I decided on a two-foot dish which theoretically has a gain of 35 dBi and a beamwidth of three degrees.

One very important advantage in home-brewing a dish is that you can optimize the dish for your feed antenna. Most hams get all excited about finding a nice dish on the surplus market, only to be confronted with the task of building an optimum feed. Through comparative tests, I estimated the Solfan horn antenna to have a gain of 10-11 dBi. After I constructed the antenna, I discovered the gain is actually around 12 or 13 dBi. This problem was easily cured (discussed later). According to my original estimate, the dish is optimally illuminated with a F/D of 0.8. (See next paragraph for explanation.) This is convenient, as it results in a fairly flat dish which is easy to build. The 24-inch dish will have a focal point of 19.2 inches.

Techies, FYI

See Figure 1, the diagram for the paraboloid. "C" is the depth of the dish. This is the line from the center of the dish to the plane described by the dish rim. "D" is the dish diameter. "F" is the focal distance, which is where the incoming wave energy reflecting off the dish maximally converges. This is the obvious place to mount the feedhorn. The three useful formulas here are: $F = D^2/16C$, $Y^2 =$ 4FX, and $Y^2 = 4DX(F/D)$. X and Y are coordinate pairs along the dish curve. Table 1 offers the X/Y pairs for building the dish shown in Figure 2.

Fabricating the Dish

Fashioning a precision parabolic surface is likely the most difficult task for the average amateur. Fiberglass is probably a good material, but it was discounted because it involves making an initial mold, and requires some working experience.

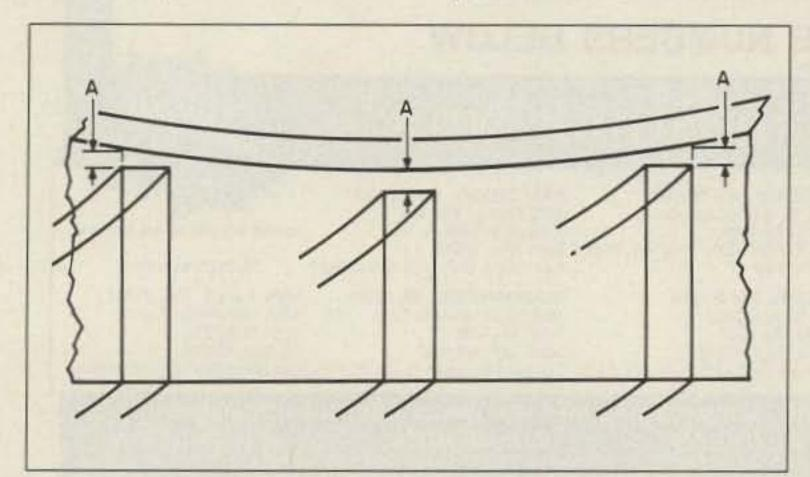


Figure 4. Placement of lateral boards to side boards. For side boards with a thickness of 34", A = .23".




Photo B. N6QO's 10 GHz antenna. Rear view of the dish antenna showing microwave horn antenna feeding the center of the dish. Note the compass degree markings on the base of the unit. The PVC pipe in the center of the mount serves as a bushing.

I had seen articles on wooden dishes with ribs that extend out radially from the center. They usually use round loops of varying diameters for additional strength, and to support the mesh material. What about building a square dish that had support members running in only two orthogonal directions? To my surprise, I discovered that the basic parabolic curve of any structural rib was the same regardless of where it was placed or in which direction it ran. Thus, it was easy to design a square dish and easy to make it with right angle joints. It has an advantage for portable operation, too-the flat bottom is convenient for supporting and rotating the dish at its center of gravity. Figure 2 shows the basic layout of the dish frame.

I recommend using good quality wood to insure lasting accuracy. For the sides and bottom I used some left over 1 x 6-inch door jamb stock that was surfaced on four sides and kiln dried. Equivalent material in the lumber yard costs about 90 cents per foot. You can use 1 x 3s, which cost about 30 cents a foot, for the interior lat-

eral boards. Three-quarter-inch stock is overkill, and the extra milling required to produce halfinch stock is not worth it unless you are considering weight.

Antenna Screen

The mesh used is aluminum insect screening, readily available and inexpensive. The loss with this mesh is negligible, even at K-band. The screening conforms well to the parabolic shape of the relatively flat dish. I applied a coat of enamel over the zinc chromate primer to extend the life of the mesh-important when you live near the ocean!

The theoretical gain of a dish is achieved only when the shape is perfectly paraboloid and optimally fed. A wavelength at 10 GHz is about 1.15 inches. My design goal was to keep the dish accuracy to within 1/16 of a wavelength (0.07 inch). This inaccuracy sacrifices about 1 dB of gain. Gain diminishes rapidly with greater inaccuracy-a 1.9 wavelength (0.128 inch) error results in 6 dB loss! An antenna with this error factor has no more gain than a perfect paraboloid antenna one-half its diame-

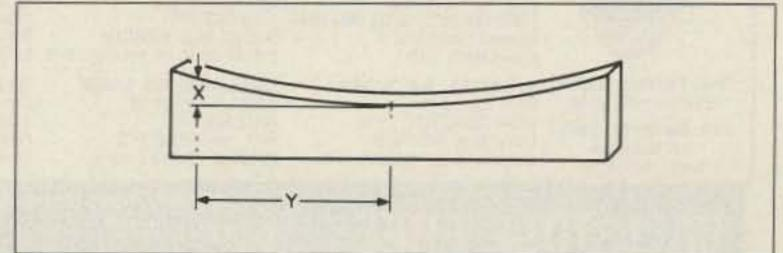




Figure 3. Method for fashioning the template.



STORE BUYING POWER

EFFECTIVE MARCH 1, 1989 ECC HAS JOINED THE AN PADO TULET NATIONWIDE TEAM





HAM RADIO OUTLETS NOW LOCATED IN SALEM, NH WOODBRIDGE, VA

This gives you even better response with low-low outlet prices & rapid deliveries coast to coast.

SEE OUR TOLL FREE NUMBERS BELOW



All Major Brands in Stock Now!

Bob Ferrero W6RJ President/Owner

Jim Rafferty N6RJ VP-National Sales Manager

ANAHEIM, CA 92801 2620 W. La Palma (714) 761-3033, (213) 860-2040 Between Disneyland & Knotts Berry Farm

ATLANTA, GA 30340 6071 Buford Hwy. (404) 263-0700 Larry, Mgr. WD4AGW Doraville, 1 mi. north of 1-285

BURLINGAME, CA 94010 PHOENIX, AZ 85015 999 Howard Ave. (415) 342-5757 George, Mgr. WB6DSV

OAKLAND, CA 94606 2210 Livingston St. (415) 534-5757 Rich, Mgr. WA9WYB IS-880 at 23rd Ave. Ramp

1702 W. Camelback Rd. (602) 242-3515 Bob K7RDH, Gary WB7SLY, Mgr. 5 miles south on 101 from SFO East of Hwy. 17

> **SALEM, NH 03079** 224 N. Broadway 1-800-444-0047 Curtis, Mgr. WB4KZL 28 miles north of Boston exit 1 I-93 Exit 54, I-95 South to US RT 1

SAN DIEGO, CA 92123 5375 Kearny Villa Rd. (619) 560-4900 Tom, Mgr. KM6K Hwy. 163 & Claremont Mesa Blvd.

WOODBRIDGE, VA 22191 14803 Build America Drive 1-800-444-4799 John, Mgr. WB4GJZ

STORE HOURS 10 AM-5:30 PM

CLOSED SUNDAYS

VAN NUYS, CA 91411 6265 Sepulveda Blvd. (818) 988-2212 Al, Mgr. K6YRA San Diego Fwy. at Victory Blvd.

IN CALIFORNIA CALL STORE NEAREST YOU

Call any time zone 800 number during business hours from coast to coast. SOUTHEAST

MID-WEST/WEST ATLANTA, 9 to 5:30 EST ANAHEIM, 9 to 5:30 PST


MID-ATLANTIC WOODBRIDGE, 9 to 5:30 EST

NEW ENGLAND SALEM, 9 to 5:30 EST





Toll free including Hawaii. Phone Hrs: 7:00 am to 5:30 p.m. Pacific Time, California, Arizona and Georgia customers call or visit nearest store. California, Arizona, Georgia and Virginia residents please add sales tax. Prices, specifications, descriptions subject to change without notice.



STORE BUYING POWER

COM IC-761



HF SUPERIOR GRADE **TRANSCEIVER** SALE! CALL FOR PRICE

A Models 25W. H Models 100 W

IC-275A/275H, 138-174 MHz IC-375A SALE \$79995 IC-475A/475H, 430-450 MHz



LOW PRICE!

COM IC-735



100 W, 100 KHz-30 MHz **Dual VFO Receiver**

CALL FOR LOW, LOW PRICE

ICOM IC-781



THE ULTIMATE 150 W, ALL BAND HF TRANSCEIVER

GREAT PRICE!

joined the **HAM RADIO OUTLET**



THIS GIVES YOU EVEN BETTER RESPONSE WITH LOW-LOW OUTLET PRICES & RAPID DELIVERIES COAST TO COAST.

IC-900 **MULTI-BAND** MOBILE



YOU CAN OPERATE SIX BANDS WITH ONE CONTROLLER! 2 MTR 25/45W, 440 MHz 10 MTR, 6 MTR,

220 MHz & 1.2 GHz 10 MEMORIES ARE YOU READY FOR 1.2 GHz OPERATION?

HAND-HELD VHF/UHF



IC-2AT IC-02AT 2MTR IC-3AT 220 MHz IC-03AT 440 MHz IC-04AT IC-4AT

ICOM IC-3210

2M/440 MHz 25/5 WATT EXTENDED RX RANGE



DUAL BAND FM TRANSCEIVER **GREAT PRICE**

All Major Brands in Stock Now!

Bob Ferrero W6RJ President/Owner

Jim Rafferty N6RJ VP-National Sales Manager

ANAHEIM, CA 92801 2620 W. La Palma (714) 761-3033, (213) 860-2040 (415) 342-5757 Between Disneyland & Knotts Berry Farm

ATLANTA, GA 30340 6071 Buford Hwy. (404) 263-0700 Larry, Mgr. WD4AGW Doraville, 1 mi. north of I-285 BURLINGAME, CA 94010 PHOENIX, AZ 85015 999 Howard Ave.

George, Mgr. WB6DSV 5 miles south on 101 from SFO East of Hwy. 17

OAKLAND, CA 94606 2210 Livingston St. (415) 534-5757 Rich, Mgr. WA9WYB IS-880 at 23rd Ave. Ramp

1702 W. Camelback Rd. (602) 242-3515 Bob K7RDH, Gary WB7SLY, Mgr.

SALEM, NH 03079 225 N. Broadway 1-800-444-0047 Curtis, Mgr. WB4KZL John, Mgr. WB4GJZ 28 miles north of Boston exit 1 I-93 Exit 54, I-95 South to US RT 1

SAN DIEGO, CA 92123 5375 Kearny Villa Rd. (619) 560-4900 Tom, Mgr. KM6K Hwy. 163 & Claremont Mesa Blvd.

WOODBRIDGE, VA 22191 14803 Build America Drive 1-800-444-4799

STORE HOURS 10 AM-5:30 PM

CLOSED SUNDAYS

VAN NUYS, CA 91411 6265 Sepulveda Blvd. (818) 988-2212 AL Mgr. K6YRA San Diego Fwy, at Victory Blvd.

CALL TOLL FREE

Call any time zone 800 number during business hours from coast to coast. MID-ATLANTIC MID-WEST/WEST SOUTHEAST WOODBRIDGE, 9 to 5:30 EST ANAHEIM, 9 to 5:30 PST ATLANTA, 9 to 5:30 EST

NEW ENGLAND SALEM, 9 to 5:30 EST





Toll free including Hawaii. Phone Hrs: 7:00 am to 5:30 p.m. Pacific Time, California, Arizona and Georgia customers call or visit nearest store. California, Arizona, Georgia and Virginia residents please add sales tax. Prices, specifications, descriptions subject to change without notice.




Photo C. Front view of N6XQ's completed dish antenna and Solfan feed system, tripod mounted and ready to use. This system works very well and costs little to build.




Photo D. Side diagonal view showing the supporting members holding the wire mesh.

"The RSGB VHF/UHF Manual has the most comprehensive discussions on dish design parameters."

Y

0

1

3

4

5

6

7

8

9

10

11

12

13

14

15

16

17

X

0

.013

.052

.117

.208

.325

.468

.638

.833

1.054

1.302

1.576

1.875

2.20

2.55

2.93

3.33

3.76

ter. Measure and fabricate as accurately as possible. Take care to not rush during cutting and assembly.

Performance

This antenna has really held its own in the field. I have made contacts of 175 and 208 miles with the 10 milliwatt Solfan transceiver system, shown in the photographs. The 208 mile contact was over a water path with station elevations of 400 and 200 feet, respectively. The horn feed antenna was recently trimmed by 1/4 inch to reduce the gain so that it would

match the wooden dish better. Dish gain went up 3/4 dB.

The bottom of the dish frame and the feed horn support have a single piece of wood stock to allow attachment to the top of the tripod base. After marking the lower wood tripod base with a compass dial, this dish

Table 1. X/Y coordinate values for the dish curve, corresponding to an F/D of 0.8. The last five Y values, 13-17, are used only for template to check final alignment.

has everything to enable you to point your microwave dish antenna properly.

Each time you place the tripod in operation, properly position the mount with compass setting circle. Take a compass bearing on magnetic north and set up the front of the dish and the compass pointer to agree, with both pointing toward magnetic north. When you want to aim your dish in another direction, just unlock the upper part of the mount, keeping the compass setting circle in place on the lower part of the mount. Then rotate

> the dish to the new magnetic bearing. By keeping the base of the tripod always pointing direct magnetic north, you don't have to guess about the location of the other station.

The Other Station's **Magnetic Bearing**

Two methods are used to obtain the other station's magnetic bearing from your transmitting location. In the first method, you obtain a large, detailed map of the area. For shortrange, line-of-sight contacts, a standard city Constructing the 10 GHz Tripod

1. Make the template. Select a straight board 34 inches long, and draw the curve, as shown in Figure 3, according to the figures in Table 1. Carefully cut the curve with a jigsaw. Save the concave piece as a template, and for checking the accuracy of the assembled dish. The convex piece can be cut to 24 inches and used as one of the two side boards.

2. Using the template, cut an additional 24-inch side board and seven 221/2-inch lateral boards.

Assemble the two side boards to two lateral boards to form a square. Make the assembly on a perfectly flat surface to preserve dish accuracy. I used a combination of finishing nails, wood screws, and glue to make the frame strong.

4. Assemble the remaining lateral boards in accordance with Figures 2 and 4. Placement of the lateral boards is not critical except for complying with dimensions "A" in Figure 4.

5. File or sand the flat edges of the cut boards to conform to the parabolic shape. Use the 24-inch concave template as a guide.

6. For portable systems to be tripod-mounted, drill a hole in the center of the bottom lateral board to fit a 1/2-inch PVC pipe.

7. Seal and paint the wooden frame for weather exposure. I used three coats of marine spar varnish.

8. Staple the aluminum insect screening to the wooden form. Start with the center lateral board and then with a vertical line down the center. Staple outwards to get the mesh to conform to the parabolic shape, and trim excess mesh.

9. Attach brackets to the back of the frame for a tower mount or to make a wood-bearing assembly using 1/2-inch PVC pipe to secure the dish and tripod top together as pictured.

10. The feed horn can be mounted as shown. The focal point is 19.2 inches. The exact point should be determined experimentally using a beacon or field strength measurement.

...de N6XQ

map works fine, but longer distances may require a US Geodetic Survey map. This penand-ink method works well, but it takes time and care to determine location and compass bearings.

In the second method, you run a grid square program on your computer which uses the six-figure grid square identification, which

you need for exchanging on 10 GHz contacts. (See grid square ID program article in last month's issue.) This program, assembled by Leon WA5BNH, will give you forward and reverse compass bearings as well as distance measurements in miles and kilometers between selected locations. This is the program we use in our San Diego Microwave Group. 73

No gain. No pain.

Maintaining a moderate weight may reduce your risk of heart attack.





American Heart Association

WERE FIGHTING FOR YOUR LIFE



CIRCLE 178 ON READER SERVICE CARD



TEN The "HAM 10" ten meter antenna is designed and manufactured by American Antenna, makers of the world famous K40 Antenna. With a power handling capacity of 1500 watts and a band width of 1.5 mhz between 2:1 SWR points the "HAM 10" is the perfect compliment to all single-band ten meter rigs. The stainless steel base of the "HAM 10" is supplied with an adjustable trunk lip mount. Also available is an optional adaptable heavy duty magnamount. For a free brochure, call 1-800-323-6768 in Illinois 1-800-942-8175.

EXCLUSIVE FEATURES:

- 1 HANDLES UP TO 1500 WATTS!
- ② METALPLAS CONSTRUCTION.
- 3 30° ROTATION OF BASE.
- 4 STAINLESS STEEL WHIP AND BASE.
- ⑤ MOUNTS ANYWHERE ON ANY VEHICLE!
- ⑥ FULLY ASSEMBLED WITH 18' of RG-58 COAX.
- (7) COMPUTER DESIGNED ISOLATION CHAMBER.

For A Free Brochure, Call: 1 800-323-6768 IN IL. 1 800-942-8175 TLX# 6871370 K40INTL(Or Write) AMERICAN ANTENNA 1500 EXECUTIVE DR. ELGIN, IL. 60123

Half-Square QRV-DX Monobanders

Work DX with No Tower and No Amplifier. Cut noise, cut near sigs, build DX sigs, kill QRM. 10 Meters 15 Meters 20 Meters 40 Meters S29,95 S39,95 S49,95 S69,95 Coax Feed, Broadside Pattern, Low Profile, Ready to Use S29.95 S39.95 Highest DX Gain per Dollar To order add \$5 Postage & Handling. -Antennas West by 1st class mail. Box 50062-S, Provo. UT 84605 (801) 373-8425

CIRCLE 90 ON READER SERVICE CARD

NEW ONLINE CALL DIRECTORY

Our new HAMCALL service gives you 494,114 + Hams, via your computer. \$29.95 per year — unlimited use!

BUCKMASTER PUBLISHING

Mineral, Virginia 23117 703: 894-5777 800: 282-5628

CIRCLE 156 ON READER SERVICE CARD

BATTERIES "R!

You've bought our replacement batteries before... NOW YOU CAN BUY DIRECT FROM US, THE MANUFACTURER!



ICOM CM2, PB2 7.2v @ 500MAH CM5, PB5 10.8v @ 500MAH **SUPER 7S & 8S** 13.2v @ 1100MAH

9.6v @ 1200MAH (base charge only - 1" longer) Introductory Offer!

SUPER 7S & 8S - \$64.95 each

APRIL SPECIAL!

On all ICOM Products an additional 10% OFF on orders received in April! Look for next month's MAY Special!




YAESU/MAXON

*FNB-10 7.2v @ 600MAH FNB-12 12v @ 500MAH *FNB-10(S) 7.2v @ 1000MAH

same size case as FNB-12

Introductory Offer!

P4W 11v @ 500MAH - \$22.63 FNB-2 11v @ 500MAH - \$22.63



Made to your specifications.

KENWOOD

PB-21-\$13.75, PB-25-\$20.00 PB-26-\$20.00 ICOM

BP-5-\$23.00, BP-3-\$18.95, BP-7, BP-8



for postage and

handling.

MasterCard and Visa cards accepted. NYS residents add 81/4% sales tax. Add \$3.00



SOURCE FOR ALL YOUR COMMUNICATION TERY REPLACEMENT NEEDS.

Prices subject to change without notice.

W & W ASSOCIATES

29-11 Parsons Boulevard, Flushing, N.Y. 11354

WORLD WIDE DISTRIBUTORSHIPS AVAILABLE. PLEASE INQUIRE.

In U.S. & Canada Call Toll Free (800) 221-0732 • IN NYS (718) 961-2103 • Telex: 51060 16795 • FAX: (718) 461-1978

SEE US IN

FOR SHOW

SPECIALS!

DAYTON

UNCLE WAYNE'S BOOKSHELF

Aw right, a'ready! NOW, the popular electronics and amateur radio books you've been hounding poor old Uncle Wayne for are here! Now you can build up your hamshack library with these soft-cover favorites ... AMATEUR

The Packet Radio Handbook

by Jonathan L. Mayo KR3T "... an excellent piece of work. Well worth reading for both the experienced and the new packeteer...the definitive guide to amateur packet operation."

-Gwyn Reedy W1BEL Only \$14.95

The Beginner's Handbook of Amateur Radio -2nd Edition

by Clay Laster Combines theory and practice in an easyto-understand format, and provides infor-

mation for choosing and installing radio receivers and transmitters, antennas, transmission lines, and test equipment. 400 pages, 291 illustrations \$16.95

*BX Power: Effective Techniques for Radio Amaleurs

by Eugene B. Tilton K5RSG

RADIO

256 pages, 10 illustrations \$10.00

The Magic of Bam Radio

by Jerry Swank W8HXR

The next time you want to get someone interested in hamming, lend 'em a copy of Jerry's fascinating book. We've had a fantastic history, helped in all sorts of emergencies-even in Antartic exploration. How about donating one of these to your local school library? Special \$3.95



. Transmitter Bunting: Radio Direction FindingSimplified

by Joseph D. Moell KOOV and Thomas N. Curlee WB6UZZ 336 pages, 248 illustrations \$17.95

The Digital Novice by Jim Grubbs K9EI

Your guide to the fascinating worlds of communication that have just opened for thousands

of amateur radio operators. Now you can learn about everything from Morse code to the latest in packet radio technology. \$8.95

*RTTY Today

by Dave Ingram K4TWJ

The new and only up-to-date RTTY book in existence. Covers all facets of RTTY-RTTY and Home Computers-most comprehensive RTTY guide ever published. Fully illustrated. A must for RTTY fans. 112 pages. \$8.95

*Shortwave Claudesline Confidential

by Gerry L. Dexter

Fascinating reading-new book covers all clandestine broadcasting, country by country-tells frequencies, other unpublished informa-

tion-spy-insurgents-freedom fightersrebel-anarchist radio-secret radio-covers all. Current publication. 84 pages \$8.95

-1949 Passport to World Band Radio

by International Broadcasting Services, Ltd.

You can have the world at your fingertips. You'll get the latest station and time grids, the 1989 Buyer's Guide and more. 416 pages. \$14.95



A complete directory listing all domestic

and foreign station frequencies data from 1.6 MHz to 30 MHz. Over 6,000 listings of Air Forces, Navies, Army, energy, emergency, spy, smugglers, pirate/clandestines, aero federal space, interpol and many more services. Covers all types of transmission modes. SSB, RTTY, FAX, CW and AM, \$17.95

The Hidden Signals on Saleillie TV

DIGITAL NOVICE

by Thomas P. Harrington and Bob Cooper Jr. New book shows and tells how to tune in the many thousands of

Telephone, Data, Telex, Teletype, Facsimile Signals on most of the TV Satellites, covers equipment, hook-ups, where to tune. Only book covering these secret signals on the satellites, plus all subcarriers. 234 pages. \$19.95



Floppy disk for IBM PC, XT, AT and compatibles. Learn the International Morse code or improve your capabilities. One diskette will take you from beginner through extra class in easy self-paced lessons. Standard or Farnsworth mode. Code speeds from 1 to over 100 words per minute. \$20.00



*The Commodore Ham's Companion

by Jim Grubbs K9EI

160 pages of useful information on selecting a Commodore computer for the ham shack, where to find specialized programs, the Commodore-packet connection, and more! \$9.95

*Master Bandbook of 1001 Circuits - Solid-State E Gillion by Kendall Webster Sessions

With this outstanding reference in hand, electronics hobbyists and professionals will never have to search for schematics again. Completely updated, the book is thoroughly indexed and all 1001 circuits are clearly illustrated. 420 pages. \$19.95 soft cover



*World Press Services Frequencies (RTTY)

by Thomas Harrington W8OMV

A comprehensive manual covering Radioteletype news monitoringcontains all information-antenna, receivers, terminal units, plus three extensive frequency lists. Covers 65 World Press Services broadcasting in English. "The Original Press Book." 84 pages. \$8.95

. Radio Bandbook, 23rd Edition

William I. Orr W6SAI

(Hard cover only) This book is filled with 840 pages of everything you wanted to know about radio communication. You will get an in depth study of AC/DC fundamentals, SSB, antennas, amplifiers, power supplies and more. \$29.95

.Basic AC Circuits

by Stanley R. Fulton/John Rawlins

A step by step approach for the beginning student technician or engineer. Covers concepts, terms and mathematics required to understand AC circuit problems in an easy to read format. \$24.95

Easy-up Anicanas for Radio Listeners and Hams

by Edward M. Noll

Would you like to learn how to construct low-cost, easy-to-erect antennas? Easy-Up Antennas will help you do just that. \$16.95

*Forrest Mims' Circuit Scrapbook II

by Forrest M. Mimms, III

From the articles in this book you will learn how-to information that will enable you to experiment with MOSFET, analog and digital circuits, laser diodes and opto electronics! \$19.95

UNCLE WAYNE'S CODE TAPES

We've had so many phone calls from people wanting our famous 73 code tapes that we've decided to bring them back!

"Genesis"

\$5.95

5 wpm-This is the beginning tape, taking you through the 26 letters, 10 numbers and necessary punctuation, complete with practice every step of the way. The ease of learning gives confidence even to the faint of heart.

The Stickler"

\$5.95

6+ wpm-This is the practice tape for those who survived the 5 wpm tape, and it's also the tape for the Novice and Technician licenses. It is comprised of one solid hour of code. Characters are sent at 13 wpm and spaced at 5 wpm. Code groups are entirely random characters sent in groups of five-definitely not memorizable!

Back Breaker"


\$5.95

13+ wpm-Code groups again, at a brisk 13+ wpm so you'll be really at ease when you sit down in front of a steely-eyed volunteer examiner who starts sending you plain language at only 13 per. You'll need this extra margin to overcome the sheer panic universal in most test situations. You've come this far, so don't get code shy now!

Courageous

\$5.95

20+ wpm-Congratulations! Okay, the challenge of code is what's gotten you this far, so don't quit now. Go for the Extra class license. We send the code faster than 20 per. It's like wearing lead weights on your feet when you run; you'll wonder why the examiner is sending so slowly!



An OM of yours borrowed a prized copy of 73, and now it's among the missing. Let Uncle Wayne help restock the issues in your almost complete 73 yearly volumes from July 1980 to the present.

Write us today for the copies you need from July 1980 to the present only. Sorry, but we've sold out all but a few collector's copies prior to July 1980.

JULY 1980 to present . . . \$4.00 each including postage and handling

CB-TO-TEN

73 has led the way on CB-to-10 meter conversions. Take advantage of our offer to help you get on 10 meters before the sunspots peak again. It's easy and saves you money!

#	Title	Issue
1	Bandplan and Crystal Info	May 77
- 2	Conversion Data	May 77
3:	Radio Shack TRC-47	Jul 77
. 4	E.F. Johnson Messenger 123A	Jul 77
5	Hy-Gain 670B	Jul 77
6	Antenna Suggestions	Dec 77
7	Radio Shack Realistic TRC-II	Dec 77
8	The Publicom I	Feb 78
9	How about SSB Conversions?	Jul 78
10	Radio Shack TRC-11 and TRC-74	Aug 78
11	Radio Shack Realistic Mini 23	Sep 78
12	Hy-Range 681A [Hy-Gain]	Sep 78
13	Kraco KCB-2310B	Oct 78
14	Lafayette Telsat SSB-75	Nov 78
15	Radio Shack Realistic TRC-452	Nov 78
16	CB Walkie-Talkie Conversion	Nov 78
17.	Sharp Model CB-800A	Jan 79
18	SBE Sidebander III and Pace 123A	Jan 79
19	Midland 13-882C and Other PLL Rigs	May 79
20	Lafayette SSB-75 and SSB-100	Jun 79
21	Royce 1-655	Nov 79
22	Johnson Viking 352	Nov 79
23	CB to 10 FM - Part I	Jan 80
24	CB to 10 FM - Part II	Feb 80
25	More Talk Power for the TRC-11	Mar 80
26	Sears RoadTalker 40	Mar 80
27	Penney's SSB Rig	Apr 80
28	The Poly Paks 40-Channel CB Board	Jun 80
29	The Cobra 132	Jul 80
30	New Life for 55B CB Rigs	Jul 80
31	Double Your Channels in SSB Conversions	Jul 80
32	On Ten FM	Aug 80
33	Put That Hy-Gain CB Board to Use	Sep 80
34	Peaking and Tweaking Hy-Gain Boards	Mar 82
35	CB to CW? (Hy-Gain)	Jul 82
36	Maximum Modulation for CB Conversions	Dec 82
37	Beef Up Your CB-to-CW Conversion	Feb 83
100	AND A SECOND SEC	E 50 LF - (3-3)

Send \$3.00 for the first article and \$1.50 each thereafter. Just choose the article numbers and call with a credit card number or send a check or money order to: CB to Ten, 73 Amateur Radio Magazine, WGE Center, Peterborough NH 03458 (603-525-42011

UNCLE WAYNE'S BOOKSHELF

*First Book of Modern Electronics Fun Projects

Edited by Art Salsberg

Looking for a way to have fun, increase your technical expertise, and save money - all at the same time? This unique compendium chock-full of projects will show you how. \$19.95

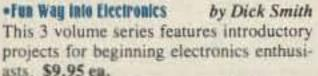
*Commodore 64 Troubleshooling & Repair Guide-

This book will guide you step by step through the complexities of making simple repairs to your Commodore 64. \$19.95

by Robert C. Brenner

*C64/126 Programs for Amateur Radio & Elec-Ireaics by Joseph J. Carr

The electronics hobbyist, programmer, engineer and technician will enjoy the taskoriented programs for amateur radio and electronics in this book, \$14.95



 Vol 1 includes 20 projects on basic materials and tools, component discriptions and a guide to successful projects.

• Vol 2 gives 20 projects covering topics such as soldering onto circuit boards, using multimeters and reading circuit diagrams.

 Vol 3 covers advanced projects investigating integrated circuits, constructing PC boards and building a mini synthesizer.

*Basic Electricity/Electronics

by Robert R. Manville In this basic electricity/electronics series of textbooks a modern programmed format is used to present the material in a logical and

easy-to-understand way. \$11.95 ea • Vol 1 introduces the student to the basic concepts of circuit fundamen-

• Vol 2 (How AC/DC Circuits Work) This volume builds on the basics. It gives detailed information on series and parallel circuits; effects on inductance, capacitance and transformer action.

*Solid-State Projects You Can Build by Rudolf F. Graf/George J. Whalen Have you searched for challenging innovative projects, imaginatively

designed and skillfully debugged to stimulate your own creative thinking? If so, this book was written for you! \$10.95

*The 555 Timer Applications Sourcebook with by Howard M. Berlin This book is about the 555 timer. It will

show you how to use it by itself and with other solid state devices. \$9.95

*IC Users Casebook by Joseph J. Carr This book was written for electronics hobbyists to provide insight into how practical ICs work in actual circuits. \$12.95



*178 IC Designs & Applications

by Robert Mendelson

Most integrated circuits used in the design of electronic devices are linear ICs. This book provides a complete understanding of these circuits, \$12.95

Crash Course in Electronics Technology

by Louis E. Frenzel, Jr.

With a proven format of programmed instruction, this book teaches you the basics of electricity and electronics in a step-by-step, easy-tounderstand fashion, \$21.95

Shortwave Radio Listening with the Experts

by Gerry L. Dexter

Do you sit for long hours in front of a radio receiver listening to faint sounds and noises? Then you're a SWL'er or DX'er, and you can probably use some help. \$22.95

·Mastering Packet Radio: The Hands-on Guide

Packet radio is the hottest, most rapidly expanding area of amateur communications. Written for the amateur enthusiast, mastering Packet Radio will put you on the cutting edge of this digital communications revolution \$12.95

*ABC's of Electronics by Earl Jacob Waters Written for anyone wanting to learn the basics of electrones, this is a comprehensive, well illustrated look at the fundamentals of electronics and electronic applications. \$12.95

by Dave Ingram K4TWJ



THE WORLD

Is Yours For Only \$4.00



Yes, places you've never even heard of! Nearly 400 DX countries gleaned from the Awards Lists of dozens of IARU members-more countries than any other map available anywhere! ARRL's DXCC map doesn't even come close!

Uncle Wayne's Bookshell Order Form ☐ The Packet Radio Handbook \$14.95

☐ The Beginner's Handbook of DX Power: Effective Techniques for

Radio Amateurs \$10.00 ☐ Transmitter Hunting: Radio Direction

Finding Simplified\$17.95 ☐ The Commodore Ham's Companion \$ 9.95 ☐ Master Handbook of 1001 Circuits \$19.95

☐ World Press Services Frequencies (RTTY) \$ 8.95 □ RTTY Today\$ 8.95

☐ Shortwave Clandestine Confidential \$ 8.95 ☐ Shortwave Directory \$17.95 ☐ The Hidden Signals on Satellite TV \$19.95

☐ GGTE Morse Tutor floppy disk \$20.00 ☐ Radio Handbook \$29.95

☐ Easy-Up Antennas for Radio Listeners & Hams.....\$16.95 ☐ First Book of Modern Electronics

☐ Commodore 64 Troubleshooting & Repair Guide\$19.95 C64/128 Programs For Amateur Radio . . \$14.95

☐ Fun Way Into Electronics Vol. 1 \$ 9.95 ☐ Fun Way Into Electronics Vol. 3\$ 9.95 ☐ Basic Electricity & Electronics - Vol. 1 . . \$11.95

☐ Basic Electricity & Electronics - Vol. 2 . . \$11.95 ☐ Solid State Projects You Can Build \$10.95 ☐ 555 Timer Applications Sourcebook \$ 9.95

☐ 178 IC Designs & Applications \$12.95 ☐ Forest Mims' Circuit Scrapbook II \$19.95 ☐ Crash Course in Electronics

Technology\$21.95 ☐ Shortwave Radio Listening with ☐ Mastering Packet Radio \$12.95 ☐ ABC's of Electronics\$12.95

☐ Magic of Ham Radio\$ 3.95 □ 1989 Passport to Ham Radio \$14.95

☐ Back Breaker Code Tape \$ 5.95 ☐ Courageous Code Tape\$ 5.95

□ DX World Map\$ 4.00

You may order by mail, telephone, or fax. All payments are to be in U.S. funds. Please add \$2.50 for shipping and handling for all orders except "CB to 10" and Back issues of 73 Magazine. Allow 3 weeks for delivery.

Name

Street Address

City

Card #

DAE

□ MC

State

□ VISA

Check/Money Order

Expiration Date _

Zip

Telephone: (603) 525-4201, FAX: (603) 525-4423

Mail: 73 Magazine, Att. Uncle Wayne, Rt. 202 North, Peterborough, NH 03458



Advanced Technology PacComm • Enduring Value

9600 Baud Packet System

Introducing the next generation in packet performance: A complete line of affordable 9600 baud packet equipment to support both network nodes and local packet users. The modern is based on PacComm's successful 9600 baud commercial modem design (exclusively licensed from James Miller, G3RUH). It is a high performance FSK design using innovative signal processing techniques to comply with FCC bandwidth limitations on the 6 and 2 meter amateur bands as well as higher frequencies. The modem connects to the radio internally and may not be suitable for use with all existing radios.

Other packet manufacturers plan to offer equipment compatible with the PacComm 9600 Packet System.

We accept major credit cards. Order Toll Free: 1-800-223-3511

Technical support line: (813) 874-2980

MODEM CARD - Add on internal modem card for TNC-2 and clones, and all PacComm TNCs... \$99.95 fully tested and ready to install.

EXTERNAL MODEM - Encased 9600 baud modem with front panel LED displays and cabling for most popular packet controllers including the PK-232... \$159.95. (Avail, late April)

HIGH SPEED DIGITAL RADIO - Digital transceiver consisting of digital 2-5 watt RF deck and 9600 baud modem. \$329.95 to \$399.95 (Avail. in May)

COMPLETE HIGH SPEED PACKET UNIT - Integrated digital transceiver, packet TNC, and 9600 baud modem ready to attache to your computer or terminal and antenna... \$449.95 to 519.95 (Avail, in June)

Pac	Comm •	3652 West Cypress Str	eet • Tampa, Florida 33607
Please seni	d info on:		□ FREE Catalog
Name			Call
Address			
State	Zip	Card#	Exp. Date
MONEY BA	ACK GUARA	NTEE! Add \$4.00 shipping/hand	dling per order. FL residents add 6% sales tax.

EATHER STAR A Power-Packed Micro by DIGITAR Weather Computer for Your Station... Reads Wind Speed (MPH/KPH) - Hi Gusts - Wind Direction Temperature (Present-Hi-Low) • Wind Chill • Scans All! DIGITAR





Protect Your Antenna & Home!

Major Credit Card give number, expiration and signature.

A must in every shack. Now you can scan...heavy Wind Gust... Wind Direction... Temp HI/Lo and more! Get your own computerized weather station at an incredibly low, affordable price.

The New Azimuth Weather Star by Digitar is a high quality, powerpacked weather computer, just loaded with features. Gives you accurate weather data...right in your shack...at the touch of a finger Created with the latest CMOS micro-chip technology.

You Get All These Exciting FUNCTIONS & FEATURES with the TW2...

HANDY, COMPACT SIZE: 2位"×2位"×1位"

LARGE, EASY TO READ LCD READOUT Gives you Wind Speed . Records High Wind Gusts . Wind Direction . Wind Chill Factor . Outside Present Temperature (Remote sensor included) . Records High/Low Temperature . Reads in Fahrenheit, Celsius, Miles/Hour, or KM/Hr . Programmable Scan! . Operates on DC (Batteries Not Included) or AC with Optional adaptor.

Your TW2 SYSTEM COMES COMPLETE WITH • TW2 Weather Computer . Anemometer & Wind Vane made of high impact, UV resistant plastic, with stainless bearings & shaft for years of trouble free service * 40 Feet of Cable lead-in with connectors * Outside Temperature Sensor . & Mounting Hardware .

> And it's MADE IN AMERICA! YOUR SATISFACTION GUARANTEED! Or return in 10 days for a complete refund?

1 YEAR Limited WARRANTY from Manufacturer!



Your SPECIAL **FREE BONUS** Order TODAY!

FAX: 813-872-8696

CIRCLE 152 ON READER SERVICE CARD

Get the famous Azimuth World Time. Dual-Zone 24-Hour Station Clock Displays Local & Intl. in 15 Cities/Zones. Retail Value \$29.95

ACT NOW! SEND TODAY!

AVAILABLE OPTIONS:

 Stainless Desk Stand (DSK22) @ \$9.95 • Rechargeable Ni-Cad Battery Pack (BP3) @ \$7.95 • 40 Ft. Extension Control Cable (EC40) @ 14.95 (Requires 2) . AC Power Adaptor (PS12) @ \$9.95 . Please add \$3.95 for Shipping & Handling of TW2. For each option add \$1.00.

CREDIT CARD ORDERS ONLY

CALL TOLL-FREE 1-800-882-7388 TODAY!

Other Service Call 213-473-1332

(9AM to 6PM PST) Ca. Res. add sales tax

11845 W. Olympic Bl. Suite 1100, Los Angeles, CA 90064 USA (Dept. A8)

ALSO AVAILABLE AT HENRY RADIO & ALL HAM RADIO OUTLETS!

CIRCLE 158 ON READER SERVICE CARD



Model DL-146 At last! A completely portable 2 meter three

\$84.95



no small parts to lose. Low VSWR over entire 2 meter band. Gain equivalent to a 4-element Yagi. All elements and feed line with BNC connector store inside a 3 ft boom. An ideal emergency antenna, backpackable (18 oz), general field use with accessory mast. Money back if not fully satisfied.

element Delta loop beam. Easy to set up with

P.O. Box 520011-S Salt Lake City, UT 84152 AM (801) 277-4205

Multiband QRV Dipole/V/Sloper

Ready to Use Fastest Install Coax Feed 2500 V Insul

Tough Flexible Kink-Proof

Full Legal Power No Lossy Traps Low Noise Never Corrodes

49.95 51 ft. long Includes 51 page Tech Manual. QRV-\$59.95 Add \$5 Post & Handling.

Infopack \$1 by 1st class mail. Dept 7, Provo, UT 84603-1144 AntennasWest

CIRCLE 236 ON READER SERVICE CARD

-HI-PERFORMANCE DIPOLES

ht, of ce sloping d	that work! Custom assembled to your center freq. ea. band -advis- nter and each end hang as inverted "V" -horizontal, vert dipole lipole -commercial quality stainless hardware -legal power -no-trap sency design. Personal check, MO or C.O.D. (\$3)
MPD-5* MPD-2 HPD-3* SSD-6* SSD-5* SSD-4* *9-bands	80-40-20-15-10M max-performance dipole 87' long \$105ppc 80-40M max-performance dipole, 85' long \$82' 95' 566 ppc 150-80-40M hi-performance dipole 113' long \$79 ppc 160-80-40-20-15-10M space saver dipole 71' long \$125 ppc 80-40-20-15-10M space-saver dipole-specify L. 42'-\$105-52' \$108 ppc 80-40-20-15M space-saver dipole-specify L. 46'-\$93 60'-\$ 95 ppc with wide-matching-range fumer.
SASE for 312-394	catalogue of 30 dipules, slopers, and space-saving, unique antenna W91NN ANTENNAS BOX 393 MT. PROSPECT, IL 60056

CIRCLE 38 ON READER SERVICE CARD

Oldies

(But Still Goodies)

Don't miss out on the chance to complete your shack's reference library with classic issues of 73 covering the full spectrum of amateur radio, from AMSAT to Zepps.

They're invaluable additions to any shack-and they're going fast!

Some issues are available in very limited quantities.

> Call today to order

1-800-722-7790

National Tower Company

P.O.Box 15417 Shawnee Mission, KS. 66215 Hours 8:30-5:00 M-F Price Subject to Change Without Notice



ROHN FREE BASE STUBS WITH EACH BX SERIES TOWER

	FUALI DV APILIED IA	
25G	10' section	\$59.50
25AG2 & 3	model 2 or 3 top section	
25AG4	model 4 top section	
45G	10" section	
45AG3 & 4	model 3 or 4 top section	
55G	10' section	MARK NA
M200	10° mast, 2"o.d.	The second second
BX-40	40'self supporting [6 sq.ft.]	BRAE ER
BX-48	48'self supporting [6 sq.ft.]	COTA EO
BX-56	56'self supporting [6 sq.ft.]	COCO ER
BX-64	64'self supporting [6 sq.ft.]	A 477 4 F. F.
HBX-40	40'self supporting [10 sq.ft.]	Company of the Compan
HBX-48	48'self supporting [10 sq.ft.]	#555 55
HBX-56	56'self supporting 10 sq.ft.	0400 00
HDBX-40	40'self supporting [18 sq.ft.]	0010.00
HDBX-48	48'self supporting [18 sq.ft.]	# 400 CO
The one of the	* GUY WIRE SPECIAL *	SAME SANCE
3/16EHS	500' galvanized 7 strand	\$40.00
1/4EHS	500' galvanized 7 strand	
11/25/10	And Annual Control of the Control of	

HYGAIN- TELEX ANTENNAS & ROTORS CALL FOR PRICES

CUSHCRAFT ANTENNAS

AOP-1 complete Oscar Link system \$169.00 AP8 8band 'Awave vertical \$152.00 A3 3 element triband beam \$246.00 A743 7 & 10 MHz add on kit for A3 \$81.00 A744 7 & 10 MHz add on kit for A4 \$81.00 4218XL 18 element 2 mtr. 28.8' boomer \$125.00 R4 10,12,15,20 meter vertical \$209.90 A4S 4 element triband beam \$344.00 AV4 40-10 mtr. vertical \$94.50 AV5 80-10 mtr. vertical \$111.00 ARX2B 2 mtr. 'Ringo Ranger' \$39.25 ARX450B 450 MHz. 'Ringo Ranger' \$39.25 A144-11 144 MHz. 11 ele. VHF \$50.50 A147-22 22 element 'Power Packer' \$141.75 A144-10T 10 element 2 mtr. 'Oscar' \$54.00 A144-20T 20 element 2 mtr. 'Oscar' \$54.00 A144-20T 20 element 2 mtr. 'Dscar' \$51.00 215WB 15 element FM 'Boomer' \$101.25
A3 3 element triband beam \$246.00 A743 7 & 10 MHz add on kit for A3 \$81.00 A744 7 & 10 MHz add on kit for A4 \$81.00 4218XL 18 element 2 mtr. 28.8 boomer \$125.00 R4 10.12.15.20 meter vertical \$209.90 A4S 4 element triband beam \$344.00 AV4 40-10 mtr. vertical \$94.50 AV5 80-10 mtr. vertical \$111.00 ARX2B 2 mtr. 'Ringo Ranger' \$39.25 ARX450B 450 MHz. 'Ringo Ranger' \$39.25 A144-11 144 MHz. 11 ele. VHF \$50.50 A147-11 11 element 146-148 MHz. beam \$50.50 A147-22 22 element 'Power Packer' \$141.75 A144-10T 10 element 2 mtr. 'Oscar' \$54.00 A144-20T 20 element 2 mtr. 'Oscar' \$77.50 215WB 15 element 2 mtr. 'Boomer' \$81.00 220B 17 element FM 'Boomer' \$101.25
A743 7 & 10 MHz add on kit for A3 \$81.00 A744 7 & 10 MHz add on kit for A4 \$81.00 4218XL 18 element 2 mtr. 28.8' boomer \$125.00 R4 10.12.15.20 meter vertical \$209.90 A4S 4 element triband beam \$344.00 AV4 40-10 mtr. vertical \$94.50 AV5 80-10 mtr. vertical \$111.00 ARX2B 2 mtr. 'Ringo Ranger' \$39.25 ARX450B 450 MHz. 'Ringo Ranger' \$39.25 A144-11 144 MHz. 11 ele. VHF \$50.50 A147-21 11 element 146-148 MHz. beam \$50.50 A147-22 22 element 'Power Packer' \$141.75 A144-10T 10 element 2 mtr. 'Oscar' \$54.00 A144-20T 20 element 2 mtr. 'Oscar' \$77.50 215WB 15 element 2 mtr. 'Boomer' \$81.00 220B 17 element FM 'Boomer' \$101.25
A744 7 & 10 MHz add on kit for A4 \$81.00 4218XL 18 element 2 mtr, 28.8' boomer \$125.00 R4 10,12,15,20 meter vertical \$209.90 A4S 4 element triband beam \$344.00 AV4 40-10 mtr, vertical \$94.50 AV5 80-10 mtr, vertical \$111.00 ARX2B 2 mtr, 'Ringo Ranger' \$39.25 ARX450B 450 MHz, 'Ringo Ranger' \$39.25 A144-11 144 MHz, 11 ele, VHF \$50.50 A147-21 11 element 146-148 MHz, beam \$50.50 A147-22 22 element 'Power Packer' \$141.75 A144-10T 10 element 2 mtr, 'Oscar' \$54.00 A144-20T 20 element 2 mtr, 'Oscar' \$77.50 215WB 15 element 2 mtr, 'Boomer' \$81.00 220B 17 element FM 'Boomer' \$101.25
4218XL 18 element 2 mtr. 28.8' boomer \$125.00 R4 10.12.15.20 meter vertical \$209.90 A4S 4 element triband beam \$344.00 AV4 40-10 mtr. vertical \$94.50 AV5 80-10 mtr. vertical \$111.00 ARX2B 2 mtr. 'Ringo Ranger' \$39.25 ARX450B 450 MHz. 'Ringo Ranger' \$39.25 A144-11 144 MHz. 11 ele. VHF \$50.50 A147-11 11 element 146-148 MHz. beam \$50.50 A147-22 22 element 'Power Packer' \$141.75 A144-10T 10 element 2 mtr. 'Oscar' \$54.00 A144-20T 20 element 2 mtr. 'Oscar' \$77.50 215WB 15 element 2 mtr. 'Boomer' \$81.00 220B 17 element FM 'Boomer' \$101.25
R4 10,12,15,20 meter vertical \$209.90 A4S 4 element triband beam \$344.00 AV4 40-10 mtr. vertical \$94.50 AV5 80-10 mtr. vertical \$111.00 ARX2B 2 mtr. 'Ringo Ranger' \$39.25 ARX450B 450 MHz. 'Ringo Ranger' \$39.25 A144-11 144 MHz. 11 ele. VHF \$50.50 A147-11 11 element 146-148 MHz. beam \$50.50 A147-22 22 element 'Power Packer' \$141.75 A144-10T 10 element 2 mtr. 'Oscar' \$54.00 A144-20T 20 element 2 mtr. 'Oscar' \$77.50 215WB 15 element 2 mtr. 'Boomer' \$81.00 220B 17 element FM 'Boomer' \$101.25
R4 10,12,15,20 meter vertical. \$209.90 A4S 4 element triband beam. \$344.00 AV4 40-10 mtr. vertical. \$94.50 AV5 80-10 mtr. vertical. \$111.00 ARX2B 2 mtr. 'Ringo Ranger'. \$39.25 ARX450B 450 MHz. 'Ringo Ranger'. \$39.25 A144-11 144 MHz. 11 ele. VHF. \$50.50 A147-11 11 element 146-148 MHz. beam. \$50.50 A147-22 22 element 'Power Packer'. \$141.75 A144-10T 10 element 2 mtr. 'Oscar'. \$54.00 A144-20T 20 element 2 mtr. 'Oscar'. \$77.50 215WB 15 element 2 mtr. 'Boomer'. \$81.00 220B 17 element FM 'Boomer'. \$101.25
AV4 40-10 mtr. vertical \$94.50 AV5 80-10 mtr. vertical \$111.00 ARX2B 2 mtr. 'Ringo Ranger' \$39.25 ARX450B 450 MHz. 'Ringo Ranger' \$39.25 A144-11 144 MHz. 11 ele. VHF \$50.50 A147-11 11 element 146-148 MHz. beam \$50.50 A147-22 22 element 'Power Packer' \$141.75 A144-10T 10 element 2 mtr. 'Oscar' \$54.00 A144-20T 20 element 2 mtr. 'Oscar' \$77.50 215WB 15 element 2 mtr. 'Boomer' \$81.00 220B 17 element FM 'Boomer' \$101.25
AV5 80-10 mtr. vertical \$111.00 ARX2B 2 mtr. 'Ringo Ranger' \$39.25 ARX450B 450 MHz. 'Ringo Ranger' \$39.25 A144-11 144 MHz. 11 ele. VHF \$50.50 A147-11 11 element 146-148 MHz. beam \$50.50 A147-22 22 element 'Power Packer' \$141.75 A144-10T 10 element 2 mtr. 'Oscar' \$54.00 A144-20T 20 element 2 mtr. 'Oscar' \$77.50 215WB 15 element 2 mtr. 'Boomer' \$81.00 220B 17 element FM 'Boomer' \$101.25
ARX2B 2 mtr. 'Ringo Ranger' \$39.25 ARX450B 450 MHz. 'Ringo Ranger' \$39.25 A144-11 144 MHz. 11 ele. VHF \$50.50 A147-11 11 element 146-148 MHz. beam \$50.50 A147-22 22 element 'Power Packer' \$141.75 A144-10T 10 element 2 mtr. 'Oscar' \$54.00 A144-20T 20 element 2 mtr. 'Oscar' \$77.50 215WB 15 element 2 mtr. 'Boomer' \$81.00 220B 17 element FM 'Boomer' \$101.25
ARX2B 2 mtr. 'Ringo Ranger' \$39.25 ARX450B 450 MHz. 'Ringo Ranger' \$39.25 A144-11 144 MHz. 11 ele. VHF \$50.50 A147-11 11 element 146-148 MHz. beam \$50.50 A147-22 22 element 'Power Packer' \$141.75 A144-10T 10 element 2 mtr. 'Oscar' \$54.00 A144-20T 20 element 2 mtr. 'Oscar' \$77.50 215WB 15 element 2 mtr. 'Boomer' \$81.00 220B 17 element FM 'Boomer' \$101.25
ARX450B 450 MHz. 'Ringo Ranger' \$39.25 A144-11 144 MHz. 11 ele. VHF \$50.50 A147-11 11 element 146-148 MHz. beam \$50.50 A147-22 22 element 'Power Packer' \$141.75 A144-10T 10 element 2 mtr. 'Oscar' \$54.00 A144-20T 20 element 2 mtr. 'Oscar' \$77.50 215WB 15 element 2 mtr. 'Boomer' \$81.00 220B 17 element FM 'Boomer' \$101.25
A144-11 144 MHz. 11 ele. VHF \$50.50 A147-11 11 element 146-148 MHz. beam \$50.50 A147-22 22 element 'Power Packer' \$141.75 A144-10T 10 element 2 mtr. 'Oscar' \$54.00 A144-20T 20 element 2 mtr. 'Oscar' \$77.50 215WB 15 element 2 mtr. 'Boomer' \$81.00 220B 17 element FM 'Boomer' \$101.25
A147-11 11 element 146-148 MHz. beam \$50.50 A147-22 22 element 'Power Packer' \$141.75 A144-10T 10 element 2 mtr. 'Oscar' \$54.00 A144-20T 20 element 2 mtr. 'Oscar' \$77.50 215WB 15 element 2 mtr. 'Boomer' \$81.00 220B 17 element FM 'Boomer' \$101.25
A147-22 22 element 'Power Packer' \$141.75 A144-10T 10 element 2 mtr. 'Oscar' \$54.00 A144-20T 20 element 2 mtr. 'Oscar' \$77.50 215WB 15 element 2 mtr. 'Boomer' \$81.00 220B 17 element FM 'Boomer' \$101.25
A144-10T 10 element 2 mtr. 'Oscar' \$54.00 A144-20T 20 element 2 mtr. 'Oscar' \$77.50 215WB 15 element 2 mtr. 'Boomer' \$81.00 220B 17 element FM 'Boomer' \$101.25
A144-20T 20 element 2 mtr. 'Oscar' \$77.50 215WB 15 element 2 mtr. 'Boomer' \$81.00 220B 17 element FM 'Boomer' \$101.25
215WB 15 element 2 mtr. 'Boomer' \$81.00 220B 17 element FM 'Boomer' \$101.25
220B 17 element FM 'Boomer' \$101.25
LEUD. II CONTROLL I III CONTROL I III
230WB 144-148MHz, 30 element \$216.00
32-19 19 element 2 mtr. 'Boomer' \$101.25
424B 24 element 'Boomer' \$81.00
10-3CD 3 element 10 meter 'Skywalker' \$115.00
10-4CD 4 element 10 mtr. 'Skywalker' \$124.75
15-4CD 4 element 15 mtr. 'Skywalker' \$145.00 20-4CD 4 element 14 MHz 'Skywalker' \$310.50
20-4CD 4 element 14 MHz 'Skywalker' \$310.50
HUSTLER ANTENNAS
4BTV 40-10 mtr. vertical
5BTV 80-10 mtr. vertical \$105.00
6BTV 6 band trap vertical \$124.00
Alliance HD73 [10.7 sq.ft.] \$104.00
Alliance U110
CARLE
[2-18 & 6-22] 4080 - per toot
[2-16 & 6-20] 4090 - per foot
1108 RG8II Mini 8 low loss foam per foot \$0.22
1198 RG8U Columbia superflex 100' \$31.00
1180 RG8U Low loss 100% bonded fail shield
88% tin copper braided sheild -per foot \$0.42

TENNA PHASE III POWER SUPPLIES

040.00
PS4 \$19.90
Fully regulated, 13.8 VDC - 4 amps con-
stant with surge protection, overload pro-
tection w/instant auto reset.
PS7 \$24.90 L
Fully regulated, 7 amp constant, 10 amp surge capacity.
PS12
Fully regulated, 10 amp constant 13 amp surge, electronic overload protection w/instant auto reset.
PS20
Fully regulated, 25 amp surge capacity, 13.8 VDC, 17 amp constant, with meter.
PS25
Regulated 4.5-15VDC-25 Amp constant 27 amp surge, instant
auto reset, dual meter for current & voltage.
PS35 \$99.90
Same as above except, 35 amp constant, 37 amp surge, ad-
justable from 10 to 15 volts.
PS50 \$174.90
Fully regulated 50 amp, adjustable voltage 11-15VDC, dual meter-
The state of the s

ing, short circuit protection, multiple binding posts (4), carry

hands free operation, voice activated transmit up to 1/2 mile. Batteries optional model 498 \$34.95

same features as 49SA except uses "AA" nicad batteries and comes with battery charger


5 Ch FM 2-way, with Earphone mic, offers hands free voice activated or pushto-talk TX. VOX activated by Hi-Med-Lo mic sensitivity switch, 51/4x23/4x1





BC100XLT \$199.90

100 Ch 11 band. Ch lockout, scan delay, auto search, programmable, track tuning. direct Ch access. built-in nicad battery pack with AC/DC. adapter charger & carry case.



WHILE THEY LAST! The units that receive CELLULAR telephone, 40 Ch 12 band, 800MHz, instant weather, priority, track tuning, auto search, direct Ch access, lockout, memory backup, AC/DC

BC55XLT	10 Ch 10 Band hand held	\$114.90
BC70XLT	20 Ch 10 band hand held	\$159.90
BC200XLT	200 Ch 12 band hand held 800 MHz	\$269.90
BC145XL	16 Ch 10 band, weather	\$92.90
BC175XL	16 Ch 11 band aircraft AC/DC	
BC210XLT	40 Ch 11 band aircraft & weather	
BC560XLT	16 Ch 10 mobile, weather	\$99.90
BC590XLT	100 Ch 11 band mobile weather	
BC760XLT	100 Ch 12 band aircraft & 800 MHz	





R1070 \$74.90 10 Channel 6 band, programmable, permanent memory packup, dual level digital display. channel lockout, step control, AC only.

R2060 \$109.90 60 Ch 7 band, Turbo scan, instant weather, bank scanning, priority, delay, AC only.

INF5.....\$74.90 AC powered Turbo Scan® , preprogrammed by state to receive any type of police transmission plus fire & weather, scans at 50 channels per second, digital display, instant weather

R1090 \$99.90 45 Ch 6 band, programmable, Ch lockout, dual scan speed, AC.

RADAR DETECTORS

BEL 976	90
Tri band Vector 3, sequential LED's, muting, volume control, with power cords and travel case. 3x4½x1	12
847	90 m-
MAXON RD25	90

UNIDEN MINI, dual conversion superhet, segential LED's, audible alarm with volume control, w/2 power cords & carry case. TALKER Record your own message, sequential LED's, audible alarm, superhet,

X & K band, city/hwy, with 2 cords and carry case.

D104 Silver Eagle . . Chrome plated base station amateur microphone, factory wired to be easily converted to electronic or relay oeration. Adjustable gain for optimum modulation.

ETS D104 SE \$84.90 Same as above with end of transmission Roger



10 meter transceiver, 25 watt, can be programmed to split transceive, SSB, CW, AM, FM, programamble scanning, fully automatic noise blanker, 21/2H, 73/4W, 11D.



25 WATT 10 Meter Transceiver all mode operation, backlit multi function LCD meter, frequency lock, auto squelch, NB, RF gain, PA, external speaker jack 1/4Wx91/4Dx21/2H

HR2600 \$299.90

Available for April delivery



= 00 BBB 000

000 55 555

LOGWRITE"

Are you tired of wasting your time and money on sub-par logging programs? Bring your station into the computer age with LOGWRITE, the quality menu driven, user friendly logging program written by Ed Troy [NG3V]. LOGWRITE is the perfect accessory for the complete ham station. It simplifies your operation and gives you the competitive edge in contesting and DXing. LOGWRITE works with all IBM PCs and compatibles.

LOGWRITE's unique split screen feature allows for simultaneous logging and text processing. Logging features include:

-Instant callsign or prefix search

-Print. Edit. or View records

-Plenty of room for notes & addresses -Automatic time/date stamping


Text processor features automatic word wrap, backspace correct, and scrolling. Throw away your pen and paper!

To order your copy of LOGWRITE, complete with instruction manual, send \$24.95 (Pa. residents add \$1.50 sales tax) to:

Aerospace Consulting P.O. Box 536, Buckingham, PA 18912 (215) 345-7184 30 day money-back guarantee

Or call 1 (800) 345-4156 ext. 54 to order with Visa/ Mastercard (Please specify 3.5 or 5.25 inch floppy.)

CIRCLE 88 ON READER SERVICE CARD



Your amateur radio call sign on a distinctive 10 oz. ceramic coffee mug or a 15 oz. beer mug, with the ARRL or QCWA logo on the flip side. Get one for the shack and one for the office. Mug pairs can have the same or different call signs. Coffee mugs are \$5.95 each, or two for \$10.95. Beer mugs are \$7.95 each, two for \$14.95. S/H \$1.50 for one, plus \$0.50 for each additional mug. NC residents add 5% sales tax. State your logo choice.

CALL SIGN CUPS P. O. Box 17062 Dept. M Raleigh, NC 27619

DX Helper™

DX Tracking for the Macintosh® Bearing • Distance • Sunrise • Sunset • CQ Zones 3rd Party Agreements • Time Zones • World Map Great Circle Map • Gray Line • Sun Position • MUF MUF Maps • Band Coverage Maps • DXCC Countries USSR Oblasts . Int'l Call Identifier

\$34.95 Postpaid

Satellite Helper™

Satellite Tracking for the Macintosh® Maps • Ground Tracks • Views from Space Tabular Data • Antenna Control • \$59.95

And Introducing... Satellite Pro™ Advanced Features • \$99.95

S.A.S.E. for complete details

MacTrak® Software P.O. Box 1590 Port Orchard, WA 98366

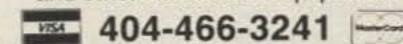



Number 5 on your Feedback card

* OMAR ELECTRONICS *

FOR ALL YOUR AMATEUR NEEDS SPECIAL PRICES on all

MFJ PRODUCTS * A.R.R.L. PUBLICATIONS and other Ham Radio equipment!





RTE 1 HIGHWAY 81 SO. • LOGANVILLE, GA 30249

CIRCLE 292 ON READER SERVICE CARD

73 Review by Marc Stern N1BLH

MFJ-1278 Multi-Mode Controller

Your inexpensive and easy way to the wonderful world of digital operation!

MFJ Enterprises, Inc.
Box 494
Mississippi State, MS 39762
PH: (800) 647-1800
Price Class: \$250

A re you looking for one of the best bargains in data controllers today? You'll very likely find that with the MFJ-1278 Multi-Mode Data Controller. You can have a fully functional multi-mode controller that does everything other controllers do, for a minimum of \$50 less.

Easy to Use

The MFJ is also worth a close look because of its simplicity and functionality. The front panel consists of five status LEDs, tuning LEDs, a threshold adjustment, and the power switch. That's about as basic a front as you'll find.

The rear panel is a lot busier. It has connectors for the RS-232 cable, TTL interface (if your PC uses it), speaker inputs for radios one and two, inputs for radio one and a 13.8-volt DC jack, and CW key input and outputs. The printer port is located on the left-hand side of the MFJ-1278, as you face the front panel. Some other data controllers on the market use a serial/parallel signal multiplexing arrangement which requires a custom cable. The 1278 makes life easier by separating the serial and parallel ports, so that you can use easily obtainable standard cables for each. The only disadvantage is unit placement on the console; you must set up the controller so that the printer port is free.

No-effort Updating

On the inside, MFJ uses a quality multi-layer PC board with plated through-holes. The heart of the MFJ-1278 is the nearly universal Z-80 CPU, used in just about every multi-mode controller on the market. Note, though, that there are very few discrete components. Everything is handled by Very Large Scale Integrated (VLSI) circuit technology. All the multi-pin ICs are socketed for easy removal. This makes the MFJ-1278 a snap to update.

For example, it was very easy to update my MFJ-1278 to the latest version of the firmware. All I had to do was remove four sheet metal screws, locate the IC indicated in the update documentation, and remove the IC from its socket. I used a small screwdriver and gently rocked the older firmware out. Then I straightened the pins on the new IC so that it would be easier to insert, and gently inserted it into the




Photo A. The MFJ-1278 Multi-Mode Controller. This unit is an inexpensive way to get involved in a variety of digital modes.

socket. After reconfiguring the jumpers to conform to the new firmware version, I closed it up. That was all there was to it; the part that took the longest was reinstalling the screws.

By the way, when you make this type of change, be sure to work in a static-free atmosphere. I use a grounded anti-static mat at my workbench, and I make sure that I am totally static-free before I begin. You can do this with an anti-static mat, bracelet, or strap. Whatever you use, be sure to keep static away from the IC device, otherwise you risk destroying it.

Unit Interfacing

Installing the MFJ-1278 is very easy. Since it uses standard cabling, you can use any RS-232 cable to link it to your personal computer or terminal. The MFJ-1278 is really a computer-in-a-box, and it does all the work. You don't have to have a computer; all you really need is a dumb terminal, and a keyboard for using the controller.

It's also easy to install the parallel port cable. MFJ uses a near-standard IBM-compatible printer port configuration, acknowledging the widespread influence of this giant computer corporation.

After you have installed the RS-232 and the printer cables (be sure the printer cable has a standard Centronics connector on one end, and the DB-25 on the other), hook up your radio or radios to the controller. MFJ supplies two multi-wire cables, terminated with 5-pin DIN connectors, for the controller. The unterminated end is for the radio. You supply the microphone connector.

To interface the radio and controller, all you have to do is follow the wiring diagram, which MFJ includes in your rig's manual, of the mi-

crophone cable. In the MFJ manual set, too, there's an appendix that lists the pin-outs of many common late-model rigs. You also have the option of building an interface cable that includes the audio input, or of building a separate cable for the audio input. MFJ offers a separate input jack to handle the audio from radios one and two. This is a multiplexed jack that requires a "stereo" plug. The PK-232 uses separate audio inputs for both radios.

Notice I said "radios." The MFJ multi-mode controller is capable of handling two radios, as opposed to the single radio of older TNCs. You can use your HF radio for HF RTTY, ASCII, AMTOR, Packet, or AMTOR/NAVTEX, and you can use your VHF radio for Packet or CW.

CW Feature

An interesting feature of the MFJ-1278 is its ability to send modulated CW, using audio frequency shift keying (AFSK). This means you can modulate your VHF FM rig for CW use. The controller turns the CW signal on and off at the microphone connector. This also means you can use your VHF radio for such things as over-the-air code practice. Speaking of code practice, you can set up the MFJ-1278 to act as a random code generator for upgrade practice. It automatically generates Farnsworth style CW.

Another nice feature of the MFJ-1278 is its ability to interface a CW key or paddle so that you can send by hand and use the controller as a memory keyer for contesting. Many other controllers let you use them only as your CW interface for the computer/keyboard. MFJ also provides various CW buffers to complement its CW keying feature.

Powering the MFJ-1278

You can roll your own coaxial power connector, using a negative sleeve and positive center, or you can use the wall supply that MFJ supplies. With the cables installed and the MFJ-1278 ready for operation, all that's left is to power it up. The multi-mode controller uses a common start-up configuration of 7 data bits, even parity, and one stop bit. With its autobaud feature, it automatically recognizes the speed that your personal computer or terminal is set up for, and it synchronizes itself after you tap several carriage returns. Using the straight-through cabling and any terminal program, you should see the MFJ-1278 sign on your screen. Then you can set the defaults to your specifications. The defaults include items such as your call, your special AMTOR call (set up with the MYSELCALL command), and various packet parameters.

MFJ supplies a Starter Pack (the MFJ-1282, MFJ-1284, or MFJ-1287, depending on your computer or terminal) with its own terminal program. The Starter Pack allows you to set up windows on your screen as send and receive areas. Another feature of the Starter Pack that I, being a thrifty Yankee, especially like, is its ability to print facsimile pictures to the screen as well as to the computer. It certainly saves a lot of paper to scroll through weather FAX pictures before printing them out. You can save FAX and SSTV pictures and print them later. The Starter Pack software is very friendly, easy to use, and worth buying.

Aside from the Starter Pack, the MFJ-1278 is easy to use in just about every other way. It features full-hardware HDLC, and it now offers a KISS interface so that it is compatible with the emerging TCP/IP protocol. It also is compatible with W@RLI/WA7MBL bulletin board software.

You may change operating parameters two different ways. You can use the SET command

"(The MFJ-1278) does everything other controllers do, for a minimum of \$50 less."

to display a menu of choices. After you've entered your selections, tap an X to exit, and you're done. The second way to change parameters consists of bypassing the menus by making a simple, mode change command at the prompt.

Interestingly, the unit implements just about everything in software, whereas many other controllers do everything in hardware. Each way has its pros and cons. Doing things via software (setting up Radio 2, for example), switches operation control from panel switches to the keyboard, centralizing control and

reducing mechanical wear and tear. On the other hand, multiplexing the audio signal and having to use a "stereo"-style audio jack for separate audio inputs, seems to add to the complexity of things.

MFJ-1278 Performance

In action, the MFJ-1278 ranks with the best. For example, when I was copying AMTOR signals under very rough and noisy conditions, it stayed with the station until it faded totally from the picture as the band shifted. Of course, the number of retries did increase, but that's expected in this situation. Using the MFJ-1278 to receive FAX pictures was lots of fun and easy to do.

Tuning was easy, thanks to the wide, 20segment tuning LEDs, and the large status LEDs allowed me to easily see what was going on. I tried all the modes and found the MFJ-1278 to be up to any task I asked it to do. It easily handled packet, AMTOR (Mode A, FEC, and Mode B), RTTY, HF ASCII, CW, HF packet, WEFAX, slow scan, and CW very well. It copied RTTY signals faithfully, under changing conditions, as it did AMTOR.

If you think I enjoyed using it, you are right. It was easy and fun to use, especially after I completed the firmware update. The Starter Pack was a good investment. Overall, I found the MFJ-1278 a very worthy device. It is worth considering if you want a good multi-mode controller at a reasonable price. You won't be disappointed! 73





ASK KABOOM

The Tech Answer Man

Michael Geier KB1UM 7 Simpson Court S. Burlington VT 05403

The Versatile VOM

First of all, thanks to Bob K9EUI, who wrote to point out a mistake (gasp!) in my February answer to "Headache #122". Bob said that the zener diodes should be in series, not in parallel. He is, of course, quite right. The diodes should still be connected "back to back"-that is, anode to anode or cathode to cathode; it doesn't matter which. Thanks, Bob.

Last month, when discussing troubleshooting, I referred to the use of an oscilloscope. A scope is the most important piece of test gear you can own, and any ham who can afford it should get one and learn how to use it. Though scopes can be pricey, almost all ham budgets can accommodate a VOM. This month's column, therefore, covers troubleshooting methods using only a VOM.

Analog Vs. Digital

The VOM (volt-ohm-milliammeter), or multimeter, is a remarkably versatile instrument. It certainly offers the most bang for the buck, with some models costing less than fifteen dollars! For serious troubleshooting, though, you should get a mid-range model, around the thirty or forty dollar mark, because it will have more ranges and be better protected against electrical abuse. Please note that I refer to a good of' analog VOM, not a digital instrument. While digital VOMs (a.k.a. DMMs) offer more precision and accuracy, they are not very useful on changing signals. This even includes the more expensive ones with bar graph displays. A swinging meter movement will tell you things that no digital unit can.

Voltage Checks

The meter will tell you quickly whether power supply voltages are there. Don't be concerned if the reading is 1/2 volt off-VOMs are not meant to be that precise. But, if your 12 volt line reads 4 volts, you've got a problem!

In-circuit DC voltage readings can also tell you a great deal. If all three leads of a transistor show exactly the same reading, the part is probably shorted. If a transistor's base has a bias voltage on it, but the output at the collector or emitter is zero or the same as the supply voltage (and the lead being measured is not connected directly to ground or to the supply), the part is probably open. If a diode has positive voltage at the anode and nothing at the cathode, it is probably open. Note that these are generalizations, and specific circuits can act differently, but they are good guidelines with which to start looking.

Resistance Checks

Resistance measurements are also valuable, but they MUST be performed with the rig's power shut off and the power supply discharged. VOMs are very sensitive to abuse when in the "ohms" mode, and power applied to the leads will very likely ruin your meter.

When checking resistors, be sure to have the meter set for the range required to read the part in question, and always re-zero the meter after changing ranges. As before, don't worry about readings that are close but not exactly on, unless you are working on a high-precision circuit with 1% resistors. If a resistor reads open, then it is. If it reads lower than expected, then the part is probably OK, and other circuit elements are causing the misreading. To be sure, simply unsolder one leg of the resistor and measure it again.

Check diodes by setting the meter on the X10 or X100 scale. The part should read mid-scale in one direction, and open with the leads reversed. As with all in-circuit checks, false readings may occur

due to other voltage paths. Just pull one leg and try again.

You can also check transistors. It's best to pull them first. Set the meter on the X100 or X1000 scale. The emitter and collector should read open (or nearly so) in both directions, with the base disconnected. The base and emitter should read like a diode: open one way and mid-scale the other. Tie the base to the collector, and the resulting part should also read like a diode. A bad transistor will typically have an emitter-to-collector short, or read open everywhere.

Don't read FETs and MOSFETs with a VOM, as the parts are very sensitive and easily destroyed. If in-circuit DC measurements indicate a bad part, substitute a new one to be sure.

Capacitors

Here's where an analog VOM really shines. You can check electrolytic capacitors quite easily. Pull one leg of the cap and set the meter to its highest resistance scale. Connect the capacitor's leads together with a clip lead for a few seconds to make sure it is fully discharged. Now, connect the meter across the cap, plus to plus and minus to minus. A small cap, such as 1 microfarad, should give a "blip" on the meter lasting a fraction of a second, then the meter should return to the infinity point. The bigger the cap, the bigger and longer the blip. A 1000 microfarad cap will give quite a swing, and settle slowly back toward infinity. A bad cap will give either no blip at all (if it's open) or swing the meter and not settle back toward infinity (if it's leaky or shorted).

A few words about this test: some meters are wired backward, and must be connected to the cap plus to minus. To check your meter, take an expendable known

good cap and hook up to it plus to plus. If it reads leaky, discharge it and then try reading it plus to minus. If it now reads correctly, then your meter is indeed backward, and you must connect it plus to minus for all cap tests.

It's best to use a clip lead on one lead of your VOM for all tests, because the resistance between your hands can cause false readings, especially on cap tests.

Happy troubleshooting! Now, let's look at this month's letter.

Dear Kaboom,

I have a Heathkit Microlizer which used to work great with my Yaesu FT-101E. With my new FT-757GXII, though, I get severe white noise and RF feedback. I'm running both the Microlizer's and the radio's mike gains as low as possible but it still seems to be too much. Help, I can't take the noise!

> Signed, Hissed Off


Dear Hissed.

You've got a tremendous impedance mismatch! The Microlizer is a high-impedance device (50-100kΩ) and the '757, like most modern rigs, has a lowimpedance (600Ω) input. If you can find one, perhaps in an old microphone, connect a matching transformer between the Microlizer's output and the rig. If you can't get one, try this: place a 47kΩ resistor in series with the output of the Microlizer, and then a 1kΩ resistor from the open end of the 47kΩ resistor to ground. Now connect the junction of the resistors to the mike input of the radio. If there's enough gain to work with, and I suspect there is, then that ought to do it. 73

Have a tech question? Send it off to "Dear Kaboom" at the above address.

Hamming It Up







WE SHIP WORLDWIDE

Your one source for all Radio Equipment!



We Give You the Best in Amateur and Commercial Radios. . . Call Us. It's Lew W2BIE, Kitty WA2BAP, and Jan KB2RV

KITTY SAYS: WE ARE NOW OPEN 7 DAYS A WEEK. Saturday & Sunday 10 to 5 P.M.

Monday-Friday 9 to 6:30 PM Thurs. to 8 PM Come to Barry's for the best buys in town.



FT-767GX, FT-757GXII, FT-747GX, FRG-8800, FT-736R, FRG-9600, FT-4700RH, FT-212/712RH, FT-470

YAESU VICOM FT-23/73/33/727R FT411-811 FT-1903/1123 FTH-2005/7005

RF

Concepts

IC2AT/12AT ICO2AT/32AT IC2/4GAT IC-A2/U16

ALINCO

FREQUENCY

COUNTERS:

1MHz-1.3GHz

\$169.95

DJ-500T, DR-110T

COMMERCIAL

& HAM

REPEATERS

STOCKED.

WRITE FOR

QUOTES

KACHINA COMMUNICATIONS DEALER

MOTOROLA AUTHORIZED DEALER

SHORTWAVE RECEIVERS

STOCKED

DIGITAL FREQUENCY COUNTERS

Opto electronics model 1300H, 0-1300MHz

Landmobile HT's ICOM: U16, H16, V100, U400 MAXON, MOTOROLA, YAESU: FTH 2005/2007 UNIDEN, REGENCY, KING, TAD MARINE ICOM: M5, M55, M700 AVIATION ICOM: A20 H.T.

belts-in stock

ICOM


IC-R71A, 751A, 781, 28A/H, 38A, 48A, Micro2/4, R-7000, IC-761, IC-375A, 275A/H, 3210A, 475A/ H, 735, IC-900, IC-228H, IC448A, IC725

For the best buys in town call:

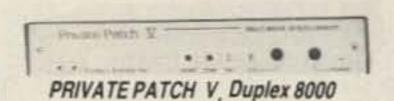
212-925-7000

Los Precios Mas Bajos en Nueva York

WE SHIP WORLDWIDE!



CES-Simplex Autopatch 510-SA Will Patch FM Transceiver To Your Telephone Great For Telephone Calls From Mobile To Base Simple To Use. 510SA/510SAII



TUNERS STOCKED: NYE MBV-A 3 Killowatt Tuner





MFJ-989C

authorized SONY DEALER

Ten-Tec Tuner 229B

COMET ANTENNAS

EQUIPMENT

STOCKED HEIL

IN STOCK SANGEAN Portable Shortwave Radios



Hy-Gain Towers & Antennas, and Rotors will be shipped direct to you FREE of shipping cost.

New TEN-TEC Corsair II, PARAGON, OMNI V

KANTRONICS

KAM

UTU, KAM, UTU-XT,

KPC 2400, KPC IV.

IIX Towers, Antennas, Mobile Radio mounts stocked. Call.

AMERITRON AUTHORIZED DEALER

KENWOOD



Antennas

A-S, AES, Cushcraft, Hy-Gain, Hustler, KLM, METZ, Mosley, MODUBLOX, TONNA, Butternut

TS440S/AT, R-5000, R-2000, TS-940 S/AT, TM 221A/421A, TM-2570A/50A/30A, TR-751A, Kenwood Service Repair, TM-721A, TS-711/811A, TM3530A, TH205AT, TH215A, TM-621A, TM-321A, TS140S, TS680S, RZ-1, TS-790A.

Budwig ANT. Products NEL-TECH DVK-100 Digital Voice Keyer **FLUKE 77 Multimeter**

Media Mentors-Amateur Radio Course \$99.95

VoCom/Mirage/Alinco Tokyo Hy-Power/TE SYSTEMS Amplifiers &

5/8 \ HT Gain Antennas IN STOCK

MICROLOG-ART 1, Air Disk, SWL, Morse Coach Soldering Station 48 Watts \$68.

METRON MA-1000 B STOCKED

AEA 144 MHz AEA 220 MHz

BIRD Wattmeters & Elements In Stock



Computer Interfaces Stocked: MFJ-1270B MFJ-1274, MFJ-1224, AEA PK-88, MFJ-1278, PK-232 W/FAX.

AR 900 Hand Held Scanner 100 ch. Covers 27-54, 108-174, 406-512, 800-950 MHz \$299

BENCHER PADDLES. BALUNS, LOW PASS FILTERS IN STOCK

Long-range Wireless

Telephone for export in stock

MIRAGE AMPLIFIERS ASTRON POWER SUPPLIES Saxton Wire & Cable, Int'l Wire

OPTO KEYERS STOCKED

MAIL ALL ORDERS TO: BARRY ELECTRONICS CORP., 512 BROADWAY, NEW YORK CITY, NY 10012 (FOUR BLOCKS NORTH OF CANAL ST.) LARGEST STOCKING HAM DEALER **New York City's** COMPLETE REPAIR LAB ON PREMISES

"Aqui Se Habla Espanol"

BARRY INTERNATIONAL TELEX 12-7670 MERCHANDISE TAKEN ON CONSIGNMENT FOR TOP PRICES

Monday-Friday 9 A.M. to 6:30 P.M. Thursday to 8 P.M. Saturday & Sunday 10 A.M. to 5 P.M. (Free Parking)

IRT/LEX-"Spring St. Station". Subways: BMT-"Prince St. Station". IND-"F" Train-Bwy Station" Bus: Broadway #6 to Spring St. Path-9th St./6th Ave. Station.

COMMERCIAL RADIOS STOCKED: ICOM, Motorola, MAXON, Standard, Yaesu. We serve municipalities, businesses, Civil Defense, etc. Portables. mobiles, bases, repeaters...

> ALL SALES FINAL

We Stock: AEA, ARRL, Alinco, Ameco, Ameritron, Antenna Specialists, Astatic, Astron, B&K, B&W, Bencher, Bird, Butternut, CDE, CES, Cushcraft, Daiwa, Eimac, Henry, Heil, Hustler, Hy-Gain, Icom, KLM, Kantronics, Larsen, MJF, J.W. Miller, Mirage, Nye, Palomar, RF Products, Saxton, Shure, Tempo, Ten-Tec, TUBES, Yaesu, Vibroplex, Duplexers, Repeaters, Scanners, Radio Publications, Uniden, Kenwood, Maxon, RFC.


WE NOW STOCK COMMERCIAL COMMUNICATIONS SYSTEMS HAM DEALER INQUIRES INVITED PHONE IN YOUR ORDER & BE REIMBURSED

COMMERCIAL RADIOS stocked & serviced on premises. Amateur Radio Courses Given On Our Premises, Call Export Orders Shipped Immediately. TELEX 12-7670

FAX: 212-925-7001

CIRCLE 41 ON READER SERVICE CARD

AEA 440 MHz ANTENNAS






IC-761 Xcvr/Rcvr/ps/tuner	2699.00	2369
HM-36 Scanning hand microphone	47.00	
SP-20 Ext. speaker w/audio filter	149.00	13995
FL-101 250 Hz 1st IF CW filter		
FL-53A 250 Hz 2nd IF CW filter	115.00	10995
FL-102 6 kHz AM filter	59.00	
EX-310 Voice synthesizer	59.00	



		_
IC-751A 9-band xcvr/.1-30 MHz rcvr	1699.00	1469
PS-35 Internal power supply	219.00	19999
FL-32A 500 Hz CW filter (1st IF)		
FL-63A 250 Hz CW filter (1st IF)	59.00	
FL-52A 500 Hz CW filter (2nd IF)	115.00	1099
FL-53A 250 Hz CW filter (2nd IF)	115.00	10999
FL-33 AM filter		
FL-70 2.8 kHz wide SSB filter	59.00	
RC-10 External frequency controller		



IC-735 Ht transceiver/SW rcvr/mic	
PS-55 External power supply	219.00 19995
AT-150 Automatic antenna tuner	445.00 36995
FL-32A 500 Hz CW filter	69.00
EX-243 Electronic keyer unit	64.50
UT-30 Tone encoder	18.50
IC-725 Ultra compact HF xcvr/SW rcvr	949.00 84995
16-723 Oltra Compact III ACVI7-SW ICVI	
Other Accessories	Regular SALE
IC-2KL 160-15m solid state amp w/ps	1999.00 1699
PS-15 20A external power supply	175.00 15995
PS-30 Systems p/s w/cord, 6-pin plug	349.00 31995
MB Mobile mount, 735/751A/761A	25.99
SP-3 External speaker	65.00
SP-7 Small external speaker	51.99
	3 23 23 23 23 23 23
CR-64 High stab. ref. xtal for 751A	79.00
PP-1 Speaker/patch	179.00 16495
SM-6 Desk microphone	47.95
SM-8 Desk mic - two cables, Scan	89.00
THE PARTY OF THE P	149.00 13995
SM-10 Compressor/graph EQ, 8 pin mic	
AT-100 100W 8-band auto, antenna tuner	445.00 38995
AT-500 500W 9-band auto, antenna tuner	589.00 51995
AH-2 8-band tuner w/mount & whip	659.00 58995
	519.00 44995
AH-2A Antenna tuner system, only	
GC-5 World clock	91.95 7995
	The same of the same

* Large Stocks * Fast Service * Top Trades at AES®

VHF/UHF base multi-modes Re	gular	SALE
IC-275A 25W 2m FM/SSB/CW w/ps 12	99.00	1069
IC-275H 100W 2m FM/SSB/CW 13		A STATE OF THE PARTY OF THE PAR
IC-375A 25W 220 FM/SSB/CW (c/o) 13		
IC-475A 25W 440 FM/SSB/CW w/ps 13	CALL THE LAND AND ADDRESS.	
IC-475H 75W 440 FM/SSB/CW 15		
IC-575A 25W 6/10m xcvr w/ps 13	00.00	1/129
IC-575H 100W 6/10m xcvr		
IC-471H 75W 430-450MHz base (c/o) 13	99.00	98995
PS-35 Internal power supply 2		
The second secon	99.95	995
	47.95	
SM-6 Desk microphone EX-310 Voice synthesizer	59.00	
TS-32 CommSpec encode/decoder	59.95	
	34.00	
UT-15S UT-15S w/TS-32 installed	96.00	
	egular	SALE
		34995
IC-47A 25w 440 FM/TTP mic (c/o) 5		39995
PS-45 Compact 8A power supply 1	45.00	13495
UT-16/EX-388 Voice synthesizer	34.99	
SP-10 Slim-line external speaker	35.99	
		40995
ACTUAL CONTRACTOR OF THE PROPERTY OF THE PROPE		43995
		34995
		369 ⁹⁵ 449 ⁹⁵
HM-14 Extra TTP microphone	59.00	
UT-28 Digital code squelch	39.50	
UT-29 Tone squelch decoder	46.00	
HM-16 Speaker/microphone	34.00	
		44995
		47995
UT-40 Pocket beep function	45.00	
		56995
+ Package Special		
A MALKADO ADOCIAL		

* Package Special ...

IC-900A Transceiver controller with UX-29H 2m/45W and UX-39A 220/25W band units.

\$96995

UX-19A 10m 10W band unit	299.00	26999
UX-29A 2m 25W band unit	299.00	
UX-29H 2m 45W band unit	349.00	31995
UX-39A 220MHz 25W band unit	349.00	28995
UX-49A 440MHz 25W band unit	349.00	
UX-59A 6m 10W unit	349.00	
UX-129A 1 2GHz 10W band unit	549.00	
IC-1200A 10W 1.2GHz FM Mobile	699.00	
IC-3200A 25W 2m/440 FM/TTP (c/o)	695.00	
UT-23 Voice synthesizer	34.99	
IC-3210A 25w 2m/440 FM/TTP	739.00	
AH-32 2m/440 Dual Band antenna	39.00	
AHB-32 Trunk-lip mount	U. T. (T-0) (T-1)	
Larsen PO-K Roof mount		
Larsen PO-TLM Trunk-lip mount	22.00	
Larsen PO-MM Magnetic mount		
RP-1210 1.2GHz 10W 99 ch FM xcvr		
RP-2210 220MHz 25W repeater		
RP-3010 440MHz 10W FM repeater		
ni 5010 Homit 1011 im repeator	12.00.00	

Due to the size of the ICOM product line, some accessory items are not listed. If you have a question, please call. All prices shown are subject to change without notice.



VISA

	Hand-helds	Regular SALE
	IC-2A 2-meters	289.00 25995
	IC-2AT with TTP	319.00 27995
а	IC-3AT 220/TTP(c/o)	349.00 26995
ä	IC-4AT 440 MHz, TTP	349.00 29995
a	IC-02AT/High Power	409.00 34995
ä	IC-03AT for 220 MHz	449.00 28995
8	IC-04AT for 440 MHz	449.00 38955
i	IC-u2AT for 2m w/TTP	329.00 28995
8	IC-u4AT 440 MHz, TTP	369.00 29995
8	IC-2GAT for 2m, TTP	429.00 37995
	IC-4GAT 440MHz, TTP	449.00 39995
	IC-32AT 2m/440MHz	629.00 55995

Closeout Special . . . IC-120 1.2GHz FM mobile xcvr Reg. \$579 - Closeout \$39995

Trog. 4010 - Closeout 3333**
IC-12AT 1W 1.2GHz FM HT/batt/cgr/TTP 473.00 36995 IC-12GAT Dlx 1/7W 1.2GHz FM HT/TTP 529.00 46995 Aircraft band handhelds Regular SALE A-2 5W PEP synth, aircraft HT
Accessories for all except micros Regular
BP-7 425mah/13.2V Nicad Pak - use BC-35 79.00
BP-8 800mah/8.4V Nicad Pak - use BC-35 79.00
BC-35 Drop in desk charger for all batteries 79.00
BC-16U Wall charger for BP7/BP8 21.25
LC-11 Vinyl case for Dlx using BP-3 20.50
LC-14 Vinyl case for Dlx using BP-7/8 20.50
LC-02AT Leather case for Dlx models w/BP-7/8 54.50
Accessories for IC and IC-O series Regular
BP-2 425mah/7.2V Nicad Pak - use BC35 49.00
BP-3 Extra Std. 250 mah/8.4V Nicad Pak 39.50
BP-4 Alkaline battery case
BP-5 425mah/10.8V Nicad Pak - use BC35 65.00
CA-5 5/8-wave telescoping 2m antenna 19.95
CP-1 Cig. lighter plug/cord for BP3 or Dlx 13.65
CP-10 Battery separation caple w/clip 22.50
MB-16D Mobile mtg. bkt for all HTs 25.99
LC-2AT Leather case for standard models 54.50
RB-1 Vinyl waterproof radio bag
HM-9 Speaker microphone
HS-10 Boom microphone/headset
HS-10SB PTT unit for HS-10 24.50
SS-32SMP Commspec 32-tone encoder 27.95
For other HT Accessories not listed please CALL
Receivers Regular SALE
R-71A 100kHz to 30MHz receiver \$999.00 86995
RC-11 Infrared remote controller 70.99
FL-32A 500 Hz CW filter 69.00
FL-63A 250 Hz CW filter (1st IF) 59.00
FL-44A SSB filter (2nd IF) 178.00 159%
EX-257 FM unit
EX-310 Voice synthesizer 59.00
CR-64 High stability oscillator xtal 79.00
SP-3 External speaker 65.00
CK-70 (EX-299) 12V DC option 12.99
MB-12 Mobile mount
R-7000 25MHz to 2GHz scan rcvr 1199.00 1049
RC-12 Infrared remote controller 70.99
EX-310 Voice synthesizer 59.00
TV-R7000 ATV unit
AH-7000 Radiating antenna 99.00

HOURS • Mon. thru Fri. 9-5:30; Sat. 9-3 WATS lines are for Quotes & Ordering only, use Regular line for other Info & Service dept.

In Wisconsin (outside Milwaukee Metro Area) Order Toll Free: 1-800-558-0411 1-800-242-5195

ATEUR ELECTRONIC SUPP

4828 W. Fond du Lac Avenue; Milwaukee, WI 53216 ● Phone (414) 442-4200

AES® BRANCH STORES -

Associate Store

WICKLIFFE, Ohio 44092 28940 Euclid Avenue Phone (216) 585-7388 Ohio WATS 1-800-362-0290 Outside 1-800-321-3594

ORLANDO, Fla. 32803 621 Commonwealth Ave. Phone (407) 894-3238 Fla. WATS 1-800-432-9424 Outside 1-800-327-1917

1898 Drew Street Phone (813) 461-4267 No In-State WATS No Nationwide WATS

1072 N. Rancho Drive Phone (702) 647-3114 No In-State WATS

Outside 1-800-634-6227

CLEARWATER, Fla. 34625 LAS VEGAS, Nev. 89106 CHICAGO, Illinois 60630 **ERICKSON COMMUNICATIONS** 5456 N. Milwaukee Avenue Phone (312) 631-5181

Outside 1-800-621-5802

NEW

New Mod Kit for Bird Model 43 Wattmeter

MEASURES PEAK POWER OF SSB AND OTHER AM SIGNALS

Bird Model 4300-400 modification kit quickly adapts any Bird Model 43 Wattmeter to measure audio peak power

of single sideband

and other AM modulated signals.

The 4300-400 kit pc board mounts inside the Model 43 housing, on the meter studs. Estimated conversion time is only 15 minutes from start to finish.

Once modified, you can measure peak power to an 8% F.S. accuracy, without affecting cw operation or accuracy.

And, the Model 4300-400 is surprisingly inexpensive. Contact your Bird distributor or factory for details.

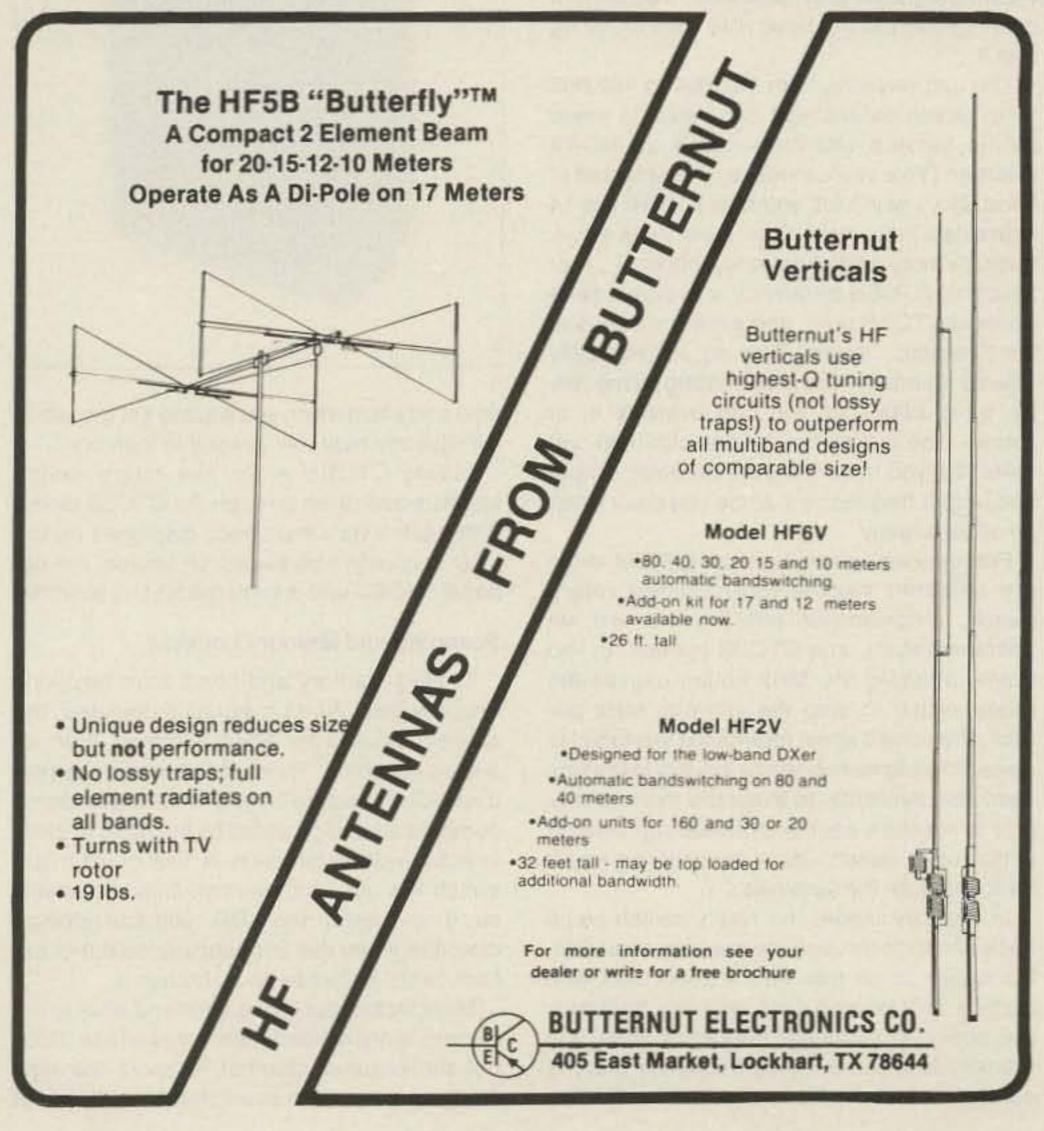
BRO

30303 Aurora Rd., Cleveland (Solon), Ohio 44139 — 2794 216-248-1200 TLX: 706898 Bird Elec UD FAX: 216-248-5426 WESTERN REGION OFFICE: Bird Electronic Corp.


621 Ojai Ave., Suite F, P.O. Box 28, Ojai, CA 93023 805-646-7255

Electronic Corporation

CIRCLE 176 ON READER SERVICE CARD







Send To: Littlite/CAE Inc. P.O. Box 430 Hamburg, MI 48139
☐ My check or money order is enclosed. Charge: VISA ☐ MasterCard ☐
Acct NoExp/
PLEASE PRINT CLEARLY Name
Address
City
StateZip
Phone ()
Sign Here

73 Review by Michael Jay Geier KB1UM

Kenwood TH-25AT

Pico-sized, mega-featured.

Kenwood USA Corp. 2201 E. Dominguez St. Long Beach CA 90810 Price Class: \$350 without CTCSS unit

nce I owned two 2 meter handhelds. The big one had the features, and the small one was, well, small. I vowed I would sell them only if somebody came out with a full-featured programmable unit as small as my little thumbwheel set. With the arrival of the TH-25AT, I made good my vow. I sold the two rigs, and bought the new Kenwood.

It's a Honey

It has most of the features of my old big rig, and yet it's nearly as small as the TH-21AT it replaced. Since today's handhelds have similar features, I won't expound on the joy of having memories, an LCD, and so on. Instead, I will discuss the specifics, both good and bad, which set this radio apart.

This rig has a rugged, solid feel, something I missed in the TH-21AT. It fits in my hand as if it belonged there, and it doesn't go "squish" if I squeeze it. The back is a metal alloy (and heat sink for RF output, as in most new units), and the front is thick plastic. The ad claims the case is water resistant, and in fact, I have used the radio in a drizzle with no ill effects or signs of water penetration. The antenna is fat and substantial-looking, but very flexible.

Power Features

The LCD, mounted on top, is great for checking the frequency when the radio is in my shirt pocket. There's a lock switch to prevent accidental frequency changes, and two green LEDs light up the display at the push of a button. (Finally, no more incandescent bulbs!) The LEDs are surprisingly bright, making the display easy to read in the dark. A second push of the button shuts off the lights, or they will turn off by themselves after about five seconds. The LCD has a bar graph S-meter which also functions as a battery voltage indicator during transmit. This is a very nice touch, and far more useful than the usual RF output indicator.

A 600 mAh NiCd battery comes with the TH-25AT. With average use, it lasts a long time. A range of batteries is available, offering increased operating time or higher RF power output. With the optional AA battery case, an especially nice feature, I can always count on a spare battery.

The automatic battery-saver circuit further extends battery life. When there is no activity or key press for more than 10 seconds, the radio "goes to sleep." Every second, it wakes up for 200 milliseconds to check for a signal. I was bothered at first by the thought that I couldn't turn this feature off, but after using the radio a while, I can see it causes no problems. The most I ever miss is the first letter or two of a callsign. The battery lasts for days when I monitor a relatively quiet repeater.

As if that weren't enough, there's also an automatic power-off circuit which shuts off the rig after 59 minutes of inactivity. It also can't be defeated, and I expected to dislike this feature, too; but in practice it works out fine. The rig beeps to warn me of power down, and any key press will reset the timer.

Frequencies and Memories

In keeping with the overall sturdiness of the radio, the DTMF pad has resilient rubber keys. You can hear the tones while you send them. The pad is only for DTMF. You cannot enter frequencies or otherwise control the rig

The unit receives from 141.000 to 162.995 MHz, which means you can listen to some public service channels, such as NOAA weather. (Yes, you can make it transmit out of band. No, I won't tell you how.) There are 14 memories, four more than most units have. Each memory holds frequency, offset (+, - or simplex), CTCSS frequency and status (with optional CTCSS unit), and even the status of the "reverse" switch! The rig automatically selects standard offsets according to the AR-RL band plan, but you can override it, of course. The last two memories can hold odd splits, but you must know the repeater's input and output frequencies, since you can't enter an offset directly.

Frequencies, memories, and CTCSS tones are selected via the top-mounted rotary switch, in conjunction with the MHZ, VFO, MR (memory recall), and CTCSS buttons. In vFo mode, pressing the MHz button causes the rotary switch to step the vFo one MHz per click. Pressing it again returns the vFo to 5 kHz steps. It would have been nice if 100 kHz steps were also available, to avoid the monotonous (not to mention component-wearing) twirling of the rotary switch. Other radios using rotary switches work the same way.

In memory mode, the rotary switch steps back and forth through the memory channels. It's easier to do this with a knob than with buttons on a keypad. One very nice feature is the ability to copy the frequency from any memory to the VFO. Since frequency entry is somewhat inconvenient, this can really save

time and effort when you want to set the VFO to a frequency near one already in memory.

During CTCSS entry, the rotary switch steps up and down through the CTCSS tones, with each tone's frequency displayed on the LCD. It couldn't be easier. Of course, the optional CTCSS unit is required for this to work.

Scanning and Memory Lockout

Limited memory and band scan functions are provided. When a signal is detected, the scanner pauses for a few seconds, then resumes scanning. There are no other choices. It would be handy to be able to set limits. Some compensation is provided by the radio's ability to scan in either direction. A twist of the rotary switch lets you change scan direction at will, so, if you watch the LCD, you can change direction when the frequency goes out of the ham band, and scan back through it.

Memory lockout is available and easy to do. When scanning memories, for example, I lock out the weather channel to avoid the rig's stopping there each scan; that's what lockout

is for. Unfortunately, it is also locked out of manual selection, so that I must unlock it before I can listen to it again! Again, other rotarycontrolled rigs work the same way.

TH-25AT on the Road

Walkies, of course, are not intended to be mobile rigs, but many hams use them that way to avoid the cost of yet another radio. Although some full-sized walkies aren't bad

for this purpose, the TH-25AT is difficult to operate while driving. Many functions, from memory entry to DTMF dialing, are impossible to do with one hand. Plus, that top-mounted LCD, so great for shirt-pocket use, can't be seen when the radio is lying flat. Oh well, I guess you can't have it all!

"The unit receives from 141.000 to 162.995 MHz, which means you can listen to some public service

channels, such as NOAA weather."

Like other small handhelds, the audio amp

is puny and so is the speaker. The amp seems

to clip at an even lower volume levels than my

TH-21AT did. In noisy environments, it can be

Although the transmitter will produce 5

Watts with 13.8 volts applied, there is no DC

input jack. You must buy an adapter which

There is no priority alert function. It was nice

slides on in place of the battery.

hard to hear the rig.

Nit-Picks

The TH-25AT is great, but what can't be improved upon? The track into which the battery slides is plastic, unlike the metal ones used by other manufacturers. It allows the battery to wobble a little, and mars the rig's otherwise rock-solid feel. Mine also shows some shedding of the plastic after a few months, which could eventually loosen up the pack enough to lead to intermittent powering of the rig from the pack. Finally, the slight movements of the AA cell pack cause crackles in the receiver, indicating poor contacts. (It doesn't happen with the NiCd pack.)

with the old rig to be able to monitor two frequencies at once while waiting for a friend to call.

Although sturdy and well protected, the PTT switch is hard to press, and makes my finger hurt after only a short while. Also, there's a fairly strong birdie in the receiver from 156.190-156.200, which will pause the scan. I checked with some friends in other states, and theirs had it, too. It is, however, well out of the ham band, and thus not too important.

If the CTCSS receiving function is on and the received signal is not sending CTCSS, the scan will pause even though the audio will remain squelched. Why? Also, it's impossible to set the transceiver to receive CTCSS without also being set to send it.

The S-meter display has 10 small segments and one big one, suggesting an 11-step display. But the small ones always come on in groups of two, so it's really a six-step display.

> This is also true of the battery voltage indication, so its resolution is rather limited. Finally, varying S-meter readings cause soft clicks in the receiver, especially on weak signals.

Calling All Manufacturers

Which brings up my final suggestion to all ham radio manufacturers: Put the lithium batteries in holders, so that we ourselves can

change them! Why make us send the radios in for repair every five years just to replace a battery?


Conclusion

Even including these minor grievances, this is the best walkie I've ever owned. It feels good and works well, and keeps useless features to a minimum. It does nearly everything I'd want my "dream rig" to do, and it's small enough to take anywhere. I intend to keep it for a long time! 73

Look at our MOBILE MARK "ON WINDOW" Line

VHF

- (140-175)
- No Hole Easy to Mount
- Rugged
- Superior Performance
- Radiator Snaps On and Off
- · Competitively Priced




UHF (420-520)


PATENTED

- · 3 db gain
- No Hole
- · Easy to Mount
- Rugged
- Superior Performance
- Radiator Snaps On and Off
- Competitively Priced

Cellular/Trunking (800-895 MHz)

- 3db Gain
- No Hole
- · Easy to Mount
- · Rugged Goes through Car Wash Without Removal
- Superior Performance
- Broad Bandwidth
- Small Size
- Competitively Priced





3900-B River Road Schiller Park, IL 60176 312-671-6690


brings imagination and innovation to antennas and has been since 1948!!

CIRCLE 163 ON READER SERVICE CARD

AMATEUR TELEVISION

SURVIVES 100,000 FT. FALL

KPA5 1 WATT ATV XMTR ON 434 MHZ WORKED PERFECTLY IN WB8ELK LIVE CAMERA BALLOON THROUGH 100,000 FT AND BACK TO CONTINUE RUNNING EVEN AFTER FREE FALL IMPACT IN THE MOJAVE DESERT! VIDEO SEEN FOR 300 MILES.






KPA5-E board \$169

Shouldn't your ATV transmitter be as reliable? Weather you want to put one in a balloon, R/C model, Robot, use as portable ATV xmtr, or get one in our ready to go TX70-1 for the shack, with P.C. Electronics you see the best! Companion receiving downconverter board TVC-2G \$49, or ready to go in a cabinet - TVC-4G \$89.

TX70-1 **XMTR** \$259



TVC-4G RECV CONV. \$89

THE ATV TWINS Hams, Call or Write for our latest catalog of ATV gear! Transmitters sold only to Tech or higher licensed amateurs varified in latest Callbook or copy of new license. 5/89

(818) 447-4565 m-f 8am-5:30pm pst. P.C. ELECTRONICS


2522 Paxson Ln Arcadia CA 91006

Visa, MasterCard

Tom (W6ORG) Maryann (WB6YSS)

1/4 WATT RESISTOR KIT

ideal for the workshop, this 1/4 watt resistor kit contains 10 pieces each of 42 of the most popular values (420 pieces total). includes a divided box and a parts locator.




VALUES in this kit are: 1 ahm, 10 ahm, 39 ahm, 47 ahm, 51 ahm, 68 ahm, 100 ohm, 130 ohm, 150 ohm, 180 ohm, 220 ohm, 330 ohm, 470 ohm, 560 ohm, 680 ohm, 1K, 1.2K, 1.5K, 2K 2.2K, 2.7K, 3K, 4.7K, 5.1K, 5.6K, 10K, 15K, 22K, 30K, 33K 39K, 47K, 56K, 66K, 100K, 120K, 150K, 220K, 470K, 1 MEG, 5.1 MEG, 10 MEG

The resistors alone would sell for \$21,00. Complete kit *** CAT# REKIT-14 \$17.00

MINIATURE BCD THUMBWHEEL SWITCHES

SMK# J-D0001 #1 Each switch has digits 0-9. Snap together to make

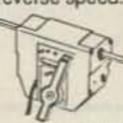


up any necessary configuration. Designed to mount directly to P.C. board. Pins on .1" centers. Each switch is .64" high X .59" wide X .235" thick.

CAT# SWTH-5 2 for \$1.00 10 for \$4.50 • 100 for \$40.00

3 to 6 Vdc MOTOR with GEARBOX

Probably designed for childs toy. Lever selects 2 forward and one reverse speed. 1st gear aprox.

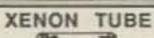


120 rpm/6vdc, 2nd gear aprox. 300 rpm/6vdc, Reverse aprox. 120 mm/6vdc.

3.35" X 1.75" X 3.25" CAT# DCM-10 \$6.00

PIEZO WARNING DEVICE

Murata Erin # PKB8-4AD High pitched audible alarm. Operates on 3 - 20 Vdc @ 20 ma. 1* igh x 7/8" dia. P.C. board mount. CAT# PBZ-84 \$1.75 each



1" long flashtube with 3 1/2" red and black leads, Ideal for electronic flash or strobe projects. CAT# FLT-3 2 for \$1.00

NICKEL-CAD BATTERIES (RECHARGEABLE)

SPECIALII AAA SIZE Panasonios P-18AAA 1.2 volt @ 180 MAh CAT# NCB-AAAX \$1.50 each 10 for \$13.50 + 100 for \$125.00





AA SIZE \$2.00 each 1.25 volts 500 mAh CATH NCB-AA AA SIZE \$2.20 each WITH SOLDER TABS CATH NCB-SAA C SIZE \$4.25 EACH 1.2 voits 1200 mAh CATH NCB-C D SIZE \$4.50 eac 1.2 volts 1200 mAh

CAT# NCB-D

CALL OR

WRITE

FOR OUR

FREE

CATALOG

OVER

4000

PARTS!

WIDE BAND AMPLIFIER NEC# UPC1651G. 1200 Mhz @ 3 db. Gain: 19db @ f=500 hz. 5 volt operation. Small package 4mm dia, X 2.5 mm thick. CAT# UPC-1651 2 for \$1.00

10 for \$4.50 - 100 for \$35.00 N-CHANNEL MOSFET IRF-511 TO-220 case

CAT# IRF 511 \$1.00 each + 10 for \$0.00 LARGE QUANTITY AVAILABLE

10 AMP SOLID STATE RELAYS ELECTROL# \$2181 CONTROL: Flated 5.5 to 10 Vda (will operate on 3-32 Vdc). LOAD: 10 amp @ 240 Vac

2 1/4" X 1 3/4" X 7/8" CAT# SSRLY-10B \$9.50 each QUANTITY DISCOUNT 10 for \$85.00 + 25 for \$175.00 50 for \$300.00 - 100 for \$500.00

TELEPHONE COUPLING TRANSFORMER Multi Products International A19N-HO-1D/1

Primary 600 ohm Secondary: 600/600 ohm 77" X .61" X .63" high. 6 p.c. pins on .187° centers. Primary inductance: 300 mH min., at 1kHz, 1 volt. CAT# TCTX-1 \$1.25 each + 10 for \$11.00

SPRING MALESTRONISCORN

1989 CATALOG

TOTAL O



OPTO SENSOR U shaped package with mounting ears. 1/6" opening. 3/4" mounting CAT# OSU-6 50e sad 10 for \$4.50 - 100 for \$40.00



WALL TRANSFORMERS ALL PLUG DIRECTLY INTO 120 VAC

OUTLET 6 Vdc @ 200 ma. CAT# DCTX-520 \$2.25 6 Vdo @ 750 ma. CAT# DCTX-875 \$3.50 9 Vdc @ 250 ms. CAT# DCTX-925 \$2.50 12 Vac @ 930 ma, CAT# ACTX-1293 \$3.50 18 Vac @ 1 amp. CAT# ACTX-1885 \$3.50

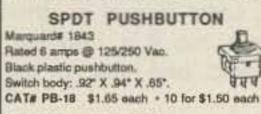
SWITCHES

ITT PUSH BUTTON ITT MDPL series, 3/4" X 1/2" gray rectangular key cap. S.P.S.T. N.O.

Push to close. RATED: 0.1 amp switching, 0.25. arrio carry current, P.C. mount. CAT# PB-8 65e each • 10 for \$8.00 • 100 for \$50.00

10 POSITION MINI-ROTARY Grayhill# 56P36-01-1-10N-C

Mini retary switch. Non-shorting. 1 deck, 10 positions. .125" dia. shaft X 375" long. 377" behind the panel depth, P.C. pins. CAT# MRS-10 WAS \$2.50 NOW \$1.50 each



S.P.S.T. (ON-OFF) All plastic body. Standard size toggle. 7/16* threaded mounting bushing. Copper contacts. Rated: 10 amp @ 125 Vac. CAT# STS-1 \$1.00 each 10 for \$8.50 . 100 for \$75.00



LED'S

STANDARD JUMBO DIFFUSED T 1-3/4 size RED CATH LED-1 10 for \$1,50 + 100 for \$13.00 GREEN CATH LED-2 10 for \$2.00 + 100 for \$17.00 YELLOW CATE LED-3 10 for \$2.00 • 100 for \$17.00 FLASHING LED

with built in flashing circuit operates on 5 volts... RED \$1,00 each CAT# LED-4 10 for \$9.50 \$1.00 each

CAT# LED-4G 10 for \$9.50 BI-POLAR LED Lights RED one direction, GREEN the other. Two leads. CAT# LED-6 2 for \$1.70 LED HOLDER wo piece holder

RELAYS

CAT# HLED 10 for 65e

12 VOLT D.C. COIL S.P.D.T. Oreion# G2E-184P 4 Amp contacts Sugar oube size. .61" X .42" X .44" high. P.C. mount with pins on DIP spacing. CAT# RLY-787 \$1.50 each

5 VOLT DC SIP RELAY Gould, Allied Control# SR-1A-5VDC SPST-normally

open SIP reed relay, 95 ohm coil. 2 amp contacts. .9" X .29" X .39" high. Housing resists fleeists fluorocarbon and chlorinated commercial vents. CAT# RLY-SIPS \$1.00 each + 10 for \$8.50

ORDER TOLL FREE

MAIL ORDERS TO: ALL ELECTRONICS P.O. BOX 567 VAN NUYS, CA 91408

OUTSIDE THE U.S.A. SEND \$2.00 POSTAGE FOR A CATALOG!!

TWX-5101010163 (ALL ELECTRONIC)

800-826-5432 INFO: (818)904-0524

FAX: (818)781-2653 MINIMUM ORDER \$10.00 QUANTITIES LIMITED CALIF. ADD SALES TAX USA: \$3.00 SHIPPING FOREIGN ORDERS INCLUDE SUFFICIENT

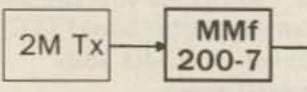
SHIPPING. NO C.O.D.



CIRCLE 194 ON READER SERVICE CARD

OSCAR MODE-J FILTERS

PREVENT DESENSE OF YOUR DOWN-LINK RECEIVER



\$55.00

432 PSf432

PSf

70 cm PreAmp

70 cm Rx

MMf200-7 (usually sufficient) I.L. @ 145 MHz

(for extra protection) I.L. @ 435 MHz 0.5dB

\$95.00

70 dB typ

40 dB min Loss @ 435 MHz

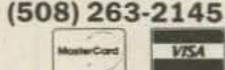
Loss @ 145 MHz

Send 75c (3 stamps) for detailed specs on all VHF & UHF products. Shipping FOB Concord, MA PRICES SUBJECT TO CHANGE WITHOUT PRIOR NOTICE

0.1 dB

SPECTRUM INTERNATIONAL INC. P.O. Box 10845, Concord, MA 01742, USA

Come see us at Dayton Booth #66 &67



VISA

CIRCLE 183 ON READER SERVICE CARD

Co-Co Clipboard Magazine

IN-DEPTH MAGAZINE FOR TANDY'S COLOR COMPUTER 2 & 3

Published Bi-Monthly

The only Color Computer Magazine that features a regular column on . . .

Amateur Radio

Plus

Business Programming Machine Language Modular Programming

Product Reviews

Basic09 CompuServe **OS9** Utilities

Tutorials

... and much more every issue

\$15.00 U.S. Funds 1 year of Clipboard 2 years of Clipboard \$28.00 U.S. Funds \$18.00 U.S. Funds 1 year Canadian \$27.00 U.S. Funds 1 year Overseas

And now you can phone in your order!

3742 U.S. 20, Box 3, Dept. 73A, Fredonia, NY 14063

(716) 679-0126







antenneX

"The mini-magazine for antenna experimenters"

DO YOU -

Have a lousy mobile signal on all bands?

- Need an inexpensive directional antenna for 10 meters?
- Can't range between a vertical or horizontal antenna?
- Need a www noise antenna for 160 meters?
- Want to design an antenna but don't want to redo the wheel?
- Need a program for antenna design and antenna plotting?
- Want to find out if someone else has solved your problem? . Don't know what antenna is best for hamsats or others?
- Need a disguised mobile antenna for the car?
- Want a cheap automatic antenna coupler for any type rig?
- Just want to learn more about antennas?

THEN YOU MUST SUBSCRIBE TO - antenneX

antenneX is a mini-magazine for antenna experimenters from the new ham to the oldtimer. There is something for everyone. From computer-aided design to reference table of dipole measurements. to a question and answer column. Everyone will find something

A one year subscription is only \$11.97 for Continental USA and possesions, \$17.00 for foreign surface mail.

Send your subscription to:

antenneX

P.O. Box 8995 Dept. 19 Corpus Christi, TX 78412

CIRCLE 82 ON READER SERVICE CARD

UAI-10 AND UAI-20 UNIVERSAL REPEATER/LINK **AUDIO INTERFACE**



Detailed application manual Low power operation, 19ma @ 12v CTCSS decoder on the UAI-20 only Assembled, tested, one year warranty Link monitor-mix/monitor mute control Adjustable repeater/link/DTMF audio outputs Selectable DTMF mute on repeater and link audio Repeater, link, auxiliary and control audio inputs

UAI-10 \$44.00

UAI-20 \$89.00

CREATIVE CONTROL PRODUCTS 3185 Bunting Avenue



Grand Junction, CO 81504 (303) 434-9405



CIRCLE 306 ON READER SERVICE CARD

If you have an IBM or compatible or a 128K Apple IIe, IIc, or IIgs (with AppleWorks) you can keep track of your DXCC, WAS, or just your everyday logging with our help. With your computer you can search, order, update, or print any one of the many data fields included or you may add some of your own. This makes it easy to keep track of all the awards and QSLs in your shack. For IBM we include both the program and the data. For the Apple II series just the data is included for use with AppleWorks. Included in our data are all the I.T.U. & CQ zones plus the latitudes and longitudes of all the current DXCC countries. Also all states and counties are included!

Just \$19.95 + \$2.00 s&h (Ohio residents add 5.75% for the governor).

Eightland Data

Rt. #3 Alexander Road Bellville, Ohio 44813

or call 419-886-3807 or 419-529-5155



(\$1.00 off for phone orders) Visa & MC accepted Apple & Apple Works are reg. TM of Apple Computer Inc. IBM is a reg. TM of International Business Machines.

CIRCLE 371 ON READER SERVICE CARD

INTERFERENCE?

- * Interference Location
- * Stuck Microphones
- * Cable TV Leaks
- * Security Monitoring



- * VHF and UHF Coverage
- * Computer Interface
- * Speech Synthesizer
- * 12 VDC Operation

New Technology (patent pending) converts any VHF or UHF FM receiver into an advanced Doppler shift radio direction finder. Simply plug into receiver's antenna and external speaker jacks. Uses four omnidirectional antennas. Low noise, high sensitivity for weak signal detection. Call or write for full details and prices.

DOPPLER SYSTEMS, INC. P.O. Box 31819

Phoenix, AZ 85046

(602) 488-9755

CIRCLE 15 ON READER SERVICE CARD

COMPUTERIZE YOUR SHACK

Control up to eight digital radios simultaneously from your MS-DOS microcomputer! DataCom, Inc. offers a series of software/hardware packages that interface with many current synthesized rigs. These include:

ICOM 735, IC-761, IC-781, IC-R7000, IC-R71A Yaesu 747, 757GX, 757GXII, 767, 9600 Kenwood TS-440, TS-940, TS-140, TS-680, 711, 811,

R5000 Datacom couldn't be simpler to install. The user doesn't need to know anything about MS-DOS-the

installation program does it all! After installation, the user sets the parameters with menus. These packages allow complete control of these rigs

- from the keyboard, and more! Datacom adds: *Scan functions added to radios that don't allow this from the front panel.
 - *Frequency and associated info memory limited only by disk storage.
 - *Tabular screen display of all of the channels stored in memory, along with a full description of each, including:
 - -mode (LSB, USB, FM, etc.)
 - eight character alphanumeric description -signal bandwidth
 - *continuously variable scan delay from 100 milliseconds up
 - *a full-featured logging utility

AVAILABLE FOR IBM PC, XT, AT, 80386 256K RAM 1 SERIAL PORT AND 1 FLOPPY MINIMUM

PROGRAM WITH INITIAL LIBRARIES

RS-232 TO TTL INTERFACE ONLY (NEEDED IF DON'T HAVE MANUFACTURERS INTERFACE)

EXTERNAL INTERFACE ALLOWS 4 RADIOS INTERNAL PC INTERFACE W/1 SERIAL & 1 RADIO PORT 129.95 SPECTRUM ANALYZER MODULE (CALL FOR PRICE) COMPLETE SYSTEMS INCL. RADIO, INTERFACE, COMPUTER, AVAILABLE (CALL FOR PRICE)

DATACOM, INT.

8081 W. 21ST LANE HIALEAH, FL 33016 AREA CODE (305) 822-6028

CIRCLE 147 ON READER SERVICE CARD



ART-1: A complete interface system for send and receive on CW, RTTY (Baudot & ASCII) and AMTOR, for use with the Commodore 64/128 computer. Operating program on disk included.

AIR-1: A complete interface system for send and receive on CW, RITY (Baudot & ASCII) and AMTOR, for use with Commodore VIC-20. Operating program in ROM. \$99.95





SWL: A receive only cartridge for CW, RTTY (Baudot & ASCII) for use with Commodore 64/128. Operating program in ROM.

AIRDISK: An AIR-1 type operating program for use with your interface hardware. Both VIC-20 and C64/128 programs on one disk. \$39.95 AIR-ROM: Cartridge version of AIRDISK for C64/128 only. \$59.95



MORSE

MORSE COACH: A Complete teaching and testing program for learning the Morse code in a cartridge. For C64 or C128. VEC SPECIAL

These products formerly manufactured by MICROLOG

GAND G ELECTRONICS

OF MARYLAND

8524 DAKOTA DRIVE, GAITHERSBURG, MD 20877 (301) 258-7373

HAVE FUN 20 METER AM!

Convert a Radio Shack TRC-218 AM CB handheld, model 21-1638A to 14286 Khz., the 20 meter SPAM frequency. RF output 1-2 watts, receive sensitivity 0.8uv for 10db S+N/N. Just plug in 2 crystals, replace and add capacitors only, and tune up!

Send check or money order for \$79.95 to:

Boucher Electronics WB3ELL P.O. Box 334 Erie, PA 16512-0334

HOMINGIN

Radio Direction Finding

Joe Moell PE KØOV PO Box 2508 Fullerton CA 92633

Selecting Polarization

In previous columns, I explained why your VHF transmitter hunting antenna should have the same polarization as the antenna used by the hider. If your hunting antenna has the wrong polarization, the directly propagated signal will appear to be much weaker. Worse yet, reflected signals from terrain features can appear stronger relative to the direct signal, resulting in false bearings.

Unless hunt rules restrict the hider to a specific polarization, your RDF antenna should be adjustable for horizontal and vertical polarization, and, if possible, for everything in between. Dopplers and some switched-antenna RDF sets can't change polarization, but it's easy with quads and beams.

Antenna Setups

When you set up for T-hunting with an aluminum yagi, make provisions for easy turning of the boom to select polarization. Some long Cushcraft beams have mast-to-boom plates like the one in Photo A. If yours doesn't, make your own with U-bolts and an aluminum plate from a hardware store. U-bolts should be snug, but not so tight that the boom can't be turned by hand. Don't forget the lockwashers.

If you prefer a PVC and fiber-glass quad for fox-finding, make a slip joint for changing polarization by using the technique of Photo B. The ½" PVC boom goes through the ¾" x ¾" x ¾" slip tee fitting, which is slotted with a saw cut through the top. Thin rings of PVC material, cemented over the boom on each side of the tee, keep it from sliding. An automotive hose clamp adjusts tightness.

It takes only a few seconds to get out, reach up, and twist the antenna from horizontal to vertical or vice versa. Be sure to dress the feedline with a bit of slack to accommodate the boom rotation. A 1/2" x 1/2" x 3/4" tee is harder to find, but it eliminates the need for PVC rings. Just split the top with a saw and force the boom through, reaming out the inside of the tee slightly if necessary.

Clarke Harris WB6ADC uses a clever arrangement that allows him to change polarization of his quad by reaching out from inside his van and pulling strings. The strings rotate the boom 90 degrees back and forth, with mechanical stops at horizontal and vertical polarization positions.

Crossed Yagis

Electronic polarization switching is even better than mechanical methods. It's perfect for hunting in bad weather, since you don't have to reach out or get out to twist the antenna boom. Several crossed yagi antennas are available commercially for OSCAR work.

The Cushcraft A144-10T has 10 elements, five for each polarization, with a gamma match on each driven element for direct connection to 50Ω lines. You can mount the antenna with elements horizontal and vertical, and bring a separate coax line for each driven element down to a two-way coaxial switch near the driver's seat.

The following scheme is much more versatile, and has been used successfully in many hunts (and many wins) by Vince Stagnaro WA6DLQ. He adapted it from work done by British VHF DXers, which was described in the RSGB VHF/UHF Manual. A six-position rotary switch selects among four linear polarizations and both senses of circular polarization.

was home-built from two KLM model 144-148-4 antennas, as shown in Photo C. To make the conversion, remove all elements from one of the KLM antennas and mount them on the boom of the other antenna at exactly right angles to its existing elements. Added elements must be as close as possible on the boom to their cross-polarized counterparts, and original element spacing must be maintained.

The KLM antennas use folded dipole driven elements with 4:1 coax baluns to match 50Ω feed lines. Assemble the two baluns per KLM's instructions and connect them to the driven elements according to the inset in Figure 1b. The inner conductors of the coaxes to the switch box go to the top terminals on the driven elements. Driven element #1 is forward of driven




Photo A. An aluminum plate and U-bolts at the boom-to-mast joint allows rotation of the boom to change polarization.

element #2 on the boom.

Why place the elements at a 45 degree angle to the boom instead of one set horizontal and one set vertical? Vince did it this way to allow use of a metal mast. If one element set were vertical, it would interact with the metal mast, degrading the directional performance. Moreover, this method keeps the lower tips of the antennas higher above the car roof.

The Switcher Box

The Minibox housing the switch must provide plenty of room for the phasing lines. BNC receptacles are best for the three connectors, but you can also use SO-239 UHF types. Mount them so that their center contacts just touch the wiper arms on the switch decks (see Photo D) and solder them in place.

Select your rotary switch for good RF performance. Check swap meets and surplus sources for switches specially designed for RF use, with 60 degree detents instead of the typical 30 degrees.

Because of the critical lengths of the phasing and matching lines, your switch box will work on only one band, just like the cross-polarized yagi. WA6DLQ's setup is for two meters, but you can make a switcher for another band by scaling coax jumper lengths by the inverse ratio of the frequencies.

The quarter-wavelength 75Ω lines are impedance transformers to allow paralleling two 50Ω antennas and feeding the combination with 50Ω line. The quarter-and half-wavelength 50Ω lines provide 90 and 180 degrees phase shift, respectively, for polarization selection.

Small coax such as RG-58 (50 Ω) and RG-59 (75 Ω) also works for the phasing/matching lines. You can even use smaller coax such as RG-174 (50 Ω) and RG-179 (75 Ω) between the switch gangs. The lines are so short that loss is not a problem. A foot of RG-174 has only 0.15 dB loss at two meters.

Don't use RG-174 if you have a high power transmitter or amplifi-




Photo B. Slip joint for PVC quads. The hose clamp adjusts the tightness.




Photo C. The multiple-polarization yagi is made from two KLM beams. Note that element sets are at 45 degree angles to the mast.

er—it's rated at only 45 Watts maximum at two meters. Vince used RG-122 (50Ω) and Belden 8280 (75Ω), which are larger than RG-174 but smaller than RG-58. They handle reasonable power and are easy to wire in.

See Figure 1a. The solid-dielectric coax types mentioned above have 69.5% velocity of propagation. Quarter wavelength lines (90 degrees phase shift) are 13¼" and the half-wavelength line (180 degrees phase shift) is 26½" long. Cut eight quarter-wavelength lines from 75 Ω coax ("A" jumpers), two quarter-wavelength lines from 50 Ω coax ("B" jumpers), and one half-wavelength line from 50 Ω coax ("C" jumper).

I don't recommend foam dielectric coax for phasing lines, because its velocity of propagation changes the lengths. A typical factor for foam coax is 75%, but it varies. You can determine the correct value for your coax from tables in handbooks and catalogs, and scale the lengths accordingly, or you can cut the lines to resonance with a dip meter. The two D jumpers are short pieces of bare wire going directly between the appropriate switch terminals.

Strip the braid back 1/2" and the dielectric back 1/4" on each end of

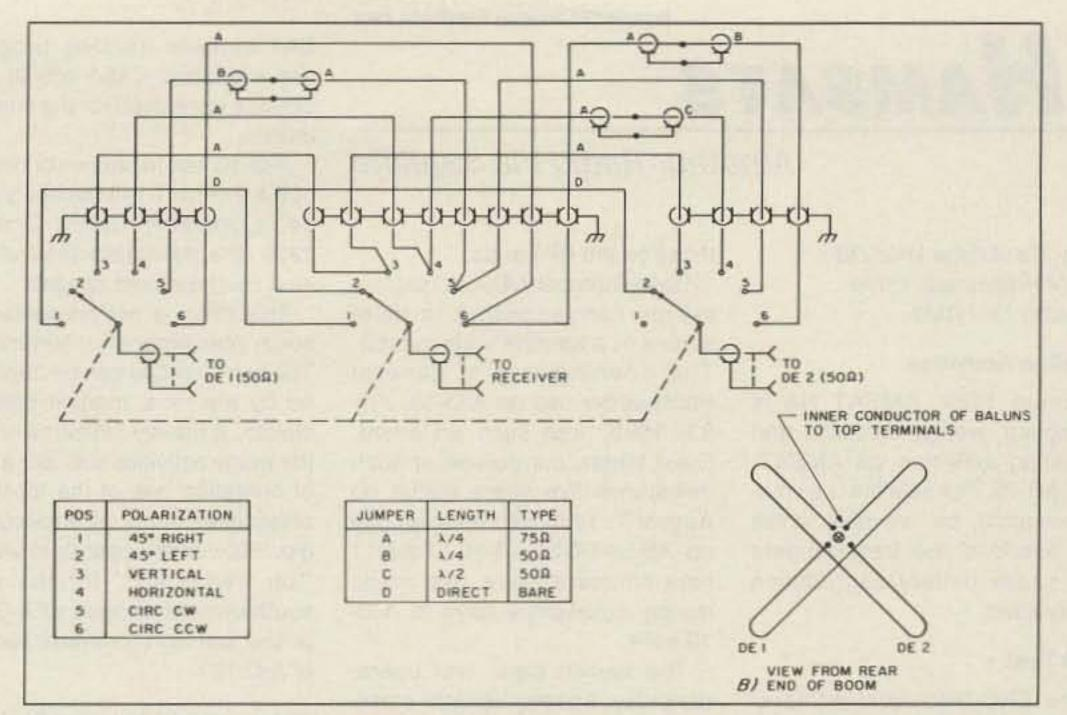


Figure 1. (a) Schematic diagram of the polarization switcher box. (b) The baluns that connect to the driven elements are 4:1.

the coax jumpers. The center conductor of each line goes to the switch lug, and the braid goes to a ground ring made of copper bus wire surrounding the switch decks, as shown in Photo D.

In three places, a transformer line and a phase shift line must be connected in series between switch decks. Do not use connectors at the junction of the two cables. Remove the jacket ½" from each end and retract the braid. Solder the center conductors together and tape over that junction. Then smooth the braids together over the tape, wrap some fine bare wire over the junction, and solder carefully and quickly. Cover the whole joint with electrical tape or shrink sleeving.

Use low-loss foam coax such as RG-58X for the two lines between the switch box and the antennadriven elements. The incoming wavefront at the two antennas must arrive at the switch box inputs at exactly the same instant. Therefore, the two lead-ins must be the same length, except to correct for the distance between the driven elements on the boom. For example, if DE1 and DE2 are exactly one inch apart on the boom, make the lead from DE2 exactly 3/4" (Remember the velocity factor!) shorter to provide this compensation.

Outguessing the Hider

A multiple polarization antenna system is a big help when hills and buildings cause signal reflections and multipath. At the start of the hunt, check all directions and all polarizations to find the strongest and clearest signal, using your Smeter if the signal is strong enough. If not, use your noise meter if you have one. (If you don't have one, don't despair. There will be one in this column soon.)

In situations when there are nearly equal signal strengths in more than one linear polarization position or in more than one direction, the bearing with least flutter and fewest fluctuations is probably the direct signal.

Some hunters have noticed that horizontally polarized signals have much less polarization shift as they knife-edge over hills and bounce back from them, compared to vertical signals, which readily shift and sometimes appear to go circular. But don't consider this a hard and fast rule.

A linearly polarized signal will appear to be about 3 dB weaker in

the circular switch positions. Likewise, a circularly polarized signal will appear to have nearly equal strength in the four linearly polarized switch positions, and will be about 3 dB stronger in the correct circular switch position.

Check polarization frequently through the hunt, particularly as you go over hilltops. What appears to be a 45-degree or circularly polarized signal at the starting point may turn out to be something completely different as you close in. Polarization will be correct only when the signal is exactly "on axis." Signals from the side and rear of the antenna often produce incorrect polarity indications.

Even if your antenna system switcher is built perfectly, your receiver input impedance is probably not exactly 50Ω over the entire band. This mismatch between the antenna system and the receiver can occasionally cause incorrect polarization indications with this switching system. This is not a practical problem in transmitter hunting, but it will cause errors if you try to use the antenna system for serious propagation studies or laboratory-type instrumentation. The mismatch can be masked by switching in 10 dB or so on your attenuator when polarization measurement accuracy is important. (You do have a 50Ω impedance attenuator, don't you?)

One last caution: don't turn the selector switch while transmitting. Good luck, and come back next time for ways to support your antenna mast. Get ready to drill that big hole in the car roof!




Photo D. Inside view of the switcher box, showing the three-deck ceramic switch with wiper lugs soldered directly to the BNC jacks.

HAMSATS

Amateur Radio Via Satellite

Andy MacAllister WA5ZIB 14714 Knightsway Drive Houston TX 77083

Satellite Activities

During 1989, AMSAT NA is promoting events, contests, and operating activities via AMSAT-OSCAR-13. The satellite is a limited resource, so activities which can overload the transponders and cause battery degradation are avoided.

ZRO Test

The ZRO Technical Achievement Program or "ZRO Test" began on A-O-13 in mid-January after successful reorientation of the satellite. This activity is a test of operating skill and equipment performance. The tests can only be run when the satellite-pointing angle provides uniform signal strengths within the satellite's footprint.

During a typical ZRO Test, a control station sends and repeats numeric code groups at gradually reduced power levels (3 dB each time). Participating operators measure the sensitivity of their systems by monitoring and recording the contents of the transmissions. Those who can copy the satellite's beacon can copy level "zero" of the test. The challenge is to copy the lower power-level transmissions.

All satellite enthusiasts are invited to listen to the A-O-13 ZRO Tests. The downlink frequency on Mode B (70 cm up and 2 meters down) is 145.840 MHz. Mode L (23 cm up and 70 cm down) ZRO Tests will be scheduled later in the year. All transmissions are CW at 10 wpm. Check the AMSAT Nets and Packet bulletins for schedules and updates. Other background information can be found in the November 1988 "Hamsats" column and "Satellite Awards" by WB5RMA in the May 1988 issue of 73.

Operating Milestones

AMSAT NA has issued certificates to all those who made contacts with specified stations on A-O-13's first day of operation. Other operating events under study include a foxhunt (hidden transmitter hunt) via satellite, and one- or two-hour sprints similar to those on the HF bands.

Dave Guimont WB6LLO prefers events corresponding to milestones in a satellite's life in orbit. The opening day of general transponder use on A-O-13, July 23, 1988, was such an event. Dave began his pursuit of such milestones five years earlier on August 7, 1983 with opening day on AMSAT-OSCAR-10. Table 1 lists contacts Dave has made during noteworthy days in A-O-10's life.

The launch date, first operations day, apogee equator crossings, and maximum northings and southings are among significant events in the life of an amateur satellite. The apogee's sub-latitude position outlines a cyclic path on the surface of the earth as determined by orbital parameters. In the case of A-O-10, the complete cycle takes approximately three years and nine months. WB6LLO has completed a contact at each of these events. A-O-13 takes about 20 years to complete the same cycle. Those who made contacts on A-O-13's "opening day" have begun their own quest for operating milestones via satellite.

The equator crossings and the extremes of latitude Dave pinpointed in Table 1 were determined by 30-second "bracketing" during an applicable five minute period. An IBM PC with an AM- SAT satellite tracking program and the latest NASA orbital predictions were used for the computations.

A-O-10 was in service during all of the events. It will hopefully also be in operation during October 1989, the estimated time of the next southernmost apogee.

This effort is not presented as some phenomenal achievement. The same results can be duplicated by the most modest satellite station. It merely indicates one of the many activities that are a part of operating one of the most sophisticated forms of amateur radio. How many operators will be "on frequency" for the next southernmost apogee of A-O-10, or the first northernmost apogee of A-O-13?

Antennas and Antenna Systems

While winter in much of North America has forced hams to put aside antenna projects, this is sometimes the best season for outdoor work in South Texas. Summers can be oppressively humid and hot.

Antenna systems for satellite chasing can be simple and inconspicuous, yet provide excellent results. A recent antenna party at W5EBH provided an opportunity to get some pictures of a system as it was put together.

In the January "Hamsats" column, I noted several antenna systems that active satellite operators prefer. The quad used by Blake W5EBH on 2 meters is not typical, but it was available and provided satisfying contacts. The 70 cm antenna is a KLM 18C with polarization switcher.




Photo A. KA5ODO and N5LKJ position the satellite antennas.

Blake carefully checked the wiring for the Yaesu/Kenpro rotators. It is very easy to invert rotator orientation or mis-wire the system, with two units and control lines involved. Take note of this: Carefully check your system on the ground and label all lines, including the coax.

Since satellite antennas only need a good view of the sky, they don't need much tower. The structure in Photo A is just high enough to allow the antennas to look over the top of Blake's roof. From the street they are not even visible.

A typical HF yagi is a two-dimensional antenna. When put together, it will lie flat on the ground.
Satellite antennas designed for
circular polarization are three-dimensional. They are bulky and
can be difficult to transport to the
top of any structure, especially a
tower with guy wires. Blake did not
have guys, but a hoist was used
for safety, and it did make installation easier.

For a satellite system, the azimuth rotator can be mounted inside the tower or supporting structure, but the elevation rotator must be in the clear. In this case, however, the complete system was mounted to a custom-made plate on the top of the tower.

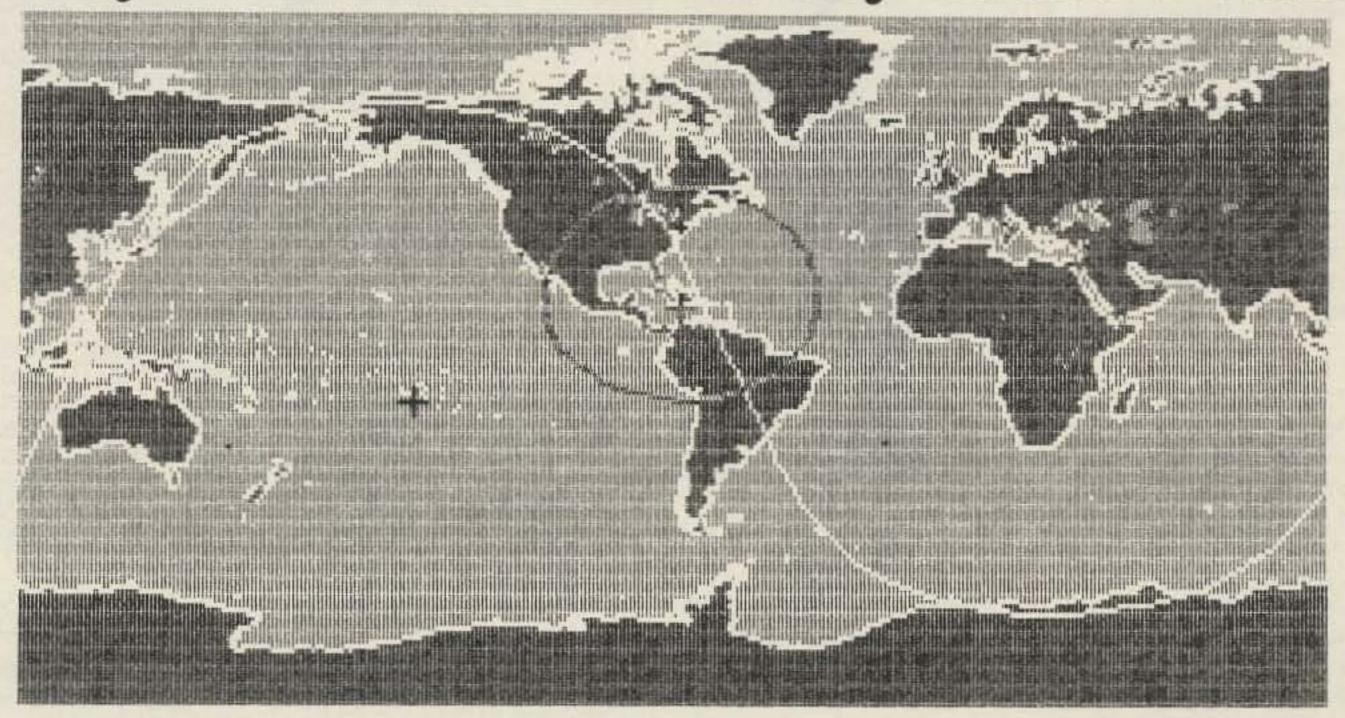
Many satellite enthusiasts use Belden 9913 coax for their antenna installations to keep line losses low. If run around the rotators, make sure to keep a generous



Photo B. KA5ODO secures the tower top plate for the array.

Satellite Tracking

with your PC and the Kansas City Tracker & Tuner



The **Kansas City Tracker** is a hardware and software package that connects between your rotor controller and an IBM XT, AT, or clone. It controls your antenna array, letting your PC track any satellite or orbital body. The **Kansas City Tracker** hardware consists of a half-size interface card that plugs into your PC. It can be connected directly to a Yaesu/Kenpro 5400A/5600A rotor controller. It can be connected to other rotor assemblies using our Rotor Interface Option.

The **Kansas City Tuner** is a companion product that is used in satellite work. It can provide automatic doppler-shift compensation for digital satellite work. The **Tuner** is compatible with most rigs including Yaesu, Kenwood, and Icom. It controls your radio thru its serial computer port (if present) or through the radio's up/down mic-click interface.

The **Kansas City Tracker** and **Tuner** include custom serial interfaces and do not use your computer's valuable COMM ports. The software runs in your PC's "spare time," letting you run other programs at the same time.

The **Kansas City Tracker** and **Tuner** programs are "Terminate-and-Stay-Resident" programs that attach themselves to DOS and disappear. You can run other DOS programs while your antenna tracks its target and your radios are tuned under computer control. This unique feature is especially useful for digital satellite work; a communications program like PROCOMM can be run while the PC aims your antennas and tunes your radios in its spare time. Status pop-up windows allow the user to review and change current and upcoming radio and antenna parameters. The KC Tracker is compatible with DOS 2.00 or higher and will run under DESQ-VIEW.

Satellite and EME Work

The **Kansas City Tracker** and **Kansas City Tuner** are fully compatible with AMSAT's QUIKTRAK (3.2) and with Silicon Solution's GRAFTRAK (2.0). These programs can be used to load the **Kansas City Tracker's** tables with more than 50 satellite passes. We also supply assembled & tested TAPR PSK modems with cases and 110v power supplies.

DX, Contests, and Nets

Working DX or contests and need three hands? Use the **Kansas City Tracker** pop-up to work your antenna rotor for you. The **Kansas City Tracker** is compatible with all DX logging
programs. A special callsign aiming program is included for
working nets.

Packet BBS

The **Kansas City Tracker** comes complete with special control programs that allow the packet BBS user or control-op to perform automated antenna aiming over an hour, a day, or a week. Your BBS or packet station can be programmed to automatically solicit mail from remote packet sites.

Vision-Impaired Hams

The **Kansas City Tracker** has a special morse-code sender section that will announce the rotor position and status automatically or on request. The speed and spacing of the code are adjustable.

The **Kansas City Tracker** and **Tuner** packages include the PC interface card, interface connector, software diskette, and instructions. Each Kansas City unit carries a one year warranty.

KC Tracker package for the Yaesu/Kenpro 5400A/5600A controller	
Rotor Interface Option (to connect to ANY rotors)	
KC Tuner Option	
Assembled & tested TAPR PSK modem with case & 110v power supply	\$219
AMSAT QuikTrak software	\$ 75
Vice and MactorCard accented	

Visa and MasterCard accepted.

Shipping and handling: \$5. \$

Shipping and handling: \$5, \$20 for international shipments. Prices subject to change without notice.

L. L. Grace

Communications Products
41 Acadia Drive • Voorhees, NJ 08043 • U.S.A.

For more info: Telephone 609-751-1018 CompuServe 72677,1107 loop of this cable around the rotators (see Photo B) to keep rotational stress low. The 9913 cable has a foil shield that does not twist well. Any twisting of the cable near a connector may cause the connector eventually to fail, due to the shield detaching, or the whole cable working loose of the assembly.

After a few hours of work in Blake's back yard, the antennas were up and the cables secured and fished through the attic. Does it work? You bet! Although its appearance is strange, the array is balanced and it performs well on Modes B and J (2 meters up and 70 cm down).

Updates

RS-10/11 continues with Mode A (2 meters up and 10 down) seven days a week. Mode K (15 meters up and 10 down) has been activated simultaneously with Mode A on some weekdays.

Fuji-OSCAR-12 has been activated for very limited operation. Operating schedules can be found on the AMSAT nets and also via the bulletins on UoSAT-OSCAR-11 (1200 baud Bell 202 format). Extended schedules are subject to change, but have been posted on the F-O-12 BBS during Mode JD (digital BBS) operating



Photo C. WA5ZIB puts a generous loop in the feed/rotator lines from the antennas to the tower.

times.

After a few months of great operation, A-O-10 is back in hibernation. When the solar panels are




Photo D. The finished satellite antenna installation at W5EBH.

Event	Date	Time	Orbit#*	Station*
nitial contact	7 AUG 1983	0030Z	112	WA5ZIB
1st North most	19 MAY 1984	2000Z	701	KB7RV
1st Equator cross	1 MAR 1985	0850Z	1352	DK2LM
1st South most	28 FEB 1986	1815Z	2043	VE3ER
2nd Equator	27 JAN 1987	0021Z	2727	W2PAV
2nd North most	5 JAN 1988	1006Z	3433	VK7ZBX
3rd Equator	11 DEC 1988	0935Z	4135	VE5XU

- *The Orbit adjusted to conform to NASA variations.
- ** One of the several stations contacted.

not properly illuminated, operation via this veteran satellite is suspended. Watch the AMSAT Nets for updates.

A-O-13 continues with exemplary coverage and activity. Proposed operating schedules were presented in last month's column.

The ground control stations attempt to adhere to predicted operating itineraries, but minor modifications are common. Mode S operation is the most difficult to predict.

SEE US AT DAYTON Booth #403

Hi Pro Repeaters

MAGGIORE ELECTRONIC LAB.

Manufacturers of Quality Communications Equipment

- Repeaters
- •Links
- Remote Base
- •VHF,UHF
- Receivers
- Transmitters
- Antennas

600 Westtown Rd.



- Standard and Computerized Controllers
- Standard and Computerized Auto Patches
- Duplexers

HI Pro E EXPANDABLE REPEATER SYSTEM

- A NEW CONCEPT IN REPEATER DESIGN, THE HI Pro "E" IS AN EXPANDABLE REPEATER WITH THE FOLLOWING FEATURES: A BASIC REPEATER WHICH WOULD IN-CLUDE A COMPLETE RECEIVER, TRANSMITTER, COR, FRONT PANEL CONTROLS AND INDICATORS, LOCAL SPEAKER AND MIC JACK AND CAPABLE OF FUTURE EXPANSION. ALL HOUSED IN AN EXTREMELY RUGGED, ENCLOSED, 19-INCH RACK MOUNTABLE CABINET.
- THIS SYSTEM CAN BE EXPANDED AT TIME OF PURCHASE OR CAN BE AN AFTER-PURCHASE ADD ON. THE ADD ONS ARE—HIGHER POWER, 110/220 VAC POWER SUPPLY, IDENTIFIER, AUTO PATCH, OR COMPUTER CONTROLLERS. IN ADDITION TO THESE ADD ONS AN ADDITIONAL RECEIVER AND TRANSMITTER CAN BE MOUNTED INTERNALLY FOR USE AS CONTROL LINKS, REMOTE BASE OR DUAL BAND OPERATION, ETC.
- AN EXTENSION PANEL IS AVAILABLE FOR LOCAL MONITORING OF THE REPEATER AND CONTAINS ALL NECESSARY METERING, STATUS LIGHTS AND INDICATORS. ALL
 ADD ONS ARE AVAILABLE FROM THE COMPANY AND ARE COMPLETE INCLUDING INSTRUCTIONS.

MAGGIORE ELECTRONIC LAB.

West Chester, PA 19382

Phone (215) 436-6051



Telex 499 0741 MELCO

WRITE OR CALL FOR OUR COMPLETE CATALOG

DEALER DIRECTORY

CALIFORNIA

Burbank

New HAM store open and ready to make a DEAL. We carry all lines, ship UPS, and are open Sunday. A-TECH ELECTRONICS, 1033 Hollywood Way, Burbank CA 91505; (818) 845-9203.

San Diego

Hard to find parts, surplus electronics, standard line items. Hams, hobbyists, industrial professionalsfrom nuts & bolts to laser diodes...Electronically speaking, Gateway's got it! M-F 9-5:30 Sat. 9-5. **GATEWAY ELECTRONICS, 9222 Chesapeake** Drive, San Diego CA 92123; (619) 279-6802.

COLORADO

Denver

Hard to find parts, surplus electronics, standard line items. Hams, hobbyists, industrial professionalsfrom nuts & bolts to laser diodes... Electronically speaking, Gateway's got it! M-F 9-5:30 Sat. 9-5. GATEWAY ELECTRONICS, 5115 N. Federal Blvd. #32, Denver CO 80221; (303) 458-5444.

Englewood

Rocky Mountain Amateur/Shortwave Specialists. Ten-Tec, Yaesu, JRC-NRD, Sony, MFJ, KLM, and other fine gear. New and Used. Visa/MC. Antennas, Books, and Discount Prices, too! ALLIED APPLI-ANCE & RADIO, 4253 South Broadway, Englewood, CO 80110; (303) 761-7305.

DELAWARE

New Castle

Factory authorized dealer! Yaesu, ICOM, Ten-Tec, KDK, Kenwood, AEA, Kantronics, Santec. Full line of accessories. No sales tax in Delaware. One mile off 1-95. DELAWARE AMATEUR SUP-PLY, 71 Meadow Road, New Castle DE 19720; (302) 328-7728.

IDAHO

Preston

Ross WB7BYZ has the largest stock of amateur gear in the Intermountain West and the best prices. Call me for all your ham needs. ROSS DIS-TRIBUTING, 78 S. State, Preston ID 83263; (208) 852-0830.

KANSAS

Hiawatha

Large selection of editor's choice PC software at competitive prices. INLAND SOFTWARE, 510 Oregon St., Hiawatha KS 66434; (913) 742-3630 (KS); (800) 458-2232 (US).

Wellington

We have it! ASTRON, BUTTERNUT, ENCOMM, HEATHKIT, GORDON WEST, KANTRONICS, LASER COMPUTERS, MFJ, RADIO SHACK, TEN-TEC, VALOR ANTENNAS & more. Small town service with discount prices. DANDYS, 124 So. Washington, Wellington, KS. 67152, (316) 326-6314.

MISSOURI

St. Louis

Hard to find parts, surplus electronics, standard line items. Hams, hobbyists, industrial professionalsfrom nuts & bolts to laser diodes...Electronically speaking, Gateway's got it! M-F 9-5:30 Sat. 9-5. GATEWAY ELECTRONICS, 8123 Page Blvd., St. Louis MO 63130; (314) 427-6116.

NEW HAMPSHIRE

Derry

Serving the ham community with new and used equipment. We stock and service most major lines: AEA, Astron, B&W, Cushcraft, Encomm, Hy-Gain, Hustler, ICOM, Kenwood, KLM, Larsen, Mirage, Mosley; books, rotors, cable and connectors. Business hours Mon.-Sat. 10-5, Thursday 10-7. Closed Sun./Holidays. RIVENDELL ELECTRONICS, 8 Londonderry Road, Derry NH 03038; (603)434-5371.

NEW JERSEY

Lyndhurst

A full service Ham Radio Store! Discount sales and service on most major brands. Monday to Friday 10:00am to 7:00pm, Saturday 9:00am to 3:00pm 14 mile south of Rt.3. ABARIS SYSTEMS, 227 Stuyvesant Avenue, Lyndhurst NJ 07071; (201) 939-0015.

Park Ridge

Bergen County's oldest and only SWL/Amateur dealer. Specializing in HF receiving systems, antennas, ham/SWL accessories, books. Kenwood, JRC, Yaesu, Icom. 1 mile from Garden State Parkway Exit 172. Tu-Fri 10-5; Sat 10-3. GILFER SHORTWAVE, 52 Park Avenue, Park Ridge, NJ 07656; (201) 391-7887.

NEW YORK

Jamestown

Western New York's finest amateur radio dealer featuring ICOM-Larsen-AEA-Hamtronics-Astron. New and used gear. VHF COMMUNICA-TIONS, 915 North Main St., Jamestown NY 14701, (716) 664-6345.

Manhattan

Manhattan's largest and only ham and two-way Radio Store. Featuring MOTOROLA, ICOM, KENWOOD, YAESU, AEA, SONY, UNIDEN, etc. Full stock of radios and accessories. Open 7 days M-F, 9-6:30 pm; Sat & Sun, 10-5 pm. We ship worldwide. BARRY ELECTRONICS, 512 Broadway, New York NY 10012; (212) 925-7000. FAX (212) 925-7001.

NORTH CAROLINA

Greensboro

9a.m. to 7p.m. Closed Monday. ICOM our specialty-Sales & Service. F&M ELECTRONICS, 3520 Rockingham Road, Greensboro NC 27407; (919) 299-3437.

OHIO

Columbus

Central Ohio's full-line authorized dealer for Kenwood, ICOM, Yaesu, Ten-Tec, Info-Tech, Japan Radio, AEA, Cushcraft, Hustler, and Butternut. New and used equipment on display and operational in our 4000 sq.ft. store. Large SWL department, too. UNIVERSAL AMATEUR RADIO, 1280 Aida Drive, Reynoldsburg (Columbus) OH 43068; (614) 866-4267.

PENNSYLVANIA

Trevose

Authorized factory sales and service. KENWOOD, ICOM, YAESU, featuring AMERITRON, B&W, MFJ, HYGAIN, KLM, CUSHCRAFT, HUS-TLER, KANTRONICS, AEA, VIBROPLEX, HEIL, CALLBOOK, ARRL Publications, and much more. HAMTRONICS, INC., 4033 Brownsville Road, Trevose PA 19047; (215) 357-1400. FAX (215) 355-8958. Sales Order 1-800-426-2820.

TEXAS

Dallas

In Dallas since 1960. We feature Kenwood, ICOM, Yaesu, AEA, Butternut, Rohn, amateur publications, and a full line of accessories. Factory authorized Kenwood Service Center. ELECTRON-IC CENTER, INC., 2809 Ross Ave., Dallas TX 75201; (214) 969-1936.

Houston


Hard to find parts, surplus electronics, standard line items. Hams, hobbyists, industrial professionalsfrom nuts & bolts to laser diodes... Electronically speaking, Gateway's got it! M-F 9-5:30 Sat. 9-5. GATEWAY ELECTRONICS, 9890 Westpark Drive, Houston TX 77063; (713) 978-6575.

Southwest Houston

Full line of Equipment and Accessories, inhouse service, Texas #1 Ten Tec Dealer! MISSION COMMUNICATIONS, 11903 Alief-Clodine, Suite 500, Houston TX 77082; (713) 879-7764.

DEALERS

Your company name and message can contain up to 25 words for as little as \$300 yearly (prepaid), or \$175 for six months (prepaid). No mention of mail-order business permitted. Directory text and payment must reach us 60 days in advance of publication. For example, advertising for the April '89 issue must be in our hands by February 1st. Mail to 73 Amateur Radio, Rebecca Niemela, WGE Center, Peterborough, NH 03458.



INSIDE VIEW - RS-12A

ASTRON POWER SUPPLIES

. HEAVY DUTY . HIGH QUALITY . RUGGED . RELIABLE .

SPECIAL FEATURES

- SOLID STATE ELECTRONICALLY REGULATED
- FOLD-BACK CURRENT LIMITING Protects Power Supply from excessive current & continuous shorted output
- CROWBAR OVER VOLTAGE PROTECTION on all Models except RS-3A, RS-4A, RS-5A.
- MAINTAIN REGULATION & LOW RIPPLE at low line input Voltage
- . HEAVY DUTY HEAT SINK . CHASSIS MOUNT FUSE
- THREE CONDUCTOR POWER CORD
- . ONE YEAR WARRANTY . MADE IN U.S.A.

PERFORMANCE SPECIFICATIONS


- . INPUT VOLTAGE: 105-125 VAC
- OUTPUT VOLTAGE: 13.8 VDC ± 0.05 volts (Internally Adjustable: 11-15 VDC)
- RIPPLE Less than 5mv peak to peak (full load & low line)
- . Also available with 220 VAC input voltage








RM SERIES



MODEL RM-35M

19" × 51/4 RACK MOUNT POWER SUPPLIES


MODEL RM-12A RM-35A RM-50A	Continuous Duty (Amps) 9 25 37	(Amps) 12 35 50	Size (IN) H × W × D 5¼ × 19 × 8¼ 5¼ × 19 × 12½ 5¼ × 19 × 12½	Shipping Wt. (lbs.) 16 38 50
Separate Volt and Amp Meters RM-12M RM-35M RM-50M	9	12	5¼ × 19 × 8¼	16
	25	35	5¼ × 19 × 12½	38
	37	50	5¼ × 19 × 12½	50






MODEL RS-7A

MODEL	Continuous Duty (Amps)	ICS*	Size (IN) H × W × D	Shipping Wt. (lbs.)
RS-3A	2.5	3	$3 \times 4\% \times 5\%$	4
RS-4A	3	4	3% × 6% × 9	5
RS-5A	4	5	3½ × 6½ × 7¼	7
RS-7A	5	7	3% × 6% × 9	9
RS-7B	5	7	4 × 7½ × 10¾	10
RS-10A	7.5	10	4 × 7½ × 10¾	11
RS-12A	9	12	$4\frac{1}{2} \times 8 \times 9$	13
RS-12B	9	12	$4 \times 7\frac{1}{2} \times 10\frac{3}{4}$	13
RS-20A	16	20	5 × 9 × 10½	18
RS-35A	25	35	5 × 11 × 11	27
RS-50A	37	50	6 × 13 ³ / ₄ × 11	46
		1001	0: 1111	411






MODEL RS-35M

MODEL	Continuous Duty (Amps)	(Amps)	Size (IN) H × W × D	Shipping Wt. (lbs.)
Switchable volt and Amp meter RS-12M	9	12	4½ × 8 × 9	13
Separate volt and Amp meters RS-20M	16	20	5 × 9 × 10½	18
RS-35M	25	35	5 × 11 × 11	27
RS-50M	37	50	6 × 13¾ × 11	46

VS-M AND VRM-M SERIES



MODEL VS-35M

 Separate Volt and Amp Meters • Output Voltage adjustable from 2-15 volts • Current limit adjustable from 1.5 amps to Full Load

MODEL Duty (Amps) (Amps) H × W >	× D Wt. (lbs.)
@13.8VDC @10VDC @5VDC @13.8V	
VS-12M 9 5 2 12 4½ × 8	× 9 13
VS-20M 16 9 4 20 5×9×	101/2 20
VS-35M 25 15 7 35 5 × 11 ×	(11 29
VS-50M 37 22 10 50 6 × 13 ¹ / ₄	× 11 46
Variable rack mount power supplies	
VRM-35M 25 15 7 35 5½ × 19 ×	121/2 38
VRM-50M 37 22 10 50 5½ × 19 ×	

RS-S SERIES



· Built in speaker

MODEL	Continuous Duty (Amps)	ICS*	Size (IN) H × W × D	Shipping Wt. (lbs.)
RS-7S	5	7	4 × 7½ × 10¾	10
RS-10S	7.5	10	4 × 7½ × 10¾	12
RS-12S	9	12	4½ × 8 × 9	13
RS-20S	16	20	5 × 9 × 10½	18



Hams Around the World



Tom Gregory N4NW operating TN4NW from Brazzaville, Congo, using WB2DND's computer logging program.

Chod Harris VP2ML PO Box 4881 Santa Rosa CA 95402

TN4NW DXpedition to the Congo

"I wanted to put a country on the air that hadn't been on for a long time." So Tom Gregory N4NW began the description of his TN4NW DXpedition to the Congo at DXPO 88 in Washington, DC.

State Department, and has been stationed in Africa for the past several years. During his travels around the Dark Continent, Tom visited about half the countries in Africa, and obtained amateur radio licenses and operated from many of these. But most of these countries were the more common ones; he had been unsuccessful in activating a very rare country. But not through lack of trying!

Chad TT is one of the rarer countries on the amateur bands. Tom had frequently visited that country and talked to the telecommunications officials about obtaining permission to operate. The officials were happy to give him verbal permission, but no one was willing to issue a written license. Since the DXCC desk would not accredit an operation from Chad without written proof of operating permission, Tom had to look elsewhere for his DXpedition to a rare country.

Tom's current assignment is with the embassy in Kinshasa, the capital of Zaire. Directly across the Congo River lies Brazzaville, the capital of the Congo. Zaire was certainly not rare, as it ranked only 99th in *The DX Bulletin*'s 1987 "Most Wanted Countries"

survey. Tom alone had made 40,000 contacts from Zaire as 9Q5NW, and there were several other active amateurs in the country. But the Congo was another story.

Amateur operation from the Congo has been scarce since the early 1980s. In fact, the Congo ranked 36th on the "Most Wanted" survey in 1987. The lure of a rare country within sight of his home prompted Tom to seriously pursue an amateur license for TN.

Tom's work took him to Brazzaville on a regular basis, and he used his embassy contacts to begin the long task of obtaining written operating permission. In April 1987, he sent his application for a license to the Congo PTT, which forwarded it to the DSGE, the state security arm of the Congo's government. Through the US embassy, Tom continued to track progress of the application, and was finally able to win an appointment with the Director General of Communications. During the interview, conducted in French with an interpreter, the Director quizzed Tom on his background, military service, his job at the embassy, and more. Apparently satisfied with Tom's responses, he agreed to provide an amateur license, once Tom paid the application fee.

"How much is the fee?" Tom inquired.

The official responded with an outrageous, and obviously arbitrary figure, "200,000 Central African Francs," or over US\$300. Tom gulped, excused himself to return to the US embassy for the money, and immediately returned with the cash. The month was February 1988.

In May, Tom had still not received the license. He was concerned over the lack of response. His wife was seriously concerned. Inquiries finally pried the license out of the PTT: TN4NW, valid for six months, and renewable. Tom immediately made plans to operate from Congo.

TN4NW On The Air

There are two ways to cross the Congo River: by the ferry Matadi, with the goats, chickens, and overcrowded conditions; or by private boat, for considerably more money. With more than 600 pounds of radios, computers, antenna, and tower, Tom elected to take the private craft.

On the weekend of June 30, Tom hauled his gear to the home of the secretary of the American Ambassador in Brazzaville, who had offered the use of her house as a base for TN4NW. Tom quickly set up his 40 foot tower and tribander, and plugged his donated ICOM IC-761 into a power conditioner designed to even out the surges and peaks that can destroy sensitive electronic gear. A portable Compaq computer performed all logging functions, running WB2DND's logging software. Tom backed up the computer memory with a hard copy printout in case something happened to the computer hard disk.

The operation was highly successful. That weekend Tom logged 8,056 QSOs with 5,700 different stations, giving thousands of DXers their first shot at the Congo. A subsequent trip in November logged thousands more. Tom made an effort to repeat each callsign, to eliminate ambiguity, and to reduce insurance contacts. However, the many requests for contacts on other bands, such as 40, 80, and 160 meters, were a great time waster. His license was not valid for 160, and the low bands are very noisy in tropical Congo, due to the constant thunderstorms. Despite the occasional abuse by over-anxious DXers, Tom continued with his game plan to give as many DXers as possible a new country.

Unfortunately, this DXpedition was not without considerable monetary cost. For each time across the river, despite the relatively short distance, Tom had to pay \$77 in boat fees, and a hotel bill totaling hundreds of dollars. Plus, in compensation for the donation of operating space, Tom felt obliged to take the ambas-

sador's secretary out to dinner, to the tune of about \$200. Even a lowly beer costs \$11 in Brazzaville!

Having Brazzaville within sight of his home in Zaire has prompted Tom to raise an interesting question. If he set up a remote VHF link from his QTH in Kinshasa to the HF station in Brazzaville, would the TN4NW QSOs so obtained count for DXCC? The station and operator would both be appropriately licensed, and the HF station would be in the Congo. It would be similar to having a very long microphone cord. If a shipboard operator sticks his antenna on the shore, it counts as a land-based station; why should a VHF link be any different? An intriguing question that the DX Advisory Committee may wish to explore soon.

Tom Gregory's Comments

Tom N4NW added some more comments recently: "The logistics of crossing to Brazzaville and remaining there a number of days for operation of TN4NW are almost overwhelming. On top of the cost of travel, and hassles with border officials, there is the daily expense of living in Brazzaville. However, I can overcome the costs, with the support of DXers worldwide, and overcome the hassles with border officials. What I have not been able to overcome is the poor operating practices on the part of a number of hams, particularly those in some of the Southern and Eastern European countries. On top of these poor operating practices comes the addition of American hams who continuously request frequency changes, mode changes, and schedule information. I ask hams, what happened to the practice of listening and working the station when and where he is, and listening to determine what is planned for other times, frequencies, and modes?"

The WB2DND Logging Program

Many DXers working TN4NW were surprised when Tom said that they had already worked on this band. The speed at which he came back with this information obviously precluded any paper duping method. Tom used a log-ging program especially designed for his needs by Don Greenbaum WB2DND.

Tom wanted a logging program to accomplish the second of his goals. After putting a rare country on the air, he wanted to give a new country to as many DXers as possible, and only secondarily to provide added band or mode QSOs. He also needed a computer logging program that would greatly simplify the task of the QSL manager.

The WB2DND program accomplishes these goals very well. The program includes a master log, containing all contacts made, and provision for "current" logs, very useful for contest work. Once a log is selected from one of the onscreen menus, the DX operator can log online, entering only the callsign, and report, if desired. The program picks up the date and time from the computer system clock and enters band and mode data from the last contact.

If the callsign entered is already in the log, even on a different band or mode, the program flashes this information on the screen. The operator has a choice of deleting the QSO as a dupe, or logging a new band or mode. All this happens with lightning speed on an IBM PC or compatible computer. WB2CHO used the program in the ARRL SS, and many contesters were amazed that by the time they had finished calling, he could come back with: "We've already worked at 1123Z yesterday, you're number 35." Dupe data appears on the screen essentially as fast as you can type.

The WB2DND program also permits the user to edit entries, generate printouts in various forms for contest logs or dupe sheets, backup to the floppy drive to protect valuable log data, and QSL instantly. To QSL a contact, one enters only the callsign; the program then displays all contacts with that station. At the touch of a key, the program prints QSO data labels for that station. which can be affixed to the QSL card. So what if the incoming card has the wrong date, time, mode, or band! The program will locate every contact with that callsign, and print all labels in seconds. A great boon for the over-worked QSL manager!

The WB2DND logging program was designed to meet the needs of Tom Gregory and his QSL manager; it is not an all-purpose program. The data entry is fine for contest-type running, but cumbersome for hunt-and-peck DXing. The operator has to know the names of all logs; they aren't displayed on the screen for easy selection. And editing entries is slow and awkward. The

program will locate partial callsigns, but only from the beginning of the call. For example, it will find WA4TDG if you type WA4T, but not if you enter TDG. Also, it is not designed to track multipliers or score in contests. However, DXpeditioners and some contesters may find it very useful. As mentioned above, WB2CHO used it in the ARRL SS with great success. It's easy to keep track of the 76 multipliers in SS on a piece of paper. All files are compatible with dBASE III.

The WB2DND Amateur Radio Log Database is available for \$25 from Don Greenbaum WB2DND, 250 Standish Street, Duxbury MA 02332. Specify if you have a hard disk or color monitor. A minimum of 512K of memory (RAM) is required to run it.

Only partly tongue-in-cheek, Tom continues: "A new feature being added to the WB2DND logging program in use at 9Q5NW and TN4NW is the 'lid' function. By using the 'lid' function, the program will flag all logged contacts for that station in the data base. When using the 'lid' function, calls previously flagged have a second flag added, and that call can no longer be added to the log. Indications are displayed on the monitor as to the 'lid' status of the callsign to alert the computer user of the 'lid' status of that station, to remind the DX station not to reward this 'lid' with a QSO. I hope to supply a list of these 'lid' stations to the DX newsletters so other DXpeditions can immediately identify the 'lids.' My QSL manager, AL7EL and I have an agreement: I make the contacts, he takes care of the QSLs. I have no way of determining, without asking the manager, the status of any QSLs. So, if you want to know about your QSL, contact the manager."

Tom continues, "AL7EL is the primary manager for 9Q5NW and TN4NW.

However, as AL7EL's address is not valid in Callbooks prior to 1988, some stations may wish to send their cards for these stations to KC4NC or N4NW (my home call), which is valid after the 1986 Callbook. All QSLs should still be sent to the Callbook address whenever possible.

Also, avoid use of the bureau. The only valid bureau address is N4NW. Cards sent via bureau will be processed by me upon my return to the US, scheduled for October 1989." 78



P.O. Box 6522 220 N. Fulton Ave. Evansville, IN 47719-0522

Store Hours MON-FRI: 9AM - 6PM SAT: 9AM - 3PM **CENTRAL TIME**

SEND A SELF ADDRESSED STAMPED ENVELOPE (SASE) FOR NEW AND USED **EQUIPMENT SHEETS**

WARRANTY SERVICE CENTER FOR: ICOM, YAESU, TEN-TEC

FOR SERVICE INFORMATION CALL (812) 422-0252 MONDAY - FRIDAY 9:00 AM - 12:00 NOON FAX 812-465-4449



FT-747GX

- 100 Watts of Economical Performance
- · Dual VFO's, 20 Memories
- Receives from 100 kHz-30 MHz
- Built-in CW Filter + More

2 Meter Mobile

Voice Recorder

RX 138-174 MHz

TX 144-148 MHz

· 45 Watts Output

· Optional, Internal Digital

ICOM

IC-32AT

- New Dual Band HT
- RX-138-174 MHz
- 440-450 MHz
- TX-140-150 MHz
- 440-450 MHz
- . 5 Watts Output on Both Bands
- Full Duplex & 20 Memories



PARAGON

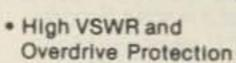
- · Full Featured Synthesized HF Transceiver
- · General Coverage Receiver
- . 100w Output
- . SSB, CW, FSK, Optional FM
- 62 Programmable Memories
- Made In USA



IC-228A

- 25 Watt, 2 Meter FM Mobile
- RCV 138-174 MHz
- TX 140-150 Mhz
- 20 Memories





- . 5 Year Warranty, 6 Months on RF Transistors
- All Units have GaAsFET Receive

Pre-amps

TERMS:

Prices Do Not Include Shipping. Price and Availability Subject to **Change Without Notice** Most Orders Shipped The Same Day











FT-712 RH Available for 70cm

- · Packet, WEFAX, ASCII, AMTOR, RTTY, CW
- . Simultaneous Operation on HF

ALINC **DR-110T**

NEW 2 Meter Mobile . 45 Watts Output

- 14 Memories with Standard Encode/Decode Subaudible Tones
- CAP and MARS Modifiable



MFJ-1278

- Multi-Mode Data Controller
- . Packet, RTTY, ASCII, CW. WEFAX, SSTV, Contest Memory Keyer



Early Reservation Information

- · General Chairman, Bill McNabb, WD8SAY
- Giant 3 day flea market Exhibits
- License exams Free bus service
- CW proficiency test Door prizes

Flea market tickets and grand banquet tickets are imited. Place your reservations early, please.

Flea Market Tickets

A maximum of 3 spaces per person (non-transferable). Tickets (valid all 3 days) will be sold IN ADVANCE ONLY. No spaces sold at gate. Vendors MUST order registration ticket when ordering flea market spaces.

Special Awards

Nominations are requested for 'Radio Amateur of the Year,' 'Special Achievement' and 'Technical Achievement' awards. Contact; Hamvention Awards Chairman, Box 964, Dayton, OH 45401.

License Exams

Novice thru Extra exams scheduled Saturday and Sunday by appointment only. Send FCC form 610 (Aug. 1985 or later) - with requested elements shown at top of form, copy of present license and check for prevailing ARRL rates (payable to ARRL/VEC) to: Exam Registration, 8830 Windbluff Point, Dayton, OH 45458

· Asst. General Chairman, Ed Hillman, N8ALN

1989 Deadlines

Award Nominations: March 15

Lodging: April 7

License Exams: March 26

Advance Registration and banquet: USA - April 4 Canada - March 31

Flea Market Space:

Spaces will be allocated by the Hamvention committee from all orders recieved prior to February 1. Express Mail NOT be necessary! Notification of space assignment will be mailed by March 15, 1989.

Information

Oeneral Information: (513) 433-7720 or, Box 2205, Dayton, OH 45401 Lodging Information: (513) 223-2612 (No Reservations By Phone)

Lodging

Please write to Lodging, Dayton Hamvention, Chamber Plaza, 5th & Main Streets, Dayton, OH 45402 or refer to our 1988 Hamvention program for lodging information which includes a listing of hotel/motels located in the surrounding areas of Dayton. Reservations for the surrounding area will then become the responsibility of the individual.

HAMVENTION is sponsored by the Dayton Amateur Radio Association Inc.

Advance Registration Form

Dayton Hamvention 1989 Reservation Deadline – USA-April 4, Canada-March 31 Flea Market Reservation Deadline: February 1

Enclose check or money order for amount indicated and send a self addressed stamped envelope.

Please Type or Print your Name and Address clearly.

How Many

@ \$10.00* Admission (valid all 3 days) **Grand Banquet** @ \$20.00** Women's Luncheon @ \$7.00 (Saturday) @ \$7.00 (Sunday) \$25/1 space Flea Market \$50/2 adjacent (Max. 3 spaces) \$150/3 adjacent \$__ Admission ticket must be ordered with flea market tickets Total \$

* \$12.00 at door

** \$22.00 at door, if available

Name ______
Address _____

City _____ State __ Zip ____

Make checks

payable to -

Dayton HAMVENTION

Mail to -

Dayton Hamvention Box 2205 Dayton, OH 45401

NEW PRODUCTS

Compiled by Linda Reneau



The PacComm TNC-225 packet controller, with Z-80 microprocessor, 32K EPROM, 32K RAM, and full duplex 8530 HDLC controller, is a new design built on the popular features of the TNC-220. Major features include: dual modems to support 1200 baud VHF/UHF and 300 baud HF operation; HF tuning indicator with multicolored bargraph LED display; port for PacComm's 9600 baud FSK modem and satellite modems; personal mailbox at no charge; fifteen front panel status LEDs; and provsion for AMTOR and RTTY modes with upgrade EPROM.

The TNC-225 uses the TCM3105 modem IC for VHF, and the EXAR 2206/2211 ICs and 6-pole active filter for HF operation. Firmware supports TAPR 1.1.6 command set, including KISS and enhancements.

Price, \$189.95 fully assembled and tested. Comes with operating manual and cable connectors. Thirty-day return privilege, 1-year warranty. PacComm Packet Radio Systems, Inc., 3652 W. Cypress St., Tampa FL 33607-4916. Technical information: (813) 874–2980. Toll free order: (800) 223–3511 (except Florida). FAX: (813) 872–8696. Circle Reader Service number 201.

CREATIVE CONTROL PRODUCTS

The UAI-20 Universal Audio Interface board, a repeater and link audio mixer from Creative Control Products, features a CTC-SS Decode, DTMF Mute, and link Monitor-Mix control.


Audio inputs consist of repeater, link, control receiver, CW/ Tone, CTCSS Tone, and auxiliary input. Audio outputs consist of repeater, link, and DTMF. Control inputs consist of repeater COS, CTCSS Mode, DTMF mute, and auxiliary.

The CTCSS Decode logic level is selectable high or low. The UAI-20 has provisions to mute the DTMF tones from the repeater transmit audio via a jumper on the circuit board. Inside of the UAI-20 is an audio filter which removes the sub-audible tone from the repeater receiver audio path. Automatic muting occurs when

the selected (by configuring the 6-position DIP switch) CTCSS tone hasn't been decoded.

Full audio is normally present. When the repeater COS is activated, both the repeater and link audio are mixed, resulting in the condition called Monitor-Mix, which is adjustable. When auxiliary control input is activated, link receive audio is muted upon repeater COS activity. Mute and Monitor-Mix are selectable.

The UAI-20 is for interfacing your repeater receiver, transmitter, and link radio to any standalone repeater controller. Assembled and tested, with manual, the introductory price is \$89 plus shipping. Creative Control Products, 3185 Bunting Avenue, Grand Junction CO 81504. (303) 434-9405. Circle Reader Service number 205.




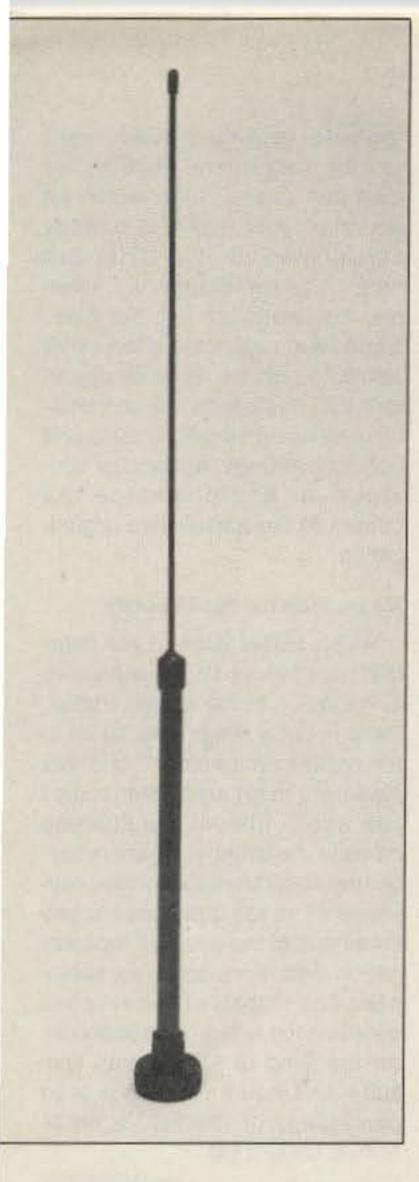
CP INTERFACES

very small packet modem measuring 1%"x234" for the Digicom>64 program. This single-chip, plug-in card uses Texas Instruments' TCM3015JL integrated circuit and a few passive components. Five volts from the cassette port of the Commodore 64/128 run this modem, which consumes about 40 mA. It is small enough to allow other peripheral equipment to remain plugged in

during operation.

This new modem permits 1200 baud packet operation on VHF, UHF, and 10 meters with the Digicom > 64 software (which emulates the functions of a TNC). Kits are available for \$38.50. Assembled and tested boards are \$48.50. Shipping and handling costs are \$2.50. Contact CP Interfaces, 922 Baltimore Drive, Orlando FL 32810-5531. 407-629-2965. Circle Reader Service number 202.





ELECTRONIC SPECIALISTS, INC.

Electronic Specialists is introducing their SATT PRO in-home Satellite Protection System. SATT PRO provides six filter/suppressor protected AC sockets for receiver, VCR, decoder, TVRO control unit, and cable or antenna control box. Spike/Surge protection is provided for eight control and sensor lines to the dish (a 14line option is available). Signal line Filter Suppressor options include one or two TVRO and 1 or 2 TV VHF/UHF antenna or cable lines.

SATT PRO II-36 offers six AC socket protection, eight-line control cable protection, TVRO cable (F connector), and TV VHF/ UHF cable (F connector) protection. From stock, SATT PRO II-36 lists for \$240. Electronic Specialists, Inc., 171 South Main Street, Natick MA 01760. 800-225-4876. Circle Reader Service number 203.




VALOR ENTERPRISES, INC.

Valor Enterprises's PA270 model two plus two dual-band antenna covers it all, from horizon to horizon. This antenna is pretuned, quarter-wave on 2 meters (144-148 MHz VHF) and halfwave on UHF (440-450 MHz). The unit includes silver-plated, springloaded contact. It will work on scanner radio UHF/VHF bands. Suggested retail, \$49.90. Valor Enterprises, Inc., 185 West Hamilton Street, West Milton OH 45383. (513) 698-4194. Watts: (800) 543-2197. FAX: (513) 698-7273. Telex: 724-389. Attn: Valor. Circle Reader Service number 206.

HAMTRONICS, INC.

Hamtronics, Inc., announces the COR-4 COR/CWID Module, their new, low-power combination unit. It combines all the features of their CWID module COR-3 modules, including courtesy beep, in one 3x7-inch module. This new unit uses CMOS logic and an EPROM for programming, to save assembly time and allow for longer messages. It is ideal for solar/battery powered repeaters, since it draws only 25 mA on idle. Introductory price is \$99 for a kit or \$159 wired and tested.

Also from Hamtronics is the TD-3 Subaudible Tone Decoder/Encoder Module, 1% "x2 3/16", which can be used with any subaudible tone on Hamtronics, and other, receivers. It has features normally used for repeater service, such as remote on/off capability when used with the TD2 Touch-tone Module. Price, \$24 kit, \$69 wired and tested. Hamtronics, Inc., 65-F Moul Road, Hilton NY 14468-9535. (716) 392-9430. Circle Reader Service number 204.



ADVANCED COMPUTER CONTROLS, INC.

Advanced Computer Controls announces their new FC-900 Interface, which is supported by several ACC repeater controllers. It permits use of the ICOM IC-900 transceiver band units as remote base and link transceivers. The ICOM fiber optic controller and interfaces aren't needed, just the band units. Hookup is simple; everything just plugs together. The FC-900 supports six bands from 29 MHz to 1300 MHz. It has full remote frequency control through

Touch-Tone commands. Remote bases and links allow the repeater system designer to extend the range of the repeater and benefit from the elevation of the repeater site for all bands.

The price for the FC-900 Interface is \$225. An optional programmable CTCSS encoder is \$25. Advanced Computer Controls, Inc., 2356 Walsh Avenue, Santa Clara CA 95051. (408) 727-3330.


MFJ ENTERPRISES INC.

The MFJ 1704 4position, 50-ohm
coax antenna switch
with lightening protection (replaceable
cartridge) handles
2.5 kW PEP, 1 kW
CW with low SWR.
Isolation is rated
from better than 60
dB at 30 MHz to better than 50 dB at 500
MHz. Insertion loss is
negligible.

Other features of the MFJ 1704 coax switch are cavity construction, metal strip leads, outside heavy

steel cavity case, and mounting holes. Unused positions are automatically grounded, or you can select the convenient center ground position.

Price, \$59.95. MFJ Enterprises,



Inc., PO Box 494, Mississippi State MS 39762. (601) 323–5869. FAX: (601) 323–6551. Telex: 53-4590 MFJ STKV. (800) 647–1800. Circle Reader Service number 207.

LOOKING WEST

Issues in Ham Radio

Bill Pasternak WA6ITF 28197 Robin Ave. Saugus CA 91350

[This month's guest writer is Burt Hicks WB6MQV, the Editor/Publisher of Westlink Report

...de WA6ITF]

Thoughtful Policy

The FCC sanctioned the League's approach to frequency coordination, but so far it has failed to come up with a solution for multiple coordinators. In a letter dated November 28 from Private Radio Bureau Chief Ralph Haller to the ARRL's legal counsel, Christopher Imlay N3AKD, the Commission applauded the ARRL for providing a forum in its Repeater Coordination Newsletter for an exchange of ideas on the subject, for its listing of coordinators, and for its offer to arrange binding arbitration to settle coordinator disputes.

However, a copy of the letter, mailed to Westlink Report in an unmarked envelope, demonstrated Haller's lack of understanding of the causes of disputes such as the one in southern California. Haller referred to the infamous Kowalski letter which "created the impression that multiple coordinators for a given frequency band in a given geographical area was a possibility."

Imlay had requested the FCC to support the ARRL's interpretation of the Order in Docket 85-22 which stated that only a single coordinator could exist in a certain band and area jurisdiction, and that where there is divided allegiance, "there can be no coordinator." While agreeing with the ARRL that "there is, in effect, no coordinator," Haller chose not to expand on the interpretation of Section 97.3 (aa). This Section defines what coordinators are, but it does not provide a means for selecting them or limiting them to one in a given domain.

Perhaps the most interesting admission in the letter is Haller's tacit acceptance of Kowalski's error: "Although we did not antici-

pate that any amateur community would choose multiple coordinators with overlapping responsibilities in a given geographical area, it was apparent from material submitted to us by the two organizations that such had occurred. We concluded that it was not within our province to disturb the choice of the amateur community that the coordinators serve."

A Failure of Understanding

Ralph Haller evidently still fails to understand the implications of having no fixed policy in selecting coordinators. In Southern California, the long-established coordinators (SCRRBA, TASMA, and 220-SMA) were leaders nationwide in the effort to minimize cochannel and adjacent channel interference. When the spectrum began to fill up nearly a decade ago in this area (not "as the bands become saturated," as written by Haller in his letter), these coordinators found ways to make antenna patterns more directional to reduce the conflict of competing repeater stations, coordinate PL tones for a tolerable level of cochannel QRM, and finally say, "Wait, there's no room at the moment."

Experimenters and other

repeater builders then went looking elsewhere (higher) for available space. This led to an abundance of systems already established on 1.2 GHz. But here in sunny Southern California, the bands are full. Yet here, some have organized a few other slothful would-be repeater operators into "selecting" a coordinator, one who charges no dues and has no meetings, bylaws, or constitution, and challenge the control of the established organization.

No Justice for the Majority

Ralph Haller says in his letter that with "some 12,000 repeaters in operation in the United States, there is but a single dispute as to the rightful coordinator." But that dispute is in an area inhabited by just about 10% of the licensed hams in the country, where mountaintop relay sites extend the coverage of these machines many times that of the average repeater nationwide. Fortunately, a settlement has probably been reached between the two organizations after the filing of a \$5 million lawsuit—an amount which is a good percentage of the FCC's entire annual budget 73

...de WB6MQV

NEMAL ELECTRONICS

*Complete Cable Assembly facilities MIL-STD-45208

*Commercial Accounts welcome- Quantity pricing * Same day shipping most orders *Factory authorized distributor for Alpha, Amphenol, Belden, Kings, Times Fiber

Call NEMAL for computer cable, CATV cable, Flat cable, semi-rigid cable, telephone cable, crimping tools, D-sub connectors, heat shrink, cable ties, high voltage connectors.

HARDLINE 50 OHM

COAXIAL CABLES (per ft)

FLC12 1/2" Cablewave corr. copper blk jkt jkt 1.69/ft FLC78 7/8" Cablewave corr. copper blk jktd 4.25/ft NM12CC N conn 1/2" corr copper m/t25.00

1130 RG213/U 95% shield mil spec NCV jkt.....................39 UG255 SO239 to BNC plug adapter, Amphenol....................3.29 1140 RG214/U dbl silver shid mil spec...... 1.85 SO239AM UHF chassis mt receptacle,Amphenol..................................89

1310 RG217/U 50 ohm 5000 watt dbl shid98

1450 RG174/U 50 ohm .100° od mil spec14 ROTOR CABLE-8 CONDUCTOR

CONNECTORS-MADE IN USA NE723 Type N jack for Belden 9913...... 4.95 UGC273 BNC-PL259 Adapter-Amphenol3.00

PL259AM Amphenol PL25989 PL258AM Amphenol female-female (barrel) 1.65

GROUND STRAP-GROUND WIRE GS38 3/8" tinned copper braid39/ft GS12 1/2" tinned copper braid50/ft

All prices plus shipping, \$3.00 min, Visa/Mastercard \$30 min, COD add \$3.00 Call or write for complete price list. Nemat's new 40 page CABLE AND CONNECTOR SELECTION GUIDE is available at no charge with orders of \$50 or more, or at a cost of \$4 with credit against next qualifying order.

NEMAL ELECTRONICS, INC. 12240 NE 14th Ave. N. Miami, FL 33161 (305) 893-3924 Telex 6975377 24hr FAX (305)895-8178

MAKE CIRCUIT BOARDS THE NEW, EASY WAY



WITH TEC-200 FILM

JUST 3 EASY STEPS:

- Copy circuit pattern on TEC-200 film using any plain paper copier
- Iron film on to copper clad board
- · Peel off film and etch

convenient 8½ x 11 size With Complete Instructions SATISFACTION GUARANTEED 5 Sheets for \$3.95 10 Sheets only \$5.95 add \$1.25 postage NY Res. add sales tax

The MEADOWLAKE Corp.

Dept. F, P.O. Box 497 Northport, New York 11768

CIRCLE 55 ON READER SERVICE CARD

Unobtrusive DX Gain Antennas for 80 thru 10 . Easily hidden . Install Fast . Fixed or Portable .

There's a 20 meter antenna with real DX Punch hidden in this picture. You can't see it, and your neighbors can't either. But it works DX barefoot anyway. How about a low profile 80/40/30 tribander? Or a 2 element monobander for the attic? All easily fit the pocketbook--Priced \$29 to \$99.

Work DX without telling the neighbors

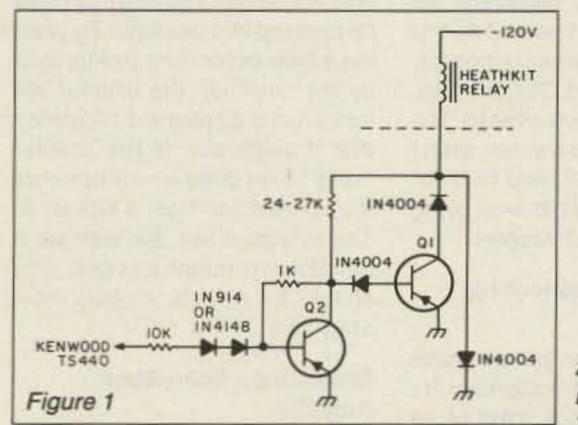
Airmail Infopack \$1 Antennas West Box 50062-S. Provo, UT 84605 (801) 373-8425

CIRCLE 107 ON READER SERVICE CARD

GIRCUITS

Great Ideas From Our Readers

Have a quick'n'easy circuit idea? Share it and get a one year subscription or extension to 73! Clearly mark all entries as submissions for Circuits to distinguish them from manuscripts. Send your entries to Circuits, 73 Magazine, Peterborough, NH 03458.



ELECTRET MIC ELEMENT SUB- MINI (2.5 mm) 27 KΩ MOMENTARY Figure 3

240, 300V, TO-92; ECG 288, 300V, TO-92; ECG 296,

300V, TO-202; ECG 374, 180V, TO-126; ECG 397, 350V, TO-39; ECG 398, 200V, TO-220. Q2: 2N4403 or equivalent. See Fig. 1.

> **Hugh Wells W6WTU** Manhattan Beach CA

RELAY INTERFACE SOLUTION

Recently, someone asked me how to key the relay of a Heathkit low-band linear from a Kenwood TS-440. The relay power in the linear is obtained from the -120 volt bias supply, and the transmit keying output from the Kenwood is +12 volt at 10 mA maximum. I tried several relay interface solutions with varying results. The attached circuit solved the problem.

The key ingredient in the circuit is the PNP driver transistor which must be capable of handling at least 150 volts at about 250 mA. Several ECG types meet the requirements of the circuit. Parts are Q1: ECG 32, 160V, TO-92; ECG 39, 300V, TO-202N; ECG

EASY MIKE FOR THE IC-2AT

I'm so pleased with my IC-2AT HT, I wanted an external speaker for it so I could listen while riding along, without having to hold it in my hand. I bought a commercial unit, but I couldn't find a good place to mount it where it was handy and audible at the same time. Next, I thought about getting a simple external microphone.

It took me less time to come up with a workable circuit for an elec-

> tret microphone than it did to find something to put it in. After digging around, I came up with a 35mm film canister and pressed it into service.

The circuit itself is merely an offthe-shelf electret

mike circuit, not unlike the one contained in the 2AT itself. Using Radio Shack components, it cost

one PC mount electret microphone element (RS #270-090); one 27kΩ resistor, 1 sub-mini (2.5 mm) phone plug, 1 miniature momentary contact (normally open) switch (RS #275-1547), a shielded microphone cable cut to a suitable length to suit,; and one 35mm film canister. See Figure 3.

about \$2 to build. Parts include

I drilled a hole in the bottom of the film canister for the shielded cable, and two through the cap for the PTT switch and the electret element. I used silicon caulk to hold the element in place behind the hole, allowing it to dry before I put the cap back on. I didn't use any foam over the hole to avoid

RIBO

680K

R83

R84 IOK

T1000

十0.01≠F

R133



Photo A. A simple project, this external microphone adds mobile convenience to the ICOM IC-2AT.

"breath popping," but this has not been a problem.

I have been pleased with the operation of this "cheapie" mike, and find that it is a real convenience in mobile and portable operation. You can clip your HT to your belt, rather than carry it in your hand.

> John R. Somers KC3YB Crisfield MD 21817

MOD FOR THE KWM-2

W/GRN

R85

RX MUTE

C265

十0.47µF

R126 680

0.01#F

This modification changes the AGC to a hang-type and uses very few parts. It retains the fast attack

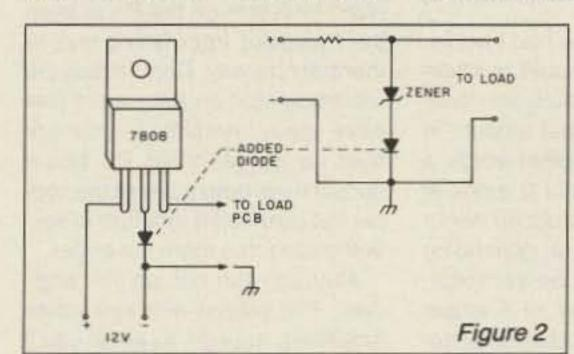
> characteristic. The signal causes the meter to hang. It returns to full gain quickly, about one and a half seconds after the signal is gone. The time constant of the hang-time allows the AGC to follow slow variations (QSB) in signal level. After this modification, you need to repeak T5.

Figure 4 is the circuit to which you attach the modification. That section is shown again in the screened area in Figure 5, without the callouts. The unscreened section

> in Figure 5 is the modification.

> I also used this circuit in a Collins 7SA2. The S-line receivers use the same dual time constant AGC as the KWM-2. I'm sure this modification would work with the S-line receivers, too.

> Warren Walker ACOR Pueblo CO 81005



INCREASE VOLTAGE

The project I was making had a Sonalert-type buzzer whose operating voltage range was 7 volts to 12 volts DC. My PCB was set up for operation at 8 volts, so I put in a 7808 regulator. When I turned on the power, however, the 7808 only put out 7.5 volts. I felt I needed a better margin for the buzzer than 0.5 volts, so I added a rectifier diode and came up with 8.1 volts. This should work as well for Zener regulators. [You can "stack" (i.e., add in series to the original diodes) diodes to further increase output.-Ed.] See Figure 2.

G.R. Beckham W7FVM St. George, UT

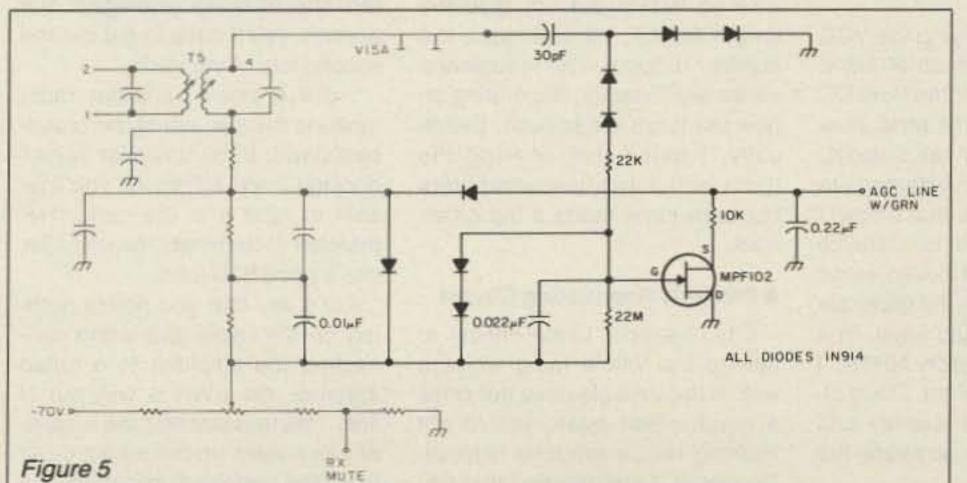


Figure 4



Low Power Operation

Mike Bryce WB8VGE 2225 Mayflower NW Massillon OH 44646

Running on "Full Power"

How many "Hello, good-bye" QSOs have you had? Why? Poor band conditions? Crowded bands? It's hard to face up to the fact that some extra punch would really come in handy. Now, before the hate mail starts, let's get real and say, "Hello there, Earth calling." At times I have had to run a full QRP gallon—50 Watts. In emergency communications, sometimes a peanut whistle signal will just not be heard. Two Watts can really get eaten up fast on a crowded band.

With a single high-gain transistor as the active device, one should be able to build amplifiers in one's sleep. Unfortunately, that is not the case. Getting a solid state amplifier to work properly is not an easy task without some basic knowledge.

Some years ago, Doug DeMaw W1FB designed a small amplifier for the HW-7. It was called "Slippers for the HW-7." The amplifier used a Motorola MRF 499A. The original article was in the December 1975 issue of QST. The circuit is also in solid-state design. This stud-mounted device will produce up to 30 Watts of RF. The circuit that Doug designed produced 15 Watts with 1 Watt of drive. I built the amplifier, and it worked-sort of. Using my HW-8 as a source of drive, I was able to get over 30 Watts output into a dummy load. Later, when I removed the drive, I discovered I still had over 30 Watts output! Wow! This thing was not only an amplifier, but an oscillator, too.

I thought about keying the VCC line and using it as an all-band transmitter. Transmitting from DC to light all at the same time. How did I know the output ran from DC to light? Reports of interference to a neighbor's toaster, that's how! I worked and worked to stabilize the amplifier and achieved some success, but it never did generate the 15 Watts it should have. In a letter to Doug Stivison NR1A, I mentioned this problem. Doug also had trouble with stability and getting the 499A to generate the rated power.

Power with Stability

Working with Doug, and using his suggestions, I was able to get the rated power from the 499A, with good stability. Here is what Doug and I have learned first-hand. Put these tips to use, and you, too, will be assured of success. You don't have to have an amplifier with a 499A. These tips apply for all solid-state amplifiers, no matter what kind of transistor is used. From Doug Stivison, the following:

Impedance of the output network varies with both frequency and power level, and this directly determines the power output. That is, the impedance of a 5 µH coil might be both the correct value for 40 meters at the 8 Watt power level, and 30 meters at the 15 Watt level. Conversely, this means that what you think is the right value for 40 meters at the ideal power level is actually out in left field at the actual power level.

C2 do not work alone; there is a dramatic level of interaction between L1 and C1/C2. As best as I can tell, L2 is far less critical.

Doug's first attempts on 40 meters were just as lackluster as mine. All seemed fine and dandy until the antenna was connected. The SWR went 12:1. This is a classic situation we have all seen. Using a grid-dipper as a wavemeter, I found RF on 4, 6, 7, and 14 MHz. God only knows what was going on in the MF and LF ranges.

Essential Troubleshooting Equipment

It would really be grand to have a room full of test equipment for troubleshooting, but most of us don't have this. Yet, to dig out the critters, there are a few things that should be in everyone's shack. First, you'll need a good amp meter. By placing it in line, you can get a good idea of what the PA transistor is doing. Before you apply drive, connect the amplifier to the power supply.

For a Class "C" amplifier, you should see no collector current flowing. If upon firing up the power supply, you see large amounts of collector current, quickly turn it most cases, you'll have to get your hands on a grid-dip meter or wavemeter. You can then find out what frequencies are being generated along with the fundamental one. A frequency counter can also be pressed into use here. By placing a one- or two-turn pickup loop by the amplifier, the counter will lock on and display the frequency that it sniffs out. If the counter "rolls" then there is so much crud the counter can't get a lock on it. This is a good test. So, with just a handful of common test gear, you should be able to de-bug most amplifiers.

Stabilizing a Solid-State Amplifier

How do you get a solid-state amplifier stable? That's a hard one. Here are some more tips that I have found to be helpful.

Keep the output away from the input. This is sometimes easier said than done. Use shielded cable. Place the amplifier inside an RF-tight enclosure. Bypass the VCC line going to the amplifier. Sometimes a shield of double-sided PC board placed across the top of the transistor will provide shielding between the base and collector.

Terminate the amplifier into the proper load. Don't expect good results with a so-so antenna. The antenna should provide a good load to the amplifier. Use a proper sized heat sink on the PA to keep the transistor from failing due to thermal runaway. Don't stress the mounting stud on transistors that have them. Amplifiers that are built on double-sided PC board should have both sides of the copper foil connected together in several places, the more the better.

Although I'm not an RF engineer, I've played with solid-state amplifiers enough to know you'll pull your hair out working with them. But that's half the fun, isn't it?

Doug DeMaw did a fine job on the "Slippers for the HW-7." The outcome depends on how well the amplifier was constructed. Hopefully, you won't have trouble when you build a solid-state amplifier for your QRP radios, but if trouble does raise its head, you can fall back on these tips. If you can't fix it, at least you're headed in the right direction.

Next month we'll look at some home-brew tips for your spring projects. Keep the cards and letters coming. I use them to guide the column. As always, this is your column, for the QRP operator.

"At times I have had to run a full QRP gallon—50 Watts"

The actual power level is determined by the combination of all the output components, as well as the input drive level. Don't forget about all the spurs that are contained within the drive. A major unknown is the internal capacitance of the transistor. Most professional engineers concede that output networks are a "best guess." Even with a computerized design program and a lab full of test gear, they expect to do a lot of seat-of-the-pants diddling.

Doug W1FB did not give the length for L1; he just gave the number of turns. The inductance varies significantly, depending on how the turns are spaced. Eventually, I found that spacing the turns about two wire-diameters between turns made a big difference.

A Properly Resonating Circuit

C1/C2 seems to be critical to getting the whole thing working well. If the variable does not show a good, clean peak, you're not working with a properly resonating circuit. I also learned that C1/

off! You've got some bad trouble. An amplifier that should produce 12 Watts output should also consume about twice that amount in collector current. In other words, a current draw of about 2 amps at 12.5 volts should produce about 12 to 15 Watts output, depending on the efficiency of the transistor. If you notice current of 5 amps, with 8 Watts output, the transistor is running away, producing all kinds of crud all over the place. After you remove the drive, current should fall to zero again. If it doesn't, you'll have to get out the second tool of the trade.

I use a small transistor radio tuned to the low end of the broadcast band. If the amplifier is producing LF and MF spurs, you'll be able to hear it in the radio. Remember to terminate the amplifier into a good 50Ω load.

Let's say that you notice nothing on the radio, but when connecting the amplifier to a tuned antenna, the SWR is way out of line. This tells you that the amplifier has critters on the output other than the required frequency. In

HAM HELP

Your Bulletin Board

We would like to get in touch with operators of HF rigs on boats to discuss operating problems specific to a marine environment such as mounting HF antennas on the boat, effective power regulators, shielding, etc. Specifically, we are looking for other sailor amateur radio operators in the New England region. Thanks!

Jim Charboneau KC1BB 28 Constitution Rd. Charlestown MA 02129 (617) 242-7326

Do you have any "hidden secrets" of the PRO-2021? If you do, please contact me.

> David Lansing 2 Yost St. Johnstown NY 12095

Wanted: information and copy or photocopy of manual for a Lafayette HE 50A 10 meter transceiver. Will pay cost.

Al Wilde W8JZZ 552 T-L Du Bois PA 15801

Needed: Vibrosender, model or type number TU217, preferably 110.9 MHz.

Joe Jatis W9CYT 1515 Sommerset Ln. Schaumburg IL 60193

I am looking for circuit diagrams, and/or operating manuals for the following (postage and copying costs gladly refunded):
Akai or Mitsubishi Model VT 100
Portable video equipment (hope to use for ATV); IMC Deluxe Model GM1211 monochrome video monitor; RCA triatic capacitor tester (no model as shown).

Ladd Sajor W2KGV 767 Lomas St. Port St. Lucie FL 24952

I would like information on any modifications to the Atlas 210X.

Scott Liedling KS5N 7622 Evergreen Brook Way Houston TX 77095-4026

Need info on converting latemodel 440 MHz transceivers to 460-470 MHz for college class project. Any info appreciated. Will pay copy and mailing costs.

R. Bellville P.O. Box 515 Millbury MA 01527



I am interested in receiving amateur-related video tapes of large antenna arrays, unusual equipment or events, or anything out of the ordinary for rebroadcast via Fast Scan Television in the Cincinnati area. I will pay all costs involved. I can use either Beta or VHS format.

Ron Rollinson NR80 128 Julep Lane Cincinnati OH 45218

I need a schematic for the Swan 350B and schematic/manual for the Swan HF 700S transceiver. Will pay any charges. Thanks.

> Charlie Wallace Rt. 3, Box 223K Big Pine Key FL 33043

Wanted: Machine language program for the TRS-80 Model I, Level 1 or 2 (prefer level 1) to TX/RX RTTY via expansion port. Will pay nominal fee.

Frank Brinson 5113 Richland Ave. Chillicothe IL 61523

I need a service manual or at least a schematic for an Edgecom System 3000A VHF FM 2 meter transceiver. I will pay for copying or other costs.

Chuck Crowley K5BER 215 Clower Ave. Long Beach MS 39560

Gentlemen: I just "inherited" an old Gonset Communicator II, 2 meter AM transceiver! Someone removed the mike jack and didn't sketch the location of the wires. I need a schematic for this unit. If you have one, I'd be glad to pay for copying and mailing costs. Thanks for helping me get this old rig back on the air!

802 Forest Drive Olathe KS 66061

I need a diagram and part values for my ailing Hickock Teaching Aids Scope, Model OSK-4, and will be glad to reimburse someone for copying costs and postage.

Paul Hinkamp W8YOU 1304 Ashly Ct. Midland MI 48640 Continued from p. 5 projects for 73, I'll put out booklets of them.

Suggestions for Construction Projects

What can we build? Lordy! We haven't even scratched the surface with 10.5 GHz equipment. We need QRP gear for 10 meters to use with the new sun spots. We need conversions of CB to 10 meters. We need small receivers and antennas for hidden transmitter hunting. We need all sorts of simple test equipment—dippers, field strength meters, capacitor and resistor decades, Q-meters, etc.

Is anyone building outboard accessories for our commercial ham gear? How about inventing an automatic call identifier for HF rigs? How about hooking up some ICs and developing some really narrow-band communications

systems?

We need lots more beacon stations on 6 meters and up so we can hear when our bands open. These beacons need automatic keying systems. Perhaps we could work up some beacon digipeaters so we could send coded pulses out periodically and listen for beacons that we've triggered to tell us where the band opening is. There's plenty to do if you'll take the time.

Our 1250 MHz band is almost unused, so how about some simple rigs and receivers for it? If our amateur TV fanatics had used 1250 instead of fighting over a single lousy channel on 430 MHz, we might have been able to keep from losing 30% of the band.

How long will the FCC hold 900 MHz for us if we keep ignoring it? It isn't like it's difficult to make rigs for this band, you know. Of course, if you feel it's more important to watch the ball games and sitcoms and rent movies, then I question your priorities. Are you throwing away time every single morning watching the *Today* show? You can keep up with the news in just five minutes. The rest of the show may be entertaining, but it isn't of much informational value.

The evening news on TV? Another five minutes will let you know what's top and the rest you can catch up on in a few days with Newsweek. If it's of any importance it'll be in Newsweek. If it isn't, the chances are you've wasted your time. Newspapers? You're joking.

Let's get those soldering pencils sharpened and start getting stuff working you can get into 73. UHF, QRP, RTTY, I don't care...just DO it!

There, I haven't said a word about no-code. Doesn't that make you happy?

Ham Suers

It is difficult not to think of an amateur who stoops so low as to sue another amateur or group in less than the worst terms we can apply to a human being—but I'm trying. This is supposed to be a hobby. It's supposed to be for fun, and that has no connection with suing.

My first reaction is to ask the FCC to enact a new regulation that says that anyone who brings a lawsuit against an amateur or an amateur group involving amateur radio, have his license revoked forever. Actually, while I'm not generally a fan of capital punishment, I might go for the death penalty for ham suers. And none of this stuff like the electric chair or the gas chamber; let's get back to public hanging or perhaps something with boiling oil.

In amateur radio we have a hobby that of necessity has to be regulated to some extent by the government, since we're using several billion dollars worth of publicly-owned frequencies for our entertainment, with just enough public service thrown in (my estimate: 0.001%) to barely keep commercial in-

terests at bay.

The FCC is happiest when they hear nothing from us. They really don't want to be bothered with rule changes or with our interfraternity squabbles. They don't want to monitor and regulate us, so if we cause them trouble and/or expense, it's likely they'll take the obvious path: get rid of us. They have enough to do with the commercial services and they don't need to waste time on us freebies.

When you get your ham license, you get the authority to start using our ham bands. In general we agree among ourselves how we'll cut 'em up, and the FCC goes along with our decisions. They'd like it much more if we could manage ourselves 100% and leave them out of it.

Self-Regulation

Indeed, I've proposed that we organize a national conference every other year with the specific purpose of updating our regulations. I suggested that interested ham clubs field two representatives for the conference. It would be molded after the International Telecommunications Union Conference in Geneva.

The first order of business would be for member clubs, those fielding conference teams, to submit their proposed rule changes well before the conference. These proposed changes would be discussed by the clubs and their delegates instructed as to the wishes of the group. These would be circulated to the other clubs for further consideration.

At the conference, each rule change would be remanded to an ad-hoc committee to consider it and come up with a compromise recommendation to present to the conference as a whole (the plenipotentiary) for a vote. The results of the conference would be enacted immediately by the FCC.

I've discussed this with several FCC commissioners and found them all to be enthusiastic about this approach. I've been assured that the Commission would find it in their budget to provide the conference with FCC legal advice so our proposed rule changes would not run into legal hurdles.

Such a system would make it possible for us to have regulations that meet our immediate needs. With the present system, it often takes years before a rule is changed, and even then, in almost every case, the rule is no longer needed.

Such a system might encourage us to develop more gentlemen's agreements in place of cut-in-stone rules. I've never been disappointed at the results of such amateur radio cooperative efforts in the past. Indeed, I've always found them to be almost excessively protective of even the smallest ham interests.

We should understand that our license does not guarantee us anything. It is a license to use the ham bands, but it does not guarantee us a clear frequency or a solid contact. It does not even guarantee a QSL.

Ham Protectors

Now, getting back to the suers in our midst, perhaps it's time for a new national ham organization to get set up primarily to protect amateurs and amateur groups against misguided hams who have the insane notion that their license has guaranteed them the use of a frequency—a repeater, clear channel, or whatever. I have no problem dealing with people who are rational, but when people are no longer rational, I get as frustrated and angry as anyone else.

If we set up a national amateur radio protective association, we could get

ham clubs and groups to join it to give us the national strength we'd need to keep lawsuits from happening. I'll bet we could get some savvy ham lawyers to work with the association to bring counter-suits for harassment, for harm to the general ham good, etc., in the federal courts. The spectre of such an expensive federal counter-suit might put a chill on this suing baloney. We're a national hobby, governed by the federal government, so it only makes sense to mount any counterattack in a federal court, complete with the protection of PRB-4.

No, I don't need the aggravation of running a new national ham association. And the ARRL certainly isn't going to set anything like this up. But is that all we have, me and the League? Give me a break! If that's the only action we have in the whole danged hobby, then it's time to give every suer what he wants.

Buying Justice

Instead of setting dues for club membership in the national de-suer organization, I'd suggest a plan whereby clubs would join and agree to share in the legal costs required to keep litigation at a minimum. If the costs are so high they seem unreasonable, the clubs will drop out. But if we can get 500 ham clubs to join such an association, we'll be able to outspend even the most vicious suer-and that's how you win justice in America. It's got little to do with laws, little to do with what's right, and just about everything to do with who has the money. If you have the idea that I do not respect our legal system, you're right. It is not something of which America can be proud.

Twenty-five years ago I formed the Institute of Amateur Radio. I started it as a way to organize group ham travel. Once started, I found a lot of support for it as a source of funds to help amateurs fighting legal suits, such as tower suits, which could hurt amateur radio. We had a good deal of success with that goal, winning some big ones.

But a combination of a divorce that knocked me for a loop, an inability of the board of directors to find someone else to run the Institute, and endless attacks by the League (that spent far more fighting the IOAR than ever, taken in Institute membership dues), finally did it in.

By the time I'd gotten over my divorce, amateur radio was in a shambles as a result of the ARRL's Incentive Licensing proposal, so the Institute has remained history.

I've been gathering the names and calls of the hams who have instituted lawsuits against hams or ham groups. I'd like to list them in the magazine so you'll all know who these people are. I'll be interested in hearing from anyone who actually has a legitimate suit going. That might change my mind about such hams being cancers on the body of amateur radio.

May I repeat that a ham license is a permit to operate. It does not guarantee anything. Yes, every amateur has the permit to set up a repeater, but since this is a hobby and we have very limited frequency resources, it's up to us as a group to come to agreement on who sets up on what frequencies. And if we can't, then it's just tough.

Until the time I get into an area and don't find at least one repeater unused, with no one answering my calls, I'm not going to be convinced that we have any shortage of repeaters. In my experience—and I travel a lot—about 90% of our repeaters are terribly underused. I view the desire to set up more repeaters as an expression of ham egos out of control and not representative of any public need.

So, are our ham suers dirty, rotten scum, or do they have a legitimate case for helping keep more lawyers living in luxury?

SETI, UFOs and Amateur Radio

SETI, the search for extra-terrestrial intelligence, and the tens of thousands of UFO reports we've had, would seem to make it worthwhile for some of us to look for signs of alien communications. I say, if we can't find intelligence here on earth, let's look for it elsewhere.

But before we waste a bunch of time looking for signs of alien communications, just how probable is it that there are other civilizations out there? And if they're out there, how come we haven't seen or heard 'em yet? It's difficult to work up a computer simulation of the problem because there are so many unknowns. Are we wasting our time looking for something that may not be there?

Many scientists agree that the universe is about 15 billion years old. Fine, except that we've run into some meteors that appear to be about ten times that old. Hmmm. Oh well, just an anomaly, never mind.

And was there a big bang or not? Opinions are increasingly mixed on this, with some scientists opting for multiple big bangs, each forming its own universe and eventually separating from the others. Read Sky and Telescope magazine to keep up with the most recent cosmology developments. The field is in an uproar.

There's convincing evidence that life is being spread throughout the universe by an even older intelligence, and that these seeds have been resulting in the sudden springing up of various basic species of life. The seeds seem to be of a wide variety, with those adaptable to the conditions on a given planet taking hold. This line of reasoning and the data that support it may be troublesome to many religious people, who much prefer the comfort of twoand three-thousand year-old explanations over those of modern science, even keeping in mind how rapidly science has had to change its theories to keep up with developing data. Discover magazine has had some interesting articles on this.

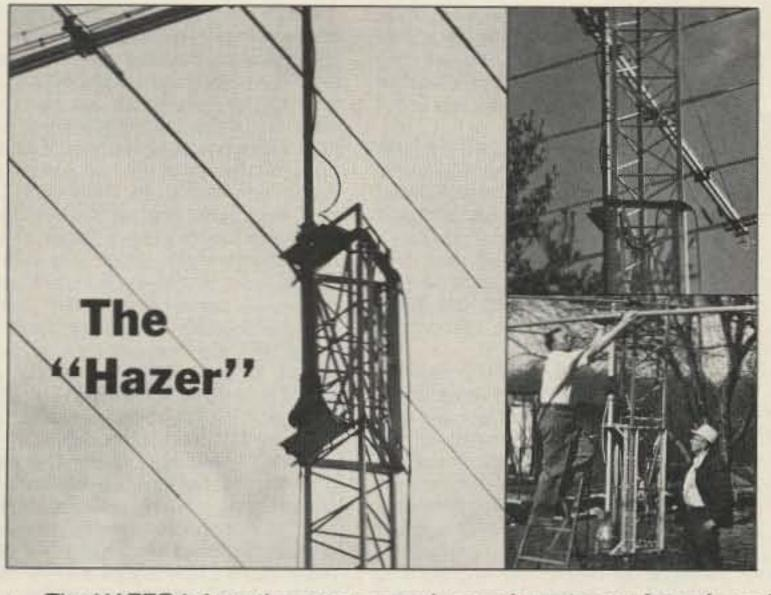
But let's ignore for a moment that our universe may be of relatively recent development. We have pretty good data showing it to be about 15 billion years old. Yes, there are some problems with this. The estimated age is dependent upon the red shift of distant stars and galaxies. Now we're finding stars that seem to have vastly different ages within the same galaxies, and that's screwing everything up.

If we figure that the first stars in our galaxy started about 10 billion years ago, and we know our sun is about 5 billion years old, it's logical to expect that the first civilizations got started even before our solar system was formed. If it took us five billion years to go from a starting solar system to porno shops and repeater jamming, that's a good yardstick to apply to other solar systems, right?

It turns out that no matter how discouraging a scenario you hypothesize, with most civilizations either nuking themselves, running out of resources, or having no spirit of adventure, the universe would still have been fully occupied billions of years before our solar system even got started. See the November '88 issue of *Analog's* science fact article.

Where is Everybody?

The computer simulations come up with millions of civilizations, organized into about 50 major cooperative continued on p.92



PROTECT YOURSELF FROM THE **HAZARDS** OF YOUR TOWER

- The HAZER brings the antenna and rotor down to you for safe and convenient maintainance and installation.
- With your beam on the ground you no longer have to wait for spring to make those changes you always wanted.
- Constructed of hot dipped galvanized steel with all stainless steel hardware, you reduce costly maintainance caused by oxidation and corrosion.
- The HAZER is scientifically balanced for easy raising and lowering with the 1000 lb. manual winch and 100 ft. cable included. An optional power winch is also available.
- The specially engineered safety lock guards against slippage and wind vibration while raising and lowering. It can never fall.

AVAILABLE MODELS

Hazer 2-Heavy duty alum. 12 sq. ft. load \$311.95 ppd. Hazer 3-Standard alum. 8 sq. ft. load \$223.95 ppd. Hazer 4—Heavy galv. steel 16 sq. ft. load \$291.95 ppd. Ball Thrust bearing TB-25 for any of above \$CALL\$

The HAZER has been designed for use with the Rohn 20 and 25 G tower or with our aluminum tower specifically engineered for use with the HAZER. We will soon be offering a model for the Rohn 45 and 55.



CALL 816-882-2734 TODAY



OUR EXPERT STAFF IS WAITING TO HELP YOU ASSESS YOUR NEEDS

YOUR SATISFACTION IS GUARANTEED

See us at Dayton



GLEN MARTIN ENGINEERING INC Rte 3 Box 322 Boonville, MO 65233

CIRCLE 72 ON READER SERVICE CARD









FEATURING W2DRZ 902 MHz TRANSVERTER. NOW ONLY \$299 FREE WITH PURCHASE 140 MHz 3W AtTENUATOR A \$49 VALUE DEALER INQUIRIES INVITED ICOM, AEA, LARSEN, VAN GORDEN, VIBROPLEX, NYE-VIKING, FALCON COMM, LEADING EDGE, ARRL PUBLICATIONS. KAGLO, HAMTRONICS, SINCLAIR ANTENNA, AMP SUPPLY

280 Tiffany Ave. Jamestown, New York 14701 Western New York's finest amatuar radio dealer.

PH. (716)664-6345

THE RF CONNECTION

"SPECIALIST IN RF CONNECTORS AND COAX" Part No. Description Price PL-259/USA UHF Male Phenolic, USA made \$.70 83-1SP-1050 PL-259 Phenolic, Amphenol .89 83-822 PL-259 Teflon, Amphenol 1.75 PL-259/ST UHF Male Silver Teflon, USA 1.50 UG-175 .20 Reducer for RG-58 Reducer for RG-59 & MINI 8 UG-176

.20 UG-21D/U 3.25 N Male RG-8, 213, 214, Delta UG-21B/U N Male RG-8, 213, 214, Kings 5.00 9913/PIN N Male Pin for 9913, 9086, 8214 1.50 fits UG-21D/U & UG-21B/U N's N Male for RG-8 with 9913 Pin 3.95 UG-21D/9913 5.75 UG-21B/9913 N Male for RG-8 with 9913 Pin UG-146A/U 6.00 N Male to SO-239, Teflon USA UG-83B/U 6.00 N Female to PL-259, Teflon USA

"THIS LIST REPRESENTS ONLY A FRACTION OF OUR HUGE INVENTORY"

THE R.F. CONNECTION 213 North Frederick Ave. #11 Gaithersburg, MD 20877 (301) 840-5477

PRICES DO NOT INCLUDE SHIPPING PRICES SUBJECT TO CHANGE VISA, MASTERCARD, ADD 4% UPS C.O.D. ADD \$3.00 PER ORDER

CIRCLE 115 ON READER SERVICE CARD



CIRCLE 150 ON READER SERVICE CARD

HUGE SHORTWAVE

- Communications Receivers Japan Radio, Kenwood, Icom and Yaesu.
- Portable Receivers Grundig, Sangean, Magnavox, Sony and Panasonic.
- ➤ Antennas & Headphones
- ➤ Tuners, Preamps and Filters
- ➤ VHF-UHF Receivers
- ➤ Radioteletype Equipment
- Facsimile Equipment
- Books & Accessories

Send \$1 to B

Universal Radio 1280 Aida Drive Dept. 73 Reynoldsburg, OH 43068 Continued from p. 90

groups. So, if the entire galaxy is already civilized, where IS everyone? And how come we don't hear 'em on the radio?

Radio is pretty hot stuff for communications, but I hope we're not so arrogant to think that just because we haven't yet discovered it, there's no better communications system possible. The probability that there are civilizations all through our galaxy, and that they are communicating, is enough to suggest that we have some inventing to do.

It's odd how scientists have always tended to think that all the basics have now been discovered. If you read much, you know that there was a move to close the Patent Office about 90 years ago because everything had been discovered.

Just look at how radio astronomy has grown in the last 50 years. Did you know that this science was developed by a ham who was curious about some anomalies? Scientists hate anomalies. They tend to dismiss them—must be bad data or something. Don't bother me. This has been a major deterrent to mind research and has a lot to do with the still primitive development of psychiatry.

Not Fit Company—Yet

If there are so many civilizations all around us, how come they're not here? Well, we don't know they're not. It's also likely that they know we're here, and they're letting us develop on our own until we're ready to join their galactic civilization. I hope you'll agree that we're not yet fit company for any intelligent group. It still isn't even at all clear that we're going to survive. Between our potential for nuclear self-destruction, and the destruction of our environment, it's iffy.

If you've read Tom Clancy's books, you'll have a better concept of how iffy things really are. His Red Storm Rising is a rouser about WW III, and not all that far-fetched.

Terrorism seems to be gaining ground as a minorities' weapon. How long will it be before a group finally gets their hands on a nuke? Whammo will go New York, Paris, or Moscow. Then what? Yes, I know, we'll have dozens of weary old hams trying to provide communications with Morse Code—trying to send the millions of desperately needed messages.

Getting back to communications. Since it's virtually certain that there are a zillion civilizations in our galaxy; and since we know they must have darned good communications to run something like that; and since we're not hearing 'em on the radio—ergo, they've got something better. A lot better. Maybe even faster than light speed. Some time in the next one or two hundred years, someone is going to discover this new system. And when they do, people will say, hey, we should have found that years ago. We had the hints and we ignored them.

It's in the Anomalies

I ran an article in 73 a few years ago about how some hams came across the semiconductor phenomenon and ignored it as an anomaly. They could have beaten Bell Labs to the transistor by years if they'd not been close-minded about it. I wonder if there might be some hams today who have come across something odd and ignored it.

It's getting time for us to do something new. In the past, amateur radio was always way ahead of commercial radio. We did the inventing and pioneering then, after we'd proven to the professionals, against their wills, that what we had worked. They reluctantly climbed aboard. Today, alas, we're ages behind the industry. Instead of being out front leading, we're at the tail end with our blinders on.

Many amateurs are eager to sacrifice our whole hobby to preserve 400-baud Morse Code in a day when 56,000-baud automated communications will soon be a standard for commercial communications. We're like a mob, blinded by our emotions to the realities of the 80s. When someone says "no code," a lynch mob quickly forms to hang the SOB. Just look at my neck, if you think I'm exaggerating.

The 40% zap of 220 MHz may help to bring some of the angry lynch mob to their senses. It's a cold cruel world and we're going to lose amateur radio if we don't start paying for the use of our billions of dollars worth of frequencies—over 99% totally unused, and the rest being used almost 100% for the entertainment of a small group of rapidly aging, old men.

At any rate, we know there is a far better communications system than radio. It's there, if we can discover it. And who else is there? Government and private research lab groups would be laughed at for even proposing to spend Then electronics saved our hash, freeing us from the cacophony of chirps and beeps. Now almost all of us read our code on our Commodore VIC-20 or C64 computer screens. Long live CW, I

A few days ago I wandered the halls of the Summer Consumer Electronic Show in Chicago. I enjoy seeing what the Japanese have invented and built for us lately. I also almost enjoy meeting the hundreds of hams who come up to me and say hello—complete with their call letters and, with one hand firmly grabbing my lapel, bemoaning that ham radio is dying.

One chap did have something of interest—even promised to write about it. It seems that he's been working on a project for a large communications firm that is interested in getting our shortwave bands, so he's well-funded. His first step was to set up video recorders with wide-band receivers and tape our CW bands for a month.

This is an interesting approach to surveying our bands. I first ran into it when I helped operate the moon-bounce effort at Arecibo a few years back. We were tuning the 1296 MHz

going. If we went to 32-bit bytes, our calls would only require two.

But why spell out the 4500 words we use? If we assigned a number to each English word we could just send the numbers. A word averages five letters plus a space—six characters. If we set up a dictionary of 64,000 words we could communicate them with 16 bits—one byte. That would cut down our transmissions by a factor of six right there. If we could live with a 16,000 word dictionary, we could send two words, complete with start, parity, and two stop bits in our 32-bit bytes.

By sending our packets at high speed, for a fraction of a second, we would occupy a wide band—but the average use of each channel would be far below our present throughput.

A high percentage of our CW contacts are routine, I'm sure you'll be surprised to find out. This provides us with even further opportunities for economy of transmission. The sending of a town name could easily trigger a more complete response on the receiving end which would add "QTH HRZ" automatically. Heck, we don't want to have our digital technology actually spell all our words, do we? No, I think we should maintain our CW abbreviations, just as we do on phone. Phone ops freely use the Q-code, even though it's totally unnecessary.

The whole QSL situation can be covered with one number that would translate on the receiving end into, "QSL HR 100%, PSE SND YR QSL."

The beginning of each contact could include a code that would indicate the CW speed being sent, perhaps in increments of 2.5 wpm up to 20 wpm, and then in 10 wpm increments beyond that. We could send that code with four bits at the beginning of each QSO, taking us to 100 wpm, that should be enough for even the most discriminating ear.

But, you ask, how on earth can a hundred or more contacts all use the same channel without incredible confusion? I'm sure there are a number of ways this can be done. I think I'd opt for a time assignment system. With each transmission taking about a hundredth of a second, we could have our rigs send a short marking pulse every couple of seconds to indicate that this particular time slot is occupied. Our rigs would select an unused slot and start marking it.

By channelizing our communications as we do on the VHF bands, we'd be able to avoid interference (QRM). A CQ could be sent by just sending your call/location in a time slot until someone else answers on the alternate second, and away the contact would go.

A system like this would enable us to clear out about 99% of 80 meters. Actually, judging by the band occupancy study I mentioned, we'd need maybe three channels to handle everything we've been using the 80 meter band for, and even less on the higher bands.

To satisfy our older amateurs who are worried about what will happen if there is an emergency and our commercial power goes out, we really should make everything work on AA-sized NiCd batteries and recharge them with a few solar cells. I visited a solar cell factory the other day, and they're turning out small cells that generate 1.5 watts per cell!

If we do start trying to take advantage of technology, we could end up with almost empty ham bands that would make us either get more hams to fill them or else face their loss.

C'mon, I know there are a bunch of you who have the technical smarts to get us at least into the 80s. Let's see some action—some circuits you've tested that I can publish in 73.

"... we'd need maybe three channels to handle everything we've been using the 80 meter band for . . . "

what little research money is available for such a project. Labs have to prove that their projects are going to pay off—and quickly—if they're going to get funding. This is why virtually every major advance in science has been made by amateurs.

So let's stop shooting the messenger and see what we can do. If you have any ideas for areas that should be researched, let me hear from you. We may be a doddering group of old men, but we still have some sharp minds left in our old bodies. Let's put 'em to work.

Narrow-Band CW

Last month I explained how new digital technologies have made it possible for us to greatly reduce voice bandwidth, possibly allowing up to 7,000 more users than at present in our bands, yet with far less QRM. And that's without even resorting to regenerating the voice with a computer.

Now let's look at CW and see what technology holds for us there. With CW, we don't have to worry about maintaining the original voice tones and quality, so we're able to head for some serious bandwidth/time economies. After over 60 years of using CW, perhaps it's getting time for us to at least consider updating this mode.

Before I get into compression technologies, let's first consider the whole CW system. It starts with you sitting there (you don't stand, do you?) keying your rig. This sends a series of semi-decipherable dots and dashes over the air. Two generations ago most of us used straight hand keys. Then we shifted to bugs and semi-automatic keys. A few years back, as digital electronics and hundred-dollar computers took hold, most of us shifted to keyboards.

It wasn't very long ago that most of us had to sort out the dits and dahs by ear—a prisoner of our incompetence.

band as best we could, making contacts all around the world. But, just to make sure, we also taped the whole band on video tape so it could be tuned later on to make sure that no signal coming through was missed.

With a month of the CW sections of 80, 40, 20, 15 and 10 meter on video tape, the next step was to set a computer to deciphering the CW signals. Once programmed, a PC clone just sat there and worked its way up the bands, copying every contact made. Each tape had six hours recorded, so it only took four tapes for each day taped.

The complete text of every CW QSO heard during the three weeks was thus decoded and printed out. The next step was to examine the contacts—charting the number in progress in every five-minute period in each band and the code speeds used. As I recall, it came to about 4,500 words, with approximately 300 words accounting for over 95% of all communications except for operator names and locations.

One approach to updating CW might be to digitally encode our Morse and send it in short packets. These would be received at the other end and translated back into Morse—which could then either be copied by ear or with a computer.

We don't need the whole ASCII alphabet for this since we don't send upper/lower case characters in Morse. We could get by with about a total of 50 characters—which could be represented with six bits. We'd add a start bit, a parity bit, and two stop bits, for a total of 10 bits. Better yet, we could send two characters at a time and do it with 16-bits.

Callsigns could be even further encoded for economy. Almost all calls, including a portable designation for displaced hams, could be sent with eight characters. This would take four bytes of 16 bits each—and 16 bits is the way the computer world seems to be



CIRCLE 355 ON READER SERVICE CARD

INTERNATIONAL RADIO AND COMPUTER, INC. ANNOUNCES



We now have in stock

8-POLE CRYSTAL FILTERS

AVAILABLE FOR MOST KENWOOD/ICOM/ YAESU PRODUCTS



Call or write today for our FREE Crystal Filter Catalog that explains why our filters are the best. It also contains information on our Kenwood, Icom,

and Yaesu monthly newsletters, high performance radios, Tuning Upgraders, and Bank Controllers.

* REMEMBER *

*We guarantee the reliability of everything we sell with a complete performance and function check.

*We offer complete and efficient service on everything we sell with quality Factory Service parts.

*We have been servicing the amateur radio community for eight years and have 1000's of satisfied customers across the country.

Call us for a quote before you make your next equipment purchase.

(407) 879-6868 FAX (407) 878-8866 INTERNATIONAL RADIO AND COMPUTERS, INC. 751 South Macedo Blvd. Port St. Lucie, FL 34983





5-1000 MHz PREAMPLIFIERS

	NF	G	P(1 dB)	\$
WLA20M*	2dB	15dB	0dBm	73
WLA21M	3	13	8	57
WLA22M	4	11	12	61
WLA23M	4	22	12	87
WLA24M	3	23	18	109
WLA25M	5	11	20	82
WLA26M	6	21	24	199



WI-COMM ELECTRONICS INC.

P.O. Box 5174, MASSENA, N.Y. 13662 (315) 769-8334

CIRCLE 319 ON READER SERVICE CARD

THIS MONTH'S GOODIE FROM THE CANDY STORE

RDC

VAESU FT-270RH UNDER \$310.00 (April ONLY)

SIMILAR SAVINGS ON KENWOOD, ICOM, YAESU, HY-GAIN, ETC. ALL L.T.O.
MFJ 108B CLOCK 514.90
OVER 8788 HAM RELATED ITEMS IN STOCK ALL PRICES CASH FOB PRESTON

More specials in HAM-ADS.

LOOKING FOR SOMETHING NOT LISTED? CALL OR WRITE

ROSS DISTRIBUTING COMPANY (P.O. Box 234)
78 South State Street, Preston, Idaho 83263
Telephone (208) 852–0830. We Close at 2-00pm MONDAYS & ALL DAY SATURDAY.

CIRCLE 254 ON READER SERVICE CARD



CIRCLE 42 ON READER SERVICE CARD



"I learned all my code and theory while driving to and from work, it was easy." Learn detailed theory not only the questions and answers on your test. Novice, Tech., General, Advanced, Extra theory courses on audio cassettes \$19.95 each.

Learn code from 0-23 wpm with one structed course in easy steps. Each cassette course \$19.95. VEC type code General or Extra exam tape C90 \$7.95 ea. \$3.00 S/H each theory or code course. Exam tapes \$1.00



VHS video cassettes will show you everything you need to know to pass your Novice, Tech or General theory test. Learn modulation, formulas, antennas, digital codes and more just by watching your TV. All courses are two 2-hour VHS video cassettes and one C-90 audio cassette. \$39.95 plus \$5.00 S/H. 100% money back guarantee.

New code words course takes you from 10 wpm to 35 wpm with three 90 minute audio cassettes. Learn common words and numbers used in all CW contacts. Nothing to write down. Learn at your leisure \$19.95 + \$3.00 P&H. Write or call for free info.

AMATEUR RADIO SCHOOL

2350 Rosalia Drive Fullerton, California 92635 (714) 990-8442

CIRCLE 288 ON READER SERVICE CARD

SUPER PERFORMANCE BATTERIES

SUPER ICOM


SUPER ICOM BP-7S, 13.2 volts, 900ma, double the capacity of the Icom BP-7, 5w output.

SUPER ICOM BP-8S, 9.6 volts, 1200ma, 50% more capacity than the Icom BP-8.

Both are rapid base charge only, or slide in wall charger, 4 inches high. BP-7S or BP-8S. \$69.00.

SUPER KENWOOD

SUPER KENWOOD PB-25S/PB-26S.
8.4 volts, 900 ma, double the capacity of the PB-25/PB-26 for the 2500/2600/3500/3600. Charge with either the standard wall charger or drop in charger. 3 inches high. \$65.00.



Exact replacement FNB-2 Nicad pack for Yaesu FT-404R/207R/208R/708R \$27.00

SUPER YAESU

SUPER YAESU FNB-4SH, 12 volts, 1000ma, double the capacity of the Yaesu FNB-4, 5 watt output. Rapid charge only. \$71.00

SUPER YAESU FNB-3S, 9.6 volts, 1200ma, triple the capacity of the Yaesu FNB-3, 3.5 watt output. Rapid or wall charge. \$60.00

Both are perfect for the 03, 09 and 727 series radios and are 4 inches high.

Inserts for:

Kenwood PB-25, 25H, 26 \$29.00 Icom BP-3 \$22.00 Icom BP-5 (500ma) \$30.00 Icom BP-7 (500ma) \$35.00 Icom BP-8 \$34.00

Add \$4.00 shipping & handling for first pack. CT residents add 71/2 tax.

Complete line of NICAD packs for Icom, Kenwood, Yaesu, Tempo, Santec, Azden, Cordiess Telephones, Alkaline, Nicad, and Gell-Cells. All NICAD packs include a 1 year guarantee. Commercial Radio Packs also available.

For all your battery needs, write or call today for a complete catalog. Dealer inquiries invited.

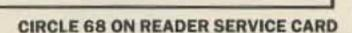
Made by Hams for Hams

PERIPHEX inc.



149 Palmer Road • Southbury, CT 06488 (800) 634-8132 In CT (203) 264-3985





SPECIAL EVENTS

Ham Doings Around the World

DOVER NJ APRIL 1

The Split Rock Amateur Radio Association, Inc., is sponsoring the North Jersey Hamfest beginning at 8 AM at the Dover Armory. VE exams, dealers, flea market, tailgating, prizes, refreshments. Admission is \$3, nonham spouses and kids free. Tables, \$8. Tailgating, \$5. Vendor pre-registration PO Box 610, Rockaway NJ 07866. Talk-in: 146.385/.985rpt and 146.52. Contact Harvey Klein WA2JHT at (201) 538-1768, evenings.

BALTIMORE MD APRIL 1-2

The 1989 Greater Baltimore Hamboree and Computerfest, the largest multi-interest computer, amateur radio, electronics show and indoor/outdoor flea market in the Mid-Atlantic area, will be at the State Fairgrounds in Timonium. Large exhibit areas in three buildings, free parking, door prizes, food. Admission is \$5 for both days, with children under 12 free. Write GBH&C, PO Box 95, Timonium MD 21093-0095 or call (301) HAM-FEST 24 hours a day.

MADISON OH APRIL 2

The Eleventh Annual Lake County Hamfest will be held at the Madison High School from 8 AM to 3 PM. All-indoor flea market, commercial exhibits, programs, prizes, and food. Admission, \$4 at door, \$3 in advance. Talk-in on: 147.21/.81, 222.90/224.5. FCC exams. Tables, \$5 and \$6.50. Write Roxanne, 7803 Skylineview Dr., Mentor OH 44060 (SASE please). (216) 953-9784.

LONGMONT CO APRIL 2

The Longmont Amateur Radio Club (LARK) is sponsoring a swapfest from 8 AM to 3 PM at the Boulder County Fairgrounds. This will be a combined Hamfest and Computer Swap. For information, contact Bob Dornan WA2EKU, 1106 Fordham St., Longmont CO 80501. (303) 651-3613 or Ken Parker WØONF, 1221 Aspen St., Longmont CO 80501. (303) 772-4719.

CALVERT CITY KY APRIL 2-3

The Marshall County Amateur Radio Association will operate KM4GS in conjunction with The 146th Annual Tater Day at Benton, Kentucky, from 1700Z on the 2nd to 2359Z on the 3rd. Operation will be in the lower 25 kHz of the General portion of the 80–10 meter bands and the 10 meter Novice band. For a special "TATER DAY" QSL, send QSL and SASE to KM4GS, PO Box 917, Calvert City KY 42029. Special QSL to SWLs for report and SASE.

TEANECK NJ APRIL 8

Ham radio flea market sponsored by the Chestnut Ridge Radio Club will be held at the education building of the Saddle River Reformed Church in Upper Saddle River. Table, \$10 for the first, \$5 for each additional table. Tailgating, \$5. Admission, \$1. Contact Jack Meagher W2EHD, (201) 768-8360.

COLUMBUS IN APRIL 8

The Columbus Amateur Radio Club Hamfest will be at the Bartholomew County 4-H Fairgrounds from 8 AM to 2 PM. Talkin is on 146.79 minus 600 Hz. David Mann KA9UUP, 458 N. Country Club Road, Columbus IN 47201. (812) 342-6302.

FRAMINGHAM MA APRIL 9

The Framingham Amateur Radio Assn. will hold its annual spring flea market and license exams at the Framingham Civic League Building. Admission \$5 for Early Bird Buyers who come before 10 AM. Admission after 10 AM is \$2. Tables, \$12 each, includes one free admission. Preregistration required for the flea market and exams. Talk-in on 147.75/.15 Framingham Repeater. For information, contact Jon Weiner K1VVC, 52 Overlook Drive, Framingham MA 01701. (508) 877-7166.

BRAINTREE MA APRIL 9

The South Shore Amateur Radio Club of Braintree willhold its annual indoor flea market at the Viking Club from 11 AM to 4 PM. Tables, \$10 each, includes one free admission if paid before April 7 to Hal Jones WB1ABM, 48 Saning Rd., N. Weymouth MA 02191. Tables \$12 after the 7th. Checks payable to the South Shore ARC. Doors open to vendors at 9 AM with entrance fee of \$1. Free parking. Questions? Call Hal, (617) 335-5777, evenings.

FERGUS FALLS MN APRIL 15

The Lake Region Amateur Radio Club is sponsoring its annual Hamfest from 8 AM to 2 PM at the Otter Tail County Fairgrounds-Hockey Arena. VE testing, packet meeting, Army Mars State Meeting, satellite meeting and demo, commercial dealers, flea market, concession stand, and more. Registration, \$4 at door, \$3 in advance. Tables, \$4. Call (218) 826-6274 or write Keith McKay N/OFKF, Rt. 1 Box 46, Battle Lake MN 56515.

APRIL 15

The Lawton-Fort Sill Amateur Radio Club will hold its 41st annual Hamfest at the County Fairgrounds from 8 AM to 5 PM. No preregistration necessary except for table space. Talk-in on 147.39/.99. Contact Claude R. Matchette, 3411 NW Atlanta Ave., Lawton OK 73505. (405) 357-5870.

CHARLESTON WV APRIL 15

The Tri-Counties Ham Club and the Kanawha Amateur Radio Club are sponsoring the annual WV Area Hamfest and Computer Show at the Charleston Civic Center. Admission is \$5, tables are \$6 each. AC power is \$12. Walk-in VE exams and alternative programs. For dealer and flea market information, write PO Box 1694, Charleston WV 25326, or phone Bill Hunter K8BS at (304) 744-2650 or Lovell Webb at (304) 342-7247. For other information, write PO Box 9076, So. Charleston WV 25309 or phone Doug Sweeney at (304) 766-6655.

BIRMINGHAM AL APRIL 15

Foxhunt! Three transmitters on 2 meter FM will be hidden in Oak Mountain State Park. Trophies to the top finishers and handsome certificates for all participants who complete the hunt. Map and RDF session before the hunt. Talk-in on W4CUE/R, 146.880 MHz. Camping. Contact James Pilman KA4ZQA, (205) 991-7762, evenings. Leave packet messages for KA4ZQA at W4CUE PBBS in Birmingham.

HUDSON NH APRIL 15

At 9 AM on the 15th, the I.R.S. will hold a flea market at the Lions Club Hall. The Interstate Repeater Society, a Derry, New Hampshire, based club plans a non-taxing time at their annual flea market. Admission, \$2 (includes raffle ticket). Tables, \$10 each. Talk-in on 146.850 and 224.460 I.R.S. repeaters. For reservations, contact Wayne KA1MKH, (603) 895-9033 or Chan KA1OU, (603) 497-4333.

SPOKANE WA APRIL 15-16

The Twelfth Annual Inland Empire Radio Hamfest will be held at a carpeted, air-conditioned Convention facilty this year. It will feature an evening Banquet, an Awards Breakfast, Forums, Flea Market, Commercial Displays, prizes, seminars, swap tables, VE exams. Admission is \$5 for both days. Contact Ivan Brown KF7PU, W. 728 Spofford Ave., Spokane WA 99205. (509) 328-7961.

TUCSON AZ APRIL 15-16

The Old Pueblo Radio Club will operate W7GV, the oldest continuously active callsign in Arizona, from 1500Z the 15th through 2400Z the 16th to commemorate 60 years of worldwide amateur radio operation on the 10 meter band. Operation will be over the entire 10 meter band, including CW, phone, FM, and packet gateways. For a QSL, send your QSL and SASE to W7GV, Box 42601, Tucson AZ 85733.

CAMBRIDGE MA APRIL 16

TAILGATE electronics, computer, and amateur radio FLEA MARKET on the 16th, from 9 AM to 4 PM. Admission, \$1.50. Free off-street parking. Tailgate room for 200 sellers. Sellers \$6 at the gate, \$5 in advance, includes one admission, set-up at 7 AM. Talk-in on 146.52 & 449.725/ 444.725-p1 2A-W1XM/R. Sponsored by the MIT Radio Society and the MIT Electronics Research Society. For space reservations or further information, call (617) 253-3776. Mail advance reservations before April 1 to W1GSL, PO Box 82 MIT Br., Cambridge MA 02139.

LEBANON PA APRIL 16

The Appalachian Amateur Repeater Group (AARG) will hold their first Hamfest and Computer Show at the Lebanon area Fairgrounds. General admission is \$3; nonham spouses, YLs, and kids free. VE tests (preregistration only), tailgating (\$2/space), indoor tables (\$5 with electricity, \$3 without), prizes, vendors, parking. Talk-in on 146.04/.64 and 146.52/.52. ARRG, Homer Luckenbill WA3YMU, 105 Walnut Street, Pine Grove PA 17963. (717) 345-3780.

ALCATRAZ ISLAND APRIL 22

The Sacramento Amateur Radio Club, operating station W6AK, will operate from the bakery of the old Alcatraz Prison from 1700 to 2230 UTC. Suggested frequencies: SSB—7.270, 14.300, 21.400, 28.450; CW—7.125, 14.05, 21.085, and 28.150. Also, 2 meter FM will be on 146.52 as well as on a 2 meter packet station. QSL from "The Rock," SASE please. SARC, PO Box 161903, Sacramento CA 95816.

NEBRASKA CITY NE APRIL 27-30

The Nebraska City Amateur Radio Club will operate KØTIK from Arbor Lodge, the home of J. Sterling Morton, the founder of Arbor day. Operation will be on the upper portion of the general class phone bands, 80 to 15

INTRODUCING THE NEW 10-Hz-1.4 GHz DATASCAN FREQUENCY COUNTER FROM B&BINSTRUMENTS

MADE IN THE U. S. A.



COVERS ALL BANDS 160-2 METER 150-220-450 850-1296 MHz

THE ULTIMATE IN QUALITY - ACCURACY - SENSITIVITY - RELIABILITY

DATASCAN will meet all your frequency measuring needs from mobile, marine, hilltopping and on the bench.

- * Delivers years of reliable service, constructed of a rugged all-metal case with 8 digit display.
- * Adaptable for any job, operates on 8 AA dry cells*, 11–18 V DC, 110 V AC adapter or with optional nicad pack.
- * You can use it to check disc drives, VTR's, TV's, HT's or tune your HF rig to meet a special QSO.
- * The C 1400 also comes with a built-in 18 dB preamp for increased sensitivity. You can even add an optional sniffer probe for finding local OSC and multipliers.

	Suggested	Time Base	S	ensitivity Ty	vp.	Digit Type	1 Hz	10 Hz	Inputs	Power	Case
Model Price Accura	Accuracy	150 MHz	440 MHz	850 MHz	Size F	Resolution	on Resolution	PARTIES.	Req	Type-Size	
C900	139.95	1 PPM TCXO	25 MV	35 MV	1	8 Digit .4 in, 7 Segment LED	10 Hz to 5 MHz	5 MHz to 512 MHz	BNC 50Ω Pre 1 Meg Dir	117 VAC	All Metal RFI Shielded
C1200	169.95	1 PPM TCXO	15 MV	25 MV	35 MV	8 Digit W in. 7 Segment LED	10 Hz to 5 MHz	5 MHz to 1000 MHz	2BNC 1 Meg Dir	8 AA Dry Cell Batt.	All Metal RFI Shielded Case
C1400	199.95	(17°-40°C)	5 MV	15 MV	20 MV < 50 MV @ 1300 MHz	8 Digit % in. 7 Segment LED	10 Hz to 5 MHz	5 MHz to 1400 MHz	1 Meg Dir	Optional Nicad Pk	2×6×5

ALL UNITS ARE COVERED BY OUR 5 YEAR LIMITED WARRANTY

ALL MODELS INCLUDE: AC Adapter plus Antenna

ACCESSORIES

BAC-8 8 AA Nicad Pack \$19.95 Sp-2 Sniffer Probe (HI-Z) \$19.95 SPECIAL \$10 WITH ORDER

AM 1200 X10-X100 Audio Multiplier \$49.95

ORDER TODAY

(619) 579-2258 or send check or money order to:

DON'T GAMBLE ON YOUR FREQUENCY

TERMS: Shipping, handling and insurance please add 5% (\$2.00 minimum) to a maximum of \$10.00 each order. CA res. please add 6% sales tax.

manufactured by

B & B INSTRUMENTS 408 La Cresta Hgts Road El Cajon, CA 92021



*Batteries not included. *Nicad not available with model C900.

CIRCLE 137 ON READER SERVICE CARD

meters, and the upper portion of the 10 meter Novice phone band, from 1400Z on the 27th to 0000Z on the 30th. Send SASE to receive certificate suitable for framing. Use an 8½x11 SASE to receive unfolded certificate. Send QSLs to Barbara Nihart, President, Nebraska Amateur Radio Club, 7731 Holdrege St., Lincoln NE 68505.

DAYTON OH APRIL 28

The Dayton/Cincinnati Chapter 9 QCWA (Quarter Century Wireless Association) will hold its Annual Banquet in conjunction with the Dayton Hamvention at Neil's Heritage House. COD Bar at 6:30, dinner at 7:30. Tickets are \$13 each. Contact Bob Dingle KA4LAU, 657 Dell Ridge Drive, Dayton OH for tickets. Progress is underway for an interesting speaker for the evening. Come and join the fun. QCWA membership not required.

DAYTON OH APRIL 29

The Miami Valley FM Association's 20th Annual B*A*S*H will be on Friday night in the Madison Room of the Hara Arena and Conference Center at 7 PM. No admission, continuous entertainment. Awards and dinner. Miami Valley FM Association, PO Box 263, Dayton OH 45401.

Special Events are listed free of charge as space permits. Please send your Special Event to 73 Magazine two months before the monthly issue you want it to appear in. Please provide a concise, typed summary of essential information about your Special Event.

page

R.S.#

page

ADVERTISERS

page

R.S.#

page

R.S.#

100 . 97* . C2* . 32 . 93 . 111 . 59 . 10 7 8 . C4 77 16 69 63 15 78 43 40 39*	97* 68 Periphex C2* 34 Ramsey Electronics 32 347 Reighcon Systems 93 142 RF Enterprises 111 • RF Parts Co. 59 254 Ross Distributing 19 73 S-F Amateur Radio Service 10 332 Satellite City 7 73 8 • Cumulative Index C4 • Oldies C5 Subscription Problem 16 • Uncle Wayne's Bookshelf 17 • Subscription Problem 18 • Uncle Wayne's Bookshelf 19 274 Smiley Antenna Co. Inc. 19 Soft Light Mfg. Co. 10 250 Software Systems	•
. C2* . 32 . 93 . 111 . 59 . 19 . 10 7 8 . C4 . 77 . 16 . 69 . 63 . 15 . 78 . 43 . 40	97* 68 Periphex C2* 34 Ramsey Electronics 32 347 Reighcon Systems 93 142 RF Enterprises 111 RF Parts Co. 59 254 Ross Distributing 19 73 S-F Amateur Radio Service 10 332 Satellite City 7 73 8 Cumulative Index C4 Oldies 77 Subscription Problem 16 Uncle Wayne's Bookshelf 17 Soft Light Mfg. Co. 18 Soft Light Mfg. Co. 19 Software Systems	•
. C2* . 32 . 93 . 111 . 59 . 19 . 10 7 8 . C4 . 77 . 16 . 69 . 63 . 15 . 78 . 43 . 40	C2* 34 Ramsey Electronics	**************************************
. 32 . 93 . 111 . 59 . 19 . 10 7 8 C4 77 16 69 63 15 78 43 40	32 347 Reighcon Systems 33 142 RF Enterprises 347 Reparts Co. 359 254 Ross Distributing 359 73 S-F Amateur Radio Service 360 332 Satellite City 360 77 37 38 Cumulative Index 37 4 Oldies 38 59 Cumulative Index 4 Cumulative Index 50 Subscription Problem 50 Uncle Wayne's Bookshelf 60 274 Smiley Antenna Co. Inc. 61 Soft Light Mfg. Co. 62 Software Systems	e
. 93 111 . 59 . 19 . 10 7 8 . C4 77 . 16 69 63 15 78 43 40	93 142 RF Enterprises • RF Parts Co	e
111 . 59 . 19 . 10 7 8 . C4 . 77 . 16 . 69 . 63 . 15 78 43 40	## Parts Co	8
. 59 . 19 . 10 7 8 . C4 . 77 . 16 . 69 . 63 . 15 78 43 40	59 254 Ross Distributing 19 73 S-F Amateur Radio Service 10 332 Satellite City . 7 73 . 8 • Cumulative Index	•
. 19 . 10 7 8 . C4 . 77 . 16 . 69 . 63 . 15 78 43 40	19 73 S-F Amateur Radio Service 10 332 Satellite City . 7 • 73 . 8 • Cumulative Index C4 • Oldies 77 • Subscription Problem	
. 10 7 8 . C4 . 77 . 16 . 69 . 63 . 15 78 43 40	10 332 Satellite City	
7 8 C4 77 16 69 63 15 78 43	 7 8 Cumulative Index C4 Oldies 77 Subscription Problem Uncle Wayne's Bookshelf 69 274 Smiley Antenna Co. Inc. 63 Soft Light Mfg. Co. 15 250 Software Systems 	
8 C4 77 16 69 63 15 78 43	 C4 Oldies Subscription Problem Uncle Wayne's Bookshelf 274 Smiley Antenna Co. Inc. Soft Light Mfg. Co. 250 Software Systems 	
. C4 . 77 . 16 . 69 . 63 . 15 . 78 . 43	 C4 • Oldies	
. 77 . 16 . 69 . 63 . 15 . 78 . 43	 Subscription Problem Uncle Wayne's Bookshelf 274 Smiley Antenna Co. Inc. Soft Light Mfg. Co. 250 Software Systems 	
. 16 . 69 . 63 . 15 . 78 . 43	 Uncle Wayne's Bookshelf 274 Smiley Antenna Co. Inc. Soft Light Mfg. Co. 250 Software Systems 	
. 16 . 69 . 63 . 15 . 78 . 43	 Uncle Wayne's Bookshelf 274 Smiley Antenna Co. Inc. Soft Light Mfg. Co. 250 Software Systems 	
. 69 . 63 . 15 . 78 . 43 . 40	69 274 Smiley Antenna Co. Inc 63 • Soft Light Mfg. Co	60
. 63 . 15 . 78 . 43 . 40	 Soft Light Mfg. Co 250 Software Systems 	
. 15 . 78 . 43	15 250 Software Systems	
78 43 40		
. 43	70 Old Collusio Suctomo	
. 40		
	A CONTRACTOR OF THE PROPERTY O	15
. 39*	40 183 Spectrum International	
	39* * Summitek	******
. 86		
. 43*		
102		
45	45 115 The RF Connection	+500+0000
. 19	19 136 Unadilla/Antennas Etc	******
. 45		
45		
47		
. 63		
65		
	The Art I have to be a control of the control of th	

71*	71*	
62	62	1
59	59 *Advertisers who have contrib	uted to th
24		
64	64 Taiwan	
64	.64 Tandy 1000SX	
55, 58	EO TADD	****
/0, 00	1 DO LAFO	
23	*** (
23	.23 TEC-200 process	
23	.23 TEC-200 process	
23	.23 TEC-200 process	
23 66 88	.23 TEC-200 process	2
23 66 88	.23 TEC-200 process	2
23 66 88	.23 TEC-200 process	2
23 66 88 66	.23 TEC-200 process	2
23 66 88	.23 TEC-200 process	2
23 66 88 66 64	.23 TEC-200 process	2
23 66 88 66 64 108	.23 TEC-200 process	2
23 66 88 66 64	.23 TEC-200 process	2
23 66 88 66 64 108 26	.23 TEC-200 process	2
23 66 88 66 64 108 26	.23 TEC-200 process	2
23 66 88 66 64 108 26 9 28	.23 TEC-200 process	2
23 66 88 66 64 108 26 9 28	.23 TEC-200 process	2
23 66 88 66 64 108 26 9 28	.23 TEC-200 process	2
23 66 88 66 64 108 26 9 28	.23 TEC-200 process	2
23 66 88 66 64 108 26 9 28 74 88	.23 TEC-200 process	2
23 66 88 66 64 108 26 9 28 74 88 74 88	TEC-200 process	2
23 66 88 66 64 108 26 9 28 74 88 74 88 74 88 74 88 74 88	TEC-200 process	2
23 66 88 66 64 108 26 9 28 74 88 74 88 74 88 74 88 74 88	TEC-200 process	2
23 66 88 66 64 108 26 9 28 74 88 74 88 74 88 74 88 74	TEC-200 process	2
23 66 88 66 64 108 26 9 28 74 88 74 88 74 88 74 88 74 88	TEC-200 process	2
23 66 88 66 64 108 26 9 28 74 88 74 88 74 88 74 88 74 88 74 88 9, 110 26, 74 9, 11	TEC-200 process	2
23 66 88 66 64 108 26 9 28 74 88 74 88 74 88 74 88 74 88 74 88 9, 110 26, 74	TEC-200 process	2
23 66 88 66 64 108 26 9 28 74 88 74 88 74 88 74 88 74 88 74 88 9, 110 26, 74 9, 11	TEC-200 process	2
23 66 88 66 64 108 26 9 28 74 88 74 88 74 88 74 88 74 88 74 88 9, 110 26, 74	TEC-200 process	2
23 66 88 66 64 108 26 9 28 74 88 74 88 74 88 74 88 74 88 74 88 74 88 74 88 74 88 74 88 74 88 74 88 74 88 74 88 74 91 	TEC-200 process	2
23 66 88 66 64 108 26 9 28 74 88 74 88 74 88 74 88 74 88 74 88 74 88 74 88 74 88 74 88 74 88 74 88 74 88 74 88 74 91 	TEC-200 process	2
23 66 88 66 64 108 26 9 28 74 88 74 88 74 88 74 88 74 88 74 88 74 88 74 88 74 88 74 88 74 88 74 88 74 88 74 88 74 91 	TEC-200 process	2
23 66 88 66 64 108 26 9 28 74 88 74 88 74 88 74 88 74 88 74 88 74	TEC-200 process	2
23 66 88 66 64 108 26 9 28 74 88 74 88 74 88 74 88 74 88 74 88 74	TEC-200 process	2
23 66 88 66 64 108 26 9 28 74 88 74 88 74 88 74 88 74 88 74 88 74	TEC-200 process	2
23 66 88 66 64 108 26 28 74 88 74 88 74 88 74 88 74 88 74 88 74 88 74 88 74 88 74 88 74 88 74	TEC-200 process	2
23 66 88 66 64 108 26 9 28 74 88 74 88 74 88 74 88 74 88 74 88 74	TEC-200 process	2
23 66 88 66 64 108 26 28 74 88 74 88 74 88 74 88 74 88 74 88 74 88 74 88 74 88 74 88 74	TEC-200 process Teknika RGB TEY quad antenna Thunting Thunting	2
23 66 88 66 64 108 26 28 74 88 74 88 74 88 74 87 34 74	TEC-200 process Teknika RGB TEY quad antenna 66 T-hunting 64 troubleshooting 108 U4MIR 26 Uniden HR2510 9 Universal M-7000 28 Universal Radio 74 USSR 88 VE6CFX, Garnet McKenzi 110 UFOs 74 VP2ML, Chod Harris 75 VP2ML, Chod Harris 76 VP2ML, Chod Harris 77 W1FYR, Alan C. Merrill 78 W1UO, Peter Doherty 79 W1XU, Jim Gray 70 W6WTU, Hugh Wells 80 W7FVM, G.R. Beckham 81 W7XU, Arliss Thompson 82 WA5ZIB, Andy MacAlliste 83 WA5ZIB, Andy MacAlliste 84 WA6TEY RDF quad 76 WA9QDZ, Thomas Dick 77 WA9QDZ, Thomas Dick 78 WA9QDZ, Thomas Dick 79 WB2QLL, Peter Ferrand	2
23 66 88 66 64 108 26 28 74 88 74 88 74 88 74 88 74 88 74 88 74 88 74 88 74 88 74 88 74	TEC-200 process Teknika RGB TEY quad antenna 66 T-hunting 64 troubleshooting 108 U4MIR 26 Uniden HR2510 9 Universal M-7000 28 Universal Radio 74 USSR 88 VE6CFX, Garnet McKenzi 110 UFOs 74 VP2ML, Chod Harris 75 VP2ML, Chod Harris 76 VP2ML, Chod Harris 77 W1FYR, Alan C. Merrill 78 W1UO, Peter Doherty 79 W1XU, Jim Gray 70 W6WTU, Hugh Wells 80 W7FVM, G.R. Beckham 81 W7XU, Arliss Thompson 82 WA5ZIB, Andy MacAlliste 83 WA5ZIB, Andy MacAlliste 84 WA6TEY RDF quad 76 WA9QDZ, Thomas Dick 77 WA9QDZ, Thomas Dick 78 WA9QDZ, Thomas Dick 79 WB2QLL, Peter Ferrand	2
23 66 88 66 64 108 26 9 28 74 88 74 88 74 88 74 87 34 75 76 	TEC-200 process Teknika RGB TEY quad antenna 66 T-hunting 64 troubleshooting 108 U4MIR 26 Uniden HR2510 9 Universal M-7000 28 Universal Radio 74 USSR 88 VE6CFX, Garnet McKenzi 110 UFOs 74 VP2ML, Chod Harris 75 VP2ML, Chod Harris 76 W1XU, Jim Gray 77 W1XU, Jim Gray 78 W1XU, Jim Gray 79 W6WTU, Hugh Wells 80 W7FVM, G.R. Beckham 81 W7FVM, G.R. Beckham 82 W7XU, Arliss Thompson 83 WA5ZIB, Andy MacAlliste 84 WA6TEY RDF quad 70 WA9QDZ, Thomas Dick 70 WA9QDZ, Thomas Dick 70 WB4DCV, W.K. McKellips	2
23 66 88 66 64 108 26 9 28 74 88 74 88 74 89 110 34 74 74 74 74 74 74 74 74 87 22 87 22 87 28 87 28 87 28 87 87 87 88 87 88 87 88 87 88 87 88 87 88 87 88 87 88 87 88 87 88 87 88 87 88 87 88 87 88 87 88 87 87 88 87 97 07 97 97 97 97 97 97 97 97 97 97 	TEC-200 process Teknika RGB TEY quad antenna Thunting Thunting	2
23 66 88 66 64 108 26 9 28 74 88 74 88 74 89 110 34 74 74 74 74 74 74 74 74 87 22 87 22 87 28 87 28 87 28 87 87 87 88 87 88 87 88 87 88 87 88 87 88 87 88 87 88 87 88 87 88 87 88 87 88 87 88 87 88 87 88 87 87 88 87 97 07 97 97 97 97 97 97 97 97 97 97 	TEC-200 process Teknika RGB TEY quad antenna Thunting Thunting	2
23 66 88 66 64 108 26 28 74 88 74 88 74 88 74 89 110 87 34 74 87 34 34 87 34 87 34	TEC-200 process	2
23 66 88 66 64 108 26 9 28 74 88 74 88 74 89 110 34 74 74 74 74 74 74 74 74 87 22 87 22 87 28 87 28 87 28 87 87 87 88 87 88 87 88 87 88 87 88 87 88 87 88 87 88 87 88 87 88 87 88 87 88 87 88 87 88 87 88 87 87 88 87 97 07 97 97 97 97 97 97 97 97 97 97 	TEC-200 process	2
		150 The Radio Works 115 The RF Connection 19 136 Unadilla/Antennas Etc. 45 Universal Amateur Radio 71 Universal Amateur Radio 73 Vanguard Labs 45 VHF Communications 47 191 W & W Associates 63 38 W9INN Antennas 65 319 Wi-Comm Electronics 86 Wilson Antenna 63 165 Yaesu Electronics Corp. 36 351 Zeltwanger Electronics 71* 62 59 Advertisers who have contrib tional Industry Advisory Comm Number 34 on your Fee 28 Soviet/US contest 28 Sporadic-E 24 stability, power 54 Taiwan

R.S.#

"The '850 Found a New Friend"



The industry standard RC-850 Repeater Controller can now talk with your computer.

And there's so much for them to say!

The '850 computer interface improves the management of your voice repeater system. It allows you to command and program interactively from your terminal or personal computer using a MODEM or packet TNC. Even preview and edit repeater messages by typing words from the controller's vocabulary directly into message slots.

Retrieve and catalog data relating to your site measurements, equipment status, and repeater and command activity. Download

and print out the information programmed into your controller. And view your system "front panel" on your computer screen.

You'll find the RC-850 controller on the leading voice repeaters around the world. ACC pioneered remote programming of repeaters – and continues to pioneer with remote computer access. While the rest of the world just talks about catching up. ACC continues to lead the way in advanced repeater technology.

Now, with its computer interface, the '850 can be best friends with your computer.



advanced computer controls, inc.

2356 Walsh Avenue, Santa Clara, CA 95051 (408) 727-3330

30

CIRCLE 1 ON READER SERVICE CARD

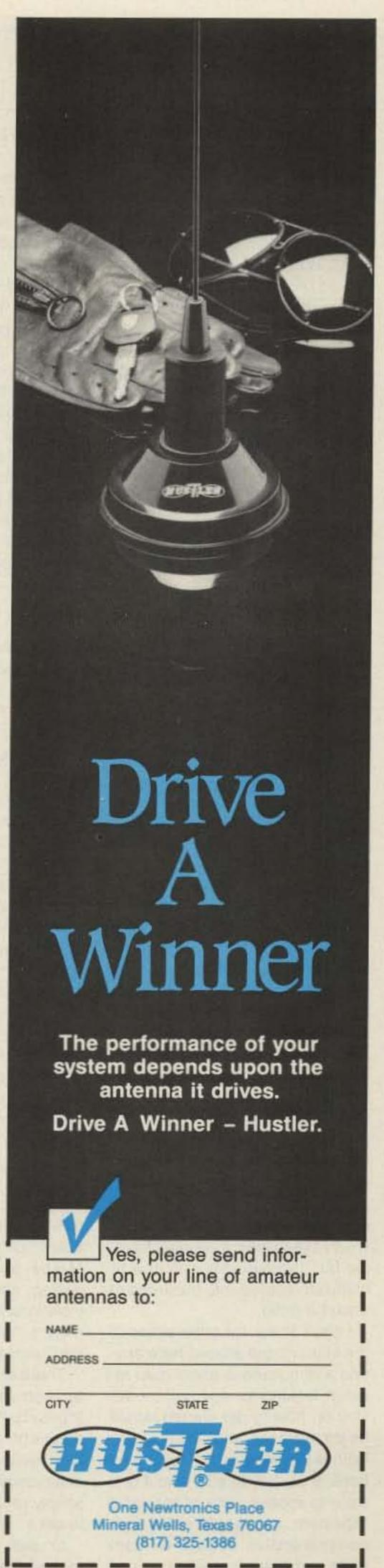
AMATEUR RADIO STAMP T-SHIRT

Authentic Color Reproduction of 1964-1965 Commemorative Stamp

Paul Washa, WØTOK 4916 Three Points Boulevard Mound, MN 55364-1245

\$9.00 Postpaid. Sizes S-XXL
White, high quality sweatshirts also available
S, M, L, XL: \$22 Delivered XXL: \$25 Delivered

A GREAT GIFT



73 Amateur Radio • April, 1989 97

LETTERS

From the Hamshack

Maritime Net

In response to the letter from KA4WWG/MM3 in the December issue, I tuned in the Maritime Net on 14.313 MHz on Sunday morning, 18 December. All I heard for about two hours was people calling one another nasty names and making whistles and noises. I don't see how 14.313 could be of any use to anyone with all those long-winded, vulgar people on there. Capt. Steve Smith, SWL Sunrise FL 33326

Steve—You must've caught the net at a rare time. The Maritime Mobile Net is noted for its efficient operation and its courteous participants. Keep listening!

...de NS1B

Epitaph Idea

While I am far from threescore and ten, when I become a silent key, I want my callsign on the tombstone. My callsign is just as much my identity as my name.

> Steven O. Putman N8ZR Fairborn OH 45324

Steve, are you laying some early plans for that great celestial DX-pedition?...de NS1B

Invest in Ham Radio's Future

I find myself in total agreement with your remarks in the November "Never Say Die" column. I'm not currently active in ham radio, but am working on my Novice ticket. My renewed interest has been related to the new voice privileges as well as to a recent friendship with a ham operator. Although it should be obvious to anyone that the code is the main deterrent preventing that major increase in newcomers, it's not going to stop me from pursuing my license and encouraging others into the field. I would like to offer a couple of simple but effective ideas on how to stimulate interest into the arena of amateur radio.

I can't speak for other areas of the country, but around here anyone with questions about ham radio or looking for any help or advice on how to get started would be left out in the cold. There are no listings in any section of the phone book or classified ads. And if one were to monitor one of the local repeaters, you would get a very comprehensive update on ham news and calendar events, but no

phone number that might put an interested person on the outside in contact with one on the inside.

Even access to the latest amateur radio publications is limited. This could easily be prevented if someone who is truly concerned about the preservation of ham radio were to sponsor a one-year subscription to 73, to be displayed on the shelf of that local library.

Let's take advantage of the opportunities that would expand the number of amateur radio enthusiasts. In some cases, it would take less than 1 percent of one's equipment costs to invest in the future of amateur radio and in the future of our young people's minds.

Jeff Foster Wyoming MI

Another Vote for No-Code

As a subscriber, I enjoy your magazine immensely, but I have written to convey my views as an "aspiring" amateur who, by choice, has yet to be licensed, thanks to the unyielding FCC code rule. Although I may not be qualified by amateur standards to judge the issue of a possible nocode license, I am qualified to have an opinion and, accordingly, I regard code as tedious, boring, and irrelevant to many aspects of amateur radio.

Our Canadian friends have recently established a precedent with their no-code Novice license which promises to attract many newcomers to the hobby. So, what is the big problem with the USA doing likewise? Is it the amateur community or the FCC (or both) who oppose a no-code license?

Several times I have heard the argument that the present code rule keeps so-called "undesirables" off of the amateur bands. Maybe, but this type of elitist reasoning, combined with the rules violations that I often hear on 10 meters, makes me wonder who the "undesirables" really are.

There are many talented 11 meter enthusiasts who could contribute to the collective pleasure, diversity, and enhancement of ham radio were it not for the archaic code regulation which they simply refuse to be force-fed, just to get a "ticket."

Oh well, someone once told me to find the grace to accept that

which I cannot change, so, as the main characters in this code issue spew forth their glut of debate, I will comfort myself with continued 11-meter international contacts using 4 Watts and a Jo Gunn "Killer 8" antenna...without a "ticket!" 10-4?

Tom Bumpous ("Ironman")

Captain, USAR

Southwest Florida

Take Your Wife to Dayton!

This is a message to all those hams who, each year, kiss their wives good-bye, and then drive off to Dayton, to the largest congregation of ham radio operators in the world. And, they do so without the slightest regard to the storm cloud over her head.

Next year, take your wife along! There are two good reasons. First, she will enjoy it so much that she will overlook the numerous purchases you might be making. Secondly, she might become interested enough to become a ham herself, and share in the thrill of purchasing all those "goodies." Chances are, she'll be so thrilled with the Hamvention that she will also overlook the many Dayton shopping areas and leave the credit card intact. Intact enough for you to purchase any amount of the latest in electronic wonders.

The dazzle of Dayton begins when one realizes just how well organized the Hamvention is. No matter how uninterested you might be in the "di-dahs" and "da-dits," one can't help but be impressed.

Dayton also abounds with pleasures to be shared during those off-Hamvention hours. The city is laden with bike trails which will lead you around or out of the city. There are restaurants for every taste and, in the spring, the arts are in full bloom.

We returned to Dayton last year for the third time and found the event to be as delightful as ever. Ladies activities were, as usual, well organized and displayed a wide variety of creativity and hard work. For those who preferred to educate the mind, there were talks on genealogy, total health, walking for fitness, and stress and relaxation techniques.

And, wonder of wonders, I found myself looking over the forums suggested for those in the world of amateur radio. Always of particular interest to me are the workshops led by Wayne Green W2NSD, who is as adamant against smoking as both my husband and me.

I found myself wandering through the flea market displays totally amazed at some of the upto-date equipment shown there. I watched, I listened, and I realized that some tiny seeds of interest were perhaps beginning to sprout. Who knows, by the time the next Hamvention rolls around, I might have my own call letters and it might be me who breaks the budget by purchasing the latest piece of equipment so necessary in the ham shack.

So, gentlemen, believe me—
it's a "no win" situation if you leave your wife at home. She'll be spending money on her own local shopping trips while wondering why it is that you just had to have that latest piece of "junk." And, she'll certainly not come even one inch closer to realizing why you have this obsession with talking into a mike.

Taking your wife to Dayton might be just what any marriage counselor would order!

Linda Williams Bedford PA 15522

Faulty Rigs?

phone contest, it seemed that many American amateurs had faulty rigs. The frequency readout apparently didn't give hams the proper frequency on the 10 meter band. This problem showed up only when the actual frequency was less than 28.300 MHz. When informed, most Americans were shocked or surprised to hear that they were out of band.

Sarcasm aside, in the past week on 10 meters, I counted 25 different American stations working or calling other stations on phone below 28.300. Too, I lost count of the number of times US CW ops informed me that I was out of band, QRMing beacons and CW ops. One station (a KD5) even cursed me for my flawed operation!

Why do I spend much time on 10 meters on phone below 28.300? Because I am a Canadian operating in Canada! We are allowed to operate phone from 28.100 to 29.700 MHz. When you think we are out of band, the truth is that you are (when on phone). When you throw a voice-mode signal on top of us, you violate your laws.

Not everyone is governed by FCC rules. Please remember that other countries have different rules!

Allen Linville VE6BEQ
Edmonton, AB T5T-5H7

CANADA



EEB THE PROFESSIONAL AMATEUR STORE

NOVEX

DM4061 Dip Meter every ham needs one



A must for every ham shack - check coils, tank circuits, antennas, use as RF generator, internal modulation, look for harmonics. 1.5 - 250 MHz 6 plug-in coils. only \$79.95 + \$4 S&H

SWR-3P SWR/Power/Field Strength



while on the air 10 & 100 watt scales

· Measures output/SWR.

1.7 to 150 MHz · SO 239 conectors . 5" whip antenna

only \$19.95 +\$4 S&H

PM330 RF Power Meter/Dummy Load



1.8 to 500 MHz

 50 ohms "N"f 5/20/120 watt ranges measures your HF &

HT power output only \$99.95 + \$4 S&H

FC5250 Counter know your transmit frequency



10 Hz to 150 MHz

- · Accurate to ±1 count
- · Gate times 1 or 5 sec. · HF & VHF inputs
- · Excellent for audio · AC power adapter PA9P

only \$129.95 + \$4 S&H

NOVEX

RF Signal Generator/Counter



Harmonics to 450 AM modulation XTAL input/check

J Digital readout

NOVEX SG4162AD only \$249.95 + \$4 S&H

NOVEX SG4160A same as above except no digital readout/counter only \$149.95 + \$4 S&H

AF Audio Generator/Counter



10 Hz - 1 MHz Sine - sq wave Low distortion 8V RMS output Digital readout

NOVEX AG2603AD only \$249.95 + \$4 S&H

NOVEX AG2601A similar to above except no digital readout/counter only \$149.95 + \$4 S&H

Function Generator



Sine, sq. triangle .5 Hz - .5 MHz DC offset

20 Vpp output / 120 VAC power includes test leads

External inputs can control AM (VCA) or FM (VCF) and produce AM, FM, sweep, ASK, or FSK signals

NOVEX FG2020A only \$149.95 + 4 S&H

THE RACK IS BACK



- save space go vertical · organize your radio room · get the professional look
- · have finger tip access to your radios - keep your equipment safe and clean
- · hide all the unsightly wires

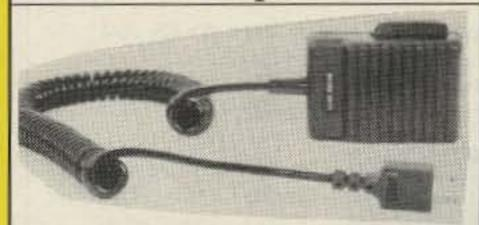
· protect your investment

NOVEX rack mounts are standard EIA 19 inch size aluminum panels and are optionally equipped with handles and/or forward facing speakers.

Now available for most ICOM, KENWOOD, and YAESU radios and accessories.

Prices start at a low \$79.95 each.

NOVEX Speaker Mics



High quality audio . Privacy earphone jack Rotatable lapel clip . Hi-Lo volume switch

ICOM DMC 5371 Kenwood DMC 537K Yaesu DMC 537Y

SUPER VALUE only \$19.95

NOVEX Handsets



PTT handset · backlit DTMF · Private listening Wired for most current ICOM, Kenwood, Yaesu & others (on special request)

ICOM HSC7011, Kenwood HCS701K, Yaesu HCS701Y Available for many other radios at slightly higher prices.

Introductory price \$79.95

ARD 9100 SUPER ROTATOR **Exclusively Distributed by EEB** The Rotator for the Big Guns





Computer/Remote Control

- · Rotating torque: 10,000 inch lbs
- · Braking torque: 24,000 inch lbs
- · Vertical load: 2,000 lbs
- Mast size: 2 3.5 inch O.D.
- Motor: 1/3 HP 120/220V 50/60Hz
- Rotation speed: 1 RPM
- · Weight: 230 lbs.

List \$4395.

Size: 15 × 25 × 15 inch

Call for Quote

CRIS 6000 COMPUTER/RADIO INTERFACE SYSTEM. IBM PC OR COMPATIBLE.

Starting at \$349.95



Auto Log/Sort 800 memories

- Log Date/Time/Freq/Mode (Opt Signal Strength)
- Build your own data base
- Scan Bands/Freq/Service
- Auto create a local database
- Key stroke set radio to memory channel
- · Unlimited logging on disc
- · Spectrum analysis option
- · Free Newsletter subscription-Call

ARD 230 SERIES AMPLIFIER





Call for Quote

Cool 1500 watts output always available

- All HF Bands 1.8 21 MHz (10MT user install)
- 50 80 watts drive for full output
- Harmonic Supp -45dB INTMOD -35 dB
- Completely automatic Full QSK
- Micro processor controlled/protected
- · Remote AMP up to 250 ft from controller
- Export and Commercial Versions available
- AMP only 14 × 22 × 13 inch 86 lbs

SDU 8000

SPECTRAL DISPLAY UNITS (SDU) Allow user to "SEE" up and down the band for activity or lack of. You won't miss anything.



Sweep width 50 KHz - 10 MHz

- Input 10.7 MHz
- · Direct plug-in to R7000 no mods
- Variable sweep rate · 3 inch CRT
- 120V 50/60 Hz

Introductory Price \$595.

Local & tech info

703-938-3350

Orders: 800-368-3270 Electronic Equipment Bank 516A Mill St. NE, Vienna, VA 22180

(Just minutes from Washington, DC)

TECH TIPS

Pearls of Tech Wisdom

For the Seeing Impaired

A blind amateur friend of mine had a hard time with his hand-held. I took a piece of Plexiglas 1/3" thick and cut it to fit over the keyboard. Next, I marked over each key and drilled 1/4" holes. I mounted the Plexiglas so that it didn't touch the keys. I used double-sided sticky tape to hold the Plexiglas in place. Now the blind amateur can feel the holes, and push the buttons with his pen. The hand-held I did this on was the Yaesu 209AH, but I don't see why you can't make it work on other radios.

Garnet McKenzie VE6CFX 1746 17th St. S.E. Medicine Hat, Alta. Canada T1A-2B2

Improvement on the TEC-200 Process

Relative to the excellent article by W.C. Cloninger about making PCBs (August '87 73), I would like to focus on an improvement of the TEC-200 process described therein.

If you have any problems when transferring the circuit pattern with a hot iron, try the following method:

1. Put the film with the photocopied pattern onto the copper-clad board and fix it at one end with an adhesive strip.



Photo A. Transfer the circuit pattern with a rubber roller.




Photo B. After the board has cooled, pull the film off slowly and carefully.

2. Put this copper-clad board on a heating plate or on a hot iron turned upside down, and heat the board to 130-140°C.

3. Transfer the circuit pattern with a rubber roller. Applying slight pressure, roll it to and fro (see Photo A). Such a roller is available from

photographic or art and craft suppliers.

Using this technique, even very fine pattern lines will be perfectly transferred. After the transfer stage, when the board has cooled, pull the film off slowly and carefully (see Photo B), leaving the circuit pattern adhering to the board. Now the board is ready for etching.




Photo C. The finished board—very clean and professional-looking.

The quality of the finished board speaks for itself (see Photo C).

> Dr. Roland Milker DL2OM Finkenweg 14 5457 Oberhonnefeld Germany

Easy Precision Resistors

Your electric drill, rotary engraving tool, or whatever similar tool you have, and a common grinding bit or steel cutter are the only tools required. If you have none of these, you can

Here's how: Select a composition or carbon resistor of lower value than your target resistance. Lay it flat on a solid surface with ohmmeter leads attached. Grind away the outer surface of the center of the resistor body in one spot, making a nice concave niche. As you approach the actual resistance element at the core of the resistor, go carefully. Monitor the ohmmeter, which will rise in value as you remove bits of the element. Go slowly so you do not overheat the element, giving a wrong

When your ohmmeter indicates the target resistance, stop grinding and give the resistor a few seconds to stabilize. If it now reads the proper value, coat the groove with clear finger-

Paralleling or series-ing resistors to get nonstandard values can be frustrating. Here is a quick and easy way to get any resistance value you want, of any wattage, with its tolerance

do the job by hand with a small round file.

reading.

nail polish for water resistance. I have successfully used this technique and have experienced no long-term ill effects. The whole process takes about three or four min-

> 260 Water Street Otsego MI 49078

limited only by your ohmmeter.

utes. Bill Bibings W8DZQ

Have a Tech Tip?

Send it in! Authors of printed Tech Tips receive a free one-year subscription to 73 Magazine.



computer via RS-232 and you're ready to call a fast-growing number of packet hams.

> The HK-21 Pocket Packet requires only a single 12 VDC@ 40mA power source or as little as 29mA from an optional HKA-21-1, internally mounted 4.8 volt, 120 mAh, NICAD battery.

The Heath® HK-21 Pocket Packet -\$219.95 (Amateur net price)

To order, call 1-800-253-0570

For information on Heath's complete line of amateur radio products call 1-800-44-HEATH for your FREE Heathkit® catalog.

Best to start with. Best to stay with.

Heath Company Benton Harbor, MI 49022

A subsidiary of Zemith

Electronics Corporation

©1989, Heath Company

uge pileups, big city
QRN, no spare parts,
and a long way to anywhere.
You probably couldn't find a
better test of the new SB-1400
All-Mode Transceiver than Heath's
expedition to Taipei in the
Republic of China.

When working DX, you need sensitivity to dig for the weak ones, but still need dynamic range so the guy down the block doesn't clobber you in the middle of a QSO. Sure, the SB-1400 worked the S9 + 30 signals, but out of the pileups it also worked a number of stateside stations running 5 watts or less! And that's not bad for a short path distance of 7600 miles!

SB-1400 A proven transceiver.

The technology that worked the world can work for you, too, in your own ham shack. The SB-1400 is a fully assembled all-band, all-mode (FM optional), continuous duty, 100-watt transceiver. It incorporates an impressive general coverage receiver with dual VFOs for split operation and 20 memories to store your favorite frequencies. The unit includes standard SSB filter plus a narrowband 500 Hz CW filter and wideband AM filter. It also

features clarifier (RIT), front panel AGC, noise blanker, all mode squelch, 20 dB attenuator, computer interface, and a clean, "operator preferred" front panel layout.

The transmitter's PA is cooled by a quiet, thermostatically controlled internal fan and is enclosed in its own diecast aluminum heat-sink chamber, which allows for full power operation in CW, SSB, FM and RTTY, AMTOR, SSTV, and Packet.

"Thanks for the new country (Taiwan)! Your Heath gear sounds great!"

Heath offers you more.

In addition to the SB-1400, Heath offers a full line of preassembled or build-it-yourself amateur radio equipment to completely outfit your ham shack or upgrade your system.

You can also prepare for your next exam (Novice, Technician, General, Advanced or Extra class) with Heath study courses.

ham, you can get answers to your technical questions from our tech consultants, who are licensed ham operators, on the Heath Tech Assistance line.

For more information on the SB-1400 or Heath's complete line of amateur radio equipment, call for a FREE catalog: 1-800-44-HEATH (1-800-444-3284)

Best to start with. Best to stay with.

Heath Company

Benton Harbor, Michigan 49022

©1989, Heath Company. A subsidiary of Zenith Electronics Corporation.





QSL CARDS

From Dennis, WA5QMM

Offset Printed - High Quality

Nothing like it anywhere! You can

actually FEEL the type! 17

beautiful designs including a Full-

Color Eagle.

For Free samples & Info. call

(318) 443-7261

Network QSL's - P.O.B. 13200 - Alexandria, LA 71315-3200

CIRCLE 114 ON READER SERVICE CARD



CIRCLE 103 ON READER SERVICE CARD

SYNTHESIZED SIGNAL GENERATOR RAISED PRINT

MADEIN USA



SG-100F \$429,95 delivered

MODEL

. Covers 100 MHz to 199.999 MHz in 1 kHz steps with thumbwheel dial . Accuracy +/- 1 part per 10 million at all frequencies . Internal FM adjustable from 0 to 100 kHz at a 1 kHz rate * External FM input accepts tones or voice . Spurs and noise at least 60 dB below carrier . Output adjustable from 5-500 mV at 50 Ohms • Operates on 12 Vdc @ 1/2 Amp • Available for immediate delivery * \$429.95 delivered * Add-on accessories available to extend freq range, add infinite resolution, AM, and a precision 120 dB attenuator . Call or write for details . Phone in your order as fast COD shipment.

VANGUARD LABS

196-23 Jamaica Ave., Hollis, NY 11423 Phone: (718) 468-2720 Mon.-Thurs.

CIRCLE 79 ON READER SERVICE CARD

Nickel-Cadmium, Alkaline, Lithium, Etc. INDUSTRIAL QUALITY

YOU NEED BATTERIES? WE'VE GOT BATTERIES!

CALL US FOR FREE CATALOG



CIRCLE 112 ON READER SERVICE CARD

SOLDERLESS BREADBOARDS

The Eas	y Pro	ject System Boa	ards
SE5D		Contact-Points	1.52
SE10N	640	Contact-Points	5.75
SE12/B	840	Contact-Points	13.50
SE23/B	1580	Contact-Points	18.95
SE36/B	2420	Contact-Points	25.95
SE350	350	Jumpers Kit	17.95

PROJECT ENCLOSURES

Metal 41/2x21/4x31/4	3.95
Metal 6 x21/2x43/8	5.45
Metal 71/2x21/2x51/8	7.95
Metal 91/2x21/2x71/4	11.95
+MANY More at: SOFT LIGHT	MFG.
501 Simpson Chapel Rd.	
800/365-2575 Bloomington, I	N 47404

ACCURACY DIGIMAX PERFORMANCE



10 MHz Oven Oscillator 10 Hz to 1.2 GHz .1 PPM ACCURACY DWI

50 Hz to 512 MHz 1 PPM ACCURACY TCXO

514 X 5 X 11/4

ALL MODELS HAVE I YEAR WARRANTY

Optional factory installed rechargeable battery pack available



DIGIMAX INSTRUMENTS CORP.

MODEL	PRICE FREQUENCY		ACCURACY OVER TEMPERATURE	READ	SENSIT 50 Hz-25 MHz	POWER		
D500	\$149.95	50 Hz 512 MHz	1 PPM 171:351C		MAN PARAMETER	20 to 50 MV	8-15 VDC	
D510	\$179.95	50 Hz 1.0 GHz	TIME BASE	8	15 10:50 MV	to 450 MHz 50 to 100 MV to 1 GHz	300 MA AC-12	
D612	\$259.95	50 Hz-1-2 GHz	0.1 PPM 20"-40"C		15 to 50 MV	2 to 20 MV	HEG FOR	
G1200	\$299.95	10 Hz-1.2 GHz	19 MHz OVEN	9	15 to 50 MV	20 to 30 MV to 1 GHz	8-15 VDC 500 MA	

AG-12 AC-ADAPTER \$8.95

T-1200 BNC-BASE 21" ANT, \$8.95

BAC12 \$34.95 BAC5 529.95

FOR DEALER LOCATIONS OR PHONE ORDERS 800-854-1566 6560 Production Avenue San Diego, CA 92121 California Call 619-578-7171 Telev #697120-DATAMAX-103

EXPORT AGENT MAGNUS 3500 Devon Avenue Chicago, IL 60659 312-679-5070 Telex: #253503 MAGNUS CGO

73 INTERNATIONAL

edited by C.C.C.


Notes from FN42

You may recall being promised a list of Hambassadors. If you do remember, please be patient. It will appear as soon as you stop sending in interesting stuff that takes up all the space—or sooner.

When it does appear, at least two new names will be on the list: An Australian, from whom we expect final OK anytime, and Woodson Gannaway N5KVB/EA-not N5KUB/EA as we mistagged him in his first appearance here, in February. His home call is from Arkansas: "We sold my welding business to move here [Canary Islands] as Bahá'l pioneers [two years ago]. My dream of being a ham started in the late 1950s when a sympathetic friend lent me a BC-348 receiver during an extended childhood illness. It took me nearly 30 years to do something about it (and I still remember using the BFO to understand SSB). I'm teaching English and learning to make the distinctive Canary knives the old-fashioned way here. I expect to start giving guitar lessons next year, after I brush up a little more. Oh, yes; in the U.S. I also abstracted a lot of technical articles for the American Society for Metals. . . I look forward to [being a Hambassador]." Woodson will cover events in the Spanish-owned Canary Islands and also be Honorary Hambassador for Spain-honorary because he will "retire" when (if) a Spanish national volunteers for the post.

Italy was honored recently when Commission member (of the 17-member European Commission for the European Economic Community-the EEC), Sr. Filippo Maria Pandolfi, was named Commissioner for R & D and telecoms and information technology. We will be much interested to hear (from anyone, anywhere) of any developments in (or affecting) any of the 12 member nations of the EEC, which will have an impact on amateur radio-there are bound to be such developments between now and the end of 1992. That is when it is anticipated that Europe will have become a very special, united, community.

April calendar. Special calendar note about Japan: April 29 is the holiday honoring the birthdate of the late Emperor Hirohito. This will be a good day on which to express sympathy for Japan during any QSO. Year One of the Heisei era ("Achieving peace



on heaven and earth,"—see characters for this at left) began on Sunday (10 a.m. EST, January 7) under Emperor Akihito.

Other April occasions for men-

tion during QSOs: 1-Youth Day, Benin; 2-Malvinas Day, Argentina, International Children's Book Day; 3-National Day, Guinea (9th for Sierra Leone, 27th for Afghanistan and Togo); 4-Liberation Anniversary, Hungary, Independence Day, Senegal (18th for Zimbabwe); 5-Arbor Day, South Korea; 6-Victory Day, Ethiopia (24th for Togo); 7-World Health Day, Womans Day, Mozambique; 11-National Heroes Day, Costa Rica; 12-National Redemption Day, Liberia; 14-Pan American Day, and Happy New Year, Bangladesh! 15-Military Regime Anniversary, Niger; 16-Queen's Birthday, Denmark, National Secretaries Week begins, USA; 17-Evacuation Day, Syria; 19—Republic Day, Sierra Leone; 23—St. George's Day, England; 25—Liberation Day, Italy and Portugal, Anzac Day, Australia and New Zealand; 26—Union Day, Tanzania; 27—HAPPY BIRTHDAY, SAMUEL F. B. MORSE! (FB!); 28—Arbor Day, USA; 29—Emperor Hirohito's Birthday; 30—Queens's Day, Netherlands, King's Birthday, Sweden.



ISRAEL

Ron Gang 4X1MK Kibbutz Urim Negev Mobile Post Office 85530 Israel

This year's special operation for the Spring by the Israel Amateur Radio Club takes on an interesting historical twist. Between the years 1099 and 1291, the Crusaders ruled this country and set up a series of fortresses from the Red Sea on up into Lebanon. Today, ruins of these massive fortifications and castles can be found in strategic places all over the land and are well-known to those who enjoy excursions and touring in Israel.

One hundred hours of IARC operations in April will take place in four different such places: Yehiam in the Galilee, Caesarea on



At the IARC raffle of gear, for the benefit of the club treasury. L to R: Naomi 4X6DW, Tuvia 4X4GT, and Yankele 4X4AH.

the Mediterranean coast, Belvoir (Kikhav HaYarden) overlooking the Jordan River valley south of the Sea of Galilee, and Ashkelon in the south, also on the Mediterranean. In most places there are youth hostels or kibbutz guest homes, so those who do the operating will enjoy socializing during the event; and visitors from abroad will be most welcome.

The operation will start at 0800 UTC on Friday, April 21, and will last exactly 100 hours to 1200 UTC, Tuesday, April 25. Each station will have a special callsign, and a certificate will be available for those contacting all four stations. [Specific information was not available at press time.— CCC]

Israel Repeater Update. Visitors from abroad are most welcome on our repeaters, most of which need either a 192.8 Hz or 91.5 Hz PL tone to access them. (For reciprocal licensing details see the information given in the December, 1988, "73 International" column.) VHF repeaters have a -600 kHz shift, 70 cm shifts are 7.6 MHz down (see box for list). The packet network is on 144.675 MHz, with very wide coverage through various digipeaters around the country (see the following paragraphs).

The Israeli Packet User's group had its second annual meeting in December, in Natanya. (Thanks to Shlomo Goldstein 4X4LF for the following information.) Bentzi 4X1IL presented a resume of 1988 activities. More than 80 stations are on packet and three digipeater stations are in operation—4X4HF in Haifa, 4Z4SV in Shoresh Village near Jerusalem, and 4X1IL in Herzlia, which

ARMENIAN EARTHQUAKE A Roundup of Information As It Comes In

From Ed Kritsky NT2X. Our Hambassador for the USSR, Gennady Kolmakov UA9MA, became involved immediately. Look for a full report for this in a future issue.

From Ron Gang 4X1MK. Along with all the international aid pouring into earthquake-stricken Armenia, three Israeli Air Force Hercules transport planes flew in the Israeli assistance team. Our people included medical staff who set up a field hospital, and a crew of evacuation experts who had already been seasoned by experience in extracting people from under collapsed buildings in both Lebanon and the Mexican earthquake disaster.

Although our small country's contribution to the huge efforts made to save lives was quite limited relative to the scope of the operations, the ancient Talmudic proverb states, "He who has saved but one life, has saved an entire universe." And indeed, the Israeli evacuation and medical teams' work was far from insignificant, as was duly noted by the Soviet news media.

Amongst the crew members was Yaron Kedmi 4X6AJ, who was heard on the skeds as 4X6AJ/UG6, relaying messages back home on 20 and 40 meters. It is interesting to recall that a year ago Soviet amateurs still were not permitted to speak with us, Israel having been on the USSR's banned list since 1967. Now, with the apparent dawning of a new enlightened age, things are changing rapidly as we witness increased international cooperation and understanding.

ISRAEL'S REPEATERS

VHF (-600 kHz shift)

145.300 Haifa RTTY, FM

145.325 Beersheba

145.350 The Galilee

145.375 Tel-Aviv

145.400 Natanya

145,600 The Coastal Plain

145.625 Jerusalem

145.675 Haifa

145.775 Tel-Aviv

Open Access 70 cm.

(-7.6 MHz shift)

438.650 Tel-Aviv 438.600 Haifa

also acts as an HF gateway for the VHF national network. Two more are planned, one in Safed to cover the northern region, and the other in Mitzpe Ramon to cover the south all the way down to Eilat, thus covering the entire country. The IARC has been of great financial assistance, and a UHF link is planned to ease the traffic on 144.675—and also to allow the Novices, who are relegated to 70 cm., to get in on the fun.

Jim Stone 4X1RU described the operation of his BBS, which is the packet link between the Far East and Europe and North America and is averaging 70 bulletins/ messages a day. He explained the problems encountered using packet on HF and detailed the experiments he is carrying out in an effort to solve them. Naftali 4Z4RM outlined the problems of some models of TNCs and recommended installation of the MF-10 filter in those not already using it. Ofer 4X6OJ described the AX.25 protocol's deficiencies, and ways of overcoming them.

Peleg Lapid 4X1GP discussed how bulletins and messages arrive at the BBS via HF, various information networks, and satellite networks. The new PACSATs due to be launched this year will add a new dimension to packet operation, and their store and forward capability should enable them to replace the present HF links.

Commemorative cups were presented to Jim 4X1RU and Yossi 4X6JP for their outstanding achievements in advancing packet radio in Israel, and there was general discussion about the need for portable packet in such situations as the Armenian disaster. [See earthquake information box in the Roundup section, above.—CCC] A need for assis-

tance for hams wanting to get into packet was expressed; possibly a course can be organized for weekly meetings.



SOUTH AFRICA

Peter Strauss ZS6ET
PO Box 35461
Northcliff, ZA-2115
Republic of South Africa

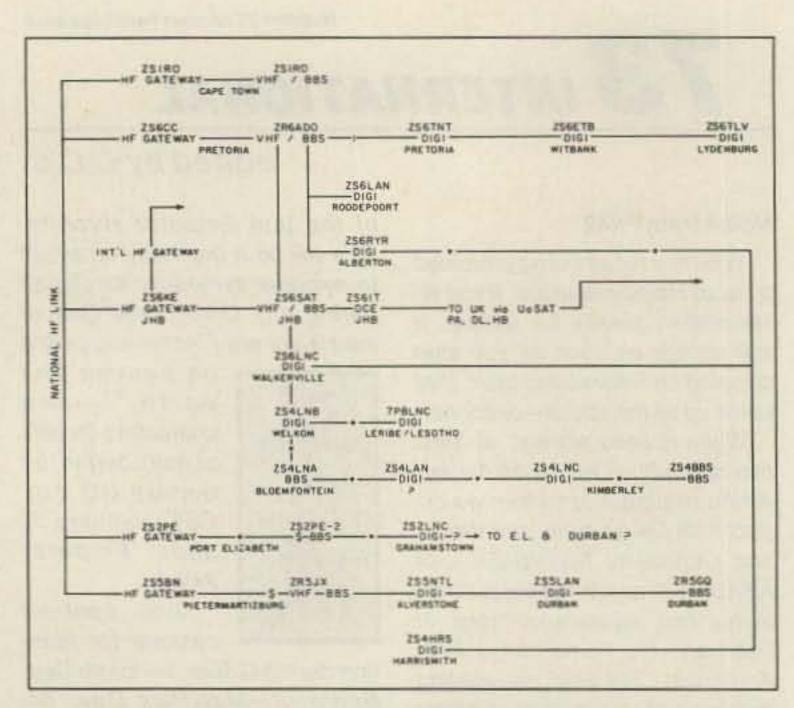
Packet Radio in South Africa. The origins of Packet Radio go back to two organizations: SAATI and SAAMSAT. SAATI, the South African Amateur Telecommunications Institute, started as an organization promoting RTTY, distributing surplus RTTY equipment, and offering kits and projects. SAATI now offers TNC kits and operates a digipeater, and its members operate a BBS.

SAAMSAT, through the international connection with AMSAT NA, AMSAT UK, AMSAT DL and the University of Surrey, became involved in the DCE project linking the ZS6SAT BBS in Johannesburg via UoSAT 11 to the BBS world in the UK and Europe.

The 2-meter user-accessible BBSs in Cape Town, Johannesburg, Pretoria, Durban, and Port Elizabeth are linked via HF, and digipeaters in the metropolitan areas enlarge the coverage. Projects on the drawing board are a link from Johannesburg to Lesotho (7P8), and a link from Johannesburg/Pretoria to Durban. Further BBSs are presently under construction. User access is via 144,650 and 144,675 MHz.

el III mode with the balance still in Level II. As traffic density increases, most can be expected to be upgraded to Level III. The introduction of backbone links with higher baud rates will follow. Special permission to use 9600 baud for the linking of such digipeater sites has already been granted by the license authority. Maybe 10 GHz link channels with multiplexed data and voice can be implemented before the end of 1990.

In addition to the DCE link, the expansion of HF data exchange with other international HF BBSs is sought on a regular basis. The lack of HF BBSs in Africa, and often marginal propagation conditions towards the Far East, Europe, and the USA make the linking through HF on a reliable basis



South Africa/Lesotho packet network chart. (Existing KAM to upgrade to MBL BBS.) Information compiled by ZS6ET as of September 27, 1988. Symbols are: — link, \$ BBS, -*- proposed link, -\$- proposed upgrade, -?- uncertain link.

a difficult task for sysops in South Africa. Until his return to the USA during June, 1988, an amateur located in Tanzania provided a very valuable BBS for Africa.

The liaison between SARL, SAAMSAT, and SAATI in the field of packet radio is conducted through the Packet Radio Working Group (SARL PWG). Meetings are usually held once each month at the Johannesburg Amateur Radio Center (JARC). Such meetings prevent the duplication of services and projects and encourage the pooling of resources and manpower. Frequency planning proposals for packet applications

are made and, in the case of the Transvaal Province with its high population density, forwarded to the TTCC, the Transvaal Technical Coordinating Committee. The TTCC is a SARL Interbranch Committee planning the use of repeater frequencies.

If you would like to see more facts about South Africa please write to me. I have a FREE video film in NTSC VHS and BETA available. The airmail charges and packing are only US\$10. Sorry, no personal checks can be accepted! Please indicate the standard of your choice when requesting your copy.

GOLDEN CITY AWARD (Certificate illustrated last month)

The Golden City Award is issued to applicants who have made the specified number of two-way contacts with stations in the Greater Johannesburg Area (KG43). DX amateurs, SWLs, require five contacts. Endorsements may be applied for (CW, SSB, EME, RTTY, Satellite, SSTV, etc.). No time restrictions.

The cost of the award and airmail service is US\$5 or 10 IRCs. Submit certified logs to the Awards Manager, SARL Johannesburg Branch, PO Box 2327, Johannesburg 2000, Republic of South Africa.

1989 INTERNATIONAL DX CONVENTION

April 21, 22, 23, Visalia, California

Sponsored by the Northern California DX Club and the Southern California DX Club, Holiday Inn, Plaza Park, Visalia. Pre-registration deadline (US\$40 rate) March 20 postmark; US\$45 thereafter. Holiday Inn Convention Rate rooms until April 6—call Area Code 209, 651-5000. Send registration fee to Dave Engle KE6ZE, 1063 Summerwood Court, San Jose CA 95132. Chairman: Bill Zachman W6TPH. Other Committee members: W6VG, KD6AZ, WB6WKM, KN6K, N6ST, K6TMB, KA6W.

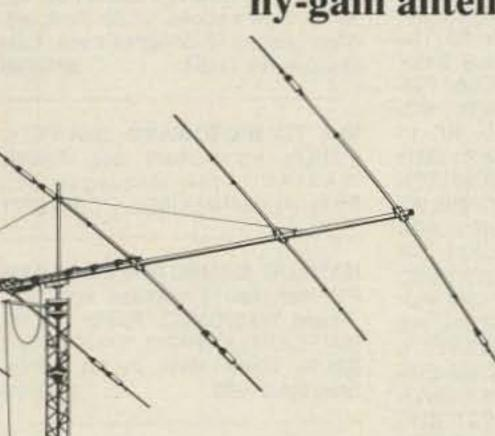


rf enterprises

We Specialize in Antennas & Towers.

We Ship Worldwide.

hy-gain antennas & towers



Tribanders TH7DXS Explorer-14 TH5MkIIS

Monobanders

203BAS **204BAS** 205BAS 155BAS **153BAS** 105BAS 64BS 66BS 103BAS

VHF, OSCAR, & VERTICALS CALL US FOR HY-GAIN EQUIPMENT! **TOWERS**

Crank-up, self-supporting, galvanized steel towers. "SS" series rated at 9 ft2; "HD" series rated at 16 ft2. HG-52SS HG-37SS HG-54HD CALL FOR PRICES! HG-70HD

TOWERS

ANTENNAS

USHCRAFT:

Tribander Special! A3S & A4S\$259.95 / \$339.95 A743 & A744 30/40 meter add-on kits available. Verticals: AV3, AV5, and the new R4 and APR8 Monobanders: For 10, 12, 15, 20, and 40 meters. VHF & UHF: Antennas for FM; SSB & CW, OSCAR. 617-6B, A50-6, & A50-5 for 6 Meter Openings! 4218XL &3219 for 2 Meter DXing. Additional Boomers for 220 and 432 MHz. OSCAR & ATV antennas.

If you need a CUSHCRAFT antenna, we can supply it!

LM World Class Antennas.

KT34XA.....\$585.00 KT34A....\$395.00 VHF,UHF, & OSCAR Antennas.

We stock KLM HF Monobanders!

UTTERNUT

HF6V Vertical HF2V Vertical RMK II roof mount kit, STR II radial kit, WARC resonators, & TBR-160 coils. HF5B Compact Beam.

LPHA DELTA

DX-A....\$46.95 DX-DD...64.95 DX-KT...\$27.50 Switches & Transi-traps in stock! DX-CC...\$79.95

IUSTLER:

6BTV.....\$134.95 5BTV.....124.95 G6-144B.....86.95 G7-144....\$119.95 G7-220.....114.95 Complete mobile systems. CALL!

AOSLEY: Specials on TA-33, TA-34, CL-33, Pro-67!

ROTORS

TELEX/hy-gain

HDR-300 T2X HAM IV CD 45 II

YAESU

G400/400RC G600RC KR2000RC G5400B

ALLIANCE

HD-73

U-110

ROHN

Self-supporting: Rated (ft²): HDBX=18; HBX=10; BX=6 Galvanized steel with base and rotor plate. Todays best tower buy! Freight additional but you save

with our volume shipper's discount! HBX40.....\$249.95 HDBX40.....\$315.00 HDBX48.....\$424.00 HBX48.....\$339.00 HBX56.....\$435.00 BX64.....\$469.00

Guved tower sections: Complete packages & components Sections:25G..\$59.00 45G..\$139.00 55G..\$179.00

Call us for all your ROHN requirements!

Fold-over towers:

FK2548.....\$1125.00 FK4544.....\$1485.00 FK2558.....\$1195.00 FK4554.....\$1595.00 FK4564.....\$1695.00 FK4554.....\$1595.00 Prices 10% higher in western states.

Tower Hardware:

Guywire: 3/16EHS / 1/4EHS	\$0.15/0.18
CCM Cable Clamps: 3/16 / 1/4	
Turnbuckles: 3/8"E&E & E&J	\$6.95/7.95
1/2"E&E & E&J	\$12.95/13.95
Preformed "Big Grips" 3/16&1/4	\$2.49/2.99
Guy Insulators: 500D / 502	\$1.69/2.99

Phillystran Guy Systems:

HPTG-2100 / -4000 / -6700 Cable \$0.30 / 0.50 / 0.70 /ft. Cable ends and potting compound in stock.

WIRE & CABLE BELDEN COAX:

9913 Low loss\$0.47/ft.	RG-8X(9258)\$0.22/fi
RG-213/U(8267)0.48	RG-11A/U(8261)0.43
RG-8/U(8237)0.38	RG-58A/U(8259)0.17
RG-8/U(8214)0.42	RG-50/U(8241)0.18
RG-214/U(8268).	\$2.30/ft

COPPERWELD ANTENNA WIRE:

Solid: 12 ga...0.12; 14 ga...0.09; Stranded 14 ga...0.10/ft. ROTOR CABLE:

Std.(6-22, 2-18)...\$0.21 Hvy Dty(6-18,2-16)...\$0.38/ft.

We stock Andrew Heliax & Connectors. Full line of Amphenol connectors.

YAESU



736R VHF-UHF TRANSCEIVER

The new standard in VHF-UHF performance. Call us for all YAESU equipment: HF TRANSCEIVERS MOBILE UNITS HANDHELDS **AMPLIFIERS**

YES! WE STOCK ACCESSORIES.

TEN-TEC



MODEL 561 CORSAIR II OTHER TEN-TEC PRODUCTS:

Model 585 Paragon Model 425 Titan Linear Amplifier Model 229B Antenna Tuner

Mobile Antennas! Metal Project Boxes.

AMPLIFIERS & TUNERS MIRAGE

AMERITRON



NYE -VIKING MB-V-A

rf concepts

AMP SUPPLY



MFJ 989C

ASTRON SUPPLIES

RS-4A\$ 39.95	RS-7A\$ 49.95	RS-12A\$ 69.95
RS-20A 88.95	RS-35A139.95	
RS-20M109.95	RS-35M159.95	RS-50M219.95
VS-20M124.95	VS-35M174.95	VS-50M232.95

NEW!

RFE is now stocking **IIX** Equipment

ALINCO-AMERITRON-AMP SUPPLY-ANTENNA SPECIALISTS-ASTATIC-BENCHER-B&W-CREATE-DAIWA KANTRONICS-LARSEN-MFJ-MOSLEY-PALOMAR-SANTEC-SHURE-TONNA-WELZ-AND MORE

MasterCard VISA

Personal checks verified with TELECHECK

Returns require prior authorization and are subject to 15% restocking fee Prices subject to change

without notice.

Minnesota redidents add 6% sales tax.

Shipping additional except as noted.

1-800-322-2482

(Orders only please)

SHIPPING INFO., TECHNICAL, MN, & DX 218-765-3254

TELEX: 4933032 RFE UI

FAX: 218-765-3308

rf enterprises HCR Box 43 Merrifield, MN 56465

(Located at Jcn. Co. 3 & 19)

CIRCLE 135 ON READER SERVICE CARD

BARTER 'N' BUY

QSLs TO ORDER. Variety of styles, colors, card stock. W4BPD QSLs, PO Drawer DX, Cordova SC 29039.

BNB260

THE DX'ERS MAGAZINE Up-to-date. informative, interesting. Compiled and edited by Gus Browning W4BPD, DX-CC Honor Roll Certificate 2-4. Send for free sample and subscription information today. PO Drawer DX, Cordova SC 29039. BNB261

QSL CARDS- Look good with top quality printing. Choose standard designs or fully customized cards. Better cards mean more returns to you. Free brochure, samples. Stamps appreciated. Chester QSLs, Dept A, 310 Commercial, Emporia KS 66801. BNB434

COMMODORE and AMIGA CHIPS. Direct distributor, guaranteed fresh. (E.g., 6510-\$12.55, 6526-\$13.50, 6567-\$19.95, 6581-\$\$14.85, 82S100/PLA-\$15.75, 901 ROM Series-\$12.50)...COMMODORE RE-PAIRS. Low cost, fast turnaround, C64-\$49.95 + UPS ... "THE COM-MODORE DIAGNOSTICIAN." An invaluable double-sided laminated guide for fixing your C64/1541 drive. It diagnoses 72 variables and tells you what chips are faulty, \$7.95... VISA/MC... Kasara Microsystems (Division of QEP), Route 9W/Kay Fries Drive, Stony Point NY 10980. Call toll free 1-800-248-2983 or 914-942-2252. BNB529

SUPERFAST MORSE CODE SU-PEREASY. Subliminal cassette. \$10. LEARN MORSE CODE IN 1 HOUR. Amazing new supereasy technique. \$10. Both \$17. Moneyback guarantee. Free catalog: SASE. Bahr, Dept 73-4 2535 Marietta, Palmbay FL 32905. BNB531

SB-220 OWNERS: 17 detailed mods which include 160-6 meter operation, QSK, +enhanced p.s. 50% rebate for new mods submitted! 9 pages of 3-500Z tech info. \$11 postpaid-Info SASE. BOB KOZLAREK WA2SQQ, 69

Memorial Place, Elmwood Park NJ 07407. BNB581

ELECTRONIC KITS & ASSEMBLIES. For our latest catalog, send SASE (45c) to: A&A Engineering, 2521 W. LaPalma, #K, Anaheim CA 92801. BNB624

COMMUNICATIONS BATTERIES: CLONE-PACKS! Ready-for-use. ICOM: BP5 \$44.95, BP-3S 2X cap. BP3 "Wall chargeable" \$43.95, BP-7S 2X BP7 (5W Only) or BP-8S (BP8+50%) (Base chg-only) \$67.95. YAESU: FNB2 \$22.95, FNB10S (10+60%) \$49.95. SANTEC: 142 \$23.95. * Repair Inserts * ICOM: BP2 \$18.95, BP3 \$16.95, BP5 \$24.95, BP7/ BP8 \$29.95. KENWOOD: PB21 \$13.95, PB24 \$21.95, PB25/26 \$25.95. YAESU: FNB4/4A \$33.95. TEMPO: \$1,2,4,5,15/450 \$23.95. AZDEN: 300 \$21.95. * E.P. Porta-Pac & Chgr 12V/ 5Ahr \$44.95 * Rebuilding * Send pack—free estimate. * Antennas * Ducks/BNC \$8.95, 2MTR 5/8-Tel/BNC \$18.95. SASE—Catalog. PA +6%. \$3 Shipping/order. Visa-M/C +\$2. (814) 623-7000. CUNARD ASSOCIATES, Dept. 7, R.D. 6 Box 104, Bedford PA 15522. BNB628

ROSS' \$\$\$\$ NEW April SPECIALS: KENWOOD TL-922A \$1395.90, TM-221A \$387.90, TM-721A \$617.90, TS-140S \$789.90, TW-4100A \$464.90. DENTRON GLA-1000C \$389.90. ICOM 2KL \$1689.90, 725 \$819.90, IC-3200A \$469.90, 4AT \$269.90, AMP SUPPLY AL-80A \$889.90, AL-84 \$459.90, LA-1000NT \$619.90, LK-450 \$849.90, LK-550NTC \$2059.90, LK-800NTX \$3150.00. TEN-TEC 425E \$2459.90, MAGUS MA-1000B \$819.90. YAESU FL-7000 \$1724.00. ALL L.T.O. (Limited Time Offer) LOOK-ING FOR SOMETHING NOT LIST-ED?? CALL OR WRITE. Over 8780 ham-related items in stock for immediate shipment. Mention ad. Prices cash, F.O.B. PRESTON. WE CLOSE AT 2:00 P.M. MONDAYS & ALL DAY SAT-URDAY, ROSS DISTRIBUTING COM-PANY, 78 SOUTH STATE, (P.O. Box 234H), PRESTON ID 83263. 208-852-0830. BNB654

Barter 'N' Buy advertising must pertain to ham radio products or services. ☐ Individual (noncommercial)...... 50¢ per word Commercial \$1.50 per word Prepayment required. Count only the words in the text. Your address is free. 73 cannot verify advertising claims and cannot be held responsible for claims made by the advertiser. Liability will be limited to making any necessary corrections in the next available issue. Please print clearly or type (double-spaced).

No discounts or commissions are available. Copy must be received in Peterborough by the first of the second month preceding the cover date. Make checks payable to 73 Magazine and send to: Rebecca L. Niemela, Barter 'N' Buy, 73 Magazine, WGE Center, Peterborough NH 03458.

WRITTEN EXAMS SUPEREASY. Memory aids from psychologist/engineer cut studytime 50%. Novice, Tech, Gen: \$7 each. Advanced, Extra: \$12 each. Moneyback guarantee. Bahr, Dept 73-4, 2535 Marietta, Palmbay FL 32905. BNB691

ROSS \$\$\$\$ USED April SPECIALS: KENWOOD TR-9500 \$399.90, TS-530S \$619.90, TH-31BT \$189.90, TM-401A/TU-3 \$279.90, ATLAS 215X \$269.90, 220-CS \$129.90. ICOM 701-PS \$109.90, IC-27H \$299.90, RP-3010/WCABINET \$949.90, RC-11 \$46.90, YAESU FT-726R/W21 MHz MOG. \$695.90, FP-707 \$109.90, TEN TEC 251-M \$89.90, 252MO \$99.90, 255 \$129.90. LOOKING FOR SOME-THING NOT LISTED?? CALL OR WRITE, WE HAVE OVER 315 USED ITEMS in stock. MENTION AD. PRICES CASH, FOB PRESTON. WE CLOSE AT 2:00 P.M. MONDAYS & ALL DAY SATURDAY. ROSS DIS-TRIBUTING COMPANY, 78 SOUTH STATE, P.O. BOX 234H, PRESTON ID 83263; 208-852-0830. BNB709

\$50 PACKET DIGICOM > 64-software based PACKET system for Commodore 64. Software is public domain and requires a modem for the C-64 which is provided by our kit. Board plugs directly into cassette port or remote mounted via cable, both connectors included. Watchdog timer, reed relay PTT and PTT inversion options included. Power derived from computer. Uses 7910 chip - no alignment required. Switch allows HF or VHF operation. Order KIT#154 for \$49.95 or ASSEMBLY#154 for \$79.95, both include FREE DISC. Add \$2.50 S&H per order. A & A Engineering, 2521 W. La Palma, #K, Anaheim CA 92801; 714-952-2114. MC or VISA accept-BNB732

\$\$\$\$\$ SUPER SAVINGS \$\$\$\$\$ on electronic parts, components, supplies, and computer accessories. Free 40-page catalog for Self Addressed & Stamped Envelope. Get on our mailing list. BCD ELECTRO, P.O. Box 830119, Richardson TX 75083 or call 214-343-1770. BNB749

HAM RADIO REPAIR, all makes, models. Experienced reliable service Robert Hall Electronics, Box 280363, San Francisco, CA 94128-0363; 408-729-8200. BNB751

WANTED: Ham Equipment and other property. The Radio Club of Junior High School 22 NYC, Inc., is a nonprofit organization, granted 501(C)(3) status by the IRS, incorporated with the goal of using the theme of ham radio to further and enhance the education of young people nationwide. Your property donation or financial support would be greatly appreciated and acknowledged with a receipt for your tax-deductible contribution. In Dayton meet the Crew from 22 and relax at our flea market table, check in on 144.30 simplex. Please write us at: PO Box 1052, New York, NY 10002, or call our round-the-clock hotline: (516) 674-4072. Thank you! BNB762

COMPUTER CODE COURSE. Apple II +/c/e/GS. C-64/128. 37 Modes, Graphics, 1-100 WPM, menus, pro-

portional spacing, variable frequency, more (\$29.95). With wordprocessor (\$39.95). Manual (\$10). Check/MO. LARESCO, POB 2018-ST, Calumet City IL 60409. 1-312-891-3279.

BNB764

INDIVIDUAL PHOTOFACT FOLD-ERS. #10 to #1400, \$4.00. #1401 up, \$6.00. Sam's books, \$7.00. Postpaid. Allen Loeb, 414 Chestnut Lane, East Meadow NY 11554. BNB766

VHF TO MICROWAVE: GaAsFETs, MMICs, transistors, etc. SASE; WA31AC, 7148 Montague St., Philadelphia PA 19135. BNB771

HAMLOG COMPUTER PROGRAM Full features. 17 modules. Auto-logs, 7-band WAS/DXCC. Apple \$19.95. IBM, CP/M, KAYPRO, TANDY, CR8 \$24.95. 73-KA1AWH, PB 2015, Peabody MA 01960. **BNB775**

WANTED: Sunair GCU-910A or GCU-935 Antenna Coupler. Ray Dunham, 1030 Hillside Ave., Pacific Grove CA 93950. **BNB790**

ELECTRON TUBES: All types & sizes. Transmitting Receiving, Microwave...Large inventory = same day shipping. Ask about our 3-500Z special. Daily Electronics, PO Box 5029 Compton, CA 90224, 800-346-6667. BNB792

R-390A RECEIVER PARTS: Info SASE. CPRC-26 military Manpack Radio, 6 meter FM, with antenna, crystal, handset: \$22.50, \$42.50/pair. CPRC-26 Radio only: \$9.50. Add \$4.50/piece shipping, \$9 maximum. Baytronics. Box 591, Sandusky OH 44870.

BNB798

QSLs & RUBBER STAMPS-TOP QUALITY States. World Maps. USA. Key. Shuttle. Globe QSLs. Report Form Rubber Stamps. More! Samples, \$1.00. [Refundable with Order.] Ebbert Graphics D-7, Box 70, Westerville OH 43081. BNB807

QUALITY QSL CARDS, RUBBER STAMPS, Envelopes and printed letterhead. Send 45c postage or SASE for samples. Large selection at attractive prices. Sandollar Press, P.O. Box 30726, Santa Barbara, CA 93130.

BNB812

SLEP SPECIALS: TEN-TEC, NEW BOXED 1989 PRODUCTION MOD-ELS, FACTORY BOXED, USA MADE 561 CORSAIR II, 562 OMNI V, 585 PARAGON TRANSCEIVERS, 425 TI-TAN 1.5KW LINEAR AMPLIFIER. HERCULES II, 1KW SOLID-STATE LINEAR AMPLIFIER, 238 ANTENNA TUNER 2KW, 2510B SATELLITE STA-TION, 2410 100 WATT 430-450 AM-PLIFIER, MOBILE HF ANTENNAS. KEYERS AND ACCESSORIES ALL MODELS, TAKE CLEAN HAM GEAR, MILITARY, OR LATE COMMERCIAL TEST EQUIPMENT IN TRADE, VISA/ MC OR CHECK, FOR BEST DEAL WRITE OR PHONE BILL SLEP, 704-524-7519, SLEP ELECTRONICS COMPANY, HIGHWAY 441, OTTO NC 28763. BNB816

BARRY ELECTRONICS sells two-way Radio for GVT, Business, Security, etc. MOTOROLA, ICOM, YAESU, UNIDEN, REGENCY, KING, ETC. Best prices. Open 7 days. Full service, lab on premises. We ship Worldwide. Write or call (212) 925–7000, BARRY ELECTRONICS, 512 Broadway, New York NY 10012. FAX (212) 925–7001.

BNB832

XV223-49 FM TRANSVERTER KIT, includes case, \$89ppd. XT-80 5w/80m CW Transmitter Kit, \$29ppd. LAKETEK ELECTRONICS, P.O. Box 2496-ST, Sandusky OH 44870.

BNB834

MAGAZINES WANTED: "Microwave Systems News" (MSN), "RF Design," "PCIM (Power Conversion & Intelligent Motion)," and "QEX" (1980-present). Call collect 519-742-4594 (Ontario) after 6 PM Eastern time.

BNB841

RADIO SHACK DEALER Lowest prices nationwide on all RS equipment. Special New HTX 100 10M Transceiver, Reg. \$259.95, Sale \$254. No tax out of Florida. Special-Pro-2004 Scanner, Reg. \$419.95, Sale \$399.95. PRO-34, Reg. \$329.95, Sale \$299.95. DX 440 Digital SW, Reg. \$199, Sale \$189.95. Save big on power supplies in all sizes. Also antennas and accessories. Order toll free 1-800-848-3004, or (407) 286-3041 for other information. Cotronics Inc., Radio Shack Dealer, 2200 S.E. Federal Highway, Stuart FL 34994. **BNB842**

AMIGA AUTHORIZED DEALER Lowest prices nationwide. Call for specials on the Amiga A-500. Save big on all Amiga prices. Cotronics Inc., Amiga Authorized Dealer, 2200 S.E. Federal Highway, Stuart FL 34994. Order toll free 1-800-848-3004. BNB843

HOME-BREW PROJECTS Lists for SASE. WB2EUF, Box 708, East Hampton NY 11937. BNB845

N.Y.C. supplier of "Atlas" radios shipped me a DD 6 Digital display. Doesn't work. If it's yours and you can prove it, call Don 203–274–8625 after 6 PM. BNB846

UNIQUE WAY TO LEARN OR UP-GRADE: "CODE CRUNCHER," comfortable, computer-based learning aid that works! Modifiable, adjustable in 60 increments from 2 to 20 + WPM. Code from keyboard, ASCII file or random generator. BASIC code only (requires 13KB) with instructions, \$8. IBM-format disk, instructions, source code, \$12. More info? SASE. D.S. Yetman, 10 High St., Merrimac MA 01860.

BNB855

DIGITAL AUTOMATIC DISPLAYS.
Any Radio. Be specific. GRAND SYSTEMS, Dept. A, PO Box 3377, Blaine WA 98230.

BNB856

COMMODORE-128 PROGRAM available to track the Amateur Satellites. Uses KEPLERIAN data supplied by NASA free. Tracks up to 8 satellites simultaneously. Program also supports printing schedules and predictions for Satellites. Use it to track MIR and talk to the Cosmonauts. SATRAK128, \$26.50 includes shipping. Other information on this or other programs for the C128, requires a business size SASE. Reid Bristor WA4UPD, PO Box 0773, Melbourne FL 32936-0773.

BNB857

HAM GOSPEL TRACTS Free, SASE. N3FTT, 5133 Gramercy Dr., Clifton Hts. PA 19018. BNB858

100 QSL CARDS \$8! Shipped postpaid. Free samples. Shell Printing, KD9KW, PO Box 50A, Rockton IL 61072. BNB859

MORSE CODE—LEARN THE EASY WAY with our subliminal tapes. 2 tapes, \$19.95. Send Money Order or Check to R. Koestek/W2EKY, PO Box 15, Stockholm NJ 07460. BNB861

WANTED: Copy of AMTOR PROM chips for Microlog ATR-6800. Company no longer supports this equipment. Will pay reasonable price. P. Malloy, PO Box 155, Limestone ME 04750.

BNB862

C64 SOFTWARE. Schematic & PC Board Fonts, Electronic Programs & Dictionary. For C64 or C128 with Geos.™ Send \$19.95 or write: Thomas Software, 1375 Beaseley Rd., Jackson MS 39206. BNB863

HOSSTRADERS flea market returns to Deerfield NH June 3. SASE for info. WA1IVB, RFD Box 57, West Baldwin ME 04091. BNB864

THE NATIONAL HAM SHOPPER. A bi-monthly buy, sell, trade publication (starting in April). Adds are quickly answered and published for fast results. \$12/per year. \$22.00/per 2 year subscription rate. Ad rates 0.30/word individuals; 0.90/word commercial. Send to PO Box 10738, Elmwood CT 06110. BNB865

ANTENNA PARTS CATALOG, LOW-EST COSTS: Dipole/Quad/Ground Radial WIRE, insulators, FLEXWEAVE #14-168 strand, center feeds, OPEN WIRE FEED LINE, coax, remote coax switches, relays. Catalog: \$2.00. Davis RF, PO Box 230-S, Carlisle MA 01741. (508) 369-1738. BNB866

NICADS QUICK CHARGE "AA" 500 mAh. 10 for \$12.00 plus \$1.85 shipping; "AAA" 4 for \$5.50, US made silver teflon PL259, 10 for \$15.00 plus \$1.85 shipping. Raymond Richard, 5113 Town Ridge, Middletown CT 06457.

COMMODORE VIC-20 COMPUTER mint condition—\$49. Postpaid, R. Christie, 215-28 Spencer Ave., Queens Village NY 11427. BNB868

HANDICAPPED NOVICE needs HF equipment donated—anything, please. KA3OVE, (412) 531-7443 anytime.

BNB869

THE 11TH ANNUAL TSRAC WHEEL-ING HAMFEST/COMPUTER FAIR, Sunday, May 21, Wheeling Park, 8 AM to 3 PM. WV's largest hamfest. Dealers welcome, under roof. Free flea market, admission only. Family Hamfest: WOMEN FREE, Children 14 under free. Admission \$3.00 in advance—\$4.00 at door. Contact: TSRAC, Box 240, RD 1, Adena OH 43901. (614) 546–3930.

PERSONALIZE YOUR SHACK! Engraved plastic name tags, station callsigns, and desk plates. Most colors available. 2001 Washington Ave., Sanford FL 32771. BNB871

ton, \$800. AEA PK 232, New with instructions, \$200. D. DuVal; 11 Virginia Place; Larchmont NY 10538. (914) 833-0008. BNB872

ROCKY MOUNTAIN AMATEUR/ SHORTWAVE SPECIALIST. New Specials "While Stocks Last." Yaesu FT-4700 RH dual band \$729, FRG 8800 \$599, FT-757 GXII \$919, FT-411 2M \$337. TEN-TEC Paragon \$1819. Prices cash, F.O.B. Englewood CO. (Mention ad.) Allied Appliance & Radio, 4253 So. Broadway, Englewood Co 80110. (303) 761-7305. BNB873

Number 39 on your Feedback card

HAM HELP

Your Bulletin Board

We are happy to provide Ham Help listings free on a space available basis. To make our job easier and to ensure that your listing is correct, please type or print your request clearly, double spaced, on a full (8½" x 11") sheet of paper. Use upper- and lower-case letters where appropriate. Also, print numbers carefully—a 1, for example, can be misread as the letters I or i, or even the number 7. Thank you for your cooperation.

Has anyone transistorized Heathkit's HG 10B VFO? Tubes: 6CH8 cathode follower oscillator, OB2 voltage regulator. Any modifications on the HR10B receiver or DX60 Transmitter would also be appreciated.

K. Neal

HCR 62-222 Flippin AR 72634

I need operation or service manuals for a linear amplifier, type CL-11, from Communications Associates, Inc., and for a frequency counter, Model 1500A, from Monsanto. I will pay for use and copying costs. Does anyone have current addresses for these companies?

> Mike Adams N4EVS 6333 Hwy. 2321, Deer Point Panama City FL 32404

Does anyone have a schematic or information on the serial RS232 board (RS PN. 26-1145) used in the TRS-80 Model I? I need this board so that I can get on RTTY.

Dan R. Johnson KG4MD U.S. Naval Hospital Box 36 FBPO Norfolk VA 23593

Need Manual and/or schematic for the Lafayette HA-600A receiver. Will pay costs.

> John Stryker N2IKX RD #4, Box 219 Hammonton NJ 08037

I need a schematic, parts list, or information on a Klitzing UHF linear amplifier, Model 70CM10W60A. I will gladly pay postage and copying costs. Thank you.

Allen Fugelseth WB6RWU 4230 Trotter St. Capitola CA 95010

Want commercially made printed circuit board for the "CMOS SUPER KEYER" as described in the 1988 ARRL Handbook section 29-3. also want service manual for U.S. Army "Terminal Telegraph 1H-5/TG."

Lionel L. Sharp VK4NS 19 Kelso St. Chermside, Brisbane Queensland Australia

We are a middle school of 1100 students, with over a hundred students interested in starting up a ham club. This club will be worked into a class in the Fall '89 semester. We are looking for any type of amateur radio equipment and publications. We are also looking for amateur radio software to run on an IBM PC.

Craig Hardy KB5EFG
Donny Bickham Middle School
6470 Old Mooringsport Rd.
Shreveport LA 71107

QTH-DX

QTH Antarctica

Leon Fletcher N6HYK 274 Webster Drive Ben Lomond CA 95005

Brent Jones KB1UK, who for most of this year is operating as KC4AAA from the United States' Amundsen-Scott South Pole Station, spends nearly all his time inside a geodesic dome 164 feet wide, 53 feet high.

"In this protective dome," he told me during a rag-chew on 15 meters, "the temperature stays around minus 35 degrees Fahrenheit." Jones considers that frigid indoor clime "comfortable." Outside the dome, temperatures average minus 76 in the deep winter of July, and get as low as minus 117. The warmest day ever was only 3.1 degrees F.

The dome covers three modular buildings. One houses the galley, dining hall, and some recreational facilities. Another structure contains most of the berthing. The third, the "Science Building," contains the laboratories in which scientists research such fields as glaciology, geophysics, meteorology, and upper atmosphere physics.

Outside the dome, a quartermile away, are Quonset-type buildings, covered with canvaslike material, which provide living quarters for the additional scientists who come during the summer.

But during the winter—between mid-February and early November—the station is completely isolated. Not even mail gets in or out. That isolation is eased greatly through hamming. Phone patches to stateside relatives and friends are one of the highlights of life in Antarctica. And in the United States, numerous hams are on the air—some regularly, some occasionally—to handle the patches, usually around 14,240 to 14,250 kHz, at about 0300 UTC.

Land of Extremes

It's understandable why hamming would be popular here in this harsh, desolate land. A spokesman for the National Science Foundation, Walter Seelig, says that, of all the continents, Antarctica is "The coldest, windiest, highest, and driest."

The statistics behind those claims are startling.

- Coldest: Antarctica holds the alltime world record for cold—minus 126.9 degrees F, recorded in Vostok on August 24, 1960. Antarctica averages 20 degrees F colder than the Arctic.
- Windiest: the strongest winds in the world—up to 200 miles an hour—blow through Antarctica's Cape Denison, nicknamed "Home of the Blizzard."
- Highest: Antarctica is more than four times higher than any other continent. Its average altitude is about 14,000 feet, including an 8,000-foot cover of ice and snow.
 Driest: it rarely rains in Antarctica. Even the snow, when melted, totals only about 10 to 20 inches of water a year in the wettest areas, along the coasts. Scientists estimate the average amount of precipitation over the entire continent

One Country, Many Prefixes

year.

to be only two to four inches per

Hamming from Antarctica, according to the ARRL's latest "DXCC Countries List," can come from at least 14 different prefixes. The named prefixes are:

ATØ (India)	VP8 (Britain)
CE9 (Chile)	Y8 (Indonesia)
DPØ (Germany)	ZL5 (New Zealand)
FT8Y (France)	ZS1 (South Africa)
KC4 (USA)	ZXØ (Brazil)
LU (Argentina)	3Y (Norway)
OR4(Belgium)	4K1 (USSR)
VKØ (Australia)	8J1 (Indonesia)

Despite the array of prefixes, all of Antarctica counts—under AR-RL rules—as just one DX country. Yet claims to territorial sovereignty in Antarctica, according to a U.S. Department of State publica-

tion, have been made by seven countries: Argentina, Australia, Chile, France, New Zealand, Norway, and the United Kingdom.

History, Geography, Flora, and Fauna

Exploration of Antarctica began about A.D. 650, according to "credible legends among Polynesians," as historian William Bixby puts it. That's when islanders in a large ocean-going canoe became the first humans to sight the ice of this strange continent.

In 1772–1775, English explorer James Cook was the first to sail completely around Antarctica, but he never saw the landmass itself. bryophytes, and algae—rarely grows to over two inches high. But there are almost 400 species of mosses, and about 200 species of freshwater algae.

Animal life is somewhat more abundant. There are 17 species of penguins, including three found nowhere else: the Adelie penguin, the most common of all birds in the Antarctic; the Chinstrap, the smallest penguin; and the Emperor, the largest, growing to about 38 inches tall and weighing up to 80 pounds. Other species of birds include gulls, terns, and albatrosses. Seals used to be plentiful in the waters off Antarctica, but by the 1850s, commercial hunters

"Antarctica is the coldest, windiest, highest, and driest (continent)."

The first sighting didn't happen until nearly 50 years later, on January 30, 1820, when British naval officer Edward Bransfield explored the area.

Ninety-one years after that, the ultimate was attained. On December 14, 1911, a Norwegian expedition led by Roald Amundsen was the first to stand at the South Pole. But it was only 31 years ago, on March 2, 1958, that the first crossing of the continent was completed by British explorers led by Vivian Fuchs.

Antarctica is almost circular and covers 5.4 million square miles, about the size of the continental United States and Mexico. It contains nearly ten percent of all land in the world. Its 18,648-mile coastline is more than 50 percent longer than that of the United States.

Because temperatures rarely get above freezing, the continent is virtually lifeless. It has no forests, brushes, or grasslands. The vegetation—mostly lichens, had killed all of the continent's furbearing seals.

Whales still abound in Antarctic seas, despite mass killings by the whaling industry. The largest animal known to have existed in the world was a giant blue whale caught off Antarctica: it was 124 feet long and estimated to weigh about a ton a foot.


The natural resources of Antarctica are considered to be the most worthless of all the continents. There are traces of nickel, copper, iron, gold, and other minerals, but not enough of any of them has been found to make mining worthwhile.

The Future

Nevertheless, research continues. All activities must be "exclusively for peaceful purposes," according to the Antarctic Treaty of 1959, signed by 12 nations and later endorsed by 26 additional countries. Military bases, fortifications, nuclear explosions, and disposal of radioactive waste are specifically forbidden.


The latest published report says that Antarctica has 52 year-round scientific outposts, representing 14 countries. The United States maintains four year-round research centers: McMurdo, the largest; Siple, the smallest; Palmer; and the South Pole station.

Presumably, all the staffers at all those stations would agree with James Cook, that first Antarctic explorer, who described the area as "Lands doomed by nature to perpetual frigidness...whose horrible and savage aspect I have not words to describe."





VIDEO I.D. BOARD



- Custom Graphics with your Call Sign
- ·4 Screens (2 Hi-res/2 color bar)
- •12 VDC Operation
- Instant Video ID
- ·Video Relay for switching in Live Camera Video
- ·Built-in Automatic Sequencer-Timer (steps through all four screens)

VDG-1 with pre-programmed calls: \$89

Call or write for catalog of available graphics

ELKTRONICS

12536 T.R. 77 · Findlay, OH 45840 (419) 422-8206

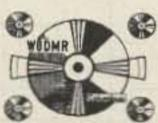












CIRCLE 8 ON READER SERVICE CARD

Measure Up With Coaxial Dynamics Model

83000A RF Peak Reading Wattmeter

Take a PEAK with Coaxial Dynamics "NEW" Model 83000A, designed to measure both FWD/RFL power in CW

and FM systems simply and quickly. Then with a "FLIP" of a switch, measure "PEAK POWER" in most AM, SSB or pulse systems. Our Model 83000A features a complete selection of plug-in-elements plus a 2 year warranty. This makes the Model 83000A an investment worth looking at. So go ahead, take a

"PEAK", you'll like "WATT" you see! Contact us for your nearest authorized Coaxial Dynamics representative or distributor in our world-wide sales network.



COAXIAL DYNAMICS, INC.

15210 Industrial Parkway Cleveland, Ohio 44135 216-267-2233 1-800-COAXIAL Telex 98-0630

Service and Dependability ... a Part of Every Product See us at Dayton, Booths 401-402

CIRCLE 186 ON READER SERVICE CARD

PLUG INTO PACKET!

Simple and Easy.

Here's the easiest packet radio yet, you don't even have to buy a TNC to join the digital revolution. Just let your PC do the work. Plug a PC Packet Adapter into any expansion slot and get on the air in minutes, just like an expert. And you'll still be able to use the PC for other work! The complete VHF system is only \$139.95!

Sophisticated, Too.

When you've mastered the basics, use the PC*Packet Adapter for simultaneous dual-band HF/ VHF, multiconnect, BBS, TCP/ IP, DXer's PacketCluster, 2400 baud (and higher). Even use the Developer's Package to write your own packet application.

Software Included.

Unlike others, DRSI includes all the software you need. The THS terminal package has split screen, file save/send, binary file transfer, print, scroll, review and more.

2400 BAUD

Many areas are upgrading their packet nets to this higher speed. DRSI's M-24 modem for 2400 baud connects simply with no modifications to your rig and lets you operate both 1200 and 2400 simultaneously with your present radio. Step up to this new speed for just \$79.95, today!

> Call or Write for complete **Product Catalog**



Clearwater, FL 34625

ORDERS: 1-800-999-0204

PROPAGATION

by Jim Gray W1XU

Jim Gray W1XU 210 Chateau Circle Payson AZ 85541

Good DX Activity

April will be nearly as good as March with respect to HF propagation. All the HF bands will be very active during the day, and most will continue to provide good DX until long after dark—including 10 meters! Six meters will close around or shortly after dark, but you can expect superb 6 meter DX on many days of the month.

Solar flux will be high during most days, but the penalty for an increasingly active sun will be frequent flares and major solar events, all of which adversely affect the earth's magnetic field. This means that, although the solar flux will greatly enhance the ionosphere, an active magnetic field surrounding earth will prevent many DX contacts to those areas where you most want them. However, the north-south paths will be open and transequatorial propagation will be good on those days when east-west and over-the-pole propagation won't be available on bands above 40 meters.

Ionospheric Disturbances

The biggest problem we will have to face is some very disturbed ionospheric and possibly geophysical upsets (storms, volcanism, and earthquakes) during the first week of the month. The earth's magnetic field will possibly reach storm levels that week, notably from the 1st through the 7th, and most days the magnetic field will be unsettled-to-active, at the very least.

Typical of unsettled-to-active

magnetic field conditions, propagation will be "spotty" on all bands. There will be frequent "echo" signals on bands above 30 meters and "blackouts" on some bands on a couple of days due to solar flares. This is not to imply that all of these conditions will occur each day, but it does mean that you can expect any one, or a combination of these conditions, during this period.

Excessive Ionization

Readers should note that the ionosphere can become too ionized. This causes signal absorption on the lower bands (80, 40, 30) during the day, and these bands won't even begin to sound good until after dark or late afternoon at the earliest. It seems that you can't have everything all at the same time when it comes to good DX "conditions." For best results on 160–30 meters, try early mornings and early evenings.

Note that, when making forecasts at least three months in advance of the time we're considering, it isn't possible to tie any single event to a particular day. The best we can do is to indicate a period within a week that is likely to exhibit the phenomena indicated on the chart.

The rest of the month is likely to be very good, with the exception of a day or two on either side of the 21st, when conditions will be only fair, and possibly poor for one day.

Looking Back (or Ahead?)

It's always interesting to look at the predictions made several months ago. As I write this column, it's mid-January, and I have the opportunity to evaluate my predictions to see how Janu-

APRIL SUN MON TUE WED THU FRI SAT 2 3 5 6 F-P F-P F-P P-F P 9 10 12 14 15 13 F-P P P-F F-G G G-F 17 16 18 19 20 21 G-F G F-P F-G F F-G G 25 27 28 23 24 26 29 G-F G G G G ary followed the forecast. One thing is immediately apparent: The propagation is even better than I had expected. I mentioned that solar flux values would be holding well above 150. I didn't expect them to be well above 250! On a couple of days we had values above 290!

Otherwise, so far the forecast is bearing up pretty well under the load of facts. Last week (between the 9th and the 16th) conditions did exhibit very high "A" index values (A = 27 on one or two days) as predicted, and there were very unsettled-to-active magnetic field conditions.

The VHF/UHF contest is in full swing this weekend as I write, and, also as predicted, there have been some good openings.

Looking back over the month's predictions, I find that some were remarkably and even exactly "on target," while a few missed entirely. All in all, it is 80% accurate, which, given the present state of our knowledge, is about the best we can hope for.

Meanwhile, have fun, and, as always, keep that radio tuned to WWV at 18 minutes after each hour to keep up with propagation and solar-geophysical events. See you next month. Good DX! 73

EASTERN UNITED STATES TO:

GMT:	00	02	04	06	06	10	12	14	16	18	20	22
ALASKA	15	20	-	=	-	-	_	20	-	-	-	-
ARGENTINA	15	20	20	20	40	-	-	-	15	10	10	10
AUSTRALIA	15	20	20	20	20	_	40	20	-	-	-	15
CANAL ZONE	20	20	20	20	40	NIT.	-	15	15	10	10	10
ENGLAND	-	40	80	40	-		20	15	15	10	15	20
HAWAII	15	15	20	20	40	40	40	20	20	-	-	10
INDIA	-	100	10-	-	-	-	-	-	-	-	_	_
JAPAN	15	20	-	-	-	-	-	20	7	-	-	-
MEXICO	20	20	20	20	40	-	-	15	15	10	10	10
PHILIPPINES	275	-	П	.50	-	=	+:	20	-	-	-	-
PUERTO RICO	20	20	20	20	40	-	-	15	15	10	10	10
SOUTH AFRICA	20	-	40		-	=	40	=	-	10	15	20
U. S. S. R.	-	40	-	*	_	-41	-	20	15	20	-	-
WEST COAST	15	20	20	49/80	80	- 11	-	_	-	15	10	10

CENTRAL UNITED STATES TO: ALASKA 15 20 20 20 - - 40 40 20 - - - 40 40 20 - - - 10 10

15 15 15 15 20 20 20 AUSTRALIA 20 40 40 40 15 10 10 10 10 10 CANAL ZONE 40 40 20 15 15 20 ENGLAND 20 20 20 15 10 15 20 40 40 HAWAII 10 20 20 INDIA 29/40/20 JAPAN 20 15 20 20 40 20 10 40 40 15 10 10 10 MEXICO 10 40 15/20 20 20 PHILIPPINES 15

WESTERN UNITED STATES TO

40

40

15

40

15

15

10

15

10 10

15 15

20

10

20

10

20

PUERTO RICO

SOUTH AFRICA

U. S. S. R.

	-				-	$\overline{}$	$\overline{}$			$\overline{}$	$\overline{}$	_
ALASKA	10	15	20	20	20	20	40	4()	-	-	-	15
ARGENTINA	15	20	20	40	-	_	-	-	-	12	10	10
AUSTRALIA	10	15	2.0	20	20	-	40	-	20	20	174	15
CANAL ZONE	20	20	20	40	40	-	-	-	15/20	15	10	10
ENGLAND	-	-	-	-	-	-	-	-	20	20*	20#	20
HAWAII	10	15	15	40	40	40	40	40	1/2	20	20	20
INDIA	-	15	15/20	-	-	-	-	-	20		-	-
JAPAN	10	15	15	20	20	20	40	40	*	-	15	15
MEXICO	20	20	20	40	40	-	-	_	1/20	15	10	10
PHILIPPINES	15	15	20	20	20	-	-	141	20	15/20	1/20	15
PUERTO RICO	20	20	20	40	40	-	-	-	15/20			10
SOUTH AFRICA	20	20	-	-	-	_	-	-	-		15	20
U. S. S. R.	-	-	-	=	-		-	-	20	-	1	-
EAST COAST	15	20	20	4000	80					15	10	10

800-882-1343

SAVE ON JUN'S **OVERSTOCK** SALE





IC-735 LIMITED TIME WHILE SUPPLIES LAST

IC-37A 220 Mobile

LIST \$499.95

NOW ONLY \$299.95

220 MHz FT-311 RM DUAL BAND FT-109 RH-HT

Jun's 429.95 249.95 399.95 239.95

KENW00[

	List	Jun's
RZ-1 WIDEBAND RCVR	599.95	Call\$
HF Equipment		
TS-940S/AT Gen. Cvg. Xcvr	2499.95	Call \$
TS-440/SAT Gen. Cvg. Xcvr	1449.95	Call \$
TS-140S Compact Gen. Cvg.		
Xcvr	949.95	Call \$
VHF/UHF		
TS-790A 2m-70cm 1.2 GHz	1999.95	Call \$
TS-711A All Mode Base 25w	1059.95	Call \$
TR-751A All Mode Mobile 25w	699.95	Call \$
TM-221A 2m 45w	459.95	Call \$
TM-2550A FM Mobile 45w	519.95	Call\$
TM-2570A FM Mobile 70w	623.95	Call \$
TH-215A 2m HT Has It All	399.95	Call \$
TH25AT 5w Pocket HT NEW	369.95	Call \$
TM-721A 2m/70cm FM Mobile	729.95	Call \$
TM-421A Compact FM 35w	469.95	Call \$
TH-45AT 5w Pocket HT NEW		
220 MHz	389.95	Call \$
TM-3530A FM 220 MHz 25w	519.95	Call \$
TM-321A Compact 25w Mobile	469.95	Call \$
TH-315A Full Featured 2.5w HT	419.95	Call \$



3919 Sepulveda Blvd. Culver City, CA 90230 213-390-8003

CIRCLE 272 ON READER SERVICE CARD



World's Most Powerful CB and Amateur Mobile Antenna*

Lockheed Corp. Test Shows Wilson 1000 CB Antenna Has 58% More Gain Than The K40 Antenna (on channel 40).

In tests conducted by Lockheed Corporation, one of the world's largest Aerospace Companies, at their Rye Canyon Laboratory and Antenna Test Range, the Wilson 1000 was found to have 58% more power gain than the K40 Electronics Company, K40 CB Antenna. This means that the Wilson 1000 gives you 58% more gain on both transmit and receive. Now you can instantly increase your operating range by using a Wilson 1000.

Guaranteed To Transmit and Receive Farther Than Any Other Mobile CB Antenna or Your Money Back** New Design

The Wilson 1000 higher gain performance is a result of new design developments that bring you the most powerful CB base loaded antenna available.

Why Wilson 1000 Performs Better

Many CB antennas lose more than 50% of the power put into them. The power is wasted as heat loss in the plastic inside the coil form and not radiated as radio waves.

We have designed a new coil form which suspends the coil in air and still retains the rigidity needed for support. This new design eliminates 95% of the dielectric losses. We feel that this new design is so unique that we have filed a patent ap-

plication on it.

In addition, we use 10 Ga. silver plated wire to reduce resistive losses to a minimum.

In order to handle higher power for amateur use, we used the more efficient direct coupling method of matching, rather than the lossy capacitor coupling. With this method the Wilson 1000 will handle 1500 watts of power.

The Best You Can Buy

So far you have read about why the Wilson 1000 performs better, but it is also one of the most rugged antennas you can buy. It is made from high impact thermoplastics with ultraviolet protection. The threaded body mount and coil threads are stainless steel; the whip is tapered 17-7 ph. stainless steel. All of these reasons are why it is the best CB antenna on the market today, and we guarantee to you that it will outperform any CB antenna (K40, Formula 1, you name it) or your money back!

*Inductively base loaded antennas **Call for details.

OPERATES FROM Lockheed - California Company Plant 2 Bldg. 250 Dept. 74-76 26 TO 29 MHZ A Division of Lockheed Corporation Burbank, California 91520 IDEAL WITH Aug. 21, 1967 Wilson Antenna Company Inc. 3 Sunset Way Unit A-10 HR2510 Green Valley Commerce Center Henderson, Nevada 89015 Subject: Comparative Gain Testing of Citizen's Band Ref: Rye Canyon Antenna Lab File #870529 We have completed relative gain measurements of your model 1000 antenna using the K-40 antenna as the reference. The test was conducted with the antennas mounted on a 16' ground plane with a separation of greater than 300' between the transmit and test antennas. The antennas were tuned by the standard VSWR method. The results of the test are tabulated below: FREQUENCY (MHZ) RELATIVE GAIN (dB) RELATIVE POWER GAIN (%) 1.30 26.965 35 27.015 1.30 27,065 1.45 27,115 1.60 27,165 41 1.50 45 27.215 1.60 50 27.265 1.75 57 27.315 1.95 58 27.365 2.00 27,405 2.00 A complete description of this test is contained in file #870529. Excerpts of this report are engloses. Electromagnetics Laboratory wellickel W. C. Weikel, Group Engineer Antenna/ATS Support Laboratory

TOLL FREE: 1-800-541-6116

FOR YOUR NEAREST DEALER

Wilson 1000

Available in Black or White

Trunk & Roof Mount 8995 Magnetic Mount . Wilson 1000 Trucker . . .

DEALERS Exclusive dealer areas still open

ANTENNA INC. #2 COMMERCE CENTER HENDERSON, NV 89015

Others May Try to Imitate, But... Only One Can Be The Best



Morse Code - Baudot - ASCII - AMTOR - Packet - Facsimile - Navtex

Amateur Net Price \$319.95

It's a lesson you learn very early in life. Many can be good, some may be better, but only one can be the best. The PK-232 is the best multi-mode data controller you can buy.

1 Versatility

The PK-232 should be listed in the amateur radio dictionary under the word Versatile. One data controller that can transmit and receive in six digital modes, and can be used with almost every computer or data terminal. You can even monitor Navtex, the new marine weather and navigational system. Don't forget two radio ports for both VHF and HF, and a no compromise VHF/HF/CW internal modem with an eight pole bandpass filter followed by a limiter discriminator with automatic threshold control.

The internal decoding program (SIAM^{tm)} feature can even identify different types of signals for you, including some simple types of RTTY encryption. The only software your computer needs is a terminal program.



PC Pakratt Packet TX/RX Display



Facsimile Screen Display

2 Software Support

While you can use most modem or communications programs with the PK-232, AEA has two very special packages available exclusively for the PK-232....PC Pakratt with Fax for IBM PC and compatible computers, and Com Pakratt with Fax for the Commodore 64 and 128.

Each package includes a terminal program with split screen display, QSO buffer, disk storage of received data, and printer operation, and a second program for transmission/reception and screen display of facsimile signals. The IBM programs are on 5-1/4" disk and the Commodore programs are plug-in ROM cartridges.

3 Proven Winner

No matter what computer or terminal you plan to use, the PK-232 is the best choice for a multi-mode data controller. Over 20,000 amateurs around the world have on-air tested the PK-232 for you. They, along with most major U.S. amateur magazines, have reviewed the PK-232 and found it to be a good value and excellent addition to the ham station.

No other multi-mode controller offers the features and performance of the PK-232. Don't be fooled by imitations. Ask your friends, or call the local amateur radio store. We're confident the PK-232 reputation will convince you that it's time to order your very own PK-232.

Call an authorized AEA dealer today. You deserve the best you can buy, you deserve the PK-232.

Advanced Electronic Applications, Inc.

P.O. Box C-2160 Lynnwood, WA 98036 206-775-7373



A high-performance HF rig... with a great receiver and full-power transmitter. Light in weight and low in price.

This is Yaesu's FT-747GX.

Whether you're a novice or a veteran, it's a great way to start. And a great way to go.

DX ready. The 747 packs a full 100-watt RF punch on 160 to 10 meters, with continuous receive from 100 kHz to 30 MHz.

And its control panel is refreshingly simple. So you can hop around the band *fast* to nail those DX stations. While other guys are warming up their amplifiers, you can be working the DX!

Multimode versatility. The FT-747GX is ready to go on LSB, USB, CW, and AM. With provision for the FM-747 FM unit—great for watching 10-meter repeaters.

You get 20 memories to store frequency and mode. Dual VFOs with split frequency operation for DX-pedition work. And manual band scan plus auto-resume memory scan via the microphone up/down buttons.

Great receiver. Utilizing a directly-driven mixer, the FT-747GX receiver features superb overload protection. You also get factory-installed narrow CW and AM filters. A one-touch noise blanker. All-mode squelch. RIT. And a 20-dB attenuator for local QSOs.

Lightweight construction.

Housed in a metallized high-impact plastic case, the FT-747GX weighs in at about 7¼ pounds! With the loud-speaker mounted on the front panel for maximum audio transfer. And internal heatsinking for the transmitter, rated at full power for FM, packet, RTTY, SSTV, and AMTOR when

used with a heavy-duty power supply.

Available options. FC-1000 or FC-757AT Automatic Antenna Tuners. FL-7000 500-watt Automatic, Solid-State Linear Amplifier. TCXO-747 Temperature-Compensated Crystal Oscillator. FAS-1-4R Remote Antenna Selector. FRB-757 Amplifier Relay Box. FP-700 Standard Power Supply. FP-757HD Heavy-Duty Power Supply. MMB-38 Mobile Mounting Bracket.

Discover the price/performance leader. Check out Yaesu's low-cost FT-747GX at your Yaesu dealer today. Because now, Yaesu puts priceless DX into *your* price range.

Yaesu USA 17210 Edwards Road, Cerritos, CA 90701 (213) 404-2700. Repair Service: (213) 404-4884. Parts: (213) 404-4847. Prices and specifications subject to change without notice.

YAESU

CIRCLE 165 ON READER SERVICE CARD

Fill your logbook. Without emptying your pocketbook.



KENWOOD

Here Now A

... pacesetter in Amateur Radio

This HT Has MAII! TH-215A/315A/415A

Full-featured Hand-held Transceivers

Kenwood brings you the greatest hand-held transceiver ever! More than just "big rig performance," the new TH-215A for 2 m, TH-315A for 220 MHz, and TH-415A for 70 cm pack the most features and the best performance in a handy size. And our full line of accessories will let you go from hamshack to portable to mobile with the greatest of ease!

- Wide receiver frequency range.
 Receives from 141-163 MHz.
 Includes the weather channels!
 Transmit from 144-148 MHz.
 Modifiable to cover 141-151 MHz
 (MARS or CAP permit required).
- TH-315A covers 220-225 MHz, TH-415A covers 440-449.995 MHz.
- 5, 2.5, or 1.5 W output, depending on the power source. Supplied battery pack (PB-2) provides 2.5 W output. Optional NiCd packs for extended operation or higher RF output available.
- CTCSS encoder built-in. TSU-4 CTCSS decoder optional.
- 10 memory channels store any offset, in 100-kHz steps.
- Odd split, any frequency TX or RX, in memory channel "0."
- Nine types of scanning! Including new "seek scan" and priority alert. Also memory channel lock-out.
- Intelligent 2-way battery saver circuit extends battery life. Two battery-saver modes to choose, with power saver ratio selection.
- Easy memory recall. Simply press the channel number!
- 12 VDC input terminal for direct mobile or base station supply operation. When 12 volts applied, RF output is 5 W! (Cable supplied!)
- New Twist-Lok Positive-Connect locking battery case.
- · Priority alert function.
- Monitor switch to defeat squelch.
 Used to check the frequency when
 CTCSS encode/decode is used or
 when squelch is on.



- Large, easy-to-read multi-function LCD display with night light.
- Audible beeper to confirm keypad operation. The beeper has a unique tone for each key. DTMF monitor also included.
- Supplied accessories: Belt hook, rubber flex antenna, PB-2 standard NiCd battery pack (for 2.5 W operation), wall charger, DC cable, dust caps.



Optional Accessories:

 PB-1: 12 V, 800 mAH NiCd pack for 5 W output . PB-2: 8.4 V, 500 mAH NiCd pack (2.5 W output) • PB-3: 7.2 V, 800 mAH NiCd pack (1.5 W output) • PB-4: 7.2 V, 1600 mAH NiCd pack (1.5 W output) BT-5 AA cell manganese/alkaline battery case . BC-7 rapid charger for PB-1, 2, 3, or 4 · BC-8 compact battery charger SMC-30 speaker microphone • SC-12, 13 soft cases • RA-3, 5 telescoping antennas RA-8B StubbyDuk antenna • TSU-4 CTCSS decode unit • VB-2530: 2m, 25 W amplifier (1-4 W input) • LH-4, 5 leather cases • MB-4 mobile bracket • BH-5 swivel mount • PG-2V extra DC cable PG-3D cigarette lighter cord with filter

KENWOOD VHF PRIO AUTO BAVE HUSY 146.570 LAMP OFFSET/F R/TONE F SAVE STEP TX STOP ENTER SCAN TH-215A

KENWOOD

KENWOOD U.S.A. CORPORATION 2201E Dominguez St. Long Beach, CA 90810 P.O. Box 22745, Long Beach, CA 90801-5745

Complete service manuals are available for all. Kenwood transceivers and most accessories. Specifications and prices are subject to change without notice or obligation.