



# MAKE YOUR DREAMS A REALITY!

ICOM incorporated your most requested features with modern technology's best designs to produce the remarkable IC-765 dream rig. Its combination of excellent performance and superb reliability truly open a new dimension in HF operating enjoyment.

THE HF FOR TODAY'S ACTIVE AMATEUR.

Includes: \*Band Stacking Registers.
Each band's VFO's retain the last selected frequency, mode and filter choice when changing bands. Produces the equivalent of 20 VFO's; two per band. Great for multiband DX'ing! \*99 Fully Tunable Memories.
Store frequency, mode and filter selections.
Each one can be returned and/or reprogrammed independent of VFO operations.
Memories 90-99 also store split Tx/Rx frequencies. \*10Hz Readout. Perfect on-the-dot frequency selection for nets, DX skeds and data communication modes. \*Full QSK Break-in. For super CW operations!

\*Direct Digital Synthesizer (DDS).
Assures ultra-fast PLL switching and lock-in for excellent PACKET and AMTOR operations.

\*Maximum Operation Flexibility! The three step attenuator cuts multi-station overloads. \*Built-in AC Supply. The IC-765 is 100 percent duty cycle rated for cool operation and superb performance on all modes! \*Fully Automatic Antenna Tuner. With built-in CPU and memory for extremely fast tuning and one-touch operation. Wide tuning range. \*CW Pitch Control. Total operating comfort and convenience for successful contesting and DX'ing. An iambic keyer with adjustable speed and weight is also built into the IC-765! ICOM also included \*Narrow 500Hz CW

Filters. The FL-32A and FL-52A deliver razor sharp selectivity. A serious DX'ers delight! 250Hz FL-53A and FL-101 optional.

The IC-765 General Coverage Receiver covers all bands, all modes and is backed by ICOM's full one-year warranty at any one of our four North American Service Centers. The IC-765 turns your dreams into reality!

### ICOM First in Communications

ICOM America, Inc., 2380-116th Ave. N.E., Bellevue, WA 98004
Customer Service Hotline (206) 454-7619
3150 Premier Drive, Suite 126, Irving, TX 75063 /
1777 Phoenix Parkway, Suite 201, Atlanta, GA 30349
ICOM CANADA, A Division of ICOM America, Inc., 3071 #5 Road, Unit 9, Richmond, B.C. V6X 2T4 Canada
All stated specifications are subject to change without notice or obligation. All ICOM radios significantly exceed FCC regulations limiting spurious emissions. 765489

# No Other Low Cost Simplex Patch is as Advanced as our CS-700 ...



- 9 Number Autodialer
   Last Number Redial
   Automatic Set-up
   Selectable: VOX Controlled or VOX Enhanced Sampling
- Built-in Programming Keyboard and Digital Display
   Hookflash
- User Programmable CW ID
   Fully Regenerated DTMF or Pulse Dialing
   Automatic Busy and Dialtone Disconnect
   Remote Controllable Relay (Relay Optional) . . . and more.

The new CS-700 is a microcomputer controlled sampling interconnect that will add fully automatic radio telephone capability to any existing simplex base station.

User selectable VOX enhanced or VOX controlled sampling gives a choice of sample rate reduction, or, no sample interruptions while the land party is speaking.

The built-in keyboard and display give total control of all user programmable features, e.g. toll restrict, CW ID, access codes, timers, autodialer memory, etc.

The CS-700 interfaces quickly and easily. Only three simple connections required. Automatic sample window set-up and user programming defaults assure a speedy installation.



CALL OR WRITE FOR MORE INFORMATION TODAY



Connect Systems Inc. 2064 Eastman Avenue, Suite 113 Ventura, CA 93003 Phone (805) 642-7184

# SPECIAL EVENTS

#### Ham Doings Around the World

#### FEB 3

ST. CATHARINES ONT The Niagara Peninsula ARC is holding its 12th Hamfest and Dinner Dance at the C.A.W. Hall. Admission \$3, tables \$12 commercial and \$5 noncommercial. Talk-in 147.24/.84. Write N.P.A.R.C. Inc., PO Box 692, St. Catharines, Ont. L2R 6Y3, or call (416) 682-4844. Dinner-dance tickets available only in advance.

#### **FEB 11**

MELVILLE NY The Long Island Mobile ARC will sponsor a Hamfest at Electricians Hall from 9 AM-4 PM. No advance tickets, \$5 at door. Exhibitors \$20 (advance). For more info contact Neil Hartman WE2V, (516) 462-5549 or Mark Nadel NK2T, (516) 796-2366.

MANSFIELD OH The Mansfield Mid-Winter Hamfest/Computer Show will be held at the Richland County Fairgrounds. Doors open at 7 AM. Advance tickets \$4, \$5 at the door. Advance tables \$7, \$10 at the door. Talk-in, call W8WE on 146.34/.94. Advance ticket/table orders must be received and paid by Feb. 1. For information send SASE to Dean Wrasse KB8MG, 1094 Beal Road, Mansfield OH 44905 or phone (419)589-2415 after 4 PM EST.

#### **FEB 17**

MARLBORO MA The Algonquin ARC is holding its Electronics Flea Market at the Marlboro Middle School Cafeteria from 10 AM-3 PM. Sellers 8 AM. Talk-in: 146.01/.61. Admission \$2. Advance tables \$10, \$12 at the door. Wheelchair accessible. Contact Ann KA1PON at (508) 481-4988 or write A.A.R.C., Box 258, Marlboro MA 01752.

SALEM OR The Salem and Oregon Coast Emergency Repeater Associations will sponsor the 1990 Ham Fair at the Polk County Fairgrounds beginning at 9 AM. Talk-in: 146.26/.86. Write Salem Repeater Assoc., PO Box 784, Salem OR 97308.

#### FEB 17-18

SARASOTA FL The Sarasota Hamfest South Florida Section ARRL Convention Computer Show is being held at the Robarts Arena by the Sarasota ARA from 9 AM-4 PM. (Set-up on Feb 16th. Free parking. RV space. Talk-in:

146.31/.91, 147.90/.30, 449.425/ .95. Admission \$5 in advance, \$7 at the door. Contact Hadley Carrigan N4ODK, 101 N. Adams Dr., Sarasota FL 34236, (813) 388-2868.

#### **FEB 24**

MILTON VT The Northern Vermont Mid-winter Hamfest Committee is holding its Flea Market/ Auction at the Milton High School from 9 AM-3 PM. Admission \$2. Free tables. Talk-in: 145.47/-600. Please call Mitch Stern WB2JSJ at (802) 879-6589, or Tom Taylor N1EXY at (802) 893-4834.

BROOKSVILLE FL The Hernando County ARA will hold its eighth annual Hamfest at the Hernando County Fairgrounds auditorium. Advance tickets are \$3, \$4 at the door. For tickets and swap table reservations, send your check and an SASE to Hernando County ARA, PO Box 34605-1721, Brooksville, FL 34605. For more information call (904) 796-4840 after 6 PM.

LAPORTE PA The Laporte ARC's Winter Hamfest is Saturday at the Laporte Civic Auditorium. Laporte is 50 miles Southeast of Chicago. Talk-in on 146.52 simplex. Forums include the Midwest Microwave Society's construction exhibit and seminar (bring your SHF projects). Donation is \$3.50. Advance tables are \$3.50, reserve by sending check and SASE to LPARC, PO Box 30, Laporte IN 46350.

#### **FEB 25**

DEARBORN MI The Livonia ARC will hold its 20th annual LARC Swap 'n Shop from 8 AM-4 PM at Dearborn Civic Center. Free parking. Talk-in: 144.75/5.35 and 52. Reserved 8-foot minimum table space available. For further information send SASE (4x9) to Neil Coffin WA8GWL, c/o the Livonia ARA, PO Box 2111, Livonia MI 48151.

CUYAHOGA FALLS OH The Cuyahoga Falls ARC will hold their 36th annual Hamfest at the Akron North High School from 8 AM-3 PM. Handicap accessible. Tickets \$3 in advance, \$4 at the door. Advance tables \$5, \$6 at the door. Sellers may bring their own tables. SASE for ticket orders and table reservations. Talk-in: 87/27. Get details from Bill Sovinsky K8JSL, 2305 24th St., Cuyahoga

Listings are free of charge as space permits. Please send us your Special Event two months in advance of the issue you want it to appear in. For example, if you want it to appear in the June issue, we should receive it by March 31. Provide a clear, concise summary of the essential details about your Special Event.

Falls OH 44223. (216) 923-3830.

DAVENPORT IA The Davenport ARC will host its 19th annual Hamfest at the Davenport Masonic Temple starting at 8 AM. Talk-in on the VØBXR 146.28/.88 repeater. Advance tickets are \$2, \$3 at the door. Tables are \$7. For info or reservations contact Dave Johannsen WBØFBP, 2131 Myrtle St., Davenport IA 52804. For ARRL/VEC exam information, contact Al Broendel N9OK, 2712 38th St., Rock Island, IL 61201.

#### SPECIAL EVENTS STATIONS

#### FEB 1-FEB 11

QUEBEC CANADA The Carnaval de Quebec Special Event and Contest is sponsored by the Club Radio Amateur de Quebec Inc., with the Carnaval de Quebec Inc., from 0000Z Feb. 1st to 2100Z Feb. 11th. Open to all amateurs worldwide 80-10 meters (excluding WARC bands). CW contest is on Feb 3 at 0000 Z. Phone contest is Feb. 10. Souvenir plaques will be sent to the first five hams to contact the station three times, each time on a different band in the same mode. Special call is CY2CQ. To receive special QSL card please send your card and an SASE or with 2 IRCs to: C.R.A.Q. VE2CQ, CP 2341 Quebec, Que, Canada G1K 7P5 before April 15 1990 midnight.

#### FEB 2-4

DRY TORTUGAS (IOTA NA-79) WA4DAN and K5MK will operate /4, from 2000Z Feb. 2-1600Z Feb. 4, in the first expedition to this island in over 20 years. Frequencies: Phone-14260 (including the IOTA net, 1300Z Sat. & Sun.), 21260 and 28560; CW-7030, 14030, 21030 and 28030. QSL with SASE/IRCs/return postage to operator's callbook address.

#### FEB 3-4

MONTPELIER VT The Central Vermont ARC (W1BD) is sponsoring a Vermont QSO Party from 0001Z Feb. 3-2400Z Feb. 4. Frequencies: Phone: 80-15 meters: The first 25 kHz up from General Phone band edge; Novice 10 meter phone portion, 50.110, 144.2. CW: 3540, 3720, 7040, 7120, 14040, 21040, 21140, 28040. RT-TY: 3620 and 90 kHz from lower edge of other bands. Send SASE now for official score and log sheets. Send logs/facsimiles, name, address no later than 1 March to D. Loverin WA1PDN, 50 Liberty Street, Montpelier VT 05602

#### FEB 9-18

SAN BENITO TX The San Benito ARC will operate N5COW on SSB, and N5HOG on RTTY to commemorate the 10th anniversary of the Cameron County Fair and Livestock Show. Frequencies: 28.360, 21.350 and 14.335 SSB, and 14.090 RTTY. From 1800 UTC-0100 UTC. For Certificate, send business SASE (folded) 91/2 x 11 (unfolded) and QSL card to San Benito ARC, Brenda V. Ryan-QSL Mgr., PO Box 1382, San Benito TX 78586-1382.

#### FEB 12-16

NEW YORK NY School Club roundup (Formerly Operation SEARCH) is sponsored by the Council for the Advancement of Amateur Radio in the New York City Schools, the ARRL and its Hudson Division Education Task Force to foster contacts with and among school radio clubs. Contest period is Monday thru Friday 0800-2000 EST. Operate no more than 24 of the 60 hours. Logs must clearly show on and off times. Off periods must be at least 30 minutes. Send a large SASE or sufficient IRCs for more info and results to Lew Malchick N2RQ, Brooklyn Technical High School, 29 Fort Greene Place, Brooklyn NY 11217.

#### FEB 24-26

PORTLAND ME The Southern Maine Contest Club is sponsoring a Maine QSO Party from 1900Z Feb. 24-0300Z Feb. 26. Exchange: RS(T) and QTH (county for ME stations; state, Province or country for others). Categories: All band QRO 10 meter only 200W limit. Scoring: 1 point for phone QSOs, 2 points for CW QSOs, multiply by number of counties (16 max) or states, Provinces and countries for Maine stations. Frequencies for CW: 50 kHz up. Phone: 3960, 7230, 14280, 21380, 28480, 50130. Awards: Certificates for each category in each ME. county, state and country. Logs and summary sheet should be sent within 30 days of the contest to SMCC, PO Box 3422, Portland ME 04104.

#### WHODUNIT

#### **PUBLISHING STAFF**

Wayne Green W2NSD/1 Jim Morrissett K6MH/1

#### **EDITORIAL STAFF**

Wayne Green W2NSD/1 Jim Morrissett K6MH/1 Bryan Hastings NS1B Hope Currier Linda Reneau KA1UKM Joyce Sawtelle Arnie Johnson N1BAC David Cowhig WA1LBP Mike Bryce WB8VGE Bill Brown WB8ELK Michael Geier KB1UM Jim Gray W1XU/7 Chuck Houghton WB6IGP Dr. Marc Leavey WA3AJR Andy MacAllister WA5ZIB Joe Moell KOOV Bill Pasternak WA6ITF Arliss Thompson W7XU Bob Winn W5KNE

#### ADVERTISING STAFF

Ed Verbin Jim Bail KA1TGA Lisa Niemela Donna DiRusso 1-603-525-4201 1-800-225-5083

#### PRODUCTION STAFF

William Heydolph Alice Scofield Susan Allen Linda Drew Viki Van Valen **Ruth Benedict** Dale Williams Peri Adams Dan Croteau

#### CIRCULATION STAFF

Rodney Bell Janet LaFontaine To subscribe: 1-800-289-0388

#### **BUSINESS STAFF**


Tim Pelkey Jerry Bellerose 1-603-525-4201/FAX 4423

#### **Editorial Offices**

WGE Center Forest Road, Hancock NH 03449 603-525-4201 **Subscription Services** 1-800-289-0388 Colorado/Foreign Subscribers call 1-303-447-9330

Wayne Green Enterprises is a division of International Data Group.

Reprints: The first copy of an article \$3.00 (each additional copy-\$1.50). Write to 73 Amateur Radio Magazine, WGE Center, Forest Road, Hancock, NH 03449.



FEBRUARY 1990 Issue #353

#### **TABLE OF CONTENTS**

#### **FEATURES**

9 Enforcing PRB-1 Ham antenna lib is moving forward. Keep it up! ..... KA7FQW

18 The Great San Francisco Quake '89

> Hams do it again, beautifully . . . mostly. . . . . . WA6ITF

#### HOME-BREW

10 Contest Quality Headset and Mike

> Double duty for your VHF headset/ mike. ..... VE5XZ

41 Home-brew Spectrum Analyzer

> Nothing like seeing what's going on. ..... KEØUV

#### REVIEWS

13 Protel Easytrax

What a breeze! PCBs on your PC. ..... WB9RRT

20 Ramsey SA-7 Broadband RF **Amplifier** 

> A performance-per-dollar miracle. ..... AH2AR/8

22 The ICOM-765

How DDS makes a difference.

..... WA1EYP

Cover by Alice Scofield

#### 26 Alinco DR-570T 2m/70cm **Mobile Transceiver**

Sensible controls make sense! . NS1B

#### 30 The AEA MX-6S 6 Meter SSB/CW HT

HT SSB on 6! Now I've seen everything! ..... WB6IGP

#### 32 Ultra Comshack 64

Hamshack remote control from your HT......N7IPY

36 AEA's New MM-3: The Morse Machine

> Memory galore. A joy for CW ops. ..... KA9ELV


37 MFJ's 941D Versa Tuner II SWR and tuner, too. ..... KT2B

54 The ICOM IC-725

Steve checks it out. ..... N4RVE

#### **BOOK REVIEWS**

60 Tune in on Telephone Calls Is cellular privacy a myth? ... WA5ZIB



See page 41.

#### **DEPARTMENTS**

45 Above and Beyond

72 Ad Index

70 Ask Kaboom

76 ATV

66 Barter 'n' Buy

88 de K6MH

64 Dealer Directory

84 DX

17 Feedback Index

78 Ham Help

17 Ham Profiles

50 Hamsats

62 Homing In

72 Index: 2/90

56 Letters

78 Looking West

4 Never Say Die **68 New Products** 

58 Packet Talk

88 Propagation

**38 QRP** 

6 QRX

48 RTTY Loop 73 73 International

2 Special Events

86 Uncle Wayne's Bookshelf

59 Updates

#### FEEDBACK... FEEDBACK!

It's like being thereright here in our offices! How? Just take advantage of our FEEDBACK card on page 17. You'll notice a feedback number at the beginning of each article and column. We'd like you to rate what you read so that we can print what types of things you like best. And then we will draw one Feedback card each month for a free subscription to 73.

FB

**Editorial Offices** WGE Center

Hancock NH 03449 phone: 603-525-4201

**Advertising Offices** WGE Center

Hancock NH 03449 phone: 800-225-5083

Circulation Offices


WGE Center Hancock NH 03449 phone: 603-525-4201 Manuscripts Contributions in the form of manuscripts with drawings and/or photographs are welcome and will be considered for possible publication. We can assume no responsibility for loss or damage to any material. Please enclose a stamped, self-addressed envelope with each submission. Payment for the use of any unsolicited material will be made upon publication. A premium will be paid for accepted articles that have been submitted electronically (CompuServe ppn 70310,775 or MCI Mail "WGEPUB" or GEnie address "MAG73") or on disk as an IBM-compatible ASCII file. You can also contact us at the 73 BBS at (603) 525-4438, 300 or 1200 baud, 8 data bits, no parity, one stop bit. All contributions should be directed to the 73 editorial offices. "How to Write for 73" guidelines are available upon request. US citizens must include their social security number with submitted manuscripts.

73 Amateur Radio (ISSN 0889-5309) is published monthly by WGE Publishing, Inc., WGE Center, Forest Road, Hancock, New Hampshire 03449. Entire contents @ 1990 by WGE Publishing, Inc. No part of this publication may be reproduced without written permission from the publisher. For Subscription Services write 73 Amateur Radio, PO Box 58866, Boulder, CO 80322-8866, or call 1-800-289-0388. In CO call 1-303-447-9330. The subscription rate is: one year \$24.97; two years \$39.97. Additional postage for Canada is \$7.00 and for other foreign countries, \$19.00 surface and \$37.00 airmail per year. All foreign orders must be accompanied by payment is US funds. Second class postage paid at Hancock, New Hampshire and at additional mailing offices. Canadian second class mail registration number 9566. Microfilm Edition-University Microfilm, Ann Arbor, MI 48106. Postmaster: send address changes to 73 Amateur Radio, PO Box 58866, Boulder, CO 80322-8866.

Contract: The mere reading of this contract obligates you to buy a gift subscription to 73 for a DX friend. 73 is very difficult to get overseas, so no matter how much it is against your basic nature, give that 73 sub. It'll be appreciated. Do it anyway.

# NEVER SAY DIE

Wayne Green W2NSD/1



#### **Beating The Code**

It's a shame that the Morse Code is such a bugaboo that its mere specter has been scaring off potential ham newcomers by the tens of thousands. This whole thing is just plain bunk. Learning the code is a snap-if you do it the right way.

Yes, the time-dishonored ARRL system, which most of you probably used, makes the code so difficult to learn that you never forget the weeks or even months of agony it caused. This idiotic and unnecessary anguish has become, in some ossified minds, a right of passage into hamdom. Make 'em suffer, dammit-I had to.

Indeed, our licensing system, which was designed and pushed through the FCC by the League an eon ago, poured the concrete for the system. Five wpm for Novice and Tech, 13 per for General and Advanced and 20 big ones for Extra. From this progression it's obvious that we're supposed to memorize the code, then build our speed up to 5 wpm and then increase it to 13. Then we go on, slowly and painfully increasing, until we finally (whew!) are able to copy 20.

 Yes, it actually is possible to do all that. And yes, the process does seem to drive about 90% of our potential hams away. Heck, almost half (43%) of our current licensees seem to have given up even trying to get beyond 5 wpm-making them essentially second class ham citizens. But since when did we Americans ever let the utter failure of our laws discourage us?

The pathetic fact is that learning the code is so easy it's ridiculous. It's been a while since I've written an editorial about this, so you've probably forgotten.

Let's take this whole thing in two steps, since the brain works entirely differently for them. First there's the 5 wpm hurdle. I memorized the code in a few minutes one night while I was getting into my Boy Scout uniform. I'd put it off until the last minute, but I had to know it for the meeting that night. I'll bet I spent 20 minutes-and I've known it ever since.

Of course, it isn't actually necessary to learn the code to pass the Novice or Tech code test. We published a great article in 73 (July 1988) on how to pass the code test without even knowing all

the letters, much less being able to copy at 5 wpm. It had to do with merely writing down the dots and dashes, which is easy at that stupid speed. Then you work out the actual letters and numbers from the dots and dashes at your own pace. There's no time limit on the test, you know.

I've heard about a hamfest where they failed everyone who used this system. They're very fortunate that they didn't do that to a litigious person, else they could have been slapped with one heck of an expensive lawsuit. That's when you want to make sure that your club is properly incorporated and has plenty of liability insurance. It's unfair, but no matter who in your club is dumb enough to pull a stunt like that, a litigant will love it and his lawyer will sue the club members with the deepest pockets.

#### Skip 13, Go For 20

Now, what about the 13 you need for the General Class license? Forget it and go for the 20 right off the bat. I know that sounds crazy, particularly if you've talked with a ham who's spent a year sweating blood to get up to 20 wpm. Once you have a better understanding of how the brain works, it all makes sense.

You see, what happens when you go for your 5 wpm test is that you memorize the code for the alphabet, numbers and punctuation. In computer parlance you set up a lookup table in your mind. Anyone not suffering from Alzheimer's can memorize the forty characters in a few minutes. Then, when you hear a dah-di-die-dit, you think over the list you've memorized and find the letter B. This works just fine until you get up to the clock speed of the brain. Then you find that no matter how hard you try, you can't copy any faster. This is the infamous plateau which hits at around 10 wpm. No matter how hard and long you grind, you can't speed up the brain.

So how can some people copy 80 wpm? Well, they don't do it using a lookup table, that's for sure. No, if you want to copy code faster than 10 wpm you have to start from scratch and train your brain to recognize the sound pattern of each code character at the speed you want to copy and then train your hand to write that character or type it. It's just like learning

to type or play an instrument.

If you think about it, you'll see that there is not even a remote parallel between recognizing the pattern for a letter and writing it, and hearing the sound, translating the sound into dots and dashes with one side of your brain, passing that info to the other, where the lookup table is stored, then passing back the info on what letter to write.

There's even more trouble ahead. You're not out of the woods yet. When you train your mind to automatically have you write a letter when you hear a sound pattern, I hope it makes sense that if you vary that sound pattern very much, the mind won't be able to recognize it.

So what we do is use our lookup table system to get through the 5 wpm test. Then we build up our speed until we eventually have to start over and learn it the right way, by sound. That eventually gets us through the 13 per test. Now we move to 14, 15 and gradually up. It's tough going, because we have to relearn the sound patterns for every speed as we increase. This is why it can take months and create a severe trauma.

Smart code teachers start their students out at 20 wpm right from the beginning. Since it's no more difficult to learn code at 20 or even 35 wpm than it is at 13 wpm, why even bother with the slower speed?

How do you do this? You start out with a 20 wpm tape (you'll find one designed for this system in Uncle Wayne's Bookshelf-73T20) and simply listen for a dit. Write down an E. Pretty soon you'll hear every E as it goes by. Now listen for dit-dits and write an I. You'll notice that you'll still be writing the Es too.

Work your way through the alphabet. It's better to start with the more frequently used letters-ETAION SHRDLU. I'll bet you'll be able to tackle the 20 wpm test within a few days this way. Some people don't need more than four or five hours, starting from scratch.

But what about copying code over the air? Don't worry about it-almost everyone today is using a computer to send and receive code. Yes, these are the same codgers who are so adamant about all newcomers passing a code test. I never suggested there were any

rational reasons for knowing the code. It's a religious matter.

Once you've taught your brain to copy code at 20 wpm it isn't going to be easy to copy the average key jockey. Your aim was to get your license as easily as possible. Of course, now that you know the code, you may want to start using it and getting your brain so it can decipher it at different speeds.

Frankly, I'd like to see the code test done away with. It's been irrelevant for more than a generation. Yes, I've heard the old saw about the code helping to keep out undesirables. Even a short listen to our bands should expose that concept as ridiculous. We already have the undesirables with us-in large numbers.

If you've read about the wonderful job hams did during the recent hurricane and earthquake, you also know that whole gangs of hams, many of them Extra Class, got together to do everything they could to jam and disrupt the emergency traffic nets.

I happen to think that the code is great for those who enjoy using it. It's easy to learn and fun to use, but it's terribly destructive to the growth of amateur radio.

#### Japan and No-Code

Opening some unwanted UHF bands for no-coders won't work any better for us than it's done for Canada or Britain, where the concept turned out to be a total flop. The Japanese system, where no-coders are permitted to operate on all ham bands, has helped them achieve far more growth than we have experienced.

Indeed, I'm convinced that the incredible number of new hams the Japanese no-code system has brought into the hobby is the reason why there are so many Japanese engineers and technicians. It's one of the main reasons why Japan has been able to completely clobber America in consumer electronics. And we know that their electronics industry is the very heart of the recent Japanese financial strength-and why they've been able to buy so much of America, like CBS and Rockefeller Center.

No, engineers and technicians aren't everything. We still need to develop some American industrial goals and pursue them. We need to make investment capital easier for entrepreneurs to get through tax law changes. But without engineers, no amount of other finagling is going to do us much good.

Can we convince any youngsters we manage to interest in amateur radio that all they have to do is spend 20 minutes a day for a few days and they'll master the code well enough to pass the 20 wpm test? Not when we have four hundred thousand hams who are totally convinced that the code is a monumental obstacle-painful on the order of childbirth.

Look, I managed to get through using the old progressive speed ARRL system, so I know the misery it causes. I just have never had the sadistic desire

# KENWOOD

... pacesetter in Amateur Radio

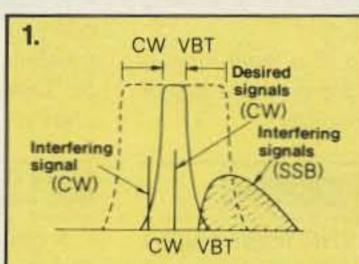



# Rated Hill Complete all band, all mode 3.

#### Competition class HF transceiver

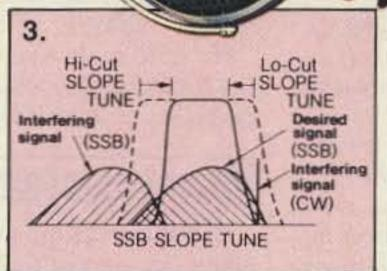
TS-940S-the standard of performance by which all other transceivers are judged. Pushing the state-of-the-art in HF transceiver design and construction, no one has been able to match the TS-940S in performance, value and reliability. The product reviews glow with superlatives, and the field-proven performance shows that the TS-940S is "The Number One Rated HF Transceiver!"

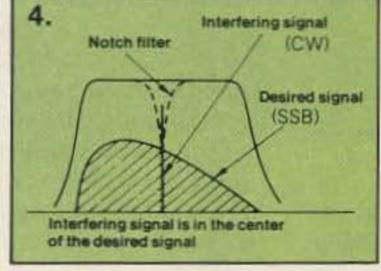
- 100% duty cycle transmitter. Kenwood specifies transmit duty cycle time. The TS-940S is guaranteed to operate at full power output for periods exceeding one hour. (14.250 MHz, CW, 110 watts.) Perfect for RTTY, SSTV, and other long-duration modes.
- · First with a full one-year limited warranty.
- Extremely stable phase locked loop (PLL) VFO. Reference frequency accuracy is measured in parts per million!





- 1) CW Variable Bandwidth Tuning. Vary the and AM modes, without affecting the center frequency. This effectively minimizes QRM from nearby SSB and CW signals.
- 2) AF Tune. Enabled with the push of a button, this CW interference fighter inserts a tunable, three pole active filter between the SSB/ CW demodulator and the audio amplifier. During CW QSOs, this control can be used to reduce interfering signals and noise, and remains unaffected. The notch filter works in peaks audio frequency response for optimum all modes except FM. CW performance.





- 3) SSB Slope Tuning. Operating in the LSB and passband width continuously in the CW, FSK, USB modes, this front panel control allows independent, continuously variable adjustment of the high or low frequency slopes of the IF passband. The LCD sub display illustrates the filtering position.
  - 4) IF Notch Filter. The tunable notch filter sharply attenuates interfering signals by as much as 40 dB. As shown here, the interfering signal is reduced, while the desired signal

- transceiver with general coverage receiver. Receiver covers 150 kHz-30 MHz. All modes built-in: AM, FM, CW, FSK, LSB, USB.
- · Superb, human engineered front panel layout for the **DX-minded or contesting** ham. Large fluorescent tube main display with dimmer; direct keyboard input of frequency; flywheel type main tuning knob with optical encoder mechanism all combine to make the TS-940S a joy to operate.
- One-touch frequency check (T-F SET) during split operations.
- · Unique LCD sub display indicates VFO, graphic indication of VBT and SSB Slope tuning, and time.
- Simple one step mode changing with CW announcement.
- Other vital operating functions. Selectable semi or full break-in CW (QSK), RIT/XIT, all mode squelch, RF attenuator, filter select switch, selectable AGC, CW variable pitch control, speech processor, and RF power output control, programmable band scan or 40 channel memory scan.

#### Optional accessories:

 AT-940 full range (160-10m) automatic antenna tuner • SP-940 external speaker with audio filtering • YG-455C-1 (500 Hz), YG-455CN-1 (250 Hz), YK-88C-1 (500 Hz) CW filters; YK-88A-1 (6 kHz) AM filter • VS-1 voice synthesizer • SO-1 temperature compensated

crystal oscillator • MC-43S UP/DOWN hand mic. MC-60A, MC-80, MC-85 deluxe base station mics. PC-1A phone patch TL-922A linear amplifier . SM-220 station monitor BS-8 pan display
 !F-232C/IF-10B computer interface.

KENWOO

KENWOOD U.S.A. CORPORATION 2201 E. Dominguez St., Long Beach, CA 90810 P.O. Box 22745, Long Beach, CA 90801-5745

Complete service manuals are available for all Kenwood transceivers and most accessories. Specifications, features, and prices are subject to change without notice or obligation.



#### **Hams Help in Romanian Crisis**

Morel 4X1AD sends thanks from Romania. He is a Romanian-born Israeli ham (ex-YO4BRR & YO4BE). He has informed us of the following communications efforts by hams worldwide between December 22 and December 28, 1989:

- •In the first 30 hours the single two-way reliable communications system was the 3650 kHz and 14130 kHz nets.
- In the first two days, during the almost total collapse of national and local communications systems, hams handled messages for the Romanian army and for local self-defense groups. (More details to come on this.)
- •After December 24 hundreds of hams from Israel delivered thousands of messages from families all over the world to their relatives in Romania (4X1AD himself handled over 600 messages). Unfortunately, propagation to the US was poor during this period so only a few messages were handled to and from the US.
- •Many messages were handled for the Red Cross in over 20 countries, including coordination between the convoys of thousands of first-aid vehicles from the rest of Europe and the Romanian army. Hams helped to pre-identify these vehicles and set up army escort for them from the borders.

Many thanks to all the Europeans and DX operators for their important and effective help and for their solidarity with the Romanian people! Many thanks to everyone for not QRMing the net frequencies, and for retranslating when propagation was down. Plus many thanks to YO hams from the near 400,000 Israeli citizens of Romanian origin for their tremendous effort in handling the many thousands of messages from and to their relatives in Romania.

The most important thing is that now all of the YO hams can talk FREELY!

#### No Amateur License Fees

Amateur license fees have been deleted from the budget reconciliation legislation now under consideration in Congress. The conference committee report states that the conferees recognize that amateur licensees do not operate for profit and can play an important public safety role in time of disaster or emergency. There is little chance of the fees being reintroduced on the floor of either house of Congress.

#### **World Bank Goes on the Air**

The World Bank Amateur Radio Club is now on the air. Located at the World Bank headquarters in Washington, DC, it joins the ranks of other world organizations, such as the United Nations, with an amateur radio station. It has been granted a special call sign—4U1WB.

4U1WB operates 80 through 10 meters pri-

marily on weekends and at lunch hour on weekdays. No, it doesn't count as DX, but the QSL card is unique and a shack conversation piece. Send QSL cards with an SASE to: The World Bank Amateur Radio Club, 1818 H Street N.W., Washington, DC 20433.

#### French 6-Meter Activity

French operators have been active during 50 MHz openings lately, throughout the band. Controversy and rumor have been attached to "theories" of authorization for French stations. Recently, K5ZMS offered an explanation based on his direct contact through the SMIRK organization as well as from information provided by the ARRL.

There are 252 French stations which hold official 50 MHz permits. These stations, located near VHF TV transmitters, are permitted to operate above 50.2 MHz. Their callsigns are unique, in that special prefix letters C, D, and E are added. For example, F1EMT becomes FD1EMT.

Also, 100 VHF Experimental Group licenses have been issued. These operators are not required to hold a permit like the above mentioned group, but some do. The Experimental Group license allows the operator to work in the following frequency windows: 50.086–.089, 50.111–.114, and 50.136–.139 MHz.

For now, to be assured of a legal French QSO, look for stations in the proper areas of the band or ask the station to QSY.

#### **Meteor Scatter Communications**

Communication at VHF frequencies using the ionized trails left by meteors is expanding rapidly in commercial and military communications. This same type of communication has been used for many years by radio amateurs. Because the ionized trail lasts only a few seconds, communications during meteor showers are normally carried out with high speed CW or single sideband. But now computers have the ability to compress data and send it in automatic high speed bursts, or packets.

Meteors, many as small as a grain of dust, enter the Earth's atmosphere at speeds of up to 45 miles per second. As the meteor reaches about 50-75 miles in altitude, interaction with the atmosphere leaves a short-lived trail of electrically charged ions. When a radio wave strikes the trail, the ions absorb the energy and radiate it back toward the ground.

A meteor scatter communications system, controlled by high speed computers, transmits a continuous "probe" signal for reflective meteor trails. When found, the transmitter then fires its communications burst and asks for an acknowledgment.

Meteor trails offer a communications link highly resistant to disruption by solar storms, nuclear war, and jamming. This system can act as a substitute for communications satellites, which are more vulnerable. The major disadvantage is that you have to wait for a useful meteor-induced reflector to arise. Although several billion meteors enter the atmosphere every day, relatively few are useful as reflectors between any given pair of ground stations.

A national emergency communications network consisting of meteor burst systems is expected to be completed in the very near future, and will be used by government agencies in the event normal communication links are disrupted by manmade or natural disaster.

#### **Retest as a Penalty?**

The FCC has been petitioned to make it possible to force a retest on a violator. There has been no action taken at this time, but the petition seems to have merit. What better way to have a violator learn the rules. (And what a lesson!)

#### **BY7WGL in China**

Mainland China's newest amateur radio station took to the air last November 4. Station BY7WGL was opened at Guilin, its first QSO with Beijing's BY1PK, during the opening ceremonies. In attendance was a goodwill mission from the Japan Amateur Radio League, headed by Mr. Yoshito Tanaka JA6VVS. Via JARL.

#### **Don't Resist the Change**

A reminder from the National Bureau of Standards: the values for the standard ohm and standard volt are changing. Effective 0001 UTC on January 1, 1990 the standard volt will change 9.2 parts per million while the ohm will be adjusted about 1.7 parts per million.

Why is the NBS is going to all this trouble? First, standardization. Currently, four different standard values for the ohm and volt are used worldwide. After the adjustment next January, the entire world will use the same standards. Second, to correct a mistake. In 1972, the last time the values for the standard ohm and volt were adjusted, the values chosen were wrong.

#### Famous Broadcaster Gets Ticket

Walter Cronkite, well-known retired broadcaster now living in New York City, has received his Novice Class License. Listen on the bands for KB2GSD. Congratulations, Walter.

#### **TNX to QRX Contributors**


TNX to NCARC COMMUNICATOR, B-N-T, State of the Arts, Kettle Drums, and Westlink Report.

# KENWOOD The Future is Here!



Kenwood – producing the finest
Amateur Radio products for over three
decades – introduces you to our world
of affordable, high-quality, high performance products for today's active
Radio Amateur. From HF to VHF, from
base to mobile to HT, there's surely a
Kenwood radio that will fit your needs
and budget.

Being Number One means that we are committed to offer you the finest line of Amateur Radio products in the world. Take a look at the station equipment most winning contest and DXCC Honor Roll operators use. Read the Product Reviews. Compare our rigs against the rest. You'll see that we really are the best.



1) TH-26AT: Compact HT. 2) BC-11: Rapid Charger for TH-26AT. 3) TH-315A: 220 Deluxe HT. 4) TH-75A: Dual Band HT. 5) BC-10: Compact Charger. 6) TM-631A: 144/220 MHz Dual Bander (shown w/supplied MC-44DM). 8) PS-50: Heavy Duty Power Supply. 9) TS-440S: HF Transceiver w/AT-440 (shown w/supplied MC-43S). 10) SP-430: External Speaker. 11) R-5000: High Performance

Receiver. 12) HS-6: Small-size Headphones. 13) SP-430. 14) TM-2530A: Deluxe 2m, 25 W FM Transceiver (w/optional MC-48B mic.). 15) TM-3530A: Deluxe 220 MHz, 25 W FM Transceiver. 16) TM-701A: 144/450 MHz Compact Dual Bander Mobile Transceiver, 17) TM-231A/ 331A/431A/531A: 144, 220, 450, 1200 MHz Compact Mobile Transceivers. 18) TS-811A: 70 cm, 25 W and 19) 2m, 25 W, All Mode Base Station Transceivers. 20) PC-1A: Phone Patch (FCC part accepted). 21) SW-2100: SWR/ Power Meter. 22) TS-940S: Deluxe HF Transceiver w/AT-940 installed. 23) SP-940: Matching External Speaker. 24) SP-31: External Speaker. 25) TS-790A: All Mode Tri-band Satellite Transceiver. 26) PS-31: Matching Power Supply. 27) PS-430, 28) AT-250: External Automatic Antenna Tuner. 29) TS-680S: 160-6 m Multi-Bander. 30) TS-950SD: HF Transceiver w/DSP. 31) SP-950: Matching External Speaker 32) SM-230: Deluxe Station Monitor. 33) TL-922A: HF Linear Amplifier. 34) MC-85: Multi-function Desk Mic. w/3 outputs and tone controls. 35) HS-5: Deluxe Headphones. 36) MC-60A: Base Station Mic.

As the "pacesetter" in Amateur Radio, Kenwood continues to incorporate tomorrow's techniques and innovations into practical products today. Digital Signal Processing (DSP) in the TS-950SD is only one example. SSB Slope Tuning, the original "Dual Bander" concept, built-in antenna tuners for HF rigs, and many other techniques were all developed by Kenwood, and imitated by others. Leading edge technology, and superior field-proven performance — That's the Kenwood Experience!

KENWOOD U.S.A. CORPORATION
COMMUNICATIONS & TEST EQUIPMENT GROUP
P.O. BOX 22745, 2201 E. Dominguez Street
Long Beach, CA 90801-5745
KENWOOD ELECTRONICS CANADA INC.
P.O. BOX 1075, 959 Gana Court
Mississauga, Ontario, Canada L4T 4C2

KENWOOD

... pacesetter in Amateur Radio



#### Specifications:

- Processor: Zilog Z80. RAM: Battery backed, 32K Bytes. ROM: 32K Bytes
- Hardware HDLC: Zilog 8530 SCC

#### Modem:

- · Modulator/Demodulator: AMD 7910 "World Chip"(tm), with differential AM detection and phase-continuous sinewave AFSK generator
- Modulator Output Level: Adjustable, 5 to 300 millivolts RMS
- Input Sensitivity: 5 millivolts RMS
- Input Range: 5 to 770 millivolts RMS
- External Modem Connector for use with external modem
- Hardware Watchdog Timer: One-minute time-out

#### Rear Panel Input/Output Connections:

- · Radio Interface: Locking eight-pin; Receive Audio, Transmit Audio, PTT, Auxiliary Squelch, Ground
- Audio Input/Output: 3.5mm mini-plug
- External Modem: Five pins on DB-25; Transmit Data, Receive Data, Data Carrier Detect, Clock, Ground
- Terminal Interface: Standard RS-232 25-pin DB-25 connector
- Terminal Data Rates: Autobaud settings at 300, 1200, 2400, 4800, 9600. TBAUD adds 45, 50, 57, 75, 100, 110, 150, 200, 400, 600 and 19,200 BPS terminal rates
- HDLC Link Data Rates: 45, 50, 57, 75, 100, 110, 150, 200, 300, 400, 600, 1200, 2400, 4800, 9600, 19200 BPS

#### Front Panel LED Indicators:

 Converse, Transparent, Command, Send, Data Carrier Detect, Status, Connect, Multiple Connect, Power

#### Power:

• +12 to +16 VDC @ 550mA, coaxial power connector, (center pin positive), Model AC-1 120 VAC wall adapter available

#### Physical:

7.5"W x 6"D x 1.5"H; Weight 2lbs.,6oz.

\* Through participating AEA dealers only.

nique operating features with a proven hardware and software design make AEA's PK-88 your best choice in packet radio now with MailDrop, an 8KBytes efficient personal Mailbox with selectable third-party traffic. The MailDrop uses a subset of the well-known WØRLI/WA7MBL packet BBS commands. When your PK-88 MailDrop is active, other stations can connect to your PK-88, leave messages for you or read messages from you. You can also store a single message or up to 15 separately numbered messages. Your MailDrop also accepts inbound mail forwarding from your local WØRLI/WA7MBL auto-forwarding packet BBSs.

The PK-88's internal KISS Mode is your direct interface to KA9Q's "NET" TCP/IP protocol suite - a single KISS command presets all packet parameters for TCP/IP operation. AEA's unique Host Mode provides the type of complete interface protocol preferred by many professional programmers for efficient control of the PK-88 by external programs and special applications. Your PK-88 also accepts special "NET/ROM" EPROMs provided by Software 2000, Inc., for Level Three node operation and networking.

In addition to all the features of a "standard" TNC, the PK-88 offers features not found in any other TNC:

- WHYNOT command Shows reasons why some received packets are not displayed.
- AUDELAY command Reduces spurious emissions in slow-switching radios.
- "Packet Dump Suppression" Prevents dumping unsent packets on the radio channel when the link fails.
- Prioritized Acknowledgement (ACK) protocol improves performance on busy packet channels.
- CUSTOM command Allows limited PK-88 customization for non-standard applications.
- Enhanced MBX command Permits display of the data in I- and UI-frames, without packet headers and without retries and repeats.
- Enhanced MPROTO command Suppresses display of non-ASCII packets from Level Three switches and network nodes.
- Unique MFILTER value \$80 Suppresses all graphics and control characters except TAB, CR and LF.
- Unique DFROM command Permits selective digipeating ("Accept" or "Reject" digipeater operation by call signs).

#### **AEA Brings You A Better Experience.**

Advanced Electronic Applications, Inc.

2006-196th St. SW/P.O. Box 2160 Lynnwood, WA 98036 206-775-7373

# Enforcing PRB-1

#### Work together to override restrictive antenna ordinances.

by Gene B. Williams KA7FQW

e all know the value of amateur radio as a public service, especially in times of emergency. Earthquake, fire, flood-if there is a need for solid and assured communications, hams are there to help. Sometimes it's the only reliable communications available-maybe even the only communications.

A few years ago, the city of Mesa, Arizona, was threatened with flooding that could have knocked out all telephone lines in and around the affected area. The City Manager contacted Bill Falk of the Superstition Amateur Radio Club, and within hours local hams had mobilized to ensure continued communications. The City sent a letter of commendation praising the importance of amateur radio.

Then, on January 19, 1989, the City of Mesa adopted a new ordinance which restricted antenna height to 30 feet, with only one such antenna allowed per lot. This wasn't the first ordinance of its kind, and local restrictions of 30 to 35 feet are becoming common. A few areas have gone so far as to prohibit antennas for radio communications entirely. One, in Lakeside Park, Kentucky, prohibited external antennas for radio communications on the basis of aesthetics. However, the same place allowed external antennas for television reception.

#### PRB-1

The problem had become so severe that the FCC released PRB-1 (September 1985), a ruling that specifies that federal law takes precedence over local law, and that overly restrictive ordinances are against the public good. [PRB-1 is now incorporated in Part 97.15(E).] The Department of Defense added its own part to PRB-1, saying that such restrictions represent a threat to national security and to emergency preparedness.

The excuse often used by local governments who are familiar with PRB-1 is that it talks about allowances "...to accommodate reasonable amateur communications." Although PRB-1 does not specify a minimum height, case precedent and technical expertise prove that the minimum would be 65 feet, and higher in some terrains. Anything below this is automatically a violation of federal statute. Thirty feet might seem reasonable to a local official with little technical knowledge, but from an engineering standpoint it is totally unreasonable by federal statute.

In the past, such restrictions have been fought (and won) on an individual basis. Generally, this requires a great deal of both time and money-something every ham in the area has to face if the tower and antenna exceed the local restrictions.

What happened in Mesa changes all this. When the new ordinance took effect, the Superstition ARC banded together, not to secure variances on an individual basis but to overturn the ordinance entirely.

And they won! The original ordinance was defeated and modified to be more reasonable. This sets a further legal precedent which makes it easier for other communities to declare overly restrictive ordinances illegal. Two cities near Mesa, Glendale and Tempe, are already taking on city hall.

#### Teamwork, Knowledge, and Coordination

Group action gives strong support for an ordinance overruling. It also reduces the chances of the case ending up in court, and so tends to reduce overall costs.

Your main "weapon" is teamwork. Amateur radio clubs are a natural means of getting together for this purpose. Next, you must know the elements of the ordinance ("ignorance is no excuse"). It's easy to find out about it since it is a matter of public record. You can either buy a copy of the ordinance for a nominal fee, and, in most areas, they'll also be available for study at city hall and the municipal library.

The next step is coordination. Delegate someone in the club or group to take charge of handling correspondence and keeping the membership informed. This person should have experience dealing with red tape, and preferably a degree of written communication skills. Make sure to clearly delineate responsibilities.

#### No HTs!

Bringing HTs to the town board meeting when you present your case is asking for trouble. If the board or council members get the idea that communications are possible with an HT and rubber duckie, it'll be difficult to convince them that you need a 75-foot tower. Don't expect them to know the difference between local 2 meter communication and long distance HF. If they knew the difference, they would never have allowed the ordinance.

Formal legal assistance is always of value. Superstition ARC was lucky in that a local attorney, Neil Wake KV7O, volunteered his time. If you can do the same, you can greatly reduce costs. Even so, there will be some costs, and taking money from the club funds requires approval of the membership.

#### Get the ARRL Kit

Your first line of defense is the FCC's PRB-1. You can obtain copies from the FCC in Washington, DC 20554. It was also pub-

lished in the November 1985 issue of QST. Even better, send a 9x12 self-addressed envelope (SASE) with \$2.05 in postage attached to the Regulatory Information Branch of the ARRL. Request the PRB-1 kit. This will get you not only a copy of PRB-1, but also copies of other ordinances and other related information.

The efforts of the Superstition ARC in Mesa resulted in the "model ordinance," as it is now known. This ordinance reads as follows, concerning communications towers:

a) Such structures shall not be located in the required front yard or in front of the front line of the dwelling or principal building; and

b) such structures shall not exceed a height of 10' within the required side or rear yard; and

c) such structures shall not exceed a height of 75' within the buildable area; and

d) not more than one such structure per lot or parcel shall exceed a height of 30'.

Sample legal cases are always good, especially when dealing with the City Attorney. Therne v. Lakeside Park, Kentucky (case # 83-218, filed 2-24-87) is a classic. Although there is quite a long list, a couple of other good ones are: Williams v. City of Columbia (SC-case #88-2199-15, 2-28-89); Bodony v. Incorporated Village of Sands Point (NY-case # CV 86-3967).

Clippings and letters of commendation which show the public service side of amateur radio, and the importance of effective communications, will also help, especially if they're from a local source. Your club might be helping a local hospital to run test emergencies. The Red Cross recognizes the value of amateur radio, as does the National Guard and Civil Defense. The local MARS chapter is always a valuable source of support.

#### Use Patience and Reason

Expect resistance. You'll probably be facing the people who came up with the restriction. They didn't enact it out of malice, but out of ignorance of how important amateur communications are, and what's required to support them.

If their attitude seems unreasonable, respond with reason. Prepare to answer-calmly-every objection with sound, solid reason.

For more information, contact Bill Glaze KA7SUF, care of Superstition ARC, PO Box 1551, Apache Junction, AZ. 85217-1551. Please include a self-addressed stamped envelope (SASE) for response. 73

Gene B. Williams KA7FQW, 19333 E. Ocotillo Rd., Queen Creek AZ 85242.

# Contest Quality Headset and Mike

Let your VHF/UHF headset/mike work on HF.

by Keith Stieb VE5XZ

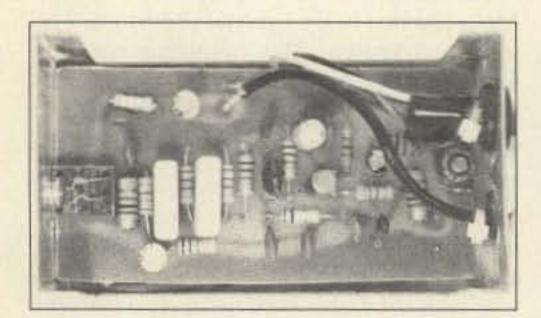


Photo A. Top view of the interface board.

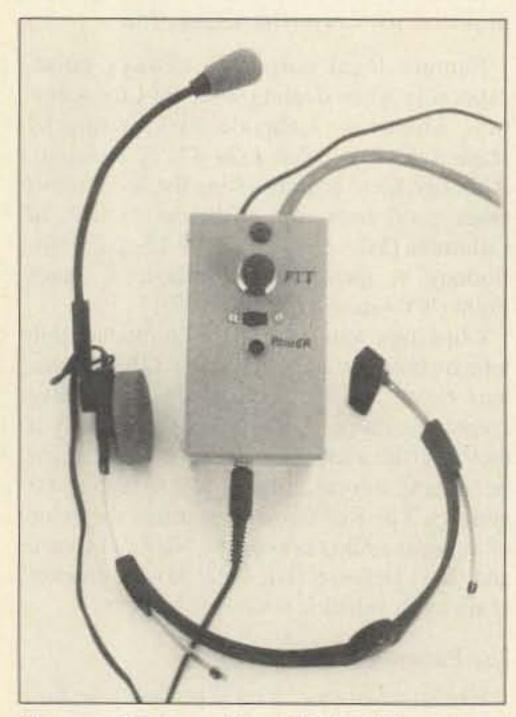


Photo B. The complete VHF/UHF headset to HF rig interface system.

fellow ham and I were discussing boom microphone/headsets. My friend was considering buying a commercial headset to allow hands-free operation and improve reception (his hearing was a little off). He soon asked, "Why can't I use the headset from my two meter rig?" and I replied, "Why not?" With a few modifications, there was no reason why it shouldn't work! It would also give a dual purpose to the headset, which often just sat on the shelf.

Consequently, we designed an interface

and attached it to an HF rig for testing. After a few problems were ironed out, we came up with a very acceptable unit.

#### Solving the Problems

We first solved the problem of RF getting into the unit by installing liberal RF chokes and bypass capacitors. We thought about putting ferrite beads on each lead, but we didn't try it because the chokes and capacitors solved the problem. We expected the unit to operate at a 2 kW plus level, and it did.

Next, we found, as inherent in electret mikes, that the microphone element responded much too broadly in frequency, especially in that it responds to too low a frequency, down to 25 Hz. This is no problem for VHF FM, but too "bassy" a tone on HF SSB is unacceptable. We designed an audio network and played with it. After some on-the-air testing, we selected a system.

An active filtering system would have been nice, but I opted for a passive system to avoid possible RF problems, such as feedback. (Play with the values of this network and tailor the response for your own preference.)

After the audio shaping network, we added a simple emitter amplifier to increase the audio signal and buffer the passive shaping network from the "loading" effects of the rig. There is NO adjustable gain control (AGC), as the mike gain control on al-

Ten Burg	Parts	List for	Interface	
Part	Call Out	RS#	Value	Price (\$CDN)
Resistors	R12	271-306	3.3Ω	4.99*
	R9	271-306	470Ω	
	R1	271-306	560Ω	
	R3,4	271-306	2.2kΩ	
	R10	271-306	4.7k	
	R2,5,7	271-306	10k	
	R8	271-306	100k	
	R11	271-306	1k	
(RS 271-3	306 is an assor	tment pack)		
Capacitors	C1,7,13,14	272-801*	0.001µF	2.99*
	C5	272-801*	0.002µF	
	C12	272-801*	0.005µF	
	C8, C10	272-801*	0.01µF	
	C6	272-801*	0.05µF	
	C3,4	272-801*	0.33μF	
	C11	272-1024	4.7mF/35V	0.79
	C2,9,15	272-1025	10.0mF/35V	2.67
*Assortm	ent pack			
Transistor	Q1	276-2009	2N2222A	0.89
Inductors	RFC 1,2,3	273-1601*	1.0mH RFC	2.99*
	Ferrite bead (on base of 0			
*Assortm	ent pack			
Bare PC box	ard			1.50
Boom mike	jack	274-249		1.39
Mike conne	ctor	274-025		3.79
1/4" phone p	lug	274-1536		1.50
Aluminum b	юх	270-239		4.79
PCB stando	ffs	276-195		1.99
9V bat. con	nector	270-325		0.35
9V bat holder		270-326		0.45
Mike cable				1.00
Audio cable				1.00
Pwr. switch		275-662		3.99
PTT switch		275-8077		1.75
LED w/case		276-068		1.10
9V battery				1.95
Vaccu VH-1	boom mike/h	padent		20.00

Total cost of project is \$62 CDN (\$49 US). Those with junk box parts can expect to spend as little as 1/2 to 1/3 of the above price. If you have any trouble finding parts at Radio Shack, try All Electronics Corporation in Van Nuys, California.

20.00

Yaesu YH-1 boom mike/headset

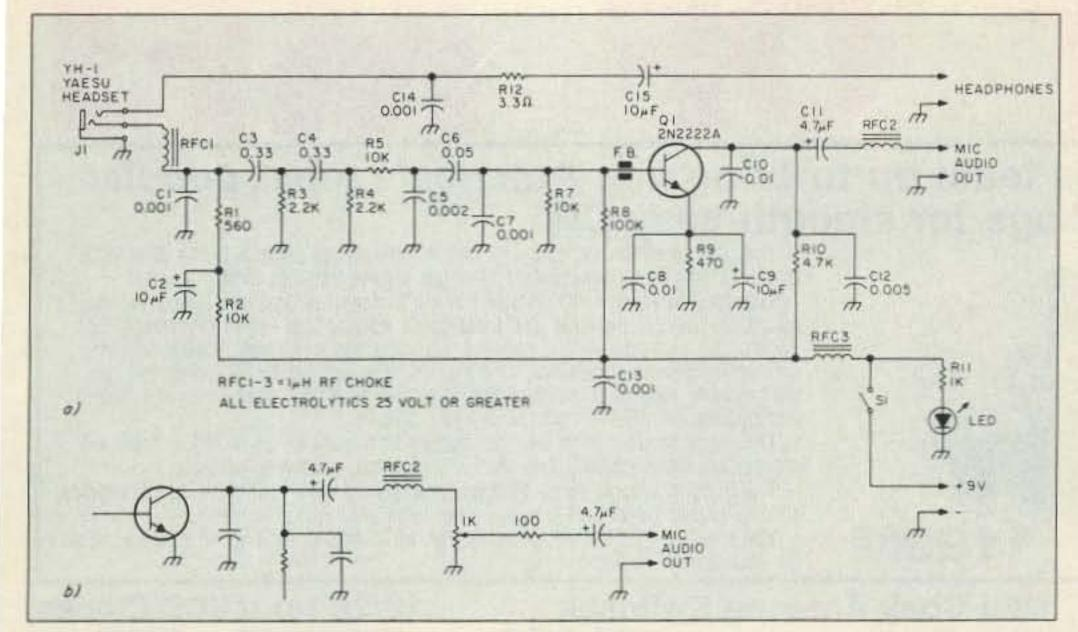


Figure 1. a) is the schematic for the VHF/UHF headset to HF interface unit. b) shows the schematic to install an AGC in the interface.

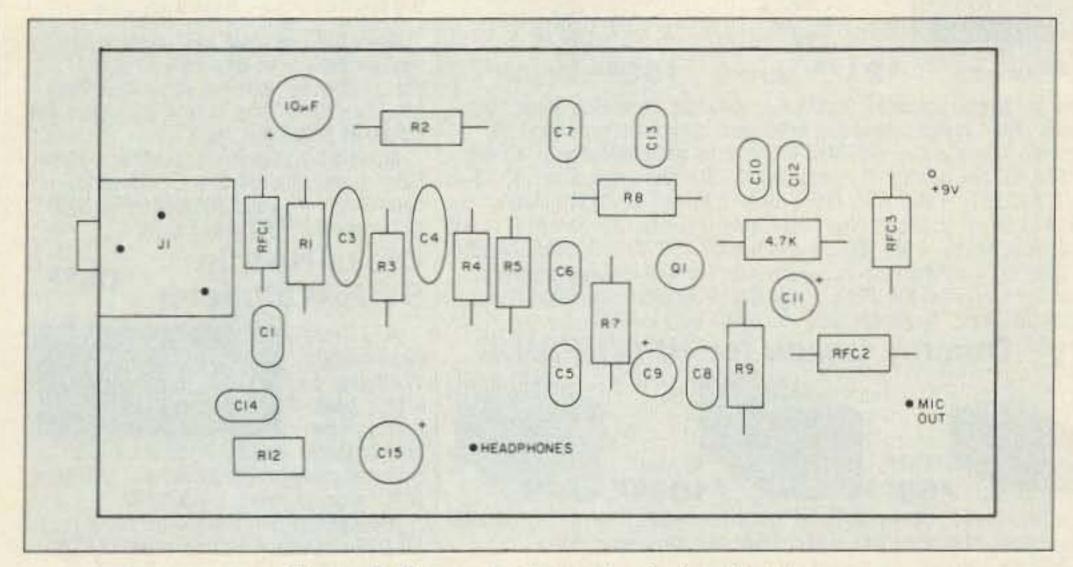


Figure 3. Component layout for the interface.

most all HF rigs does a fine job at this. If you want to install an AGC in your interface unit, see the circuit in Figure 1b. Consider also the input impedance of the microphone circuit on your HF rig when making the circuit. Be sure it doesn't get loaded down as you adjust the interface level.

#### Interface Circuitry

The interface unit consists of three parts. The first part, R1 and R2, and associated parts, is the circuit that supplies voltage to operate the electret microphone.

The second section, consisting of R3, R4, and R5 with associated parts, is the passive audio network that shapes the audio output of the electret mike element.

The third section is the common emitter amplifier/buffer circuit, built around Q1, a 2N2222A transistor. Output impedance of this unit is approximately  $600\Omega$ .

We added a PTT switch as an afterthought. There are times, especially with older rigs, when VOX operation is not advantageous. Depending on the rig, the PTT ground connection can be common to the interface ground or separate from it. Some of the newer rigs require separate grounds.

This unit has been interfaced to a variety of rigs with good results. These rigs include: Heathkit SB-102, Yaesu FT-102, and Kenwood TS-830S, 440S, and 940S. All performed well with the unit.

On-the-air tests were very gratifying. We compared this unit to some popular microphones, and in most instances, we could not criticize the headset/mike.

The YH-1 was designed to operate

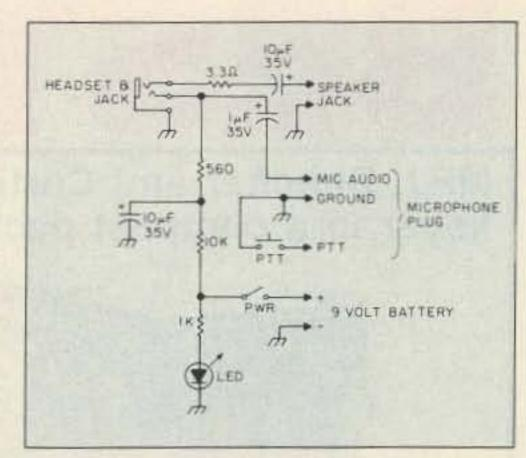


Figure 2. Circuit to use the interface headset with most VHF/UHF rigs.

with only specific Yaesu rigs, one of which I know is the FT-727 dual-band HT. You can, however, use this headset/mike with most VHF/UHF rigs. In fact, I made a small circuit (see Figure 2) and interfaced it to several rigs, including the Yaesu FT-230R mobile and FT-23R HT, and all worked fine.

#### Easy-to-Find Parts

You can buy most of the parts for this unit at Radio Shack. I found all the capacitors, resistors, and RF chokes in their respective assortment packs. An alternative source of parts is All Electronics Corporation of Van Nuys, California.

The YH-1 headset is available from any Yaesu dealer. However, most of the optional headsets for VHF/UHF rigs use electret microphones. I see no reason why, with a couple of minor modifications to the R1, R2 section, you couldn't use this interface with other makes and models of headsets.

You can spend a few dollars and give your headset dual purpose capability on VHF/ UHF, and the HF bands. For us, it was well worth the effort! 73

Keith Stieb VE5XZ, currently a firefighter, has been a ham for 18 years. Keith's previous contribution to our pages is his "Heathkit HF Linear Mods" article in the March '88 issue. He teaches at the local radio club. You may reach him at 358-8th St. East, Prince Albert, Sask., Canada S6V-0W2.

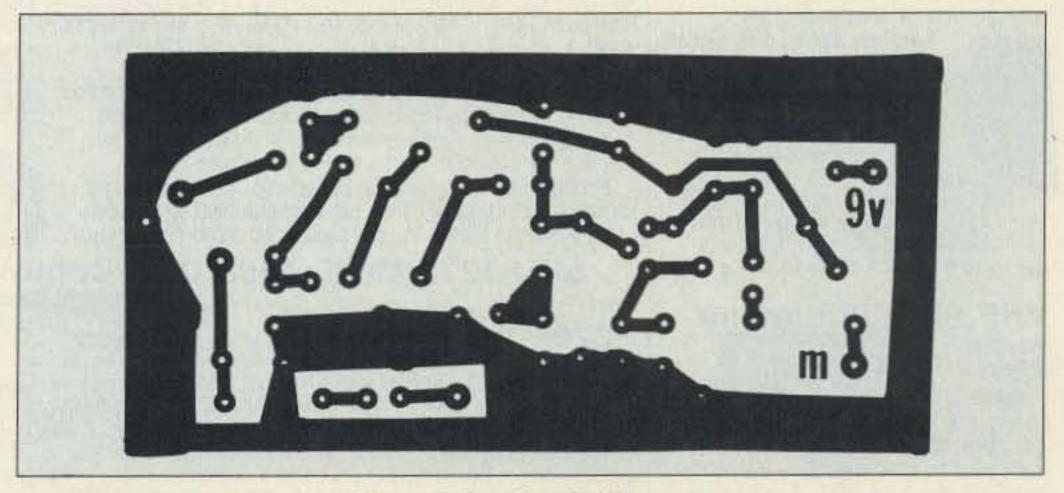


Figure 4. Interface foil diagram.

MFJ, Bencher and Curtis team up to bring you America's most popular keyer in a compact package for smooth easy CW



The best of all CW world's -- a deluxe MFJ Keyer using a Curtis 8044ABM chip in a compact package that fits right on the Bencher lambic paddle!

This MFJ Keyer is small in size but big in features, you get lambic keying, adjustable weight and tone and front panel volume and speed controls (8-50 WPM), dot-dash memories, speaker, sidetone and push button selection of automatic or semi-automatic/ tune modes. It's also totally RF proof and has ultra-reliable solid state outputs that key both tube and solid state rigs. Use 9 volt battery or 110 VAC with MFJ-1305, \$12.95.

The keyer mounts on a Bencher paddle to form a small (4-1/8 x 2-5/8 x 51/2 inches) attractive combination that is a pleasure to look at and use.

The Bencher paddle has adjustable gold plated silver contacts, lucite paddles, chrome plated brass and a heavy steel base with non-skid feet.

You can buy just the keyer assembly, MFJ-422BX, for only \$79.95 to mount on your Bencher paddle.

#### Deluxe 300 W Tuner



MFJ-949D is the world's \$14995 most popular 300 watt PEP tuner. It covers 1.8-30 MHz, gives you a new peak and average reading Cross-Needle SWR/Wattmeter, built-in

dummy load, 6 position antenna switch and 4:1 balun -- in a compact 10 x 3 x 7 inch cabinet. Meter lamp uses 12 VDC or 110 VAC with MFJ-1312, \$12.95.

MFJ-204B

\$7995

#### Antenna Bridge

Now you can quickly optimize your antenna for peak performance with this portable, totally selfcontained antenna bridge.

No other equipment needed -- take it to your antenna site. Determine if your antenna is too long or too short, measure its resonate frequency and antenna resistance to 500 ohms. It's the easiest, most

convenient way to determine antenna performance. Built in resistance bridge, null meter, tunable oscillatordriver 1.8-30 MHz). Use 9 V battery or 110 VAC with AC adapter, \$12.95.

#### Super Active Antenna

"World Radio TV Handbook" says MFJ-1024 is a "first rate easy-to-operate active antenna ... quiet ... excellent dynamic range ... good gain ... very low noise ... broad frequency coverage ... excellent choice."

Mount it outdoors away from electrical noise for maximum signal, minimum noise. Covers 50 KHz to 30 MHz.

> Receives strong, clear signals from all over the world. 20 dB attenuator, gain control, ON LED. Swtich two receivers and aux. or active antenna.6x3x5 in. Remote unit has 54 inch whip,

50 ft. coax and connector. 3x2x4 in. Use 12 VDC or 110 VAC with

MFJ-1024\$ 12995

MFJ-1312, \$12.95.

#### VHF SWR/Wattmeter

MFJ-812B \$2995 Covers 2 Meters and



220 MHz. 30 or 300 Watt scales. Also reads relative field strength 1-170 MHz and SWR above 14 MHz. 41/2x21/4x3 in.

#### MFJ Coax Antenna Switches







\$3495 MFJ-1701

\$2195 MFJ-1702B

Select any of several antennas from your operating desk with these MFJ Coax Switches. They feature mounting holes and automatic grounding of unused terminals. They come with MFJ's one year unconditional guarantee. MFJ-1701, \$34.95. Six position antenna switch. SO-239 connectors. 50-75 ohm loads. 2 KW PEP, 1 KW CW. Black alum. cabinet. 10x3x11/2 inches. MFJ-1702B, \$21.95. 2 positions plus new Center Ground. 2.5 KW PEP, 1 KW CW. Insertion loss below .2 dB. 50 dB isolation at 450 MHz. 50 ohm. 3x2x2 in. MFJ-1704, \$59.95. 4 position cavity switch with lightening/surge protection device. Center ground. 2.5 KW PEP, 1 KW CW. Low SWR. Isolation better than 50 dB at 500 MHz. Negligible loss. 50 ohm. 61/4x41/4x11/4 in.

#### "Dry" Dummy Loads for HF/VHF/UHF








\$10995 MFJ has a full line of dummy loads to suit your needs. Use a dummy load for tuning to reduce needless (and illegal) QRM and save your finals. MFJ-260B, \$28.95. VHF/HF. Air cooled, non-inductive 50 ohm resistor. SO-239 connector. Handles 300 Watts. Run full load for 30 seconds, derating curve to 5 minutes. SWR less than 1.3:1 to 30 MHz, 1.5:1 to 150 MHz. 21/2x21/2x7 in. MFJ-262, \$69.95. HF.1 KW. SWR less than 1.5:1 to 30 MHz. 3x3x13 in. MFJ-264, \$109.95. Versatile UHF/VHF/HF 1.5 KW load. Low SWR to 650 MHz, usable to 750 MHz. Run 100 watts for 10 minutes, 1500 watts for 10

#### seconds. SWR is 1.1:1 to 30 MHz, below 1.3:1 to 650 MHz. 3x3x7 inches. MFJ Ham License Upgrade Theory Tutor



MFJ Theory Tutor practically guarantees you'll pass the theory part of any FCC ham license exam. Versatile MFJ software is the best computer tutor ever tailor-made for ham radio. You can study the entire FCC question pool, selected areas and take (or print) sample tests. Auto, saves each study session (ex. sample tests), gives you all FCC test graphics (ex. mono.), explanations of hard questions, pop-up calculator, weighted scoring

\$2495

analysis, color change option and more. Order MFJ-1610-Novice; MFJ-1611-Tech.; MFJ-1612-Gen.; MFJ-1613-Adv.; MFJ-1614-Ex. for IBM compatible. For Macintosh: MFJ-1630-N; MFJ-1631-T; MFJ-1632-G; MFJ-1633-A; MFJ-1634-E, \$29.95 per license class. MFJ-284 or MFJ-286

#### MFJ Speaker Mics

MFJ's compact Speaker/Mics let you carry your HT on your belt and never have to remove it to monitor calls or talk.

You get a wide range speaker and first-rate electret mic element for superb audio on both transmit and receive.

Earphone jack, handy lapel/pocket clip, PTT, lightweight retractable cord. Gray. One year unconditional guarantee. MFJ-284 fits ICOM, Yaesu, Santec. MFJ-286 fits Kenwood.

#### MFJ-1278 Multi-Mode Data Controller

MFJ-1278 Use computer to transmit/ \$27995 receive in all 9 digital modes: .



#### 12/24 Hour LCD Clocks





\$1995 MFJ-108B \$995 MFJ-107B

Huge 5/8 inch bold LCD digits let you see the time from anywhere in your shack. Choose from the dual clock that has separate UTC/local time display or the single 24 hour ham clock.

Mounted in a brushed aluminum frame. Easy to set. The world's most popular ham clocks for accurate logs. MFJ-108B 41/2x1x2;MFJ-107B 21/4x1x2 in.

#### Cross-Needle SWR/Wattmeter

MFJ-815B \$6995

MFJ Cross-Needle SWR/ Wattmeter has a new peak reading func-



tion! It shows you SWR, forward and reflected power in 2000/500 and 200/50 watt ranges. Covers 1.8-30 MHz.

Mechanical zero adjusts for movement. SO-239 connectors. Lamp uses 12 VDC or 110 VAC with MFJ-1312, \$12.95.

#### Deluxe Code Practice Oscillator



MFJ-557 Deluxe Code Practice Oscillator has a Morse key and oscillator unit mounted together on a heavy steel base so it stays put on your table. Portable because it runs on a 9-volt battery (not included) or an AC adapter (\$12.95) that plugs into a jack on the side.

Earphone jack for private practice, Tone and Volume controls for a wide range of sound. Speaker. Key has adjustable contacts and can be hooked to your transmitter. Sturdy. 81/2x21/4x33/4 in.

#### AC Volt Monitor

Prevent damage to rig, computer or other gear. Monitor AC line voltage for potentially damaging

power surge or brown out conditions. Expanded 95-

135 volt 2-color scale. Plugs into any AC outlet. 2% accuracy. 21/4x21/4x11/2 in.

Nearest Dealer/Orders: 800-647-1800



MFJ ENTERPRISES, INC. Box 494, Miss. State, MS 39762 (601) 323-5869; FAX: (601) 323-6551 TELEX: 53 4590 MFJ STKV

 One year unconditional guarantee
 30 day money back guarantee (less s/h) on orders from MFJ . Add \$5.00 each s/h . FREE catalog

MFJ . . . making quality affordable 1990 MFJ Enterprises, Inc.

# 73 Review by Larry R. Antonuk WB9RRT

# Protel Easytrax

PCB Layout System

Protel Easytrax PCB Layout System Protel Technology, Inc. 50 Airport Parkway San Jose CA 95110 Telephone: (408) 437-7771 Price Class: \$400

rotel Easytrax is a computerized system for producing camera-ready PC board artwork. Using a library of "pre-built" designs (DIP IC packages and outlines for resistors, capacitors, and transistors, etc.) and a system for laying down pads, tracks, and holes, this program lets you create multilayered PC board designs and then output them to any of several printers or plotters. To use Protel Easytrax you'll need an IBM compatible with 640K RAM and two floppy drives; I also recommend a hard drive, mouse, and color monitor.

#### Making Circuit Design Easier

I designed and etched my first printed circuit board in May of 1978. The project was a logic pulser, published in a monthly electronics magazine. The article suggested using perfboard, but I wanted a PC board. The circuit had been designed to fit inside a 35mm film canister-miniboxes were expensive back in those days. The resist method used was the only one available: a 99¢ Radio Shack resist pen (a.k.a. Magic Marker). The results were, shall I say, somewhat marginal. However, with a little solder to bridge a few thin spots on the traces, the thing actually worked. I was amazed.

Things change. The above scenario actually flashed through my mind shortly after I booted up Protel Easytrax. As an introduction to the product, the manual suggests that you call up a DEMO file for practice. The DEMO is a "simple Z80 microcomputer layout". This "simple" layout has 12 ICs, two dozen miscellaneous components, 518 holes, 423 pads, and 1544 segments of track. The time lapse between hitting "return" and the point where the layout was completely drawn was slightly under three seconds (using a '386 laptop, with math coprocessor, running at 12.5 MHz). Want to zoom in on a specific section of the board to erase, rescale, or make a change? Just call down the menu, hit the appropriate command, and wait about a tenth of a second. Things move fast these days.

Easytrax is Protel's low-cost, easy-to-use package, but its capabilities are far from limited. Maximum board size is 32" x 32". Each board may contain up to six signal layers, power and ground layers, and a component overlay. Pad size, track width, and text height are all variable. Entire blocks of the layout can

be marked off, and then moved or rotatedexisting tracks "stretch" as required. The program serially designates each component as it's placed on the board (U1, U2, etc.) and creates a separate file listing the number of components, their designation, and location. This information can later be converted to a Bill of Materials by using an included utility program.

The most important characteristic of any tool is its ease of use. Protel Easytrax is menudriven but, as with any tool this complex, you will need to read the manual. The manual contains a step-by-step tutorial that guides the user through the steps of creating and plotting a layout.

"However, for the experimenter who builds even five boards a year, the savings in time will be considerable."

To get some idea of the "friendliness" of the program I ran a simple benchmark test. First, I went through my files and dug out the schematic of the ol' logic pulser (one 14-pin DIP, six caps, five resistors, and two switches). Totally disregarding the tutorial, I sat down at the keyboard (sound familiar?). With virtually no previous CAD experience to my credit, I began laying out the circuit, looking up information and commands as needed. The first layout took me one hour and twenty minutes. Clearing the screen and starting from scratch, I produced the same layout again in just under twenty minutes. One week later, the same project took eleven minutes. Regardless of the time, the frustration level decreased with each use. Conclusion #1: This is an easy-to-use program. Conclusion #2: You'll save time in the long run if you use the tutorial.

An included separate program called Easyplot lets you print or plot the finished layouts created with Easytrax. Two programs are needed because of the length of time required

for complex plots. Once you create a file, you can move it to another computer, run Easyplot, and plot the layout. This way you don't tie up your main computer, allowing you to do more design work. (Easytrax disks are not copy protected, but the program comes with an external program protection device or "key" that plugs into the printer port. The Easytrax portion will run only with the "key"-Easyplot runs without the use of a "key.")

The highest quality plots are produced on plotters or laser printers; the resolution of a dot matrix printout leaves something to be desired. If a dot matrix printer is all that's available, this limitation is easily overcome by changing the scale on the print routine to produce a twice normal size layout. This can then be reduced on a copy machine by fifty percent to greatly increase the finished resolution. Of course, this trick reduces the possible size of the finished board to one-half the size of your dot matrix printer paper, but this should still be sufficient for most hobbyist applications.

#### Yes, It's Worth the Price!

At first glance, some hams may have trouble justifying \$395 for their own copy of Protel Easytrax. However, for the experimenter who builds even five boards a year, the savings in time will be considerable. If that time is spent writing those projects up as magazine articles, the program could easily pay for itself in a few months. Compared to conventional methods, Easytrax is so easy to use that it's worth doing just about anything to get your hands on it.

Ham Economics dictates frugality, so how about getting the ham club to buy a "floating" copy, and have a club member plot the finished files at work? Or maybe you could talk the boss into getting a copy for those occasional projects, and letting you borrow it in between. The options are many, but the bottom line is that once you've used Protel Easytrax you'll never go back to conventional PC board layout methods again. 73

Larry Antonuk WB9RRT has written numerous reviews on test equipment and electronics books. He currently works as a project manager for a land mobile service shop in Keene, New Hampshire. He enjoys home-brew projects, experimentation, and instrumentation. Contact him at P.O. Box 452, Marlborough NH 03455.



# enterprises

More than a source .....a solution!

#### ANTENNAS, TOWERS, & ACCESSORIES

#### **ROHN TOWERS:** SELF-SUPPORTING

(6	sq. ft. mo	del)
BX64	64 ft	\$499
(10	sq. ft. mo	dels)
HBX40	40 ft	\$289
HBX48	48 ft	\$374
HBX56	56 ft	\$489
(18	sq. ft. mo	dels)
HDBX40	40 ft	\$349
HDBX48	48 ft	\$464
(Ratings	based on 10	ft. boom.)

#### **GUYED TOWER SECTIONS**

25G, 45G, 55G & accessories Call for current prices.

New! 7 ft. UPS shippable 25G sections

#### **FOLD-OVER TOWERS**

-		
FK 2548	CALL	FK4544
FK2558	FOR	FK4554
FK2568	PRICES	FK4564

Rohn fold-over towers are shipped freight prepaid from the factory. Freight additional on other towers.

#### **TOWER HARDWARE**

3/16 EHS Guywire	\$0.15/1
1/4 EHS Guywire	
CCM clamps 3/16 "	0.39
1/4 "	0.49
Thimbles; 1/4TH	0.39
Turnbuckles:	
3/8 E&E E&J7.95	
1/2E&E E&J13.95/	
Rohn TB-3 Thrust bearing	64.95
Preformed"Big Grips"	
3/16" & 1/4"2.99	/ 3.49
Guy Insulators	
500D & 5021.69	
Earth Anchor; 4 ft. screw-in	19.00

#### Phillystran Guy Systems: We have a complete inventory of cable and accessories.

#### Roof Towers.

#### ROTATORS

YAESU TELEX/hy-gain

HDR-300 G600RC G1000SDX G800SDX G500A T2X HAM IV G5400B CD 45 II

> ALLIANCE HF, VHF, OSCAR, & EME

#### **HY-GAIN TOWERS:**

**CRANK-UPS** 16 Sq. Ft. Models:

HG-70HD 70 ft., 4 sections HG-54HD 54 ft., 3 sections

9.5 Sq. Ft. Models:


HG-52SS 52 ft., 3 sections HG-37SS 37 ft., 2 sections

#### **ACCESSORIES**

HG-COA Coax Arms **HG-TBT Thrust Bearing** HG-GP Gin pole HG-5, HG-10, & HG-15 Masts.

Hy-gain crank-up towers let you raise the antenna for optimum performance and retract it for service and for security in severe weather.

> Order your hy-gain antenna/tower package from rf enterprises and save!



TH7DXS: 7-el. tribander TH5 Mk2: 5-el tribander Explorer-14: tribander Discoverer: 40 Meter beams 205BAS: 5-el. 20 M. beam 204BAS: 4-el, 20 M. beam 155BAS: 5-el, 15 M. beam 105BAS: 5-el, 10 M. beam 18HTS: 80-10 M. vertical 18ATV/WBS: 80-10 M. vertical V2S; V3S; & V4S 64BS & 66BS: 6 Meter beams OSCAR Link Antennas

Complete inventory. Call for prices.

#### ALPHA-DELTA

DX-A Sloper\$46.95
DX-CC79.95
DX-DD65.95
Transi-Trap Surge Portectors for
coax lines and rotor control cables.

#### DIAMOND

#### Base/Repeater Antennas:

X-500MA, X500A, & X-300A X-200A, X-50A F-22A, F-23A

**Dual-Band Mobile Antennas:** NR-770HA, NR-790A, NR-770SA

SX-Series Power/SWR Meters Choose from five models --

1.8 - 1300MHz

Coaxial Switches, Dummy Loads, Duplexers, Triplexers, Surge Protectors.

#### M2 ANTENNAS

#### **6 METERS**

5el, 15'9" boom 6M-5 9el. 39'6" boom 6M-2WL 6M-2.5WL 11el, 50'4" boom Soon! 6el on 24' boom. Call!

#### 432 MHZ

432-13WL 39 el, 30'3" boom 430-16 16 el, 10' boom

#### 2 METERS

2M-5WL 17 el, 33' boom 2M-18XXX 18 el, 36' boom 2M-2WLHD 20 el, 41'4" boom 2M-CP14 14 el. 9'10" boom 2M-CP22 22 el. 18' boom 2M-12 12 el

2M-7 7 el 2M-440XP Packet! 5 Horiz, el. on 2M; 10 vert. on 440.

World-wide openings on 6, great tropo on 2 meters and 432 MHz, sporadic E, meteor shower QSO's, and "the ultimate" -- EME. There'll never be a better time to try these exciting frontiers. Call us!

#### WIRE & CABLE

#### BELDEN COAX: (Performance ... not problems)

RG8X (9258).....\$0.24/ft. 9913 low loss .....\$0.49/ft. RG-213/U (8267) \$0.49/ft. RG-11A/U (8261) \$0.45/ft. RG-58A/U (8259) \$0.19/ft. RG-8/U (8237) ....\$0.39/ft. RG-8/U (8214) ....\$0.43/ft. RG-59/U (8241) ..\$0.20/ft. RG-214/U (8268).....\$2.99/ft.

#### COPPERWELD ANTENNA WIRE:

Solid: 12 ga...\$0.12/ft.; Solid: 14 ga...\$0.09/ft.; Stranded 14 ga...\$0.10/ft.

#### ROTOR CABLE:

Standard(6-22, 2-18).....\$0.21 Heavy Duty(6-18,2-16).....\$0.38/ft.

We stock Amphenol Connectors and Andrew Heliax. Connectors Installed!

#### HUSTLER

6BTV 80-10 mtr vertical ..... \$139.95 5BTV 80-10 mtr vertical......124.95 G6-144B 2 mtr base antenna .... 89.95 G7-144 2 mtr base antenna...124.95

Complete mobile systems.

#### BUTTERNUT

HF6VX Vertical, 80-10M. HF2V Vertical, 80 & 40M. RMK II roof mount kit STR II radial kit TBR-160, coil kit for 160M WARC resonators HF5B Compact beam, 20-10M

#### CUSHCRAFT

A3S Tribander A4S Tribander R5 (10,12,15,17,20) SPECIAL!! AP8 (80 - 10 Vertical) AV5 (80 - 10 Vertical) 40-2CD 2-el 40M. beam A50-5 5-el 6M. beam 617-6B 6 Mtr. boomer ARX-2B Ringo Ranger II A147-11 11-el 146-148MHz 215WB 15-el wide band 2M 32-19 19-el. 2M beam 4218XL 18-el 2M Boomer 424B 24-el 432MHz AOP-1 OSCAR pack Call for prices on the entire line!

#### KLM

KT34A	\$409.00
KT34XA	599.00
HF Monobanders, \	/HF, UHF, &
OSCAR antennas	


SPECIAL: ICOM 2 METER MOBILE FM TRANSCEIVERS CALL US!

# rfenterprises

Call us for all your amateur needs.

We ship worldwide.

#### YAESU



#### FT-1000D

FT-767GX

FT-747GX FT-757 GX-II FT-736R FEX-736 FT-411 FT-212RH FT-712RH FT-709R FT-4700RH FGR-8800

FGR-9600

160-10M Transceiver 50, 144, 432 MHz with optional mods. Economy HF Transceiver All mode HF Transceiver 144/432 duplex Transceiver Add modules for 50, 220, or 1296. New 2M HT 45W 2M FM Transceiver 35W 440 FM Transceiver 4W, 440 FM HT 2M/440 Dual band mobile 150KHZ - 30MHZ Receiver

#### TEN-TEC



Features a 12 band crystal mixed local oscillator for the ultimate in receiver cleanliness. Dual VFO's, 25 tunable memories, full QSK, optional FM board, crystal filters selected independent of mode, output adjustable from 20 to 100 watts. A GREAT RIG!

#### OTHER TEN-TEC PRODUCTS:

Model 561 Corsair II HF Transceiver Model 585 Paragon

Model 425 Titan Linear Amplifier

Model 420 Hercules Solid State HF Amplifier

Model 238 Antenna Tuner

Model 253 2KW 1.8 - 30MHz Automatic Tuner

Mobile Antennas 80 - 10 Meters

#### **ICOM**



IC-735

160-10M, General Coverage Receive, Dual VFO & 12 Memory Channels, QSK, Compact.



IC-228A/H

Compact Mobile 2-Meter Transceiver.

Call us for all your ICOM needs!

60-902MHZ Receiver



PK-232

Morse, Baudot, ASCII, AMTOR, Packet, Facsimile, & Navtex



AT-300 Tuner

#### KANTRONICS



KAM All mode terminal unit

# ALINCO **DR-570T**

Compact, dual band transceiver with 45W on 2M and 35W on 70 cm.. Full dulplex cross band operation, 20 memories, 4 scanning modes, 16 key DTMF mic, extended receiver coverage.



#### DJ-500T Dual Band Handheld

144.000-147.995 / 440 - 450 MHz Cross Band Full Duplex 2.5W VHF & 2.0W UHF (6 watts & 5 watts with optional battery) 16 Digit Auto Dialer 20 Memory Channels Programmable Odd Offsets CAP and MARS Modifiable 2 Year Limited Factory Warranty

#### MFJ

**METERS KEYERS TUNERS** ACCESSORIES **SWITCHES** 



989C TUNER

TNC UNITS **DUMMY LOADS ANTENNA BRIDGES** CLOCKS

#### HEATH



SB-1000 Linear Amplifier Kit

Dual Band Handhelds & Mobile Transceivers SA-2060 Delux Antenna Tuner Kit HK-232-A Pack-Kit Controller HN-31-A Cantenna Dummy Load Kit And more .. make "rfe " your HEATH Headquarters!

#### AMPS, TUNERS & ACCESSORIES




#### **AMERITRON AL-80A**

600W PEP AL-84: AL-80A: 1000W PEP AL-1200: 1500W out AL-1500: 1500W out RCS-4 & RCS-8V Remote coax switches



NYE VIKING MBV-A





Alpha-Delta, B&W, & MFJ Coaxial Switches



MIRAGE AMPS

#### **ASTRON POWER SUPPLIES** RS-4A \$ 39.95 RS-7A \$ 49.95 RS-12A \$ 69.95

RS-20A ..... 88.95 RS-35A ...... 139.95 RS-50A ..... 199.95 RS-20M....109.95 RS-35M......159.95 RS-50M.....219.95 VS-20M....124.95 VS-35M......174.95 VS-50M.....232.95

#### VISA Mastercard

Personal checks verified with Telecheck

Prices subject to change without notice. Shipping additional except as noted. Returns subject to 15% restocking fee.

#### ORDER TOLL FREE 1-800-233-2482

Shipping info., Technical, Inside Minnesota, & DX 218-765-3254

Telex: 4933032 RFE UI FAX: 218-765-3308

#### rf enterprises

HCR Box 43 Merrifield, MN 56465

More than a source .....a solution.



# Food for thought.

Our new Universal Tone Encoder lends its versatility to all tastes. The menu includes all CTCSS, as well as Burst Tones, Touch Tones, and Test Tones. No counter or test equipment required to set frequency-just dial it in. While traveling, use it on your Amateur transceiver to access tone operated systems, or in your service van to check out your customers' repeaters; also, as a piece of test equipment to modulate your Service Monitor or signal generator. It can even operate off an internal nine volt battery, and is available for one day delivery, backed by our one year warranty.

- · All tones in Group A and Group B are included.
- · Output level flat to within 1.5db over entire range selected.
- Separate level adjust pots and output connections for each tone Group.
- · Immune to RF
- · Powered by 6-30vdc, unregulated at 8 ma.
- Low impedance, low distortion, adjustable sinewave output, 5v peak-to-peak
- Instant start-up.
- · Off position for no tone output.
- · Reverse polarity protection built-in.

#### Group A

67.0 XZ	91.5 ZZ	118.8 2B	156.7 5A
71.9 XA	94.8 ZA	123.0 3Z	162.2 5B
74.4 WA	97.4 ZB	127.3 3A	167.9 6Z
77.0 XB	100.0 1Z	131.8 3B	173.8 6A
79.7 SP	103.5 1A	136.5 4Z	179.9 6B
82.5 YZ	107.2 1B	141.3 4A	186.2 7Z
85.4 YA	110.9 2Z	146.2 4B	192.8 7A
88.5 YB	114.8 2A	151.4 5Z	203.5 M1

- Frequency accuracy, ± .1 Hz maximum 40°C to + 85°C
- Frequencies to 250 Hz available on special order
- · Continuous tone

#### Group B

TEST-TONES:	TOUCH-TONES:		BURST TONES:			
600	697	1209	1600	1850	2150	2400
1000	770	1336	1650	1900	2200	2450
1500	852	1477	1700	1950	2250	2500
2175	941	1633	1750	2000	2300	2550
2805		100-12	1800	2100	2350	

- Frequency accuracy, ± 1 Hz maximum 40°C to + 85°C
- Tone length approximately 300 ms. May be lengthened, shortened or eliminated by changing value of resistor

Model TE-64 \$79.95



#### COMMUNICATIONS SPECIALISTS


426 West Taft Avenue, Orange, California 92667 (800) 854-0547/ California: (714) 998-3021





# HAM PROFILES

There are no "average" hams!



#### Ham with a Dramatic Past

Dale Shimp W9LOV earned his amateur radio license in 1940. He joined the New Trier (Illinois) High School Amateur Radio Club and Broadcasting Club. One of his classmates in the Broadcasting Club was Charlton Heston. After graduating in 1941, he briefly attended Northwestern University,

took an advanced technological radio course, then went to work for the recording studio that transcribed the very popular radio show of the day: "Bob Elson Aboard the Twentieth Century Limited."

After that he played the young hero on a bloodcurdling radio mystery show on WHIP where he was stabbed. shot, strangled, and always died before the end of the show. He was given the stage name of "Henry Dale." Next, he worked as a sound effects man at the same station until he moved to the Engineering Department of WJWC. There

he worked with Clifton Utley and played practical jokes on Mike Wallace.

After a stint in the U.S. Army he came home to a job in the Engineering Department at WLS and stayed for 43 years, the longest term and possibly the oldest employee of that radio station. He is now retired from that job.

Dale is one of the founders of the Bear Repeater group, and he's now its Trustee, Director, and Treasurer. He has been a parttime Sergeant in the Morton Grove Park District Police for 22 years. He's also a photographer, a treasure hunter, and a fisherman. He and his wife Margit have two children and three granddaughters. Incidentally, after he was married, Dale learned that he had been adopted. He was reunited with his two sisters and his brother, who is also a ham! (Biography by Angelo Polvere KA9CSO.)

#### Another Reason to Check Out the School Net

Mary Alestra KB2IGG is 11 years old and in the seventh grade at Intermediate School 72 in Staten Island, New York. She became interested in ham radio through her friends in Carole (WB2MGP) Perry's "Introduction to Amateur Radio" program at the school.

When she was a sixth grader, Mary would come to the school's hamshack (Does your local school have a hamshack? It

not, get working on it!) early in the morning to work with Carole and to get experience listening and speaking on the air. Studying on her own, Mary passed the Novice exam and is now working hard to upgrade. Mary gets on the air every morning, talking to hams on the local repeaters. She has also participated in the "CQ All Schools" net Tuesdays and Thursdays at 17.30 UTC on 28.303 MHz.

Mary loves animals and has many interesting pets, including two gerbils and a snake. She loves to draw and to create cartoon figures. Mary plans to pursue a career in communications. 73



### FEEDBACK

In our continuing effort to present the best in amateur radio features and columns, we recognize the need to go directly to the source-you, the reader. Articles and columns are assigned feedback numbers, which appear on each article/column and are also listed here. These numbers correspond to those on the feedback card opposite this page. On the card, please check the box which honestly represents your opinion of each article or column.

Do we really read the feedback cards? You bet! The results are tabulated each month, and the editors take a good, hard look at what you do and don't like. To show our appreciation, we draw one feedback card each month and award the lucky winner a free one-year subscription (or extension) to 73.

To save on postage, why not fill out the Product Report card and the Feedback card and put them in an envelope? Toss in a damning or praising letter to the editor while you're at it. You can also enter your QSL in our QSL of the Month contest. All for the low, low price of 25 cents!

#### Feedback# Title

- 1 Special Events
- 2 Never Say Die
- 3 QRX
- 4 Enforcing PRB-1
- 5 Home-brew: Contest Quality Headset and Mike
- 6 Review: Protel Easytrax
- 7 Ham Profiles
- 8 San Francisco Quake '89
- 9 Review: Ramsey SA-7
- 10 Review: IC-765
- 11 Review: Alinco DR-570T
- 12 Review: AEA MX-6S
- 13 Review: Ultra Comshack 64
- 14 Review: AEA MM-3
- 15 Review: MFJ's 941D Versa Tuner II
- 16 Home-brew: Spectrum Analyzer
- 17 Above & Beyond
- 18 RTTY Loop

#### Feedback# Title

- 19 Hamsats
- 20 Review: IC-725
- 21 Letters
- 22 Packet Talk
- 23 Book Review: Tune in on Telephone Calls
- 24 Homing In
- 25 Dealer Directory
- 26 Barter 'n' Buy
- 27 New Products
- 28 Ask Kaboom
- 29 Ad Index 2/90
- 30 Keyword Index 2/90
- 31 73 International
- 32 ATV
- 33 Looking West
- 34 Updates
- 35 Ham Help
- 36 DX
- 37 de K6MH
- 38 Propagation
- **39 QRP**

# The Great San Francisco Quake '89

Hams fulfill the purpose of the amateur radio service.

by Bill Pasternak WA6ITF

Within minutes of the October 17, 1989 earthquake, hundreds, maybe thousands, of amateur radio operators responded statewide and nationwide. While Pacific Bell Telephone suffered little damage, the lines into and out of San Francisco were jammed. According to a telephone company spokesman on the ABC news, some 25,000,000 callers attempted to reach San Francisco almost instantly. The number of callers continued unabated for three days. For the average citizen trying to find out about his loved ones or friends, there was only amateur radio to turn to.

Thousands of "health and welfare" messages flowed into and out of San Francisco and areas to the south. The hours of preparedness drills paid off for those who devote themselves to emergency communications. Statewide nets responded almost instantly, with long-haul nets close behind.

#### **Digipeating Packeteers**

According to Lew Jenkin N6VV, president of the Northern California Packet Radio Association, digital, rather than analog, communications prevailed. "We had it coming in on AMTOR; on packet via HF nets; and it could be easily warehoused in the devastated area, then worked [delivered] at the convenience of the folks there."

Jenkin added that the ability to 'digipeat' by every ham running packet offered many advantages over conventional voice repeaters with traffic on VHF and UHF: "No other mode gave that form of audit trail and trackability. And the adaptive nature of the networks—not having to rely on one repeater—let us switch [work around it] when we lost one of our major nodes down at Crystal Peak; we just brought up additional nodes. We were able to create a new path into areas where we needed to get traffic..."

#### Digital-Analog Cooperation

One of the long-running bones of contention between digital and analog amateur communications has been the selfimposed isolation between the two. The ARRL has tried to remedy this by asking voice repeater coordinators to take on packet and digipeater coordination, but virtually all have declined. This has led to even further isolation. But in California, this isolation ended when the quake began to rumble.

"The combination of the automatic routing capability of packet and the appropriate use of the FM networks...made it work. When we got word [via packet] of emergency relief supplies from Los Angeles, the first thing we did was to get on 2 meters [FM voice] and contact the E.O.C. in Santa Cruz, which passed that traffic on the Loma Prieta machine...Meanwhile, 'health and welfare' traffic was flowing [on packet] all of the time that the [voice] conversation was going on."

But there were some reports of packetoriented hams being a bit too zealous about proving the importance of their favorite mode at a time when they should only have been worrying about getting messages through. Several apparently showed up at disaster coordination sites armed with radios and TNCs, but no microphones. They insisted that packet was better than voice for 'tactical' amateur radio communications from the streets.

Jenkin thinks this was a pretty bad idea:
"...The general reaction up here was that talking keyboard-to-keyboard in an emergency situation was not that effective. There may be some isolated cases where we will see that it worked. But what we did was to try to get some people with portable packet gear into the affected areas to take 'health and welfare' outbound traffic..."

#### The Lifeline for the City

The quake's epicenter was near the oncepicturesque town of Santa Cruz some 50
miles away. Santa Cruz was devastated and
cut off. Also hard hit was the city of Hollister.
A day after the quake, NBC Network News
producer Alan Kaul W6RCL visited the Red
Cross Evacuation Center in Hollister with a
camera crew for Nightly News. Alan and
crew came across an amateur radio station
that was literally the lifeline for the city. Al
was very moved by what he saw, and called
Amateur Radio Newsline with the following
story:

"One of the Red Cross Centers was at the San Andreas High School in Hollister, California, about 30 miles east of the earthquake epicenter. Hollister is the so-called 'earthquake capitol of the world' because it is at the junction of three of California's most active faults—the Caliveras, the Heyward and the San Andreas. Officials here were ready for a quake. They had rehearsed just three months before.

"RACES member Al Romeo N6OJO of San Jose was one of the volunteers who ran the amateur station at the San Andreas School. Forty families whose homes were now unsafe had moved into the shelter. N6OJO, N6RCO, N6DDM and WA6BWT took turns providing coordination. Much of the effort involved keeping the shelter in contact with Red Cross headquarters about fifty miles away near San Jose. They had a packet radio system and were prepared to handle health and welfare messages on HF and VHF radio.

"The amateur radio operation was manned around the clock for about forty hours until power and telephone links were restored. And what type of messages do radio amateurs handle during an emergency like the quake? One order via 2 meter radio in San Francisco was to a drugstore for the purchase of three hundred desperately needed baby bottles."

#### Alkaline Batteries Last Longer

What did N6OJO learn from his experiences in the quake? Not to rely on NiCd batteries. There was no good way to charge them when the power was off for so many hours. He said that dry-cell, alkaline batteries last much longer, and he suggests that anyone preparing for an emergency stock up on them.

#### The Condor Connection

Given the 220 MHz controversy, it's ironic that the statewide backbone of amateur radio emergency communication was not HF, but rather the 220 MHz statewide open interlink called the Condor Connection. Designed and built by Mark Gilmore WB6RHQ and the late W6TLG, the Condor Connection covers the state from San Francisco/Sacramento to the US-Mexican border, and east to Arizona and Nevada. This open system functions as a three-state super-repeater with the ability to handle massive amounts of voice traffic free of the kinds of natural and manmade interference often hampering HF links. WB6RHQ had engineered Condor to withstand a quake

#### WE SHIP WORLDWIDE

# EICCTONICS COSP. WORLD WIDE AMATEUR RADIO SINCE 1950

Your one source for all Radio Equipment!



SEE You February 11th LIMARC-L.I., NY

#### KITTY SAYS: WE ARE NOW OPEN 7 DAYS A WEEK. Saturday & Sunday 10 to 5 P.M.

Monday-Friday 9 to 6:30 PM Thurs. to 8 PM Come to Barry's for the best buys in town.

FT-767GX, FT-757GXII, FT-747GX,

FT-4700RH, FT 212/712RH, FT-470

IC02AT/32AT

ICOM

FT-23/73 IC2/3/4SAT

FRG-8800, FT-736R, FRG-9600, FT-1020,



JRC **ONV Safety** belts-in stock

**Authorized Dealer** 

For the best buys in town call: 212-925-7000 Los Precios Mas Bajos en Nueva York **WE SHIP WORLDWIDE!** 



IC-R71A, 751A, 781, 28A/H, 38A, 48A, Micro2/4, R-7000, IC-765, IC-375A, 275A/H, 3210A, 475A/H, 735, IC-901, IC-228H, IC725, IC-2400A

CES-Simplex Autopatch 510-SA Will Patch

FM Transceiver To Your Telephone Great For

Telephone Calls From Mobile To Base. Simple

PRIVATE PATCH V, Duplex 8000

TUNERS STOCKED:

NYE MBV-A 3 Killowatt Tuner

To Use, 510SA/SDI-50

#### KENWOOD



**Panasonic** 

Tokyo Hy-Power/TE SYSTEMS

Amplifiers & 5/8 \ HT Gain

MICROLOG-ART 1, Air Disk,

VoCom/Mirage/Alinco

Antennas IN STOCK

SWL, Morse Coach

**ANTENNAS** A-S. AES. Cushcraft, Hy-Gain, Hustler, KLM, METZ, Mosley, Urban, MODUBLOX, TONNA

TS440S/AT, R-5000, TS-940 S/AT, TM 231A/ 431A, TM-2570A/50A, TR-751A, Kenwood Service Repair, TM-731A, TS-711/811A, TM3530A, TH205AT, TH215A, TM-631A, TM-331A, TS140S, TS680S, RZ-1, TS-790A, TS950SD, TH-75A

**AMPLIFIERS** STOCKED: RF Concepts Mirage TE Systems

MARINE RADIOS ICOM M5, M56, M700TY, M800 AVIATION PORTABLE ICOM A-20

Butternut, Multi-Band

Budwig ANT. Products

NEL-TECH DVK-100 Digital Voice Keyer

Computer Interfaces

Stocked: MFJ-1270B.

MFJ-1274, MFJ-1224, AEA

W/FAX, DRSI PRODUCTS

AR 900 Hand Held Scanner 100

ch. Covers 27-54, 108-174,

406-512, 800-950 MHz

PK-88, MFJ-1278, PK-232 MBX

FLUKE 77, 83, 85, 87 Multimeters

+:+:

IC-32AT

YAESU

FT411-811

FTC-1903/1123 IC2/4GAT

FTH-2005/7005 \_ IC-A2/U16

IC-H16/U16

Motorola Radius P-100 ALINCO

DJ-500T, DR-110T DR-570T

FREQUENCY COUNTERS: 1MHz-1.3GHz COMMERCIAL & HAM REPEATERS STOCKED. WRITE FOR QUOTES

Landmobile HT's

MAXON, MOTOROLA,

YAESU: FTH 2008/7008

ICOM: U16, H16, V100, U400

UNIDEN, REGENCY, KING.

MARINE ICOM: M5, M56, M700

AVIATION ICOM: A20 H.T., TAD


TH-75AT

2210 H, 0-2200 MHz

Kantronics KAM, KPC II.

FT-470

KPC 2400, KPC IV. KAM



SHORTWAVE RECEIVERS STOCKED

Ten-Tec Tuner 238

COMET ANTENNAS

STOCKED

EQUIPMENT

IN STOCK

HEIL

Professional Soldering Station 48 Watts

\$79

Alpha Delta

**Products** 

Stocked

METRON KW HF Mobile Amplifier Stocked

EIMAC 3-500Z

AEA 144 MHz AEA 220 MHz AEA 440 MHz In Stock ANTENNAS

572B, 6JS6C 12BY7A & 6146B BIRD **TWattmeters &** Elements

KACHINA COMMUNICATIONS DEALER **AUTHORIZED** 

SONY

MOTOROLA AUTHORIZED DEALER

DEALER DIGITAL FREQUENCY COUNTERS OPTOELECTRONICS model 1300 H/A, 0-1300MHz

> Long-range Wireless Telephone for export in stock

BENCHER PADDLES. BALUNS, LOW PASS FILTERS IN STOCK

MIRAGE AMPLIFIERS ASTRON POWER SUPPLIES Belden Wire & Cable, Int'l Wire **OPTO KEYERS STOCKED** 

Radios for Business, Gov't, 2-way, etc. Stocked & serviced, call for great prices!

Media Mentors-

Amateur Radio Course 1415000 1100 evru-es

IIX Towers, Antennas, New TEN-TEC Corsair II, PARAGON, OMNIV

Hy-Gain Towers & Antennas, and . Rotors will be shipped direct to you FREE of shipping cost.

Mobile Radio mounts stocked. Call. AMERITRON AUTHORIZED DEALER

MAIL ALL ORDERS TO: BARRY ELECTRONICS CORP., 512 BROADWAY, NEW YORK CITY, NY 10012 (FOUR BLOCKS NORTH OF CANAL ST.)

#### LARGEST STOCKING HAM DEALER **New York City's** COMPLETE REPAIR LAB ON PREMISES

#### "Aqui Se Habla Espanol"

BARRY INTERNATIONAL TELEX 12-7670 MERCHANDISE TAKEN ON CONSIGNMENT FOR TOP PRICES

Monday-Friday 9 A.M. to 6:30 P.M. Thursday to 8 P.M. Saturday & Sunday 10 A.M. to 5 P.M. (Free Parking)

IRT/LEX-"Spring St. Station". Subways: BMT-"Prince St. Station". IND-"F" Train-Bwy Station" Bus: Broadway #6 to Spring St. Path-9th St./6th Ave. Station.

COMMERCIAL RADIOS STOCKED: ICOM, Motorola, MAXON, Standard, Yaesu. We serve municipalities, businesses, Civil Defense, etc. Portables, mobiles, bases, repeaters...

> ALL SALES FINAL

We Stock: AEA, ARRL, Alinco, Ameco, Ameritron, Antenna Specialists, Astatic, Astron, B&K, B&W, Bencher, Bird, Butternut, CDE, CES, Cushcraft, Daiwa, Eimac, Henry, Heil, Hustler, Hy-Gain, Icom, KLM, Kantronics, Larsen, MJF, J.W. Miller, Mirage, Nye, Palomar, RF Products, Saxton, Shure, Tempo, Ten-Tec, TUBES, Yaesu, Vibroplex, Duplexers, Repeaters, Scanners, Radio Publications, Uniden, Kenwood, Maxon, RFC.

WE NOW STOCK COMMERCIAL COMMUNICATIONS SYSTEMS HAM DEALER INQUIRES INVITED PHONE IN YOUR ORDER & BE REIMBURSED

COMMERCIAL RADIOS stocked & serviced on premises. Amateur Radio Courses Given On Our Premises, Call Export Orders Shipped Immediately, TELEX 12-7670

FAX: 212-925-7001

# Ramsey SA-7 Broadband RF Amplifier

A hot little amplifier at an extremely low price.

Ramsey Electronics 793 Canning Parkway Victor NY 14564 (716) 924-4560 Price Class: \$15.00

he SA-7, new from Ramsey Electronics, is an easy-to-build kit for a general purpose broadband RF amplifier, capable of operating from 100 kHz to 1 GHz. It's small on price, but big on performance.

After searching high and low (no pun intended) for an inexpensive preamp to help boost the front end of a tired shortwave communications receiver, I came across the Ramsey Electronics advertisement announcing several new "mini-kits." The SA-7 preamp kit was inexpensive, so I took the plunge and ordered it. One week and \$15.00 later, I received a curiously small parcel from Ramsey.


#### Assembly

The SA-7 is easy to assemble. There are only 15 components to mount on a phenolic circuit board measuring 11/4" x 1 1/8". I put it together in about 15 minutes using just a soldering iron, a steady hand, and about an inch of solder. You won't need to use any tuning or test equipment after completion. Even a firsttime kit builder can tackle this project with confidence.

But, even as a "veteran" kit builder, I almost forgot to install the kit's only SMT (surface mount technology) resistor. After assembling and soldering all the components on the PC board, you must solder the SMT resistor between the two designated foil traces on the foil side of the board. Remember also to keep all of the other component leads as short as possible if you want to exploit the amplifier's capabilities on the "high end" of its range. Long component leads may also cause it to break into oscillation.

#### **Amplifier Application**

After mounting the SA-7 within an Allied AX-190 receiver, I put in a jumper within the receiver's power supply and borrowed approximately 9 volts to run the newly installed



Top view of the assembled Ramsey SA-7 broadband RF amplifier.

amp. Current drain is minimal (less than 50 mA) and the power requirement for this amp is 8 to 15 volts DC. Since this voltage is available in most solid-state equipment, it's a snap to use the available power already present within the gear. The extra current drain usually won't be noticed. If you opt to use the SA-7 in a tube rig, a 9 volt battery or an outboard power supply would be an alternative solution.

After turning on the receiver with the SA-7 in line, I was pleasantly surprised to notice a marked increase in the number of stations on the air. I noted a solid two S Unit jump in signal strength throughout the HF receiver's range. Stations barely audible with the SA-7 out of line came up to "armchair copy" when the amp was put between the antenna and receiver. I noted an increase in the noise floor, but the two-plus S Unit increase in received stations' signal strength more than compensated for the associated and expected increase in the receiver's noise floor. The spec sheet indicated a 3 to 5 dB noise figure.

#### **Technical Information**

When preamplifiers are added to a receiver, images and heterodynes may appear, espe-

cially if the preamps don't have selective filtering as part of their design. At VHF and UHF frequencies, images can become a real problem when the receiver and antenna are located near crowded RF environments. Some preamps may end up acting like broadband mixers. I didn't notice this with the SA-7, but it could become a problem.


The design of the SA-7 is simple and straightforward, and the addition of helical filters or tuned circuits would totally defeat the idea of keeping this kit under the \$15.00 mark. This amplifier contains two stages (with no tuned elements): a common emitter stage which drives an emitter-follower by utilizing two 2SC 2570s. Page 17 of the ARRL publication, Hints and Kinks for the Radio Amateur, circa 1975, described a similar circuit design as a "general purpose preamp." This publication stated that a common emitter-follower stage tends to be unstable but, as explained in the Handbook, the absence of tuned elements allows for extremely good stability.

Listed specifications claim a gain of 15 dB at 1 to 950 MHz and 8 dB at 1300 MHz. The SA-7 can be used in many applications requiring extra gain in a wide variety of amateur and general coverage receivers. It can also be used to increase the sensitivity of frequency counters. Because of its small size, the SA-7 can be used internally in almost all receivers, or placed in a small chassis, for a variety of applications within the hamshack.

#### A Good Deal

On a scale of 1 to 10 (not in dB), I would give this little broadband RF amp a 10!! Now, I wonder if the SA-7 would work in boosting the horsepower in my Ford Ranger?!? 73

Contact Dave Pelaez AH2AR/8 at 4872 Trailside Court, Huber Heights OH 45424.



INSIDE VIEW - RS-12A

#### **ASTRON POWER SUPPLIES**

. HEAVY DUTY . HIGH QUALITY . RUGGED . RELIABLE .

#### SPECIAL FEATURES

- SOLID STATE ELECTRONICALLY REGULATED
- FOLD-BACK CURRENT LIMITING Protects Power Supply from excessive current & continuous shorted output
- CROWBAR OVER VOLTAGE PROTECTION on all Models except RS-3A, RS-4A, RS-5A.
- MAINTAIN REGULATION & LOW RIPPLE at low line input Voltage
- . HEAVY DUTY HEAT SINK . CHASSIS MOUNT FUSE
- THREE CONDUCTOR POWER CORD
- . ONE YEAR WARRANTY . MADE IN U.S.A.

#### PERFORMANCE SPECIFICATIONS

- . INPUT VOLTAGE: 105-125 VAC
- OUTPUT VOLTAGE: 13.8 VDC ± 0.05 volts (Internally Adjustable: 11-15 VDC)
- RIPPLE Less than 5mv peak to peak (full load & low line)
- · Also available with 220 VAC input voltage




MODEL RS-50A






RM SERIES



MODEL RM-35M

#### 19" × 51/4 RACK MOUNT POWER SUPPLIES

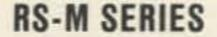
MODEL	Continuous Duty (Amps)	(Amps)	Size (IN) H × W × D	Shipping Wt. (lbs.)
RM-12A	9	12	5¼ × 19 × 8¼	16
RM-35A	25	35	$5\frac{1}{4} \times 19 \times 12\frac{1}{2}$	38
RM-50A	37	50	5¼ × 19 × 12½	50
Separate Volt and Amp Meters				
RM-12M	9	12	5¼ × 19 × 8¼	16
RM-35M	25	35	5¼ × 19 × 12½	38
RM-50M	37	50	5% × 19 × 12½	50





MODEL RS-7A

	Continuous	ICS.	Size (IN)	Shipping
MODEL	Duty (Amps)	(Amps)	$H \times W \times D$	Wt. (lbs.)
RS-3A	2.5	3	$3 \times 4\% \times 5\%$	4
RS-4A	3	4	$3\% \times 6\% \times 9$	5
RS-5A	4	5	$3\frac{1}{2} \times 6\frac{1}{2} \times 7\frac{1}{4}$	7
RS-7A	5	7	3¾ × 6½ × 9	9
RS-7B	5	7	4 × 7½ × 10¾	10
RS-10A	7.5	10	$4 \times 7\frac{1}{2} \times 10\frac{3}{4}$	11
RS-12A	9	12	$4\frac{1}{2} \times 8 \times 9$	13
RS-12B	9	12	$4 \times 7\frac{1}{2} \times 10\frac{3}{4}$	13
RS-20A	16	20	5 × 9 × 10½	18
RS-35A	25	35	5 × 11 × 11	27
RS-50A	37	50	6 × 13¾ × 11	46





MODEL RS-35M

MODEL	Continuous Duty (Amps)	(Amps)	Size (IN) H × W × D	Shipping Wt. (lbs.)
Switchable volt and Amp meter RS-12M	9	12	4½ × 8 × 9	13
Separate volt and Amp meters     RS-20M     RS-35M	16 25	20 35	5 × 9 × 10½ 5 × 11 × 11	18 27
RS-50M	37	50	6 × 13¾ × 11	46

#### **VS-M AND VRM-M SERIES**



MODEL VS-35M

 Separate Volt and Amp Meters • Output Voltage adjustable from 2-15 volts • Current limit adjustable from 1.5 amps to Full Load

to Full Load						
		Continuous	3	ICS.	Size (IN)	Shipping
MODEL		Juty (Amps	1	(Amps)	H×W×D	Wt. (lbs.)
		MATERIAL PROPERTY.	C @5VDC	@13.8V		Section Continues
VS-12M	9	5	2	12	4½ × 8 × 9	13
VS-20M	16	9	4	20	5 × 9 × 10½	20
VS-35M	25	15	7	35	5 × 11 × 11	29
VS-50M	37	22	10	50	6 × 13% × 11	46
Variable rack mou	int power supplie	S				
VRM-35M	25	15	7	35	51/4 × 19 × 121/2	38
VRM-50M	37	22	10	50	5¼ × 19 × 12½	50

**RS-S SERIES** 



· Built in speaker

	Continuous	ICS.	Size (IN)	Shipping
MODEL	Duty (Amps)	Amps	$H \times W \times D$	Wt. (lbs.)
RS-7S	5	7	4 × 7½ × 10¾	10
RS-10S	7.5	10	4 × 7½ × 10¾	12
RS-12S	9	12	4½ × 8 × 9	13
RS-20S	16	20	5 × 9 × 10½	18

# 73 Review by Michael Cobuccio WAIEYP

### The ICOM IC-765

The DDS unit makes the difference.

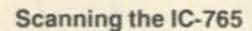
ICOM America, Inc. 2380-116th Ave. N.E. Bellevue WA 98004 Tel. (206) 454-7619 Price Class: \$3150

few months ago, a friend invited me over to see ICOM's new IC-765 all-mode, all-band rig. I was immediately impressed by the receiver's quietness, but I wondered what else was different from its predecessor, the IC-761, to warrant the price increase.

After examining the rig inch by inch, I concluded that the IC-765 is a finished version of the IC-761. It has many desirable features missing from the latter. Right away, I ordered an IC-765 of my own.

The unit I'm reviewing is from the first production run, SN# 0001132. I installed option modules FL-53A and FL-101, FL-102 filters, a CR-282 high stability crystal unit, and the UT-36 voice synthesizer module.

Like the 761, the IC-765 has its own AC power supply, antenna tuner, and general coverage receiver. However, the options available for this rig are the same as those for the IC-781. The IC-765 is like an IC-781 without the scope and second receiver.



Here, ICOM added a digit to the digital frequency readout for display accuracy. ICOM has also expanded memory capabilities to 100 banks and improved frequency control, including a smoother feel in the variable tuning rate.

ICOM's "band stacking registers" ensure that the micro-processor remembers the last frequency your VFO dial was on before you switched to another band. The IC-765 has an additional register for what appears to be the general coverage band. It doesn't have a HAM/ GENE coverage switch. ICOM's CPU unit now recognizes a ham band from a general coverage band, allowing the operator to use its memory more liberally.

Unlike the IC-765's less expensive cousin, the IC-725, you cannot program the main dial frequency step size. To offset that deficiency, ICOM provides a DIP switch under the bottom cover that allows you to select the frequency travel of the main tuning dial to either 5 kHz or 2.5 kHz per revolution. Overall it looks like ICOM has put substantial efforts into improving their frequency control features.

#### The Dawn of DDS

The IC-765 contains ICOM's newest chip, the DDS, or direct digital synthesizer, a significant contribution to HF design. Though my ear cannot measure any improvement in frequency stability, the receiver's so quiet that



The ICOM IC-765, quietly receptive.

when no signals are present I sometimes think the radio is off. This is similar to Ten-Tec's Omni-V. ICOM's published noise floor, a value that measures how much noise or hash the receiver circuits produce, which could interfere with an extremely week incoming signal, is around -140 dB.

What is the difference between the DDS chip and a PLL system? In both cases, the microcomputer in your HF rig periodically loads your rig's frequency control logic with digital data that corresponds to your rig's current frequency. In the PLL system, this data in turn changes the output frequency of the rig's phase-lock loop system which usually serves as the rig's master oscillator system. With a typical "digital" PLL, the output is somewhat squared; the sine wave contains a series of minute steps which together "simulate" a sine wave. These squared waves contain PLL switching noise, the frequency correction switching, and harmonics typical to square waves.

The DDS chip, a kind of digital-to-analog converter, generates as close to a "real" sine wave as possible-NOT a squared, steplike sine wave. The result is the frequency stability of a digital PLL system and the low noise and harmonic content of a traditional oscillator circuit. All of the rig's circuits and low noise components benefit immediately.

On the receiver side, ICOM has added to its general coverage front-end a three-step incoming signal attenuator quite useful on 75 meters in the evening here in New England. The existing preamp on position is on this same knob, of course. The audio tone control has migrated from its larger knob style to a push button, recessed control on the bottom left. In its place is a CW pitch control which I have found quite useful, especially when copying Morse code with multimode data controller equipment like the AEA PK-232. You can vary the audio frequency of a received CW signal without changing the actual VFO fre-

quency. This means you can vary CW tone pitch when using a very narrow CW filter, say 250 Hertz. Ordinarily, varying the VFO frequency would cause you to drop out of its passband and consequently lose the signal.

#### No More Presets

The antenna tuner no longer has any presets. Hurrah! How I hated adjusting the tuner presets on the IC-761 and an AT-500 I once owned. This new, lightning-fast

tuner memorizes the tuner setting on each band. It then uses the memorized setting as a tuning start point or the nominal 50Ω setting next time you come back to that band. I have tried the tuner with a number of offbeat coaxially fed wire antennas, and I've found a match every time. ICOM's tuner matching range appears somewhat conservative.

With the elimination of all the tuner preset controls, the under-the-cover controls now number only five: MARKER ON/OFF, CALIBRATOR, ELEC-KEY WEIGHT, ANTI-VOX, and SCAN SPEED.

#### Key Convenience

ICOM also added a transmit microphone tone control to the bank of push button controls on the bottom lefthand corner of the front panel. This appears to be a set-once-andleave-alone control. I guess ICOM has realized that not many amateurs want a complicated desk mike, like the SM-10, when a simple tone control could suffice in 90% of all cases.

One really nice convenience for an old straight-key hack is the inclusion of a straight key jack over and above the usual electronic key jack. Instead of wondering which is tip or ring, as with previous ICOM HF rigs, and miswiring the plug in the process, ICOM has made it almost foolproof. And you can choose your style of keying.

ICOM has moved the FUNC key to the former position of the HAM/GENE and replaced it with an SSB mode key. As a result, all the rig's modes are available with a single keystroke rather than the previous FUNC + key sequence for some modes. Some of the mode keys include a narrow mode on the second press of the same mode key. Narrow bandwidths are available on the CW, RTTY, and AM modes while a second press of the FM key activates the FM tone encoder.

A 250 Hz super narrow CW filter select has been added which is only active in CW narrow mode. The familiar passband tuning control

#### \* ALL NEW KITS \*

#### 2 MTR & 220 BOOSTER AMP

Here's a great booster for any 2 meter or 220 MHz hand-held unit. These power boosters deliver over 30 watts of output allowing you to hit the repeaters full quieting while the low noise preamp remarkably improves receptions. Ramsey Electronics has sold thousands of 2 mtr amp kits but now, we offer completely wired and tested 2 mtr as well 220 MHz units. Both have all the features of the high priced boosters at a fraction of the cost.

PA-10 2 MTR POWER BOOSTER (10 X power gain) Fully wired & tested . . . . . . \$69.95 PA-20 220 MHz POWER BOOSTER (8 X power gain) Fully wired & tested . . . . . . \$69.95




- 30 WATTS OUTPUT
- LOW NOISE PREAMP
- LOW COST RUGGED CAST ALUMINUM CASE
- ONE YEAR WARRANTY



Complete Kit. SG-7

PERSONAL

New low cost microwave doppler radar kit "clocks" pars. planes, boats, horses, bikes, baseballs, models, runners or virtually anything that moves. Operates at 2.6 GHz with over 1/4 mile range. LED digital readout displays speeds in miles per hour, kilometers per hour or feet per second! Earphone output permits listening to actual doppler shift. Uses two 1 lb coffee cans for antenna (not included) and runs on 12 VDC. Easy to build-all microwave circuitry is PC stripline. Kit includes deluxe ABS plastic case with speedy graphics for a professional look. A very useful and



#### 20, 40 & 80 METERS

RADIOS

HAM RECEIVERS

Sensitive all mode, AM, CW, SSB receivers for 3.5-4.0 or 70-75 MHz. Direct conversion design using NE602 IC as featured in QST and ARRL handbooks. Less than 1 µv sensitivity, varactor diode funed, 50 mw audio output. Runs on 9VDC, has RF gain control. This kit is very easy to build, lots of fun and educational-ideal for the beginner or the old pro. The optional matching case kit features a rugged ABS plastic case with screened graphics. Included are machined aluminum knobs for a well-finished professional look.

182 \$24.95 Kit HR-4 \$24.95 Kit HR-8 \$24.95 OR

#### **ORP TRANSMITTER KITS, 20, 40 & 80 METERS**

Operate a mini ham shack. These little CW rigs are ideal mates to our 40 and 80 meter receivers. Features include smooth variable tuning, one watt output and excellent keying characteristics. Runs on 12 VDC and is VSWR protected. See how far you can stretch your signal with one of these mini rigs. Optional ABS cases are available.

S29.95 ORP-40 \$29.95 ORP-40 \$29.95 CORP \$12.95

#### AIRCRAFT RECEIVER KIT

Hear exciting aircraft communications—picks up planes up to 100 miles away. Receives 110-136 MHz AM air band, varactor funed superhet design with AGC, ceramic filter and adjustable squelch. Runs on 9V battery, 50 mw audio output, 1 µv sensitivity. Optional matching ABS plastic case lets you take it anywhere, features screened graphics and machined aluminum knobs for a real professional look. Compact—great for airshows or for just plain hanging around the

kit. AR-1

\$24.95

#### SHORTWAVE RECEIVER KIT

A fantastic receiver that captures the world with just a 12" antennal Receives 4-11 MHz in 2 MHz bands, varactor tuned, superhet design with AGC, RF gain control, and 50 mw audio output. Uses new Signetics mixer chip for less than a microvolt sensitivity, runs on 9V battery. This is a fascinating scout, school or club project, and will provide hours of fun even to the most serious DX er. Add the optional case kit and you have a real nice looking

\$24.95

Receiver case

#### **PACKET RADIO**

Commodore C64/128 packet radio interface. Uses tamous German Digicom software. Features EXABIC chip set for reliable operation-runs HF or VHF tones. Includes FREE disk software, PC board, all necessary parts and full documentation. Complete kit. PC-1 \$49.95

#### FM COMMUNICATIONS/ 2 MTR, 10 MTR & 220 RECEIVERS

Sensitive superhet FM receiver tunes any 5 MHz segment of band. Listen to ham operations, high band police calls, weather or mobile phone calls! Easy to build receiver features varactor tuning, IC mixer stage, ceramic IF filters and dual conversion design with adjustable squelch. Less than 1 µV sensitivity, runs on 9 V battery, with 50 mw audio output. Optional ABS case with screened graphics and machined aluminum knobs provide a nice professional look.

220 MHz

\$29.95 Hay \$29.95 Hay \$29.95 GHA \$12.95

#### **NEW MINIKITS—NEW MINIKITS**

#### BROADBAND PREAMP

A sensitive all purpose preamp, ideal for scanners, TV sets, VHF UHF rigs, counters, etc. Features low noise, 4 db NF, 29 db gain, 100 KHz-1 GHz operation. Runs on 9-12 VDC, 50 otims input.

Complete \$14.95

#### LIGHT BEAM COMMUNICATORS

Transmits modulated infrared light up to 30 feet without lenses. up to 1/4 mile using lenses. Uses 30 KHz carrier for hum-free operation, transmits thru windows, etc. Ideal for "bugs" or listening to IR remote controls. Transmitter has sensitive mike input, receiver uses PIN detector and drives speaker output. Units operates on 9-12 VDC

Transmitter kit,

Receiver kit.

s8.95 \$9.95

#### HIGH POWER FM WIRELESS MIKE

A high power unit that will transmit up to 1/2 mile to any FM broadcast radio. Sensitive input accepts any type of mike, will pick up normal voices 10 feet away using the available mini-electric mike cartridge. Operates on 9-12 VDC

FM-4 kit

Sensitive microphone cartridge

\$2.95

\$12.95

Quality Test Gear & Electronic Kits for Professionals and Hobbyists



\$4995

wired includes AC adapter PR-2 kit \$39.95

PS-2 kit \$49.95

#### **PR-2 COUNTER** PREAMP

The PR-2 is ideal for measuring weak signals from 10 to 1,000 MHz . flat 25 db gain . BNC connectors . great for sniffing RF . ideal receiver /TV preamp . 3 db NF

#### PS-2 AUDIO MULTIPLIER

The PS-2 is handy for high resolution. audio resolution measurements. multiples Up in frequency . great for PL tone measurements . multiples by 10 or 100 . 0.01 Hz resolution & built-in signal preamp/conditioner

#### PS-10B 1.5 GHz PRESCALER

Extends the range of your present counter to 1.5 GHz \* 2 stage preamp . divide by 1000 circuitry . super sensitive (50 mV typical) . BNC connectors . 1.5 GHz in, 1.5 MHz out · drives any counter.



\$279500

THE COMMUNICATIONS SERVICE MONITOR THAT WORKS HARDER FOR LESS.

Introducing COM-3... the new service monitor designed by service technicians for service technicians. It works harder for less...giving you advanced testing capabilities at a very affordable price. FEATURES . Direct entry keyboard with programmable memory . Audio & transmitter frequency counter . LED bar graph frequency/error deviation display . 0.1-10,000 µv output levels . High receive sensitivity, less than 5 µv . 100 KHz to 999.9995 MHz

Continuous frequency coverage • Transmit protection, up to 100 watts • CTS tone encoder, 1 KHz and external modulation

#### MINI KITS—EASY TO ASSEMBLE—FUN TO USE

RAMSEY ELECTRONICS

TONE DECODER A complete

tone decoder

on a single PC board. Features: 400-5000 Hz adjustable range via 20 turn pot, voltage regulation, 567 IC. Useful for touchtone burst detection, FSK, etc. Can also be used as a stable tone encoder. Runs on 5 to 12 volts.

\$5.95 Complete kit, TD-1

48 WATT 2 mtr PWRAMP

Simple Class C power amp features 8 times power gain 1 W in for 8 out, 2 W in for 15 out, 5 W in for 40 W out. Max output of 50 W, incredible value, complete with all parts, less case and T-A relay.

PA-1, 40 W pwr amp kit \$27.95 TR-1, RF sensed T-R relay kit 6.95 **COLOR DRGAN** See music come alive! 3 different lights flicker with music. One light each for high mid-range

and lows. Each individu-

drives up to 300 W. runs

ally adjustable and

on 130VAC \$8.95

**VOICE ACTIVATED** SWITCH

Voice activated switch kif provides switched output with current capability up to 100 mA. Can drive relays, lights. LED or even a tape recorder motor. Runs on 9 VDC VS-1 KIT

\$6.95

Converts any TV to video monitor. Super stable, lunable over ch 4-6. Runs on 5-15V \$12.95 accepts std. video signal. Best unit on the market! Complete kit. JM-7

LED BLINKY KIT Alternately flashes 2

jumbo LEDs. Use for name budges, buttons, warning panel lights. Runs on 3 to 15 volts.

BL-1Kit. \$3.95

UNIVERSAL TIMER Provides the basic parts and PC board required to provide a source of precision timing and pulse generation. Uses 555 timer IC and includes a range of parts for most

timing needs UT-5Kit \$5.95 MAD BLASTER

Produces LOUD ear shattering and attention getting siren like sound. Can supply up to 15 watts of obnexious audio. Runs on 6-15 VDC

\$4.95 MB-1Kd

WHISPER LIGHT An interesting kit, small mike picks up sounds and converts them to light. The louder the sound, the brighter the light. Includes mike, controls up to 300 W, runs on

110 VAC.

WL-1Kit \$6.95

WIRELESS MIKE

any FM broadcast radio uses any type of mike. Runs on 3 to 9V. Type FM 2 has added sensitive mike preamp stage.

Transmits up to 300' to

\$5.95

\$7.95

SIREN

Produces upward and downward wait 5W peak audio output, runs on 3-15 volts, uses 3-45 ohm speaker.

Complete kit, SM-3

\$3.95



A super sensitive ampli fier which will pick up a pin drop at 15 feet! Great for monitoring baby's room or as general purpose amplifier. Full 2W rms output, runs on 6 to 15 volts, uses 8-45 ohm

\$5.95 BN-9Kit

**60 Hz TIME BASE** Runs on 5-15 VDC Low current (25ma)

1 min/month accuracy 18-6Kit \$5.50 TB-6 Assy \$9.95



TRANSMITTER

Low cost with professional performance. Features include: self phone line powered, tunable from 76 to 100 MHz. polarity antisensitive. compact size ( x 1 x 1 x ) easily installs anywhere on the phone line or inside the instrument PB-1 KIT

\$14.95



**FM RECEIVER** 

FR-1 KIT

For built-in applications or hobby experimentation. Full fledged superhetrodyne receiver, microvolt sensitivity. 10.7 MHz IF, Integrated Circuit detector, 50 mw audio amplifier, 9V external power source. operation on standard FM broadcast band as well as large portions on each side, compact (6" square), for bug detec-

tion or reception \$14.95

CT-90 9 DIGIT 600 MHz



FM wireless mike kit! Transmits a stable signal up to 300 yards with exceptional audio quality by means of its built in electret mike. Kit includes case mike on-off switch antinnia, battery and superinstructions. This is the linest unit available.

FM-3Kit \$16.95

FM-3 Wired and Tested

ACCURACY

1 PPM

1 PPM

A super high performance

INTRUSION ALARM

19.95

A real microwave doppler sensor that will detect a human as far as 10 feet away. Operates on 1.3 GHz and is not affected by heat, light or vibrations. Drives up to 100 ma output, normally open or closed, runs on 12 VDC.

MICROWAVE

NEW

Kit, MD-3 \$16.95

SPEECH SCRAMBLER

NEW

phone or radio. This scrambler kit features full duplex operation using frequency inversion. Runs on a 9 volt battery. Both mike and line or speaker output/ inputs. Easy to connect to any radio-telephone

use requires no direct

build, uses IC DBM cir-

cuitry. Can also be used

connection! Easy to

Communicate in total

privacy over your tele-

to descramble most com. scramblers. Complete kit, \$5-7

\$29.95 Case kit. 12.95 CSS-7

CT-70 7 DIGIT 525 MHz



\$139.95



**FREQ RANGE** 

20 Hz-550 MHz

10 Hz-600 MHz

5 Hz-600 MHz

10 Hz-1.25 GHz

10 Hz-600 MHz

\$189.95 MINED INCLUDES

MODEL

CT-70

**CT-90** 

CT-50

CT-125

CT-90

WITH DY-1

OPTION



\$169.95 CT-125 9 DIGIT 1.2 GHz

SENSITIVITY

< 50 mv To 150 MHz

< 10mv To 150 MHz

< 150my To 600 Mhz

LESS THAN 25 mv

< 25mv @ 50 MHz

< 15mv @ 500 MHz

< 100mv @ 800 MHz

< 10mv To 150 MHz

< 150my To 600 MHz

\$189.95 MINES INCLUDES

FREQUENCY COUNTERS

over 10 years and is recognized for its lab quality products at breakthrough prices. All of our counters carry a full one year warranty on parts and labor. We take great pride in being the largest manufacturer of low cost counters in the entire USA. Compare specifications Our counters are full featured, from audio to UHF, with FET high impedance input, proper wave shaping circuitry and durable high quality epoxy glass, plated-thru PC Board construction. All units are

#### 100% manufactured in the USA. **ACCESSORIES FOR COUNTERS**

Direct probe, general purpose use Tilt bail for CT-70, 90 & 125 Nicad pack for CT-70, 90 & 125			13.95 3.95 8.95	
	DIGITS	RESOLUTION	PRICE	
Ī	7.	1 Hz, 10Hz, 100Hz	139.95	
	9	0.1Hz, 10Hz, 100 Hz	169.95	
	8	1Hz, 10Hz	189.95	
	9	0.1Hz, 1Hz, 10Hz	189.95	

0.1Hz, 1Hz, 10Hz

Low pass probe, audio use

PHONE ORDERS CALL

MosterCard

TERMS: • satisfaction guaranteed • examine for 10 days: if not pleased, return in original form for refund • add 6% for shipping and insurance for a maximum of \$10.00 • foreign add 15% for surface mail • C00 add \$2.75 (C00 in USA only) • orders under \$20.00 add \$1.50 • NY residents add 7% sales tax • 90 days parts warranty on all kits . I year parts & labor warranty on all wired units.

716-924-4560

CIRCLE 34 ON READER SERVICE CARD

229.90

#### FAX 716-924-4555 RAMSEY ELECTRONICS, INC. 793 Canning Parkway, Victor, NY 14564



# CHARLOTTE



HAMFEST AND COMPUTERFAIR ARRL SANCTIONED HAMFEST

MARCH 17 & 18, 1990 D Charlotte Convention Center D Charlotte, North Carolina

MANUFACTURER & DEALER BOOTH INFORMATION Call 704-568-7611

SWAPFEST TABLE &

Pre-Registration 704-536-7373

Over 160 commercial exhibit booths

All major manufacturers will be here

Special dealer Swapfest area available with electricity


Over 500 Swapfest tables by

pre-registration only

☐ 87,000 square feet of space indoors

9th largest convention in the Charlotte Convention Center

For more ticket or Swapfest information, write to: CHARLOTTE HAMFEST AND COMPUTERFAIR PO BOX 221136 CHARLOTTE, NC 28222-1136



# BEST SIMPLEX PATCH AVAILABLE

#### FEATURES:

- Automatic Set-up
- User Programmable CW-ID
- Phone Line In Use Inhibit
- · Call Waiting
- · Hook-Flash
- Turn-A-Round Beeps
- Automatic Busy Disconnect
- Single or Multi Digit Codes
- Toll Restrict
- Toll Restrict Defeat Code
- Tone or Pulse Dialing
- Ring-Out (Reverse Patch)
- Half Duplex Mode

The VCS-2100, uses a combination of VOX control from telephone line audio, and sampling of receiver noise, to achieve the optimum control method for a simplex interconnect. No sampling interruptions occur during normal conversation. Turn-a-round beeps make operation very smooth and easy.

The VCS-2100 also features the ISI exclusive, Automatic Setup. This feature eliminates the trial and error method of sample window setup. Our Quick Start Set-up procedure gets the VCS-2100 up and running, without complicated programming.



Phone (407) 332-0533 • Toll Free 800-633-3750 1215 N. CR 427 • Suite 105 • Longwood, Florida 32750 FAX NO. (407) 332-4912 has interestingly vanished. However, the IF shift seems to work quite differently from any of the former ICOM rigs I have owned. It is quite effective in shifting the IF passband to completely eliminate an interfering signal. Could it be that when ICOM eliminated the PSB/IF combination, they rethought the design of the IF shift function?

#### Why Not Two AGC Functions?

ICOM has continued its tradition of providing a selectable receiver AGC, automatic gain control, that is either off, fast release, or slow release. The AGC circuit either takes "hold" or attacks very quickly. But the decay speed is variable; this means that, since this circuit actually reduces the receiver's overall gain in the presence of strong signals in its passband, a weaker background signal may not be easily detected. Not since the IC-740 have I seen a continuously variable AGC until recently on the IC-781. Why, with today's technology, don't manufacturers provide two AGC functions on a single concentric control—one to vary the AGC attack time constant and one for the AGC release time constant?

ICOM has also included a notch filter on the IC-765 very much like the one on its predecessor, the IC-761. The notch filter depth on my rig can take a CW signal from S-9+30 down to about S5. This is pretty good, except that the notch is so narrow it is very easy to miss the notch "window" when setting the notch frequency control. It's too bad ICOM did not include some kind of notch frequency automatic tracking and lockup, as the Datong FL-3 Multimode Filter does.

The "select memory" scan is a new feature. Press the SELECT button in the upper right corner to select the memories you wish to scan in the memory recall mode.

#### **Under the Covers**

The interior of the IC-765 is spacious. All modules either have their own casing or they are covered by metal panels and separators, providing reasonably good shielding, which in turn helps reduce the coupling of stray noise among the various transceiver modules. The CPU and PLL modules are completely isolated in a metal enclosure under the power supply, just under the top cover.

ICOM has liberally used coaxial cabling between modules, reminiscent of some of the
more expensive commercial and military design techniques. Of course, this helps reduce
receiver noise and susceptibility to personal
computer hash. This is an improvement over
the interference my PC used to generate on
an IC-751A I owned.

#### The IC-765 in Action

There is not too much I can say about the IC-765's transmitter other than it yielded the specified 100 watts minimum on all bands. The transmitted SSB envelope pattern appeared identical and quite asymmetric on both sidebands. The SSB Christmas trees looked good.

When I switched the speech processor on, the rig did not flat-top on voice peaks, not even when both the ALC and COMP

were intentionally misadjusted.

I also checked my IC-765 under high VSWR conditions and found that the transmitter quickly folded back output power after a sustained mismatch above 3 to 1. Under these conditions the transmitter's cooling fan worked almost continuously. Under normal SSB transmission conditions and proper load to the transmitter, the fan hardly ever came on.

The newly added transmit microphone tone control seems to work on my rig. However I have not really figured out how to optimally set this control. Remember, transmitted audio quality is not only a function of your rig's design and audio circuit, but also the speaker's voice and the listener's ears. With most hams getting older, and maybe more deaf, I have to wonder about the benefit of this control and microphones like ICOM's SM-10!

Although my IC-765 did pick up some hash, it was less than S1 on 10 meters.

The IC-765's control program is contained in a single EPROM which in my rig was socketed! I wonder if ICOM is going to offer EPROM upgrades in functionality?

#### Dust?

One continued irritation I have had with the IC-765 is dust. Yes, dust! Whatever the reason, small dust particles repeatedly lodge themselves behind the large clear plastic digital display cover. ICOM provided no way to dust behind the cover, nor have they sealed it from dust. I have had to take off the entire front panel twice to remove the nagging dust particles.

My IC-765 was not without a minor problem. I got the rig in March and ran it almost every waking hour until about June. Then I discovered that on initial powerup, the PLL wasn't locking up on the lower 200 kHz of every band segment. Like most intermittent problems, it went away once the rig had been powered up for more than a minute. I called ICOM service in Washington state immediately. They eagerly helped me perform a few basic checks on the rig and concluded that they had to see it.

I shipped it off to ICOM, and within a few days they had looked at it. Apparently, the DDS unit needed a slight adjustment. I guess minor adjustments are not uncommon on first-production run rigs. I also learned that when ICOM America first got my rig from Japan, they subjected it to a thorough checkout and burn-in for at least 72 hours before delivering it to me in March. I guess ICOM is being extra cautious on first-production run deliveries of equipment.

#### Without a Glitch

At the time of writing this review, the IC-765 has performed flawlessly for months. In my opinion, it's one of the best HF rigs ICOM has ever made. It may be less expensive than the IC-781, yet slightly better in certain areas. This in my estimation makes the IC-765 a good buy for the money!

You may contact Michael Cobuccio WA1EYP at M.K.E.J. Associates Inc., 16 Westminster Lane, Merrimack NH 03054.

### B & W PRESENTS A WINNING COMBINATION



#### MODEL PT2500A LINEAR AMPLIFIER

The Barker & Williamson PT2500A Linear Amplifier is a completely self-contained table-top unit designed for continuous SSB, CW, RTTY, AM or ATV operation. Intended for coverage of all amateur bands between 1.8 MHz and 21 MHz, it can be readily modified for frequencies outside the amateur bands for commercial or military application. Two type 3-500z glass envelope triodes provide reliability and rapid turn-on time.

#### FEATURES INCLUDE:

- Full 1500 watt output
- Pl-network input for maximum drive
- Pressurized plenum cooling system
- DC antenna relay for hum-free operation
- Illuminated SWR and power meters
   Vernier tuning for accurate settings
- PI-L output for greater harmonic attenuation

Ruggedly constructed of proven design, this amplifier reflects the manufacturer's critical attention to details—such as the silver-plated tank coil for maximum efficiency. Cathode zener fuse and internal/external cooling are among the protective and safety devices employed. Input and output impedances are 50 ohms.

Dimensions: 17" wide x 19" deep x 8"1/2 high Weight: 80 lbs. (shipped in 3 cartons to meet UPS requirements)

Price: \$2175.00 FOB factory. Price includes one year limited warranty.

Call or write factory for complete speci-



#### MODEL VS1500A ANTENNA COUPLER

The Barker & Williamson VS1500A antenna coupler is designed to match virtually any receiver, transmitter or transceiver in the 160 to 10 meter range (1.8 to 30 MHz) with up to 1500 watts RF power to almost any antenna, including dipoles, inverted vees, verticals, mobile whips, beams, random wires and others, fed by coax cable, balanced lines or a single wire. A 1:4 balun is built in for connection to balanced lines.

#### FEATURES INCLUDE:

fications.

- Series parallel capacitor connection for greater harmonic attenuation.
- In-circuit wattmeter for continuous monitoring.
- Vernier tuning for easy adjustment.

Front panel switching allows rapid selection of antennas, or to an external dummy load, or permits bypassing the tuner.

Dimension (Approx.): 11" wide x 13" deep x 6" high

Weight: 61/2 lbs.

Price: \$499.00 FOB Factory. Fully warranted for one year.



73 Amateur Radio • February, 1990 25

# 73 Review by Bryan Hastings NS1B

# Alinco DR-570T 2m/70cm Mobile Transceiver

Look Ma, no eyes!

Alinco Electronics Inc. 20705 S. Western Ave., Suite 104 Torrance CA 90501 Tel. (213) 618-8616 Price Class: \$750

440 MHz/2m mobile rig is becoming an increasingly useful travel companion. The 2 meter band nowadays is very crowded, especially in metropolitan areas, and more and more repeaters are sprouting up on the higher frequency bands, especially on 1.25m and 70cm. Even in rural southwestern New Hampshire, I can access three 440 MHz machines, and as many on 2m, during my half hour commute between work and home.

Yes, there are more hams who operate mobile than ever before, and the push is on to make mobile operation ever easier and safer. As I found out over several months' use, the Alinco DR-570T is right up there with the best of them. Read on to find out why!

#### **Specifications**

The manual claims a power output on the high setting of 45W and 35W for VHF and UHF, respectively, and 5W for each on low. Tests at 73 HQ showed that the 570 met or exceeded these specs. The high power levels are about as high as you'll find on any mobile rig on the market today.

Bear in mind that the maxim, "the more power out, the merrier," doesn't always hold true for repeater operation. The ideal situation is to be in reciprocity with a repeater, where both the mobile rig and the repeater begin to hear one another at roughly the same time as the mobile station approaches the repeater. I found, though, that the high power out/receiver sensitivity balance on the 570 is very good. Operating while approaching, and receding from, ten repeater systems in this area, there was reciprocity in all cases.

On 70cm, the 570 receives only in the amateur allocation (440-450 MHz), but on 2m it receives between 130-169.995 MHz. In many rigs, receiver sensitivity is optimized for the ham band, and drops off sharply out of band. This didn't appear to be the case with the 570-at least up-frequency from the 2m ham allocation-judging by the plethora of weather service stations and public service channels I received on 162-163 MHz and 150-160 MHz (recall that I do not live in a metropolitan area).



Front panel of the Alinco 570T.

#### **Features and Operation**

The 570 has nearly all the features that have become de rigueur for mobile rigs: full crossband duplex; memory, programmed, and open channel scan; tone encode; CTCSS (tone encode/decode) with 37 selectable tones; standard (±600 kHz for 2m and ±5 MHz for 70cm) and non-standard offsets; priority and call channel; and offset reverse.

Full duplex operation-also known as "telephone style" operation since you can both hear and talk at the same time-is one of my favorites. Hopefully, we will soon see more full duplex repeater sites springing up. One of the challenges in ham radio is to make our communications more effective and meaningful. Although there are times where being in either only the talk or listen mode is best, full duplex really helps an animated and creative discussion flow.

For some reason, some manufacturers don't seem to pay enough attention to heatsinking the finals to support lengthy key-down periods. I was first alerted to this while using another name's dual bander in full duplex, and the smell of melting vinyl wafted from the front passenger seat (on which the rig sat) after about five minutes. One of Alinco's predecessors, the 24T, quickly became too hot to touch when in full duplex.

Alinco addressed this problem in the 570the heat-sink fins have nearly three times the surface area of those on the 24T. It remains very warm, but still touchable, after 10 minutes of key-down.

The scan modes worked as advertised. The VFO scan is really just a programmed scan with the band edges as the scan boundaries (in memories 7 and 8). If the programmed

> scan is set within the band edges, and is activated, the rig does NOT jump to within the boundaries before starting to scan, but tunes until it gets within that range. It scans in one direction only, determined by the direction the VFO was last tuned (either up- or down-frequency), rather than oscillating between the two boundaries.

Memory functions are as simple as you can get with a rig that doesn't have direct frequency entry. To enter a memory into a cell takes four keystrokes and VFO and memory tun-

One of the local 440 MHz machines I regularly check into uses tone access. The tone encode worked as advertised on the rig. You see the actual sub audible tone frequency (e.g., 88.5 Hz) when in tone set mode, instead of a channel number some rigs show.

The non-standard offset is a little unusual-it works by putting the transmit frequency in memory 9, and tuning the VFO for the receive frequency. There is selectable VFO lock, and I discovered that the VFO automatically locks during transmit.

#### Manufacturer's Specifications

#### General

Power

VHF Receive: 130-169.95 MHz/Transmit: 144-147.995 MHz

UHF Receive/Transmit: 440-449.95 MHz

Mode F3 (FM)

5, 10, 12.5, 20, and 25 kHz Tune steps

Antenna Z 50Ω unbalanced, female UHF connector

13.8V DC

Receive (squelched) doesn't exceed 500 mA Current Drain

(13.8V DC)

VHF High/Low Power8A/4A Transmit

UHF High/Low Power7A/4A 5% "W x 2"H x 81/2"D

**Dimensions** Weight 3.74 lbs.

#### Transmitter

**Output Power** VHF High/Low 45W/5W

UHF High/Low 35W/5W

Variable Reactance FM (Phase Modulation)

Deviation ±5 kHz maximum

More than 60 dB below carrier Spurious **Emissions** 

Modulation

Microphone Electret condenser

#### Receiver

Receiving system Superheterodyne, dual conversion

VHF 1st 10.7 MHz, 2nd 455 kHz IFS

UHF 1st 30.825 MHz, 2nd 455 kHz

Sensitivity 0.30µV for 12 dB SINAD Selectivity

More than ±6 kHz at 6 -dB Less than ±12 kHz at -60dB

Audio Power 1.5-2.5W

Speaker Z 80

# UNICEN® \$12,000,000 Scanner Sale

Uniden Corporation of America has purchased the consumer products line of Regency Electronics Inc. for \$12,000,000. To celebrate this purchase, we're having our largest scanner sale in history! Use the coupon in this ad for big savings. Hurry...offer ends March 31, 1990.

#### \*\*\*MONEY SAVING COUPON\*\*\*

COUPON

COUPON

Get special savings on the scanners listed in this coupon. This coupon must be included with your prepaid order. Credit cards, personal checks and quantity discounts are excluded from this offer. Offer valid only on prepaid orders mailed directly to Communications Electronics Inc., P.O. Box 1045 – Dept. UNI3, Ann Arbor, Michigan 48106-1045 U.S.A. Coupon expires March 31, 1990. Coupon may not be used in conjunction with any other offer from CEI. Coupon may be photocopied. Add \$12.00 for

COUPON

COUPON

Regency TS2-T ..... \$259.95
Regency R1600-T .... \$239.95
Regency R1099-T .... \$99.95
Regency RH606B-T .... \$419.95
Regency RH256B-T ... \$294.95
Bearcat 200XLT-T2 ... \$229.95
Bearcat 800XLT-T ... \$184.95
Bearcat 800XLT-T ... \$229.95
Uniden HR2510-T ... \$229.95
Uniden HR2500-T ... \$274.95

\*\*\*\*VALUABLE COUPON \*\*\*

Uniden PRO500D-T2.....\$29.95

#### Bearcat 760XLT-T

List price \$499.95/CE price \$244.95/SPECIAL 12-Band, 100 Channel • Crystalless • AC/DC Frequency range: 29-54,118-174, 406-512, 806-956 MHz. Excludes 823.9875-849.0125 and 868.9875-894.0125 MHz. The Bearcat 760XLT has 100 programmable channels organized as five channel banks for easy use, and 12 bands of coverage including the 800 MHz. band. The Bearcat 760XLT mounts neatly under the dash and connects directly to fuse block or battery. The unit also has an AC adaptor, flip down stand and telescopic antenna for desk top use. 6-5/16" W x 1%" H x 7%" D. Model BC 590XLT-T is a similar version without the 800 MHz. band for only \$194.95. Order your scanner from CEI today.

#### **NEW!** Regency® Products

R4030-T Regency 200 ch. handheld scanner \$254.95
R4020-T Regency 100 ch. handheld scanner \$189.95
R4010-T Regency 10 channel handheld scanner \$114.95
R1600-T Regency 100 channel mobile scanner \$244.95
P200-T Regency 40 channel CB Mobile \$38.95
P210-T Regency 40 channel CB Mobile \$56.95
P220-T Regency 40 channel CB Mobile\$79.95
P300-T Regency 40 channel SSB CB Mobile \$137.95
P400-T Regency 40 channel SSB CB Base\$174.95
PR110-T Regency "Passport" size radar detector \$114.95
PR120-T Regency "micro" size radar detector \$144.95
MP5100XL-T Regency 40 Ch. marine transceiver \$139.95
MP5510XL-T Regency 60 Ch. marine transceiver \$159.95
MP6000XL-T Regency 60 Ch. marine transceiver \$209.95
MP2000XL-T Regency handheld marine trans\$189.95

#### Regency® RH256B-T

List price \$799.95/CE price \$299.95/SPECIAL 16 Channel • 25 Watt Transceiver • Priority The Regency RH256B is a sixteen-channel VHF land mobile transceiver designed to cover any frequency between 150 to 162 MHz. Since this radio is synthesized, no expensive crystals are needed to store up to 16 frequencies without battery backup. All radios come with CTCSS tone and scanning capabilities. A monitor and night/day switch is also standard. This transceiver even has a priority function. The RH256 makes an ideal radio for any police or fire department volunteer because of its low cost and high performance. A 60 Watt VHF 150-162 MHz. version called the RH606B-T is available for \$429.95. A UHF 15 watt, 16 channel version of this radio called the RU156B-T is also available and covers 450-482 MHz, but the cost is \$454.95.

#### \*\*\* Uniden CB Radios \*\*\*

R The Uniden line of Citizens Band Radio transceivers is styled to compliment other mobile audio equipment. Uniden CB radios are so reliable that they have a two year limited warranty. From the feature packed PRO 810E to the 310E handheld, there is no better Citizens Band radio on the market today.

PRO310E-T Uniden 40 Ch. Portable/Mobile CB. \$83.95
PRO330E-T Uniden 40 Ch. Remote mount CB. \$104.95
PRO500D-T Uniden 40 Channel CB Mobile \$38.95
KARATE-T Uniden 40 channel rescue radio \$53.95
GRANT-T Uniden 40 channel SSB CB mobile \$166.95
MADISON-T Uniden 40 channel SSB CB base \$244.95
PC122-T Uniden 40 channel SSB CB mobile \$119.95
PRO510XL-T Uniden 40 channel CB Mobile \$38.95
PRO520XL-T Uniden 40 channel CB Mobile \$56.95
PRO530XL-T Uniden 40 channel CB Mobile \$79.95
PRO540E-T Uniden 40 channel CB Mobile \$97.95
PRO640E-T Uniden 40 channel SSB CB Mobile \$137.95
PRO710E-T Uniden 40 channel SSB CB Base \$119.95
PRO810E-T Uniden 40 channel SSB CB Base \$174.95

\*\* Uniden Radar Detectors \* \*

Buy the finest Uniden radar detectors from CEI today.

TALKER-T2 Uniden talking radar detector ...... \$144.95

RD7-T Uniden visor mount radar detector ...... \$99.95

RD9-T Uniden "Passport" size radar detector ..... \$114.95

RD9XL-T Uniden "micro" size radar detector.....\$144.95

RD25-T Uniden visor mount radar detector ...... \$54.95

Bearcat® 200XLT-T2

List price \$509.95/CE price \$239.95/SPECIAL

12-Band, 200 Channel • 800 MHz. Handheld

Search • Limit • Hold • Priority • Lockout

Frequency range: 29-54, 118-174, 406-512, 806-956 MHz.

Excludes 823.9875-849.0125 and 868.9875-894.0125 MHz.

The Bearcat 200XLT sets a new standard for handheld scanners in performance and dependability.

This full featured unit has 200 programmable channels with 10 scanning banks and 12 band coverage. If you want a very similar model without the 800 MHz. band and 100 channels, order the BC 100XLT-T for only \$189.95. Includes antenna, carrying case with belt loop, ni-cad battery pack, AC adapter and earphone. Order your scanner now.

Bearcat® 800XLT-T2

List price \$549.95/CE price \$239.95/SPECIAL 12-Band, 40 Channel • No-crystal scanner Priority control • Search/Scan • AC/DC Bands: 29-54, 118-174, 406-512, 806-912 MHz. Excludes 823.9875-849.0125 and 868.9875-894.0125 MHz. The Uniden 800XLT receives 40 channels in two banks. Scans 15 channels per second. Size 9¼" x 4½" x 12½." If you do not need the 800 MHz. band, a similar model called the BC 210XLT-T is available for \$178.95.

Bearcat® 145XL-T

List price \$189.95/CE price \$94.95/SPECIAL 10-Band, 16 Channel • No-crystal scanner Priority control • Weather search • AC/DC Bands: 29-54, 136-174, 406-512 MHz.

The Bearcat 145XL is a 16 channel, programmable scanner covering ten frequency bands. The unit features a built-in delay function that adds a three second delay on all channels to prevent missed transmissions. A mobile version called the BC560XLT-T featuring priority, weather search, channel lockout and more is available for \$94.95. CEI's package price includes mobile mounting bracket and mobile power cord.

President® HR2510-T

List price \$499.95/CE price \$239.95/SPECIAL 10 Meter Mobile Transceiver . Digital VFO Full Band Coverage . All-Mode Operation Backlit liquid crystal display . Auto Squelch RIT • Preprogrammed 10 KHz. Channels Frequency Coverage: 28.0000 MHz. to 29.6999 MHz. The President HR2510 Mobile 10 Meter Transceiver made by Uniden, has everything you need for amateur radio communications. Up to 25 Watt PEP USB/LSB and 25 Watt CW mode. Noise Blanker. PA mode. Digital VFO. Built-in S/RF/MOD/SWR meter. Channel switch on the microphone, and much more! The HR2510 lets you operate AM, FM, USB, LSB or CW. The digitally synthesized frequency control gives you maximum stability and you may choose either pre-programmed 10 KHz. channel steps, or use the built-in VFO for steps down to 100 Hz. There's also RIT (Receiver Incremental Tuning) to give you perfectly tuned signals. With receive scanning, you can scan 50 channels in any one of four band segments to find out where the action is. Order your HR2510 from CEI today.

NEW! President® HR2600-T List price \$599.95/CE price \$299.95/SPECIAL

10 Meter Mobile Transceiver • New Features
The new President HR2600 Mobile 10 Meter Transceiver is similar to the Uniden HR2510 but now has repeater offsets (100 KHz.) and CTCSS encode.



BC760XLT 800 MHz. mobile scanner SPECIAL!

#### 

XE300-T Uniden Cordless Phone......\$69.95

If you purchase a scanner, CB, radar detector or cordless phone from any store in the U.S. or Canada within the last 30 days, you can get up to three years of extended service contract from Warrantech. This service extension plan begins after the manufacturer's warranty expires. Warrantech will perform all necessary labor and will not charge for return shipping. Extended service contracts are not refundable and apply only to the original purchaser. A two year extended contract on a mobile or base scanner is \$29.99 and three years is \$39.99. For handheld scanners, 2 years is \$59.99 and 3 years is \$79.99. For radar detectors, two years is \$29.99. For CB radios, 2 years is \$39.99. For cordless phones, 3 years is \$34.99. Order your extended service contract today.

OTHER RADIOS AND ACCESSORIES BC55XLT-T Bearcat 10 channel scanner ......\$114.95 BC70XLT-T Bearcat 20 channel scanner......\$159.95 BC175XLT-T Bearcat 16 channel scanner ...... \$156.95 R2066-T Regency 60 channel scanner.........\$149.95 R1099-T Regency 45 channel scanner...........\$109.95 TS2-T Regency 75 channel scanner......\$269.95 UC102-T Regency VHF 2 ch. 1 Watt transceiver...\$114.95 BPS5-T Regency 16 amp reg. power supply.....\$179.95 BP205-T1 Ni-Cad batt. pack for BC200/BC100XLT... \$39.95 B8-T 1.2 V AA Ni-Cad batteries (set of eight)......\$17.95 FBE-T Frequency Directory for Eastern U.S.A..... \$14.95 FBW-T Frequency Directory for Western U.S.A. .... \$14.95 RFD1-T Great Lakes Frequency Directory ...... \$14.95 RFD2-T New England Frequency Directory......\$14.95 RFD3-T Mid Atlantic Frequency Directory ...... \$14.95 RFD4-T Southeast Frequency Directory ...... \$14.95 RFD5-T N.W & Northern Plains Frequency Dir. .... \$14.95 ASD-T Airplane Scanner Directory ...... \$14.95 SRF-T Survival Radio Frequency Directory ...... \$14.95 TSG-T "Top Secret" Registry of U.S. Govt. Freq. ... \$14.95 TTC-T Tune in on telephone calls......\$14.95 CBH-T Big CB Handbook/AM/FM/Freeband......\$14.95 TIC-T Techniques for Intercepting Communications ... \$14.95 RRF-T Railroad frequency directory ...... \$14.95 EEC-T Embassy & Espionage Communications....\$14.95 CIE-T Covert Intelligence, Elect. Eavesdropping ... \$14.95 MFF-T Midwest Federal Frequency directory ..... \$14.95 A60-T Magnet mount mobile scanner antenna. . . . \$35.95 A70-T Base station scanner antenna ......\$35.95 A1300-T 25 MHz.-1.3 GHz Discone antenna.....\$109.95 USAMM-T Mag mount VHF ant. w/ 12' cable ..... \$39.95 USAK-T %" hole mount VHF ant. w/ 17' cable ..... \$35.95 Add \$4.00 shipping for all accessories ordered at the same time.

BUY WITH CONFIDENCE

Add \$12.00 shipping per radio and \$4.00 per antenna.

To get the fastest delivery from CEI of any scanner, send or phone your order directly to our Scanner Distribution Center." Michigan residents please add 4% sales tax or supply your tax I.D. number. Written purchase orders are accepted from approved government agencies and most well rated firms at a 10% surcharge for net 10 billing. All sales are subject to availability, acceptance and verification. All sales on accessories are final. Prices, terms and specifications are subject to change without notice. All prices are in U.S. dollars. Out of stock items will be placed on backorder automatically unless CEI is instructed differently. A \$5.00 additional handling fee will be charged for all orders with a merchandise total under \$50.00. Shipments are F.O.B. CEI warehouse in Ann Arbor, Michigan. No COD's. Most items listed have a manufacturer's warranty. Free copies of warranties on these products are available by writing to CEI. Non-certified checks require bank clearance. Not responsible for typographical errors.

Mail orders to: Communications Electronics. Box 1045, Ann Arbor, Michigan 48106 U.S.A. Add \$12.00 perscanner for U.P.S. ground shipping and handling in the continental U.S.A. For Canada, Puerto Rico, Hawaii, Alaska, or APO/FPO delivery, shipping charges are two times continental U.S. rates. If you have a Discover, Visa, American Express or Master Card, you may call and place a credit card order. 5% surcharge for billing to American Express. Order toll-free in the U.S. Dial 800-USA-SCAN. In Canada, dial 800-221-3475. FAX anytime, dial 313-971-6000. If you are outside the U.S. or in Michigan dial 313-973-8888. Order today. Scanner Distribution Center" and CEI logos are trademarks of Communications Electronics Inc.

Copyright © 1989 Communications Electronics Inc.

Sale dates 10/1/89 - 3/31/90

# For credit card orders call 1-800-USA-SCAN



#### **Consumer Products Division**

P.O. Box 1045 Ann Arbor, Michigan 48106-1045 U.S.A. For orders call 313-973-8888 or FAX 313-971-6000



HF Equipment Regular SALE IC-765 Xcvr/ps/keyer/auto tuner..... 3149.00 2699



IC-781 Xcvr/Rcvr/ps/tuner/scope .... 6149 5295



	200 Company (1996)	
IC-751A 9-band xcvr/.1-30 MHz rcvr	1699.00	1469
PS-35 Internal power supply	219.00	19995
FL-63A 250 Hz CW filter (1st IF)	59.00	
FL-52A 500 Hz CW filter (2nd IF)	115.00	10995
FL-53A 250 Hz CW filter (2nd IF)	115.00	10995
FL-33 AM filter	49.00	
FL-70 2.8 kHz wide SSB filter	59.00	
RC-10 External frequency controller	49.00	



PS-55 External power supply AT-150 Auto. antenna tuner (Special FL-32A 500 Hz CW filter	219.00 <b>199</b> <sup>95</sup> <b>44</b> 5.00 <b>369</b> <sup>95</sup> 69.00
UT-30 Tone encoder	64.50 18.50
IC-725 Ultra compact HF xcvr/SW rc	vr 949.00 <b>829</b> 95
IC-726 10-band xcvr/6m/.5-30MHz	rx 1299.00 1129
Other Accessories IC-2KL HF solid state amp w/ps IC-4KL HF 1KW out s/s amp w/ps EX-627 HF auto. ant. selector (Special PS-15 20A external power supply PS-30 Systems p/s w/cord, 6-pin plum MB Mobile mount, 735/751A/761A. SP-3 External speaker SP-7 Small external speaker	175.00 269% 175.00 159% ug 349.00 319% 25.99 65.00
CR-64 High stab. ref. xtal for 751A PP-1 Speaker/patch SM-6 Desk microphone	79.00 179.00 <b>164</b> %
SM-8 Desk mic - two cables, Scan AT-100 100W 8-band auto. ant. tuner AT-500 50CW 9-band auto. ant. tuner AH-2 8-band tuner w/mount & whip . AH-2A Antenna tuner system, only GC-5 World clock (Special)	89.00 445.00 389 <sup>95</sup> 589.00 519 <sup>95</sup> 758.00 689 <sup>95</sup> 559.00 499 <sup>95</sup>

# COM at AES

\* Large Stocks \* Fast Service **★ Top Trades** 

Accessories for IC-765, 781, 725 - CAL	L for Pr	rices
VHF/UHF bases	Regular	SALE
IC-275A 25w 2m FM/SSB/CW w/ps	1299.00	wanted to all Warry
THE CONTROL OF THE PROPERTY OF	1399.00	1199
	1399.00	79995
	1399.00	1199
IC-475H 100w 440 FM/SSB/CW	1599.00	1369
IC-575A 25w 6/10m xcvr/ps (Special)	1399.00	1129
IC-575H 25w 100w 6/10m xcvr	1699.00	1469
VHF/UHF/1.2GHz mobiles	Regular	Sale
IC-47A 25w 440 FM/TTP mic (Closeout)	549.00	36995
PS-45 Compact 8A power supply	145.00	13495
UT-16/Ex-388 Voice synthesizer	34.99	
SP-10 Slim-line external speaker	35.99	
IC-28A 25w 2m FM, TTP mic (Special)	469.00	37995
IC-28H 45w 2m FM, TTP mic (Special)	499.00	38995
IC-48A 25w 440-450 FM, TTP mic	509.00	44995
HM-14 Extra TTP microphone	59.00	
UT-28 Digital code squelch	39.50	
UT-29 Tone squelch decoder	39.50	
HM-16 Speaker/microphone	34.00	
IC-228A 25w 2m FM/TTP mic (Special)	509.00	37995
IC-228H 45w 2m FM/TTP scan (Special)	539.00	42995
IC-448A 25w 440 FM/TTP mic	599.00	51995
UT-40 Pocket beep function:	45.00	
IC-900A Transceiver controller	639.00	49995

\* Closeout Special . . .

IC-900A Transceiver controller with UX-29H 2m/25W and UX-39A 220/25W band units.

Package Price • \$89995

UX-19A 10m, 10w band unit	299.00 299.00 349.00 349.00 349.00 549.00	26995 31995 29995 31995
IC-901 Fiber Optic 2m/440 xcvr IC-1200A 10w, 1.2GHz FM (Closeout) IC-2500A 35w, 440/1.2GHz FM mobile IC-3210A 25w, 2m/440 FM/TTP IC-2400A 45w 2m/35w 440 FM/TTP	1199.00 699.00 999.00 739.00 899.00	59999 86999 63999
AH-32 2m/440 Dual Band mobile ant AHB-32 Trunk-lip mount  Larsen PO-K Roof mount  Larsen PO-TLM Trunk-lip mount  Larsen PO-MM Magnetic mount		
RP-1510 2m 25w repeater	1849.00 1649.00	1649

Due to the size of the ICOM product line, some accessory items are not listed. If you have a question, please call. All prices shown are subject to change without notice.


Top Trades! . We'll take your Clean Late Model gear in trade towards New ICOM Equipment.

Write or Call for our Quote Today! AES® \* Over 32 Years in Amateur Radio



Hand-helds Regular SALE IC-02AT/High Power... 409.00 34995 IC-04AT 440 (Closeout) 449.00 36995 IC-2SA 2m HT ...... 419.00 369% IC-2SAT 2m HT/TTP... 439.00 38995 449.00 39995 IC-3SAT 220 HT/TTP 449.00 39995 IC-4SAT 440 HT/TTP 429.00 37995 IC-2GAT 2m HT/TTP IC-4GAT 440MHz, TTP 449.00 38995 Special . . IC-32AT 2m/440 HT 629.00 54995

IC-12AT 1w 1.2GHz FM HT/TTP (Special) 473.00 34995 IC-12GAT 1w 1.2GHz HT/batt/cgr/TTP 529.00 46995 Aircraft band handhelds Regular SALE A-2 5W PEP synth. aircraft HT 525.00 47995 A-20 Synth. aircraft HT w/VOR 625.00 54995
Accessories for all except micros Regular BP-7 425mah/13.2V Nicad Pak - use BC-35 79.00 BP-8 800mah/8.4V Nicad Pak - use BC-35 79.00 BC-35 Drop in desk charger for all batteries 79.00 BC-16U Wall charger for BP7/BP8
Accessories for IC and IC-O series Regular BP-2 425mah/7.2V Nicad Pak - use BC35
For other HT Accessories not listed please CALL Receivers R-71A 100kHz to 30MHz receiver \$999.00 869% RC-11 Infrared remote controller 70.99 FL-32A 500 Hz CW filter 69.00 FL-63A 250 Hz CW filter (1st IF) 59.00 FL-44A SSB filter (2nd IF) 178.00 159% EX-257 FM unit 49.00 EX-310 Voice synthesizer 59.00 CR-64 High stability oscillator xtal 79.00 SP-3 External speaker 65.00 CK-70 (EX-299) 12V DC option 12.99 MB-12 Mobile mount 25.99 R-7000 25MHz-2GHz rcvr (Special) 1199.00 999% RC-12 Infrared remote controller 70.99 EX-310 Voice synthesizer 59.00 TV-R7000 ATV unit 139.00 129% AH-7000 Radiating antenna 99.00 R-9000 100KHz-2GHz ail-mode rcvr 5459.00 4699







Use your



Toll Free in Wisconsin: 1-800-242-5195 Order Toll Free: 1-800-558-0411 FAX: 1-414-442-8866

# EUR ELECTRONIC SUP

5710 W. Good Hope Road; Milwaukee, WI 53223 • Phone (414) 358-0333

WICKLIFFE, Ohio 44092 28940 Euclid Avenue Phone (216) 585-7388 Ohio WATS 1-800-362-0290 Outside 1-800-321-3594

621 Commonwealth Ave. Phone (407) 894-3238 Fla. WATS 1-800-432-9424 Outside 1-800-327-1917

1898 Drew Street Phone (813) 461-4267 No In-State WATS

**AES® BRANCH STORES** 

No Nationwide WATS

1072 N. Rancho Drive Phone (702) 647-3114 No In-State WATS

Outside 1-800-634-6227

**Associate Store** ORLANDO, Fla. 32803 CLEARWATER, Fla. 34625 LAS VEGAS, Nev. 89106 CHICAGO, Illinois 60630 **ERICKSON COMMUNICATIONS** 5456 N. Milwaukee Avenue Phone (312) 631-5181

Outside 1-800-621-5802

I find the reverse toggle useful. I use it mainly to see if I have come into range of my contact's direct signal, so we tie up the repeater as little as possible.

#### **Unusual Features**

The first thing that struck me about the 570 was the amount of separate controls there are for each band. The LCD display shows the frequencies for both the main and subband. The only difference between the main and subband is that you transmit only on the main band; other than that you can receive on both (even simultaneously) and separately adjust the AF, squelch, and VFO. This lets you monitor both bands without pressing even a single keystroke-and if both are active at the same time, and you want to focus on the main band activity, just press the MUTE button to attenuate the subband audio by 20 dB. Press TWIN if you want to shut the subband off entirely. You have effectively two separate rigs under one cover

The band/sub key swaps 2m and 70cm between the main and subband. Each band contains either 2m or 70cm frequencies only, at one time.

The 570T can be turned into a crossband repeater with no modification! Just take the top cover off (seven screws) and find the pushbutton behind the front panel on the left-hand side as you look at the front panel.

ABX puts the subband frequency into the main band whenever there's activity on it, and keeps it there for a few seconds after it becomes inactive. The bell function tells you of activity on a channel, even when your AF is turned all the way down.

I think the most impressive features of the 570 by far are its tactile and auditory aids, critical for mobile work since you need to keep your eyes on the road as much as possible. All 20 controls are located on the front panel, and most of the pushbutton controls are large enough to accommodate the broadest (and clumsiest) fingertips. In fact, the six dual-function pushbuttons along the bottom edge of the front panel have unique raised patterns on their surfaces which let your fingertip quickly find the right control. Nice touch!

Alinco almost went overboard with all the beeping indicators they've included. There are series of beeps to tell you when you're passing a MHz point while going up-freq, while going down-freq, while passing 1/2 MHz points, and while passing channels in memory. Using this with the 1 MHz rocker switch to the left of the display, you can quickly get well within 1/2 MHz of your desired channel without even glancing at the rig! If the beeping drives you to distraction, however, you can just shut them off with the beep toggle.

#### Manual

I found the rig's control setup intuitive, and so didn't consult the manual very much. If you need to, however, you'll find it modest but well organized. It is 25 photocopied pages, including pictorials of the front panel and LCD display, with numbered controls and indicators keyed to their descriptions in the first seven pages. The English text is formal in places but still very easy to understand. At this writing, Alinco is already shipping a more polished manual.

#### **Nit-Picks**

There are areas on any rig that can be improved. My suggestions for the 570 are:

Do not hard-partition the twenty memories. It's now set at 10 each for the two bands. You are much more likely to use many more memories for 2m than for 70cm.

Include standard offset directions as defaults. For example, receive channels between 147-147.375 MHz typically have a positive offset. On this rig, you have to set the offset, anyway, and it wouldn't take any more work to reset an offset for an unconventional channel pair.

Add detent and/or a sidetone for the DTMF keypad on the mike. With this pad, I always feel a little unsure when entering an autopatch number, resetting code for our repeater, etc.

In programmed scan, it would be nice if the VFO would jump to the scan area when this scan is activated. As is, at the scan rate of nearly 1/2 minute/MHz, it can take up to five minutes for the rig to tune to a given bounded area.


Put the transmit and receive channels for the odd offset into two memory channels, or have a selectable offset function. Tuning the receive frequency on the VFO is a bit of a hassle.

#### Conclusion


I used the 570 nearly daily for several months on both bands, and it didn't give me a whit of trouble. Audio reports were all very good to excellent. I was glad to see that Alinco zapped the design bug that caused the 24T to empty its memories every few weeks.

I recommend the Alinco DR-570T wholeheartedly. The few faults I found with it are minor. It is nearly as full-featured as you can want, and certainly one of the safest mobile rigs to operate that you will find anywhere! 73

#### 108-1000 MHZ RADIO DIRECTION FINDING



- \* Interference Location
- \* Stuck Microphones
- ★ Cable TV Leaks
- \* ELT Search & Rescue



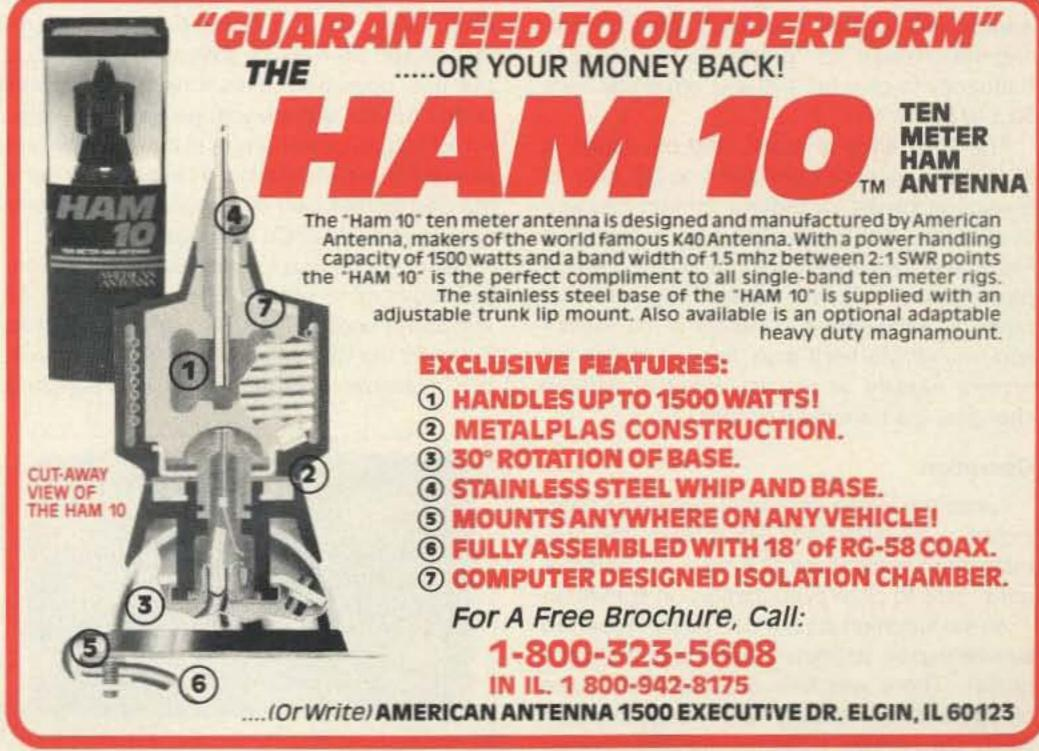
New Technology (patented) converts any VHF or UHF FM receiver into a sensitive Doppler shift radio direction finder. Simply plug into receiver's antenna and external speaker jacks. Models available with computer interface, synthesized speech, fixed site or mobile - 108 MHz to 1 GHz. Call or write for details.

DOPPLER SYSTEMS, INC.

P.O. Box 31819

(602) 488-9755 Phoenix, AZ 85046 FAX (602) 488-1295

**CIRCLE 13 ON READER SERVICE CARD** 



CIRCLE 92 ON READER SERVICE CARD

# 73 Review by C.L. Houghton WB6IGP

The AEA MX-6S

6 Meter SSB/CW HT

Advanced Electronic Applications Inc. PO Box C-2160 Lynnwood WA 98036-0918 (206) 775-7373 Price Class: \$320

#### World wide hamming from a hand-held transceiver!

ix meter SSB/CW in a handheld radio? You don't run into this kind of rig very often. This arrangement, however, makes a lot of sense. Six meters is like 10m: When the band is dead, no amount of output power works for skip wave, but when the band is up, you can work the world with a watt or less!

#### What It's About

The frequency coverage as supplied covers 50.1 to 50.150 MHz, and 50.200 to 50.250 MHz, using a variable crystal oscillator (VXO) giving 50 kHz of range per crystal. The

first crystal covers 50.125 MHz, a common calling frequency. You select the two crystals by choosing channel "A" or "B" on the radio's top panel.

Rotating the VXO control knob adjusts frequency (top panel, upper right). A 180 degree rotation of the knob gives a 50 kHz adjustment per channel crystal. The dial scale is in 5 kHz increments. This is more than adequate as most of the six meter SSB DX use is in the first 50 kHz or so of the band. Only during periods of very high activity would you want to use another frequency, possibly setting the channel "B" crystal 50 kHz lower in frequency to give full 100 kHz coverage from 50.1 to 50.2 MHz.

The VXO knob is small, and the range is wide when you consider that you get only 1/2 revolution sweep, so getting right on frequency takes the fine touch. Fortunately, there's a Receive Incremental Tuning (RIT) control (top panel, upper left) that covers only 1/10 that range (5 kHz) range in nearly a full revolution-making it very easy for you to set the receive exactly where you want it, without changing the transmit frequency.

#### Operation

I used the HT on several mountaintop trips, including the ARRL 10 GHz contest. The contacts that I made were all Southern California ones, due to poor propagation on 6 meters.

All the feedback on the DX Handy I received was very good, especially reports on the audio quality. There was little distortion; my voice characteristics were still very recognizable on SSB. On receive I had no trouble copying weak signals, due to this unit's high sensiti-



Photo A. Front and top panel of the DX Handy. This 51/2" x 21/2" x 11/2" 6m 1 Watt SSB/CW transceiver weighs less than 2 pounds!

vity. Also, the radio was not troubled with overloading or crossmod interference when operating close to several very high-power TV and FM transmitting stations. At the test bench with the antenna removed from the DX Handy, I found no birdies whatsoever.

#### Internal Data

The MX-6S is powered by 6 internal dry "AA" batteries, with an additional spacer for NiCd battery operation. The 6 dry batteries total 9 volts with the spacer in place. However, when using NiCd batteries the spacer is removed and an extra or seventh cell (NiCd) is put into operation. This seventh NiCd cell brings the NiCd pack voltage up to 9.1 volts. An additional good feature is that the cells are all individual cells and not a full pack, allowing the user to make up an easy-to-repair battery system of dry or NiCd batteries.

Per the manufacturer's recommendation, the radio must not be operated from a 12 volt power source. This will damage the radio and void the warranty. With a 12 volt source, use a simple voltage regulator to supply a



Photo B. Bottom panel of the DX Handy.

maximum of 9.5 volts.

[Ed. note... Those interested in going mobile with the DX Handy should consider buying the Radio Shack Archer Universal DC Auto Adapter (#270-1560, \$11.95). This adapter plugs into the cigarette lighter jack and has five output voltage choices, including 9 VDC, and six easily-swapped power connectors, including the one that mates with the DX Handy power connector.

The adapter is rated to 300 mA at 9 VDC, putting it well within range for using the DX Handy on receive (RX rated current drain: 70 mA).

The rig's current drain on transmit is rated at 400 mA, 100 mA beyond the adapter's rating at 9 VDC. I enjoyed a 45-minute contact with Bob W1BDC with the Handy, however, including several transmissions exceeding five minutes, with no troubles. If you plan to do a lot of transmitting with this supply, however, it wouldn't hurt to keep a supply of 1A fuses at hand....de NS1B]

The MX-6S has good frequency stability because of the crystal VXO and its varactor-controlled adjust circuitry (RIT). I did find that setting the frequency was somewhat less than accurate because the antenna was in the way of a direct observation. The dial calibration is very close to the antenna BNC connector. When the whip antenna was in use there was a slight parallax problem, but this situation doesn't cause much difficulty during normal operation.

#### Antenna

The supplied long whip (4'4") antenna was very effective. To be sure, an antenna close to ¼λ long at 6m can be unwieldy! For me, however, the gain/convenience trade-off is well worth it, since I would use this rig to spot band openings, and then head home to the base station when an opening occurs.

You can, however, further improve the field operation. A QSO with Bill KB6MCU on 6m SSB gave me a great idea: Use a small portable camera tripod as the base or counterpoise part of the whip antenna, mount the whip on the top of the camera tripod, and connect the radio with a short section of coaxial cable for portable operation. I tried it with a lightweight camera tripod and the perform-

#### INTRODUCING OUR NEW COMPUTER-CONTROLLED

#### **REP-200 REPEATER**


you always thought a computer-controlled repeater had to be expensive, LOOK AGAIN! You could easily spend this much just for a controller.

As always, Hamtronics strives to give superb performance at modest cost! In this case, a premium repeater with versatile computer control, autopatch, and many dtmf control features at less than many charge for a bare-bones repeater!

We don't skimp on rf modules, either! Check the features on R144 Receiver, for instance. GaAs FET front-end, helical resonators, sharp crystal filters, hysteresis squelch.

We completely re-thought the whole idea of what a repeater should be, to give the best features at the lowest cost.





- Available for the 10M, 6M, 2M, 220MHz, 440MHz, 902MHz ham bands. FCC type accepted models also available for vhf and uhf commercial bands. Rugged exciter and PA, designed for continuous duty.
- Power output 15-18W (25W option) on 2M or hi-band; 15W on 220MHz; 10W on
- Accessory add-on PA's available with power levels up to 100W.
- Five courtesy beep types, including a pleasant multi-tone sequence.
- AUTOPATCH: either open or closed access, toll-call restrict, auto-disconnect.
- Reverse Autopatch, two types: auto-answer or ring tone on the air.
- DTMF CONTROL: over 45 functions can be controlled by touch-tone. Separate 4-digit control code for each function, plus extra 4-digit owner password.
- Owner can inhibit autopatch or repeater, enable either open- or closed-access for repeater or autopatch, and enable toll calls, reverse patch, kerchunk filter, site alarm, aux rovr, and other options, including two auxiliary external circuits.
- · The cwid message, dtmf command codes, and owner-specified default parameters for cor and cwid timers and tones are burned into the eprom at the factory.
- Cw speed and tone, courtesy beep and tail timers, and courtesy beep type can all be changed at any time by owner-password-protected dtmf commands.
- Many built-in diagnostic & testing functions using microprocessor.
- · Color coded led's indicate status of all major functions.
- Welded partitions for exciter, pa, receiver, and controller. PEM nuts for covers.
- 3-1/2 inch aluminum rack panel, finished in eggshell white and black.
- Auxiliary receiver input for independent control or cross linking repeaters.

There are many other features, too numerous to mention. Request catalog for full details.

#### **HIGH PERFORMANCE XMTRS &** RCVRS FOR REPEATERS, AF & DIGITAL LINKS, TELEMETRY, ETC.

FM EXCITERS: kits \$99, w/t \$169, 2W continuous duty. TCXO & xtal oven options available. FCC type accepted for com'l uhf & hi bands.

- TA51 for 10M, 6M, 2M, 150-174, 220MHz.
- TA451 for uhf.
- TA901 for 902-928MHz, 0.5W out (w/t only, \$169).
- VHF & UHF AMPLIFIERS. For fm, ssb, atv. Output

from 10W to 100W. Several models, kits starting at \$79



resonator front end for exceptional selectivity: >100dB at ±12kHz (best available anywhere!) Flutter-proof hysteresis squelch; afc tracks drift.

- R451 UHF FM RCVR, similar to above
- R901 902-928MHz FM RCVR. Triple-conversion, GaAs FET front end.
- R76 ECONOMY FM RCVR for 10M, 6M, 2M, 220MHz, w/o helical res. or afc. Kits \$129.

- For complete info, call or write for FREE 40-page catalog.
Send \$2 for overseas air mail. For casual interest, check reader service; allow 3-4 weeks.

- Order by mail, fax, or phone (answering machine off hrs).

- Use VISA, Mastercard, check, or UPS C.O.D. (\$3 fee).

- Min. \$3 S&H charge for first pound plus add'l weight & ins.

Weather satellite & AM aircraft rcvrs also available.




If you prefer a plain-vanilla or kit repeater, you couldn't find a better value than our original REP-100 REPEATER

Same fine rf modules as REP-200 but with COR-4 Controller. Can add autopatch, dtmf decoder, CTCSS, either now or later. Kit only \$675, w/t \$975.


#### ACCESSORIES

COR-3 REPEATER CONTROLLER kit. Features adjustable tail & time-out timers, solid-state relay, courtesy beep, and local speaker amplifier ......\$49

CWID kit. Diode programmed any time in the field, adjustable tone, speed, and timer, to go with COR-3 .....\$59

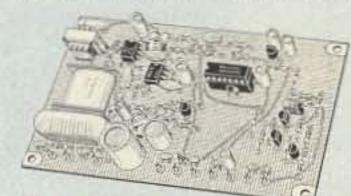


NEW COR-4 kit. Complete COR and CWID all on one board for easy construction. CMOS logic for low power consumption. Many new features. EPROM programmed; specify call ... \$99




NEW TD-3 SUBAUDIBLE TONE DECODER/ENCODER kit. Adjustable for any tone. Designed especially for repeaters, with remote control activate/deactivate provisions ......\$24

TD-2 TOUCH-TONE DECODER/CON-TROLLER kit. Full 16 digits, with toll-call restrictor, programmable. Can turn 5 functions on/off. Great for selective calling, too! \$79



AP-3 AUTOPATCH kit. Use with above for repeater autopatch. Reverse patch & phone line remote control are std . \$79

AP-2 SIMPLEX AUTOPATCH Timing Board kit. Use with above for simplex operation using a transceiver ......\$39



MO-202 FSK DATA MODULATOR kit. Run up to 1200 baud digital signals through any fm transmitter with full handshakes. Radio link computers, telemetry gear, etc. .....\$39

DE-202 FSK DEMODULATOR kit. For receive end of link. .....\$39

9600 BAUD DIGITAL RF LINKS. Lowcost packet networking system, consisting of new MO-96 Modem and special versions of our 220 or 450 mHz FM Transmitters and Receivers. Interface directly with most TNC's. Fast, diode-switched PA's output 15 or 50W. Call for more info on the right system for your application!

#### GaAs FET PREAMPS

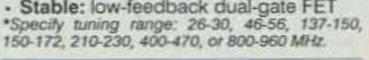
at a fraction of the cost of comparable units!

LNG-(\*) **ONLY \$59** 



FEATURES:

- Very low noise: 0.7dB vhf, 0.8dB uhf High gain: 13-20dB, depends on freq
- Wide dynamic range resist overload Stable: low-feedback dual-gate FET





GaAs FET PREAMP

ONLY \$24/kit, \$39 wired/tested

 GaAs FET Preamp similar to LNG, except designed for low cost & small size. Only 5/8"W x 1-5/8"L x 3/4"H. Easily mounts in many radios.


\*Specify tuning range: 25-35, 35-55, 55-90, 90-120, 120-150, 150-200, 200-270, or 400-500

ONLY \$79/kit, \$99 wired/tested

 GaAs FET Preamp with features similar to LNG series, except automatically switches out of line during transmit. Use with base or mobile transceivers up to 25W. Tower mounting brackets incl. \*Specify tuning range: 120-175, 200-240, or 400-500 MHz.

#### HELICAL RESONATOR **PREAMPS**

Preamps with 3 or 4 section helical resonators reduce intermod & crossband interference in critical applications. MODEL HRA-(\*), \$49 vhf, \$94 uhf. \*Specify tuning range: 142-150, 150-162, 162-174, 213-233, 420-450, 450-470.



### RECEIVING

Low noise converters to receive vhf and uhf bands on a 10M receiver. Choice of kit with case & BNC jacks, kit with pcb only, or w/t unit in a case. Other models available for other in/out ranges & atv. Request catalog for complete listings. VHF input ranges avail: 136-138,

144-146, 145-147, 146-148, 220-222, 222-224; kit less case \$39, kit w/case \$59, w/t in case \$89.

UHF input ranges avail: 432-434, 435-437; kit less case \$49, kit w/case \$69, w/t in case \$99.

902-928 MHz converts down to 422-448 or 430-450 range. Same price as uhf.

#### TRANSMITTING CONVERTERS

XV2 for vhf and XV4 for uhf. Models to convert 10M ssb, cw, fm, etc. to 6M, 2M, 220, 432, 435, and for atv. 1W output. Kit only \$79. PA's up to 45W available. Request catalog for complete listings.

OUR 27TH YEAR!

# hamlronics, inc.

65 MOUL RD. - HILTON NY 14468-9535

Phone: 716-392-9430 -- FAX: 716-392-9420 Hamtronics is a registered trademark. Copyright 1989, Hamtronics, Inc. All rights reserved.

CIRCLE 57 ON READER SERVICE CARD

# Ultra Comshack 64

**Engineering Consulting** 583 Candlewood St. Brea, CA. 92621 Tel. (714) 671-2009 Price Class: \$350, plus options

#### Remotely control your ham shack station from your HT.

ave you ever thought of owning your own repeater or operating your own remote base system? Have you been late for a schedule because you were unable to get to your station on time? Or just wanted to operate DX while sitting in the shade of a big tree in the backyard? If you answer yes to any of these questions, read on!

#### Run the Shack In Absentia

Ultra Comshack 64, a package that allows you to remotely control your ham shack, consists of one or more small PC boards that plug into a Commodore 64/128 computer, and a program on a floppy disk or optional ROM cartridge (see photos A and B). There are four modes of operation in this system, which include: HF remote and VHF remote base, repeater controller, autopatch, and code practice. A new feature supports a packet interface.

#### First Glance

Initially, the box of wires, cables, and PC boards along with a 30-page Users Manual and a 51/4" Commodore formatted disk, was a little overwhelming. I had a chance to compare the old and new systems manuals, however, and found the new one vastly superior. The new manual is typeset; well laid out; contains additional information, including the packet feature; and has clearer diagrams.

#### System Needs

Along with the Ultra Comshack 64's main control board and software, you need a Commodore 64, 64C, or 128 computer, with a monitor and a floppy disk drive. Next, you need a dual-band (or separate VHF/UHF) transceiver as the base repeater or control link. The transceiver combination is used in full duplex mode, and therefore requires an antenna system that will work full duplex.

[Ed note... Ultra Comshack 64 does not easily interface, if at all, with the Commodore 128D, a graphically enhanced version of the C-128. In the first case, the C-128D port ar-




Photo A. The essential hardware for Ultra ComShack 64. The software comes either on floppies or in a cartridge that plugs into the back of the C-64.



Photo B. The Ultra ComShack 64, with the software on the cartridge, installed in the Commodore 64. The program Main Menu is displayed on the monitor. The IC-761 is the remote HF base (not yet entered as remote #1 on the Main Menu).

rangement is different from that on the C-128 and is physically incompatible with the Ultra Comshack cards. Second, the Ultra Comshack program depends on the drive ROM configuration to run, and this chip differs from the one in the internal drive of the 128D.]

The remote bases must support a serial data communications port to allow the computer to directly control VFOs and other controls on the radio. Some of the rigs that will work include the Kenwood TS-940/440/711/ 811, the ICOM IC-735, and the Yaesu FT-757/ 767/980/727R.

The last radio you need is a dual-band handheld, such as the Yaesu 727, a dual-band mobile unit like the Kenwood 701, or any other VHF/UHF radio combination. This radio is used for all operations on the system over the base repeater. The control transceiver must have a touch-tone (DTMF) pad because all control operations on the Ultra Comshack are keyed with touch tones. Once the system is running, the software disables the computer keyboard.

#### Installation

With the many features the advanced controller offers, I decided to begin with a simple installation: one remote HF base and the autopatch.

All the cables, and the connector I needed for the CS64S controller board, were included. The CS64S controller plugs into the expansion port of the Commodore. A cable harness, consisting of three multiconductor cables about three feet long, terminates to a 22-pin edge connector that plugs into the CS64S to connect the rigs to the interface.

Also in the wiring harness were additional cables and connectors for various ports on the Commodore. The Users Manual has connection information for the above-mentioned HF/VHF/UHF transceivers. My original station layout required longer lengths of interconnecting cables, so after a short call to Engineering Consultants, I lengthened the cables to 10 feet each. Connecting to the HF remote base requires a mike,

Push-To-Talk, headphone, and serial computer interface connections. The manual adequately covers installation.

My full duplex control link or base repeater consisted of a Kenwood 2600 2m HT for transmitting, and a TH-45AT 70cm HT for receiving. The CS64S interface requires a squelch signal from the control link receiver. After poking around inside the TH-45AT, and making a second call to Engineering Consultants, I found the signal I was looking for. The System Manual has examples of what to look for when trying to find the squelch signal, which I found useful.

After connecting the mike and PTT signals to the link transmitter (TR-2600), and the Au-



# The Magnificent Six Gives You More Power



#### **DR-570T**

Set your sights for dual!

The Alinco DR-570T "Twin Bander" has dual LCD readout, volume, squelch and tuning controls. Double barrelled power with 45W on 2M and 35W on 70 cm, plus simultaneous receive on both bands or intermix with four modes of scan. The DR-570T will win the "battle" with its illuminated front function panel and LCD readout, readable in any lighting conditions. Don't let the "Tiny" DR-570T fool you! It's fast, and leaves the competition in the dust with many standard features you expect. Cross band repeat with the flick of a switch. Full duplex, 20 memory channels, call channels, 16-key DTMF Microphone, and subtones are just a few. "Reach" for the DR-570T



Best Dual Value on the Market!

The Alinco DR-510T has most of the outstanding features of it's sister the DR-570T, including 14 memory channels, cross band duplex and cross band repeat. The multi color LCD display, and simple tune control panel makes simplicity the key word. The DR-510T with 45/35 watts is the best, feature-packed dual bander on the Amateur market today. See the DR-510T along with the other Alinco "Magnificent" ones at your favorite dealer today!

#### **DJ-500T**

Power-Packed Dual Handi!
20 Memory channels, subtones, builtin DC to DC, 700 mah nicad
battery, LCD readout with
6W on 2M and 5W on 70
cm (with optional battery)
call channels, DTMF
Touchtone, and direct
keyboard entry, are just
the few winning features
of the Alinco DJ-500T
Dual Band Handheld.
Easy to use, and Value
Priced at your Alinco
Dealer.

#### DR-110T&R-410T

Tiny 2M Power From Alinco!

DR-110T, this 2M Alinco, enters the nineties a proven winner with the "reputation" of best value. The DR-110T packs a powerful 45W on 2M and sports all the features you expect in todays transceivers. Tuning is a snap with the multi-functioned easy-to-see keyboard, 14 memory channels, subtones, scan, multi-colored LCD readout, reverse, are a few of the many features of the DR110T. The mobile of the future — today! DR-410T available for 70 cm.



#### **DJ-100T&DJ-200T**

Best 2M Micro Value Anywhere!

The Alinco DJ-100T is "Magnificent" for its tiny size, but stands up to the competition with power and capability. 10 memory channels store offsets and

ity. 10 memory channels store offsets and subtones. Has LCD readout with call channel and reverse at your fingertips. 500 mah battery with direct DC to DC is standard. 3W on standard battery, 6W on optional battery leaves the competition in the dust! DJ-200T for 220 MHz.

#### **DJ-160T&DJ-460T**

2M H/T is here! And wow!

"Bells & Whistles" is a tame word to use for the new DJ-160T, newest "Magnificent" one from Alinco. Keyboard entry is just one of four ways to enter a frequency in the extended receiver (137-173.995 Mhz) of the DJ-160T. You can store duplex/simplex pairs in any of 20 Memories, or Call Channel, with offsets, and any of 38 encoding subtones. Choose one of 3 scan modes, "Band" "Program" or "Memory" and one of five step ranges in VFO. Priority mode can be used in VFO, Memory or Call. "Dual Watch" allows the DJ-160T to

scan 3 seconds alternately on CALL, VFO or one MEMORY. "Pager" is for group or single person alert. Other features include: Auto "Battery Save", Auto "Power Off", and 2-Memory Autodialer. Get 3-watts on standard 700 mah battery, or increased power from built-in DC to DC. or optional 12V battery. The Alinco DJ-160T, now the "Top Gun" with the competition today! DJ-460T for 70cm.



ALINCO ELECTRONICS, INC. 20705 S. WESTERN AVE., SUITE 104, TORRANCE, CALIFORNIA 90501 TEL: (213) 618-8616 • FAX: (213) 618-8758

dio Out and Squelch from the link receiver (TH-45AT), I proceeded to plug in the various cables and boards to the C-64. With the hardware installed and cabled, I gave the installation a final check, and turned on the computer to configure the software.

IMPORTANT: Before making any connections between equipment, or plugging any boards into the computer, make sure all power is turned OFF! Plugging cards into the Commodore while it is powered could damage both Ultra Comshack hardware and the computer!

#### Software

I use version 7.4 software, the latest at the time I wrote this review. Most of the defaults were acceptable for the first installation. The new software release is menu driven. I found that the Systems manual clearly answered whatever questions cropped up about the software.

#### Operating the Program

The main program loaded and executed without a fault, and the operating screen displayed the system status and option configuration. Of particular interest was the status of the remote base unit and the link transmitter/ receiver. A large dot was in the row next to the radio, in a column for Transmit or in a column for receive. At the bottom of the display is incoming command data from the link radio. Seeing the digits that I keyed into the keypad of my HT was useful. I used this feature to get used to the timing of the data entry operation. The computer monitor doesn't need to be on all the time, only when you wish to monitor system operation.

The current software supports over 100 commands. Table 1 is a list of some of the commands supported in version 7.4. At first I carried around a list of the commands, but I soon started using the Macro feature, which allows you to pre-define complex command sequences and access them with simple commands. Changing VFOs, beam headings, and other operations, are easy with macros. Every command the system recognizes is spoken by a voice synthesizer built into the software. The voice is a little crude, but understandable, and a must for proper operation.

#### Inverter Stage Mod

I soon found that all the functions on the TS-440S remote base were not changing as they should. I soon learned that, given my software version, and my hardware, I needed to install an inverter stage in the serial data link to the remote base. The CS64S interface has provisions for this feature, and required only a 2N2222 and two  $10k\Omega$  resistors. After performing the modification, which was outlined in the Systems manual, the remote base worked as it should.

#### Making a QSO

My first contact through the remote base was checking into the local 10-10 Wind Farms net. During the contact, I started by standing

next to the system, watching it function and gaining confidence in its operation. As my confidence increased, I slowly moved into other rooms of the house, and finally outside. The usefulness of the macro feature soon became apparent as I used the remote base. Once I knew what I was doing, I operated the remote base from a friend's station about five miles down the road.

#### Autopatch

The autopatch supports both incoming and outgoing calls. I plugged the family phone line into the RJ11 connector on the CS64S interface board and tested the autopatch. When the controller detects an incoming call, the system pages the operator over the 2 meter link transmitter. The system user can then enter the proper code on his transceiver keypad, and answer the call. You can configure the paging mode to page in different ways, depending on your preference.

I tested the autopatch from my front yard. With only one phone line in the house, I resorted to talking with my helper, our eight-year-old son, Eric, on the cellular phone in my truck. This was an impressive feat; the Ultra Comshack worked great. I also succeeded in the opposite direction, by placing a call from my HT to the phone in the truck.

The software allows the operator to restrict

#### Remote 1 and 2 Command Examples

Command	Function
CorD	Scan Up or Scan Down
7	Stop scanning
#A	Change to LSB Mode
#B	Change to USB Mode
#C	Change to AM Mode
#D	Change to FM Mode
#0hhmmss	Set time in HH:MM:SS format
5A	Split on
5B	Split off
XXX*XXXXA	Enter VFO A frequency
#•B	Rotate 10 degrees clockwise
Autopatch	Command Examples
Command	Function
•5	Answer an autopatch page
*4XXXXXXX	Quick dial user entered number
•#	Hang up phone and end patch

outgoing calls to certain numbers, area codes, and prefixes. This is an important feature if the autopatch is to be left open for other users.

#### Other Options

Rotor Control: Rotor control is accomplished with the HM-1 (\$50) beam rotator control option. This hardware, along with the CS-8 (8-latch and relay control card), allows the user to control the Ham "M," Ham 4, or similar (CDR) rotator control box. The HM-1 interface samples meter voltage to determine beam heading. The voice synthesizer announces beam heading. This option allows for ± one degree accuracy with zero to 360 degree rotation control.

Relay Control: There are a total of 16 possible on/off control options available. The CS-8 relay control card (\$80) provides for eight and the PK-8 provides the second group of eight. If the HM-1 beam rotator control option is being used, three of the eight control points on the CS-8 are used, leaving 13 for the station operator to use as needed. You can use these on/off control points to turn an amplifier on and off, change antennas, or any other function controlled by either a relay or an open collector transistor switch.

Talking Meters: Using the the PK-8 expansion interface, you can install two talking meters into the system. Each of the two analog meters can read a DC voltage greater than 12 volts. The hardware allows for calibration at the DC inputs. By setting a scale factor in software configuration, you set the range of voltage each meter can monitor. You can set a minimum and maximum trigger point for each meter, and a user-defined macro will be executed when one of the two extremes are reached. A user-defined message is then spoken by the voice synthesizer, announcing the condition. You can use this feature to monitor SWR levels on the remotes, temperature at the remote site, battery voltages, or whatever DC voltage the operator wishes to monitor.

Autoboot Cartridge: You can obtain a personalized program cartridge with the system parameters which will give the system the ability to operate without a disk drive. With the cartridge installed, the Commodore automatically runs the Ultra ComShack software at power on or at reset. You can still use the disk drive, to log if desired, and to load other configuration files. This option enables the Commodore to autoload and execute after a power outage or remote reset.

My C64 would occasionally hang due to power line noise, so the autobooting cartridge really helped when I wasn't near the system. Engineering Consulting provided the necessary software routines to copy configuration file number 1 from your working disk to a disk sent to them for programming the EPROM Autoboot Cartridge (\$100).

Remote Reset: Occasionally, you might need to reset the computer and re-loaded the Ultra ComShack software. If you're not near the station, you have to use a remote method. You can do this with the TSDQ,

4-digit touch-tone sequence decoder and latch. This device operates separately from the computer, receiving its audio directly from the link receiver. You need the Auto Boot Program Cartridge for the remote reset.

storage battery to power the computer and interface electronics with the model DCPS option. This switching power supply generates the proper voltages for the computer, allowing the system to operate from a battery back-up 12 volt power source. The switcher provides a crystal-controlled 60 Hz 18–20 volt AC signal which allows the computer to keep accurate time without using 115 V AC utility power. This feature is \$120.

Packet: This is a new feature to the ComShack line and requires a second Commodore 64/128 computer. The PK-8 option supports a high speed data channel to talk to the second computer. The second Commodore is attached to the packet TNC, and the packet control feature sends "Voice Packets" to the master system It lets you control the master system from packet. Packet and BBS with voice meters (see option above) and alarm inputs are \$150. Packet interface and cable, linking PK-8 to C-64, is \$50.

## Soldering Iron Required

Installing the Ultra ComShack is not a project for the ham who is afraid of the soldering iron. To install the system, you have to make many connections and possibly attach additional wires into your transceivers. You can always find help at a local ham club for a project like this. It took me about six hours and three phone calls to Engineering Consulting to get my system on the air.

Once installed and on the air, you have a clutter of interconnecting wires going all over the place, and PC boards hanging out of the Commodore in all directions. But the many features and ease of operation outweigh the appearance.

The Ultra ComShack is an inexpensive and relatively simple approach to accomplishing the complex task of remote station operation. It is feature-packed, and the sky is the limit for ideas and ways to use it. 73



## SAY YOU SAW IT IN 73

(ASK HAMTRONICS FOR DETAILS)





PK232

- Personal Mailbox
- All Mode TNC
- ·HF/UHF

Call For Our Special Price



The Morse Machine™ HIGH PERFORMANCE KEYER

- 2-99 WPM RS-232 I/O
- Over 8,000 Characters of Memory
- Use as a Code Trainer
- Automatic Serial Number Insertion

Call For Our Special Price



SAVE \$369

IC-228H 2 Meter Mobile

- 45 Watt Output
- Wide Band Receive •TX 140.10 — 150 MHz
- 21 Channel Memory

**LIST \$539** 

Save \$449 Save



M, T, W (9-6) Th, F (9-8) Sat (9-3)

4033 Brownsville Road, Trevose, PA 19047

For Service & Info (215) 357-1400 For Orders (800) 426-2820 FAX 215-355-8958

Subscription Problem? call toll free

1-800-274-6754

elevated GAP

· Eliminates earth loss

· Assembles in less than

No adjustments necessary

· Is self supporting widrop in

ground mount and is 31 feet high

Challenger DX-V \$199\*

Total bandwidth on

40, 20, 15, 10 meters

80 KHz on 80 meters

. Uses 3 short radials @ 25 feet

. Comes pre-tuned.

30 minutes

Unobtrusive DX Gain Antennas for 80 thru 10 Easily hidden . Install Fast . Fixed or Portable .

> There's a 20 meter antenna with real DX Punch hidden in this picture. You can't see it, and your neighbors can't either. But it works DX barefoot anyway. How about a low profile 80 40 30 mibander? Or a 2 element monobander for the attic? All easily fit the pocketbook-Priced \$29 to \$99.

Work DX without telling the neighbors

AntennasWest Infopack \$1 Box 50062-R, Provo, UT 84605 (801) 373-8425

CIRCLE 5 ON READER SERVICE CARD

## HIGH PERFORMANCE PRESELECTOR-PREAMP

The solution to most interference, intermod, and desense problems in repeater systems.


- •40 to 1000 Mhz tuned to your frequency
- •5 large helical resonators
- Very high rejection
- ·Low noise—high overload resistance
- •8 db gain—ultimate rejection >80 db
- •GaAs fet option (above 200 Mhz)
- Cast aluminum enclosure
- N, BNC, and SO239 connector options

Typical rejection: ±600Khz @ 145 Mhz: 28db

±1.6 Mhz @ 220 Mhz: 40db (44db GaAs) ±20 Mhz @ 800 Mhz: 65db ±20 Mhz @ 950 Mhz: 70db ± 5 Mhz @ 450 Mhz: 50db (60db GaAs)

## **AUTOMATIC IDENTIFIERS**

- Up to 8 EPROM programmed messages
- Adjustable audio, speed & interval timer "ID over voice inhibit"
- Low power option
- Modular design
- Message selection via binary input— TTL levels
- •Size: 2.7 x 2.6 x 0.7"



NEW Model ID-2B

The ID-2B provides required station identification without troublesome diode programming. The "ID over voice inhibit" circuitry allows for courteous operation by not allowing an ID until the next squelch closing.

ID-2B Wired/Tested \$99.95

ID-2B-LP Low Power \$109.95

## GLB ELECTRONICS, INC.

151 Commerce Pkwy., Buffalo, NY 14224 716-675-6740

CIRCLE 17 ON READER SERVICE CARD

## Go First Class on GAP Airwaves with the CHALLENGER DX-V or New CHALLENGER DX-VI **Unique Multiband Antennas that Utilize the Patented GAP** Elevated Launch Technology The Revolution in Antenna Design but has NO!!! That... · Launches RF from an

• Traps • Coils Transformers • Baluns

• Resistors

or Base Insulators

Challenger DX-VI \$219\*

40, 20, 15, 12, 10 meters 130KHz on 80 meters

Total bandwidth on

Best of all the **ENTIRE** antenna is always active!!

To Order Call—(407) 388-2905

\*Plus shipping and handling
Florida residents add 6% tax

**ANTENNA PRODUCTS** 6010-Bldg J N. Old Dixie Highway

Vero Beach FL 32967

CIRCLE 373 ON READER SERVICE CARD

## 73 Review by Ted Drude KA9ELV

## AEA's New MM-3: The Morse Machine

Is this the ultimate CW memory keyer?

Advanced Electronic Applications, Inc. 2006-196th St. SW PO Box 2160 Lynnwood WA 98036 Tel. (206) 775-7373 Price Class: \$190.

ake heart, CW enthusiasts! In the midst of packet mania, no-code licenses, and digital everything, you're still in the hearts and minds of some ham radio equipment manufacturers. A case in point is the new MM-3 Morse memory keyer from Advanced Electronic Applications (AEA). AEA, who previously produced the MM-1 and MM-2 MorseMatic keyers, started hearing from CW enthusiasts when their original products went out of production a few years ago.

While computerized multimode data controllers, like the PK-232, were becoming all the rage, many hams were looking for a simpler CW alternative. There were still plenty of CW contesters and DXers out there who relied heavily on their old AEA MorseMatic keyers. So, after working for quite a while on an improved design, AEA finally released the new MorseMatic successor, the MM-3. AEA calls it, appropriately, "The Morse Machine."

## A Memory Keyer...and More!

While advertised as "the ultimate memory keyer," the MM-3 is actually more than just a memory keyer. It holds up to 20 different CW messages, with a total storage of 8,400 to 36,000 characters. But the MM-3 is also capable of operating as a programmable CW beacon, random code trainer, and a QSO simulator. While designed as a completely stand-alone product, the MM-3 also has a serial I/O port to interface with your terminal or computer, to act as a Morse code terminal with ASCII conversion. In short, anything you're likely to want to do with Morse code can be done with the MM-3.

## What's Behind the MM-3?

The MM-3 is packaged in a small metal enclosure 7.4" x 4.75" x 1.9". The rear panel of the MM-3 has several jacks and connectors. Looking from left to right, first you have a DC power plug and two RCA phono jacks, SERIAL IN and SERIAL OUT, which form the optional computer I/O port. Next, an RCA phono PTT, push-to-talk, jack in case your transmitter needs a PTT line in lieu of a CW keying line; then a stereo phone jack for keyer paddles or a straight key, and a mini-phone jack for sidetone audio for headphones. Then you have two RCA phono jacks (with the proper male connectors) which provide both positive and negative keying outputs (+50V at 500 mA or -35V at 200 mA max.).

Finally, at the far right, there is a mysterious



AEA's MM-3 Morse Machine, the CW state-ofthe art for enthusiasts.

DIN-5 jack labeled REMOTE MEMORY. This DIN-5 jack is clearly shown in descriptive diagrams in the 50-page User's Manual, and it's also shown in the MM-3 schematic, but its actual use is never fully explained. Most likely, it allows you to select keyer memories with a remote switch (good guess, huh?).

## Front Panel Controls

Moving around to the MM-3's front panel, there is a touch-tone style keypad on the right with four extra keys: A, B, C, and D. The keypad is primarily used to set the mode of operation. For example: pressing the asterisk (\*) and 5 on the keypad puts the MM-3 into the Trainer mode. Once in an operating mode, you can use the keypad to further select special features in that mode. For example, in Trainer mode, hit the D key, and the MM-3 will start sending random code samples. (If you set the MM-3 in the computer I/O mode, you can then send all the mode commands from any RS-232 port-computer, terminal, TNC, or what have you.)

At the top left of the front panel are four green LEDs which show the primary operating mode the MM-3 is currently in: Keyer, Memory Load, Trainer, or Beacon. Below these LEDs is a color coded command summary chart, showing the various keypad command sequences. While you'll still need the MM-3 user's manual for detailed reference, with a little experimentation you can figure out how to access most features from the panel chart. At the top right of the front panel are three more LEDs. Two yellow ones show which memory bank, A or B, is active at the moment. A single red TRANSMIT LED tells you when the keyer is putting out a signal to your rig.

In the center of the front panel are two pots. One controls functions as an on/off switch, and it also controls the volume of the CW sidetone audio. The other pot adjusts the playback speed of stored memory messages. It normally ranges from 5-45 wpm, but you can program it for other speeds as well. You can also control playback speed precisely via keypad commands, by punching in the exact wpm with the correct command sequence.

## The Intel 8031 CPU and MM-3 Memory

The MM-3, a microprocessor controlled product, uses an Intel 8031 CPU, a second generation microcontroller in the 8051 family, but without a factory-programmed ROM. Instead, the MM-3 uses a socketed 27C256 EPROM for its firmware, allowing field upgrades. In fact, we received a new EPROM for the MM-3 while doing this review. AEA had modified the firmware to make the code speed control knob programmable from 2-99 wpm, instead of just the default 5-45 wpm.

As mentioned earlier, the MM-3 can store and replay up to 20 different CW messages. The two memory banks, A and B, store ten separate messages each, numbered 0-9. The memory for messages is loaded in a special mode, which also allows individual message editing. CW playback occurs in the keyer mode. You simply select the desired memory bank and message number on the numeric pad. Your message then plays back at the pre-selected wpm speed, or you can choose to vary it on the fly via the speed control pot on the front panel.

Character memory is stored in a 6264 static RAM chip. Standard memory is 8K bytes, or about 8,400 Morse characters. The 6264 RAM is socketed, and can be user-upgraded to a 43256 chip for about \$25. That bumps the MM-3's memory to 32K bytes, or about 36,000 Morse characters. All the character memory is soft partitioned, and maintained with a lithium battery backup. Powered down, the MM-3 should still hold its memories for a couple of years!

## Power Source and Draw

Any 9-16V DC power source, drawing about 350 mA, will power the MM-3. AEA sells an optional AC power supply for \$16. Most users can probably use their rig's existing power supply. For those interested in operating the MM-3 on battery or solar power, AEA provides details on getting the current drain even lower. You can disable the sidetone speaker, disconnect the panel LEDs and serial port drivers, and replace a couple of its VLSI chips with CMOS equivalents, to obtain about 70 mA power consumption. This should especially interest those doing QRP and remote beacon work.

## MM-3 Advanced Operating Features

The Keyer function of the MM-3 is a complete contest keyer with automatic serial number insertion and incrementing in any memory message. Serial numbers can range from 1 to 9,999. You can use the front panel speed knob to send at any speed from 2-99 wpm, or enter an exact wpm with the keypad, and then toggle between the two any time.

You can also select dot and dash memory on/off, audio sidetone on/off, dot-space or dash-space ratios, and bug, iambic or straight key modes, and many other parameters. In the Memory Load mode, you can enter and edit messages.

## Trainer Mode

The MM-3's Trainer mode is especially powerful. You can set random code practice sessions for a specified duration in minutes, using programmable code speeds. You can have sessions with steadily increasing code speed. You can also select easy, medium, or hard character sets. All code sent by the MM-3 is echoed out the RS-232 serial port, so you can check your practice copy against the original by looking at a terminal or computer screen.

An interesting part of the Trainer mode is the QSO simulator, based on AEA's successful "Dr. QSO" cartridge for the Commodore 64 computer. The simulator allows the user to actually practice code via a simulated CW QSO. The MM-3 will call CQ, including a callsign, via its sidetone monitor and wait for your response. You can then converse with the MM-3 by returning its CQ with your own call and completing the QSO. (The MM-3 user's manual helps you understand the QSO process in detail.) We feel this is the most painless way for Novices and Technicians to get their code speed up, and they don't even have to fire up their rigs!

In the Beacon mode, you can program the MM-3 as an automatic CW beacon, repeating the message every 1 to 999 seconds. Use the keypad or RS-232 serial port-to-computer for programming. This makes it easy to remotely program the MM-3 Beacon via a phone modem or TNC link.

The MM-3 user manual describes several other creative "modes". With an AEA CP-100 computer patch, the MM-3 can be a Morse reader as well as sender. You can use the MM-3 to convert ASCII to Morse output for blind operators on packet, for example. You can also slow on-the-air Morse code down and copy it with a PK-232 controller.

## Whether You're an Extra or a Novice

The MM-3 is a worthy successor to the original MorseMatic keyers. AEA has done a superior job in providing a new generation product for CW operators. The MM-3 proves you don't necessarily need a computer to keep up with the CW state-of-the-art. 73

You may write Ted B. Drude KA9ELV at 6170 Quito Avenue, Cocoa FL 32927.

## 73 Review by Pete Putman KT2B

## MFJ's 941D Versa Tuner II

MFJ Enterprises, Inc. PO Box 494 Mississippi State, MS 39762 Tel. (601) 323-5869;

FAX: (601) 323-6551; Order: (800) 647-1800. Price Class: \$110.

## Antenna tuner/SWR bridge in one versatile unit.

e amateur radio operators are fairly smart fellows, aren't we? After all, we have to master Morse Code and comprehend a wide variety of technical topics ranging from baud rates to beamwidth. We understand feedpoint impedance, reactance, resonance, angles of radiation, and the care, feeding and use of baluns, right?

So how do we account for all these guys who load up gutters as antennas, operate 160 meters using 15 feet of longwire in the attic, and insist on using a tribander to call CQ on 75 phone? Hmmmm?

The truth is that our world is full of compromise. Sure, we know darn well that a halfwave dipole for 160m takes up 240 feet, and it should be at least 60 feet above the ground to do any good, and we must use a balun at the feedpoint. Then we go outside, toss 30 feet of wire across some tree branches just out of reach, and try to work 4X4s with it. (Sigh...)

If necessity is the mother of invention, then compromise is the mother of the antenna tuner. There are probably more variations of this device on the market today than there are handi-talkies-a staggering thought! And yet without them, many amateurs would not have worked those 4X4s on 160, 80 or even 40 meters. The antenna tuner is indeed a key part of an amateur's station. And so it is for me with the MFJ 941D Versa Tuner II, a 300W PEP tuner incorporating an SWR bridge, power meter and 4:1 balun all in a tidy box.

## Lured by Sunspots

After spending the better part of the last 6 years on VHF and UHF, I've grown accustomed to broad-banded 50Ω antenna feeds. But the siren song of sunspots has lured me back to HF and the attendant problems with antennas. I recently erected a Cushcraft A3 tribander with 40 meter add-on kit, and while it works quite well, my Kenwood TS-430S doesn't like to load into it at several points in the 40 and 15 meter bands.

As a compromise, I set the elements on the A3 for coverage of the middle portion of 40 meters, resulting in VSWR readings of over 2:1 below 7.090 and above 7.220 MHz. I also obtained 2:1 readings below 21.375 MHz (10 meters and 20 meters are under 2:1 across each band). Time to pick up an antenna tuner!

## Why Use a Tuner?

Modern solid-state transceivers want to see a range of 50 to  $75\Omega$  in everyday operation. Internal ALC circuits measure increased col-

lector current as a function of VSWR mismatches and "throttle back" the drive to keep maximum current below a specified value, thus insuring long life for your final transistors. Most transceivers have their ALC circuits set to "kick in" at about a 1.5:1 VSWR (75Ω), but the truth is that with ballasted emitter devices in the finals, 2:1 mismatches don't present much of a problem.

I've reset the ALC circuit in my HF radios to allow as much as a 2:1 mismatch, thereby allowing greater frequency excursions for a given antenna. It's only when impedances reach above 2:1 that things get tricky, and here's where an antenna tuner really helps out. But the important point to remember is to optimize your antenna for the chosen band. Get it as high as possible, strive for the longest possible physical length with respect to optimum, and use a good ground. If your tuner is looking at realistic impedances, it can be a potent tool.

## MFJ Tuners, and the 941D in Particular

MFJ manufactures a bewildering array of tuners, starting with the 16010 Random Wire model and stretching all the way up to the MFJ 989C 3 kW version. I considered using the scientific method of closing my eyes and throwing a dart at the page to make a choice, but after careful study decided on the 941D for several reasons: (1) I only run 100 watts on HF; (2) it has a built-in SWR bridge/power meter; and (3) it will handle 2 coaxial lines, one balanced and one unbalanced line.

The 941D Versa Tuner packs quite a bit in a small package. It checks in at 3"H x 10"W x 7"D, and weighs just a couple of pounds. The chassis is finished in black, fitting right in with most of today's transceivers. Front panel controls from left to right are SWR SENSITIVITY, AN-TENNA SELECTOR, TRANSMITTER MATCHING, INDUC-TOR SELECTOR, and ANTENNA MATCHING. In addition, pushbuttons select FWD/REV, 300/30W range, or POWER/SWR functions on the front panel meter.

Rear panel connections are for BYPASS COAX. COAX 1, COAX 2, and a combination of binding posts that allow connection of an unbalanced wire, balanced feedline and ground. The 941D has a built-in 4:1 balun for a 200 or 300Ω ladder or ribbon line, with a maximum rating of 300 watts PEP. Theoretically, you could have 2 coax lines and one longwire connected at the same time to the 941D. (Note that the BYPASS coax does just that and is routed around the tuner.) Continued on page 82



## Low Power Operation

Michael Bryce WB8VGE 2225 Mayflower NW Massillon OH 44646

## NR5A's 17m Receiver Converter

With a little luck, you should have a fully operational 30 meter transmitter running. This month, we'll look at improving it a bit. But first, I mentioned last month that I had a small receiver converter, and I'll get this out of the way so you can start getting a feel for the new WARC bands.

Jerry Felts NR5A designed this converter. You may contact him at PO Box 1033, Elder SD 57719. Be sure to enclose an SASE. Though I didn't have time to put one of these together before my deadline, I related some ideas to Jerry

which I'll pass along to you.

First, take a close look at the schematic (Figure 1). The NE602 is used as an oscillator. Second, as Jerry noted to me in his letters, the front end is strictly guesswork. Third, I told Jerry that T-60-2 cores would increase the Q of the circuit. Fourth, the converter uses the 3.5 MHz band, which should be of special interest to HW-7 and HW-8 users.

The NE602 is very sensitive about its supply voltage. Although Jerry added a current-limiting resistor, I'd feel much better if a voltage regulator were added. The NE602 will go up in smoke if the supply voltage is over 8 volts. Install a 78L08 in place of the 2.2kΩ resistor. Of course, you could use a zener diode rated below 8 volts. If you can't find a

78L08 in the junk box, use a 7805 by adding some diodes in the ground lead of the regulator. This increases the voltage by 0.7 volts for each diode. You can also install a voltage divider and get the same results. Just play with resistor values until you're happy with the results. The bottom line is that you can always run the NE602 at 5 volts, with a tad less gain.

No matter how you build the converter, tune-up is quite simple. Just tune the front end for maximum signal, then tune the 10.7 MHz IF can for maximum signal. Repeat this cycle for maximum signal. That's all there is to it. I've included the front end circuits (Figure 2) you need for different bands. Again, I haven't tried out this converter, so builder beware; it may need some fine tuning. Address your questions to Jerry Felts at the address above.

### 30m Transmitter Mods

Now that you've got a receiving converter underway, let's get back to the 30 meter transmitter. This time around (see last column) we'll add a simple transmit controller.

I've used this circuit for years and have had no trouble at all with it. In fact, if you use a reed relay, you can get just about full QSK. The only factor holding you back is the receiver AGC recovery time.

Build the circuit on a small piece of perfboard and install it in the same cabinet as the transmitter. I placed the switching circuits on the same board as the transmitter

circuit, but that placement isn't critical. I used a junk box 12 volt relay. If your junk box comes up empty, Radio Shack has a very good line to choose from.

Remember, the larger the relay, the longer it will take to go from open to closed, and vice versa. If you're not worried about QSK, you should have no trouble using what is on hand. Because the relay will be pulling in when the key is closed, the faster the relay closes, the less distorted the first character sent will be.

### How the Relay Works

The switching transistor must be able to pass the current drawn by the relay. In my case, a cheap 2N2222 works quite well (see Figure 3). If the transistor/relay combination you pick causes the relay to hold in, after the delay has timed out, add some diodes in the emitter lead. Two diodes add about 1.5 volts above ground and keep the relay from staying on after the control voltage is removed-very helpful when using a sensitive relay.

Here's how it works. When you close the key on the transmitter, 12 volts is applied to the PA and oscillator. The relay key line is also connected to the PA supply line. The 12 volts passes through the diode and charges up the capacitor. The diode keeps the charge from being discharged back into the PA transistor. A simple RC network consisting of R1, R2, and C1, set the time. When the capacitor is charged very

Continued on page 84

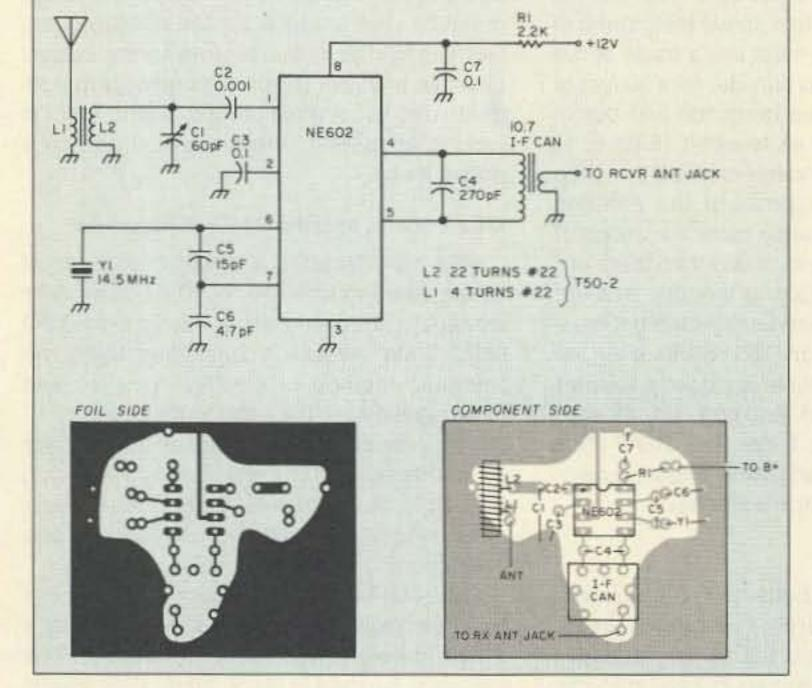


Figure 1. Schematic, parts placement, and PCB foil diagram for the 17m receiver converter.

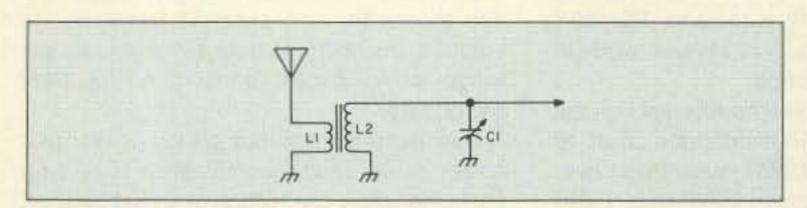


Figure 2. Front end for the converter. Values:

Band	L1	L2	C1	XTAL
30m	3T	25T	50pF	6.6 MHz
40m	5T	51T	60pF	3.5 MHz
20m	2T	26T	60pF	10.5 MHz
15m	2T	20T	50pF	17.5 MHz

Use #28 wire on T-50-2 for 40 meters. Wind the same gauge wire on T-60-2 cores for the other bands.

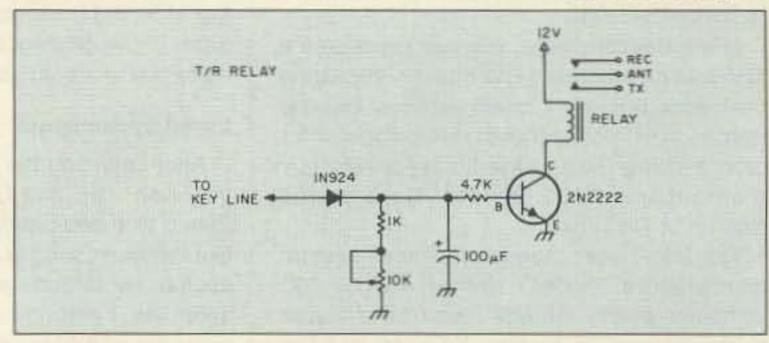


Figure 3. Transmit controller mod for the 30m transmitter.

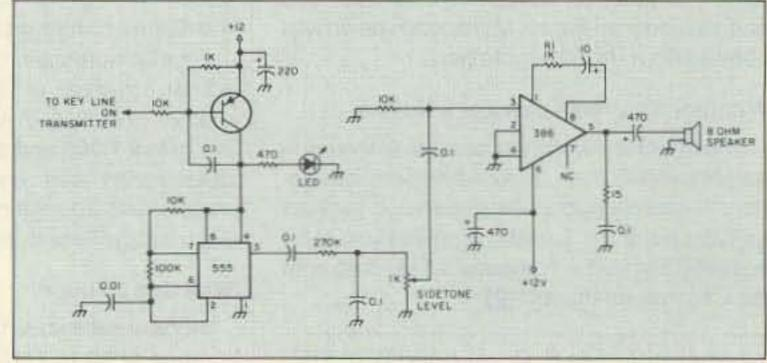


Figure 4. Sidetone generator circuit for the 30m transmitter.

## Orlando Ham Catión

March 23, 24, 25, 1990

Orange County Convention & Civic Center
Orlando, Florida

Free Parking

Exhibits

Swap Tables

**Seminars** 

FCC Exams

Meetings

Advance registration before February 23rd \$7.00 – \$9.00 at Door Swap-Tables....1 or 2 \$37.00 each...3 or more \$45.00 each.

1 admission included with each table.

Commercial Exhibits (407) 898-1027 • Tables (407) 645-0132 • Tickets (407) 671-6194

Sponsored by The Orlando Amateur Radio Club

P.O. Box 547811 · Orlando, Fl. 32854-7811 · (407) 657-9052

CIRCLE 96 ON READER SERVICE CARD

## Hi Pro Repeaters

MAGGIORE ELECTRONIC LAB.

**Manufacturers of Quality Communications Equipment** 

- Repeaters
- •Links
- Remote Base
- VHF,UHF
- Receivers
- Transmitters
- Antennas



- Standard and Computerized Controllers
- Standard and Computerized Auto Patches
- Duplexers

HI Pro E EXPANDABLE REPEATER SYSTEM

- A NEW CONCEPT IN REPEATER DESIGN, THE HI Pro "E" IS AN EXPANDABLE REPEATER WITH THE FOLLOWING FEATURES: A BASIC REPEATER WHICH WOULD IN-CLUDE A COMPLETE RECEIVER, TRANSMITTER, COR, FRONT PANEL CONTROLS AND INDICATORS, LOCAL SPEAKER AND MIC JACK AND CAPABLE OF FUTURE EXPANSION. ALL HOUSED IN AN EXTREMELY RUGGED, ENCLOSED, 19-INCH RACK MOUNTABLE CABINET.
- THIS SYSTEM CAN BE EXPANDED AT TIME OF PURCHASE OR CAN BE AN AFTER-PURCHASE ADD ON. THE ADD ONS ARE—HIGHER POWER, 110/220 VAC POWER
  SUPPLY, IDENTIFIER, AUTO PATCH, OR COMPUTER CONTROLLERS. IN ADDITION TO THESE ADD ONS AN ADDITIONAL RECEIVER AND TRANSMITTER CAN BE
  MOUNTED INTERNALLY FOR USE AS CONTROL LINKS, REMOTE BASE OR DUAL BAND OPERATION, ETC.
- AN EXTENSION PANEL IS AVAILABLE FOR LOCAL MONITORING OF THE REPEATER AND CONTAINS ALL NECESSARY METERING, STATUS LIGHTS AND INDICATORS, ALL
  ADD ONS ARE AVAILABLE FROM THE COMPANY AND ARE COMPLETE INCLUDING INSTRUCTIONS.

MAGGIORE ELECTRONIC LAB.

West Chester, PA 19382

Phone (215) 436-6051



**Telex 499 0741 MELCO** 

600 Westtown Rd.

WRITE OR CALL FOR OUR COMPLETE CATALOG

## BATTERIES "R"

You've bought our replacement batteries before... NOW YOU CAN BUY DIRECT FROM US, THE MANUFACTURER!



CM2, PB2 7.2v @ 500 MAH CM5, PB5 10.8v @ 500 MAH

SUPER

7S 13.2v @ 1200 MAH \$63.95 9.6v @ 1200 MAH \$59.95 (base charge only-1" longer)

ICOM CHARGERS AVAILABLE SOON

## FOR ICOM: CONVERTIBLE BATTERY



8 Cells-Alkaline or NICAD Holder Complete with (8) Alkaline Batteries \$26.00



## **FEBRUARY SPECIAL**

NOT ONLY THE PB-8 BUT ALSO THE PB-7 REPLACEMENT BATTERY FOR THE TH-25AT. TH-45AT, TH-75AT. NORMALLY \$59.00 NOW \$49.95

**LOOK FOR MARCH'S** SPECIAL OF THE MONTH



CUSTOM MADE BATTERY **PACK & INSERTS** 

Made to your specifications.

KENWOOD INSERTS

PB-21-\$13.75, PB-25-\$20.00 PB-28-\$20.00 ICOM INSERTS

BP-5-\$23.00, BP-3-\$17.45, BP-7, BP-8



MasterCard and Visa cards accepted. NYS residents add 81/4% sales tax. Add \$3.00 for postage and handling.



SOURCE FOR ALL YOUR COMMUNICATION BATTERY REPLACEMENT NEEDS.

Prices subject to change without notice.

## W & W ASSOCIATES

29-11 Parsons Boulevard, Flushing, N.Y. 11354

WORLD WIDE DISTRIBUTORSHIPS AVAILABLE, PLEASE INQUIRE.

In U.S. & Canada Call Toll Free (800) 221-0732 • IN NYS (718) 961-2103 • Telex: 51060 16795 • FAX: (718) 461-1978

CIRCLE 191 ON READER SERVICE CARD


MADE IN

THE U.S.A.

SEND FOR FREE

CATALOG AND

PRICE LIST



CALL US NOW!

YOUR HAM DOLLAR GOES FURTHER AT ...

CALL OR WRITE FOR SPECIAL QUOTE

When it comes to FAST DELIVERY HONEST DEALING and PROMPT/DEPENDABLE S.E.R.V.I.C.E back-up We don't just advertise it - WE GIVE IT!



"AMERICA'S MOST RELIABLE AMATEUR RADIO DEALER"

## SELL-TRADE

**New & Reconditioned** 

HAM EQUIPMENT

Call or Write Us Today For a Quote! You'll Find Us to be Courteous, Knowledgeable and Honest

> PHONE (605) 886-7314 FAX (605) 886-3444

In 1937, Stan Burghardt (WØIT), because of his intense interest in SELECTION amateur radio, began selling and servicing amateur radio equipment in conjunction with his radio parts business. We stand proud of this

Dependable "S-E-R-V-I-C-E"!

Above all, we fully intend to carry on this proud tradition with even more new product lines plus the same "fair" treatment you've come to rely on. Our reconditioned equipment is of the finest quality with 30, 60 and even 90-day parts and labor warranties on selected pieces. And always remember:

long-lasting tradition of Honest Dealing, Quality Products and

## - WE SERVICE WHAT WE SELL -

AEA Alinco Ameritron Amphenol Ampire Antenna Specialists Astron

B & W Belden Bencher Bird Butternut

Daiwa Hustler Kantronics Kenwood Larsen Centurion MFJ Mirage/KLM CES Mosley Cushcraft

Palomar Radio Callbook Ritron Rohn Telex/Hygain Ten-Tec Unadilla/Reyco Yaesu

CLOSED SUNDAYS/HOLIDAYS VISA

we'll treat you?

S.E.R.V.I.C.E

SATISFACTION!

STORE HOURS:

9-5 P.M. (CST) MONDAY thru FRIDAY OPEN SATURDAYS

from 9-1 P.M. (CST)

182 N. Maple P.O. Box 73 Watertown, SD 57201



Get the most of HF Mobiling

Yaesu FT-747GX

SPECIAL OFFER!

CALL TODAY FOR SPECIAL QUOTE

Write today for our latest Bulletin/Used Equipment List.

## Home-brew Spectrum Analyzer

Project for DXers and experimenters alike.

by Gregory R. McIntire KEØUV

I f you've always wanted a spectrum analyzer, but figured it was way out of your budget, here's the answer! All the components required to build your own HF spectrum analyzer may be found in a well-stocked junk box. In the worst case, it'll run you less than ten dollars, as long as you already own an oscilloscope and an inexpensive, general coverage shortwave (SW) receiver.

### Overview

This system is surprisingly simple. Imagine a "scanning receiver" whose IF output is rectified into DC. This DC signal is then fed to the vertical input of an oscilloscope. The scope's trace beam

scans the face of the CRT at exactly the same rate as that of the scanning receiver. Thus, whenever the receiver scans across a received signal, a DC voltage proportionate to the strength of the received signal causes the trace on the scope's CRT to deflect upward. As soon as the scanner passes by the signal, the trace deflects back down. If the scan rate is fast enough, a continuous trace appears on the CRT with vertical spikes or deflections of varying magnitude which correspond to the RF signals in the path of the scanner.

This spectrum analyzer interface contains its own HF receiver. Simply tune the SW receiver to the portion of the HF spectrum




Photo A. Top view of the spectrum analyzer interface.

you want to view, or feed the antenna input of the SW receiver with the wideband IF signal of your HF transceiver. Using the latter system, any signal on the frequency to which your transceiver is tuned will show up in the center of the CRT. This signal, too, marks the middle of the spectrum range the analyzer is looking at.

The amount of spectrum you can view depends on the amount of bandwidth available at the IF (before the final IF filtering) of your transceiver. This also requires that the IF frequency be within the tuning range of the SW receiver. If your IF is 455 kHz, you can use a simple AM broadcast band receiver.

## Theory and Construction

Since it's unlikely many of you have the same scope and SW receiver I use, I give relatively generalized instructions here. With a little care, however, you should be able to easily apply this idea to most models of SW receivers, and to almost any oscilloscope. If you have my particular setup, though, contact me for help on finding the specific connections on the DX-360. Please send an SASE.

First, obtain almost any simple, low-cost scope. I use a forty-dollar, 2 MHz, used scope.

Next, obtain a simple, LC tuned, shortwave receiver. My Radio

Shack Realistic DX-360 works great. However, since I couldn't see the component side of the board, it was tough figuring out what was what. After a lot of trial and error, I found what I was looking for. It's easiest if one terminal of the tuning capacitor is connected directly to ground.

Now see the schematic in Figure 1. The receiver provides the signal (DC voltage) for the oscilloscope to display. All you have to build is a very simple device that will (1) cause the receiver to "scan" a portion of the HF spectrum and (2) provide a "sync" signal to the scope so it will also scan the CRT at the same rate.

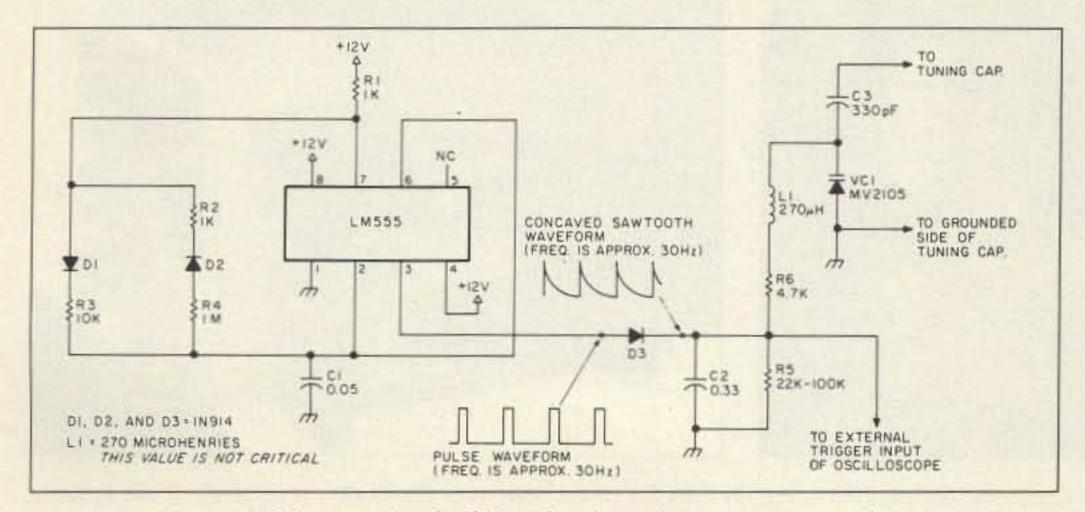


Figure 1. Schematic for the \$10 or less home-brew spectrum analyzer.

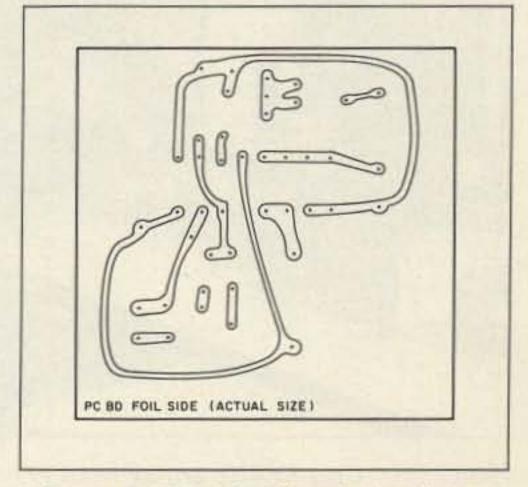


Figure 2. Foil side of board, actual size.

## Two Birds With One Stone

The 555 timer IC takes care of both of the above. It is configured as a square wave generator, but with the ON part of the wave being very short relative to the OFF part. This is essentially a pulse wave. The pulse signal

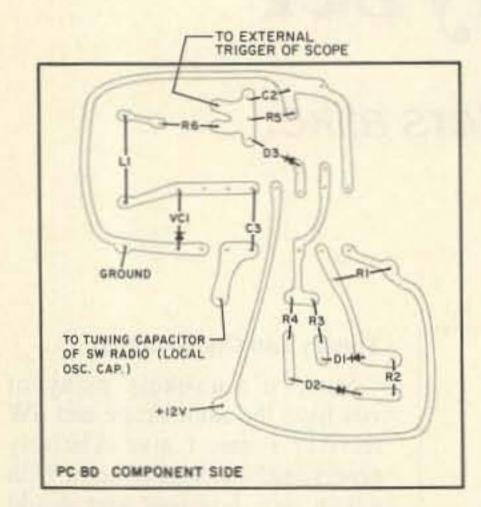


Figure 3. Parts placement on foil, enlarged. The 8-pin IC is in a 16-pin dip socket with pin 1 at 1 in the drawing. Leave pin 5 position undrilled to avoid breaking the trace from pin 4 to +12 volts. Note that C3 and VC1 plug into the 16-pin DIP socket for easy removal for experimentation. C3 and VC1 can also each be paralleled with other values via the unfilled DIP socket holes.

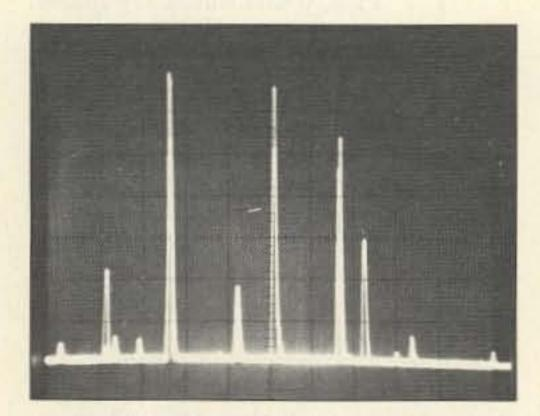


Photo B. The o'scope CRT showing signals in a 150 kHz piece of spectrum on 20m.

feeds a paralleled capacitor and resistor. The pulse charges the cap very rapidly, and then the resistor discharges the cap slowly. This creates a "concave" sawtooth waveform of about 25 Hz.

We need this waveform to create "linearity" of the scanning frequency of the SW receiver. The nonlinear characteristic of a varactor diode, and the nonlinear fashion in which the LC tuning circuit of the SW receiver operates, requires a nonlinear voltage to be fed to the varactor, but with its nonlinearity inverted in order to end up with *linear* tuning.

This DC voltage feeds a varactor diode (tuning diode) that is connected in parallel to the existing mechanical tuning capacitor of the shortwave receiver. The sawtooth wave is also fed to the scope's external trigger or sync

terminal. (See below if your scope doesn't have an external trigger.)

## Optimizing the Sawtooth Waveform

Select values of C2 and R5 to give a smooth concave sawtooth waveform as measured on the cathode of D3. This is a trial and error process. If R5 is too large, the scanning range is narrower and the minimum capacitance of VC1 will never be reached. The maximum capacitance range of the varactor—and thus the maximum possible spectrum scanning range—is never exploited since R5 will not be able to discharge C2 to zero volts. If R5 is too small, however, the scanning range will be at its maximum but will scan too fast. In this case, the waveform drops off very rapidly to zero volts before the cycle finishes.

You may want to make slight variations on

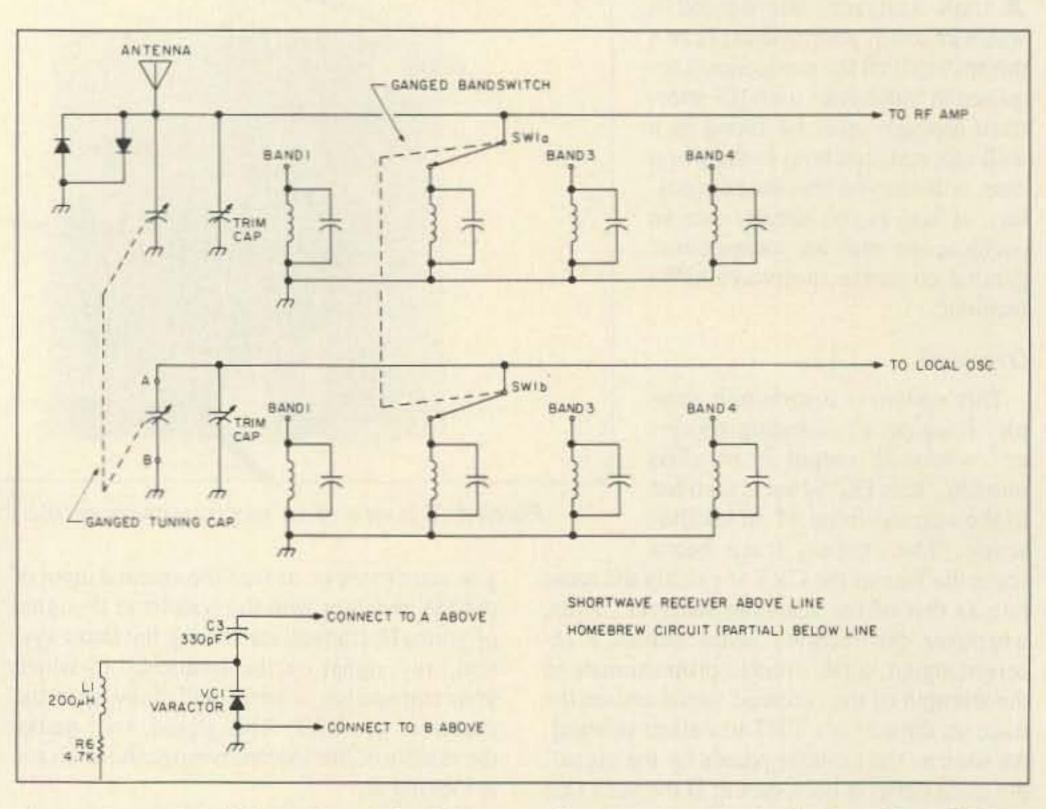



Figure 4. A typical SW receiver RF and local oscillator tuning circuit. The lead from C3 from the spectrum analyzer attaches to point A; the other spectrum analyzer lead (from VC1) attaches to point B.





Photos C,D. Greg KEØUV getting ready to to spot some DX on 10m using the \$10 Spectrum Analyzer. Photo D is a close-up of the system, comprised of the o'scope, the scanning receiver (the DX-360) and the interface, which sits atop the DX-360.

these two values if the finished spectrum analyzer's display has wider spikes on one side of the CRT than the other. You'll likely need alter only R5's value.

If your scope does not have an external trigger input, you may be able to tap into the linear sawtooth wave inside the scope. In this case, you can eliminate the 555 timer circuit. Simply feed this sawtooth, which may need to be voltage divided, to obtain a level of around 0-12 volts, to the varactor. Couple the sawtooth to L1 through a capacitor. (Experiment to find the proper value of this cap-0.001 µF is a good starting point.) This will create the concave sawtooth waveform suitable for driving the varactor.

## Setting the "Viewed" Bandwidth

The varactor tuning diode (VC1) I use is rated at 15 pF, but this can vary according to your system. You may need to change this value, and/or the value of C3, depending on how much scanning range or bandwidth you want. A 33 pF varactor gave too much tuning range; too much of the spectrum was displayed on the CRT, which caused a loss of resolution and melding of the displayed signals. I suggest using a 16-pin DIP package for the 555, so that you can use the extra eight sockets to try out different VC1/C3 combos. Remember that VC1 and C3 are simply two capacitors in series, so you can calculate what amounts of change will have what affects on the total capacitance, using the standard series capacitance formula: C1 x C2/C1 + C2.

If you are tuned to the high end of the dial of the SW receiver, you will want a small varactor, and vice versa. The values I chose give a display of about 325 kHz wide. The wideband IF of my Yaesu FT-101ZD is also about this wide, so this means I can view about 150 kHz of spectrum on both sides of the frequency to which the Yaesu is tuned.

Connect C3 and VC1, in series, across the local oscillator (LO) tuning capacitor in the SW receiver. Since we are tuning only a relatively small part of the spectrum, we don't need to tune the RF tank circuit. See Figures 4 and 5.

You may have to mount a trimmer capacitor, set at approximately the same value as the varactor diode (VC1), across the RF section. of the main tuning capacitor of the shortwave receiver. This is because the LO "scans" a slightly lower range of frequencies than the RF section of the tuning cap is centered on. I tried it without a trimcap and it worked, but I get higher AGC voltage to the vertical input of the o'scope with this trimmer installed, and thus taller spikes on the CRT display.

If room permits, mount C3, VC1 and L1 inside the receiver cabinet, as close as possible to the LO tuning cap. There is very little room inside my DX-360, so I simply soldered wires to each terminal of the tuning cap, (one of these wires is the receiver's ground) and brought the two wires to the outside of the radio via a 1/8" stereo phone jack. I used the third conductor of the stereo jack to bring out the AGC voltage of the receiver to feed the scope's vertical input.

## Optimizing the Sync Frequency

I selected the frequency of the 555 timer circuit to give a smooth, sharp display on the CRT. It should generate pulses in the 20-30 Hertz range. Much below 20 Hz gives a flickering CRT display. Much above 30 Hz widens and smears the displayed signals, probably due to the SW receiver's AGC response time.

Make the connection to the AGC circuit of the SW receiver at a point before this AGC voltage is acted upon by any "timed decay" circuitry. If your SW receiver has an S-meter, try tapping into the AGC voltage there. Connect your scope to the S-meter, then manually tune the receiver across some shortwave signals and determine how fast the AGC voltage rises and falls. It should be very fast. If it is not, then work backwards from the S-meter till you get to a point where the AGC voltage is fast.

There's a point just after the IF filter where a portion of the IF is rectified. This is the AGC voltage. You may also be able to tap into the AGC voltage at the same point that it is fed back to the RF amp.

The aim is to probe around with the scope until you find a point where you get a DC voltage proportionate to the strength of a received signal with instantaneous response as you tune. When you find it, connect a wire to it. Bring the wire out of the receiver's cabinet and connect it to the vertical input of the scope.

The IF filter of the scanning receiver limits the width of each displayed signal. The narrower the filter, the better. I temporarily inserted in cascade (series) a 4 kHz filter with the 6-8 kHz wide filters in my DX-360, and got much narrower spikes on the CRT display. A 2 to 3 kHz filter would be ideal.

I recommend using a metal enclosure to keep out stray RF. Also, use shielded cable from the IF of the transceiver to the antenna input of the shortwave receiver, to keep everything but the IF out of the SW receiver.

### **Parts List** R1,R2 1k 1/4 W R3 1/4 W 10k R4 1 Meg 1/4 W (may be 22k-100k) 1/4 W R5 47k R6 4.7k 1/4 W C1 0.05 disc ceramic 0.33µF C2 electrolytic (any temp stable cap) C3 330pF mica or any stable cap (other values may be substituted, depending on desired scan range) VC1 15pF varactor diodeMV2105 L1 150 to 300 μH inductor 43LS 154 or 43LS564 D1,D2, D3 1N914 or any small signal silicon diode LM555 or NE555 timer IC

DC Electronics, PO Box 3203, Scotts dale AZ 85257, (800-423-0070) has all the parts for this project. Since they require a minimum \$15 order, you may want to get several values of varactor diodes.

## 800-882-1343





	List	JUN'S
IC-781 New Deluxe HF Rig	\$5995	Call \$
IC-765 Gen. Cvg Xcvr	3149.95	Call \$
IC-735 Gen. Cvg Xcvr	1099	Call \$
IC-751A Gen. Cvg Xcvr	1699	Call \$
IC-R7000 25-1300 MHz Rcvr	1199	Call \$
IC-R71A 100 kHz-30 MHz Rovr	999	Call \$
IC-228A/H FM Mobile 25w/45w	509/539	Call \$
IC-28A/H FM Mobile 25w/45w	469/499	Call \$
IC-2GAT 2m 7w HT	429.95	Call \$
IC-900 Six Band Mobile	639	Call \$
IC-3S AT 220 MHz	449	Call \$
IC-2S AT 2M	439	Call \$
IC-4S AT	449	Call \$
IC-48A FM Mobile 25w	509	Call \$
IC-4GAT New 6w HT	449.95	Call \$
IC-38A 25w FM Xcvr	489	. Call \$
IC-32AT 2m/70cm HT	629.95	Call\$

SPECIAL SALE IC-12AT 1.2 GHz HT \$349.95 IC-2AT 2m HT \$249.95

## KENWOOD

TS-950SD Multiband	4399.95	Call \$
RZ-1 Wideband Rcvr	599.95	Call \$
TS-940S/AT Gen. Cvg Xcvr	2499.95	Call \$
TS-140S Gen. Cvg Xcvr	949.95	Call \$
TM-55AT 2m-70cm 1.2 GHz	469.95	Call \$
TS-790A 2m-70cm 1.2 GHz	1999.95	Call \$
TS-711A All Mode Base 25w	1059.95	Call \$
TR-751A All Mode Mobile 25w	669.95	Call \$
TH-215A 2m HT Has It All	399.95	Call \$
TH-25AT 5w Pocket HT NEW	369.95	Call \$
TM-701A 2m/70cm Mobile	599.95	Call \$

**FEBRUARY SPECIAL** TM231A Mobile 50w FM CALL SS TM731 2m/70cm FM, Mobile CALL SS TH75A 2m/70cm HT CALL \$\$ TM3530A FM 220 MHz 25w CALL \$\$ TS440 S/AT Gen Cvg Xcvr CALL \$\$

## YAESU

FT-767 GX Gen. Cvg Xcvr	2299.00	Call \$
FT-757 GX II Gen. Cvg Xcvr	1280.00	Call \$
FL-7000 15m-160m AMP	2279.00	Call \$
FT-212RH NEW 2m 45w	499.00	Call \$
FT-712RH 70cm 35w	536.00	Call \$
FT-290R All Mode Portable	610.00	Call \$
FT-23 R/TT Mini HT	351.00	Call \$
FT-736R, All Mode	2025.00	Call \$
FT-470 2m/70cm HT	576.00	Call \$

SPECIAL \$359.95 FT-2311R 1.2 GHz Mobile-10M



3919 Sepulveda Blvd. Culver City, CA 90230 213-390-8003

CIRCLE 272 ON READER SERVICE CARD



1-800-231-3057 713-520-7300 520-0550



Number 25 on your Feedback card



## VIDEO I.D. BOARD



- Custom Graphics with your Call Sign
- ·4 Screens (2 Hi-res/2 color bar)
- •12 VDC Operation
- \*Instant Video ID
- ·Video Relay for switching in Live Camera Video
- \*Built-in Automatic Sequencer-Timer (steps through all four screens)

VDG-1 with pre-programmed calls: \$99

Call or write for catalog of available graphics

## **ELKTRONICS**

12536 T.R. 77 · Findlay, OH 45840 (419) 422-8206

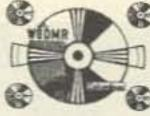


**ELKTRONICS** Findlay, OH 45840









CIRCLE 8 ON READER SERVICE CARD

## Let the Fun Begin!

After constructing the simple interface, power it up with a 12 volt supply and listen to the audio of the SW receiver. It should have a buzzing sound as it very rapidly scans. Tune the receiver to a busy shortwave band. You'll note that the added capacitance of the varactor diode caused the dial calibration on the receiver to be a bit inaccurate, and that you will have to tune the receiver higher than normal.

If all checks out so far, turn off the power and connect the AGC wire to the scope's vertical input. Set the triggering function of the scope to external and connect the external trigger or sync input of the scope to either the concave sawtooth waveform, or to the pulsed wave directly from pin 3 of the 555 IC. Turn the power back on and adjust the scope's input attenuator until you get a display on the screen. Now set the scope's sweep speed until it sweeps the entire CRT at a rate slightly faster than the 555's frequency. I set my scope's timebase at 1 millisecond per division and use the variable sweep control to slow it down.

"All the components required to build your own HF spectrum analyzer may be found in a well-stocked junk box."

Now disconnect the antenna from the SW receiver, and connect the antenna input of the receiver to the wideband IF output of your transceiver. If your transceiver does not have an IF output jack, look for a source of wideband IF immediately before the IF filter, and bring it out via a wire. This signal is used only to feed the antenna input of the shortwave scanning receiver, so you can loosely couple it to the antenna input, with a resistor in line. Choose a resistance that will give maximum IF signal to the scanning receiver without overloading its front end. You may first want to use a pot with a known range to determine this, and then replace it with a fixed resistor with the appropriate value. I used a 100k resistor for the DX-360's input.

The last IF frequency of my Yaesu FT-101ZD is 8.9 MHz, so I simply tune the SW receiver slightly above that setting on its dial. Then I tune the Yaesu to a strong CW station and watch the spikes on the CRT until I identify the one that I am hearing. Next, I tune the SW receiver until that particular spike is in the center of the CRT display.

Now, as I tune the Yaesu, the signals on the display move left or right in such a manner that the signal I'm tuned to is always displayed in the center of the CRT screen.

If the IF of your transceiver is 455 kHz, replace the SW receiver with a simple AM broadcast band receiver. Tune the AM receiver to the low end of the dial, and you may have to use a 100 pF or higher varactor diode. (Simply parallel two or more varactors to get higher values.)

Of course, you can analyze chunks of spectrum the SW receiver itself tunes through. Just unhook the transceiver from the setup, and replace the SW receiver's original antenna (or something with higher gain.) Tune the receiver to the band of interest and view the activity on the scope CRT. One disadvantage of this is that, to maintain the same spectrum viewing width, you would have to swap in and out different values of VC1 for the lower, middle, and upper sections of the dial on the SW receiver.

## So Now That You've Built It . . .

... what do you use your spectrum analyzer for? Imagine sitting in front of your rig in the wee hours of the morning, hoping to work some rare DX. As you sit and listen, slowly tuning across a seemingly dead band (which you know will soon be opening!), you have your eyes focused on the CRT. You see a small pip about three-fourths of an inch to the left of center; you watch it for a moment, just to be sure it isn't noise. Sure enough, it has the rhythm of a CW signal! Quickly, you tune downward and watch as it moves to the right. As it becomes centered on the CRT, you hear it. While working this station, you see another signal appear on the CRT. You quickly make your QSL info exchange and tune till this new signal is centered.

It's also useful for those who take an explorer's interest in what goes on on the E-M wave spectrum. For example, I am fascinated at watching and trying to analyze the myriad of sweepers, or "runners," on 10 meters as they go racing left and right across the CRT. As they pass the center, you hear a peep. A lot of strange stuff goes on on this band! If you are a birdwatcher, the only place you will ever SEE the woodpecker is on your spectrum analyzer. (And the woodpecker is indeed a strange bird to see!)

## Conclusion

The most time consuming part of this project usually is trying to locate the AGC circuit and the local oscillator LC tank circuit of the SW receiver. Construction technique isn't critical, although the varactor should not be located too far from the LC circuit. I breadboarded this circuit using 12-inch long connecting wires, and it worked just fine. For display stability, however, keep connecting lengths as short as possible.

Now, you can build from the junkbox a feature for which avid DXers spend additional thousands of dollars in commercial amateur gear! 73

Gregory R. McIntire KEØUV can be reached at Hillsview Tr. Crt., Lot 92, Belle Fourche SD 57717. Greg KEØUV has been licensed since May '87, and has SWLed since '81. Other hobbies include beekeeping.

## ABOVE AND BEYOND

## VHF and Above Operation

C.L. Houghton WB6IGP San Diego Microwave Group 6345 Badger Lake San Diego CA 92119

## More on Frequency Counters and Accuracy

Last month I talked about commercial and surplus frequency counters. I suggested you pick up an older HP-5245 type counter because it's cheap and highly accurate. I checked the counter's internal standard using a low frequency receiver at 60 kHz.

At first, I had problems with interference. Connected to an outside antenna, the LF receiver not only picked up the desired signal, but some junk as well. It especially received the 15.750 kHz signals from the horizontal oscillators in most TVs. When operating near "dirty" TVs, the noise on the fourth harmonic almost covered the 60 kHz signal.

## Low Frequency Calibration Antenna

To solve this problem, N6IZW came up with the easy-to-build ferrite antenna. With proper selection of the capacitor/inductor ratio, you can use it on almost any frequency up to approximately 1 MHz.

This high-Q ferrite rod antenna has a VMOS FET to convert the high impedance of the antenna to the low impedance of the receiver's input.

I got all components from the junk box. Bought new, components should cost no more than \$10. At a local surplus store, I found ferrite rods 2" long and ½" in diameter. I stacked five of them to make a 10" rod and secured them with scotch tape. I went easy on the tape because I wanted to wind the coil close to the ferrite material. You can use other kinds of rods, including old ferrite loopstick antennas from FM radios. The bigger the better, up to about 12" long.

## Winding The Coil

Making the coil is really a twoperson job. You can do it by yourself, but the slow winding procedure, considering the number of turns, is tiring. However, you can make a small winding jig using a low speed motor. I used my cordless screwdriver. Securing a short, ¼" bolt head to the ferrite rod, I chucked the bolt in the cord-less screwdriver. The low turning speed of the tool's motor, along with careful support, helped protect the awkward rod.

Hand-feed the #36 gauge wire in a lathe-like manner. Wind the coil in a single layer. Although I made a few winding errors, they didn't alter the antenna's performance. The coil has about 60-70 turns per inch.

Tune the coil to frequency with a 650 pF capacitor. Use a silverdipped mica-type for high Q, and a variable capacitor for fine tuning adjustments.

See the Figure for details of the coil and amplifier construction. Parts placement isn't critical. You can put the finished coil and amplifier into a short piece of plastic pipe to protect them. Take the finished coil with its fixed and variable capacitor attached. Then couple a few turns on the coil for testing. This link is connected to your low frequency oscillator.

Next, calibrate the antenna to the desired frequency. I adjusted my antenna to 60 kHz by measuring the peak (high reading) voltage as it developed across the full coil-capacitor combination. You can adjust either the capacitor or the turns on your coil for 60 kHz.

The coil's 3 dB response was about 4 kHz from center frequency. Now I could attach the amplifier's impedance matching stage, a VMOS FET (VN10KM). It is tied source-to-ground through a 1k ¼W resistor with the common, or cold, end of the coil. The top of the coil is tied to the gate of the FET. Bypass the drain to ground with a capacitor, and power it with a 9V transistor battery. RF output to the receiver is capacitor-coupled from the low impedance source.

I have found that the ferrite rod antenna outperforms most antennas and offers quite a bit of noise immunity. It's also sensitive. It even provided a lot of rejection to a nearby high power, low frequency transmitter operating about 8 kHz lower.

I found a large quantity of the ferrite rods in a local surplus store. If you have trouble finding components for the ferrite antenna, I can

get them for you. Write me at the above address. The five ferrite rods and a couple of VN10KM FETs postpaid is \$7.

## **New Test Equipment**

Recently I picked up an HP-5360A Computing Counter. It's even more accurate than the HP-5245. Though the counter's maximum frequency is 320 MHz, it shines in that it can resolve frequency to 1 part in 10 to the 10th. As Hewlett Packard states: "This counter can measure the time between two events to a resolution of 100 pico-seconds, about the time it takes light to travel one inch!"

I don't plan to measure light to that degree, but I'm very excited to have the counter. Less than two weeks later, my partner, Kerry N6IZW, also picked up the same type of counter from a different source. These counters are as rare as the proverbial needle in the haystack. They not only offer high resolution, but automatic frequency banding to input signals as well. Their time base is not normally found on available counters.

These counters have great range and auto-ranging. If you put a very low frequency signal, such as 12.xxx Hz, into the counter, it displays 12.123456789 HZ. Then with the same counter connection, shift the input to your 2 meter HT and key the transmitter on 146.52. The counter responds with 146.52000034 MHz, shifting the frequency range indicator from Hz to MHz automatically. Kind of makes you feel like a kid in a candy store with a no-limit

credit card. I'll have more on this counter after I've used it a while.

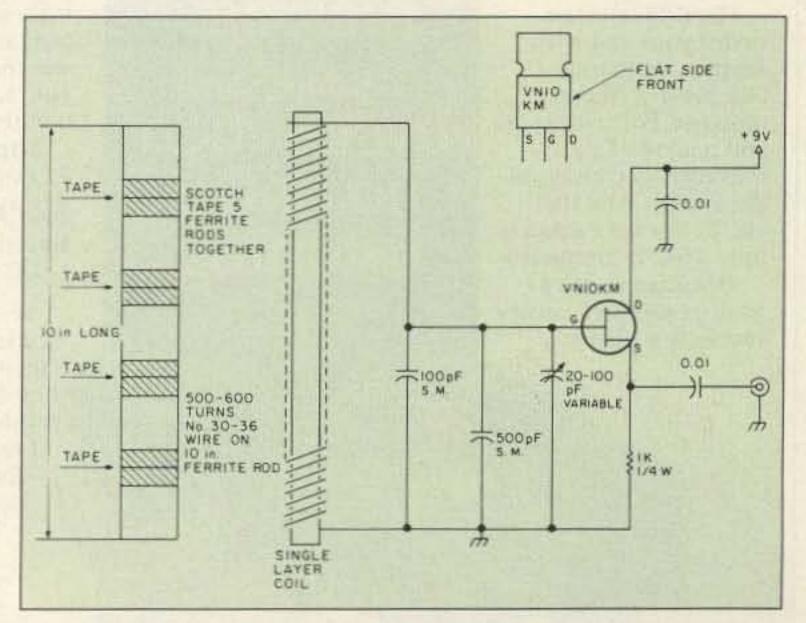
## **Mailbox Comments**

Richard WA6JOX, Ventura County Amateur Radio Club President, is protesting the decision to remove the "New Frontier" column from QST magazine. He states that the future of amateur radio may well be in the microwave bands. His main point is: "NO NEW FRONTIERS, NO **NEW SUBSCRIPTIONS!"** Richard supports his point by taking a look at European and Japanese amateur radio magazines to see how far we are behind in this field. He says that he understands that the ARRL decision was made "for budget reasons, and not due to lack of material or interest."

Mark AG8N writes that he's looking for other interested amateurs in the northern Ohio area to band together, share ideas, and conduct microwave experiments. He's selecting sites for a possible link which would go into downtown Cleveland. Mark's address is 326 Township Road 1080, Polk OH 44866.

Kirk N7CCB has been rebuilding a Ribidium Beam, high accuracy, frequency standard (clock).
Quite a project; something I've
never had the opportunity to do.
The Ribidium and Cesium Beam
standards are the top of the line
in frequency accuracy. We will
report on his project as news
develops.

N6IZW and I have been working out designs and PC board layouts for a simple phase-locked loop for




Construction details for the 60 kHz ferrite rod antenna. You can put the finished antenna inside a piece of plastic pipe 1" in diameter with plastic end caps to support and protect the antenna and amplifier. SM=silver-mica capacitor.

Continued on page 52



- Advanced Technology
- Enduring Value

## HandiPacket PORTABLE PACKET



## NOW YOU CAN HAVE YOUR PACKET... AND TRAVEL TOO!

\* "Open Squelch" DCD circuitry for faster, more reliable performance \* Compact size \* Attaches to your belt, handietalkie or handheld computer \* Rugged construction with superb RF shielding (no birdies in your radio) \* Standard battery pack provides over 12 hours of operation \* Advanced Personal Mail Box & KISS mode included \* 32 k-bytes of RAM \* Complete with belt clip, cables, battery pack & charger, comprehensive manual \* 30 day money-back / One year warranty parts & labor NOW \$21995

Order early in time for Christmas!

For complete info & specifications Call (813) 874-2980 / To Order, Call Toll Free: 1-800-223-3511 Major Credit Cards Accepted!

PacComm • 3652 West Cypress Street • Tampa, Florida 33607

MONEY BACK GUARANTEE! Add \$4.00 shipping/handling per order. FL residents add 6% sales tax.

Major Credit Card give number, expiration and signature.

FAX: 813-872-8696

CIRCLE 152 ON READER SERVICE CARD

ow receive or leave messages with other local hams using the 16K Bulletin Board featured on the smallest TNC available – the Heath® HK-21 Pocket Packet.

The BBS operates under your call with simple commands like Send or Write a message, Kill a message and read the File messages currently on the system. And the HK-21 Pocket Packet is fully TNC-2 compatible.

Hookup is easy.
Plug in supplied cables instantly to most

A subsidiary of Zenith Electronics Corporation

©1989, Heath Company

HT's, or wire a separate cable into your mobile or base VHF or UHF rig. Connect your

Get your message across... even when no one is listening.

and you're ready to call a fast-growing number of packet hams.

The HK-21 Pocket
Packet requires only a
single 12 VDC@ 40mA
power source or as
little as 29mA from an
optional HKA-21-1,
internally mounted 4.8
volt, 120 mAh, NICAD
battery.


The Heath® HK-21 Pocket Packet – \$219.95 (Amateur net price) To order, call 1-800-253-0570

For information on Heath's complete line of amateur radio products call 1-800-44-HEATH for your FREE Heathkit® catalog.


Best to start with.
Best to stay with.

**Heath Company** 

Benton Harbor, MI 49022



CIRCLE 304 ON READER SERVICE CARD



OR COLLECT OLD RADIOS, YOU NEED...

## ANTIQUE RADIO CLASSIFIED

FREE SAMPLE COPY!

Antique Radio's Largest Monthly Magazine
Articles - Classifieds - Ads for Parts & Services.
Also: Early TV, Ham Equip., Books, Telegraph,
Art Deco, 40's & 50's Radios & more...

Free 20-word ad each month. Don't miss out! 6-Month: \$11. 1-Year: \$20 (\$30 by 1st Class) A.R.C., P.O. Box 802-E5, Carlisle, MA 01741

**CIRCLE 271 ON READER SERVICE CARD** 

## SPY ON THE EARTH

See on your computer screen what 6 US, Russian, and Japanese environmental satellites see. Learn data acquisition and computer imaging. Make money selling acquired data. Makes terrific science project. We manufacture and sell all the equipment you need.

In business since 1956.
For complete details dial our electronic bulletin board anytime.

300-2400 modem, 8 bits, 1 stop, no parity: (718) 740-3911. Voice 8 AM-1PM: (718) 468-2720.

Vanguard Labs, Hollis, NY

CIRCLE 79 ON READER SERVICE CARD

## YOU'RE COVERED

We carry a full line of COVER CRAFT anti-static dust covers, STAT-PRUF computer static control mats, REGATTA washable cloth dust covers and FIELD-PRO computer cases. Don't put off the protection of your equipment until it's too late!

We also carry Universal Electronics, COAX-SEAL and Amateur Radio Books

Prices starting at \$8.95

For more information on our competitive pricing and selection, send \$1.00 to:

Gauthier's Covers Plus PO. Box 495, Prescott, AZ 86302 (602) 776-9711 \* Cover Craft is guaranteed for the life of your equipment

CIRCLE 46 ON READER SERVICE CARD



## RTTYLOOP

## Amateur Radio Teletype

Marc Leavey, M.D., WA3AJR 6 Jenny Lane Baltimore MD 21208

## **BCNU** in a New Way

We hams are fond, to say the least, of abbreviations. From DE to 73, from DX to WX, amateurs operating on CW and RTTY have always enjoyed using a string of upper case letters to represent a thought.

One of those strings is BCNU, short for "Be Seeing You," of course, rather figuratively used at the end of many a CW or RTTY QSO. Well, now all that can change. This month, I will begin looking at a way to really allow the fellow at the other end to BCNU, or anything else, for that matter.

If I mention digitizers, to most of you one of two images will crystallize. One is the expensive page scanner, able to convert a page of image into a graphics file. The other is the hand scanner, which is held in the hand to sweep a picture into a computer's memory.

The page scanner is nice, but as I intimated, rather expensive. The hand scanner, at about \$200, is more affordable, but it can only scan flat objects about three inches across or so. What we need is a more flexible solution! This month, and next, I shall look at two of them.

Video cameras are no longer a rarity in American homes. With the proliferation of VCRs, camcorders are just a speck behind. That said, let's have a look at a video digitizer, a board that will convert standard video into an image that can be viewed on a computer screen, manipulated, and transmitted over radio or wire circuits.

## The VC-1000 Board

As the IBM PC/XT/AT compatible category comprises the bulk of amateur computers, I'll cover two boards, one this month and the other next month, which allow you to import video images to these machines. Selling for about the same cost as hand scanners, they make exciting extensions for the home computer, with applications as diverse as digital RTTY pictures, desktop publishing, or entertainment at your kid's birthday party.

The Video Capture VC-1000 board, by Diamond Flower Electric Instrument Co., (USA) Inc. (DFI), is sold in many computer outlets. Setup is easy—just plug the board into an expansion slot in your computer, and plug an external controller into the board. Video is input to this controller, which features slide controls for brightness and contrast, as well as a switch for dithering vs. line art. Also, you can select the size of the image, within narrow confines.

When installed, the VC-1000 allows input of images from a camera or VCR, monitoring output on a local CRT, and storing them on a PC compatible computer.

## Needed Hardware, Supplied Software

The DFI VC-1000 requires a PC compatible with at least 384K memory (640K recommended), MS-DOS version 2.0 or later, one available DMA channel, a free expansion slot, and a graphics dis-



Figure 1. Main Screen for VC-1000 software.

play. The board is configurable for Hercules, CGA, EGA, or VGA displays. A mouse is optional, but it makes using the board a lot easier.

Software supplied with the card lets you view four captured images. These may be different versions of the same image, captured in sequence, or entirely unrelated images. The viewable portion of each scan is a bit

smaller than the actual area scanned, represented by a box superimposed over the miniature version of the scan, displayed at the right of the screen. Figure 1 is a sample command screen, featuring an image of my daughter, captured as image number one.


Captured images may be edited in a fat-bit mode, although the display is a bit hard to deal with, as no



Figure 2. Image at finest dither, setting 2.



Accredited Member National Home Study Council



CIE is the world's largest independent study electronics school. We offer ten courses covering basic electronics to advanced digital and microprocessor technology. An Associate in Applied Science in Electronics Engineering Technology is also offered.

Study at home - no classes. Programs accredited and eligible for VA benefits.

CIE Cleveland Institute of Electronics 1776 East 17th St., Cleveland, Ohio 44114 YES! I want to get started. Send me my CIE school

catalog including details about the Associate Degree program.

Print Nam Address_		Apt.
	State_	
Check box	Area Code/Phone for G.L. Bulletin on Active Duty	Educational Benefits MAIL TODAY!

CIRCLE 57 ON READER SERVICE CARD

AAR110



**ENJOY** THE BEST DX

## Martin Towers And Hazer

Never climb again with this tower and elevator system. MARTIN TOWERS are made of aluminum and specifically engineered for use with THE HAZER. All bolted construction, no welds. Easy to install hinge base, walk up erection, next plumb with leveling bolts in base. Mount antennas and rotor on HAZER in vertical upright position, then winch to top of tower for normal operating position. Guy wires fasten to HAZER or above HAZER at top of tower. Safety lock system operates while raising or lowering. Never can fall. Photo above shows HAZER midway on tower.

SPECIAL tower package prices include everything but rotor and antenna: 50° M-18 alum, tower kit form, hinged base, concrete footing section, HAZER kit, Phillystran guy wires, turnbuckles, earth screw anchors, 10' mast, thrust bearing, tool kit, rated at 15 sq ft antenna load @ 70 MPH, \$1925.95 FOB Boonville.

50 ' M-13 alum tower, same pkg as above	\$1637.95
40 ' M-13 alum tower, same pkg as above	1463.80
30 ' M-13 alum tower, same pkg as above	1294.25
HAZER 2 for Rohn 25 - Hvy duty alum. 12 sq ft wind ld	311.95
HAZER 3 for Rohn 25 - Std alum. 8 sq ft wind load	223.95
HAZER 4 for Bohn 25. Hwy galy stil 16 so ft wind load	291.95

Satisfaction guaranteed. Call today and charge to Visa, MasterCard or mail check or money order.

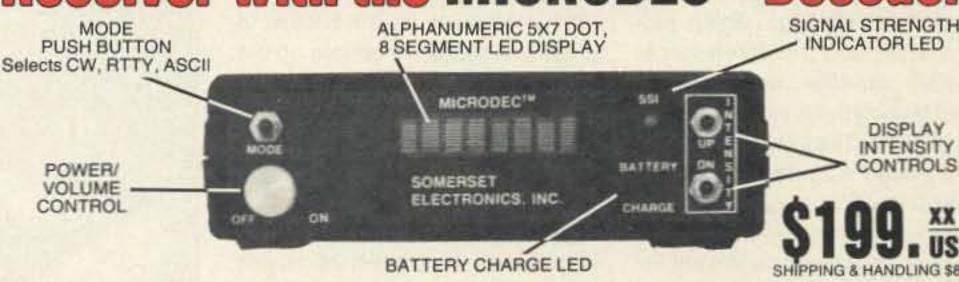
GLEN MARTIN ENGINEERING, INC. Rte 3, Box 322

Boonville, MO 65223 (816) 882-2734 FAX 816-882-7200



BUTTERNUT The HF5B "Butterfly"™ A Compact 2 Element Beam for 20-15-12-10 Meters Operate As A Di-Pole on 17 Meters Butternut Verticals Butternut's HF verticals use highest-Q tuning circuits (not lossy traps!) to outperform all multiband designs of comparable size! Model HF6V \*80, 40, 30, 20 15 and 10 meters. automatic bandswitching Add-on kit for 17 and 12 meters available now +26 ft tall Unique design reduces size Model HF2V but not performance. Designed for the low-band DXer No lossy traps; full Automatic bandswitching on 80 and element radiates on all bands. Add-on units for 160 and 30 or 20 · Turns with TV 32 feet tall - may be top loaded for rotor additional bandwidth 19 lbs. For more information see your dealer or write for a free brochure BUTTERNUT ELECTRONICS CO. 405 East Market, Lockhart, TX 78644

## Add New Enjoyment to Your SW



## MICRODEC™ converts MORSE, RTTY, & ASCII to ALPHANUMERIC CHARACTERS

- \*\*\*Lightweight, rugged construction makes the MICRODEC the perfect accessory for your portable receiver. (Measures 5.08" x 5.24" x 1.5")
- \*\*\*Operates with 9 VDC adapter or any mobile power source from 9-24 VDC. Up to 8 hours operation on Optional rechargable NiCad batteries (12 hour battery pak available).
- \*\*\*With the RS-232 output to the serial port of your computer and using standard communication software the MICRODEC will display the decoded information on your terminal.
- \*\*\*The built in oscillator and your keyer makes the MICRODEC the perfect learning tool for morse code. The quality of your sending will be seen directly on the green 8 segment LED display. (Red or yellow also available.)

Comes standard with the RS-232, Key Oscillator and 9 VDC adapter.

Rechargable battery . . . . \$29.95

Red or Yellow display . . . . \$15. Kits available upon request.

**Discover What You've Been Missing!** 



ORDER—(407) 773-8097—NOW

Money Orders, Certified, and Personal Checks Accepted

DISCOVER CARD

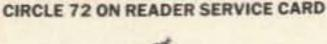


DISPLAY INTENSITY

CONTROLS

## SOMERSET ELECTRONICS, INC.

1290 HWY A1A, Satellite Beach, Florida 32937



## HAMSATS

## Amateur Radio Via Satellite

Andy MacAllister WA5ZIB 14714 Knightsway Drive Houston TX 77083

## Space Symposium 1989

This time last year, AMSAT volunteers were getting ready for the launch of four Microsats and beginning to work on the many requirements of the Phase 4 geostationary satellite program. And they're still working. trol operator Ian Ashley ZL1AOX.

Hosting the event was the Central Iowa Technical Society, with Iong-time AMSAT supporter Ralph Wallio WØRPK as chairman. The Space Symposium program began at 8 AM Saturday, November 3rd.

### Microsats and Phase 4

AMSAT Directors Jan King W3GEY, Dr. Tom Clark W3IWI



Photo B. AMSAT Director Dr. Tom Clark W3IWI gets in phase with the Microsat model at the AMSAT Space Symposium.

The Microsats, including two packet radio flying mailboxes, the Weber State College digital picture system, and the DOVE voice-encoder satellite, have experienced launch delays into the early part of 1990. They're ready to go; all they need is a ride into space.

The delays have allowed more time to organize ground-control activities and develop software for communications through the packet satellites, and picture display programs compatible with the Webersat imaging system. A few minor quirks have also been ironed out of the satellites themselves.

Des Moines, Iowa was the location for the 1989 AMSAT General Meeting and Space Symposium. Satellite enthusiasts from the US were joined by many overseas hams. Notable foreign attendees included AMSAT UK Secretary Ron Broadbent G3AAJ, AMSAT Italy V.P. of Engineering Alberto Zagni I2KBD, AMSAT Brazil President Junior Torres de Castro PY2BJO, AMSAT Mexico President Dave Liberman XE1TU and AMSAT-OSCAR-13 ground-con-

and Dr. Bob McGwier N4HY joined with previous AMSAT Director Harold Price NK6K to present a complete update on the Microsat program, covering design and construction difficulties.

Stan Sjol WØKP and Bill Clapp presented details on the Microsat operations at Weber State College in Ogden, Utah. Webersat is identical to the packet Microsats for AMSAT NA and AMSAT Argentina, but it also has a height-increasing "penthouse" for additional experiments and the CCD (charge-coupled device) color camera.

Dick Jansson WD4FAB filled out the morning with a status report on the Phase 4 Geostationary hamsat program. A full-size model was built at Weber State College, shipped to Arlington, Texas, and displayed at the ARRL National Convention in June 1989. Progress on the mechanical design continues at a steady pace, but many questions concerning the control systems and radio equipment remain.

Afternoon talks ranged from current activities on A-O-13 to fu-



Photo A. WA5ZIB/6 monitoring UoSAT-OSCAR-11 using an HT near the Golden Gate Bridge. Listening to the digital voice encoder on the DOVE Microsat will be at least as easy.

ture space missions and even balloon-borne amateur radio television (ATV).

## **New Projects and New Software**

AMSAT V.P. of Operations Courtney Duncan N5BF discussed AMSAT user projects for the future, including thirteen points concerning project management, interfaces to other organizations, techno-sports via satellite, frequency coordination tremely similar in design.

Everyone appreciated Franklin Antonio N6NKF's donation of Instant Track to the AMSAT Software Exchange, and the program features brought spontaneous applause during the slide demonstration. Check the November 1989 issue of 73 for a product review, but call AMSAT (301) 589–6062 for information on availability.

Ed Stluka W4QAU described



Photo C. Bill Brown WB8ELK's micro-balloon experiment included a 2m transmitter with internal batteries and attached ground plane antenna.

issues and the creation of a Microsat Command Network.

All four of the Microsats were constructed by AMSAT NA, but the satellite ham licenses (like repeater trustees) belong to four separate individuals in three different countries. Four different groups of ground controllers will monitor and control operations onboard the Microsats, but they will need to keep in close contact since the four satellites are ex-

the tethered satellite project, involving the suspension of an amateur-radio package on the end of a long cord or tether from the space shuttle. AMSAT Executive V.P. Dr. John Champa K8OCL, with the Solar Sail Program, presented new concepts, and Preston Carter described Lunar Polar Orbiter possibilities.

## SAREX 2

AMSAT V.P. for Manned Space

## SUPER PERFORMANCE BATTERIES

## UPDATED SUPER ICOM


SUPER ICOM BP-7S, 13.2 volts. 1200ma triple the capacity of the Icom BP-7, 5w output.

SUPER ICOM BP-8S. 9.6 volts. 1200ma, 50% more capacity than the Icom BP-8.

Both are rapid base charge only, or slide in wall charger, 4 inches high. BP-7S or BP-8S, \$65.00

## SUPER KENWOOD

SUPER KENWOOD PB-25S/PB-26S. 8.4 volts, 900ma, double the capacity of the PB-25/PB-26 for the 2500/ 2600/3500/3600. Charge with either the standard wall charger or drop in charger, 3 inches high, \$65.00.



Exact replacement FNB-2 Nicad pack for Yaesu FT-404R/207R/208R/708R \$22.50

## SPEAKER/MICS

Icom HM-9 Yaesu MH12A2B

\$35.00 \$31.00

## SUPER YAESU

SUPER YAESU FNB-4SH. 12 volts. 1000ma, double the capacity of the Yaesu FNB-4, 5 watt output. Rapid charge only. \$71.00

SUPER YAESU FNB-3S, 9.6 volts. 1200ma, triple the capacity of the Yaesu FNB-3, 3.5 watt output. Rapid or wall charge. \$65.00

Both are perfect for the 03, 09 and 727 series radios and are 4 inches high.

Inserts for: Kenwood PB-25, 25H, 26 \$25.00 \$18.95 Icom BP-3 Icom BP-5 (500ma) \$24.95 Icom BP-7 (500ma) \$29.50 Icom BP-8

Full line for Yaesu 411/811/470, FNB-10/11/12/14 available. Add \$4.00 shipping & handling for first pack. CT residents add 8% tax.

Complete line of NICAD packs for Icom, Kenwood, Yaesu, Tempo, Santec, Azden, Cordless Telephones, Akaline, Nicad & Gell-Cells, All NICAD packs include 1 year guarantee. Commercial Radio Packs available. For all your battery needs, write or call today for a complete catalog. Dealer inquiries invited. MADE BY HAMS FOR HAMS



## IIIIP CRIPHCX inc.

149 Palmer Road . Southbury, CT 06488

(800) 634-8132 In CT [203] 264-3985 FAX: [203] 262-6943





\$29.50

CIRCLE 68 ON READER SERVICE CARD

## Budget QSL Cards

plus \$2.00 shipping

Thought you couldn't afford really good QSLs? These cards will change your mind! High Quality RAISED PRINTED QSL CARDS can be in your hands for only 4c EACH! Beautiful Glossy Ink on Ivory, Blue, Gray or Yellow 67lb. Vellum Bristol. We print in blue ink in the format shown. If you don't want the state outline, we can remove it, and enlarge the callsign to balance out the card. NO EXTRA CHARGE for ARRL, QCWA, AMSAT logos or additional wording if we have the room. Order with confidence; these cards are the best value in Ham Radio today! Your satisfaction is guaranteed! Questions about our other cards or to discuss a custom QSL are handled on our Rag-Chew line (318) 443-7261. MasterCard or VISA orders

only call TOLL FREE 1-800-256-2104

1	1 3	7 1	20	3 6	23	-	3
5		12	34	٤٤	51	٠,	A
)	1		TA		CON	EM	
_	1			Y A. I			
3	1			mere.			
	1			Нино			
10 HADD		**************************************	I wast	LIFE	L mg t	2 may	MPN
10 1400	DAY	MEMORIN	10.00	-	1	71111	

## Network QSL Cards

P.O. Box 13200, Alexandria, LA 71315 FAX: (318) 445-9940

CIRCLE 44 ON READER SERVICE CARD

## PACKET RADIO **TERMINALS**

DON'T TIE UP YOUR "PC" (400-1000MHZ - 25/100 WATTS \$75 FOR PACKET RADIO WHEN Belden RG/174 50Ω coax 25/\$ 4 YOU CAN DEDICATE OUR condition. FEATURES

Built in Modern, Video or RF Outputs, Parallel Printer Port, RS-232 Interface for direct connection to PACKET Controller, 40/80 Column, Word Wrap and more! Now \$75

ARCO SOLAR CLOSE-OUT SALE Arco Solar M65, 42watt, 14.6v \$399 Arco Solar M25, 22watt, 14.6v \$210 3-500Z (EIMAC MFR) \$145 Arco Solar G50, 2 5watt, 14.6v \$57 Arco Solar G25, 1watt, 14.6v \$45 Mini-Circuits TFM-2-408 Mixers \$10 BIRD 4E100 Power Sensor

Kilovac HC-1 Vacuum Relay \$109 RCA "APT"S are in like new Jennings RD5B Vacuum Relay \$75 Jennings CHV1 Vacuum Variable Cap 1.5-45pf • 5 kv • \$65

> Chimney fits 3-500Z / 4-400A \$45 Heat Dissip. Plate Caps 3-500Z \$15 Hy-gain #155 Center Insulator \$10 Copperweld 14ga Stranded Mil Spec 50' - \$7 • 150' - \$16 • 300' - \$29

## DOORKNOB/ CERAMIC TRANSMITTING CAPS

SERIES 57	- 15 KV	SERIES	\$ 50/58	. 5 KV	
25 pt	\$33 or 4/ \$125	511	ea or 4	\$40	
40 pt	\$29 or 4/ \$110	10 pt	50 pt	110 pf	
100 pf	\$33 or 4/ \$125	12 pf	57 pf	120 pf	
200 pf	\$29 or 4/ \$110	20 pf	63 pt	140 pf	
500 pf	\$29 or 4/\$110	25 pt	80 pf	200 pf	
1000 pf	\$29 or 4/\$110	28 pf	85 pf	500 pt	
1500 of	\$33 or 4/\$125	30 of	100 of	1000 of	

PIN DIODES	FOR	"RF" SWIT	CHING
BA282 VHF/UHF Switcher	50	dc -0.5 GHz	10/\$ 3.50
HP3168 VHF/UHF Switcher	.50	dc -0.5 GHz	10/\$ 3.50
HP1N5767 VHF/UHF Switche	1	\$1.25ea	10/\$11.00
UM9651 400watt RF Switch	.16Ω	1 - 30 MHz	5/\$15.00
UM9137 400watt RF Switch	.5Ω	dc -0.8 GHz	5/\$12.00
UM7104 800watt RF Switch	.6Ω	dc -5.0 GHz	\$10.00
HP1N5711 Schottky Barr	ier for l	JHF Mixers	10/\$11.00
HP2693 HOT CARRIER	RDIODE		10/\$ 5.00
UTO519( VERSION) AVANTEK	5-500N	MHz Cascadable	RF amp \$49

## **TUBE SPECIALS:**

572B (CETRON MFR) \$ 99

4CX1000A (PENTA MFR) \$ 499

& operated by Bob Grinnell. WD0FDE

## NEW COLLINS PARTS

 MANUALS, Brand new!! KWM2/A, 30S-1, 30L-1—\$45; 75S3B/C, 75S-1. 32S-3 -\$40; 75S-3/A, 32S-1- \$35; 180S-1, 516F-2-\$15; 312B-4/5- \$30; 51S-1-\$65; 32V-3-\$95; HF-380 (service)-\$195, (operations)-\$20 Paint, SPECIAL #126, 180, 250 or 270 shade of gray 16oz spray can \$12 Crystals: All frequencies in stock \$8each, 5 or more crystals only \$ 7 KWM-2A plug-in relays 970-2439-010(X96) or 970-2439-020(X97) \$49.95 KWM-2A RELAY Modification kit converts open frame to plug-ins • TR relay for KWM-2, 32S or 30L-1 , Potter&Brumfield KR-2565-1 \$ 50 PANEL METERS (new) for most Collins' gear. YOUR CHOICE Mechanical Fitters 526-9494-00 • F455FA-05 • 500Hz \$259 / \*\*\*75A-4-526-9091-00 • 455J60 • 6 KHz \$475/ 526-9427-00 •F455FA21 •2.1KHz\$175 811A TUBES for 30L-1 amps-\$22 • 6146Bs- \$15ea, or \$38/ matched set 30L-1 caps,100µf, 450v, Sprague TVA1718(signty larger than arginal) \$7 10/\$65 Oak 10070-4 on/off "AC" end switch for rotary sw. repair on Collins \$ 15 KWM-380 to HF-380 Conversion Kits. Includes A3 Lowpass Filter. Oscillator/Oven, "060" ROM & "HF-380" Emblem, plus instructions. \$500 SM-281 Desk Mike \$59; MM-280 Mobile Mike \$35; AC-2830 Headset \$ 45 KWM380 Control Interface. Our's is the original, not a substitute KWM380 Speech Processor, factory sealed, AC-3802 380Filter New Prices: 140Hz-\$199; 360Hz-\$149; 1.7KHz-\$139; 6 KHz-\$99 COLLINS EQUIPMENT ON HAND: 51J-5, 75A-4, KWS-1, 32S-1, 32S-3, 75S-1, 75S-2, 75S-3C, KWM-2/A, 30L-1, 399C-1, 312B-4, 302C-3, KWM/380

1315 JONES STREET

OMAHA, NE 68102 OR INFO 402-346-4750

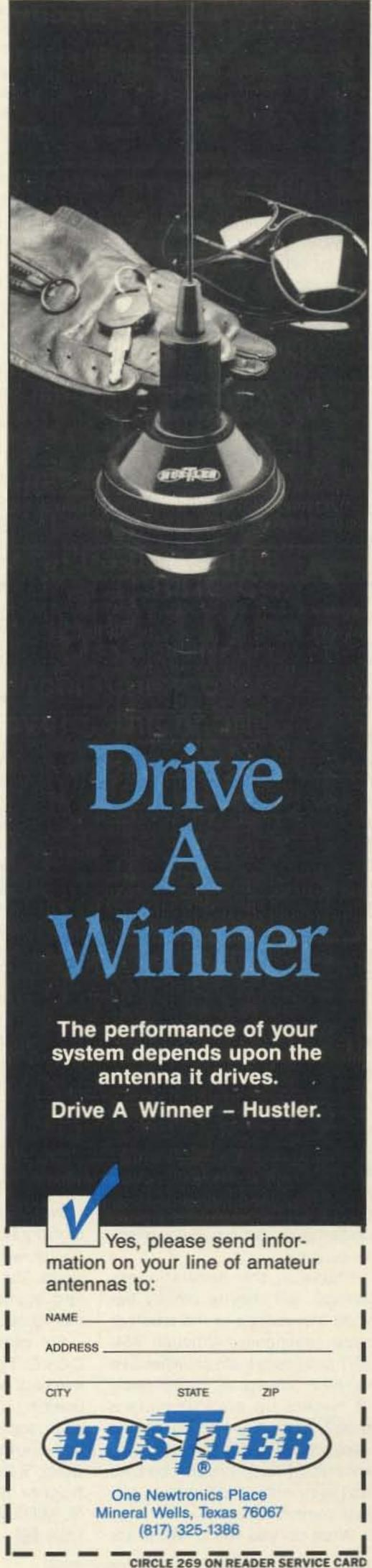
FAX: 402-346-2939

ORDERING INFORMATION Enclose \$2.50 for UPS on first 3 lbs. Add 30e per lb. up to 70 lb. Add \$3 for CODs

DX orders sent via Airmail or UPS We accept the following terms: Checks, Bank Checks, COD, Wire VISA, MC, AMERICAN EXPRESS CATALOG 6 here in FEB. Free with order or SEND \$2 ala carte (\$5 DX)

## SURPLUS SALES OF NEBRASKA

WHERE THE HARD TO FIND PARTS ARE FOUND AND ON HAND



Programs Bill Tynan W3XO (also known for his column, "50 MHz and Above," in QST) delivered the latest information on the upcoming ham-in-space activities from the space shuttle. In 1990 two hams are scheduled to go into orbit with amateur radio voice, packet and TV activities. Details on missions STS-35 and STS-37 will be forthcoming, but for now, get your 2 meter FM rigs and tracking software ready. Two-way packet connects and slow-scantelevision activities will be possible. The astronauts, Ron Parise WA4SIR and Ken Cameron KB5AWP, are excited about promoting amateur radio with their experiments from space.

## **Imaging Activities and ATV**

Jeff Wallach N5ITU explained the increasingly sophisticated methods used by amateurs to receive and display weather-satelyou willing to support? Do we need further low-earth-orbit (LEO) satellites with easy-to-use analog transponders? Do we need a larger, more powerful variation of A-O-13? AMSAT DL in West Germany has recently received funding promises from their government for much of this program. Should we join with them to produce part of their system? Let me know! Write to me at the address above.

AMSAT NA would like to progress to geostationary satellites and beyond, using microwave bands and the fantastic volunteer expertise available, but it must have the cash and support to get there.

### DOVE

Constructed in Boulder, Colorado, and sponsored by BRAMSAT, DOVE (Digital Orbiting Voice Encoder), is one of the four Microsats

## "All four of the Microsats were constructed by AMSAT NA"

lite imagery. The picture quality was stunning due to the use of High Resolution Picture Transmission systems now on board satellites like Advanced TIROS. For more data on weather satellites, contact the Dallas Remote Imaging Group (DRIG) BBS at (214) 394–7325.

Bill Brown WB8ELK finished the Space Symposium with video tapes of his balloon launches carrying ATV to the edge of space. An image at 133,000 feet clearly showed the earth's curvature.

## The Board of Directors Meeting

The AMSAT board meeting, open to all, took two days. The upcoming launch of the Microsats and Phase 4 were discussed. AMSAT spacecraft designers are eager to pursue new programs and projects, but funding is a major concern.

Phase 4, the geostationary hamsat, will require money beyond the abilities of the amateur radio community. Although AM-SAT can easily build satellites like the new "cheapsat" under study (2 meters up and 10 meters down), and proceed with altered versions of the Microsats, we know that Phase 4 cannot be built and launched without serious outside commitments.

What do you want? What are

which should have been launched in late January, with the two UoSAT spacecrafts on the SPOT-2 mission, on an Ariane 4 rocket from French Guiana.

U-O-9 was capable of transmitting synthesized speech using the National Semiconductor Digitalker chip set. FM deviation on the 145.825 MHz downlink frequency was low, and power output was limited to 350 milliwatts. DOVE will use the same frequency, but it can transmit up to four watts of fully deviated (5 kHz) FM using a more complex speech-synthesis system. It'll be easy to listen to DOVE on an HT. In addition to telemetry data, DOVE will also transmit messages created by students in elementary and secondary schools.

Tape-recorded material will be digitally stored on board the satellite for retransmission around the world. The original tonal qualities and speech inflections will be maintained for true reproduction.

For information on the Project DOVE Teacher's Guide, for teachers wishing to integrate this teaching-tool-in-orbit into the science, social studies and language arts curriculum, contact: Project Dove, %Richard Ensign, AMSAT Science Education Advisor, 421 N. Military, Dearborn MI 48124 USA.

## Above & Beyond

Continued from page 45

local time base. We'll use this system to phase-lock our brick oscillators for microwave use. I'll have more information on this when we finish the project. We need reference oscillators in the 5 and 10 MHz range. I would be interested in hearing from any of you who might have such oscillators or know of a source for them.

Zack KH6CP/1 states that he hopes we enjoyed the 10 GHz Contest. The weather was lousy at his location. He climbed the Talcott Mountains in Connecticut and couldn't get schedules on 2 meters. He has kept active building an Avantek 10 GHz preamplifier using the ATF-13735 GaAsFET. Test measurements show a noise figure of 6.3 dB using an IC-402 in the IF system.

Larry K1LPS writes that Michael VE2DUB is trying to keep microwave projects going during the winter in the Montreal area. He is working on several 10.7 MHz IF systems and making a coat pocket (small) rig for 10 GHz. His best DX on 10 GHz was 83 miles, using a simple system and a 17 dB horn antenna.

## K1LPS Proposes 10 GHz Rule Change

During the 10 GHz Contest,

Larry K1LPS writes that the weather in the Northeast "...wreaked havoc both weekends. Some areas of the east were virtually rained out for the entire weekend. Those operators that have participated in past contests mentioned that the poor weather has been the same in prior years."

Larry proposes more flexible scheduling of operating periods. Being able to adjust to local weather conditions will permit greater activity and promote more interest.

Since microwave 10 GHz activity is largely regional, flexible scheduling would allow for rained-out weekends and other problems. Some groups might find it advantageous to schedule days during the VHF/UHF contest weekends.

The ARRL will consider changing the rules only if the majority of participants request it. K1LPS would appreciate your input about the proposal. Contact Larry Filby K1LPS at RFD #2 BOX 125, St. Johnsbury VT 05819.

Thanks for the fine input from all, and as always I will be glad to answer your questions. For a prompt reply please send an SASE with your questions. Best 73s, Chuck WB6IGP. 73

## RTTY Loop

Continued from page 48

reference view is given to the enlarged view. Nonetheless, it's better than nothing, and perhaps more useful for cleaning up line type drawings.

Once captured, images may be saved in Microsoft Windows Paint (.MSP), GEM Paint (.IMG), Dr. Halo (.CUT), PC Paintbrush (.PCX), and Pagemaker (.TIF) formats. Conversely, any of these formats can be loaded, and resaved in an alternate form.

I found that images saved as .TIF files could not be loaded into Print Shop Plus, the graphics program that came with my Logitech mouse, despite the fact that PS Plus works only in .TIF mode. However, if I saved the files in .PCX format, the conversion routine that came with PS Plus, PCX2TIF, would successfully convert the images to a workable .TIF format.

I mention this problem because the graphics program that came with the VC-1000, Halo DPE, a special version of Dr. Halo designed to work with the VC-1000, is in my opinion, for all intents and purposes, next to useless. Used to the fine control of as simple a program as PS Plus, I was disappointed by the clumsy interface, limited choices, and non-intuitivity of Halo DPE. After installing the program on my hard drive and playing with it for a while, I just chucked the whole thing, and fell back to PS Plus.

Now, as to the images you can obtain. Figure 2 is a video capture at the highest dither available. For different applications, any one of the three dithers may be used.

Next month, I will look at a different board, similarly priced, to accomplish this task. While this one does not come with graphics software, it is capable of transferring images to other users. Each has its strong points, so there are no clear winners, but I hope to give you enough information to allow many of you to begin playing with digital images.

As always, I welcome your comments, criticisms, and suggestions. Reach me via USPS at the above address, or electronically on CompuServe (ppn 75036,2501) or Delphi (username MARCWA3AJR). After next month, let's all mean it when we say BCNU!...de WA3AJR



# HOME IS WHERE YOUR IC-725 IS

Fixed, mobile or portable, ICOM's new IC-725 delivers band-commanding performance. The easy-to-operate IC-725 reflects ICOM's world-renown excellence in circuit designs, versatility and dependability. Your enjoyment is also guaranteed with ICOM's one full year warranty!

## **SMALL SIZE, BIG PERFORMANCE!**

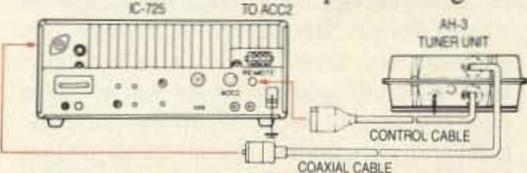
Extraordinary Performance! Includes: 160 through 10 meter operation • 100 watts output • Shortwave reception from 100kHz to 33MHz

SSB, CW and AM modes (FM optional)
 Sensitive 105db dynamic range receiver
 Low noise DDS switching
 Panel-selectable RF preamp and attenuator
 Dual VFO's
 Selectable AGC
 Rugged full duty cycle finals.

## **GLOBE-SPANNING OPERATION!**

Full Featured Operation! 26 tunable memories with Band Stacking Registers which enable you to store a frequency, switch bands, and return to the stored frequency • 10Hz digital frequency display • Three tuning rates • Three scan modes • Highly effective Noise Blanker • RIT • Semi-QSK CW • Optional narrow CW filter • Built-in AH-3 controller • IC-725 measures only 9.0 x 3.7 x 9.4 inches (H, W, D).

Optional AH-3 automatic and remote antenna tuner for mobile and portable operation. Plugs



directly into the IC-725. Wide impedance matching range. Mating whip unit (AH2-B) bolts to auto's frame, works 80-10 meters.

## ICOMMunications

ICOM America, Inc., 2380-116th Ave. N.E., Bellevue, WA 98004

Customer Service Hotline (206) 454-7619

3150 Premier Drive, Suite 126, Irving, TX 75063 / 1777 Phoenix Parkway, Suite 201, Atlanta, GA 30349

ICOM CANADA, A Division of ICOM America, Inc., 3071 - #5 Road, Unit 9, Richmond, B.C. V6X 2T4 Canada

All stated specifications are subject to change without notice or obligation. All ICOM radios significantly exceed FCC regulations limiting spurious emissions. 7251288

CIRCLE 354 ON READER SERVICE CARD



## 73 Review by Steve Roberts N4RVE

## The ICOM IC-725

An experiential viewpoint.

ICOM America, Inc. 2380-116th Ave. N.E. Bellevue WA 98004 Tel. (206) 454-7619. Price Class: \$949.

his is not a normal equipment review. There are no lab test results and no objective comparisons between this unit and anything else on the market. My new ICOM 725 did not arrive with a 73 productreview assignment attached, nor have I really given the issue much thought.

What really counts in equipment discussion is the non-analytical impressionistic view that comes from experience, coupled with some commentary on how appropriate a product is for a given set of needs. And it was a specific need that drove my selection of this unit . . . bicycle-mobile HF operation.

## **Battery Operated Rigs**

First, I have to say that no current commercial Japanese all-band HF rig is optimized for low-power operation. The two obvious candidates are the ICOM 725 and the Yaesu 747 (which also appears in slightly modified form as the Heath SB-1400). Both are fine units, but they draw a little over an amp on receive standby-far too high for casual all-night use on battery power. Compared to my old Argonaut 515, this astronomical power drain would have an inhibiting effect on operation.

But life is a tyranny of trade-offs. On this next trip, I want more power, more features, more precision, more operating convenience, and remote operation. For all the pleasure of the old Argonaut (and no, I haven't seen the new model), it's time to move up. But the inevitable cost is more weight, more power drain, and more complexity. Is it worth it?

Yes!

My ICOM 725 is now shock-mounted in the comm bay of the new bicycle trailer. The 725 offers a serial interface port known as CI-V; this is handled by a local New Micros FORTH 68HC11 in communication with the network up in the console. The radio's audio input and output are ported to a crossbar switch that lets me conveniently operate with the Setcom helmet headset, a speaker mike, or through the UHF remote-and it's a simple matter to switch in filters and the like.

Its antenna output is cabled to a coax patch panel through which I can manually select mobile whips, external dipoles, the tuner, or whatever.

Reducing power drain is a little trickier, but I've managed an estimated 60-70% savings in standby current. The dial light is now switched, and the internal audio amp is bypassed in favor of the network. And it turns out that you can switch off the power amplifier when in receive with only a slight penalty in



The ICOM IC-725.

T-R delay. I'm rewiring the otherwise seldomused TRANSMIT push-button for this purpose.

Actually, I may retire the 100 watt power amplifier in the 725. The ICOM engineers thoughtfully made it an easily removable module. The alternative, not available in the US but commonplace in Japan, is a 10 watt amplifier...just about perfect for my lifestyle, and MUCH lighter.

## 725 Operation

So much for the custom installation. Fired up, whether in camp, on the road, or in a host's garage, the 725 is all business and a joy to use. It's a capable general coverage AM receiver as well as a multimode, all-band ham transceiver, and it has let me retire the trusty ICF-2002 digital shortwave I've carried for 16,000 miles. It has 26 memories (two of which work together for split-frequency operation on 10m FM or wherever), and two VFOs.

One of the nicest features is the architecture of the digital side of things, including what ICOM calls the "band stacking registers." (In essence, this makes it easy to wander around the bands and return to where you left off in each one without having to explicitly store the locations in memories. The operating mode is tracked intelligently, defaulting to the normal sideband in each case. Manipulating the data in memories and VFOs is simple enough to quickly become intuitive.

Tuning is very fast, and can occur in steps of 10 Hz, 20 Hz, 50 Hz, 1 kHz, 1 MHz, or by bands. The mechanism is simple—push-buttons labeled kHz, MHz, and band invoke annunciator arrows over the appropriate digits on the display, and turning the dial results in the corresponding tuning rate. All together, this results in real agility in getting around the spectrum, further augmented by three automatic scanning modes and UP/DOWN buttons on the microphone.

## Controls

The 725 has RIT, of course, along with an internal 10 dB preamp and 20 dB attennuator (but no RF Gain control). There is also an

excellent noise blanker, along with AF GAIN, SQUELCH, MIC GAIN, and RF Power controls.

Missing is fast QSK operation, which I came to appreciate with the Argonaut, though the delay on the semi-break-in keyer is internally adjustable and I haven't experimented with it. More significant is the lack of a passband tuning or similar control, though I rarely encounter QRM situations that can't be resolved with an

external audio filter system that includes spatial synthesis. ICOM offers optional plug-in CW filters, with 500 or 250 Hz bandwidth. (I should note that AM and FM transmission require another optional module, though AM reception is standard.)

## The IC-725 in Action

My actual performance evaluation is subjective, and is influenced by all the variables that affect any station. Signal reports and comments on audio quality are consistently excellent within the expectations of band conditions. I'm only using a dipole and mobile whip, but I have no trouble with moderately competitive DX.

And the operating experience itself-the feel of controls, the sound, the level of simplicity-are all superb. I've been a guest in a lot of shacks, and the IC-725 holds its own very well despite its small size.

ICOM offers companion automatic tuners (the AH-3 and AT-150) which are fully supported by the rig: just push the TUNER button. Also, the CI-V line makes it completely compatible with previous smart radios from ICOM. I'll be using the NM1D shareware Autolog program to control the radio from one of the DOS machines in the console, while also handling contact logging (or maybe I'll write one in Hypertalk for the Mac).

All in all, I can comfortably recommend this radio to anyone contemplating mobile operation, or anyone looking for a small-footprint rig for a crowded operating space. It seems to weather abuse well . . . since we're in a Santa Cruz layover, it has been extensively earthquake-tested. Indeed, it served as a lifeline to the outside world in the 3 days we were with no power. 73

Steven K. Roberts N4RVE is currently in a Silicon Valley layover, building the Winnebiko System 3, on which he will take off for open-ended international travel this spring. Detailed system descriptions and other stories appear in his bimonthly Journal of Hightech Nomadness, available for \$15 from Nomadic Research Labs, P.O. Box 2390, Santa Cruz CA 95063.



Rob WA3QLS

## 800-441-7008

New Equipment Order & Pricing 302-328-7728 SERVICE, USED GEAR INFO



## Delaware Amateur Supply

71 Meadow Road, New Castle, Del. 19720 9-5 Monday-Friday, 9-3 Saturday Factory Authorized Dealer!

AEA • ALINCO • AMERITRON • CUSHCRAFT • HEATH AMATEUR RADIO • ICOM • KANTRONICS KENWOOD • MFJ • TELEX HY-GAIN • TENTEC • UNIDEN AMATEUR • YAESU • AND MORE



Gail KA3ITN

Celebrating 14th Year

NO Sales Tax in Delaware! one mile off I-95

Prices are subject to change without notice or obligation. Products are not sold for evaluation.



- Receive 140-150 MHz
- 48 Memories
- Multi Scan Functions

List \$439 SALE Too Low To Print Hurry, Call Soon To Save!

LIMITED QUANTITIES

## PLUG INTO PACKET!

## Simple and Easy.

Here's the easiest packet radio yet, you don't even have to buy a TNC to join the digital revolution. Just let your PC do the work. Plug a PC Packet Adapter into any expansion slot and get on the air in minutes, just like an expert. And you'll still be able to use the PC for other work! The complete VHF system is only \$139.95!

## Sophisticated, Too.

When you've mastered the basics, use the PC\*Packet Adapter for simultaneous dual-band HF/ VHF, multiconnect, BBS, TCP/ IP, DXer's PacketCluster, 2400 baud (and higher). Even use the Developer's Package to write your own packet application.

## Software Included.

Unlike others, DRSI includes all the software you need. The THS terminal package has split screen, file save/send, binary file transfer, print, scroll, review and more.

## 2400 BAUD

Many areas are upgrading their packet nets to this higher speed. DRSI's M-24 modem for 2400 baud connects simply with no modifications to your rig and lets you operate both 1200 and 2400 simultaneously with your present radio. Step up to this new speed for just \$79.95, today!

> Call or Write for complete **Product Catalog**



2065 Range Road

Clearwater, FL 34625

ORDERS: 1-800-999-0204

## LETTERS

## From the Hamshack

## Something for Beginners

After watching a ham operator in action, I decided to look into the hobby. I know absolutely nothing about amateur radio. I picked up your July issue in hopes of learning where to begin.

The one theme I understood was that the ranks of ham operators is dwindling and the hobby needs newcomers. But in this issue, I found the newcomer ignored. Nothing on how to get started, no simple explanations about equipment or license requirements.

I realize this level would be boring to your experienced operators, but surely a page or two devoted to the beginner is reasonable—or even a continuously running offer for free or low-cost reprints of such material.

How many people like myself might have picked up an issue with the idea of becoming a ham, only to become discouraged?

> William E. Hugger Essexville MI

Thanks for your letter—and yes, we don't have much for beginners. You wouldn't either if you were publishing. With ham growth at 0.8% in the last year, there are very few newcomers. If I publish stuff for beginners, I get hate mail and subscription cancellations from the old timers. And I hardly get any new readers, since there are so few beginners.

A few years ago, Ham Radio started a new magazine for ham beginners. It went broke. There's a lesson there.

In 1963 the ARRL almost totally destroyed the high school radio club infrastructure which kept us growing, so we've had little growth since then. And without those radio clubs, not much hope of growth....

Wayne W2NSD/1

William, see the November "Welcome Newcomers" for books, and look over the ads we carry for Novice courses...KAlUKM

## Full Cycle?

Wayne's editorial in the last September issue seemed to accept and expound the theory that 60 cycle electromagnetic emanations from house wiring and appliances causes cancer and other disorders. It reminded me of an article published in 73, "Electronic Health," by C.A. Moore, in the May 1971 issue, which boldly claimed in no uncertain terms that an apparatus constructed of a neon-sign transformer and a spark gap would cure cancer, "severe toothache and other pains," and generally "revitalize cells." If constructed and used per the article's directions, the apparatus would give the user a much stronger dose of 60 cycle and higher frequency emanation than "killer" electric blankets or video terminals! I guess it can't be said that 73 doesn't give space to both sides of a controversial issue.

> Ron Johnson WASRON Austin TX

Delighted you remembered the article-I'd forgotten about it. Of course, the article doesn't say what you say it does. You're just trying to get my welltethered goat. But the article certainly seems on target as far as pointing out that cells are electrical and seem to be affected by AC currents. The reasoning seems logical that AC magnetic fields may be able to help as well as harm cellular reproduction. It's certainly timely to get some experimenting done. I wish more readers had paid attention to the '71 article. The spark oscillator is primitive. We'd want to have close control over the frequency and field strengths, and experiment first on things like chick embryos before we start zapping humans.

But the idea that this might help things like skin cancer isn't that far afield, Something is going wrong with the cells, triggered by a growing number of agents of which we are aware, such as magnetic fields, smoking, UV, etc., all plus a necessary psychological component... Wayne.

## Make Contact – Please Don't Disregard Us

I wish to praise KAlUKM for the splendid reply she made to WB2DSH in the November 1989 issue of 73. I have lived in Botswana (2 years) and I have traveled extensively in South Africa. I moved to Liberia last summer. Several governments here in Africa do not live up to our ideals. It is too bad WB2DSH has set up the American media as his savior of Africa. Many news people come out here and have their copy all written, but just need some incidents to spice it up a bit. Much suffering for my brothers and sisters has resulted from these manipulated reports.

Kind words and gentle pressure in a contact will move more mountains (racism) than all the "blasting" out of a person will ever accomplish. Over here, many white folk are working with black Africans to make the continent better. Changes are coming. Please don't "throw out the baby with the bath water."

Dale McMindes Monrovia, Liberia West Africa

## **Unfair Coverage**

After reading your [Linda KAlUKM's] November "Welcome Newcomers," I was wondering why our Radio School Novice class courses were not mentioned. Please don't leave us out of further editorials—even



Taipei, Taiwan. In the middle row, on the righthand rack, old 73s wait for new homes.

though you may be mentioning products only because you sell them. You may be selling beginners short on the tremendous number of well-prepared study guides, as well as computer courses. If you're truly going to cover the newcomer's scene, do more than read over your inventory on Mr. Wayne's bookshelf.

> Gordon West WB6NOA Costa Mesa CA

Gordon, I know your courses are excellent, but my goal was to inform people about the books we have on hand which I like. This was my idea-in response to calls and letters from readers asking about the books we have available-and I did NOT write it as a sales pitch. I wrote it to inform, and share my enthusiasm. Also, my intent was not to cover all the best courses available. Had I done so, with only one page to fill, I could only have made a list, with no descriptions. That would have been no better than the tiny, barely informative blurb in the Bookshelf...Linda KAlUKM

## CW, A Valuable International Language

We believe those who do not use code are missing a crucial opportunity for the promotion of international goodwill. CW is the choice of many nonEnglish-speaking hams, not only because of propagation, but because some foreign hams cannot obtain SSB equipment.

CW is an international language, even more than English. Its abbreviations and conventions allow meaningful communication; cut down misspellings and mispronunciations, and help maintain correct word order. Since CW is slower than voice, the non-native speaker can spend more time understanding the message and formulating a response.

Amateurs are working hard to bridge the language barrier. Len W6HJK has compiled "Russian Phrases for Amateur Radio." Goh N6UOK is preparing a syllabus of Japanese phrases. For those who know a foreign language, CW will remain a viable

mode. For those just starting, CW can be vital. We are not necessarily promoting a law requiring CW for licensure, but we do believe in the principle that CW is profoundly valuable.

Goh Kawai N6UOK
Dept. of Linguistics
Stanford University, Mountain View
CA

Len Traubman W6HJK San Mateo CA

## They Get Around

Have you ever wondered where old copies of 73 go to die? Well, I found the place... Taipei, Taiwan. Some copies up to a year old were reselling for \$5-8 US at the Brother Hotel in downtown Taipei.

Peter Bealo WB2MJG Plaistow NH

## Meaningful Conversations?

In line with your campaign to clean up ham radio, I offer the following comments. I hope you'll accept them in the spirit with which they're written!

As you know, our on-the-air conversations typically could be generated and responded to by computer. In fact, some hams I suspect of being silent keys long ago, for their conversations never vary. But it turns out that restoring meaning to radio conversation would spell the END OF AMATEUR RADIO!

Yessir, it's there in the regulations: Only conversations which by reason of their unimportance are not considered fit to spend telephone fees on may be exchanged!

Obviously, our brethren in radio are not deliberately boring us with the same old information, neither are they so unintelligent that only the same old phrases fall from their lips. No. They are conscientious, rule-abiding operators who are meticulously following the letter of the law.

Instead of castigating them, you should be congratulating them! Such attention to detail protects our hobby and keeps our frequencies from being taken for meaningful purposes.

Cortland E. "Rich" Richmond KA5S



## FREE IBM - PC

## SOFTWARE CATALOG

- · For Hams, Electrical Engineers and Finicky PC Users.
- Hundreds of programs tested to IDS's rigid standards.
- IDS's president is a HAM and hard to please. Only 30% of the programs submitted for testing make it to the catalog.
  - He's also a Cheapskate!

Programs Include:

CW CODE PRACTICE · CONTEST LOG · accurate BEAM HEADINGS • GRAPHIC on-screen-plotting CALCULATORS • CIRCUIT DESIGN AIDS • supertested PROPAGATION FORECASTING • TERMI-NAL EMULATION

### NONE OF OUR DISKS COST OVER \$4.95

Please send your Name and Address (we would be grateful for \$.85 cash or stamps for postage, but not required) to:

> **INTERCON Data Systems** Dept. 7, P.O. Box 696 Gambrills, MD 21054-0696

## **INDUSTRIAL PRINTER SALE** VICTOR 5080

IDEAL FOR INVOICING, BUSINESS FORMS, PACKET RADIO, TELETYPE, OR ANY HEAVY PRINTING APPLICATION. WHY USE A GOOD LETTER QUALITY DOT MATRIX OR DAISY WHEEL FOR PRINTING INVOICES AND FORMS, MONITORING PACKET & RTTY WHEN A HEAVY DUTY DOT MATRIX PRINTER IS ALL THAT IS NECESSARY?

- \* MADE FOR CONTINUOUS DUTY . 4 INTERFACES
- STANDARD: PARALLEL, RS-232. TTY, IEEE-488 \* BI-DIRECTIONAL



- 80 COLUMN—100 CPS
- . FANFOLD OR ROLL PAPER
- RE-INKABLE RIBBON HANDLES 6 PART FORMS
- · COMMERCIALLY SOLD
- AT \$1195.00

NEW & FACTORY SEALED \$109.00 FOR MORE INFORMATION, OR TO ORDER, PLEASE CALL:

## HORIZON MANUFACTURING **1500 MIDWAY COURT W1A ELK GROVE, IL 60007**

PHONE: 312-439-6800 FAX: 312-439-3799

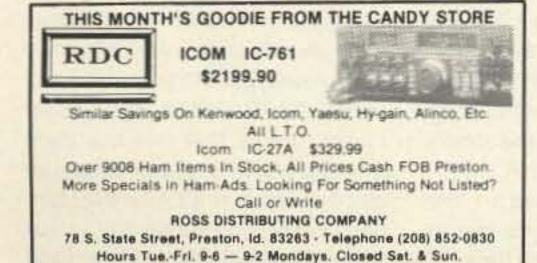
LIMITED QUANTITY

ALL ORDERS SHIPPED BY UPS IL AND TX RESIDENTS INCLUDE APPLICABLE SALES TAX

CIRCLE 110 ON READER SERVICE CARD



CIRCLE 89 ON READER SERVICE CARD



CIRCLE 254 ON READER SERVICE CARD

## MAKE LEARNING FUN with the CODEKEY 1000 Code Practice Oscillator



- -Compact and Easy to carry
- -Operates on 9V battery included
- -Adjustable Volume
- —Durable Metal Case
- —Variable Sidetone

Media mentors

TO ORDER -CALL-(718) 983-1416

> P.O. Box 131646 STATEN ISLAND N.Y. 10313-0006

**CIRCLE 241 ON READER SERVICE CARD** 

## AMATEUR RADIO STATION

Written by KI6LO

A multi-feature logging application for PC/XT/AT & compatibles. Fast, user friendly operation features on-line HELP key, multiple logs - selectable while in the program. Display beam headings and DX info using a 'HOTKEY' while still logging. Callsign duping during input and very fast data retrieval. Print custom log reports; prefix, country, continent and zone lists; QSLcard labels from data in dBASE 3+ compatible database files. Custom backup feature allows automatic backups and restores of log database files. Complete with 50 page manual

MS-DOS 3.xx with 512k RAM — No coprocessor required. Hard disk recommended. Selectable printer drivers. Uses COLOR or MONOCHROME graphics.

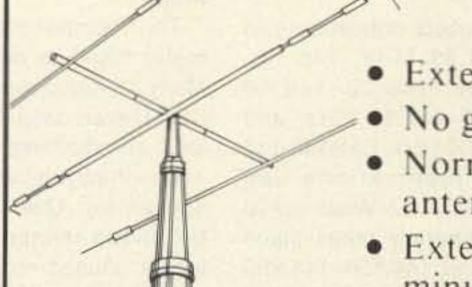
Send \$24.95 check or M.O. Add \$5 for COD (US & Canada only). CA residents add \$1.50. Specify 5.25" (360k) or 3.5" (720k) disk.

LEB Enterprises (619) 446 - 4355


1127 N. Las Posas Ridgecrest, CA 93555 USA


CIRCLE 2 ON READER SERVICE CARD

## TELESCOPING ANTENNA MASTS



- Extended heights to 50 feet
- No guylines
- Normally retracted to conceal antennas from view or high winds
- Extended or retracted in two minutes
- Operated by compressed air -30 psi
- Compact lowered height for servicing antennas
- 120-lb. nominal payload capacity/10 square feet
- No concrete foundation required
- Quality design and rugged construction of 6063-T6 anodized aluminum with stainless steel fasteners







Will-Burt Company Orrville, OH 44667

P.O. Box 900 216/682-7015

**CIRCLE 105 ON READER SERVICE CARD** 

## PACKET TALK

## Latest in Digital Hamming

Brian Lloyd WB6RQN
Telebit Corporation
1345 Shorebird Way
Mountain View CA 94043-1329

## Better Frequency Coordination Needed!

My call is going home to California. By the time you read this, I will have moved from the Washington, DC, area to the San Francisco Bay area.

In many ways, it's easy to operate packet radio in the Washington, DC, area. Users have plenty of frequencies on 2 meters to choose from. The Mid Atlantic Repeater Council (TMARC, the local frequency coordinating committee) took an active interest early on and saw to it that there were plenty of frequencies available for packet radio operation. (In addition to 145.01-145.09 MHz, TMARC legitimized the use of 145.51-145.69 MHz for packet.) Those responsible for building and maintaining BBSs, digipeaters, NET/ROM nodes, and IP switches assisted by using 220 and 440 MHz, and the 6 meter, band liberally and effectively. This kept congestion, hidden terminals, and frequency use arguments to a minimum.

This apparently is an unusual case. Many hams who live in large metropolitan areas complain about the lack of available frequencies for packet operation. It seems that most frequency coordinating groups pay little or no attention to packet radio, probably due to a bias toward repeater operation (most of these coordinating groups grew out of a need to coordinate the use of repeater frequencies) and a lack of knowledge about packet radio. The solution is for packeteers to get involved in the frequency coordination process.

## More Channels for Packet

Frequency coordinators need to understand that their decisions strongly affect other users of amateur radio besides the repeater users and operators. They need to know that packet radio's requirement for frequency coordination is different, but no less vital to amateur radio.

Yes, packet users can share a channel, but the number of users

on one frequency at any one time is limited. Not everyone can be crammed onto 145.01 MHz and forgotten. Packeteers need solutions: either the allocation of more frequencies, or frequency coordination so they may use the frequencies they have more efficiently.

## Packet On 2m

How is this most popular VHF spectrum split up? There are three major user groups who, because of the nature of their activity, cannot easily share their frequencies. These are the repeater users, the hamsat (OSCAR) users, and the weak-signal enthusiasts.

Repeater users concentrate in 144.51–144.89 MHz, 145.11–145.49 MHz, 146.00–146.40 MHz, 146.60–147.40 MHz, and 147.60–148.00 MHz. Satellite and space communications use 145.80–146.00 MHz. Weak signal operation generally takes place on and around 144.150–144.250 MHz. 144.000–144.100 MHz is reserved for CW operation.

Packet operation in the satellite subband and the weak signal part of 2 meters can be very disruptive. A satellite is essentially a flying repeater; any signal within its passband gets repeated on another band (usually 10 meters or 70 cm, in the current crop of satellites) and in many cases, you can hear their signals over large areas of the Earth. Unless you know for sure that there is no "bird" above the horizon with its 2 meter input enabled, don't use 145.800–146.000 MHz.

The weak signal enthusiasts occupy a very small part of 2 meters, but they are very sensitive to ANY emission in their part of the spectrum. They spend a great deal of time experimenting with propagation, and they examine any signal. Packet racket can raise havoc when you are trying to receive a signal that is only a few decibels above the noise floor.

## Plenty of Room for Packet?

Gosh, it seems like all of 2 meters is used up, right? Wrong! The above only represents 2.760 MHz of 2 meters. 1.240 MHz are left for simplex voice and packet. This means that almost a third of the 2 meter spectrum is potentially

available for packet operation, not just the 100 kHz from 145.00-145.10 MHz.

Start using this spectrum. No person or group "owns" a frequency. Do be courteous, but don't be shy. Packet radio uses Carrier Sense Multiple Access (CSMA); you can share the frequency with other users. Take advantage of that capability.

Before you begin to transmit on a frequency, find out whether it's in regular and general use. One of the simplest methods consists of putting a receiver on the frequency, and using the squelch line or a VOX to start a stereo tape recorder. Use one channel to record the audio from the receiver tuned to the frequency, and the other channel to record the audio from a receiver tuned to WWV. This way you can find out who is actually using the frequency, and when.

The repeater portion of the 2 meter band is not sacrosanct. Many allocated repeater pairs are little, if ever, used. Check with the local coordinating council to see what channels are and aren't spoken for. Use the monitoring technique mentioned above to locate unused repeater frequencies. You might also find repeaters seldom used and come to an agreement with the owners on packet use of the repeaters. A properly adjusted repeater is a MUCH better choice for packet operation than a simplex digipeater.

Plenty of spectrum is available on 2 meters for packet radio operation. You just have to look for it. Spend time "mining" the spectrum, and you may just find a few more frequency "nuggets."

## Modems and Spectrum Efficiency

Most packet operation takes place at 1200 bauds using Bell 202 modems to modulate a narrowband FM transceiver. This is very inefficient; the packet signal occupies 15 kHz or more of bandwidth. Using an SSB transceiver instead of an FM transceiver is a possible improvement, but the Bell 202 modulation scheme (FSK with a 1 kHz shift using 1200 and 2200 Hz tones) generates a signal that will not pass through the average SSB transceiver without unacceptable distortion. One simple solution-change the shift.

There is no need to use a 1 kHz shift. With FSK, shifts as low as half the data rate (600 Hz for 1200 bauds) can be used. The question

TNCs. As it turns out, most TNCs support a different modem standard, V.23, that uses an 800 Hz shift. Instead of 1200 Hz and 2200 Hz tones, V.23 uses 1300 Hz and 2100 Hz. The spectrum for V.23 spans from about 700 Hz to about 2700 Hz. Compare this to the Bell 202 whose spectrum spans from about 600 Hz to 2800 Hz. Most SSB transceivers can pass a signal that is 2 kHz wide, but they have trouble with signals any wider.

## Advantages of V.23

- The overall bandwidth of the signal is about 2 kHz, seven times less than a Bell 202 modem driving a NBFM transceiver. Now you can get 25–35 packet channels into the space formerly occupied by only five channels.
- 2. The different modulation scheme buys you 10 dB or more link margin improvement. This means that you can use 1 watt of SSB signal to do the work of 10 watts of FM signal. Looked at another way, this means your 10 watt SSB rig will do the work of a 100 watt FM rig.
- 3. This is an ideal way to do 1200 bauds on 10 meters using inexpensive 10 meter SSB transceivers. Novices can use this scheme effectively and inexpensively to get on 1200 baud packet. (The little \$260, 25 watt, 10 meter transceiver from Radio Shack might work very well, and the price is much less than a new 2 meter FM rig. I'll experiment with this and give you a report in a later column.)
- Most TNCs can operate their modems as V.23 devices with little or no modification.

## Most TNCs Will Support V.23

If you have a Kantronics TNC, you're in luck. Most Kantronics TNCs can operate in V.23 mode simply by entering the command CCITTON. TNCs with the AMD7910 or the TCM3105 single chip modems can operate V.23, as control pins on the chips select the modem's operating mode. If your TNC has one of these modems, but no command to select V.23, contact the manufacturer for modification information.

By modifying the transmit modulator, TAPR TNC-1 and TNC-2 clones (those that use the 2206 modulator and 2211 demodulator) can operate in V.23. Use the standard calibration technique to set the transmit modulator to the 1300 Hz and 2100 Hz tones. The receiver demodulator does not need recalibration. That's all there is to it.

You can also modify the AEA PK-232 to operate as a V.23 modem simply by readjusting the 2206 modulator. See the PK-232 manual, or contact AEA for instructions on how to do this.

## **Proper Passband Adjustment**

There is one fly in the ointment; not all SSB radios have a passband centered at 1700 Hz. You can find out if yours does by doing a simple test using only an audio generator and a wattmeter/dummy load. Connect the audio generator to the microphone jack and the wattmeter/dummy load to the antenna jack. Set the mike gain control to its normal operating position. Set the frequency of the audio generator to about 1500 Hz and increase the signal from the audio generator until the transceiver is putting out about half power. Decrease the frequency of the audio generator until the transceiver output power drops to one-fourth of the previous power level (down by 6 dB).

The audio generator is now set to the low frequency edge of the passband. Now increase the frequency of the audio generator. The power output of the radio will rise again. Continue to increase the frequency of the audio generator until the power output again drops by 6 db (one-fourth power). The audio generator is now set to the high frequency edge of the passband. You can now determine how well the modem signal will fit into the passband.

If the modem spectrum does not fit comfortably in the passband, and your transceiver has IF shift, you are in luck; just use the IF shift to center the IF passband over the modem tones. If you do not have IF shift, you'll have to either modify the radio (change the BFO injection frequency) or use different tones.

It turns out that using different tones is not a problem. The only important thing is that the tones differ by the correct shift, in this case, 800 Hz. If you have a TNC-1, TNC-2, or other TNC that uses a 2206 modulator and a 2211 demodulator, all you have to do is readjust the 2206 to the new tone pair. Adjust the 2211 center frequency to be exactly in the middle of the new tone pair, e.g., if the tones are 1000 Hz and 1800 Hz, adjust the 2211 to a center frequency of 1400 Hz.

Please try this and let me know how things work out. I will also be experimenting to see what works and what doesn't, and I'll report back on this in a later column.

## The ARRL HF Modem Project

The Federal Emergency Management Agency (FEMA) and the ARRL Technology fund have provided a total of \$16,000 for HF modem experimentation. The fund will help defray the costs incurred by amateurs while they are developing and experimenting with new modem hardware.

If you are a serious experimenter interested in spending time developing and testing new modem ideas for HF packet communications, contact Lori Weinberg, 203-666-1541, at ARRL Headquarters, 225 Main Street, Newington CT 06111.

Number 34 on your Feedback card

## UPDATES

## KB1UM's Flavorig

Refer to "Flavorig!," by Michael J. Geier KB1UM, on page 12 in the November 1989 issue. The Parts List for this project is on page 88. The correct Source and No. for L6 (10 mH) is Digi-Key M70103 (NOT M7100).

## Easy Tuning for the Uniden HR-2510

Also in the November 1989 issue, a connection was left out of the diagram on page 40 of the article, "Easy Tuning for the Uniden HR-2510," by Carl A. Kollar K3JML. Pins 2 and 4, and pins 8 and 12, should be jumpered together or the circuit won't work. Otherwise, the schematic, parts placement, parts list, and component mounting guide are all correct.

## **About Updates**

If you have any questions about an article, please contact the author, whose name and address appears at the end of the article. If any changes, corrections, or additional information concerning any item in the article needs to be published, it's the author's responsibility to contact 73 and provide the editorial staff with the new information.

"Updates" is not limited to corrections. For example, if you find a better supplier of a particular part than the author, or an easier way of carrying out his instructions than he suggests, let him and us know.

Material published in "Updates" always refers to items in previous issues. 73

## **JANUARY 4, 1983**

## A CURE WAS FOUND FOR THESE DISEASES :

1. REFLECTED POWER-ITCH

2. KNOB-ITUS

3. QRM-DEAFNESS

4. BUTTON-PHOBIA

5. SWITCH-CANKER

6. SUPER TUNER-BLUES

7. CROSS NEEDLE-EYES

THE CURE IS:



## MAXCOM

UTOMATIC ANTENNA MATCHER

\* ONE SHOT GUARANTEED TO LAST AT LEAST FIVE YEARS!

THE BOTTOM LINE:

"MAXCOM WORKS"

## UNADILLA ANTENNA MANUFACTURING CO.

(508) 474-8949 24 Hour FAX

THE BIG SIGNAL

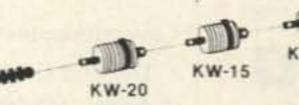
(508) 475-7831 9-5 EST M-F


Turn Your Antenna Into Several Antennas!

With the 'Old Reliable' W2VS antenna traps

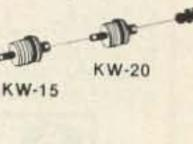
Traps Needed for a Multi-band:

A pair for every band except lowest frequency









Special wire length data is shipped with your trap order. Get rid of the "antenna farm" and put all of your favorite bands on one antenna.



1	Model	11 00	Resonant Meters	at Mhz
1	KW-10		10	28,675
1	KW-12		12	24,950
1	KW-15		15	21.275
1	KW-17	NEW	17	18.118
1	KW-20		20	14,175
	KW-30		30	10.125
1	KW-40		40	7.250
4	KW-80F		80F	3.875

Need customized traps for a special frequency?

-Please call for additional info and quote-

## Contact Your Local Ham Dealer Today!!!

To order direct call (508) 475-7831or write

for our informational brochure on our other fine products
Balune-Antenna Kits-Filters-Center Insulators-ENDsulators™-Coaxial Relays
All products come with a 30 Day Warranty

-NOTICE-

We are the <u>NEW</u> manufacturers of the original JAMES MILLEN™ Products (508) 975-2711 9am-5pm EST M-F



IC-735 Gen. Cvg Vr	V 1 1	1	Call \$
IC-751A Gen. Cvg		b	Call\$
IC-R7000 25-1300	-15	60	Call \$
IC-R71A	AL BANE	/	Call \$
IC-228A/HI	ALL	/	Call \$
IC-28A/H FM	PECIAL		Call \$
IC-2GAT	C-3210-	A	<b>NIS</b>
IC-900 3m	23210		Call \$
IC-35 AT 229	MOBIL	= 6	Call \$
IC-2S AT 2V	MOD.	-	Call \$
IC-4S AT		60-7	Call \$
IC-48A FM Mobile w	1	16	Call \$
IC-4GAT New 6w HT		449.54	Call\$
IC-38A 25w FM Xcvr		489.00	Call \$
IC-32AT 2m/70cm HT	V	629.95	Call \$
	AL	INC	0

## **FEB CLOSE-OUT** DR-510

**Dual Band Mobile** 

519.00	Call \$
719.00	Call \$
759.00	Call \$
299.00	Call \$
95.00	Call \$
113.00	Call \$
175.00	Call \$
	719.00 759.00 299.00 95.00 113.00

1-800-426-2891 METRO: (612) 754-1200 PIONEER VILLAGE 12581 Central Avenue NE Blaine, MN 55434

MN 1-800-328-8322, Ext 176

CIRCLE 332 ON READER SERVICE CARD

## 73 Book Review

by Andy MacAllister WA5ZIB

## Tune in on Telephone

Calls

For the casual listener and the ardent enthusiast.

Tune in on Telephone Calls Scanner and Shortwave Frequency Directory by Tom Kneitel K2AES CRB Research Books, Inc. PO Box 56 Commack NY 11725 \$12.95 (\$2.00 S & H) Copyright 1988 ISBN: 0-939780-08-9

adiotelephone signals abound from just above the AM broadcast band through the microwave spectrum. Tune In on Telephone Calls by Tom Kneitel K2AES delivers a detailed examination of the modes, frequencies and purposes of the many types of wireless phone systems on the air today.

Tom has been actively writing for the amateur radio enthusiast and shortwave listener for over 30 years, and he has published many books and hundreds of articles on communications topics.

Tune in on Telephone Calls is formatted as a frequency list, with detailed descriptions of each service and its location in the RF spectrum. The author also provides a few definitions of terms that might not be familiar to beginners. Unlike other guides Tom has put together over the years, which are composed almost entirely of channel listings, this radiotelephone book is more than a third text.

## Communications Privacy Covered

The first chapter gives some of the history of mobile telephone use and the legalities of monitoring calls heard over the air. Unlike the ham on a 2 meter repeater, a radio-telephone user, especially a new cellular subscriber, thinks he is on a clear channel with no eavesdroppers.

Anything said over normal phone lines, from casual business operations to clandestine activities, will turn up on the radiotelephone frequencies.

Tom describes in detail the events leading up to the passage of the Electronic Communications Privacy Act. This law makes it is illegal to listen to cellular mobile telephone (CMT) services.

## **CMT Overview**

Although the chapter dealing specifically with cellular phone operation is short, it is informative. There is complete frequency in-



formation, including system input and output frequencies with channel spacing.

If you're interested in technical details on CMT control frequencies or command formats, don't look here. The book does not go beyond the basics, but it does provide a simplified description of the cellular-radio concept in operation.

## Section for SWLers

The book has a fine section on shortwave receivers and VHF/UHF scanners for monitoring radiotelephone frequencies. Tom even provides instructions for modifying the Radio Shack PRO-2004 scanner to restore its ability to receive frequencies in the 825 to 845 and 870 to 890 MHz range.

He discusses antennas and the use of receive converters for extending the frequency coverage of older scanners.

## Services and Frequencies

Subsequent chapters cover twenty other types of radiotelephone services and their frequencies. From cordless phone frequencies to military aircraft VIP telephone operations, the reporting is very accurate, with a few exceptions.

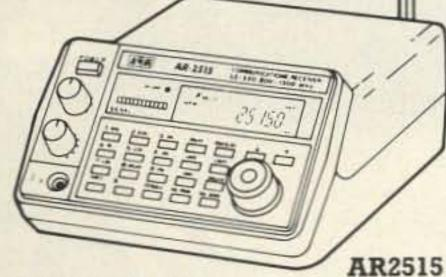
Amateur VHF and UHF frequency listings, where phone autopatches are allowed, are incomplete. The section on satellite telephone calls is quite short, without any details on what it takes to listen in. Tom does, however, give information on sources the reader may pursue to ferret out more data on these services.

Tune in on Telephone Calls provides all the basic information for the casual listener to get started with radio-telephone monitoring, and many details for the ardent enthusiast. This book is recommended reading for both. 73

Andy MacAllister WA5ZIB is 73's Hamsats columnist. You may write him at 14714 Knightsway Drive, Houston TX 77083.

## New from AOR

2000 Channels 5MHz to 1500MHz




- · Covers SMHz to 1500MHz in AM/FM/Wide FM modes Continuous coverage.
- 2000 Channel Memory 1984 Scan Frequencies & 16 Search Groups
- Scan/Search speeds up to 36 channels or increments per second.
- Built in RS 232 computer interface.
- 25 Day Satisfaction Guarantee. Full Refund if not Satisfied
- · Size 31/1"H x 51/4"W x 71/4"D Wt 21b 10 oz.
- Supplied with AC & DC power cords. Telescopic antenna



10707 E. 106th St. Indpls., IN 46256

Toll Free 800-445-7717 Visa and MasterCard

(COD slightly higher) In Indiana 317-849-2570 Collect FAX (317) 849-8794



Total Price. Freight Prepaid

(Express Shipping Optional)

to AR2815 specs Available

\*Upgrades of AR2002 s

CIRCLE 355 ON READER SERVICE CARD

## RC-1000 REPEATER CONTROLLER

From Micro Computer Concepts

- Repeater Control
   Autopatch Complete RX-TX-Phone Line Interface
- Intelligent CW ID Auxiliary Output Easy to Interface . Remote Base/Tape . Reverse Patch . Tailbeeps . 12 V AC/DC Operation
- DTMF Decoder with Muting
   Telemetry Response Tones . Programmable COS Polarities • Detailed Application Manual with schematics . 90-Day Warranty

Wired & Tested w/manual ..... \$239.95

Distributed by:

**Communication Concepts** 508 Millstone Dr. / Xenia, OH 45385



513-426-8600



CIRCLE 348 ON READER SERVICE CARD

## Short Broadband Dipoles & Slopers

Trapless 3-conductor legs create short antenna with broad 2- & 3-band resonance. FB Dipoles FB 80/40/15 (\*CW - Center \$79.5 · LSSB · HSSB:

31'56995 FB 20/10 16 55995 When ordering add \$5 P&H

Infopack \$1

Box 50062-S, Provo, UT 84605

Trapless 2 & 3 band Tower-Mount FB HalfSlopers FB 160/80/30 CW 70' FB 160/75 SSB 62' \$6995 ·Efficient

\*Coax Fed \*Ready to Use No Caps or Coils \*Fully wx sealed & insulated Antennas West (801) 373-8425

**CIRCLE 303 ON READER SERVICE CARD** 

## THE RF CONNECTION

"SPECIALIST IN RF CONNECTORS AND COAX"

Part No.	Description	Price
PL-259/USA	UHF Male Phenolic, USA made	\$ .70
83-1SP-1050	PL-259 Phenolic, Amphenol	.89
83-822	PL-259 Teflon, Amphenol	1.75
PL-259/ST	UHF Male Silver Teflon, USA	1.50
UG-175	Reducer for RG-58	.20
UG-176	Reducer for RG-59 & MINI 8	.20
UG-21D/U	N Male RG-8, 213, 214, Delta	3.25
UG-21B/U	N Male RG-8, 213, 214, Kings	5.00
9913/PIN	N Male Pin for 9913, 9086, 8214	
	fits UG-21D/U & UG-21B/U N's	1.50
UG-21D/9913	N Male for RG-8 with 9913 Pin	3.95
UG-21B/9913	N Male for RG-8 with 9913 Pin	5.75
UG-146A/U	N Male to SO-239, Teflon USA	6.00
UG-83B/U	N Female to PL-259, Teflon USA	6.00

"THIS LIST REPRESENTS ONLY A FRACTION OF OUR HUGE INVENTORY"

THE R.F. CONNECTION 213 North Frederick Ave. #11 Gaithersburg, MD 20877 (301) 840-5477

PRICES DO NOT INCLUDE SHIPPING PRICES SUBJECT TO CHANGE VISA, MASTERCARD, ADD 4% UPS C.O.D. ADD \$3.00 PER ORDER

CIRCLE 115 ON READER SERVICE CARD

## PC Slow Scan \$149.95

A complete slow scan television station for your IBM PC or compatible. Send and receive images in up to 10 shades of gray depending upon your graphics card and printer.

Includes:

Demodulator Modulator 75 Page Manual **Tutorial Cassette** Software Requires:

Ham transceiver PC with 640K Parallel Port Graphics Card Tape Recorder Serial port Slow Scan Formats: 8 12 17 23 34 36 48 72 sec



Software Systems Consulting 1303 S. Olá Vista San Clemente, CA 92672 (714) 498-5784

**CIRCLE 244 ON READER SERVICE CARD** 

## LOGWRITE"

Are you tired of wasting your time and money on sub-par logging programs? Bring your station into the computer age with LOGWRITE, the quality menu driven, user friendly logging program written by Ed Troy (NG3V). LOGWRITE is the perfect accessory for the complete ham station. It simplifies your operation and gives you the competitive edge in contesting and DXing. LOGWRITE works with all IBM PCs and compatibles.

LOGWRITE's unique split screen feature allows for simultaneous logging and text processing. Logging features include:

- -Instant callsign or prefix search
- -Print, Edit, or View records
- -Plenty of room for notes & addresses

-Automatic time/date stamping Text processor features automatic word wrap, backspace cor-

rect, and scrolling. Throw away your pen and paper! To order your copy of LOGWRITE, complete with instruction manual, send \$24.95 [Pa. residents add \$1.50 sales tax] to:

> Aerospace Consulting P.O. Box 536, Buckingham, PA 18912



[215] 345-7184 30 day money-back guarantee



Please specify 3.5 or 5.25 inch floppy. CIRCLE 88 ON READER SERVICE CARD

## MorseMan Plus

THE BEST JUST GOT BETTER! MorseMan Plus - THE premier Morse Code

trainer now incorporates mouse support, improved Farnsworth method, improved code teacher, an expanded information base and many more new features!

MorseMan Plus will take the newcomer from ground level to expert in record time! It is an ideal trainer for the potential ham. MorseMan Plus is great for licensed hams who want to upgrade - no need to wrestle with code tapes or on the air practice when you can use any and all of the advanced features on MorseMan Plus - a true random character generator, random word generator, ASCII text file create/send, true random callsigns, true random FCC/VEC type tests that keep track of your progress as well as a random, realistic onthe-air QSO simulator that sounds just like the real thing! Plus many, many more options. Morse-Man Plus even features CPU INDEPENDENT TIMING so that you don't have to worry about setting it for your computer!

Unlike other CW trainers, MorseMan Plus was designed by a CW expert (NE4L) who knows what it takes to get to that high level of proficiency. Other trainers don't even come close! (Hundreds of satisfied users can't be wrong!) You can get MorseMan Plus for \$24.95 (plus \$2.00 s/h) PLUS the next major update FREE!

If you want to become a licensed ham, upgrade, or just enjoy CW then MorseMan Plus is for you! Give us a call at 1-800-525-7235 and order yours today, or order from our BBS at (205)757-1348 (300-19200 baud - 24 hours). Visa/MC accepted.



Renaissance Development Box 640 - Killen - AL - 35645

**CIRCLE 14 ON READER SERVICE CARD** 

## DIGITAL VIDEO STABILIZER REMOVES ALL VIDEO COPY PROTECTION



While watching rental movies, you will notice annoving periodic color darkening, color shift, unwanted lines, flashing or jagged edges. This is caused by the copy protection jamming signals embedded in the video tape, such as Macrovision copy protection. THE DIGITAL VIDEO STABI-LIZER COMPLETELY ELIMINATES ALL COPY PROTECTIONS AND JAM-MING SIGNALS AND BRINGS YOU CRYSTAL CLEAR PICTURES.

DIGITAL VIDEO STABILIZER IS INTENDED FOR PRIVATE HOME USE ONLY, IT IS NOT INTENDED TO COPY RENTAL MOVIES OR COPYRIGHTED VIDEO TAPES THAT MAY CONSTITUTE COPYRIGHT INFRINGEMENT.

## **FEATURES**

- Easy to use and a snap to install
- The best and most exciting video stabilizer in the market
- State-of-the-Art Microchip Technology
- 100% automatic
- Works on all VCRs & TVs
- Similar units sold elsewhere for \$99
- Light weight & compact
- Uses a standard 9 Volt battery (lasts 1 - 2 years); battery not included
- Fast Shipping
- Air Shipping Available
- **OUNCONDITIONAL 30** days money back guarantee
- 1 year warranty Special

(\$4 p&h)

ToOrder: Visa, M/C, COD M-F: 9-6 1-800-445-9285 or 516-568-9850

SCO Electronics Inc.

Dept. CV9 581 W.Merrick Rd Valley Stream NY 11580

**CIRCLE 382 ON READER SERVICE CARD** 

## HOMINGIN

## Radio Direction Finding

Joe Moell PE KØOV PO Box 2508 Fullerton CA 92633

## Mail Call

From the response I receive to "Homing In," I know that foxhunting fun is part of the activities of many ham clubs worldwide. 
Kathy Allison KA1RWY of the Middlesex Amateur Radio Society of Portland, Connecticut, writes, "T-hunts have helped bring our radio club closer together." Jon Van Allen WB7OWL of West Jordan, Utah, says, "I want to see more T-hunts in Utah. I can't have any more fun without going to jail!"

I'm always interested to hear how different groups set up their RDF contests. Hunt rules around the country are varied and innovative. Some clubs hunt on repeater inputs, others use simplex channels. There are time hunts and mileage hunts, foot hunts and mobile hunts, beginner hunts and advanced hunts.

To learn more about T-hunting practices across the country, I started sending a survey form to column respondents some months ago. Several surveys have come back, and they are great reading. I'd like to know about hunts in your area, too. Please drop a line and let me know who, as a knowledgeable hunt leader, can best answer the survey questions. (You, perhaps?)

Both large and small clubs are

catching T-hunt fever. For example, the Lakes Area Amateur Radio Association of Bolivar, Missouri, holds a weekly hunt on 146.52 MHz. Gary Harrison WAØRWS says the hunt starts in the parking lot of a local market on Sunday at 2 PM. The hider transmits 10 seconds out of each minute. According to my almanac, Polk County (the hunt boundary area) has a population of less than 20,000, so having a well-attended weekly hunt there is quite an accomplishment.

## First the T, then Tea

Foxhunting is a worldwide ham radio sport. Over in England, Richard Morrall G8ZHA reports on 2 meter hunts in Walsall, near Birmingham. Doppler RDF units are popular there.

The majority of G-land hunts, however, use 160 and 80 meters, as they have for many years. Participants build various kinds of loops and ferrite rod antennas for foot and vehicle pursuit.

A well-established schedule of regional and national championship RDF contests takes place yearly in England. Hunts on low frequency bands mean long hiding antennas. Sometimes the hiders carry this to extremes, and the competitors find themselves inside the antenna system.

A good example is the twotransmitter event held last spring at Banbury, about 65 miles northwest of London. The first transmitter was 8.7 miles northeast of the start point in a thorny hedge near




Photo B. When you don't win the hunt, you need a good excuse. J. Scott Bovitz N6MI is modeling the T-hunter's Excuse Shirt.

one bank of a deep, water-filled drainage ditch. The antenna was a 300-foot wire along both banks. This made it very difficult for the hunters to figure out which side of the ditch to search for the transmitter location.

The second transmitter was 8.4 miles away from the start in the opposite direction. It was in a very large thorn bush next to a stream. The only way hunters could get to the transmitter was to pick their way through a swamp, and then jump the stream. The hiders strung 400 feet of antenna wire across a nearby valley, zigzagged back and forth to saturate that area with signal.

## Child's Play

I can hear some of you saying that T-hunters are just adults who never stopped playing hide-and-seek. Could be. But that also means kids will get a big charge out of playing hide-and-seek with radio gear. Hey, that's another way to interest kids in ham radio! It works, too.

The Fullerton Radio Club put a hidden 2 meter transmitter on the grounds of the local Youth Science Center's annual Hobby Fair (see Photo A). Kids of all ages got

to ferret it out with a variety of gear, from simple shielded HTs to commercial homing units. They loved it, and several came back later, bringing their friends.

## **Giga-Hunts Next?**

Some clubs find that there is not enough interest to support monthly hunts with the same set of rules. When that happens, try some special event hunts. Dave Knight KA1DT reports that the 200-member Nashua Area Amateur Radio Club of New Hampshire has gotten about 15 teams to participate in each of its half-dozen 2 meter "Super-Hunts."

Every Super-Hunt has different rules. The first one featured two foxes. One used a beam pointing into a metal building for lots of reflections. The second was 3.5 miles away from the first, at a picnic area for post-hunt refreshments. Transmitters came on only when a hunter made a request.

The second Super-Hunt was a walking-only hunt, held in a large park. The transmitter, concealed in a metal 50-caliber ammo box, was so low-powered that it could not be detected at the starting point, requiring a bit of hiking just to be able to hear the signal. This




Photo A. Foxhunting fascinates kids. Christie Holoubek KØIU demonstrates the art of sniffing at a Youth Science Center event.

## Improve Your World Image



## PC HF FACSIMILE 4.0 \$99

A complete facsimile reception system for the IBM PC or Compatible. Receives up to 16 intensity levels. Includes:

Demodulator Software Frequency List 80 Page Manual Tutorial Cassette Interpretation Guide

Print on Epson, or HP Laser Jet Disk Save, Zooming, Image processing Unattended Image Capture and much more

## PC GOES/WEFAX \$250

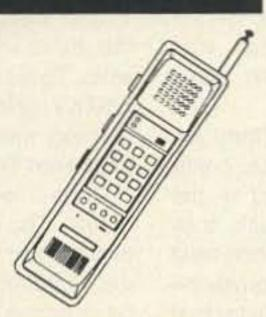
Designed to receive images directly from U.S. and Soviet meteorological satellites. Includes all of the above feature plus a complete orbital tracking sytem and resolution of up to 256 gray levels.

Software Systems Consulting 1303 S. Ola Vista, San Clemente, CA. 92672 (714)—498—5784

CIRCLE 250 ON READER SERVICE CARD

## YOU CAN REACH UP TO 100 KM WITH A CORDLESS PHONE

- CONNECTS EASILY
   TO YOUR EXISTING
   PHONE LINE
- MANY MODELS TO CHOOSE FROM
- MAY ALSO BE USED
   AS A CAR PHONE



## MEGATRONICS.

international 6137 WILSHIRE BOULEVARD LOS ANGELES, CA 90048

213-931-7733

FAX 213-931-6786

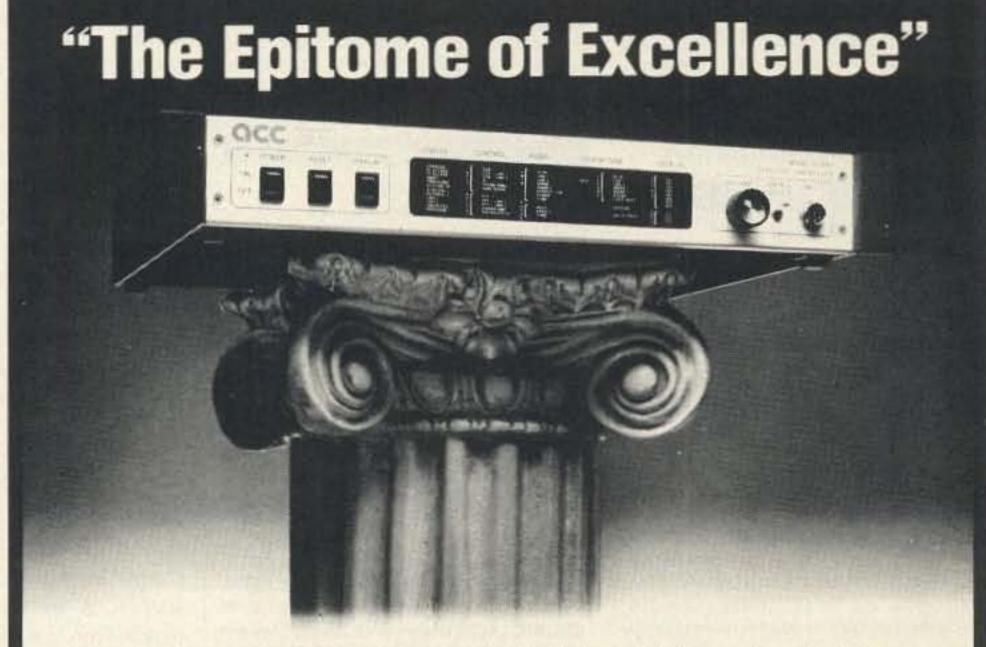
MASTERCARD . AMERICAN EXPRESS . VISA . DINERS
WE SHIP ANYWHERE

CIRCLE 6 ON READER SERVICE CARD

### ATV CONVERTERS . HF LINEAR AMPLIFIERS HF AMPLIFIERS per MOTOROLA BULLETINS Complete Parts List for HF Amplifiers Described in the MOTOROLA Bulletins. PEATER CONTROLLER \$239.95 RC-1000 (Wired/tested) AN758 300W \$160.70 EB63 140W \$ 88.65 EB27A 300W \$139.20 HEAT SINK MATERIAL AN762 140W # 93.25 AN779L 20W \$ 83.79 EB104 600W \$448.15 AR305 300W \$383.52 Model 99 Heat Sink(6.5x12x1.6) AN779H 20W # 93.19 \$ 22.00 AR313 300W \$403.00 CHS-6 Copper Spreader(6x6x1/4) .....\$ 18.00 NEW!! 1K WATT 2-50 MHz Amplifier We also stock Hard-to-Find parts POWER SPLITTERS and COMBINERS CHIP CAPS-Kemet/ATC METALCLAD MICA CAPS-Unelco/Semco ATV2 420-450. 1 44.95 Kit RF POWER TRANSISTORS ATV3 420-450 (GAAS-FET).. ATV4 902-928 (GAAS-FET).. \$ 49.95 Kit 600 Watt PEP 2-Port ... ..... \$ 59.95 Kit 1000 Watt PEP 2-Port .... MINI-CIRCUIT MIXERS \$ 79.95 SBL-1 (1-500Mz)..... SBL-1X (10-1000Mz). \$ 6.50 1200 Watt PEP 4-Port ... \$ 7.95 AUDIO SQUELCH CONTROL for ATV 100 WATT 420-450 MHz PUSH-PULL LINEAR AMPLIFIER - SSB-FM-ATV ARCO TRIMMER CAPACITORS \$ 39.95 Kit VK200-20/4B RF Choke ...... \$ 1.20 2 METER VHF AMPLIFIERS 35 Watt Model 335A..... 56-590-65-3B Ferrite Bend ...... \$ .20 . \$ 79.95 Kit KEB67-PK (Kit)..... Broadband HF Transformers 75 Watt Model 875A. Add \$ 3.50 for shipping and handling. Available in kit or wired/tested KEB67-I (Manual).... For detailed information and prices, call or write for our free catalog. WE SHIP iaster charg worldwide 508 Millstone Drive \* Xenia, Ohio 45385 \* (513) 426-8600

FAX 513-429-3811

CIRCLE 99 ON READER SERVICE CARD



## Elevate the status of your repeater with the RC-850 Repeater Controller.

Ever heard a really great repeater? One that sounds superb? Is fun to use? And benefits its users through its wealth of interactive features? Chances are, it's controlled by an ACC RC-850 Repeater Controller. Because more discriminating repeater owners choose ACC controllers for their systems than any other. And the 850 leads the industry in performance.

The '850 is extensively programmable, using interactive Touch-Tone entry and voice response, or a computer terminal. All remotely! From access codes to its operating schedule, nearly everything can be easily changed.

The patch supports local and radiolinked phone lines. A three-tiered system offers flexibility in call routing, assignment of privileges and control. The 250 autodial slots support even the largest groups. The Touch-Tone activated mailbox lets users leave messages for each other. The system will leave you messages if you miss a reverse patch or alarm. Paging support includes all popular tone formats so users can always be available without having to listen.

Multi-band linking extends your repeater's range, ties your repeater to others for emergency and public service activities, and lets you benefit from the elevation of your repeater site for working all bands. Individual user codes offer secure access to selected functions to bar unauthorized use.

The top-of-the-line '850 distinguishes itself as a stellar performer on hundreds of repeaters. And it can do the same for you. Learn more about how to enrich your repeater system by contacting us directly.

acc

advanced computer controls, inc.

2356 Walsh Avenue, Santa Clara, CA 95051 (408) 727-3330

## DEALER DIRECTORY

### CALIFORNIA

### San Diego

Hard to find parts, surplus electronics, standard line items. Hams, hobbyists, industrial professionals-from nuts & bolts to laser diodes...Electronically speaking, Gateway's got it! M-F 9-5:30 Sat. 9-5. GATEWAY ELEC-TRONICS, 9222 Chesapeake Drive, San Diego CA 92123; (619) 279-6802.

## COLORADO

### Denver

Hard to find parts, surplus electronics, standard line items. Hams, hobbyists, industrial professionals-from nuts & bolts to laser diodes...Electronically speaking, Gateway's got it! M-F 9-5:30 Sat. 9-5. GATEWAY ELEC-TRONICS, 5115 N. Federal Blvd. #32-B, Denver CO 80221; (303) 458-5444.

## DELAWARE

### **New Castle**

Factory authorized dealer! Yaesu, ICOM, Ten-Tec, KDK, Kenwood, AEA, Kantronics, Santec. Full line of accessories. No sales tax in Delaware. One mile off I-95, DELAWARE AMATEUR SUPPLY, 71 Meadow Road, New Castle DE 19720; (302) 328-7728.

## IDAHO

### Preston

Ross WB7BYZ has the largest stock of amateur gear in the Intermountain West and the best prices. Over 9,000 ham related gear in stock. Call us for "all" your ham needs today. ROSS DISTRIBUTING Co., 78 S. State, Preston ID 83263; (208) 852-0830.

### KANSAS

## Wellington

We have it! ASTRON, BUTTERNUT, EN-COMM, HEATHKIT, GORDON WEST. KANTRONICS, LASER COMPUTERS, MFJ, RADIO SHACK, TEN-TEC, VALOR ANTEN-NAS & more. Small town service with discount prices. DANDYS, 120 N. Washington, Wellington, KS. 67152, (316) 326-6314. Circle Reader Service 263 for more information.

## MISSOURI

## St. Louis

Hard to find parts, surplus electronics, standard line items. Hams, hobbyists, industrial professionals-from nuts & bolts to laser diodes...Electronically speaking, Gateway's got it! M-F 9-5:30 Sat. 9-5. GATEWAY ELECTRONICS, 8123 Page Blvd., St. Louis MO 63130; (314) 427-6116.

## **NEW HAMPSHIRE**

## Derry

Serving the ham community with new and used equipment. We stock and service most major lines: AEA, Astron, B&W, Bencher, Cushcraft, Hustler, ICOM, Kenwood, KLM, Larsen, MFJ, Mirage, Vibroplex; books, rotors, cable and connectors. Business hours Mon.-Sat. 10-5, Thursday 10-7. Closed Sun./Holidays. RIVENDELL ELECTRON-ICS, 8 Londonderry Road, Derry NH 03038; (603)434-5371.

## **NEW YORK**

## Jamestown

Western New York's finest amateur radio dealer featuring ICOM-Larsen-AEA- Hamtronics-Astron. New and used gear. 8 am to 5:30, Sat. and Sun. by appointment. VHF COMMUNICATIONS, 280 Tiffany Ave., Jamestown NY 14701, (716) 664-6345. Circle Reader Service number 129 for more information.

### Manhattan

Manhattan's largest and only ham and business Radio Store. Featuring MOTOROLA, ICOM, KENWOOD, YAESU, AEA, SONY, BIRD, TEN-TEC, etc. Full stock of radios and accessories. Repair lab on premises. Open 7 days M-F, 9-6:30 pm; Sat & Sun, 10-5 pm. We ship worldwide. BARRY ELECTRONICS, 512 Broadway, New York NY 10012; (212) 925-7000. FAX (212) 925-7001.

### NORTH CAROLINA

### Greensboro

10a.m. to 7p.m. Closed Monday. ICOM our specialty-Sales & Service. Also (to name a few): Ten-Tec, Yaesu, Kenwood, Bencher, Sangean, B&W, MFJ, Alinco, Comet, Sure, Callbooks, Ameco. Frank N4AZM, Mae KB4IMX, F&M ELECTRONICS, 3520 Rockingham Road, Greensboro NC 27407; (919) 299-3437.

### OHIO

### Columbus

Central Ohio's full-line authorized dealer for Kenwood, ICOM, Yaesu, Ten-Tec, Info-Tech, Japan Radio, AEA, Cushcraft, Hustler, and Butternut. New and used equipment on display and operational in our 4000 sq.ft. store. Large SWL department, too. UNIVERSAL AMATEUR RADIO, 1280 Aida Drive, Reynoldsburg (Columbus) OH 43068; (614) 866-4267.

### PENNSYLVANIA

## Trevose

Authorized factory sales and service, KEN-WOOD, ICOM, YAESU, featuring AMER-ITRON, B&W, MFJ, HYGAIN, KLM, CUSHCRAFT, HUSTLER, KANTRONICS, AEA, VIBROPLEX, HEIL, CALLBOOK, ARRL Publications, and much more. HAMTRON-ICS, INC., 4033 Brownsville Road, Trevose PA 19047; (215) 357-1400. FAX (215) 355-8958. Sales Order 1-800-426-2820. Circle Reader Service 379 for more information.

## TEXAS

## Dallas

In Dallas since 1960. We feature Kenwood, ICOM, Yaesu, AEA, Butternut, Rohn, amateur publications, and a full line of accessories. Factory authorized Kenwood Service Center. ELECTRONIC CENTER, INC., 2809 Ross Ave., Dallas TX 75201; (214) 969-1936.

## Houston

Hard to find parts, surplus electronics, standard line items. Hams, hobbyists, industrial professionals-from nuts & bolts to laser diodes...Electronically speaking, Gateway's got it! M-F 9-5:30 Sat. 9-5.GATEWAY ELECTRONICS, 9890 Westpark Drive, Houston TX 77063; (713) 978-6575.

## Southwest Houston

Full line of Equipment and Accessories, inhouse service featuring ICOM and YAESU. New equipment on display and operational! (713) 879-7764; FAX (713) 879-9341. MIS-SION COMMUNICATIONS, 11903 Allef-Clodine, Suite 500, Houston TX 77082. Circle Reader Service 380 for more information.

DEALERS: Your company name and message can contain up to 50 words for as little as \$420 yearly (prepaid), or \$210 for six months (prepaid). No mention of mail-order business please. Directory text and payment must reach us 60 days in advance of publication. For example, advertising for the April '89 issue must be in our hands by February 1st. Mail to 73 Amateur Radio, Box 278, Forest Road, Hancock, NH 03449.

## Homing In Continued from page 62

brought an element of chance into the hunt, giving less experienced hunters an opportunity to beat the "old hands."

A picnic or other social event follows each Super-Hunt. Sponsors make sure that a program on RDF techniques is presented at the club meeting before each Super-Hunt, to help generate interest and encourage beginners. They show sophisticated setups, but they also demonstrate how to sniff out the bunny on foot with nothing more than a handie-talkie wrapped in aluminum foil. Nonhams and almost-hams sometimes come out to hunt, too.

I'm going to give the foil-wrap idea a try. It should work fine for hand-held sniffing, provided that the transmitter is running very low power. (KA1DT used a 50 microwatt rig on one hunt.) The Nashua hunters make simple variable attenuators for this system by sliding the foil shield up and down the HT's rubber duckie. Don't short out your battery pack!

An award ceremony with simple prizes caps off each Super-Hunt. There's even an "8-ball Award," given with tongue in cheek to the hunter who strays farthest in his pursuit of the foxes.

## Poker on the Green

The Victor Valley Amateur Radio Club knows the value of special event hunts, too. Walt Brackmann WA6SJA told me about VVARC's first "Mega-Hunt" and Poker Run last November, featuring five transmitters spaced over an area of 335 square miles. It was slow going because each transmitter came on for only 30 seconds every 10 minutes. When a hunter found a transmitter, he received an envelope containing a playing card and a clue. On the outside of the envelope was the frequency of the next transmitter.

Hunters were to leave their envelopes unopened for the poker hand contest at the end of the hunt, but if they got stuck, they could open the envelope and read the clue. Opening the envelope meant forfeiting the points for that transmitter, but the clue would help the hunter stay in the poker hand competition.

Hunters from as far away as Los Angeles county came to participate in the first Mega-Hunt. Victorville and the rest of the Victor Valley is a high growth area in the California desert. Ham radio activity is mushrooming there, and I hope there

will be more Mega-Hunts.

## California Commandos

The greater Los Angeles area continues to lead the nation in Thunt activity. There are 14 regularly scheduled hunts each month, with starting points from Santa Barbara to Escondido. Every month there is some type of "All Day" or "All Night" hunt, with no boundaries and almost no rules.

J. Scott Bovitz N6MI (see Photo B) and Milt Ronney WA6FAT set a new distance record last July when they hid the 2 meter All-Day hunt transmitter on top of 8351foot Shuteye Peak in the Sierra National Forest.

Their Madera County location was 252 air miles from the Rancho Palos Verdes starting point. Only two of the eleven starting teams found Scott and Ron without assistance. The winning team, Clarke Harris WB6ADC and Jensen Woods WB6ZFU, got there in 24 hours with 423 elapsed miles.

## T-Hunting Hazard

Hunts normally go smoothly in laid-back southern California, but occasionally there are big surprises. Miles Abernathy N5KOB passes on this item from the Circle City Communicator, the newsletter of the Corona-Norco Amateur Radio Club:

"N6SBU was stopped along the way to take a bearing on the hidden T, when much to his amazement, a big, ugly homeowner came out to John's car, grabbed his T-hunting quad, and said, 'You get out of here! If you come back, I'll kill you!' In his rapid escape, N6SBU lost his quad, but once his pulse rate dropped from 345 to about 150, he continued the hunt with just his %-wave whip. To his credit, he found hider W6TKV first (best time, but not winning mileage). Now that's a dedicated T-hunter!"

Oops, I'm out of space for this month. Too bad, because there's lots more to tell about amateur radio transmitter hunting. I hope you have gotten some good ideas for hunts in your area.

Thanks to everyone who has provided information for this month's column. I welcome your cards, letters, and T-hunt photos. It's also fun to get club bulletins containing T-hunt reports. Let's show everyone that the fun of Thunting is the best kept secret in ham radio, but let's not keep it a secret. 73

Continued from page 30

ance was markedly better than with the radio and whip. The tripod added just one extra pound of weight to the hike up the hill.

### Accessories

This radio has jacks to connect an external speaker and an electret microphone with push-to-talk switching. There is also an internal noise blanker. I tested it, and it was very effective on ignition noise. Additionally, the receiver has a switch that can be controlled externally to reduce the sensitivity on very strong signals.

On difficult contacts, the radio can be switched to CW. If you didn't bring a key you can use the momentary CW key switch on the top of the radio for CW operation. The PTT switch has to be continuously depressed when using the built-in CW switch. (Switch from SSB to CW on the bottom of the radio.)

To change to another frequency range you must replace the VXO crystal. The AEA manual states that crystals cost \$15 each; contact them for details. I determined that the crystal frequency was 12.95883 MHz for 50.150, or channel "A," operation, and 12.99216 MHz for channel "B" operation on 50.250 MHz. The 12 MHz crystal frequency is tripled to the 38 MHz range for injection into the mixer. To determine crystal frequencies use the following formula: Frequency operation (high side) minus IF Frequency (11.2735 MHz), divided by 3 equals the crystal frequency. The VXO circuitry pulls the crystal lower in frequency for the 50 kHz band coverage per crystal.

## Grumbles

I have a few recommendations to improve the unit. Make the PTT larger, so your thumb can find it faster, and keep it depressed comfortably for longer periods (since its spring resistance would be spread out over a larger base). Also, consolidate the controls on the same panel, or at least move them and the power jack off the bottom panel so you can place the unit upright. Another solution is to include an antenna with a swivel joint located near the connector, so you can lay the unit on its back panel. Finally, make available a 120 VAC/12 VDC to 9 VDC supply matched to the unit.

## Tests

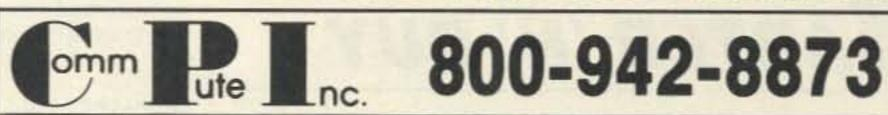
The receiver sensitivity, measured at 0.2µ, far exceeds the specified 0.5 microvolts, and the power output was 1 Watt RMS (almost 2 W PEP) on SSB.

## Conclusion

I enjoyed using the MX-6S SSB and recommend it to anyone interested in working this fascinating band. It's not just a monitor to watch for six meter openings, but also a full SSB transceiver to use on those openings you might otherwise miss. AEA had a good idea in providing this SSB HT to a market that is short on SSB handhelds! 73

C. L. Houghton WB6IGP writes 73's "Above and Beyond" column. Contact him c/o the San Diego Microwave Group, 6345 Badger Lake, San Diego CA 92119.

## AMATEUR RADIO AND COMPUTER EQUIPMENT



KENWOOD




AND MUCH MORE.

Call for your \$pecial Price

1057 East 2100 South Salt Lake City, UT 84106 801-467-8873

CIRCLE 343 ON READER SERVICE CARD



The Wideband SUPERCONE ANTENNA


TX/RX, 10 meter, VHF, **UHF** and Microwave bands

## **HOLIDAY SPECIAL SUPER CONE** \$89.95

- ARRL Tested and Approved
- See 73 Review—April '89
- See Monitoring Times Review-August '89

## **PROCOMM**

1948 Coventry Court Thousand Oaks, CA 91362 (805) 497-2397



The SUPERCONE PLUS TX/RX, HF, VHF, UHF and Microwave bands

## **GOES 1691 MHz RECEPTION**

S-BAND CONVERTER FOR YOUR 137 MHz RECEIVER

1691-LY (N)

1691-LY (N)

GAIN: 20dB

BOOM: 6'

\$91.50

PREAMP MMg1691

MMg 1691

GAIN: 13dB N.F.: 1.2dB

12VDC @ 40 ma \$250.00

CONVERTER MMk 1691-137.5

RECEIVER 137.5 MHz

MMk 1691-137.5 GAIN: 30dB TYPICAL N.F.: 6.8dB MAXIMUM 12VDC @ 150 ma \$330.00

Send 75¢ (3 stamps) for detailed specs on all VHF & UHF products. Shipping FOB Concord, MA



PRICES SUBJECT TO CHANGE WITHOUT PRIOR NOTICE SPECTRUM INTERNATIONAL INC.

P.O. Box 1084S, Concord, MA 01742, USA

(508) 263-2145

VISA

CIRCLE 183 ON READER SERVICE CARD

## INDIANA HAMFEST

## **SUNDAY, MARCH 11, 1990**

Open at 8:00 A.M. Located on the Indiana State Fairgrounds Indianapolis, IN

• All Indoors • Free Parking - Paved Lots • Ladies Activities • Forums - Nationally Advertised Commercial Dealers . Flea market . VEC DEVRY Testing Over 500 Tables

Talk-in on the "Mighty (2.1 KW) 525" - 145.25 MHz

NOTE: TABLES SOLD OUT FOR PAST 3 YEARS

For Tables: SASE To: Aileen Scales KC9YA, 3142 Market Place, Bloomington, IN 47401, 812-339-4446

## BARTER 'N' BUY

Turn your old ham and computer gear into cash now. Sure, you can wait for a hamfest to try and dump it, but you know you'll get a far more realistic price if you have it out where 100,000 active ham potential buyers can see it than the few hundred local hams who come by a flea market table. Check your attic, garage, cellar and closet shelves and get cash for your ham and computer gear before it's too old to sell. You know you're not goiing to use it again, so why leave it for your widow to throw out? That stuff isn't getting any younger!

The 73 Flea Market, Barter 'n' Buy, costs you peanuts (almost)-comes to 35c a word for individual (noncommercial) ads and \$1.00 a word for commercial ads. Don't plan on telling a long story. Use abbreviations, cram it in. But be honest. There are plenty of hams who love to fix things, so if it doesn't work, say so.

Make your list, count the words, including your call, address and phone number. Include a check or your credit card number and expiration. If you're placing a commercial ad, include an additional phone number, separate from your ad.

This is a monthly magazine, not a daily newspaper, so figure a couple months before the action starts; then be prepared. If you get too many calls, you priced it low. If you don't get many calls, too high.

So get busy. Blow the dust off, check everything out, make sure it still works right and maybe you can help make a ham newcomer or retired old timer happy with that rig you're not using now. Or you might get busy on your computer and put together a list of small gear/parts to send to those interested?

Send your ads and payment to the Barter 'n' Buy, Donna DiRusso, Forest Road, Hancock NH 03449 and get set for the phone calls.

QSLs TO ORDER. Variety of styles, colors, card stock. W4BPD QSLs, PO Drawer DX, Cordova SC 29039. **BNB260** 

THE DX'ERS MAGAZINE Up-to-date, informative, interesting. Compiled and edited by Gus Browning W4BPD, DXCC Honor Roll Certificate 2-4. Send for free sample and subscription information today. PO Drawer DX, Cordova SC 29039. BNB261

AZDEN SERVICE by former factory technician. Fast turnaround. PCS-300 NiCads \$36.95. Southern Technologies Amateur Radio, Inc., 10715 SW 190 St. #9, Miami FL 33157. (305) 238-3327. BNB262

QSL CARDS- Look good with top quality printing. Choose standard designs or fully customized cards. Better cards mean more returns to you. Free brochure, samples. Stamps appreciated. Chester QSLs, Dept A, 310 Commercial, Emporia KS 66801.

BNB434

SUPERFAST MORSE CODE SUPEREASY. Subliminal cassette. \$10. LEARN MORSE CODE IN 1 HOUR. Amazing new supereasy technique, \$10. Both \$17. Moneyback guarantee. Free catalog: SASE. Bahr, Dept 73-5, 1196 Citrus, Palmbay FL 32905. BNB531

SB-220/221 OWNERS: 17 detailed mods which include 160-6 meter operation, QSK, +enhanced p.s. 50% rebate for new mods submitted! 9 pages of 3-500Z tech info. \$11 postpaid.-Info. SASE, BOB KOZLAREK WA2SQQ, 69 Memorial Place, Elmwood Park NJ 07407. BNB581

YAGI BUILDERS. 6061-T6 tube traps. Good for 1500 PEP. SASE for details. No collect calls. Brown Engineering, Inc., 5501 SW 25th Court, Hollywood FL 33023. (305) 989-4658 BNB624

BATTERY PACK REBUILDING: Don't pitch it-mail it-for FAST-PROFESSIONAL service! Satisfaction guaranteed! ICOM: BP2/ BP3 \$19.95, BP5 \$25.95, BP7/BP8/BP70 \$32.95. KENWOOD: PB21 \$15.95, PB21H \$21.95, PB25/25H/26 \$24.95. YAESU FNB9 \$19.95, FNB10 \$23.95, FNB4/4A \$36.95, Ten-Tec \$24.95, "U-DO-IT INSERTS" ICOM: BP3 \$16.95, BP5 \$22.95, BP7/8 \$27.50, KENWD: PB21 \$12.95, PB24/25/26 \$19.95, TEMPO: S1-15/series \$22.95, YAESU: FNB4/4A \$32.95, FNB10 \$18.95, AZDEN:

300 \$19.95, "NEW PACKS" ICOM: PB5 \$43.95, BP8S \$58.95, YAESU: FNB2 \$19.95, FNB10S/FNB12 \$44.95, SANTEC: 142/1200 \$22.95. TELEPHONE / PAGER & COMMER-CIAL PACKS-FREE CATALOG. Add \$3 Shipping/order. PA+6%, VISA-M/C +\$2. Tel/Fax (814) 623-7000, CUNARD, R.D. 6 Box 104, Bedford PA 15522. BNB628

ROSS' \$\$\$\$ USED February SPECIALS: KENWOOD TS-520S/WCWFL \$459.90, AT-200 \$119.90, DG-5 \$159.90, TH-45AT \$249.90, SP-180 \$49.90, ICOM IC-2KL \$1395.90, PS-15 \$122.90, IC-900 \$379.90, IC-PS20 \$159.90, YAESU FTV-901R/ W,2M,6M \$379.90, FT-730R/W,YM-50 \$229.90, FC-902 \$169.90, YO-901P \$459.90, FRG-8800 \$549.90, GONSET 3049(6m) \$79.90, 4050 \$49.90, 677 \$79.90, 866B \$109.90, TEMPO ONE & AC SUPPLY \$269.90. LOOKING FOR SOMETHING NOT LISTED?? CALL OR WRITE, WE HAVE OVER 220 USED ITEMS in stock. MENTION AD. PRICES CASH, FOB PRESTON. HOURS TUESDAY-FRIDAY 9:00 TO 6:00, 9:00-2:00 P.M. MONDAYS. CLOSED SAT-URDAY & SUNDAY, ROSS DISTRIBUTING COMPANY, 78 SOUTH STATE, PRESTON ID 83263. (208) 852-0830. BNB654

WRITTEN EXAMS SUPEREASY, Memory aids from psychologist/engineer cut studytime 50%. Novice, Tech, Gen: \$7 each. Advanced, Extra: \$12 each. Moneyback guarantee. Bahr, Dept 73-5, 1196 Citrus, Palmbay BNB691 FL 32905.

ROSS' \$\$\$\$ NEW February SPECIALS: KENWOOD TS-440S/WAT \$1159.90, TS-140S \$769.90, TS-950S \$3719.90, TM-231A \$339.90, TM-3530A \$344.99, TM-401B \$307.99, TM-411A \$339.99, TM-701A \$479.90, ICOM IC-900 \$458.99, IC-725 \$789.90, IC-32AT \$539.90, IC-2SAT \$374.90, IC-751A \$1449.90, µ4AT \$286.99, YAESU FT-757GXII \$989.90, FT-736R \$1559.90, FT-411 \$319.90, FT-747GX \$689.90, FT-470 \$434.90, HEATHKIT \$679.90, HN-31A \$21.90, HD-1234 \$27.90, HD-1250 \$119.90, HD-1416 \$22.90, HW-2-M \$379.90, AEA PK-232MBX \$309.90, PK-88 \$119.90, MM-3 \$159.90, PK-64A/HFM \$189.99, MP-64 \$99.99, MP-20 \$69.99. ALL L.T.O. (LIMITED TIME OFFER) LOOKING FOR SOMETHING NOT LISTED?? CALL OR WRITE. Over 9004 ham-related items in stock for immediate shipment. Mention ad. Prices cash, F.O.B. PRESTON. HOURS TUESDAY-FRIDAY 9:00 TO 6:00, 9:00-2:00 P.M. MONDAYS. CLOSED SATURDAY & SUNDAY, ROSS DISTRIBUTING COMPANY, 78 SOUTH STATE, PRESTON ID 83263. (208) 852-BNB709 0830.

\$50 PACKET DIGICOM>64-software based PACKET for the Commodore 64. Software is public domain and requires a modem for the C-64 which is provided by our kit. Board plugs directly into cassette port or remote mounted via cable, both connectors included. Power derived from computer. Uses 7910 chip-no alignment required. Switch allows HF or VHF operation. Order Kit #154 for \$49.95 or Assembly #154 for \$79.95, both include FREE DISK. Add \$2.50 s/h. A & A Engineering, 2521 W. LaPalma, #K, Anaheim CA 92801. (714) 952-2114. MC or VISA ac-BNB732 cepted.

HAM TRADER YELLOW SHEETS. In our 28th year. Buy, Swap, Sell ham radio gear. Published twice a month. Ads quickly circulate, no long wait for results. Send business size SASE for sample copy. \$15 for one year (24 issues), P.O.B. 2057, Glen Ellyn IL 60138-2057 or P.O.B. 15142, Seattle WA BNB741 98115.

SSSSS SUPER SAVINGS SSSSS Electronic parts, components, supplies, and computer accessories. Send \$1.00 for a one-year subscription to our catalogs and their supplements. Get on our mailing list. (214) 343-1770. BCD ELECTRO, Dept. 73, PO Box 450207, Garland TX 75045, WE ALSO BUY SURPLUS. BNB749

HAM RADIO REPAIR all makes, models. Experienced, reliable service. Robert Hall Electronics, Box 280363, San Francisco CA 94128-0363. (408) 729-8200. BNB751

WANTED: Ham Equipment and other property. The Radio Club of Junior High School 22 NYC, Inc., is a nonprofit organization, granted 501(C)(3) status by the IRS, incorporated with the goal of using the theme of ham radio to further and enhance the education of young people nationwide. Your property donation or financial support would be greatly appreciated and acknowledged with a receipt for your tax deductible contribution. If you call or write today it's not too early to get a 1990 tax deduction. It's easier, faster, and usually more profitable to donate than to sell. Most important, your helping. Write us at: PO Box 1052, New York NY 10002. Round the clock Hotline: (516) 674-4072. BNB762

INDIVIDUAL PHOTOFACT FOLDERS. #10 to #1400, \$4.00. #1401 up, \$6.00. Sam's books, \$7.00. Postpaid. Allen Loeb, 414 Chestnut Lane, East Meadow NY 11554.

BNB766

HAMLOG COMPUTER PROGRAM Full features. 17 modules. Auto-logs, 7-band WAS/ DXCC. Apple \$19.95. IBM, CP/M, KAYPRO, TANDY, CR8 \$24.95. 73-KA1AWH, PB 2015, Peabody MA 01960. BNB775

LAMBDA AMATEUR RADIO CLUB International amateur radio club for gay and lesbian hams. On-air skeds, monthly newsletter, and annual gathering at Dayton. PO Box 24810, Philadelphia PA 19130. BNB812

VIDEO-LEARNING CW Your own private instructor. Includes subliminal audio tape. \$39.95. EKY Video Productions, PO Box 15, Stockholm NJ 07460. BNB835

VHF/UHF Modules for 6M to 23cm. Catalog. TEC, PO 1743, Melbourne FL 32902. (407) 676-6907 BNB859

PRO-2004/5 OWNERS: Search-and-Store finds elusive frequencies automatically. Internal no-holes installation-Keyboard control-Retain present functions. Wired-testedpostpaid: Ten channel \$24.95 (check)-Selectable to 255 channels \$44.95-Key Research, POB 5054S, Cary NC 27511.

BNB865

BNB874

BASIC ELECTRONICS COURSE narrated by a professional instructor-W2EKY. Check or money order \$39.95. Ronald Koester, EKY Video, PO Box 15, Stockholm NJ 07460.

RIT KITS for most transceivers, \$15. Includes shipping. Loren Wallen KA7AZM, 6323 S.W. 100th, Tacoma WA 98499. BNB885

LOW COST HAM GEAR. SASE for free list. WA4DSO, 3037 Audrey Dr., Gastonia NC BNB890 28054.

SURPLUS CATALOG. 72 pages. \$2. Surplus, PO Box 276, Alburg VT 05440, BNB891

WANTED: All types of Electron Tubes. Call toll free 1 (800) 421-9397 or 1 (612) 429-9397. C & N Electronics, Harold Bramstedt, 6104 Egg Lake Road, Hugo MN 55038.

BNB900

10 MTR FM HYGAIN CB BOARD with instructions \$9.95. FM DET KIT \$7.00. 40 Channel Switch \$5.00. Crystal \$5.00. SQ/ VOL Pots \$2.00/pair. All for \$24.95 plus \$2.00 S/H: MORNING DISTRIBUTORS, PO BOX 717, HIALEAH FL 33011. (305) 884-8686.

BNB902

DIGITAL AUTOMATIC DISPLAYS. Be specific. 45¢ S.A.S.E. GRAND SYSTEMS, Dept. A, PO Box 3377, Blaine WA 98230.

BNB908

HAM-SOFT-Public Domain Software For Amateur Radio. Hundreds of titles, lowest prices, satisfaction guaranteed! IBM, C-64, MAC, VGA Graphics, more. Catalog \$1.00 refunded first order. HAM-SOFT, PO Box 2525, Morgan City LA 70381.

HAM SOFTWARE IBM/Compatibles 10 disks \$26.95. MC/VISA/Discover. N5ABV EAPCO/ 7, PO Box 14, Keller TX 76248-0014. (817) 498-4242. Order Only 1 (800) 869-BNB911 7208.

ELECTRON TUBES: All types & sizes. Transmitting, Receiving, Microwave Large inventory = same day shipping. Ask about our 3-500Z special. Daily Electronics, PO Box 5029, Compton CA 90224. (800) 346-6667. BNB913

WANTED RF JAMMING: Knowledge and or equipment. Also highly sensitive hearing devices: medical or survelliance. Eugene Dell, 300 Bentwood Ave., Johnstown PA 15904. BNB915

HAM-SWL-SCANNER BOOKS. Catalog \$1. Tiare, PO Box 493/S, Lake Geneva WI 53147. BNB916

COMMODORE 64 HAM PROGRAMS-18 disk sides over 200 Ham programs \$16.95. 25¢ stamp gets unusual software catalog of Utilities, Games, Adult and British Disks. Home-Spun Software, Box 1064-BB, Estero FL 33928. BNB917

100 QSL CARDS \$9! Shipping included. Free samples. Shell Printing, KD9KW, PO Box 50A, Rockton IL 61072 BNB921

AMIGA, MACINTOSH, ATARI XL/XE/ST Amateur Radio public domain software, \$4.00/disk. SASE for catalog. Specify computer! WA4EFH, Box 1646, Orange Park FL 32067-1646. BNB922

EASY PCBs using our popular transfer sheets! Inexpensive. FREE details. PCBs, Dept. H1, Box 13534, Kanata, Ontario, Canada K2K 1X6. BNB923



ORDERS SHIPPED FROM STOCK WITHIN 24 HOURS

FOR FREE CATALOG ONLY 1-800-345-8927

FOR ALL INFORMATION 1-818-716-5914



PACIFIC CABLE CO. INC.

73251/2 RESEDA BLVD., DEPT 1836 VISA RESEDA, CA 91335



CIRCLE 178 ON READER SERVICE CARD



CIRCLE 15 ON READER SERVICE CARD

## SPECIAL! LIMITED AVAILABILITY!

P.O. Box 681429, Schaumburg, IL 60168

A limited supply of Uniden 2600's with RIT ON/OFF, Repeater splits, sub audible tone, mike and power cable.

Cash price \$219.95 plus shipping

Also Available:

Complete line of Uniden professional Two-Way products at discount prices.

AXM Incorporated Serving the radio amateur who needs more than an amateur radio.

11791 Loara Street, Suite B Garden Grove, California 92640 Tel: (714) 638-8807 FAX: (714) 638-9556

**CIRCLE 243 ON READER SERVICE CARD** 

## Multiband AntennaPacks

Emergency Packs contain QRV All Band kink-proof wx-sealed multi-band Dipole-V-Sloper antenna, 70' coax feedline, Quick Launch system, rotproof dacron support braid, 40 p Tech Manual. Complete. Ready for Action. One person installs in 15 minutes. Infopack \$1

Fastest Antennas in the West Box 50062-S, Provo, UT 84605 Emergency Pack 59995 80-10 102' long 40-10 589% AJJ \$105 & H.

AntennasWest (801) 373-8425

**CIRCLE 90 ON READER SERVICE CARD** 

## **NEW ONLINE CALL DIRECTORY**

Our new HAMCALL service gives you 494,114 + Hams, via your computer. \$29.95 per year — unlimited use!

## **BUCKMASTER PUBLISHING**

Mineral, Virginia 23117

800: 282-5628 703: 894-5777





## O ICOM





280 Tiffany Avenue

Jamestown, New York 14701

VC-6025 20MS/S 50MHz Bandwidth

2K Word Memory

Capacity

V-423

V:425

9:00 am - 5:30 pm weekdays

Weekends and evenings by appointment.

Western New York's finest ... amateur radio dealer! PH. (716) 664-6345 (800) 752-8813 for orders only

## HITACHI SCOPES AT DISCOUN

## Digital Storage Scopes



Advanced storage functions create new dimensions in scopes such as one shot observation, flicker free display. bright display for even high speed event, trace observation for low speed event, hard copy by plotter and data output to

VC-6045 100MHz 40MS/S 4K word Memory cap (Call) All Hitachi scopes include probes, schematics, and Hitachi's 3 year worldwide warranty on parts and labor. Many accessories available for all scopes



40MHz

SOMHZ

V-212 \$435 List \$595 Save \$160



V-1060

. DC to 100MHz . Dual Channel . Delayed Sweep

 CRT Readout Sweep Time Autoranging

 Trigger Lock .359 · 2mV Sensitivity

PRICE SAVE D.T., TmV sens, DC Offsail Vert Mode Trigger, Alt Mag \$740 \$200 D.T., 1mV sens, Delayed Sweep , DC Offset, Alt Mag \$1,025 \$200 D.T., 1mV sens, DC Offset, CRT Readout, Cursor Meas \$649 D.T., 2mV sens, Delayed Sweep, CRT Readout \$1,145 \$150 100MHz D.T., 2mV sens, Delayed Sweep, CRT Readout, Cursor Meas \$1,670 \$225 \$1,895 100MHz Q.T., 1mV sens, Delayed Sweep, CRT Readout, DVM, Counter \$2,450 \$2,095 \$355 150MHz. Q.T., 1mV sens, Delayed Sweep, Cursor Meas, DVM, Counter \$2,675

## **ELENCO PRODUCTS AT DISCOUNT PRICES**

## 20MHz Dual Trace Oscilloscope



\$375 MO-1251

\* 6" CRT . Built in component tester

> True RMS 41/2 Digit Multimeter

05% DC Accuracy

1% Resistance

M-7000

. TV Sync

\$135

SCOPE PROBES

P-1 65MHz, 1x, 10x P-2 100MHz, 1x, 10x

FREE DMM

with purchase of

ANY SCOPE



35MHz Dual Trace Oscilloscope \$495

MO-1252 . High luminance 6" CRT

1mV Sensitivity

. 6KV Acceleration Voltage

. 10ns Rise Time

\* X-Y Operation \* Z Axis Delayed Triggering Sweep

Digital LCR Meter

LC-1801

\$125

Caps 1pf-200H

AC Clamp-On

Res 01-20M

Measures

Top quality scopes at a very reasonable price. Contains all desired features. Two 1x, 10x probes, diagrams and manual. Two year guarantee

### PRICE BREAKTHRU on Auto Ranging DMMs



+27 Functions

Audible Continuity

3 to choose from: MDM-1180 \$24.95

MDM-118 \$27.95 MDM-1182

\$29.95 3.1/2 LCD Display

· Auto /Manual Ranges

Wide Band Signal Generators

M-3500 319 digit \$125 419 digit \$175 · Data Hold (MDM-1182) . 1% Accuracy (MDM-1181)

with Freq. Counter and deluxe case Bench DMMS

XP-765

\$249

0-20V at 1A

0-20V at 1A

Reads Volts, Ohms Current, Capacitors Transistors and

Multimeter with

Capacitance and

Transistor Tester

\$55 CM-1500

Diodes with case **AC Current Meter** ST-1010

\$69.95

Assembled \$65

Kit \$45

2 to 15V at 1A. 2 to -13V at 1A

and 5V at 3A

XP-580

\$59.95

2-20V at 2A

12V at 1A

5V at 3A

5V at 5A

1000 Amps Data&Peak Hold 8 Functions Deluxe Case

TRIPLE POWER SUPPLY XP-620

with case Solderless Breadboards

9 Ranges

1pf-20,000utd

Zero control

.5% basic accy

Digital Capacitance Meter

9436 SHOWN

1,100 pins \$15 9434

CM-1550

\$58.95

2.170 pins \$25 9436 2,860 pins \$35

All have colo coded posts




0-1000A AC Works with most DMM

#9610 or

\$25.00

ST-265

Decade Blox



\$129 SG-9000 RF Freq 100K-450MHz AM Modulation of 1KHz Variable RF output


SG-9500 with Digital Display and 150MHz built-in Freq Ctr \$249

Digital Triple Power Supply



5V at 5A Fully Regulated. Short circuit profested with Limit Cont., 3 Separate supplies XP-660 with Analog Meters \$175

Four-Function Frequency Counters

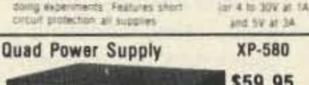


F-100 120MH \$179 F-1000 1.2GH \$259

Self Check with High Stabilized Crystal Oven Oscillator, 8 digit LED display

WE WILL NOT BE UNDERSOLD! UPS Shipping: 48 States 5% (\$10 Max) IL Res., 7% Tax E

## Contains all the desired restures for



Fully regulated and short circuit protected XP-575 without meters \$39.95

> GF-8016 Function Generator with Freq. Counter




\$249 Sine, Square, Triangle Pulse, Ramp. 2 to 2MHz Freq Counter 1 - 10MHz

GF-8015 without Freq. Meter \$179

## 1245 Rosewood, Deerfield, IL 60015 (800) 292-7711 (708) 541-0710

**Function Generator** Blox



Provides sine. 111.5Qu. wave from 192 to 1MHz AM or FM capability



47pt to 10MFD LEARN TO BUILD AND PROGRAM COMPUTERS WITH THIS KIT!



MODEL MM-8000

\$129.00

Stating from screech you build a complete system. Our Micro-Master trainer teaches you to write into RAMs. ROMS and run a 8085 microprocessor, which uses similar machine language as IBM PC. You will write the initial instructions to tell the 8085 processor to get started and store these instructions in permanent memory in a 2616 EF PROM. Teaches you all about input and output ports, computer timers. Build your own keyboard and learn how to scan keyboard and display. No previous computer knowledge required. Simple easy to understand in struction leaches you to write in machine tanguage

15 Day Money Back Guarantee 2 Year Warranty Proces subject to change WRITE FOR FREE CATALOG


**CIRCLE 356 ON READER SERVICE CARD** 

CIRCLE 170 ON READER SERVICE CARD



## NEW PRODUCTS

Compiled by Hope Currier



## PRODUCT OF THE MONTH

## CUSHCRAFT CORPORATION THE TEN-3 TEN METER YAGI

The Cushcraft Ten-3 is a high performance three-element yagi that offers 8 dB forward gain at a price affordable to all who want to enjoy the DX opportunities that 10 meters offers. The beam also offers an excellent front-to-back ratio of 25 dB.

The Ten-3 has an 8-foot boom, and takes a mast size of 1.5" to 2.0", making it easy to install on a simple mount with only a light rotator. The Reddi Match system provides  $50\Omega$  feed for a standard PL-259 connector. The antenna is power rated for 2000 watts PEP.

Detailed instructions and precision manufactured components make assembly quick and easy. All tubing is heavy-wall, hard-drawn, bright finish aluminum.

The Ten-3 is available from amateur radio dealers worldwide. List price: \$125. Contact Cushcraft Corporation, P.O. Box 4680, 48 Perimeter Rd., Manchester NH 03108. (603) 627–7877. Or circle Reader Service No. 201.

## BIRD ELECTRONIC CORPORARTION



Bird is offering the Model 4410A portable THRULINE® RF Directional Wattmeter with seven power ranges per element, and an accuracy of ±5%. Standard elements provide frequency ranges from 0.2–2300 MHz and power ranges from 0.002–10,000 watts; special elements provide measurements at frequencies as low as 50 kHz. It's ideal for field-service work, laboratories, and any application which requires accu-


rate measurements at mW, W, or kW, quickly and economically. The 4410A includes a standard 9V alkaline battery. There is a battery test position on a rotary switch on the cover.

The 4410A contains an inherently self-balancing amplifier. Its patented bridge circuit has four legs divided between the base and each of the proprietary Plug-In Elements. The bridge circuit allows optimum reading accuracy, with a 5000-to-1 dynamic element range. Temperature extremes do not affect it. Elements for the 4410A plug into the element socket and rotate for forward or reflected measurements.

Price of the 4410A is \$545. Presently, the 30 optional Plug-In accessories range from \$140-\$190 each. For more information, contact Bird Electronic Corporation, 30303 Aurora Road, Cleveland (Solon) OH 44139-2794. (216) 248-1200. Or circle Reader Service No. 202.

## INTERNATIONAL RADIO AND COMPUTERS, INC.

The TX Enhancer, for use with Kenwood and ICOM transceivers, is a small, shielded box that plugs in between the microphone and the mike jack on your radio. The box contains a status LED and a two-position center-off switch for AM, FM and SSB operation on HF, VHF and UHF radios. One position keys up your transmitter and injects a short duty-pulsed tone into the mike audio. This provides a pulsed drive in SSB for safe, "no rush" tuning of your linear amplifier while allowing more accurate tune-up than you can set by tuning



up in the CW mode with a reduced carrier. Each pulse will provide 100% peak output, but the average output will be approximately 25%.

The other position provides a short beep transmitted at the end of each of your transmissions, telling the station you're in contact with that it's his turn to talk. Usable in the PTT mode (and VOX mode with almost all ICOM and most Kenwood models), it is especially useful in roundtables or just plain rag-chewing.

The TX Enhancer needs one battery, which is supplied. The price is \$62. Specify the version when ordering: K8-200 works with all Kenwood models that have an 8-pin mike jack; I8-346 works with ICOMs that have an 8-pin mike jack. Add \$5 shipping and handling for USA and Canada; \$13 elsewhere. Contact International Radio and Computers, Inc., 751 S. Macedo Blvd., Port St. Lucie FL 34983. (407) 879-6868. Or circle Reader Service No. 203.

## NEMAL ELECTRONICS

Nemal Electronics International has introduced a series of new precision video and audio cables for broadcast, video and RF applications. Both cables comply with the new National Electrical Code requirements, and carry the "CL2" rating.

Nemal part no. 1570 is a precision video coax, similar in size to RG-59/U, offering excellent shielding, low loss (0.7 dB per 100 ft. at 10 MHz), flexibility and low cost (\$235 per 1,000 ft.). Nemal

part no. 2201A is a one-pair 22 GA cable with foil shielding and drain wire featuring reduced diameter (0.135"), crush resistant construction, and single strip removal of both jacket and foil. The audio cable is available in 7 colors, and in multiple pair counts up to 32 pair, for \$79 per 1,000 ft.

Both cables are available either in bulk or pre-terminated, and either on spools or in pull-out boxes. Contact Nemal Electronics International, Inc., at (914) 359–3333 or FAX (914) 359–3607. Or circle Reader Service No. 204.

## SGC INC.


The Model SG-2000 from SGC, Inc., is a high frequency, single sideband radiotelephone that provides global HF communications on voice and data transmission. It features several sophisticated scanning modes, has a large LCD frequency display, and is remote and ARQ/FEC ready. It also has a splash-proof front panel, an internal clock with turn on/off programming, 616 ITU voice and data channels, and 100 user-programmable memory channels.

This unit is a commercial HF SSB transceiver and incorporates unique features which appeal to the commercial, industrial and pleasure markets. It produces 150 watts, and operates on the 1.8 to 30 MHz frequency bands. All functions for HF SSB operation are built-in, including remote capability (up to 6 remote stations) or remote control through telephone lines. The SG-2000 can be con-



trolled by an IBM or compatible computer without its removable front panel.

Designed as a product for the '90s, the SG-2000 will operate on any marine, commercial and ham frequencies, and has receive capabilities for broadcast and WEATHERFAX frequencies. It retails for \$1,995; additional remote heads are \$595 each. Contact SGC, Inc., Sales and Marketing Department, SGC Building, 13737 S.E. 26th St., Bellevue WA 98005. (206) 746-6310. Or circle Reader Service No. 205.



CIRCLE 150 ON READER SERVICE CARD

## 1-800-KILL TVI

THE NUMBER TO CALL FOR THE VERY BEST TVI RFL FILTERS. (THE ONES THAT WORK)

USE BY FILTER ON CABLE-TV AND RUN LINEAR WITH NO TRACE OF TVI ON ANY CHANNEL ...



KW-1

TYPE BX CABLE-TV RFI FILTER......\$22.95 PURE AC OUTPUT LINE FILTER \$39.95 ADD \$1.00 SHIPPING FOR BX OR TP-IZ FILTERS ADD \$6.00 SHIPPING FOR THE 28 AC LINE FILTER >> SORRY BUT TEXAS RESIDENTS ADD BX TAX ((

... FOR TECHNICAL DISCUSSION OR ENGINEERING HELP CALL (512-656-3635) FROM 10AM TO 3PM ((C "EVERY ITEM SOLD WITH SATISFACTION OR MONEY-BACK GUARANTEE"

SEND CHECK OR SAY COD

TCE LABS 5818 SUN RIDGE SAN ANTONIO, TX, 78247 NO CREDIT CARDS PLEASE

CIRCLE 87 ON READER SERVICE CARD

## SPECIALISTS IN FAST TURN P.C. BOARDS

PROTO TYPE P.C. BOARDS AS LOW AS \$25.00

- SINGLE & DOUBLE SIDED
- PLATE THROUGH HOLES
- TEFLON AVAILABLE

P.C. DESIGN SERVICES

FOR MORE INFORMATION Midland




Technologies

34374 EAST FRONTAGE ROAD BOZEMAN, MT 59715 (406) 586-1190

CIRCLE 252 ON READER SERVICE CARD

## UAI-10 AND UAI-20 UNIVERSAL REPEATER/LINK **AUDIO INTERFACE**



Detailed application manual Low power operation, 19ma @ 12v CTCSS decoder on the UAI-20 only Assembled, tested, one year warranty Link monitor-mix/monitor mute control Adjustable repeater/link/DTMF audio outputs Selectable DTMF mute on repeater and link audio Repeater, link, auxiliary and control audio inputs

UAI-10 \$44.00

**UAI-20** \$89.00

CREATIVE CONTROL PRODUCTS

3185 Bunting Avenue Grand Junction, CO 81504 (303) 434-9405

VISA

**CIRCLE 306 ON READER SERVICE CARD** 

## CABLE T.V. CONVERTERS WHY PAY A HIGH MONTHLY FEE?

All Jerrold, Oak, Hamlin, Zenith, Scientific Atlanta, and Magnavox. 60 Day Guarantee. MC/Visa COD. Shipment within 24 hours. Send self addressed envelope (60¢ postage) for catalog. No Illinois Orders Accepted.

P.O. Box 337 Electronic Barrington, IL 60011 Engineering (708) 540-1106

CIRCLE 386 ON READER SERVICE CARD

## G5RV All-Band QuicKits™

All lands and the same of the	- Alle	_
*Fast & Easy to Build *Failsafe visual instructions	Double Size G5RV	\$59.95
No measuring or cutting     Everything included	204 ft 160-10 Dipole Full Size GSRV 102 ft 80-10 Dipole	\$34.95
* Finish antenna in minutes Quality Components	Half Size GSRV 51 ft 40-10 Dipole	\$24.95
Presoldered Coax Fittings     Kinkproof QuietFlex wire     Fully insulated, wx sealed.	* Quarter Size GSRV 26 ft 20-10 Dipole	\$19.95
no-corrode, low noise design	Marconi Adapter kit	\$ 4.95
Antennas Wes	• 200 Dacron 250# line	\$11.95
(801) 373-8425	Box 50062-S, Provo, UT	Into 51 84605

CIRCLE 107 ON READER SERVICE CARD

Box 50062-S, Provo, UT 8460:

## SAVE TIME & POSTAGE!

Circle advertiser's numbers on our handy reader service card to send for valuable information from advertisers in this issue. Use our Ad Index to locate advertiser's Reader Service numbers even faster!

## **MUST LIQUIDATE Power Miter Saw**



## Motorized 81/4" Miter Saw with 7.3 Amp Motor

World-Renowned Makita recently announced a change in marketing strategy. In order to be more competitive in the industrial tool field, a decision was made to discontinue their line of home-grade power tools. Because of our ability to quickly move merchandise, we were selected to liquidate these top quality 81/4" Miter Saws. Features include:

- Direct-Drive Motor Delivers 5,000 RPM Blade Speed for Miters and Crosscuts
- Electric Brake for Easy Repeat Cuts Aluminum Turntable Rotates/Adjusts
- for Cutting Beyond 50° Left or Right Rugged 81/4" Combination Blade Cuts Up to 51/8" W at 90° and 33/4"W at 45°
- Long-Life Ball-Bearing Construction
- Table Slot Insert: Lock-Down Motor Head
- Comes with Long Stock Holder Extension and a Handy Dust Bag
- Weighs 12.4 Lbs.; U.L. Listed
- Mfr.'s 2-Yr. Ltd. Home Use Warranty

\$288.00 Mfr. List . . Authorized Low Price Item H-3768-7697-279 S/H: \$9.50 ea.

Credit card customers can order by phone, 24 hours a day, 7 days a week. Toll Free: 1-800-328-0609

Send Authorized Liquidator  1405 Xenium Lane N/Minneapolis, MN 55441-4494  Send Makita Miter Saw(s) Item H-3768-7697-279  at \$99 each, plus \$9.50 each for shipping, handling.  (Residents of MN add 6%, CA add 6.25%, and VA add 4.5% sales tax. Sorry, no C.O.D. orders.)
PLEASE CHECK: DISSE DI CONTRIBUIRI DI C
(If Charging Your Order) PLEASE PRINT CLEARLY
Name
Address Apt. #  City State
ZIP Phone ( )

## ASK KABOOM

## The Tech Answer Man

Michael Geier KB1UM P.O. Box 64766 S. Burlington VT 05406

## **Setting Up Shop**

In previous columns, I've discussed various aspects of equipment repair. Hopefully, I've whetted your appetite enough that you've at least contemplated fixing your own gear the next time it breaks. If you already have an equipped workspace, great! If not, you may consider the prospect of setting one up to be daunting, even intimidating, and perhaps too great an obstacle to overcome. Well, it doesn't have to be! In fact, setting up shop can be fun, and even fairly inexpensive.

## **Choosing Your Space**

The first thing you need, of course, is some place to work. This can range from a desk in the corner of a den to an entire room or basement. Obviously, the bigger the better. But size alone doesn't guarantee a successful workshop. Organization and careful selection and placement of equipment are far more important.

If you have a choice, select a workspace that is quiet and isolated. Electronics work demands concentration, and a noisy living room, with the kids running around and the TV on, just won't do. Not only is such an environment counterproductive, it can be downright dangerous. Deadly high voltages are present in many kinds of equipment, and the slip of a test probe, or a distracted finger, can result in disasters ranging from blown transistors and ICs, to fire or even electrocution. Also, many repairs require leaving equipment open overnight, and family members, especially little children, may inadvertantly damage it, lose the screws, or be injured by it. If you have young kids or pets, use some means, such as a lock on the door, to make sure they can't get to your work area when you're not there.

## **Furnishing Your Space**

It is best if the room is not carpeted. Tiny parts and screws may disappear instantaneously when dropped into carpeting. Although they bounce on a hard floor, and can wind up far from where you chance of finding them! If you must work in a carpeted area, get an old, light-colored, shallow pile carpet scrap and put it directly under your chair, to catch solder drippings and such. Service can be a remarkably messy business, and it's easy to ruin a good carpet. Also, the shallow pile and light color help avoid the twilight zone lost-screw effect.

Once you've se!ected your workspace, it's time to pick a table on which to work. Try to get the biggest one you can, with shelves if possible. The shelves let you place your large test equipment at eye level, and tremendously increase your effective work area, because they leave the table free

hot and it can be uncomfortable working with one over your head. Also, they usually have no magnifier. In today's world of microminiature circuits, the lens is very helpful. Finally, get a small, powerful flashlight. For seeing into the dark corners of some chassis, sometimes there's just no substitute.

### **Basic Tools**

You'll need some basic hand tools. Get an assortment of screw-drivers, a pair of needlenose piers, and a pair of diagonal cutters. Forceps are also very handy. Although some medium size pliers and screwdrivers are required, most of your tools should be small, in keeping with the scale of modern electronics. You can find such tools at your local Radio Shack or hardware store.

You'll also need some chemicals. Tuner cleaner (useful for switches, relays, etc.), isopropyl

osoldering iron the most, so get one
ry you like.

In addition, it is wise to have a
ne 100-150 watt gun. You can't do
s, some jobs, like PL-259 coax plug
bwiring, with the small iron; there
just isn't enough heat. The guns

are usually no more than \$20, and

well worth it.

usually don't last very long, and

their handles get rather hot. Of all

Your solder should be 60% tin, 40% lead, and rosin core, which is the kind normally sold by all electronics suppliers. It comes in various diameters, and I recommend using the smallest one you can get. Larger sizes make close work on small boards difficult. Try to buy a one-pound spool, for cost savings. You'll eventually use it all, anyway. Nothing is more frustrating than running out of solder in the middle of a project on a Sunday night. Also, get some wicktype solder remover. This stuff drinks up solder from a connection, making part removal easy. Especially with ICs, it often makes the difference between easy work and a ruined PC board. It comes on small spools at modest cost. Get two.

## "... today's tiny surface mount parts are soldered in much the same way as were the parts hanging off tube sockets in our grandparents' generation."

for the equipment on which you're working.

The table should be at a comfortable height, so you won't have a sore back after spending a few hours tracking down that elusive intermittent. For the same reason, the chair should be selected with long sitting periods in mind. An office chair, with wheels or rollers, is best. Avoid fold-up kitchen chairs. The discomfort you'll endure after spending an entire evening in one of those will leave you reluctant to do it again.

## Have You Got a Light?

Good lighting is essential. In addition to fairly bright overhead room lighting, you should get a lamp on a swing arm and mount it to a corner of your table. These lights come in two varieties: incandescent and fluorescent. The fluorescent ones usually have a circular tube with a big magnifier in the middle, through which you can view your work. They cost about \$80, but get one if you can afford it.

The incandescent lamps only cost about \$20, but they get very

alcohol and compressed air are especially handy. A tube of supertype glue and a bottle of nail polish remover (which also removes the glue), some light machine oil, and a tube of lubing gel complete the basic chemicals collection.

## Some Like it Hot

The backbone of any repair or construction job is, of course, soldering. This connection method has changed little over the entire history of electronics; today's tiny surface mount parts are soldered in much the same way as were the parts hanging off tube sockets in our grandparents' generation. The primary difference is the amount of heat used.

Most modern parts should be soldered using an iron of no more than 30 watts or so. The most convenient and comfortable iron is the kind with a cord leading to a separate stand. Some have an adjustable heat control. If you intend to work with ICs, it is wise to consider an iron with a 3-wire AC plug and a grounded tip, to bypass static charge problems. Avoid the \$4.95 pencil types, because they

## Testing, Testing

The most influential factor in choosing test gear is your budget. If you can afford spectrum analyzers and computerized signal analysis equipment (and know how to use it), by all means go and get it. If you're like most of us, though, such things are merely dreams. So, where should we begin?

Get a decent analog voltmeter (VOM). Expect to pay \$30-\$60 for it. A digital meter is also nice, and they have become fairly inexpensive in the last few years. Don't bother to pay for laboratory accuracy unless you really need it, which is unlikely.

If at all possible, get an oscilloscope. There are some decent ones available new for about \$350, and used ones abound, too. There is nothing, I repeat nothing, more useful than a scope. If you don't know how to use one, get a book and learn; it isn't hard. Also, see my last column in the January 1990 issue of 73 regarding scopes.

A DC power supply is necessary when working on mobile or portable gear. A variable unit with a few amps current capacity should handle most jobs. Highpowered transceivers may require a much bigge, supply, but unless you intend to work with lots of them, the cost may not be justified. Consider building your own power supply from a published schematic. With today's IC voltage regulators, it's easy, and can save you quite a bit.

If you've got any money left, consider a frequency counter, particularly if you're going to work with radio gear. The upper counting frequency and the cost generally rise together, but try to get one that will cover the frequencies you are likely to encounter. A 30 MHz counter won't do you much good if you're primarily a VHFer, but it's fine for most HF work.

Other test devices, such as capacitance meters, dip meters, signal generators and transistor testers, are handy but may be dispensable, depending on the kind of work you do. You may be able to borrow a seldomused instrument. Also, some of them can be homebrewed, and they make nice winter projects. And, of course, you can

from weeks of frustrating waiting.

You'll also need data books. You should have a transistor substitution guide, and books for common CMOS, TTL and linear ICs. Just knowing the pinout of a suspected IC can save you hours of troubleshooting. (Of course, you're supposed to have the schematic for anything you fix, but that's another subject...)

Some books may be in your local bookstore, others you may have to order. Often, people will sell or even give you their old ones when they update.

Next time you're at a hamfest, look for parts bargains, junked machines and last year's data books. Often, you can grab a handful of, say, capacitors for \$1 that would cost \$10 in the store. Or you can buy a wrecked chassis for 50 cents that will yield \$50 in parts, some of them hard to get at any price. All in all, hamfests are probably the best place to look to stock your larder.

# "... select a workspace that is quiet and isolated."

always pick them up along the way, as your need for them arises.

### Parts is Parts

Get some storage cabinets and fill them with a variety of common components. Label the drawers, and be sure to leave a few empty so you can use them to store the screws from jobs in progress. You should have all the standard resistor values from 10Ω to 1 megohm (1/4 watt or 1/2 watt is fine), disc capacitors up to 0.1 µf, and electrolytic caps up to 250 µf. If you plan to homebrew, also get diodes, common transistors (such as 2N2222, 2N3904, 2N3906, etc.), and some CMOS gates (4001, 4011).

You'll find that no matter how many parts you have, you never have the one you need! Many times, you'll have to buy or order parts in the middle of a job. Especially with Japanese gear, there's just no way around it. Still, the more you have on hand, the better. I keep a pile of PC boards from junked VCRs, CB radios, etc., and pull parts as needed. I can't count the number of times they have saved me

### Putting it all Together

A careful arrangement of your gear and parts will help maximize their usefulness and convenience. There are lots of possibilities, and no right or wrong ways to do it. I keep my soldering iron at table (not shelf) level, off to one side but within arm's reach. My parts cabinets line the back of the table. Small test equipment, such as the frequency counter and power supply, is also at table level, as are small hand tools. On the shelf are the scope, meters, larger tools, and some parts overflow (I've been at this a long time!). Any instruments with displays should be placed for easy reading. I angle the scope so that it points directly at me.

Plug all or most of your AC operated gear into a switched outlet strip, and mount it within reach, so that you can hit the switch in a hurry. Always use it when testing an AC operated repair job, for the same reason. Finally, round out your lab with a vital, but often overlooked, item: a fire extinguisher. You'll probably never use it, but you never know. And it can be a life saver.

### ellelelelelele

# Opportunity is calling... It's for

you!

You can own a business in a fast-growing communications industry. Marting® Radio Diagnostic Services® franchises

sell, install, and maintain cellular telephones, mobile two-way radios and pagers. Now you can play an integral part in the future of radio and telecommunications, with a comprehensive training and support program from the professionals who know the industry. Find out more about your opportunity to own a Marting® franchise. Call or write today.



### MARTING FRANCHISE CORPORATION

504 South Egbert Street P.O. Box 279, Monona, Iowa 52159 319-539-2670

CIRCLE 381 ON READER SERVICE CAR

### **AMATEUR TELEVISION**

### SMILE! YOU'RE ON TV



Only \$329

Designed and built in the USA Value + Quality from over 25years in ATV...W6ORG

With our all in one box TC70-1 70cm ATV Transceiver you can easily transmit and receive live action color and sound video just like broadcast TV. Use any home TV camera or VCR by plugging the composite video and audio into the front VHS 10 pin or rearphono jacks. Add 70cm antenna, coax, 13.8 Vdc and TV set and you are on the air...it's that easy!

TC70-1 has >1 watt p.e.p. with one xtal on 439.25, 434.0 or 426.25 MHz, runs on 12-14 Vdc@.5A, and hot GaAsfet downconverter tunes whole 420-450 MHz band down to ch3. Shielded cabinet only 7x7x2.5". Transmitters sold only to licensed amateurs, for legal purposes, verified in the latest Callbook or with copy of license sent with order.

Call or write now for our complete ATV catalog including downconverters, transceivers, linear amps, and antennas for the 70, 33, & 23cm bands.

(818) 447-4565 m-f 8am-5:30pm pst.

Visa, MC, COD

P.C. ELECTRONICS 2522 Paxson Ln Arcadia CA 91006

Tom (W6ORG) Maryann (WB6YSS)

# ADVERTISERS

R.S.	# page	R.S	.# page	R.S	.# page	R.S	.# page
355	Ace Communications 61		COMB Direct Marketing 69	354	ICOM America 53*	34	Ramsey Electronics 23*
1	Advanced Computer Control 63	343	Commpute Corporation 65		Indiana Hamfest 65	14	Renaissance Development . 61
65	Advanced Electronic	99	Communication Concepts,		Intercon Data Systems 57	254	Ross Distributing 57
-	Applications 8*		Inc 63	100	Interconnect Specialists 24	115	RF Connection 61
88	Aerospace Consulting 61	121	Communications Electronics 27	42	Isotron Antenna 75	171	RF Enterprises 14,15
388	AlE Corporation 75	10		272	Jun's Electronics 43		73
67	Alinco Electronics 33*	1000	Inc	92	K-40 29		Uncle Wayne's
	Amateur Electronics	15	Comtelco 67		Kenwood U.S.A.		Bookshelf
	Supply 28*	12			Corporation 5,7,CV4*	332	
90	Antennas West 67	306	Creative Control Products 69	2	LEB Enterprises 57	382	SCO Electronics 61
302	Antennas West 75		D & S Sales 85	25	Madison Electronic Supply . 44	387	SGC, Inc
236	Antennas West 83	147	Data Com International 75		Maggiore Electronics Lab 39	250	Software Systems 63
	Antennas West		Delaware Amateur Supply 55	381	Marting Franchise	244	Software Systems 61
304	Antennas West 46	239	Digital Radio Systems, Inc 55		Corporation	23	
303	Antennas West 61	13	Doppler Systems 29*	101	Maxcom, Inc 59*	100000	Sony Corporation of
107	Antennas West 69	114	E. H. Yost 77	241	Media Mentors 57*		America
89	Antennas West 57	386	Electronic Engineering 69	44	Metro Printing 51	51	Spectrum Communications . 85
271	Antique Radio Classified 46	8	Elktronics 44	86	MFJ Enterprises 12	183	
	Associated Radio 83		Engineering Consulting 80	348	Micro Computer Concepts 61	11	
16	Astron Corporation 21	82	Franklin Belle Publishers 83	295	Micro Control Specialities 77	87	TCE Labs 69
243	AXM, Inc	372		252	Midland Technologies 69	136	
53	Barker & Williamson 25	373		187	Mission Communications &		Manufacturing Co 59
41	Barry Electronics Corporation 19		Gauthier's Covers Plus 46		Consulting 85	103	
42	Bilal Company 75				Oklahoma Comm Center 77	79	
365	Buckmaster Publishing 75*	17	GLB Electronics		Omar Electronics 83		VHF Communications 67
7	Buckmaster Publishing 83*	72			Orion Business International 81*	191	
170	Buckmaster Publishing 67*		Grapevine Group 75	96		38	W9INN Antennas 83
	Burghardt Amateur Radio 40		The Ham Center 75		P.C. Electronics71,79*	105	
	Butternut Electronics 49		Hamtronics 35	152			
356	C & S Sales, Inc 67	57		178	Pacific Cable Company, Inc. 67		Corporation CV:
	CB City 83		Heath Company 46,47	68			
	Charlotte Hamfest 24	110		5000	Procomm/Digitrex 65	*Adve	ertisers who have contributed to the National
157	Cleveland Institute of	269			Radiotel 63		stry Advisory Committee (NIAC).
2.50	Electronics 49	389	ICOM America CV2*	150			se advertisers prefer to be contacted directly.

# KEYWORD INDEX

Number 30 on your Feedback card

### Issue #353

10 GHz contest 52	direct digital synthesizer 22	KB2IGG, Mary Alestra 17	South Africa 56, 82
220 MHz 18, 83	DOVE 52	KEØUV, Gregory R. McIntire . 41	Space Symposium 1989 50
2N2222 11, 34, 38	DXCC countries 84	KT2B, Pete Putman 37	spectrum analyzer 41
4U1WB 6	Easytrax software 13	MFJ-941D 37	Sweden 73
555 timer 42	emergency service 18	MFJ Enterprises, Inc 37	Switzerland 74
Advanced Electronic	enclaves 84	microwave operation 45	telephone, wireless; frequencies 60
Applications, Inc 30, 36	Engineering Consulting 32	mobile operation 26, 30, 32, 54	Ultra Comshack 64 32
AEA MX-6S 30	Flavorig update 59	modem experimentation	Uniden HR-2510 tuning update 59
AGC functions 22	France, legal DX QSOs with 6	project 59	updates 59
AH2AR/8, David K. Pelaez 20	frequency coordination 58	N4RVE, Steve Roberts 54	V.23 modem standard 58
Alinco DR-570T 26	frequency counters 45	N6PYY, Kelly Howard 78	VC-1000 board 48
Alinco Electronics, Inc 26	headset interface 10	N7IPY, William Waters III 32	VE5XZ, Keith Stieb 10
antenna, ferrite 45	home-brew set-up 70-71	New Zealand 74	video graphics
antenna ordinances 9	HP-5360A Computing Counter 45	NS1B, Bryan Hastings 26	W1XU, Jim Gray 88
antenna tuning 37	ICOM America, Inc 22, 54	oneness 88	W5KNE, Bob Winn 84
ATV net	ICOM IC-725 54	packet 35, 58-59	W9LOV, Dale Shimp 17
balloon ATV 76	ICOM IC-765 22	PCB system	WA1EYP, Michael Cobuccio . 22
BY7WGL 6	Intel 8031 CPU 36	propagation 88	WA3AJR, Marc Leavey, M.D. 48
Commodore 64/128 32	Japan 73	physics, new 88	WA5ZIB, Andy MacAllister 50, 60
communication 88	KØV, Joe Moel 62	PRB-19	WA6ITF, Bill Pasternak 18, 78
Condor Connection 18, 83	K6MH, Jim Morrissett 88	Protel Technology, Inc 13	WB6IGP, C.L. Houghton 30, 45
CW keyer	KA7FQW, Gene B. Williams 9	Ramsey Electronics 20	WB6RQN, Brian Lloyd 58
DC Electronics 43	KA9ELV, Ted Drude 36	RDF rule-making 62	WB8ELK, Bill Brown 76
Diamond Flower Electric	KB1UM, Michael Geier 70	SA-7 preamp kit 20	WB8VGE, Michael Bryce 38
Instrument Co 48	KB2GSD, Walter Cronkite 6	SAREX 50, 52	WB9RRT, Larry R. Antonuk 13

# 73 INTERNATIONAL

edited by C.C.C.

### Notes from FN42

wow! As the lyrics of a song popular in my earlier days said: "Oh the times they are achanging." Something that many of us felt would never happen has happened. The complete opening of the borders between East and West Berlin, the free flow of citizens between the German Democratic Republic and the Federal Republic of Germany, has happened!

This event should certainly not override other events of the day, week, month, or year (such as the changes in Poland, the free elections in Namibia, the changes in Bulgaria, and many others) yet it does seem to get the most attention in the U.S. news media. But news is news, and we on this Earth should be very thankful that we have means of rapid communications that herald the reuniting of families and friends after years of separation.

Hopefully the leaders of the many countries that are reopening their borders and those leaders allowing their citizens to take part in governing their country's affairs have finally realized what we hams have known for years, that communicating with each other, listening to each other's ideas, and helping each other makes sense, and can go a long way towards solving the world's problems.

Oh, what a joy it is to live in this time and dream of our future, a future that appears to be getting better and better, not just year-to-year, but day-by-day!

It is not too often that you open your local paper (at least not mine) and find a story from the Associated Press (AP) about a ham. I was very surprised and happy to read an article about 9N1MM, Rev. Marshall D. Moran, an 83-year-old Chicago-born Jesuit priest, the only ham operator in Nepal. Most of the article was about people he had met, such as Mahatma Ghandi and Jawaharlal Nehru, but there was certainly enough to help promote the cause of ham radio. He estimates to the reporter that he has talked to over 80,000 ham operators.

I certainly do not mean or wish to belittle Rev. Moran but the word "talked" caught my eye. How often do we "talk" to another ham, receive the normal "59" or "599" and then go about our business of getting another rare one? How long has it been since you really "talked" to another ham for more than one minute? Do we really "talk" or "communicate"?

According to one of my trusty dictionaries I find: "talk: to deliver or express in speech; to use (a language) for conversing or communicating; to express or exchange ideas by means of spoken words"; "Communicate: an exchange of information; a technique for expressing ideas effectively." Something common to both is the word "idea." "Idea: a formulated thought or opinion."

I will let you formulate your own thoughts as to whether we truly communicate. Our world is changing, sometimes more rapidly than some might wish. Countries are opening borders that




Photo A. QRP QSL card of Carlos PY1CC, a 73 Hambassador from Brazil.

These borders include the physical as well as the communicative. What we need to remember is that there are many hams around the world with many ideas to convey. Let's say something more than just "59, QSL via the Bureau." Let's really "communicate."

-Arnie N1BAC

### ROUNDUP

Japan From the JARL News: According to the bulletin issued

by the Ministry of Posts and Telecommunications, the number of radio stations licensed in accordance with the regulations of Radio Law, reached 5,107,175 as of June 30th, 1989 in Japan. When radio stations are classified, the number of Conventional Radio Stations (Citizen Band Radio, etc.) are 2,390,000, that of Portable Radio Stations (Automobile Radio, Multi Channel Access Radio, etc.) come to 1,540,000 and these are followed by Amateur Radio Stations, 950,000 (18.6% of total). All three kinds of stations are 93.5% of the total Radio Stations.

Sweden From Radio Sweden Bulletin:

PUBLICATIONS: Edition 4.2 of Radio Sweden's Communications in Space: The DXers Guide to the Galaxy is now available free of charge from Radio Sweden. This 13-page publication covers satellite radio and television, weather and other "utility" utility satellites, amateur radio in space, and the American and Soviet space programs. [Radio Sweden, S-105 10 Stockholm, Sweden]

They are still updating their book The DXers Guide to Computing and edition 4 is still several months away. However, due to popular demand, they reprinted the most recent edition, 3.0, in one volume including all updates 3.1 to 3.6. Note that this reprint contains exactly the same information as in the previous edition and updates. It's available from Radio Sweden for USD 3, GBP 2, SEK or FF 20, or 7 IRCs or DM. Please DO NOT send orders for the forthcoming edition 4, as it is still in preparation (George Wood).

Radio Sweden sends out Sweden Calling DXers bulletins every four weeks. Listeners who send in media news go on the mailing list for one year. News can be sent to

### Calendar for February

- 1-St. Bridget's Day, Ireland
- 2—Groundhog Day, USA
- 3—Felix Mendelssohn, 1809; Gertrude Stein, 1874; St. Blas, Paraguay
- 4—Independence Day, Sri Lanka
- 5—Anniversary of the Constitution, Mexico
- 6—New Zealand Day
- 7-Independence Day, Grenada
- 8-1963 Revolution Day, Iraq
- 9-Soseki Natsume, 1867; St. Marion's Day, Lebanon
- 10-St. Paul Day, Malta; Lantern Festival, China
- 11—National Holiday, Iran; Commemoration of the Founding of the Nation, Japan; Thomas Alva Edison, 1847; Youth Day, Cameroon
- 12-Lincoln's Birthday, USA
- 14-Valentine's Day, Race Relations Day, USA
- 15-Nirvana Day, Buddhist; Susan B. Anthony, USA
- 18—Democracy Day, Nepal; Independence Day, Gambia; Start of Brotherhood Week, USA
- 19—President's Day, USA
- 20-Toshiro Mayuzumi, 1929
- 21-Robert Gabriel Mugabe, 1924
- 22—Frederic Chopin, 1810; Independence Day, St. Lucia; Washington's Birthday, USA
- 23—Isra and Miraj; Georg Friedrich Handel, 1685; National Day, Guyana; National Day, Brunei; Shivarati, Hindu
- 25-National Holiday, Kuwait; Victory Day, Czechoslovakia
- 26-Intercalary Days, Bahai; First Day of Lent, Eastern Orthodox
- 27—Independence Day, Dominican Republic; Shrove Tuesday, Mardi Gras
- 28-Kalevala Day, Finland; Ash Wednesday

Data for the monthly calendar comes from The 1990 World Calendar published by Educational Extension Systems, PO Box 259, Clarks Summit, PA 18411, Copyright 1989 by P.R. Fischetti, and other sources.

George Wood at Swedish telex 11738, Telefax +46-8-667-6283, to CompuServe (Easyplex 70247, 3516), through the FidoNet system to 2:202/297 or to SMØIIN on the packet radio BBS SKØTM. An Electronic Edition is carried on the CompuServe HamNet Forum, the Pinelands BBS, and other telephone-based and packet radio computer bulletin boards.

Switzerland From the International Telecommunication Union (ITU) Press Release:

ITU-COM 89, the first world summit on the electronic media, started on 3 October and finished 8 October 1989 in the presence of 445 Ministers, Ambassadors, Directors-General of broadcasting, business and industry leaders from 123 countries.

Held under the general theme "Towards global information: the electronic media explosion," ITU-COM 89 aimed to draw attention to the growing importance of the electronic media in everyday life and the dynamic growth of the sector.

ITU-COM 89 was essentially a symposium in three parts (policy, technical and legal), combined with an exhibition displaying some of the applications discussed at the symposium: electronic communication applications, digital audio broadcasting, direct satellite broadcasting, high-definition television, cable networks... [It appears that most, if not all, of the topics have some

sort of relationship with ham radio. Looks like a few fun years coming for those who like experimenting.—C.C.C.]



**NEW ZEALAND** 

Des Chapman ZL2VR 459 Kennedy Road Napier, New Zealand



### New Zealand Sesqui-Centennial

1990 is New Zealand's 150th Anniversary year...and the NZART Branches and members have some special events planned to help commemorate the anniversary:

- The use of the special prefix
   ZM is presently in operation—its
   use was authorized from 1st June,
   1989 through 31st December,
   1990.
- Scout Jamboree, Hamilton, January 4th-11th, 1990 with a special callsign, ZM1JAM. [Hopefully some of you had a chance to contact this special station. Info came in too late to include in the January 1990 issue.—C.C.C.]
- To celebrate the 150th anniversary of Wellington, ZM6A will operate [operated?] from the

Wellington Civic Chambers on January 22, 1990.

- 4. The Northland Branches of NZART plan to have a station ZM1VLA operating at Awanui from February 10th to the 28th, 1990, to commemorate the 60th anniversary of the closing of the last New Zealand Spark Transmitting Station (VLA).
- 5. The XIV Commonwealth Games Station ZM14CG will be on the air from June 1st, 1989, to February 10th, 1990. A special QSL card and an award are available.
- A special letter postmark will be used by NZART HQ during 1990.
- 7. The Marton '90 Award-a "freebie" ... Marton Branch 23's contribution to the New Zealand sesqui-centennial is a special award that will operate between January 15th and 29th, 1990. ZL2VS (Branch President, Dusty) will be operating from Waitangi, Chatham Islands, under the special callsign ZM7VS on all HF bands during that period. The Marton Branch station, ZM2AMS, will operate on all bands HF-UHF during the same period. RE-QUIREMENTS: Work both stations, any band, any mode . . . details of both contacts required. Listener participation invited. The award is free...just send an SASE or return postage (US\$1 approx. for the Americas and Canada) for QSL-card-size award to ZL2IG, E.P. Tombs, Ihakara,

- R.D.1, Levin, 5500, New Zealand.
- 8. VK-ZL-OCEANIA Contest,
  October 1990...Planning is under way to make this contest a
  truly international VK-ZL-Oceania
  Contest for 1990 with specially
  produced Awards and Certificates. Still in the planning stages,
  but more information will be supplied when details are finalized
  and confirmed.
- 9. The XIV Commonwealth Games Award...sponsored by the New Zealand Association of Radio Transmitters, Inc. This award is available to radio amateurs worldwide between June 1st, 1989, and February 10th, 1990.

To qualify for the Award, radio amateurs must contact 5 ZM1 stations...one (1) each of ZM2, ZM2, and ZM4 stations, PLUS one Commonwealth country in Regions I, II, and III, a total of 11 contacts.

The log must be verified by two other amateurs and sent to: The Awards Manager, Aola Johnston, ZL1ALE, 63 Red Hill Road, Papakura, 1703, New Zealand. Please send return postage, approx. US\$1 for Americas and Canada.

### Good News for NZ Travellers

From the NZ Radio Frequency Service, our regulatory body, comes the news that forthwith, licensed amateurs visiting New Zealand may use VHF/UHF handhelds on frequencies 144 MHz and above, operating for a period of not more than four (4) weeks without any application or charges being made.

The visiting amateur MUST be the holder of a current license issued by their own administration, and MUST carry a copy of the current license while operating to be made available for inspection on request.

Usage of the apparatus must conform with the requirements of New Zealand Radio Regulations 1987 and the general terms and conditions shown on the amateur license schedule. The visiting amateur must use the "home" call-sign suffixed by ZL1, 2, 3, 4, as appropriate.

This is a very welcome change for our short-term visitors from overseas administrations.

[This certainly seems to conform with a few other countries that are doing the same thing. Maybe we can dare hope that all the countries on our Earth will do the same thing in time.




Photo B. U 1000000 C, USSR 1,000,000 Cities Award from the West Siberia DX Club, sent by UA9MA. We've saved the "Best for the Last" next month. Don't miss it!

—C.C.C.] continued on page 82

### Field Day All-Band Antenna

Ready to Use Fastest Install Coax Feed 3000 V Insul

Tough Flexible Kink-Proof

Full Legal Power No Lossy Traps Low Noise Never Corrodes

QRV- \$49.95 Includes 40-page Tech Manual Infopack \$1

QRV-760-10 \$59.95 Add S5 Post & Handling Antennas West Box 50062-S. Provo, UT 84605 R801) 373-8425

CIRCLE 302 ON READER SERVICE CARD



\*See review in Oct. 73, 1984 \*Sept. 73, 1985 March 73, 1986

CQ, Dec. 1988 BILAL COMPANY


137 Manchester Drive Florissant, Colorado 80816 (719) 687-0650

Factory Authorized Dealer & Service For

KENWOOD

YAESU

Call Us For



### AMIGA commodore ™ CE CHIPS-PARTS-UPGRADES CE

6526	\$12.25	All 901 ROMS	\$10.95
	\$15.95	8362 (DENISE)	
	\$10.95	8364 (PAULA)	\$56.95
6581		8520-A1	\$17.95
PLA	\$12.25	1.3 KICKSTART ROM	\$27.95
		68020/33	\$139.50
NEW 1MB AMIGA FAT		68861/16	\$76.95
AGNUS CHIP w/smi	TO THE REAL PROPERTY.	68881/20	\$105.00
INSTL instructions	\$109.95	68882/16	\$105.00
		(AND ALL HOCDADE ME)	Mobiled

Commodore Diagnostician II Just Released

C64 Hvy Duty PWR/S \$24.95

Saves you money on REPAIRS & DOWNTIME by promptly locating faulty IC chip(s) on all COMMODORE computers and 1541 drives. Different

sections contain "cross referencing" of chips and "block luyout." (A schematic is included but not needed.) Over 12:000 "DIAGNOSTI-CIANS" sold worldwide. . See fantastic full page review in March 88 "Computer Shopper Magazine." Price is \$6.95 prepaid in the U.S.

The Send for our FREE catalog. GRAPEVINE

35 CHARLOTTE DRIVE WESLEY HILLS, N.Y. 10977

FAX 914-354-6696 914-354-4448 800-292-7445

Dealer Prices available. Prices subject to change.





A-501-512K UPGRADE \$114.50

### SCARED OF THE CODE?

IT'S A SNAP WITH GGTE MORSE TUTOR, THE CHOICE OF THOUSANDS OF HAMS & PROSPECTIVE HAMS, PRAISED IN QST, 73 AND WORLD RADIO! LEARN IN JUST 12 EASY LESSONS!



FEATURES OF THIS UNIQUE PACKAGE INCLUDE:

- ■Code speeds from 1 to over 100 WPM
- ■Standard or Farnsworth modes
- Adjustable tone frequency
- Over a billion random conversations
- Letters, numbers, punctuation and pro signs Random characters & words for each lesson
- ■Display text while listening or after copying
- All parameters remembered between sessions. Parameters easily changed when desired

For PC-DOS/MS-DOS computers. Available at dealers, thru QST or 73 or send \$19.95 for 5.25" or \$21.95 for 3.5" + \$2 S&H (CA residents add 6% Tax) to: GGTE, PO Box 3405, Newport Beach, CA 92659

### **Great Prices & Great Service** TOLL FREE ORDER LINE 1-800-344-3144 Continental U.S. & Texas SALES AMATEUR RADIO SERVICE 5707A Mobud San Antonio, Texas 78238 (512) 680-6110 FAX (512) 647 8007

# SERVICE MONITOR **MEASUREMENTS** MODEL FM 110


- Covers all business channels from 30MHz to 512MHz
- . Monitor: 2uV, frequency error display, scope deviation display
- . Generator: Calibrated output up to 10mV, Sinad display
- Built-in Tone Generator
- Full Duplex Capability

AMAZINGLY LOW PRICE OF ONLY

FOB - BATESBURG, SC

WE ACCEPT VISA, MASTERCARD & AMERICAN EXPRESS

AIE CORPORATION — MEASUREMENTS DIVISION PO BOX 70, BATESBURG, SOUTH CAROLINA 29006 (803)532-9256





CIRCLE 388 ON READER SERVICE CARD

### **EVERY ISSUE** of 73 on microfiche!

The entire run of 73 from October, 1960 through last year is available.

You can have access to the treasures of 73 without several hundred pounds of bulky back issues. Our 24x fiche have 98 pages each and will fit in a card file on your desk.

We offer a battery operated hand held viewer for \$75, and a desk model for \$220. Libraries have these readers.

The collection of over 600 microfiche, is available as an entire set, (no partial sets) for \$250 plus \$5 for shipping (USA). Annual updates available for \$10.

Your full satisfaction is guaranteed or your money back. Visa/MC accepted.

### BUCKMASTER PUBLISHING

"Whitehall" Route 3, Route 56 Mineral, Virginia 23117

> 703-894-5777 800-282-5628

> > CIRCLE 365 ON READER SERVICE CARD

# COMPUTERIZE YOUR SHACK

Control up to eight digital radios simultaneously from your MS-DOS microcomputer! DataCom, Inc. offers a series of software/hardware packages that interface with many current synthesized rigs. These include:

ICOM 735, IC-761, IC-781, IC-R7000, IC-R71A Yaesu 747, 757GX, 757GXII, 767, 9600 Kenwood TS-440, TS-940, TS-140, TS-680, 711, 811, R5000

Datacom couldn't be simpler to install. The user doesn't need to know anything about MS-DOS-the installation program does it all! After installation, the user sets the parameters with menus.

These packages allow complete control of these rigs from the keyboard, and more! Datacom adds:

- \*Scan functions added to radios that don't allow this from the front panel.
- \*Frequency and associated info memory limited only by disk storage.
- \*Tabular screen display of all of the channels stored in memory, along with a full description of each, including:
- -mode (LSB, USB, FM, etc.)
- -eight character alphanumeric description
- -signal bandwidth
- \*continuously variable scan delay from 100 milliseconds up
- \*a full-featured logging utility

AVAILABLE FOR IBM PC, XT, AT, 80386 256K RAM 1 SERIAL PORT AND 1 FLOPPY MINIMUM

PROGRAM WITH INITIAL LIBRARIES 99.95 RS-232 TO TTL INTERFACE ONLY (NEEDED IF DON'T HAVE

MANUFACTURERS INTERFACE) EXTERNAL INTERFACE ALLOWS 4 RADIOS INTERNAL PC INTERFACE W/1 SERIAL & 1 RADIO PORT 129.95 (CALL FOR PRICE) SPECTRUM ANALYZER MODULE COMPLETE SYSTEMS INCL. RADIO, INTERFACE, COMPUTER, AVAILABLE (CALL FOR PRICE)

### DATACOM, INT.

BOX 5205 HOLLYWOOD, FL 33083 (305) 987-9505 FAX (305) 987-4026

CIRCLE 147 ON READER SERVICE CARD



### Ham Television

Bill Brown WB8ELK Elktronics 12536 T.R. 77 Findlay OH 45840

### **Bored with Network TV?**

Tune in to some real entertainment with Amateur Television (ATV)! If you own a TV set and video camera or camcorder, you have the basic ingredients to start your own ATV station.

### **Getting Started**

Now that commercially built ATV transceivers and antennas are available, you no longer need to be a technical wizard to become active on ATV. P.C. Electronics, Wyman Research and With a 50 watt transmitter and a good antenna system, your local range should be between 30 and 60 miles, depending on the surrounding terrain. Under the right conditions, you can extend your range tremendously.

A good tropo or duct has been responsible for many contacts over several-hundred mile paths. Last March W5VDS and WA4GRK established the US record across the Gulf of Mexico (over 937 miles) on the 1200 MHz ATV band. One hundred mile or more contacts are possible just by taking advantage of early morning and late night band enhancements, particularly during the summer months.

Mountain-topping can be a



Photo A. Bob N8IYD designed a servo-operated mirror system to provide us with a spectacular view of the ground below.

AEA all make a complete line of ATV transceivers and associated equipment. Just hook up your TV set, camera, and 70cm antenna, and you're ready to join in the fun.

Since ATV transmissions are allowed only on the 70cm band and above, for best results you should give special consideration to your antenna system. Put up the best antenna you can find, above treetop level, if possible. Some of the more popular antennas are the Jaybeam, KLM series, the K1FO, and home-built Quagis or Collinears. At these frequencies, feedline loss can be one of the most important factors. A cheap grade of RG-8 coax can turn your high gain antenna into a dummy load. Use 9913 coax or hardline whenever possible.

quick way to create your own band openings. K4SAO and KC4CTW set up last summer on top of 6300' Roan Mountain in North Carolina, and they were rewarded with several 300 mile ATV contacts!

Aeronautical mobile contacts can really produce some amazing results. Mel KA8LWR has made numerous 140-mile contacts from his Cessna at 10,000 feet, while allowing us all to fly along with him from the comfort of our hamshacks.

### ATV Balloon to the Edge of Space

During the past two years, we launched from sites across the country a series of helium balloons carrying ATV transmitters. These balloons usually go beyond

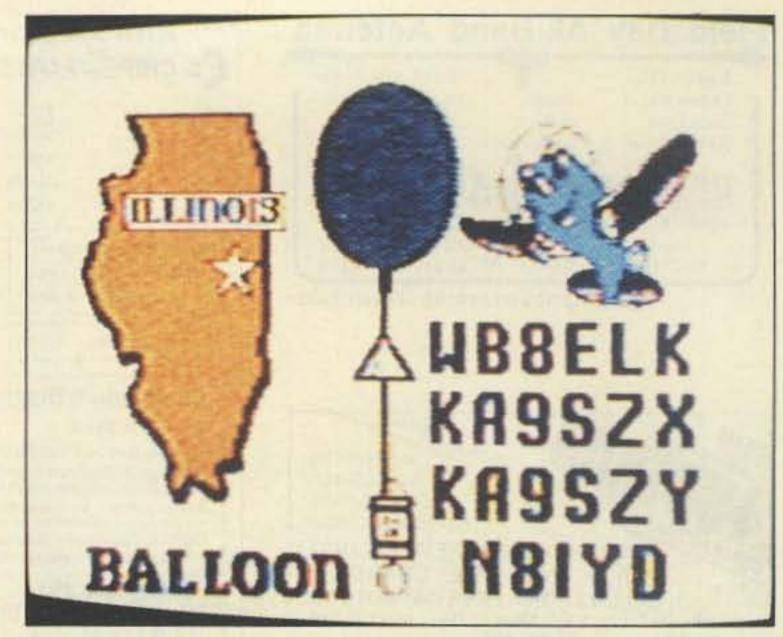


Photo B. ATV transmission received by W9ZIH and WB0ZJP at 150 miles.

100,000 feet in altitude before bursting and parachuting the payload to Earth. With just 1 watt to an omni-directional antenna, the ATV signal has been received over 400 miles away, covering a 10 state area!

On October 7, 1989, KA9SZX and and I launched the latest of these from Champaign, Illinois. Bob N8IYD designed a servo-operated mirror system to provide us with a spectacular view of the ground below, as well as views of the horizon showing the Earth's curvature from the onboard B/W TV camera. We're planning several flights in the spring and summer—keep a lookout for dates, times, and places here.

All you need to view these balloon flights and local ATV QSOs is a 70cm antenna system! If you have no ATV equipment, just hook your antenna up to a cable-ready TV or VCR. It turns out that cable channel 60 is on 439.25 MHz (Note: this is not UHF channel 60; you have to switch your TV or VCR to the cable channel position). You can view other popular 70cm ATV frequencies on either cable channel 57, 58 or 59.

### Go Fly a Kite!

Jon Pifer WM8W of Arlington, Ohio, came up with a unique way of raising his antenna height. He built a mammoth 16-foot Delta Wing kite to take his 1 watt ATV transmitter and camera to new heights. With a good wind, this kite will take his 3-pound package up to over 500 feet for some fantastic aerial views of the area. If you want a good workout, try reeling in 1000 feet of kite string! Jon plans to attach two radio control servos to remotely point his camera on his next flights.

### **Finding ATV Activity**

If you're in an area with little or no ATV activity, try to get a nearby friend involved or you may end up watching a TV screen full of snow!



Photo C. Fly a kite with ATV!

Sometimes all it takes is a knowledge of 2 meter calling frequencies to scare up some unexpected contacts. 144.34 MHz has become the calling frequency in the Midwest, and 147.45 MHz in parts of Ohio. If in Southern California, call on 146.43-that will usually net you an ATVer.

### **Video Tape Contest**

The Western Washington ATV Society is sponsoring a video tape contest. All you have to do is make a 15-minute video presentation using home video equipment. First prize is an ICOM IC-1275, second prize is an AEA FS-430 ATV transceiver, and third prize is a P.C. Electronics receive converter. For complete rules, send an SASE to WWATS Video Contest, 353 S. 116th St., Seattle WA 98168. All entries must be in by March 1, 1990. Winners will be announced at the Dayton Hamvention 1990.

### ATV NET-3.871 MHz

In the eastern half of the coun-

try, a weekly ATV net meets every Tuesday night at 8 PM EST on 3.871 MHz. I'd like to see this become a national net. Would anyone would like to volunteer for western net control? If you'd like to find out about local activity in your area, check into the ATV Net or send me an SASE. I'd be happy to help hook you up with any local ATVers. I can also be reached via the N8ET BBS on packet.

In the following months, we will cover ATV repeaters and special happenings, plus circuits you can build to enhance your ATV station. Stay tuned . . . 73s, Bill 73

Bill WB8ELK, our new ATV columnist, has been active in ATV since 1969. He's noted for his many high altitude balloon ATV experiments. He holds an MSEE and owns Elktronics of Findlay, Ohio, a business that specializes in ATV products. Bill is also co-publisher of Amateur Television Quarterly Magazine.

### PERFORMANCE AND VALUE WITHOUT COMPROMISE

### KRP-5000 REPEATER

2 METERS-220-440

Word is spreading fast-"Nothing matches the KRP-5000 for total performance and value. Not GE, not even Motorola."

RF performance really counts in lough repeater environments, so the KRP-5000 receiver gives you 7 helical resonators, 12-poles of IF filtering, and a precise Schmitt trigger squelch with automatic threshold switching. The transmitter gives you clean TMOS FET power.

Enjoy high performance operation with remote programmability, sequential tone paging, autopatch, reverse autopatch, 200-number autodial, remote squelch setting status inputs, control outputs, and fieldprogrammable Morse messages

Call or write for the full performance story ... and the super value prices

Micro Control Specialties 23 Elm Park, Groveland, MA 01834 (508) 372-3442 FAX: (508) 373-7304

The first choice in

Transmitters - Receivers Repeaters Repeater Controllers Power Amplifiers Voice Mail Systems

KRP-5000 Repeater shown with PA-100 Amplifier





E.H. YOST & CO. 7344 TETIVA RD

SAUK CITY, WI 53583 (608) 643-3194

FAX (608)643-4439 ASK FOR FREE CATALOG

EVERETT H. YOST KB9XI

We have batteries for commercial, amateur radio, computers, tools, phones and more.

### -INTRODUCING-

Our High Powered ICE PACK for your ICOM **COMPARE OUR PRICE & VALUE** 

	IC	OM		ICE PACK							
OUTPUT		mAh	PRICE	Ol	JTPUT	mAh	PRICE				
BP-7	13.75	490	\$69.95	IC-12	12.5V	700	\$69.00				
BP-8	8.4	800	\$69.95	AF-10	9.6V	800	\$54.00				
N/A		_		IC-10	9.6V	1000	\$61.00				

### -NEW-

ICOM 8 cell Alkaline/NICAD battery pack

We also carry a full line of Kenwood and Yaesu battery packs.

### -REPLACEMENT BATTERIES-

FOR ALL YOUR NEEDS

Nickel Cadmium, Alkaline, Lead-acid, Lithium, Mercury, etc.

CIRCLE 114 ON READER SERVICE CARD

CIRCLE 295 ON READER SERVICE CARD

# Oklahoma's First EXCLUSIVE

Amateur Radio Dealership

- •TEN-TEC •ICOM
- •BENCHER •HUSTLER
  - NCG/COMET
  - KANTRONICS
  - •B&W •HEIL
  - •TELEX/HY-GAIN

Surplus and salvage electronic parts Used equipment

"The Southwest's Low Overhead Dealer"

1-800-70K-HAMS (800 - 765 - 4267)(405) 478-2866 FAX (405) 478-4202







9500 CEDAR LAKE AVE SUITE 100 OKLAHOMA CITY, OK 73114

# LOOKING WEST

Bill Pasternak WA6ITF 28197 Robin Avenue Saugus CA 91350

Nineteen-year-old Kelly Howard N6PNY, a star in the New World of Amateur Radio video, and one of my panelists at the Amateur Radio Media Forum at the Dayton Hamvention, noticed that there was nothing at the Hamvention for younger hams and young people wanting to be hams. I suggested she talk with the planners of the 1990 Hamvention. Here is her message...

### To the Young

"You may be asking yourself, is it really true? Are we finally going to have something especially planned for the younger folks to get them interested in our world of radio? You can stop wondering because the rumors are true. On Saturday, April 28, young people will be gathering at the Hara Arena in Dayton, Ohio. They will share the day with a room full of enthusiastic ham operators and working amateur radio gear.

People and equipment are ready to share the Amateur Radio Experience with young people who are interested, or who might become interested. This gathering will permit those attending to contact someone in a faraway land, or maybe on the premises of the Hamvention itself. Along with being able to communicate, many door prizes will be given. The day will be very uplifting for all.

"Another question you might be asking yourselves is, how did this forum all come about? It all started when I first went to Dayton Hamvention in 1989. The convention was so overwhelming, there was hardly any time to sleep, let alone see all the exhibits in three days. On Sunday, the last day of the event, everyone involved in the planning of the Hamvention gathered in a Mexican restaurant and talked about the wonderful time they had. I was invited to join this group in their memories and thought this the opportune time to throw a little of the future at them. I brought up the idea of a forum for younger people where they could feel free to ask questions, and under the supervision of young hams, to contact other ham operators anywhere those little frequencies allowed them to. Kind of like a Children's Zoo where they could actually touch the animals to get more familiar with what is really out there in this huge world of ours.

"That's what this whole thing boils down to as far as getting it started. But let me tell you just getting it organized was the fun part. Not until you actually set your mind to doing something does it seem so easy. There have been so many people right beside me all the way with this who are willing to help no matter what. People really took off on this idea and got fired up about it.

Dayton Hamvention will hold many exciting adventures, and I promise that this forum will be one of them. If you are a teenager or the parent of a young person interested in amateur radio or who might become interested in amateur radio, bring them by. We will introduce them to our special world. Our own new world of amateur radio. So come one, come all, and have a good time..." de N6PNY 73

Number 35 on your Feedback card



Your Bulletin Board

We are happy to provide Ham Help listings free on a space available basis. To make our job easier and to ensure that your listing is correct, please type or print your request clearly, double spaced, on a full (8½" x 11") sheet of paper. You may also upload a listing as E-mail to Sysop to the 73 BBS, (120 baud, 8 data bits, no parity, 1 stop bit, (603) 525–4438). Use upper- and lower-case letters where appropriate. Also, print numbers carefully—a 1, for example, can be misread as the letters I or i, or even the number 7. Thank you for your cooperation.

Needed: Manual and schematics for a National NCX 5 transceiver. I will gladly pay postage and copying expenses. Kevin Lemon, 11 Bartlett St., St. Catharines, Ont. Canada L2M 5K8.

I am looking for an instruction manual and/ or schematic for a "Thunderbolt 305" 10m amplifier. I will pay for copying and shipping. Arnold "Ben" Irvine N3CNH, 653 Blue Church Rd., Coopersburg PA 18036.

I need a schematic diagram and/or repair manual for a Galaxy III Transceiver by World Radio, 80-40-20. I will pay all costs for a copy, or I will copy and return the original. Thank you. Jim Crawford NY5Y, P.O. Box 643, Lovington NM 88260.

Wanted: ICOM FM unit EX-106 for an ICOM 6 meter transceiver Model IC-551D. Piero A. Sassu N3FVG, 714 W. Marshall St., Norristown PA 19401.

I need service information and a schematic for a DSI Instruments Inc., Model 5600A Frequency Counter. I will pay copying costs and postage, or I will copy and return the original. Thank you. John Rusinko, 38A Union Ave., Little Falls NJ 07424.

### Never Say Die

Continued from page 4

to force others to suffer as I did.

A few years ago I explained all this and came out with my set of four cassettes to help make the code more painless. The brainwashing caused by the FCC's acceptance of the progressive code system and its support by a number of firms with code courses has made it so only a few of the people who've bought my tapes actually use them as I recommend.

My first tape (73T05) has the letters, numbers and punctuation to help people memorize them. One or two times through should do for that. Then I have a practice tape for people who actually want to bother to learn to copy code at 5 wpm (73T06). Tape 73T13 will help you learn to copy at 13 per. I put this out because it was simpler than trying to convince everyone just to skip it and go to 73T20. If you want to make extra work for yourself, that's your decision. It takes about twice as long to master both 13 and 20 wpm speeds as it does either of them alone.

There are undoubtedly some other excellent code tapes. I should buy 'em all and see which are good and which aren't. I'll tell you what, you check 'em out for me and let me know and I'll use the time I save for something else—perhaps a day of skiing—or rag-chewing with DX ops I might visit some day.

Getting a ham ticket is pretty easy these days. A few hours on the code, the memorization of some Q&A and you're in. Oh, it isn't nearly as easy as it was a few years ago when Dick Bash sold the exact FCC exam answers, including the code tests. Thousands were able to get their Extra Class licenses without even having to know the code or one shred of theory.

I hope this will put the code into better perspective for you. It's easy to learn, but since there seems no way to break the perception kids get from us that it's hard, it'll keep us from getting much ham growth until we do away with it as an obstacle.

Even if we were to completely eliminate the code from the license exam, I feel that we'd still have to mount a major PR and advertising effort to attract youngsters to our hobby. It's just that without the code we might be able to get most of 'em licensed.

If you want to know more about how the brain works, there are plenty of good books on the subject. If you run into me on the air ask me about it—and settle back for half an hour. I doubt if many people will be interested in my own extensive (and to me, fascinating) research on how the mind works, so I'd rather you don't bring it up when I'm giving a talk at hamfests. I have a pretty good idea why not one scientist has yet been able to even get a hint as to how our memory works.

If you are Elmering newcomers, try my code system and see if it doesn't work miracles for you.

### Faster, Faster!

While 95% of us are still communicating, and I am using the word in its most generous sense, at an effective rate of a few words per minute, a small coterie of hams are tripping along at a brisk 1200 baud. Baudy bunch.

Rag-chewers are able to mumble about 125 indistinct words per minute. The throughput plunges on 20m, when one is fighting QRM. Since ops seem to figure that when there's 2 kHz between two groups in contact that this constitutes a clear frequency, almost inpenetrable QRM is the norm.

If you read the October 73 you know that there's a growing group of hams experimenting with 56,000 baud (56K) packet. Many packeteers are running at a creepy 300 baud, with 1.2K (wow!) being the fast lane. It was mentioned in October that the Japanese are running 9.6K, using fax ICs.

For some reason there seems to be an aversion to translating bauds into words per minute, which might make throughput more understandable. 300 baud, when we're sending the 8-bit ASCII code, plus a start, stop and parity bit, means we're using 11 bits for each character. That's 300/11 = 27.27 characters per second = x60 = 1636 characters per minute. If we take the average word to have five characters, plus a space, we're talking about 275 words per minute. Not bad, compared to talking.

At 1.2K we're up to 1090 wpm. At 9.6K we're at about 8725 wpm. 56K brings us to 50,000 wpm. If we have 500 words per page, that's 100 pages per minute. Heck, even my editorials wouldn't take long to send at that speed. In more practical terms, if you start communicating at this speed by writing, it might take you ten minutes to write the page and then 1/100th of a minute to send it—about a half second. That's about right. With that speed it would be easy to have a couple hundred round tables all on the same channel without any interference.

Of course, if anyone starts taking my suggestion about setting up a 16-bit dictionary seriously, we could assign bit combinations to 65,000 different words and send each as one 16-bit word, thus increasing our throughput by 3.5 times to 175,000 wpm.

### Why Not Packet?

Since a packet TNC and computer doesn't cost much these days, I suspect the main obstacle stopping most of you is the daunting new technology. It's as full of acronyms as computers and there are few reliable learning materials sources. If you want to get a headache even Excedrin can't touch, just try reading a packet handbook. Good luck.

We're all cautious (afraid) of new things, so it's easier to put off thinking packet than to face coping with a whole new language. With the average ham age almost 60, tender egos are right out there on line when it comes to looking foolish. And that's what it looks like we're all inevitably going to do when we finally take the plunge into packet. Isn't it time to demystify packet?

### The RTTY Revolution

Along about 1948 I got interested in RTTY. Lordy, that was over 40 years ago! Getting basic information about RTTY was every bit as difficult then as packet is today. In between television jobs, I took some time to build and experiment with RTTY. Thus, in 1951, when I got a job as a TV director with WXEL in Cleveland, I was delighted to find they had a mimeo machine. I'd been fussing with my fellow RTTY experimenters, grumbling that someone should publish a newsletter. When a mimeo machine turned up, I quickly put out my first publication. Within a few months I had over 2,000 subscribers!

This got CQ after me to do an RTTY column. Both in my Amateur Radio Frontiers newsletter and in my CQ column I did everything I could to make RTTY simple to understand. I explained the fundamentals—described all the available equipment—how to build terminal units—how to fix printers.

When repeaters came along in 1969
I did the same with 73, backing it up
with a monthly Repeater Bulletin.
These articles made repeaters understandable and soon had over a hundred thousand hams enjoying repeaters.

Now I'd like to see simple basic articles on packet. I'd like to see articles on higher speed experimenting, so let's get busy with 4.8K, 9.6K and on up to 56K. Heck, why not 112K? Sure, it takes more bandwidth, but the throughput far more than makes up for the extra bandwidth. As was mentioned in the October issue, when you go from 1.2K to 9.6K your signal takes up five times as much spectrum, 100 kHz vs. 20 kHz, but your throughput goes up by 46.7 times. Whew!

But I'm not at all sure we're up against a wall on bandwidth. When Ma Bell's minions tell me they're pushing 117K through twisted pair wires, I know darned well they have some pretty good ways of handling that digital data. Between narrowing our bandwidths and compacting our data, I'll be surprised if we can't get a 9.6K channel so it can be used on 20m.

Please don't make me turn to Japan for solutions to these problems. Let's see what you can do. I'll be delighted to help get your info out to spur on others via 73.

In the meanwhile we need articles on packet basics—articles written in plain English, with as few acronyms as possible. This will encourage a few thousand more hams to give packet a try. This, in turn, will provide the interest needed for more experimenting.

We all want to know how packet works. We also want a simplified explanation of what equipment we need to try it. We need step-by-step guidance through our first contact, both on HF and VHF.

As we get into higher speeds we may well want to move some VHF packet repeaters up to the microwaves—the same ones the FCC will darned well take away from us if we don't start using them. 1.2 GHz, for example, is a great band—and virtually empty. There's plenty of equipment for this band available too.

### Pictures, Too

Once you're set up to move computer data over the air you can send anything you like. You can send digitally encoded music, text, computer programs or even pictures. The Japanese are busy sending color graphics via packet using the NPLPS protocol. This is the system developed for use in the U.K. for their home computer information service. It's a data compressed way of sending graphic information.

Of course, if you prefer to spend your declining years rag-chewing on 75m instead of experimenting—or perhaps working desperately toward your Worked All Counties award, hoping to leave your hard-won certificate to your widow as your main legacy, then I shouldn't bother you with visions of the fun you might have pioneering a new technology.

### Parity

It's just a small loose end, but earlier on I mentioned a parity bit. This is an extra bit which is added to your data in order to let you know when you are having transmission errors. You can agree on odd, even or no parity. Odd parity means your computer will add up the "1" bits for a character and, if the number is even, add an extra bit so the total is odd. Thus, if the person getting your message gets any characters which have even parity, you know you are having problems.

I also mentioned mumbling on voice.

Oh, I don't mind so much if you mumble while you're talking to me during a QSO, but at least give me a break when you are calling! Please enunciate your call letters clearly and distinctly.

One other thing, why do you get upset when I get your call wrong? I carefully spell out the letters of my call and then you come back to W2MSB or something. I correct you and you don't pay any attention, still calling me W2MSB. Then, when I purposely mangle your call in retaliation, you get all bent out of shape.

### Another Way To Reach Kids

I've been fussing with hamfest officials to push their local clubs to set up exhibits at hamfests and conventions which would explain some aspect of our hobby rather than just sitting behind a table with some membership literature. Then the local media could be encouraged to try and get youngsters to come to the hamfest and see what amateur radio is all about.

It's a challenge to design an exhibit which will show how repeaters work and communicate how much fun we have with them. Or why DXers are so dedicated to their seemingly idiotic pursuit of making ten-second contacts with 400 different countries.

I mentioned that when your club gets an opportunity to set up an exhibit in a local shopping center that it should be

### 500,000 Radio Amateur Call Signs at Your Fingertips

### Introducing Buckmaster's HamCall on CD-ROM

Over 500,000 call signs in the U.S. and possessions are available, searchable by call sign, name, address, city, state, Zip code or license class. Using CD-ROM optical disc technology and your microcomputer, you have instantaneous access to the Buckmaster HamCall data base.

### \$499.95 per Package plus Shipping (Quantities Limited)

HamCall on CD-ROM is a package that includes the CD-ROM data disc, a Sony CDU-6100 external CD-ROM drive with interface card for IBM PC/AT type computers,\* and MS-DOS CD-ROM extensions software.

### Instantly!

From Here

To Here

Publishers Data Service

Corporation's new Questar™ retrieval software package is also supplied.

This retrieval system enables the user to search the CD-ROM data quickly and efficiently.

### Order by calling 1-800: 282-5628



### BUCKMASTER

"Whitehall" Rte. 3, Box 56 Mineral, Virginia 23117 703: 894-5777




\*Requires 640k RAM, hard disk drive and MS-DOS 3.1 or later version.

### **AMATEUR TELEVISION**

### SURVIVES 100,000 FT. FALL

KPA5 1 WATT ATV XMTR ON 434 MHZ WORKED PERFECTLY IN WB8ELK LIVE CAMERA BALLOON THROUGH 100,000 FT AND BACK TO CONTINUE RUNNING EVEN AFTER FREE FALL IMPACT IN THE MOJAVE DESERT! VIDEO SEEN FOR 300 MILES.






KPA5-E board \$169

Shouldn't your ATV transmitter be as reliable? Weather you want to put one in a balloon, R/C model, Robot, use as portable ATV xmtr, or get one in our ready to go TX70-1 for the shack, with P.C. Electronics you see the best! Companion receiving downconverter board TVC-2G \$49, or ready to go in a cabinet - TVC-4G \$89.

TX70-1 XMTR \$259



TVC-4G RECV CONV. \$89

THE ATV TWINS

Hams, Call or Write for our latest catalog of ATV gear!
Transmitters sold only to Tech or higher licensed amateurs
varified in latest Callbook or copy of new license. 5/89

(818) 447-4565 m-f 8am-5:30pm pst. P.C. ELECTRONICS

2522 Paxson Ln Arcadia CA 91006

Visa, MasterCard

Tom (W6ORG) Maryann (WB6YSS)

### **Amateur Software** for the Commodore User

\$99.95

ART-1: A complete interface system for send and receive on CW, RTTY (Baudot & ASCII) and AMTOR, for use with the Commodore 64/128 computer. Operating program on disk included.

\$199.00

AIR-1: A complete interface system for send and receive on CW, RTTY (Baudot & ASCII) and AMTOR, for use with Commodore VIC-20. Operating program in ROM.



SWL: A receive only cartridge for CW, RTTY (Baudot & ASCII) for use with Commodore 64/ 128. Operating program in ROM. \$64.00

AIRDISK: An AIR-1 type operating program for use with your interface hardware. Both VIC-20 and C64/128 programs

on one disk. \$39.95 AIR-ROM: Cartridge version

of AIRDISK for C64/128 only. \$59.95



**MORSE** COACH

MORSE COACH: A complete teaching and testing program for learning the Morse code in a cartridge.

For C64 or C128. VEC SPECIAL

\$49.95 \$39.95

ELECTRONICS GANDG

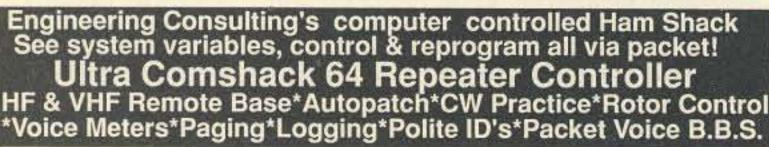
OF MARYLAND

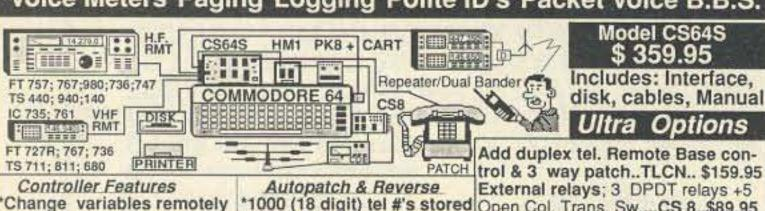
8524 DAKOTA DRIVE, GAITHERSBURG, MD 20877 (301) 258-7373

**CIRCLE 372 ON READER SERVICE CARD** 

Model CS64S

\$ 359.95





\*Unlimited voice vocabulary! \*Directed, general page

\*Selected restricted patch \*Individual 4 digit user codes \*Telephone control input Dual Combined Remotes \*18 Macro/Scan memories \*Monitor & lock modes

users, tel #'s, lapsed time
\*18 Rotating Polite ID's
\*16 External relay controls
\* 2, 5, & CTCSS Tone Paging \*Operate splits, combine HF 'CW Practice with voice & VHF radios as Dual VFO's Security mode, T.tone mute \*Automatic mode selection \*Voice announces each user \*Talking S Meter; Voltmeter \*Voice Beacon rotating msq. \*Manual (REFUNDED).MN1..\$ 20.00 call sign when logging on

trol & 3 way patch..TLCN.. \$159.95 External relays; 3 DPDT relays +5 \*1000 (18 digit) tel #'s stored Open Col. Trans. Sw....CS 8..\$89.95
\*Quick dial & quick answer \*Rotor control D.C. to digital display \*Rotor control D.C. to digital display & Voice; for all rotors....HM1...\$59.95 \*2 Voice Meters & 2 Alarm Inputs; 8 Relay On/Off Control. PK8.\$159.95 \*Reprogram & Control via Packet; Packet to Voice B.B.S .PK1....\$89.95 \*Scan up/down; 100Hz steps \*EPROM Autoboot CART....\$109.95 C64 & 1541 12V.Switching supply crystal controlled ... DCPS...\$129.95 Digital Voice Rec/PB 32 or 64 sec. voice Mailbox & ID Tail.DVM \$179.95

Decode-A-Pad

Touchtone to RS232

300 Baud Interface

Computer Control YAESU FT-727R C64 OR IBM Mini 

from touchtones or Packet

'Alarm Clock, auto execute

\*Disk & Printer logging of

Cat Allows H.T. to scan 100 Channels & programs

H.T. for field use! Digital "S" Meter; comment fields; auto resume & delay; Scan Lock-outs; Loads FT727 in 15 sec. Hardware, cables, & disk included for C64 or IBM

\$49.95 Model 727

TSDQ QUAD 8/20 V & audio in; Field Pro-Use with all computers gram 50,000 Codes; Mom. & Decodes 16 touchtones Latching; DPDT Relay; Wrong Includes Basic program digit reset; LED for digit valid &

Touchtone Decoder

4 digit sequence; & QUAD expansion 4 relay option

latch; inc. 24 Pin connector QUAD option adds: four 2 Amp. relays; 5 digit master on/off control for each relay.

TSDQ \$89.95 QUAD \$99.95

DAP \$ 99.95 12 Volt C64 SWITCHER Crystal 60Hz 9VAC 5V. 2A. C64 & 1541 DCPS \$129.95

AUDIO BLASTER (C02; 04;2AT; FT-727; 411; 209; 470; 73/23; U16; TH25 ABIS <--Minature Audio Amp.

Module installs inside all H.T's;

1 watt audio amp ! When it needs to be loud! Installs in 15 Min. Used by Model AB1S \$24.95 police, fire!

ENGINEERING CONSULTING We accept: C.O.D.'s 583 CANDLEWOOD ST. BREA, CA. 92621 AMERICAN EXPRESS add \$4.00 S/H U.S.A FAX: 714-255-9984 +Ca. residents add 6% MasterCard, VISA, Disc AMERICAN EXPRESS \*add \$4.00 S/H U.S.A +Ca. residents add 6%

### **New Digital Voice Recorder**



Includes: 1 Watt audio amp;1 Meg RAM; Mic & Spkr Jacks, vol. control; Req. 9 to 12V; Interfaces to Ultra Com Shack 64 Ver 8.0; Provides Digital Voice CQ, ID tail, Mailbox, bulletins DVM \$179.95

designed to educate kids rather than the usual table with pieces of almost unreadable ARRL throwaways and a ham busy operating a rig several feet away, talking some strange language.

I've seen the ham exhibits at several world fairs and none of them have been set up to try and sell our hobby. They all have had ropes to keep the public away. The ham gear is usually brand new, state-of-the-art, expensive-looking and frighteningly complicated.

Okay, we've managed to screw up every opportunity to sell our hobby so far. You only have to look at the ARRL ham videos to see the problem. Like our fair exhibits, they are exercises in self-congratulation, preaching to the choir. None of them have been designed to try and interest newcomers. No one involved has done the most basic marketing-oriented thinkingputting himself in the place of the potential customer and saying, hey, what would get me to buy into this hobby?

Well, if you and your club are just too busy to try and sell amateur radio to kids at shopping centers or at hamfests, I have one more suggestion. Most cities have a science museum. Could your club take on designing and building an exhibit illustrating one aspect of amateur radio for the museum?

Amateur radio is a whole bunch of hobbies, so each needs to be sold differently. Imagine your science museum with exhibits from local ham clubs, each showing a different aspect of our hobby. We have repeaters, Oscar, DXing, special interest nets, home building, packet, SSTV, ATV, fox orienteering, certificate hunting, contesting, moonbouncing, etc.

If any club anywhere in the whole world decides to set up an exhibit to promote ham radio, please take a good picture of it for possible use in 73. If that's just too much bother, at least write and let me know where it is so I can fly out and take the picture myself.

Yes, it's a challenge to try to communicate the fun we have with amateur radio-all in a small exhibit which can fit on a table at a hamfest, mall or science museum. Can you do it with some posters and pictures? Do you need a short video? It's better if the exhibit has some participatory aspect so kids can actually operate it in some way. Get em personally involved.

Let me know how you make out.

### The Desktop Publishing Revolution—And You

Unless you've been particularly isolated from world events, you're aware that desktop publishing is a roaring new industry. On the off chance that you need a hit in the head to get your attention on what this new industry means to you . . . whack!

A recent reader survey shows that 80% of you already have a computer. Good first step. Probably. In reality desktop publishing was developed on the Macintosh and bloomed in Apple country. The PC crowd suddenly noticed that something important was getting away from them, so they've been playing Big Mac catch-up-with

only fair success. El Macco is still out in front.

So what does desktop publishing mean to you? Unless you're firmly retired and are devoting your remaining days to improving the world via the best golf scores you can enter on God's Score Card as your contribution, you probably have a good publishing application which you've been missing.

For instance, small retailers have been cleaning up by putting out newsletters and catalogs. Many products and services today require much more than a couple minutes of salesman time to make the sale. Just look at the complexity of today's ham products. Few of them can be explained in a simple magazine ad-many aren't given a reasonable chance in the stores. The products, their benefits and nuances are just too complex to communicate in anything less than a booklet.

Retailers are getting their customers to keep coming back with newsletters and catalogs. Few stores can survive on first customer visits. It's the repeat customers who make or break a business. A recent survey of retailers who have started newsletters for their customers shows they've found them to increase their business by at least 50%. Some have been registering 50% per month increases, according to a report on desktop publishing at the Consumer Electronics Show.

I've mentioned in the past the power of a newsletter not just to keep a ham club alive, but to contribute substantially to its growth.

### Starting Up

If you're going to start from scratch and buy a Macintosh with a laser printer you're going to have to shell out around \$7,500, including software. That's a pittance for most businesses.

You know, even though I've set up a \$500,000 state-of-the-art typesetting system for Wayne Green Enterprises, we've added a Macintosh desktop publishing system. It doesn't do everything the big system does, naturally, but it sure takes the load off for smaller jobs.

For instance, I've been writing a Green Congressional Technology Newsletter. I write it on my Model 100 laptop computer, which I use anywhere I happen to be. I dump my copy to a disk which is then transferred to the Mac. It's then printed out on a laser printer and the finished pages are sent out to be printed.

In this way I'm able to send a newsletter to Congress quickly and inexpensively, helping them cope with the impact of technology on their legislative decisions. They need a good information source on amateur radio, CB, compact discs, DAT, synthesized sampling, digital communications, cellular radio and so on.

The Mac also has speeded up and cut production costs on Music Retailing, a publication we send to some 10,000 record retailers. I write my usual long editorial, the editor adds information sent in by retailers, plus information from record companies and the

industry. The aim is to help boost CD sales and to provide an advertising medium for record companies to reach music retailers.

My wife Sherry has been learning how to use the Macintosh. She bought a complete desktop publishing system and uses it to put out a newsletter/catalog for her sixty how-to-dance videos.

The how-to video market is largely a mail order business since so few video stores have enough demand in their small sales area to stock anything more than best-selling movies. The few video mail order catalog firms are listing her videos. The biggest, S.I. Video, says hers are their best-selling videos!

So, as you can see, I'm surrounded by desktop publishing these days-at work we're cranking out newsletters without bogging down our main typsetting system (which is kept quite busy with 73, CD Review and The CD Guide.

Sure, there are some businesses where a newsletter or catalog wouldn't be helpful, but not many. Just in the last two years the technology has progressed to where it's practical to put together newsletters in the office or at home. Any real entrepreneur should be able to make a desktop publishing system pay for itself many times over doing newsletters and catalogs for local businesses as a part-time home business.

What real estate business couldn't use a monthly listing catalog? Retailers need catalogs as a way to move close-outs and keep from building up dead inventory. They also want to remind customers to come in and see what's new-no store traffic, no business. And what a great way to make sure prospective customers understand the benefits and features of new products?

How about getting some local restaurants to use daily printed menus which customers can take home as souvenirs to remind them to come back?

Look at the incredible success of catalogs such as JS&A, DAK and so on, catalogs where a full page or two are devoted to explaining the details of a product. That beats the heck out of a simple product listing.

I'm always astounded at how much of a sales pitch many ham manufacturers have for their products when I get an opportunity to talk with them in person-like at Dayton. Many have a whole raft of reasons why I should buy the product-reasons which I'd never guess from their magazine ads and brochures. If they could produce some extensive sales information to send to reader's service requests I'm sure they could double or triple sales.

### Ham Clubs

Ham clubs can easily double meeting attendance with a newsletter. To get members to meetings you have to have a program which sounds like fun-some food-and then make sure they plan for the meeting way ahead of time. If the meeting is fun you'll have a good chance of getting 'em back the next time.

Now, how do you make meetings fun? Well, that calls for a book-length editorial. It means not only providing good entertainment, but recognition for each person-plus plenty of opportunities to mix and talk with other local hams.

It means getting DXers to bring in and show their prize QSL cards. It means getting packeteers to bring in their printouts of interesting contacts. It means getting the builders to bring in their latest gadget for a show and tell. It means club activities such as fox hunts, Field Day, VHF contests. It means getting all this news and excitement into newsletters.

Sometimes I think you'll get fed up with me exhorting you to go into business for yourself. Then I get a letter from a reader saying my editorials got to him and he's done it successfullyand thanks. A recent letter from a handicapped ham said my editorials got him over being sorry for himself and got him going. He set up a computer and is doing well as an independent programmer-working at home. I'm not going to shut up until every one of you is making more money than you really need. It's out there if you have the guts to go for it. You don't even have to be able to walk, talk, or even see.

Look, when microcomputers first came along I wrote in 73 and said hey, here's a new industry starting, why not take advantage of it? Like ham radio, it was a technical business, perfectly geared to hams. Hundreds of hams did go into computers-with hardware, software, retailing-and many who got there early got rich.

Then came the compact disc. I wrote again explaining the opportunities open in this brand new industry. Though the microcomputer industry grew 235% a year for eight years, the compact disc industry has been growing even faster.

Desktop publishing has been growing like stink, but you haven't seen anything yet. Since most of you have computers it isn't like you have to start from square one to learn. Of course if you'd prefer to wait for me to spot another new high tech industry starting up, all okay. Why get rich today when you can do it tomorrow and spend today watching TV, drinking beer and taking it easy. Right? Then you'll start whining because I'm charging \$20 a year for 73.

Speaking of \$20 for 73-you know, that's about the price of a good dinner out these days. And that's about what 73 cost for a subscription back 29 years ago when I started it! In 1962, when I moved to New Hampshire, a dinner at the "88" restaurant in Manchester ran about \$3-and that was by far the finest restaurant in the state. Most things have gone up at least ten times in the last 28 years, so stop griping.

How many needs can you think of for newsletters? One purely personal application for me is for a quarterly Drum Newsletter. The USS Drum (SS-228) is on permanent display in Mobile, so

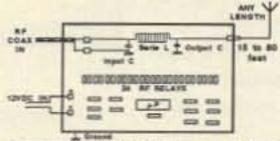


# AT LAST!

AN ANTENNA COUPLER THAT WILL LOAD THE PROVERBIAL

### 'WET STRING"\*

And, the Smartuner (tm) is fully automatic. It requires nothing more than RF from your rig and 12 VDC from the intelligent switch CPU. When it "sees" a new frequency it takes 2-3 seconds to find a low SWR for your transmitter. How? During this time, it switches 64 input and 32 output capacitors plus 256 inductance combinations in a pi-network. That's over a half-million different ways to ensure a perfect match for your ham rig. Even more important, it remembers the frequency and the tuning values. The next time you transmit on this band, the Smartuner re-selects these values in less than 10 ms.



Still skeptical? Write Gordon West, WB6NOA, for his "Best Coupler Ever Tested" review of the SGC Model SG-230 Smartuner. Or, better yet, send \$10 (refundable with purchase) for a copy of the instruction manual.

\*salt water please!

Special Ham Price: \$525.00



Write Gordon West, WB6NOA, for his "Best Coupler Ever Tested" Reviews of the SG-230 Coupler and the name of your nearest dealer.

SGC Inc. SGC Building,13737 S.E. 26th St. Bellevue, WA. 98005 USA P.O.Box 3526, 98009. Telex: 328834.Fax: 206-746-6384 Tel: (206) 746-6310

**CIRCLE 387 ON READER SERVICE CARD** 






Fax: (818) 888-5112 Telex: 697-4899

that's where my old WWII submariner crewmates gather for a yearly reunion. The *Drum Newsletter*, which I've been publishing for quite a few years, helps keep the group together and bring 'em back for reunions.

Sherry's been editing and publishing a Mensa SIG (Special Interest Group) Newsletter, which her Mac makes easy. Are you a member of a club or group which doesn't have a newsletter? Perhaps there's an opportunity to have fun and be of some value to others. If I weren't a bit too busy, I'd start a retired racing greyhounds newsletter to help find homes for the thousands of dogs which are no longer of value for racing, but which make incredibly wonderful pets. I hate to think of these beautiful, loving and intelligent dogs being killed once their racing days are over.

If the cost of a desktop publishing system is a bit steep for you, you might check around and see if there are some systems available for rental on an hourly basis. We have one in Peterborough, so it isn't like this is exactly a rarity. This is probably an el cheapo



### **QSL OF THE MONTH**

To enter your QSL, mail it in an envelope to 73, WGE Center, Forest Road, Hancock, NH 03449. Attn: QSL of the Month. Winners receive a one-year subscription (or extension) to 73. Entries not in envelopes cannot be accepted.

way to get training on the system—saving you some sleepless (but exciting) nights.

Look at it this way...I know you've been reading about the ICOM 781 and licking your chops. But, not having followed Uncle Wayne's advice, you don't have a lousy extra \$7,000 burning a hole in your pocket. So get off the stick—shape up—get a move on—stop whining and making excuses. Hey, they even have spelling checkers for your computer these days, so not knowing how to spell is no longer an excuse.

Not that spelling (or grammar) has ever stopped anyone with gumption. Two of my long-time 73 columnists were so terrible at spelling and grammar that we routinely used their raw copy as tests of editorial skill. If someone could make their stuff readable we'd hire 'em. An interesting note—both chaps now publish successful ham newsletters.

I'd like to see specialty newsletters for every ham interest: fox hunting, RT-TY, SSTV, packet, moonbounce, satellite, weather, traffic and so on. You start 'em up and I'll help you build a national readership. No, they don't have to be non-profit—charge for 'em and make it worth your while. Keep your eye on that 781, right? That way you can do well by doing good—like the missionaries did in Hawaii. 73

### 73 International

Continued from page 74



### SOUTH AFRICA

Peter Strauss ZS6ET
PO Box 35461
Northcliff 2115
South Africa

### **Amateur Radio Statistics**

The total number of Amateur Radio Licenses issued by the South African license authority has declined from 5163 in 1988 to 4691 in 1989. This is a decrease of 9.1%. The holders of ZR and ZS licenses have declined by 1.0% but the number of listener members has increased by 111%, from 342 to 722 members.

The 111% increase of listeners

at various levels to encourage young people to join the amateur service and guarantee growth for the 1990s.

The Amateur Radio licensees are now being sorted into their respective ZS and ZR groups for the purpose of IARU statistics. 3328 Amateurs hold the CEPT class I compatible ZS license. 1363 Amateurs hold the CEPT class II compatible ZR license.

The number of repeater licenses has increased from 87 to 94, a reasonable 8%. Digital repeaters (digipeaters) increased from 14 to 21, an outstanding 50% and an indication of the interest that the Packet mode commands.

### South African Radio Amateurs to Build Satellites

At the 10th Anniversary SA Amsat Satellite Communications Conference held in Johannesburg on 12 August, 1989, the President of the Association, Hans van de Groenendaal, announced that South African Radio Amateurs will build two satellites over the next three to five years.

The first project, is the development, design and construction of a communications module for the international Amsat Phase 3D satellite, which will be launched in 1992 in an elliptical orbit. This satellite is being designed to bring Amateur Radio satellite activity within the grasp of enthusiasts who own the minimum of equipment. It will include several educational experiments.

The second project, running in parallel with the international participation, is the development, design and construction of a microsat, a 30cm satellite, which will be launched in a low earth orbit 700–800 km high. This satellite will be self-contained and

totally of South African origin.

The purpose of the SA Amsat microsat will be to provide digital store and forward communications, linking many Amateur Radio bulletin board systems around the country. "We are also planning to include a voice transponder and several educational experiments," Van de Groenendaal said. "The community will also benefit from this project, as the new satellite will enhance the Radio Amateur's ability to provide communications during floods and other natural disasters when official channels may fail."

The SA Amsat space programme will provide exciting opportunities for South African Radio Amateurs and students at technikons and universities to experiment with new technologies and develop their skills in Electronics and Computer Science. 73

### MFJ 941D

continued from page 37

### Performance

Electrically, the tuning circuit is a "T-match" system, using two variable capacitors in series with a tapped inductor shunted to ground. One would expect this circuit to exhibit a moderately high Q, similar to a "T section" filter. And it does, as the optimum settings for a given match are quite narrow—that is, one setting of the inductor is usually best. Where the mismatch is more severe, the settings on the 941D become critical. Conversely, when presented with impedances in the 75 to  $100\Omega$  range, the tuning is quite broad.

So far, I've been able to match up random 500–600Ω longwire antennas, using a good

ground connection as a counterpoise. The settings are very sharp, but stable and repeatable...very important when contesting and jumping around between bands. And there's been no evidence of the balun core saturating at this power level. The 941D's power and SWR meter agree quite closely with a Bird 43 Thruline on all bands from 160 through 10 meters. A toroidal coupler is used, as sensitivity of wattmeters is quite low in the HF range. SWR is calculated by setting the front panel control for a full meter deflection, then switching to REF.

Using the 941D, I'm able to set up the A3 on 40 meters to operate under 2:1 from 7.200 to 7.300, or from the low end of the band up through 7.125, just by changing the inductor

setting. Fifteen meters is similarly covered with one setting, resulting in under 2:1 performance across most of the band. In either case, you can get the A3's original settings by switching either coax line to DIRECT on the front panel, so rapid QSYing is a breeze.

For 160 and 80 meter operation, I'll use an end-fed 250' longwire, connecting a balun at the feedpoint to eliminate RF burns in the shack. By attaching the counterpoise outside and transforming down to open wire line, the internal 4:1 balun will be matching  $150-200\Omega$  to  $50\Omega$  unbalanced, and it should tune fairly smoothly. Pretty versatile!

Pete Putman KT2B, former "Above and Beyond" columnist, has written many reviews for 73. You can reach him at 3353 Fieldstone Dr., Doylestown PA 18901.

of this magnitude or greater, and on October 17 this attention to detail paid off. Condor withstood the test and went on to handle a traffic load that would boggle the mind of anyone listening in.

There is no way to establish the message count handled by those using Condor, but it has to be in the thousands. Unfortunately, the Condor Connection is slated for oblivion. The FCC recently reallocated the spectrum between 220–222 MHz to Land Mobile Services.

### What About the Next Time?

In the crowded amateur bands of California, there is no place left to relocate the Condor Connection. As vital as it is, there appears to be no way to convince repeater owners of 2 meters, 220 MHz and 450 MHz to vacate channels for Condor.

As I am writing this only hours since the emergency began, information pertaining to amateur radio involvement is still scarce. Some of it, regarding organized malicious interference, is dismaying. I enjoy writing about the triumphs of those in our hobby/service who, like Al Romeo N6OJO, Frank Collins N6TAF, Lew Jenkin N6VV, Mark Gilmore WB6RHQ, and countless others whose names we may never know, are providing the kind of community support indicative of what we hams are supposed to be.

The San Francisco quake brought many hams closer then ever before. It proved the importance of the new digital modes and their ability to handle volumes of traffic quickly and effectively. It has also opened up a new dialogue between the analog and digital worlds that will definitely lead to more interaction and cooperation between the two.

### **CBers Not to Blame**

But the quake also pointed out that we have among our ranks psychotics holding amateur radio operator licenses. We cannot excuse the organized jamming of the emergency communications. We can't blame it on "CBers with stolen rigs." Hams did it. People who studied for their licenses. Who took a test of Morse Code and amateur radio theory. Human beings who probably shelled out several thousand dollars to set up a ham station, and what for? To destroy!

In the late 1970s and early 1980s, California had a master legal tactician who devoted himself to putting the sickies off the air. He was able to reduce the amount of malicious interference to almost zero. The Dayton Amateur Radio Association recognized his work and awarded him its Specific Achievement Award. His solving the jamming problem also almost cost him his life when he suffered a massive heart attack as a result. Joe Merdler N6AHU, where are you when we need you! 73

You can reach Bill Pasternak WA6ITF at 28197 Robin Ave., Saugus CA 91450 or on MCI, Westradio 324-1437.

## FRANKLIN-BELLE PUBLISHERS The Antenna People Present:

### MAGAZINES

eantenneX—A monthly magazine all about antennas. Read in 40+ countries. 1 year.....\$15.97

### ·BOOKS ·

- Rules of the Antenna Game
   By Ted Hart, W5QJR.....\$9.95
- Small High Efficiency Antennas
   By Ted Hart, W5QJR.....\$19.95
- Electronics for the Radio Amateur
   By James G. Lee, W6VAT......\$19.95

### ●SOFTWARE (IBM) ●

- Transmitting Loop Antenna......\$17.75
- Transmission Line Antenna......\$17.75
- Antenna Utilities-Series 1......\$27.75
   Noise Analysis Program.....\$9.75
- Capacitor Design Program.....\$9.75

### •OTHER•

•Wiperless Capacitor Plans...... \$4.95

TO ORDER—Send Check or MO plus \$1.50 S&H per item (except magazine) Texas residents add 7.5% sales tax, TO: FRANKLIN-BELLE PUBLISHERS

> 4639 Corona, Suite 12 Corpus Christi, TX 78411 (512) 852-0446

> > CIRCLE 82 ON READER SERVICE CARD

### \* OMAR ELECTRONICS \*

FOR ALL YOUR AMATEUR NEEDS
SPECIAL PRICES on all

MFJ PRODUCTS \* A.R.R.L. PUBLICATIONS and other Ham Radio equipment!

404-760-8846

OMAR ELECTRONICS • Omar Pupo WA8FON 3650 HWY 138 NE Suite C • Loganville, Ga 30249

### HI-PERFORMANCE DIPOLES-

	A TOWARD	
ht, of ce stoping d	that work! Custom assembled to your center freq. ea. nter and each end hang as inverted "V" horizontal ipole commercial quality stainless hardware legal po- iency design. Personal check, MO	vert dipole,
MPD-5* MPD-2 HPD-3* SSD-6* SSD-5* SSD-4*	80-40-20-15-10M max performance dipole 87' long 80-40M max performance dipole, 85' long \$62 160-80-40M hi-performance dipole 113' long 160-80-40-20-15-10M space saver dipole 71' long 80-40-20-15-10M space-saver dipole specify L. 42' \$105 80-40-20-15M space-saver dipole specify L. 45' \$93 with wide-matching-range tuner.	\$105ppd 95' \$66 ppd \$79 ppd \$125 ppd 52' \$108 ppd 60' \$ 96 ppd
	catalogue of 30 dipoles, slopers, and space-saving, unic	que antennas
708-39	4-3414 BOX 393 MT. PROSPECT, IL 60056	

CIRCLE 38 ON READER SERVICE CARD

CALL 913-381-5900

FAX 913-648-3020

# Silent Solar Power

The S319.95 Bullet-Tested QRV Solar Power Supply keeps your repeater on the air 'round the clock or powers your 100w HF station 60 hrs a month. Control circuit speeds charge, protects gel cells & sc./:d batteries. Fully assembled. QRV, portable. Easily expanded.

Add \$10 \$&H Into \$1 Antennas West

(801)373-8425 Box 50062 Provo UT 84605

CIRCLE 236 ON READER SERVICE CARD

# **CB-TO-10 METERS**

We specialize in CB radio modification plans and hardware. Frequency and FM conversion kits, repair books, plans, high-performance accessories. Thousands of satisfied customer since 1976! Catalog \$2.

CBC INTERNATIONAL LOU FRANKLIN/K6NH - Owner P.O. BOX 31500X, PHOENIX, AZ 85046

### ASSOCIATED RADIO

8012 CONSER BOX 4327 OVERLAND PARK, KANSAS 66204

# BUY—SELL—TRADE All brands new and reconditioned.

A HAMFEST

WE'LL BUY
YOUR
EXTRA RIG
STATIONS ESTATES ETC.



Send \$3.00 for our current catalog and wholesale sheet.

### 1990 CALL DIRECTORY

(On Microfiche)

All three — \$25

Shipping per order \$3
BUCKMASTER PUBLISHING

Mineral, Virginia 23117 \_703: 894-5777 800: 282-5628

CIRCLE 7 ON READER SERVICE CARD



### Hams Around the World

**Bob Winn W5KNE** %QRZ DX PO Box 832205 Richardson TX 75083

### **DX Countries**

There is no doubt that the DX Century Club Award (DXCC) sponsored by the ARRL is the most popular DX award in existence today. Most DX country awards are based on the ARRL DXCC Countries List. As I write this article, the number of DXCC countries is 321, but only a few days ago the ARRL's DX Advisory Committee (DXAC) recommended that two new countries be added to the list: Banaba Island and Conway Reef.

In late 1989, the DXAC considered many applications for separate country status, but they recommended only Banaba Island and Conway Reef. Applications they didn't recommend: Frederick Reef, Austral Islands, and the Marquesas, Tatoosh, and Guemes Islands.

The DXCC Countries List Criteria, like the law, is open to interpretation, and our interpretation doesn't always agree with that of the DXAC. But the name of the DXing game is countries, and no one says DXers can't search for new ones. The decision to make Rotuma, Banaba Island and Conway Reef new DXCC countries were the result of research by DXers...like yourself.

### Countries Galore Revisited

Almost three decades ago, Bill Orr W6SAI identified several choice DX spots that might qualify for new country status for DXCC. His "Countries Galore in 1961" article in the January 1960 issue of CQ magazine is a classic. In several cases his crystal ball gazing proved true. Two of his suggested countries have become DXCC countries: the Sovereign Military Order of Malta and Hagian Oros (better known as Mt. Athos).

### Enclaves

Though many of Bill's "countries" don't qualify under the current DXCC Countries List Criteria, the potential is still there. Perhaps by following his lead we can discover a few new ones. Future changes to the DXCC Countries List Criteria, such as the recent adjustments that added Rotuma, Banaba Island and Conway Reef, may pave the way. Possibly the most fertile ground is in the area of enclaves.

An enclave is an island of land belonging to one country which is located inside another country. West Berlin and Walvis Bay are notable examples.

Study the DXCC Countries List Criteria. Point 3(a), which defines the 75-mile rule, very nicely prevents several enclaves from becoming DXCC countries. And Point 4, which defines ineligible areas, nails the lid shut on embassies, monuments, etc.

But times change and the Criteria may change; the 75-mile rule may become the 20-mile rule, or the 5-mile rule, or eliminated completely. Who knows? Let's look at several European enclaves that cannot quality for DXCC status under the current Criteria because of the 75-mile rule.

The enclave of Campione D'Italia is a part of Italy that is totally enclosed within the boundaries of Switzerland. This enclave is located just a few miles from the Italian border near Lugano, Switzerland-described as a glamorous casino which has been Italian since the 8th century.

The West German enclave of Busingen, near Schaffhausen, is also located within the borders of Switzerland.

Another unique part of Europe is the enclave of Baarle-Hertog, which belongs to Belgium, but is located within the borders of Holland, just 9 miles from Turnhout, Belgium. With Baarle-Nassau it forms the town of Baarle, Holland.

The intriguing thing about Baarle-Hertog is . . . it is not just a single enclave in the normal sense, but rather more than thirty tiny enclaves, some enclosing areas of land that belong to Holland-enclaves within enclaves. No clear line divides the two communities; they are intermixed. In 1984 a group of Dutch operators operated ON8SB/A from Baarle-Hertog.

The enclave of Llivia is a part of Spain completely landlocked inside France, just a short distance from Andorra.

DXing is fun, but creating a NEW DXCC country can be fun, too! 73

Continued from page 38 quickly, the transistor turns on

and pulls in the relay. This switches the antenna over to the trans-

mitter.

A second set of relay contacts mutes the receiver. When the key is opened, the capacitor starts to discharge. The amount of time required to do this is dependent on the setting of R2. The more resistance, the slower the delay. Resistor R3 limits the current to the transistor switch.

### **Testing and Troubleshooting**

Very little can go wrong. Check over your work and apply 12 volts to the relay control line. The relay should pull in. Remove the 12 volts from the control line and the relay should stay in for a second or two, depending on the setting of limits. Of course, you must have 12 volts applied to the relay coil all the time. The only trouble you might get into is a leaky junk box transistor. I pulled my hair out for an hour or two wondering why my version for the 30 meter transmitter did not release the relay. Leaky junk box 2N2222 was the culprit.

Now when you key the transmitter, you switch antennas and mute the receiver. Of course, with the receiver muted, you can't hear the signal. I added a small sidetone oscillator to the transmitter. The circuit is a bit different from what most QRP operators have seen in the past. I wanted to have a good sounding sidetone, without spending a lot of time and money. What you see here is a tried and true circuit. I added it to enhance the performance of the 30 meter transmitter.

### Sidetone Generator and Fine Points

Figure 4 shows the details of the sidetone generator. Note the LM386. This is a very common low power audio amplifier chip. The sidetone is generated and fed into the chip. This may seem like overkill, but we have a very good start for the audio part of a direct conversion receiver. All we really have to do is add the mixer and a filter or two. You can press a second 2N2222 into service as a low level preamplifier. (We could get better results with a low noise transistor, but we'll hold that one for a different month.)

Due to the high gain of the LM386, keep all leads as short as practical. The 470 mF capacitor on the supply line must be as close to the amplifier as possible. Do not leave this capacitor out of the circuit.

You can increase or decrease the gain of the LM386 by changing the value of R1. To increase the gain, decrease the value of R1. But beware! Instability will raise its ugly head if you raise the gain too much.

The sidetone is generated byguess what?-a 555 timer chip. I've used these before and have always had good luck with them. They always work. I've added some extra capacitors to make up a simple filter to roll off some of the square waves from the output of the chip. This makes for a much nicer sounding tone. As always, you can pick the capacitor values to suit your own needs and tastes. Adjust the sidetone level via the 1kΩ trimmer.

### Refinements

I originally wanted to keep the sidetone oscillator running all the time and key the output to the amplifier. This worked, somewhat. Given the amount of gain in the audio chain, the signals blanked because the sidetone bled through to the audio. I decided to key the Vcc to the 555, using another PNP switching transistor. As a second thought, I added a small red LED, mounted to the panel, to the switched side of the transistor. This LED flashes code as you key the transmitter.

You can change the frequency of the sidetone by changing the 100kΩ resistor and/or the 0.01 capacitor connected to pins 2 and 6.

Again, check your wiring for errors. Build the amplifier first. Apply voltage and touch the input of the chip, pin 3, with your finger. You should hear a loud buzz from the speaker. Set the level control to about halfway. After you complete the sidetone generator, ground the key line of the tone generator; you should hear the sidetone coming from the speaker. That's about all there is to it. Connect both key lines together, sidetone and transmitter. Ground the key line, the relay will close, and the sidetone will emit from the speaker. Just like the big rigs!

### Stay Tuned

A lot is going on this new year. Look for some QRP mods for ICOM radios coming next month.

When the earthquake hit San Francisco late last year, many hams were on the air even though the grid power was knocked out. Next time someone pokes fun at your QRP rig, tell'em that low power is always better than no power. 78

### FREE REPLACEMENT

# PERSONALIZED MUGS Call Sign AND Name

Professionally Done
FREE Replacement For 1 year if broken!



GREAT FOR GIFTS & CLUB AWARDS

Large Stoneware Coffee Mugs \$8.95 ea. 2 for \$16.95 Heavy 15oz Glass Beer Mugs \$10.95 ea. 2 for \$19.95 Quality 10oz Glass Coffee Cups \$7.95 ea. 2 for \$14.95

Add \$2.50 Shipping and handling per mug.

AZ Residents add 5% Sales Tax

Make Checks or Money Orders payable to:

D & S Sales Phone # (602) 286–1236

P.O. Box 17012 / Munds Park, AZ 86017

# HUGE SHORTWAVE CATALOG

- ➤ Communications Receivers

  Japan Radio, Kenwood,

  Icom and Yaesu.
- ➤ Portable Receivers

  Grundig, Sangean, Magnavox,
  Sony and Panasonic.
- > Antennas & Headphones
- ➤ Tuners, Preamps and Filters
- ➤ VHF-UHF Receivers
- ➤ Radioteletype Equipment
- ➤ Facsimile Equipment
- ➤ Books & Accessories

Send \$1 to

Universal Radio 1280 Aida Drive Dept. 73 Reynoldsburg, OH 43068

CIRCLE 103 ON READER SERVICE CARD



ME HAVE EXPANDED AND NOW STOCK MANY NEW PRODUCTS. WE CARRY:

AEA, ALINCO, AMECO, AMP SUPPLY, APHA DELTA, ANTECO, ARRL, B&B INSTRUMENTS, BARKER & WILLIAMSON, BENCHER, BOMAR, BUTTERNUT, BEE, CUSHCRAFT, COMMUNICATION SPECIALISTS, CRB RESEARCH, DAIWA, DIAMOND, HENRY, HUSTLER, HAM RADIO, INTL. CRYSTAL, INTL. WIRING & CABLE, KANTRONICS, KACHINA, KENPRO, KDK, KLMIMIRAGE, LUNAR, LARSON, MOBILE MARK, MFJ, NEUTECH, NCG, NYE, PERIPHEX, QST, RF INDUSTRIES, RADIO PUBLICATIONS, RADIO AM. CALLBOOK, SAMSON, SPI-RO, SMILEY ANTENNA, SANTEC, SYN. TEXTILES, 73 MAG, STANDARD, TAD, TEN-TEC, VALOR, VECTOR, GORDON WEST, WELZ, YAESU, AND ICOM. (713) 879–7764 In house service available. Telex 166872 MCON UT Just write, or give us a call! FAX (713) 879–9341

CIRCLE 187 ON READER SERVICE CARD

# For the Latest in Repeater Technology Go with the Leader—

# SPECTRUM



**Basic SCR77** 

We've got the greatest design/performance "Know-how"—15 years in the business—with constant improvements in our Repeaters & Link Units!

For that new Machine—Spectrum makes 2 lines of Repeaters—the world famous Deluxe SCR1000A-VHF or SCR4000-UHF, and the basic low cost line of SCR77s.

The SCR77 Repeaters maintain the quality of design, components and construction which have made Spectrum gear famous throughout the world for years. However, all of the "bells & whistles" have been eliminated—at a large cost savings to you! The SCR77 is a real "work-horse" basic machine designed for those who want excellent, super-reliable performance year after year—but no frills!

Of course, if you do want a Full Featured/Super Deluxe Repeater with Full panel metering and controls, and a complete list of 'built-in' options, then you want our SCR1000A or SCR4000.

All available with Autopatch/Reverse Patch/Landline Control; TouchTone Control of various repeater functions; 'PL'; "Emergency Pwr./ID; High/Low TX Power; Tone & Timer Units; Sharp RX Filters; Power Amps, etc.

2M 220 MHz
440 MHz

SCR-1000A 2M or 220
REPEATER W/150 WT. 2M Amp
& 30A POWER SUPPLY.
(All items available separately)

Shown in optional cabinet.

Call or write today for details and prices! Get your order in A.S.A.P.! Sold Factory Direct or through Export Sales Reps. only. Complete Line of VHF/UHF Rcvr. & Xmtr. Link Boards & Assemblies also available. Plus ID, COR, DTMF Control BDS., Antennas, Duplexers, Cabinets, etc. Inquire.



SPECTRUM COMMUNICATIONS CORP.


1055 W. Germantown Pk, S10 • Norristown, PA 19403 • (215) 631-1710 • TELEX: 846-211

FAX: (215) 631-5017

CIRCLE 51 ON READER SERVICE CARD

# Uncle Wayne's Bookshelf

Aw right, a'ready! NOW, the popular electronics and amateur radio books you've been hounding poor old Uncle Wayne for are here! Now you can build up your hamshack library with these soft-cover favorites...



### 01P22 . The Packet Radio Handbook

by Jonathan L. Mayo KR3T .... an excellent piece of work. Well worth reading for both the experienced and the new packateer ... the definitive guide to amateur packet operation."

-Gwyn Reedy W1BEL

Only \$14.50

### 03C09 • Shortwave Clandestine Confidential

by Gerry L. Dexter Fascinating reading-new book covers all clandestine broadcasting, country by country-tells frequencies, other unpublished information-spy-insurgents-freedom fighters-rebel-anarchist radiosecret radio-covers all. Current publication. 84 pages.



### 01B65 . The Beginner's Handbook of Amateur Radio-2nd Editon

by Clay Laster Combines theory and practice in an easy-to-understand format, and provides information for choosing and installing radio receivers and transmitters, antennas, transmission lines, and test equipment. 400 pages, 291 illustrations. \$16.50

### Lanze Code Programs—(Available on 51/4" disk.)

Inexpensive complete study guide code programs for both the C64/128 Commodores and the IBM compatibles. Programs include updated FCC questions, multiple choice answers, formulas, schematic symbols, diagrams, and simulated (VE) sample test

IBM	Commodore	
Part #	Part #	Price
IBM01	COM01	\$14.95
IBM02	COM02	\$14.95
IBM03	COM03	\$14.95
IBM04	COM04	\$19.95
IBM05	COM05	\$19.95
	IBM01 IBM02 IBM03 IBM04	Part # Part #  IBM01 COM01  IBM02 COM02  IBM03 COM03  IBM04 COM04

10M012 • Map Library

by Radio Amateur Callbook Inc.

Includes: 1 Prefix Map of the World 4-color 40" x 28"

1 Map of North America 4-color 30" x 35"

1 Great Circle Chart of the World 4-color 30" x 35"

1 World Atlas 4-color 20 pages \$12.00

# ARRL BOOKS

### AR2200 • Antenna Impedance Matching

by Wilfred N. Caron For the advanced amateur, antenna design engineer, and technician. This is probably the most comprehensive book ever written on the use of Smith Charts in solving impedance matching problems.

\$15.00

### AR2472 • Tune in the World with Ham Radio Kit (8th ed)

Brand New Edition. Easier to read. revised text covers the question pools on Novice exams given on November 1, 1989 and later. Codeteaching and code-practice cassettes are included in the kit.

\$19.00 AR2464 • Tune in the World Book only. \$14.00

### AR2197 • Data Book

This handy reference is a valuable aid to the RF deisign engineer, technician, radio amateur, and experimenter. Commonly used tables, charts, and those hard-to-remember formulas. \$12.00

### ARA341 • Interference Handbook

This 250-page book is written from an RFI sleuth's perspective and is a diary of his experience in solving interference problems. \$12.00

### AR1670 • ARRL 1990 Handbook (67th ed.)

Contains over 1200 pages and over 2100 tables, figures, and charts. Added to this edition are new antenna projects including three highperformance Yagis for 144, 220, and 432 MHz designed by Steve Powlishen, K1FO \$23.00

### AR0402 . Solid State Design

Solid State Design is chock full of good, basic information-circuit designs and their applications, and descriptions of receivers, transmitters, power supplies, and test \$12.00 equipment.

### AR2065 • ARRL Antenna Book

The ARRL Antenna Book represents the best and most highly regarded information on antenna fundamentals, transmission lines, design, and construction of wire antennas. \$18.00

### AR1086 . ARRL Operating Manual

The ARRL Operating Manual is packed with information on how to make the best use of your station, including: interfacing home computers, OSCAR, VHF-UHF, contesting. \$15.00

AR1250 • Log Book— Spiral

\$2.50

### 16S42 . Shortwave Propagation Handbook

and Ted Cohen N4XX New revised edition. Contains upto-the minute information and charts, and guides you through producing your own propagation data. \$9.95 154 pages, paperback.

by George Jacobs W3ASK

### 01P044 • 44 Power Supplies for Your Electronic Project by Robert J. Traister and

Jonathan L. Mayo Written at the basic level, perfect for the beginner. The reader is given enough electronic theory to understand the concepts explained throughout the book. \$15.95

### 10W020 . N6RJ Original 2nd

by Jim Rafferty N6RJ A new edition in an easy-to-use "wheel" format. Simply dial the prefix and instantly have available Beam headings, Continent identifications, Zone idenfication, Postal rates, and more.

### 16PB6 . Packet User's Notebook

by Buck Rogers K4ABT Over 90 diagrams show tried and true connections for popular TNCs, transceivers, and computers. A genuine nuts-and bolts howto-do manual. Brand new! \$9.95

### AR226 . Operating An Amateur Radio Station

This booklet is designed to answer the basic questions the beginner may have. Equipment, antennas, and procedures are covered. \$1.00

### AR2286 • First Steps in

Radio by Doug DeMaw W1FB Series of QST articles. You will find basic explanations of circuit components: See these components assembled into practical circuits and see how the circuits make up your radio gear. \$5.00

### AR0471 • Transmission **Line Transformers**

by Dr. Jerry Sevick This book covers types of windings, core materials, fractional-ratio windings, efficiences, multiwinding and serial transformers, baluns, limitations at high impedance levels and test equip-\$10.00 ment.

### AR0194 • Antenna Compendium

Materials on verticals, quads, loops, Yagis, reduced size antennas, baluns, Smith Charts, Antenna polarization, and other interesting subjects. \$10.00

### AR0488 • W1FB's Antenna Notebook

by Doug DeMaw WIFB Tells how to get the best performance out of unobtrusive wire antennas and verticals and how to build tuner and SWR bridges.

### AR0348 • QRP Notebook

by Doug DeMaw W1FB Presents construction projects for the QRP operator, from a simple 1 watt crystal-controlled transmitter to more complex transceiver designs. \$5.00

### 09D22 • The World Ham Net

Directory by Mike Witkowski New-second edition now over 600 net listings. This book introduces the special interest ham radio networks and shows you when and where you can tune them in. \$9.50

### 01D29 . The Illustrated Dictionary of Electronics (4th Ed. 1988)

by Rufus P. Turner and Stan Gibilisco Over 450 detailed drawings and diagrams. Over 27,000 terms are addressed in 650 pages. Provides clear, brief, and easy-to-understand definitions. An excellent dictionary for the hobbyist or profes-

### 15A002 • Scanner and Shortwave Answer Book by Bob Grove

sional.

Whether you have difficulty calculating world time zones or are trying to figure out kilohertz, megahertz, and meter band, this book will provide the answers. \$13.95

### 10F090 • 1990 International Callbook

Lists 500,000 licensed radio amateurs in the countries outside North America. Covers South America, Europe, Africa, Asia, and the Pacific area (exclusive of Hawaii and the U.S. possessions). \$30.00

### ARRL License Manual

Beginning with Tune in the World with Ham Radio for the Novice and progressing through the critically acclaimed ARRL License Manual series for the Technician through Extra Class; you will find passing each exam element a snap! There are accurate text explanations of the material covered along with FCC question pools and answer

### AR2375 • Technician Class License Manual \$6.00

AR2383 . General Class License Manual \$6.00 AR0166 • Advanced Class License Manual \$5.00 AR2391 • Extra Class License Manual \$8.00

### AR0410 • Yagi Antenna Design

Ham Radio published a series of articles on Yagis. The material from these articles that is presented here was polished and expanded by Dr. Lawson. \$15.00

### AR2073 • Novice Antenna Notebook

Novices will learn, among other things, how antennas operate, and what governs their effectiveness for short- and long-distance communication. \$8.00

### AR0437 • ARRL Repeater Directory 1989-1990

This edition is 14% larger and includes over 475 beacons covering frequencies from 14 MHz to 24 GHz. You'll also find over 13,300 regular repeater listings and over 2200 digipeaters. \$5.00

### AR2083 . Complete DX'er by Bob Locker W9KN1

You'll learn how to hunt DX and how to obtain hard-to-get QSL cards. \$10.00

### 05A95 • Easy-up Antennas for Radio Listeners and

Hams by Edward M. Noll Like to learn how to construct lowcost, easy-to-erect antennas? Easyup Antennas will help you. \$16.50

### 01D40 • DX Power: Effective Techniques for Radio Amateurs

by Eugene B. Tilton K5RSG 256 pages, 10 illustrations: \$9.50

### 02C30 • The Commodore Ham's Companion

by Jim Grubbs K9E1 160 pages of useful information on selecting a Commodore computer for the ham shack, where to find specialized programs, the Commodore-packet connection, and more! \$9.50

### 05C25 . Basic AC Circuits by Stanley R. Fulton/ John Rawlins

A step by step approach for the beginning student, technician, or engineer. Covers concepts, terms, and mathematics required to understand AC circuit problems in an easy to read format. \$24.50

### 10D090 • 1990 North American Callbook

Lists over 500,000 licensed radio amateurs in all countries of North America. Gives calls, names, and address information. \$28.00

### AR0477 . Low Band DXing

This book shows you how to meet the challenges of the different forms of 160, 80, and 40 meter propagation with effective antennas, equipment, and operating strategies. \$10.00

### AR2030 . Your Gateway to Packet Radio

Filled with information for all amateurs, this book tells everything you need to know about this popular new mode: how to get started, equipment you need, and more.

\$10.00

### AR2456 \* FCC Rule Book (8th ed)

This New Edition is almost 50% fatter. The tutorial chapters in the front of the book are a major upgrade over the previous editons. A must for every active radio ama-

### AR2171 \* Hints and Kinks


You are sure to find the answer to that tricky problem that has been bothering you. Ideas for setting up your gear for comfortable and effi-\$5.00 cient operation.

### AR2103 • Satellite Anthology

You'll find the latest information on OSCARs 9 through 13 as well as the RS satellites. Information on the use of digital modes, tracking, antennas, RUDAK, microcomputer, and more!

### AR0046 • Satellite

Experimenters Handbook Under one cover is what the Amateur Radio Operator needs to know in order to communicate through OSCAR satellites. \$10.00



### 01C80 . Master Handbook of 1001 Circuits-Solid-State Edition

by Kendall Webster Sessions With this outstanding reference in hand, electronics hobbyists and professionals will never have to search for schematics again. Completely updated, the book is thoroughly indexed and all 1001 circuits are clearly illustrated. 420 \$19.50 soft cover

### 05H24 \* Radio Handbook, 23rd Edition

William I. Orr W6SAI This book is filled with 840 pages of everything you wanted to know about radio communication. You will get an indepth study of AC/DC fundamentals, SSB, antennas, amplifiers, power supplies, and more. \$29.50 hard cover only

### 03R01 . World Press Services Frequencies (RTTY)

by Thomas Harrington W80MV

A comprehensive manual covering Radioteletype news monitoringcontains all information-antenna receivers, terminal units, plus three extensive frequency lists. Covers 65 World Press Services broadcasting in English. "The Original Press Book." 84 pages.

\$8.50

### 05E03 • First Book of Modern Electronics Fun Projects

Edited by Art Salsber Looking for a way to have fun increase your technical expertise and save money-all at the same time? This unique compendium. chock-full of projects, will show you how. \$19.50

### 05C63 • Commodore 64 Troubleshooting & Repair Guide

by Robert C. Brenne. This book will guide you step by step through the complexities o making simple repairs to you Commodore 64. \$19.56

### 05C16 • C64/128 Programs for Amateur Radio &

Electronics by Joseph Car The electronics hobbyist, programmer, engineer, and technicia will enjoy the task-oriented pre grams for amateur radio and electronics in this book. \$14.5

### 35E00 • Solid-State Projects You Can Build

by Rudolf F. Graf/ George J. Whalen Have you searched for challenging nnovative projects, imaginatively designed and skillfully debugged to stimulate your own creative thinkng? If so, this book was written for \$10.50

3R02 • RTTY Today

by Dave Ingram K4TWJ The new and only up-to-date RT-TY book in existence. Covers all facets of RTTY-RTTY and Home Computers-most comprehensive RTTY guide ever published. Fully illustrated. A must for RTTY fans. 112 pages.\$8.50

MM54 • GGTE Morse Tutor Floppy disk for IBM PC, XT, AT. and compatibles. Learn the International Morse code or improve our capabilities. One diskette will ake you from beginner through exra class in easy self-paced lessons. Standard or Farnsworth mode. Code speeds from 1 to over 100 words per minute. \$19.50

12C30 • The Commodore Ham's Companion by Jim Grubbs K9E1

160 pages of useful information on selecting a Commodore computer or the ham shack, where to find specialized programs, the Comnodore-packet connection, and \$9.50

3M221 • US Military Communications (Part 1)

Deals with US Military communiation channels on shortwave. Covers frequencies, background on point to point frequencies for the Philippines, Japan and Korea, Indiin and Pacific Oceans, and more. \$12.95 102 pages.

3M222 • US Military

Communications (Part 2) Covers US Coastguard, NASA, CAP, FAA, Dept. of Energy, Federal Emergency Management Agency, Disaster Communicaions, FCC, Dept. of Justice. From 14 KC to 9073 KC. 79 pages.

\$12.95

)3M223 • US Military Communications (Part 3)

This part completes the vast overall requency list of US Military services, from 8993 KC to 27,944 KC. 78 pages. \$12.95 10A343 • All About Cubical Quad Antennas

by William Orr W6SAI/ Stuart Cowan W2LX

The "Classic" on Quad design, theory, construction, operation. New feed and matching systems. New data.

10A344 • The Radio Amateur Antenna Handbook

by William Orr W6SAL Stuart Cowan W2LX

Yagi beam theory, construction, operation. Wire beams. SWR curves. Matching systems. A 'must' for serious DXers. \$11.50

10A346 . Simple, Low-cost Wire Antennas for Radio Amateurs

> by William Orr W6SAI/ Stuart Cowan W2LX

All New! Low-cost, multi-band antennas; inexpensive beams. "Invisible" antennas for hams in 'tough' locations! New data.

\$11.50

10A342 • All About Verticle Antennas

by William Orr W6SAL Stuart Cowan W2LX

Effective, low-cost verticals 10-160 m. -DX, multiband; compact verticals for small spaces; grounding; test equipment; lightening.

\$10.50

10A347 • All About VHF Amateur Radio

by William Orr W6SAI DX propagation, VHF Yagi and Quad beams, repeaters and how they work, OSCAR satellites and how to use them. \$11.95

16A24 • Vertical Antenna Handbook, 2nd edition by Paul H. Lee N6PL

A classic. Reprinted with updates, including an addendum on antenna design for 160 meters. Also, feeding and matching, short verticals, ground effects, and more. 139 pages, paperback. \$9.95

09V11 . The Basic Guide to VHF/UHF Ham Radio

by Edward M. Noll This book provides a first rate introduction to life on the 2.6 and 1.25 meter bands as well as 23, 33, and 70 CM.

### Basic Electricity/ Electronics

by Robert R. Manville In this basic electricity/electronics series of textbooks, a modern programmed format is used to present the material in a logical and easyto-understand way.

05E01 . Vol. 1 introduces the student to the basic concepts of circuit fundamentals. \$11.50

05E02 • Vol. 2 (How AC/DC Circuits Work) This volume builds on the basics. It gives detailed information on series and parallel circuits; effects on inductance, capacitance, and transformer action. \$11.50

05E94 . Crash Course in Electronics Technology

by Louis E. Frenzel Jr. With a proven format of programmed instruction, this book teaches you the basics of electricity and electronics in a step-by-step. easy-to-understand fashion.

\$21.50

01B033 . Talk To The World: Getting Started In Amateur Radio by James P. Dux K3JD and Morton Keyser N3MK

Provides information and practical tips on obtaining a novice license. Authors take the mystery out of technical and procedural aspects of ham radio. \$14.95 05E51 • One Evening **Electronics Projects** 

by Calvin R. Graf and Richard S. Goss

16 projects that can be assembled in a simple home workshop, a voltage detector, solid-state telephone bell, a transistor audio amplifier, and 13 others. This is an easy to understand, enjoyable guide to completing basic electronics projectswith just one evening's work.

\$8.50

08W87 . Weather Satellite Handbook

by Dr. Ralph E. Taggart Dro. Taggart has written this book to serve both experienced amateur satellite enthusiast and the newcomer. Amateur weather satellite activity represents a unique blend of interests encompassing electronics, meterology, and astronau-\$16.95

05P67 . Mastering Packet Radio: The Hands-on Guide

by Dave Ingram K4TWJ Packet radio is the hottest, most rapidly expanding area of amateur communications. Written for the amateur enthusiast, mastering Packet Radio will put you on the cutting edge of this digital communications revolution. \$12.50

TRANSMITTER

01T01 • Transmitter **Hunting: Radio Direction Finding Simplified** 

by Joseph D. Moell KOOV and Thomas N. Curlee WB6UZZ 336 pages, 248 illusts. \$17,50

05E53 . ABC's of Electronics by Earl Jacob Waters

Learn the basics of electronics. A comprehensive, well illustrated look at the fundamentals of electronics and applications. \$12.50

05S19 . Shortwave Radio Listening with the Experts

by Gerry L. Dexter Do you sit for long hours in front of a radio receiver listening to faint sounds and noises? Then you're a SWLer or DXer, and you can probably use some help. \$22.50

15S003 • Communications Satellites (3rd Edtion)

by Larry Van Horn Includes chapters on channelization band plans, transponder identification, international satellites, and more. \$7.00 03S04 . The Hidden Signals on Satellite TV

by Thomas P. Harrington and Bob Cooper Jr.

New book shows and tells how to tune in the many thousands of Telephone, Data, Telex, Teletype, Facsimile Signals on most of the TV Satellites, covers equipment, hookups, where to tune. Only book covering these secret signals on the satellites, plus all subcarriers. 234 pages. \$19.50



06S57 . 1990 Passport to World Band Radio

by International Broadcasting

Services, Ltd.

You can have the world at your fingertips. You'll get the latest station and time grids, the 1990 Buyer's Guide and more. 384 \$14.50



How can the World's Best DX Map cost only \$4.00? Obviously, a serious blunder which you should take advantage of before we discover it. This is the only world map in black and white so you can color in the countries as you work them! Further, it has almost all of the official IARU 400 countries on it, which no other map at any price has.



"If a single book can shatter the stereotype of the stuffy scientist, this is the one." - Detroit Free Press

"... funny, brilliant, bawdy ... Readers will find Feynman enormously entertaining."

-The New Yorker

"Dick went through life noticing things which didn't quite fit into accepted dogma." -Never Sav Die, 73 Magazine Oct '89

### "Surely You're Joking, Mr. Feynman!"

by Richard P. Feynman

18G01 • Great book, great price!

Paperback. \$8.95

7	1	T	T	7	4	I		0
		11	H.	T	A	P	H	9
U	V	V						V

a non-problem. Herewith the world's easiest code course-tens of thousands of hams have gotten their licenses this amazing new shortcut way. It's failure-proof. Most people are able to whip through the Novice test after spending less than three hours each on Genesis and The Stickler. People who have given up on other code courses find this one does the job in a jiffy. Going after your General? It's about time. Use the Back Breaker and you'll be there before you know it. A week should do it. Warning, 20wpm code almost invariably appears to cause irreparable, irreversable, permanent brain damage. Uncle Wayne accepts no responsibility whatever for anything that happens to those who are foolish enough to use the Courageous 20wpm tape.

73T05 "Genesis" \$5.95 wpm-This is the beginning ape, taking you through the 26 letters, 10 numbers, and necs-sary punctuation, complete with practice every step of the way. The ease of learning gives confidence even to the faint of

3T13 "Back Breaker" \$5.95 13+ wpm—Code groups again, it a brisk 13+ wpm so you'll be eally at ease when you sit down n front of a steely-eyed voluneer examiner who starts sending you plain language code at only 13 per. You'll need this xtra margin to overcome the heer panic universal in most est situations. You've come his far, so don't get code shy

73T06 "The Stickler" \$5.95 6+ wpm-This is the practice tape for those who survived the 5 wpm tape, and it's also the tape for the Novice and Technician licenses. It is comprised of one solid hour of code. Characters are sent at 13 wpm and spaced at 5 wpm. Code groups are entirely random characters sent in groups of five-definitely not memorizable!

73T20 "Courageous" 20 + wpm-Congratulations! Okay, the challenge of code is what's gotten you is far, so don't quit now. Go the extra class license. We send the code faster than 20 per. It's like wearing lead weights on your feet when you run: You'll wonder why the examiner is sending so

slowly!

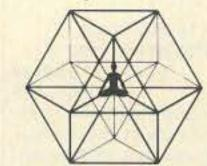
### Uncle Wayne's Bookshelf Order Form

You may order by mail, telephone, fax, or our Bulletin Board. All payments are to be in US funds. Allow 3 weeks for delivery.

Mail: 73 Magazine, Attn. Uncle Wayne, Forest Road, Hancock, NH 03449

Item#	Title	Qty.	Price	Total
Name	rs add \$2.50, Canadian orders add \$3.5		TOTAL	
	State Zip		Telephone: (60	3) 525–4201
TOTAL \$	□ AE □ MC □ VISA □ Check/Money Order	f	FAX: (603) 525	-4423
Card #	Expiration Date		Bulletin Board:	(603) 525-4438

### . . . de K6MH



Joking, Mr. Feynman, or seen the program Nova did on the late Richard Feynman, you know already how Feynman cut through the cloud of multi-syllabic scientific jargon which, as a Nobel prize-winning physicist himself, he understood only too well, to illustrate, by dipping a sample of the O-ring material in his glass of ice-water, that it just wouldn't perform at near freezing temperatures. They hated him for that.

Another top physicist, David Bohm, has some interesting things to say, in layman's terms, that come out of The New Physics. Bohm, a student of Oppenheimer and Einstein, wrote one of the best books on Einstein's Special Theory of Relativity. Science texts mention the Bohm Diffusion, the Bohm-Ahranov effect, Bohm's book Wholeness and the Implicate Order is an astonishing, mind-stretching view of Universe. When he demonstrated mathematically that the flux we think of as empty space contains, in one cubic centimeter, more potential energy than the energy-as-matter in our entire physical universe, I knew instantly that something that outrageous had to be true.

What the New Physics is showing is that organisms are not "built up" out of parts, but are aspects of an unbroken wholeness. One poet of the new physics put it this way: Consciousness is not an island, it is the Ocean.

When people or groups think of themselves as separate from the whole, they behave in fragmented ways. Bohm is experimenting with a process he calls Dialogue. This sounds like a pretty familiar word, what can be new about this? People get together and talk, is that all? Well, maybe it's in the way they do it. If there is no leader, no boss, no ideology, no agenda, what would happen? Would it degenerate into small talk? Come on, you are hams, you've been through this in roundtables. So isn't small talk an agenda? What if we set aside our program of small talk? What then? Profound talk? Is that an agenda? If so, set it aside and keep talking. Sports, politics? More agendas. Without agendas does dialogue degenerate into aimless rambling? Can something emerge that is independent of what is being talked about, something that is read between the lines, a common ground, a rapport, an understanding between people?

Groups in U.S. and Europe that are experimenting with Bohm's model of dialogue are finding that indeed, when attention is present, and there is no monopolizing of this attention through indulging in opinions, or propaganda, that something like a group mind, or collective consciousness emerges. I'm not quite comfortable with either of these terms, since they seem to imply a whole that is made by putting parts together. Instead, what seems to be emerging is a natural unity that was there all the time, a consciousness or intelligence that is inherent in the way things are.

What does this bode for ham radio? I heard again last night from a well-informed source that ham radio is dying. What a shame. We have an incredible medium of communication. We shine in emergencies. Isn't there a worldwide emergency caused by a lack of experiencing this fundamental wholeness, this oneness of all life? Can amateur radio address that emergency? How?

### **Think Tanks**

Think tanks seem to work very well in groups of five. Think of a basketball team, with five players. Think of the hand, with five fingers. This is your basic think tank. A handful of people.

Real thinking is not just reciting something you have learned. It is learning while speaking, a revelatory process. I have seen Bucky Fuller do this in front of a large audience, coming upon a breakthrough realization while talking. He intentionally spoke without prepared notes, instead taking his cues from what was "in the air," from sensing what the audience was ready to think about.

Isn't this what's fun in friendly conversation, that it's not just old stuff, but something new is happening? You're using old words and drawing on old information, but something else is present, too. Call it live awareness or whatever you like. It's fresh. If it isn't there, talking is deadly dull.

What Bohm is saying is that dialogue is a living process that is integrative, revelatory, refreshing, inspiring, energizing; that it reveals a harmony that is fundamental and universal.

So hams are supposed to organize think tanks on the air to solve the problems of the world? In a word, yes. Because no one else is going to do it. Not the experts, not your elected representatives nor your chosen deities. Only participation works. Delegation won't work. It's like sex. Leaving it to someone else won't do. You've got to be there.

For more about Bohm, see Quantum Leap, New Age Journal, Sept. 1989. 73

# PROPAGATION

Jim Gray W1XU

Jim Gray W1XU PO Box 1079 Payson AZ 85541

### Good DXing on the Way

You can expect February to be a fairly good month for DX, as conditions recover from the mid-winter doldrums and race toward the vernal equinox when DX is superb. Because solar flux

will be very high for most of the month, all HF bands from 160 through 10 meters will give surprising results.

160, 80, and 40 meters ought to be good from sunrise to dark. Although MUFs will often be above 30 MHz, some days will tend to be worse than others, due to magnetic field upsets from excessive solar activity. These days are most likely to occur between the 12th and the 19th, and then again between the 24th and the 28th.

However, compared to recent years, conditions will be excellent on most days.

During times of flares and proton events, take advantage of 6 and 2 meters for special VHF DX and even auroral propagation. On the 9th there will be a full moon and a total lunar eclipse in Alaska and the arctic, as well as in Africa and Australia. The rest of us can expect a partial eclipse.

As always, look to WWV at 18 minutes past every hour for so-lar-terrestrial conditions and propagation trends. Remember: A high solar flux and a low A index are good.

### EASTERN UNITED STATES TO:

GMT:	00	02	04	06	08	10	12	14	16	18	20	22
ALASKA	15			_	_	20	20	15	15	_	-	15
ARGENTINA	15	15	15	20/ <sub>A0</sub>	20/40	-	_	_	-	-	10	10
AUSTRALIA	15	15	-	_	20	20/40	20	20	_	_	-	
CANAL ZONE	15	20	20/40	20/40	20740	20	20	20	15	15	10	10
ENGLAND	40	40	40/ <sub>80</sub>	40/80	40/eq	_		10	10	15	20	40
HAWAII	15	15	20	-	40	-	_		-	4	_	15
INDIA	15	20	-	-	20	_	_	-	4	-	-	-
JAPAN	15	_	-	_	_	20	20	15	15	-	_	15
MEXICO	15	20	20/40	20/40	20/40	20	20	20	15	15	10	10
PHILIPPINES	20°	+	-	_	_	-	15	-	-	15"	15	
PUERTO RICO	15	20	20/40	20/40	20/40	20	20	20	15	15	10	10
SOUTH AFRICA	-	40	_	20	20	_	-	15	15	15	_	_
U.S.S.R.	-	-	-	-	_	_	20	15	20	20	-	_
WEST COAST	15	20	40/60	40/80	40/88	40/80	80	20	10	10	10	10
The state of the s					-	The same of	-	The same of the	AL INDIAN	-	William.	

### **CENTRAL UNITED STATES TO:**

	ALASKA	15	15	-	-	-	40	20	20	20	-	-	-
	ARGENTINA	10	15	20/40	20/40	_	_	_	-	-	_	15	10
i	AUSTRALIA	15	15	15	20	20/40	20/40	20	20	-	_	15	9
į	CANAL ZONE	15	20	20/40	20/40	20/40	20	20	20	15	10	10	10
	ENGLAND	-	-	_	4	-	-	20	15	10	15	20	_
	HAWAII	15	15	15	20	20/40	20/40	_	4	20	-	-	15
i	INDIA	15	20	20	20	-	-	_	-	1	-	-	-
	JAPAN	15	15	_	-	_	40	20	20	20		_	-
	MEXICO	15	20	20/40	20/40	20/40	20	20	20	15	10	10	10
	PHILIPPINES	15	_	20	20	-	-	20	20	15	15	_	-
į	PUERTO RICO	15	20	20/40	20/40	20/40	20	20	20	15	10	10	10
	SOUTH AFRICA	-	_	40	20	_	-	_		15	20	-	***
	U.S.S.A.	-	_		_			_		_	20	20	_

### **WESTERN UNITED STATES TO:**

ALASKA	15	_	1	20	20	20	20740	-	20	15	E	15
ARGENTINA	10	15	15	15	20		20	20		-	Ш	10
AUSTRALIA	10	10	15	15	20	20	20/40	20	20	_	100	
CANAL ZONE	15	15	20/40	20/40	20/40	20	_	15	1		10	10
ENGLAND	-	-		_	=	-	-	4	20	15	20	1
HAWAII	10	15	15	20	20/40	20,00	20	20	-		15	10
INDIA	-	-	15	+	-	-	-	20	_	15	-	_
JAPAN	15	-	-	20	20	20	20/40	_	20	15	-	15
MEXICO	15	15	20/40	20/40	20/40	20	_	15	-	_	10	10
PHILIPPINES	-	-	1	_	20	20	20	20	15	15	-	-
PUERTO RICO	15	15	20/40	20/40	20/40	20	-	15	_	-	10	10
SOUTH AFRICA	-	-	_	20	20	-	-	-	20	15	-	-
U.S.S.A.	-	-	_	-				20	20	20	-	-
EAST COAST	15	20	40/80	40/60	*0/80	40/60	80	20	10	10	10	10

### FEBRUARY 1990 SUN MON TUE WED THU FRI SAT 3 G G G 5 4 6 9 10 P-F F-P G-F G F G F-G 13 11 12 15 14 16 17 G G-F F-P G P P P 18 19 20 21 22 23 24 P P-F F-G G G G-F F 25 27 26 28 F-G F-G F-G G

# Performance.



Performance. Yours and your radio's. They go hand in hand. To be a truly world-class competitor, you've got to have a truly world-class rig. And it's here, now. The versatile new FT-1000 from Yaesu.

The FT-1000 will blow away your competition with a spectacular combination of power and operating flexibility with such features and options as:

- Direct Digital Synthesis (DDS), two ten-bit DDS plus three eight-bit DDS for fast lock-up time and lower synthesizer noise than other traditional PLL systems.
- High RF Power Output, continuous adjustable output from 20 to a full 200 watts.
- Dual Receive utilizing two tuning knobs for easy spotting; with optional BPF-1 module allows crossband dual receive.
- Digital Voice Storage (DVS-2) option provides

instant playback of 16-second receive memory, plus two 8-second "CQ Contest" messages on transmit.

- Automatic Antenna Tuner built-in with fast action and 39 memories for quick band changes.
- QRM Rejection Systems, including a variety of cascaded filter selections, width control, IF shift, IF notch filter, all-mode squelch, dual-mode noise blanker and a CW audio peaking filter.

Additional Features: 108dB dynamic range • front panel RX antenna selector • built-in electronic keyer module • stereo dual receive • flywheel effect on main and sub VFO tuning dials • twin frequency displays • CW spot.

A product of three years of intensive research and design. This HF rig will allow you to achieve a position of competitive dominance.

See the exciting new FT-1000 at your Yaesu dealer today. It's the best of the best.

YAESU

Performance without compromise.



# KENWOOD The DXpeditioner!

CW

# TS-440S

Compact high performance HF transceiver with general coverage receiver

Portable reliable performance and ease of use makes the TS-440S your obvious "low bands" choice. It is "Every Ham's" rig to go — ham shack, portable or mobile. But don't let the small size fool you — there's lots of "big rig" performance packed into this package. Built-in antenna tuner option. Continuous duty transmitter. Super DynaMix" front end. Five filter functions. The TS-440S is at your service wherever you wish to operate.

- Covers all Amateur bands
   General coverage receiver tunes
   from 100 kHz-30 MHz. Easily modi fied for HF MARS operation.
- Direct keyboard entry of frequency
- All modes built-in
   USB, LSB, CW, AM, FM, and AFSK.
   Mode selection is verified in
   Morse Code.
- VS-1 voice synthesizer (optional)
- Built-in automatic antenna tuner (optional). Covers 80-10 meters.
- 5 IF filter functions
- Superior receiver dynamic range Kenwood DynaMix<sup>™</sup> high sensitivity direct mixing system ensures true 102 dB receiver dynamic range. (500 Hz bandwidth on 20 m.)
- 100% duty cycle transmitter
   Super efficient cooling permits
   continuous key-down for periods
   exceeding one hour. RF input power
   is rated at 200 W PEP on SSB. 200 W
   DC on CW, AFSK, FM, and 110 W DC
   AM. (The PS-50 power supply is
   needed for continuous duty.)
- Computer interface port
- Adjustable dial torque
- 100 memory channels
   Frequency and mode may be stored in 10 groups of 10 channels each.
   Split frequencies may be stored in 10 channels for repeater operation.
- TU-8 CTCSS unit (optional)



Superb interference reduction
 IF shift, tuneable notch filter, noise blanker, all-mode squelch, RF attenuator, RIT/XIT, and opt. filters fight QRM.

Dual SSB IF filtering

A built-in SSB filter is standard.
When an optional SSB filter
(YK-88S or YK-88SN) is installed,
dual filtering is provided.

- VOX, full or semi break-in CW
- AMTOR compatible



### **Optional accessories:**

- AT-440 internal auto. antenna tuner (80 m 10 m) AT-250 external auto. tuner (160 m 10 m) AT-130 compact mobile antenna tuner (160 m 10 m) IF-232C/IC-10 level translator and modem IC kit PS-50 heavy duty power supply PS-430 DC power supply SP-430 external speaker
- MB-430 mobile mounting bracket
- YK-88C/88CN 500 HZ/270 Hz CW filters
- YK-88S-88SN 2.4 kHz/1.8 kHz SSB filters MC-60A/80/85 desk microphones MC-55 (8P) mobile microphone
   HS-4/5/6/7 headphones SP-41/50B
- HS-4/5/6/7 headphones SP-41/50B mobile speakers • MA-5/VP-1 HF 5 band mobile helical antenna and bumper mount
- TL-922A 2 kw PEP linear amplifier
- SM-220 station monitor (no pan display)
- VS-1 voice synthesizer TU-8 CTCSS tone unit • PG-2C extra DC cable.

KENWOOD U.S.A. CORPORATION COMMUNICATIONS & TEST EQUIPMENT GROUP P.O. BOX 22745, 2201 E. Dominguez Street Long Beach, CA 90801-5745

KENWOOD ELECTRONICS CANADA INC. P.O. BOX 1075, 959 Gana Court

P.O. BOX 1075, 959 Gana Court Mississauga, Ontario, Canada L4T 4C2

KENWOOD

... pacesetter in Amateur Radio

Complete service manuals are available for all Kenwood transceivers and most accessories. Specifications and prices are subject to change without notice or obligation